

October 18, 2024 • Brooks Field at Wallace Wade Stadium (Durham, North Carolina)

FINAL STATISTICS



FINAL: DUKE 23, FSU 16

Samuel Singleton Jr. returned the opening kick of the second half 95 yards for a touchdown. It was his fifth career kickoff return and FSU's third consecutive season with a kickoff return. Head coach Mike Norvell has now had 14 kickoff return touchdowns in his 9-year career.

Florida State is the only team in the country with a kickoff return touchdown in each of the last three seasons.

Singleton's 165 kickoff return yards are the 7th-highest single-game total in FSU history and tied for the most in the country this season.

Ryan Fitzgerald tied a career high with three field goals, including a 53-yarder in the second quarter. Fitzgerald is now 4-for-4 from 50 yards this season, third on FSU's single-season list behind only 5 from Graham Gano in 2008 and Dustin Hopkins in 2012.

Fitzgerald's five career 50-yard field goals are tied for third in FSU history, behind Hopkins' 9 and Derek Schmidt's 7.

With 10 points Friday night, Fitzgerald is now 5th in Florida State history with 334 career points. He broke a tie with Sebastian Janikowski (324) and passed Scott Bentley (327) and Ricky Aguayo (329) against Duke.

AJ Cottrill blocked a Duke punt in the second quarter, the fourth straight game that FSU has blocked a kick (field goals vs. Cal, SMU and two vs. Clemson). The last time FSU blocked a kick in four straight games was a five-game stretch in 2001-02.

Florida State leads the country in blocked kicks in 2024 with five. Under head coach Mike Norvell and special teams coordinator John Papuchis, FSU has blocked 14 total kicks since 2020, tied for the sixth-most in the country in that span.

Sophomore linebacker Justin Cryer made his first career start, the 10th Seminole to earn his first career start this season. Cryer had a team-high and career-high seven tackles, including 2.0 TFL, the first of his career. As a team, FSU had 6.0 TFL, the Noles sixth straight game with at least 5.0 TFL, FSU's longest streak since an 8-game stretch in 2021-22.

» Lawrance Toafili caught a 27-yard pass in the first quarter, his longest reception of the season and FSU's longest of the game. Toafili was also one of four FSU players - Brock Glenn, Kyle Morlock and Kam Davis - with a 10-yard run in the first quarter.

FSU's 162 rushing yards were a season high.

Alex Mastromanno entered Friday night leading the country with a 49.3 average. Against the Blue Devils, Mastromanno averaged 50.8 yards on four punts, with a long of 53. For the season, 19 of Mastromanno's 35 punts have traveled at least 50 yards.

Fentrell Cypress II has started all 21 games as a Seminole and 26 consecutive dating to 2022. He had two PBU in the first quarter to match his FSU high. His 27 career PBU rank top 15 nationally among active players.

Seven Seminoles combined for a season-high 8 pass breakups, including 5 in the first quarter. FSU's previous high in a game this year was 5 vs. Memphis.

Tight end Kyle Morlock ran 31 yards on a fake punt, FSU's longest run of the season. He returned a pooch kickoff 8 yards, the first of his career.

Kam Davis ran 14 times for 63 yards, both career highs. His 16 yard run in the first quarter was a career-long.

Sione Lolohea and Kevin Knowles both had four tackles Friday night and passed the

100-tackle mark for their careers. Cam Riley had three tackles and has 152 for his career. Florida State has started six different offensive line combinations through seven games. Left guard André Otto and right guard Jaylen Early both made their first career starts at their position.

Quarterback Luke Kromenhoek and wide receiver Elijah Moore made their first career appearances in the second quarter. They are the 25th and 26th players to make their FSU debut this season and the 9th and 10th true freshmen.

Florida State held the Blue Devils to 70 passing yards and 180 total yards. Duke quarterback Maalik Murphy had thrown for at least 200 yards in six consecutive games, the 3rd-longest streak in Duke history.

CAPTS & COIN TOSS

CAPTAINS 5 Joshua Farmer 9 Lawrance Toafili 23 Fentrell Cypress II 76 Darius Washington

COIN TOSS Florida State won the toss and deferred.

FSU STARTERS

OFFENSE								
Player	'19	'20	'21	'22	'23	'24	Strk	Ttl
QB Brock Glenn	-	-	-	-	2	2	2	4
RB Lawrance Toafili	-	2	2	6	6	6	4	22
WR Malik Benson ¹	-	-	-	-	6	7	7	13
WR Ja'Khi Douglas	-	1	3	-	3	4	4	11
WR Hykeem Williams	-	-	-	-	-	4	4	4
TE Landen Thomas	-	-	-	-	-	2	2	2
LT Darius Washington	3	5	12	7	10	6	4	43
LG Andrè Otto	-	-	-	-	-	2	2	2
C Maurice Smith	2	7	8	12	12	7	18	48
RG Jaylen Early	-	-	-	-	-	4	1	4
RT Jeremiah Byers ²	2	3	13	12	14	3	2	47

¹at Alabama, 2023 ² at UTEP, 2019-22

DEFENSE

Player	'20	'21	'22	'23	'24	Strk	Ttl
DE Marvin Jones Jr.	-	-	-	1	7	7	8
DT Joshua Farmer	-	-	-	13	7	7	20
DT Darrell Jackson Jr. ¹	-	1	12	1	7	8	21
DE Patrick Payton	-	-	-	14	7	21	21
LB Justin Cryer	-	-	-	-	1	1	1
LB Omar Graham Jr.	-	-	-	1	3	2	4
NK Kevin Knowles II	-	7	11	3	7	7	28
CB Fentrell Cypress II ²	-	6	9	14	7	26	36
BK Shyheim Brown	-	-	2	14	6	4	22
FS K.J. Kirkland	-	-	-	-	4	2	4
CB Azareye'h Thomas	-	-	-	1	7	8	8

¹ at Maryland, 2021; at Miami, 2022 ² at Virginia, 2021-22



SCORE BY QUARTERS

Team	1st	2nd	3rd	4th	Total
Florida St.	3	3	7	3	16
Duke	7	10	3	3	23

SCORING SUMMARY

Qtr	Time	Scoring Play	V-H
1st	10:20	Fla St - #88 R.Fitzgerald 23 yd FG, 6-46, 03:00	3-0
1st	01:38	Duke - #0 C.Rivers 36 yd interception return (#29 T.Pelino kick), 01:15	3-7
2nd	11:43	Duke - #17 S.Thomas 2 yd rush (#29 T.Pelino kick), 10-36, 04:43	3-14
2nd	10:00	Duke - #29 T.Pelino 27 yd FG, 4-1, 01:29	3-17
2nd	01:46	Fla St - #88 R.Fitzgerald 53 yd FG, 9-21, 03:22	6-17
3rd	14:49	Fla St - #28 S.Singleton Jr. 95 yd kickoff return (#88 R.Fitzgerald kick), 00:00	13-17
3rd	09:32	Duke - #29 T.Pelino 44 yd FG, 10-48, 05:12	13-20
4th	11:35	Fla St - #88 R.Fitzgerald 38 yd FG, 9-56, 04:47	16-20
4th	08:58	Duke - #29 T.Pelino 39 yd FG, 5-53, 02:37	16-23

TIME DETAILS

Kickoff time: 07:05 PM End of Game: 10:28 PM Total elapsed: 03:23

OFFICIALS

Referee: Marcus Woods Linesman: Monique Washington Line judge: Jim Casey Back judge: Jacques Hooper Field judge: Conor Clougherty Side judge: Mike Cullin Center judge: Jeffrey Tomlin

WEATHER

Weather: Sunny





Date: Oct 18, 2024 Site: Durham, North Carolina Stadium: Brooks Field at Wallace Wade Stadium Attendance: 30735

FULL GAME

FLORIDA ST.

RUSHING		No.	Ga	ain	Loss	N	et	TD	L	g	Avg
Kam Davis		14	6	68	5	6	3	0	1	6	4.5
Brock Glenn		9	5	59	12	4	7	0	1	7	5.2
Kyle Morlock		1	3	31	0	3	1	0	3	1	31.0
Lawrance Toafili		9	3	35	12	2	3	0	1	2	2.6
Luke Kromenhoek		7	1	4	16	-	2	0	6	3	-0.3
	Totals:	40	2	07	45	16	62	0	3	1	4.0
PASSING		C)-A	-1	Yds	Т	D	Lo	ong		Sack
Brock Glenn		9-	-19	-2	110	(0		27		3
Luke Kromenhoek		3	3-7-	0	19	(0		8		3
	Totals	: 12	2-26	6-2	129	(0		27		6
RECEIVING		ТА	R	No.	Yard	ls	YA	٩C	TD		Long
Ja'Khi Douglas		4		4	48		3	2	0		19
Lawrance Toafili		5		4	39		4	8	0		27
Hykeem Williams		4		2	18		3	3	0		14
Kentron Poitier		3		1	17		Ę	5	0		17
Malik Benson		4		1	7		()	0		7
Landen Thomas		2	2	0	0		()	0		0
Jalen Brown		2		0	0		()	0		0
Kyle Morlock		1		0	0		()	0		0
Amaree Williams		1		0	0		()	0		0
	Totals	: 26	ô	12	129)	8	8	0		27
PUNTING		No		Yds	Avg		Lo	ng	In2	20	ТВ
Alex Mastromanno		4		203	50.8	3	5	3	3		0
	Totals	: 4		203	50.8	3	5	3	3		0

RETURNS		Punt		Kickoff				Intercept			
	No	Yds	Lg	No	Yds	Lç	g N	lo	Yds	Lg	
Lawayne McCoy	3	3	7	0	0	0		0	0	0	
Samuel Singleton Jr.	0	0	0	4	165	95	5	0	0	0	
Kyle Morlock	0	0	0	1	8	8		0	0	0	
Caziah Holmes	0	0	0	1	23	23	3	0	0	0	
Totals:	3	3	7	6	196	9	5	0	0	0	
FIELD GOALS		-	Qtr	Tin	ne	Dis	t	F	Resu	lt	
Ryan Fitzgerald			1st	10:	20	23		GOOD			
TEAM			1st	04:	08	48		BLOCKED			
Ryan Fitzgerald			2nd	01:	46	53		C	300	D	
Ryan Fitzgerald			4th	11:	35	38		C	GOO	D	
KICKOFFS			No.	Ya	rds	A	vg	Т	В	ОВ	
Ryan Fitzgerald			5	3.	14	62	2.8	2	2	0	
ALL-PURPOSE			Rush	Rc	v K	R	PR	IF	3 1	Total	
Samuel Singleton Jr.			0	0	16	65	0	0)	165	
Kam Davis			63	0	()	0	0 0		63	
Lawrance Toafili			23	39) ()	0	0 0		62	
Ja'Khi Douglas			0	48)	0	C)	48	

FUMBLES

Florida St. - Brock Glenn 1-1,Kam Davis 1-1

Duke - None

DUKE

RUSHING	No	Gain	Loss	Net	TD	Lg	Avg
Star Thomas	21	90	2	88	1	44	4.2
Peyton Jones	10	33	4	29	0	20	2.9
Que'Sean Brown	1	0	0	0	0	0	0.0
TEAM	3	0	7	-7	0	0	-2.3
Тс	otals: 35	123	13	110	1	44	3.1
	•	•	•		_		•
PASSING		C-A-I	Yds	TD	Lon	g	Sack
Maalik Murphy	1	2-24-0	70	0	15	5	0

Totals: 12-24-0 70

0

15

0

RECEIVING	TAR	No.	Yards	YAC	TD	Long
Sahmir Hagans	5	4	15	9	0	12
Que'Sean Brown	2	2	20	20	0	15
Eli Pancol	7	2	14	4	0	10
Javon Harvey	4	2	10	4	0	6
Jordan Moore	2	1	10	2	0	10
Jake Taylor	3	1	1	1	0	1
Peyton Jones	1	0	0	0	0	0
Totals:	24	12	70	40	0	15

PUNTING			No.	Yds	Avg	Lo	ng	In20	тв
Kade Reynoldson			8	333	41.6	5	3	0	0
TEAM	1	46	46.0	4	6	0	0		
	Tot	als:	9	379	42.1	5	3	0	0
RETURNS		Pun	t	ł	Kickof	F	I	nterce	pt
	No	Yds	Lg	No	Yds	Lg	No	Yds	Lg
Que'Sean Brown	2	10	10	0	0	0	0	0	0
Peyton Jones	0	0	0	3	57	21	0	0	0
Chandler Rivers	0	0	0	0	0	0	1	36	36
Ozzie Nicholas	0	0	0	0	0	0	1	29	29
Totals:	2	10	10	3	57	21	2	65	36
FIELD GOALS		•	Qtr	т	ime	Di	st	Res	ult
Todd Pelino			2nd	1	0:00	2	7	GOO	DD
Todd Pelino			3rd	0	9:32	4	4	GOO	DD
Todd Pelino			4th	0	8:58	39	Э	GOO	DD
				·					

KICKOFFS	No.	Yard	s /	Avg	тв	OB
Ryan Degyansky	6	344	į	57.3	0	0
ALL-PURPOSE	Rush	Rcv	KR	PR	IR	Total
Star Thomas	88	0	0	0	0	88
Peyton Jones	29	0	57	0	0	86
Chandler Rivers	0	0	0	0	36	36
Que'Sean Brown	0	20	0	10	0	30





FULL GAME	Fla St	Duke
FIRST DOWNS	16	10
Rushing	8	5
Passing	7	3
Penalty	1	2
NET YARDS RUSHING	162	110
Rushing Attempts	40	35
Average Per Rush	4.0	3.1
Rushing Touchdowns	0	1
Yards Gained Rushing	207	123
Yards Lost Rushing	45	13
NET YARDS PASSING	129	70
Completions-Attempts-Int	12-26-2	12-24-0
Average Per Attempt	5.0	2.9
Average Per Completion	10.8	5.8
Passing Touchdowns	0	0
TOTAL OFFENSE YARDS	291	180
Total offense plays	66	59
Average Gain Per Play	4.4	3.1
Fumbles: Number-Lost	2-2	0-0
Penalties: Number-Yards	9-65	5-44
PUNTS-YARDS	4-203	9-379
Average Yards Per Punt	50.8	42.1
Net Yards Per Punt	48.2	36.7
Inside 20	3	0
50+ Yards	3	1
Touchbacks	0	0
Fair catch	1	2
KICKOFF-YARDS	5-314	6-344
Average Yards Per Kickoff	62.8	57.3
Net Yards Per Kickoff	41.4	24.7
Touchbacks	2	0
Fair Catch Yards	0	0
Punt returns: Number-Yards-TD	3-3-0	2-10-0
Average Per Return	1.0	5.0
Kickoff returns: Number-Yds-TD	6-196-1	3-57-0
Average Per Return	32.7	19.0
Interceptions: Number-Yds-TD	0-0-0	2-65-1
Fumble Returns: Number-Yds-TD	0-0-0	0-0-0
Miscellaneous Yards	-3	0
Possession Time	29:26	30:34
1st Quarter	08:19	06:41
2nd Quarter	07:03	07:57
3rd Quarter	05:13	09:47
4th Quarter	08:51	06:09
Third-Down Conversions	2-14	3-17
Fourth-Down Conversions	2-3	1-1
Red-Zone Scores-Chances	2-2	2-2
Touchdowns	0	1
Field goals	2	1
Sacks By: Number-Yards	0-0	6-28
PAT Kicks	1-1	2-2
2Pts Conversions	0-0	0-0
Field Goals	3-4	3-3
Points off Turnover	0	17





FULL GAME FLORIDA ST.

#	Name	So	lo Ast	Total	Sacks-Yds	TFL-Yds	FF	FR-Yds	Int-Yds	BrUp	Blks	QBH
28	Justin Cryer	5	2	7	0.0-0	2.0-5	0	0-0	0-0	0	0	0
1	Shyheim Brown	3	3	6	0.0-0	0.0-0	0	0-0	0-0	0	0	0
9	Omar Graham Jr.	2	4	6	0.0-0	0.5-1	0	0-0	0-0	0	0	0
5	Joshua Farmer	0	5	5	0.0-0	0.0-0	0	0-0	0-0	0	0	1
3	Kevin Knowles II	4	0	4	0.0-0	0.0-0	0	0-0	0-0	1	0	0
8	Azareye'h Thomas	1	3	4	0.0-0	0.0-0	0	0-0	0-0	1	0	0
11	Patrick Payton	0	4	4	0.0-0	0.5-2	0	0-0	0-0	0	0	1
13	Sione Lolohea	0	4	4	0.0-0	0.0-0	0	0-0	0-0	0	0	2
6	Darrell Jackson Jr.	2	1	3	0.0-0	0.0-0	0	0-0	0-0	1	0	1
27	Ashlynd Barker	2	1	3	0.0-0	0.5-1	0	0-0	0-0	0	0	0
7	Marvin Jones Jr.	1	2	3	0.0-0	0.0-0	0	0-0	0-0	0	0	1
95	Daniel Lyons	0	3	3	0.0-0	0.5-2	0	0-0	0-0	0	0	1
18	Cam Riley	0	3	3	0.0-0	0.0-0	0	0-0	0-0	1	0	0
23	Fentrell Cypress II	2	0	2	0.0-0	1.0-1	0	0-0	0-0	2	0	0
41	AJ Cottrill	1	1	2	0.0-0	0.0-0	0	0-0	0-0	0	1	0
33	Edwin Joseph	0	2	2	0.0-0	1.0-2	0	0-0	0-0	0	0	0
16	Quindarrius Jones	1	0	1	0.0-0	0.0-0	0	0-0	0-0	0	0	0
9	Lawrance Toafili	1	0	1	0.0-0	0.0-0	0	0-0	0-0	0	0	0
47	Donny Hiebert	1	0	1	0.0-0	0.0-0	0	0-0	0-0	0	0	0
22	Davonte Brown	1	0	1	0.0-0	0.0-0	0	0-0	0-0	0	0	0
12	Conrad Hussey	1	0	1	0.0-0	0.0-0	0	0-0	0-0	0	0	0
24	K.J. Kirkland	0	1	1	0.0-0	0.0-0	0	0-0	0-0	1	0	0
18	Landen Thomas	0	1	1	0.0-0	0.0-0	0	0-0	0-0	0	0	0
90	Grady Kelly	0	1	1	0.0-0	0.0-0	0	0-0	0-0	1	0	0
31	DeMarco Ward	0	1	1	0.0-0	0.0-0	0	0-0	0-0	0	0	0
	T	otals 28	3 42	70	0.0-0	6.0-14	0	0-0	0-0	8	1	7

DUKE

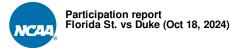
#	Name	Solo	Ast	Total	Sacks-Yds	TFL-Yds	FF	FR-Yds	Int-Yds	BrUp	Blks	QBH
4	Cameron Bergeron	4	5	9	0.0-0	0.0-0	0	0-0	0-0	0	0	0
45	Ozzie Nicholas	3	6	9	0.0-0	0.0-0	1	0-0	1-29	0	0	0
1	Terry Moore	4	3	7	0.0-0	0.0-0	0	0-0	0-0	0	0	0
2	Jaylen Stinson	3	3	6	0.0-0	0.0-0	0	0-0	0-0	0	0	1
97	Wesley Williams	3	2	5	1.5-10	2.5-12	0	0-0	0-0	0	1	0
3	Alex Howard	3	2	5	2.0-10	2.0-10	0	0-0	0-0	0	0	0
91	Kendy Charles	3	2	5	0.0-0	1.0-2	0	0-0	0-0	1	0	1
12	Tre Freeman	2	3	5	0.0-0	0.0-0	0	0-0	0-0	0	0	0
7	Vincent Anthony Jr.	1	3	4	0.5-5	2.0-16	0	0-0	0-0	0	0	1
40	Ryan Smith	1	2	3	1.0-2	1.0-2	0	1-0	0-0	0	0	0
5	Kimari Robinson	1	2	3	0.0-0	1.0-2	0	0-0	0-0	2	0	0
17	Vontae Floyd	0	3	3	0.0-0	0.0-0	0	0-0	0-0	0	0	0
96	Christian Rorie	1	1	2	0.0-0	0.0-0	1	0-0	0-0	0	0	0
14	Michael Reese	1	1	2	0.0-0	0.0-0	0	0-0	0-0	0	0	0
99	Aaron Hall	1	1	2	1.0-1	1.0-1	0	0-0	0-0	0	0	0
50	Kevin O'Connor	0	2	2	0.0-0	0.0-0	0	0-0	0-0	0	0	0
26	Joshua Pickett	1	0	1	0.0-0	0.0-0	0	0-0	0-0	1	0	0
15	Placide Djungu-Sungu	1	0	1	0.0-0	0.0-0	0	0-0	0-0	0	0	0
10	Tyshon Reed	1	0	1	0.0-0	0.0-0	0	0-0	0-0	0	0	0
14	Que'Sean Brown	0	1	1	0.0-0	0.0-0	0	0-0	0-0	0	0	0
44	David Anderson	0	1	1	0.0-0	0.5-2	0	0-0	0-0	0	0	0
8	DaShawn Stone	0	1	1	0.0-0	0.0-0	0	0-0	0-0	0	0	0
22	Moussa Kane	0	1	1	0.0-0	0.0-0	0	0-0	0-0	0	0	0
57	Curtis Cooper	0	1	1	0.0-0	0.0-0	0	0-0	0-0	0	0	0





0 Chandler Rivers		0	0	0	0.0-0	0.0-0	0	0-0	1-36	0	0	0
95 Preston Watson		0	0	0	0.0-0	0.0-0	0	1-0	0-0	0	0	0
	Totals	34	46	80	6.0-28	11.0-47	2	2-0	2-65	4	1	3





FLORID	DA ST.		DUKE		
Pos	##	OFFENSE	Pos	##	OFFENSE
WR	0	Douglas, Ja'Khi	RB	17	Thomas, Star
WR	10	Benson, Malik	WR	2	Hagans, Sahmir
QB	11	Glenn, Brock	WR	4	Pancol, Eli
TE	18	Thomas, Landen	OL	53	Parker II, Brian
OL	53	Smith, Maurice	QB	6	Murphy, Maalik
OL	54	Early, Jaylen	TE	60	Boggs, Tony
OL	63	Byers, Jeremiah	WR	7	Harvey, Javon
OL	65	Otto, André	OL	71	Krings, Caleb
OL	76	Washington, Darius	OL	72	Craycraft, Matt
WR	8	Williams, Hykeem	OL	75	Fina, Bruno
RB	9	Toafili, Lawrance	OL	77	Pickett, Justin
Pos	##	DEFENSE	Pos	##	DEFENSE
DB	1	Brown, Shyheim	CB	0	Rivers, Chandler
DL	11	Payton, Patrick	S	1	Moore, Terry
DB	23	Cypress II, Fentrell	S	2	Stinson, Jaylen
DB	24	Kirkland, K.J.	CB	26	Pickett, Joshua
LB	28	Cryer, Justin	LB	3	Howard, Alex
DB	3	Knowles II, Kevin	LB	4	Bergeron, Cameron
DL	5	Farmer, Joshua	LB	45	Nicholas, Ozzie
DL	6	Jackson Jr., Darrell	DE	7	Anthony Jr., Vincent
DL	7	Jones Jr., Marvin	DT	91	Charles, Kendy
DB	8	Thomas, Azareye'h	DE	97	Williams, Wesley
LB	9	Graham Jr., Omar	DT	99	Hall, Aaron

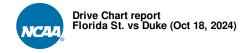
Florida St.

0-Little Jr., Earl, 1-Poitier, Kentron, 12-Hussey, Conrad, 13-Lolohea, Sione, 14-Kromenhoek, Luke, 15-McCoy, Lawayne, 16-Jones, Quindarrius, 18-Riley, Cam, 21-Williamson, Darion, 22-Brown, Davonte, 26-Holmes, Caziah, 27-Barker, Ashlynd, 28-Singleton Jr., Samuel, 29-Mastromanno, Alex, 3-Davis, Kam, 30-Rawls, Ja'Bril, 31-Ward, DeMarco, 32-Arnold, Mason, 33-Joseph, Edwin, 40-Williams, Amaree, 41-Cottrill, AJ, 47-Hiebert, Donny, 48-West, Jackson, 52-Scott Jr., Robert, 54-Turner Jr., Byron, 56-Sampson, KJ, 6-Brown, Jalen, 64-Rizy, Jacob, 69-Ferguson, TJ, 72-Armella, Julian, 77-Estes, Bryson, 79-Simmons, Lucas, 81-Moore, Elijah, 84-Morlock, Kyle, 86-Courtney, Brian, 88-Fitzgerald, Ryan, 90-Kelly, Grady, 93-Menzer, Malakai, 95-Lyons, Daniel

Duke

1-Robertson, Jontavis, 10-Reed, Tyshon, 10-Hopson II, James, 12-Freeman, Tre, 14-Reese, Michael, 14-Brown, Que'Sean, 15-Taylor, Jake, 15-Djungu-Sungu, Placide, 17-Floyd, Vontae, 22-Kane, Moussa, 23-Diakite, Diassa, 29-Pelino, Todd, 3-Belin IV, Henry, 32-Wright, George, 34-Mergott, Luke, 35-Goldbgerg, Will, 40-Smith, Ryan, 41-Reynoldson, Kade, 42-Johnson, Kendall, 44-Anderson, David, 48-Degyansky, Ryan, 5-Robinson, Kimari, 5-Jones, Peyton, 50-O'Connor, Kevin, 57-Cooper, Curtis, 64-Schon, Eric, 73-Purcell, Jack, 78-Pogorelc, James, 8-Stone, DaShawn, 8-Moore, Jordan, 80-Bolyard, Vance, 95-Watson, Preston, 96-Rorie, Christian





FLORIDA ST.

Team Qtr			Drive Started			Drive Ende	ed	Cons	umed
Team	Qtr	Spot	Time	Obtained	Spot	Time	How lost	PI - Yds	TOP
Fla St	1st	Fla St49	13:20	Punt	Duke05	10:20	*FIELD GOAL	6 - 46	03:00
Fla St		Fla St22	08:31	Punt	Fla St29	07:24	Punt	3 - 7	01:07
Fla St		Fla St20	06:53	Punt	Duke30	04:08	Missed FG	9 - 50	02:45
Fla St		Fla St25	02:53	Punt	Fla St26	01:38	Interception	3 - 1	01:15
Fla St		Fla St24	01:33	Kickoff	Fla St36	01:26	Fumble	1 - 12	00:07
Fla St	2nd	Fla St33	11:36	Kickoff	Fla St33	11:29	Interception	1 - 0	00:07
Fla St		Fla St23	09:51	Kickoff	Fla St40	07:11	Punt	4 - 17	02:40
Fla St		Fla St44	05:08	Punt	Duke35	01:46	*FIELD GOAL	9 - 21	03:22
Fla St		Fla St30	00:38	Punt	Fla St36	00:00	End of half	5 - 6	00:38
Fla St	3rd	Fla St30	09:29	Kickoff	Fla St38	07:58	Punt	3 - 8	01:31
Fla St		Fla St31	06:24	Punt	Fla St39	04:18	Punt	3 - 8	02:06
Fla St		Fla St25	01:22	Punt	Duke19	11:35	*FIELD GOAL	9 - 56	04:47
Fla St	4th	Fla St17	08:52	Kickoff	Duke31	05:22	Fumble	6 - 52	03:30
Fla St		Fla St41	02:43	Punt	Fla St38	00:53	Downs	83	01:50
Florida St			Q1	Q2	Q3	Q4	H1	H2	Total
Time of po	ssession		08:19	07:03	05:13	08:51	15:22	14:04	29:26
3rd down c	onversions		0-5	2-4	0-3	0-2	2-9	0-5	2-14
Average fie	eld position		Fla St28	Fla St33	Fla St29	Fla St29	Fla St30	Fla St29	Fla St30
4th down c	onversions		1-1	0-0	0-0	1-2	1-1	1-2	2-3

DUKE

			Drive S	tarted		Drive En	ded	Cons	umed
Team	Qtr	Spot	Time	Obtained	Spot	Time	How lost	PI - Yds	TOP
Duke	1st	Duke22	14:56	Kickoff	Duke26	13:20	Punt	3 - 4	01:36
Duke		Duke25	10:20	Kickoff	Duke33	08:31	Punt	4 - 8	01:49
Duke		Duke31	07:24	Punt	Duke35	06:53	Punt	3 - 4	00:31
Duke		Duke33	04:08	FieldGoalMissed	Duke41	02:53	Punt	3 - 8	01:15
Duke		Fla St36	01:26	Fumble	Fla St00	11:43	*TOUCHDOWN	10 - 36	04:43
Duke	2nd	Fla St11	11:29	Interception	Fla St10	10:00	*FIELD GOAL	4 - 1	01:29
Duke	Duke Duke08 07:11 Punt		Duke10	05:08	Punt	3 - 2	02:03		
Duke		Duke20	01:41	Kickoff	Duke24	00:38	Punt	3 - 4	01:03
Duke	3rd	Duke26	14:44	Kickoff	Fla St26	09:32	*FIELD GOAL	10 - 48	05:12
Duke		Duke14	07:58	Punt	Duke19	06:24	Punt	3 - 5	01:34
Duke		Duke08	04:18	Punt	Duke26	01:22	Punt	5 - 18	02:56
Duke	4th	Duke25	11:35	Kickoff	Fla St22	08:58	*FIELD GOAL	5 - 53	02:37
Duke		Duke31	05:22	Fumble	Duke23	02:43	Punt	38	02:39
Duke		Fla St38	00:53	Downs	Fla St45	00:00	End of half	37	00:53
Duke				Q1 Q2	Q3	Q4	H1	H2	Total
Time of p	ossession		06	6:41 07:57	09:47	06:09	14:38	15:56	30:34
3rd down	conversior	IS	2	2-7 0-3	1-4	0-3	2-10	1-7	3-17
Average f	verage field position Duke35			ke35 Duke39	Duke16	Duke39	Duke37	Duke28	Duke33
4th down	verage field position h down conversions			I-1 0-0	0-0	0-0	1-1	0-0	1-1





Team Duke Fla St Duke Fla St	Í		Drive S	started		Drive E	nded	Consu	ned
Team	Qtr	Spot	Time	Obtained	Spot	Time	How lost	PI - Yds	TOP
Duke	1st	Duke22	14:56	Kickoff	Duke26	13:20	Punt	3 - 4	01:36
Fla St		Fla St49	13:20	Punt	Duke05	10:20	*FIELD GOAL	6 - 46	03:00
Duke		Duke25	10:20	Kickoff	Duke33	08:31	Punt	4 - 8	01:49
Fla St		Fla St22	08:31	Punt	Fla St29	07:24	Punt	3 - 7	01:07
Duke		Duke31	07:24	Punt	Duke35	06:53	Punt	3 - 4	00:31
Fla St		Fla St20	06:53	Punt	Duke30	04:08	Missed FG	9 - 50	02:45
Duke		Duke33	04:08	FieldGoalMissed	Duke41	02:53	Punt	3 - 8	01:15
Fla St		Fla St25	02:53	Punt	Fla St26	01:38	Interception	3 - 1	01:15
Fla St		Fla St24	01:33	Kickoff	Fla St36	01:26	Fumble	1 - 12	00:07
Duke		Fla St36	01:26	Fumble	Fla St00	11:43	*TOUCHDOWN	10 - 36	04:43
Fla St	2nd	Fla St33	11:36	Kickoff	Fla St33	11:29	Interception	1 - 0	00:07
Duke		Fla St11	11:29	Interception	Fla St10	10:00	*FIELD GOAL	4 - 1	01:29
Fla St		Fla St23	09:51	Kickoff	Fla St40	07:11	Punt	4 - 17	02:40
Duke		Duke08	07:11	Punt	Duke10	05:08	Punt	3 - 2	02:03
Fla St		Fla St44	05:08	Punt	Duke35	01:46	*FIELD GOAL	9 - 21	03:22
Duke		Duke20	01:41	Kickoff	Duke24	00:38	Punt	3 - 4	01:03
Fla St		Fla St30	00:38	Punt	Fla St36	00:00	End of half	5 - 6	00:38
Duke	3rd	Duke26	14:44	Kickoff	Fla St26	09:32	*FIELD GOAL	10 - 48	05:12
Fla St		Fla St30	09:29	Kickoff	Fla St38	07:58	Punt	3 - 8	01:31
Duke		Duke14	07:58	Punt	Duke19	06:24	Punt	3 - 5	01:34
Fla St		Fla St31	06:24	Punt	Fla St39	04:18	Punt	3 - 8	02:06
Duke		Duke08	04:18	Punt	Duke26	01:22	Punt	5 - 18	02:56
Fla St		Fla St25	01:22	Punt	Duke19	11:35	*FIELD GOAL	9 - 56	04:47
Duke	4th	Duke25	11:35	Kickoff	Fla St22	08:58	*FIELD GOAL	5 - 53	02:37
Fla St		Fla St17	08:52	Kickoff	Duke31	05:22	Fumble	6 - 52	03:30
Duke		Duke31	05:22	Fumble	Duke23	02:43	Punt	38	02:39
Fla St		Fla St41	02:43	Punt	Fla St38	00:53	Downs	83	01:50
Duke		Fla St38	00:53	Downs	Fla St45	00:00	End of half	37	00:53



1st Quarter Florida St. wins toss and defers; DU will receive; FSU will defend North end-zone. (15:00) #88 R.Fitzgerald kickoff 61 yards to the Duke04 #5 P.Jones return 18 yards to the Duke22 (#1 S.Brown). Duke drive starts at 14:56 1-10 Duke22 (14:56) No Huddle-Shotgun #17 S.Thomas rush middle for 2 yards gain to the Duke24 (#11 P.Payton; #24 K.Kirkland). Duke24 2-8 (14:34) No Huddle-Shotgun #17 S.Thomas rush middle for 1 yard gain to the Duke25 (#11 P.Payton; #8 A.Thomas). (13:53) Shotgun #6 M.Murphy pass complete short right to #15 J.Taylor caught at Duke25, for 1 yard to the Duke26 (#3 Duke25 3-7 K.Knowles II), out of bounds. 4-6 Duke26 (13:25) #41 K.Reynoldson punt 25 yards to the Fla St49, out of bounds at Fla St49. 3 plays, 4 yards, 01:36 Florida St. drive starts at 13:20 R1 (13:20) No Huddle-Shotgun #9 L.Toafili rush left for 12 yards gain to the Duke39 (#1 T.Moore; #4 C.Bergeron), 1ST 1-10 Fla St49 DOWN. 1-10 Duke39 (12:54) No Huddle-Shotgun #11 B.Glenn pass complete short left to #9 L.Toafili caught at Duke43, for 27 yards to the P2 Duke12 (#2 J.Stinson), out of bounds, 1ST DOWN. (12:22) No Huddle-Shotgun #3 K.Davis rush right for 2 yards loss to the Duke14 (#97 W.Williams). 1-10 Duke12 2-12 Duke14 (11:45) No Huddle-Shotgun #3 K.Davis rush middle for 5 yards gain to the Duke09 (#97 W.Williams; #45 O.Nicholas). 3-7 (11:04) No Huddle-Shotgun #11 B.Glenn pass complete short left to #8 H.Williams caught at Duke07, for 4 yards to the Duke09 Duke05 (#26 J. Pickett). 4-3 Duke05 (10:22) #88 R.Fitzgerald field goal attempt from 23 yards GOOD (H: #29 A.Mastromanno, LS: #32 M.Arnold), clock 10:20. Florida St. 3, Duke 0. 6 plays, 46 yards, 03:00 (10:20) #88 R.Fitzgerald kickoff 65 yards to the Duke00, Touchback. Duke drive starts at 10:20 1-10 Duke25 (10:20) No Huddle-Shotgun #6 M.Murphy pass complete short left to #7 J.Harvey caught at Duke27, for 6 yards to the Duke31 (#1 S.Brown) 2-4 Duke31 (09:46) No Huddle-Shotgun #5 P.Jones rush right for 4 yards gain to the Duke35 (#28 J.Cryer; #5 J.Farmer) PENALTY Fla X1 St Offside (#5 J.Farmer) 5 yards from Duke31 to Duke36, 1ST DOWN. NO PLAY. 1-10 Duke36 (09:29) No Huddle-Shotgun #6 M.Murphy pass incomplete short middle to #4 E.Pancol thrown to Fla St45 broken up by #24 K.Kirkland QB hurried by #6 D.Jackson Jr.. 2-10 Duke36 (09:23) No Huddle-Shotgun #5 P.Jones rush right for 3 yards loss to the Duke33 (#11 P.Payton; #9 O.Graham Jr.). (08:42) Shotgun #6 M.Murphy pass incomplete short left to #4 E.Pancol thrown to Fla St50 broken up by #23 F.Cypress II 3-13 Duke33 QB hurried by #95 D.Lyons. 4-13 Duke33 (08:37) #41 K.Reynoldson punt 43 yards to the Fla St24 #15 L.McCoy return for loss of 2 yards to the Fla St22 (#2 J.Stinson). 4 plays, 8 yards, 01:49 Florida St. drive starts at 08:31 1-10 Fla St22 (08:31) Shotgun #11 B.Glenn rush right for 5 yards gain to the Fla St27 (#2 J.Stinson). Fla St27 (08:02) No Huddle-Shotgun #11 B.Glenn rush left for 2 yards gain to the Fla St29 (#1 T.Moore). 2-5 3-3 Fla St29 (07:35) No Huddle-Shotgun #11 B.Glenn pass incomplete short right to #18 L.Thomas thrown to Fla St35 QB hurried by #2 J.Stinson. Fla St29 (07:33) #29 A.Mastromanno punt 50 yards to the Duke21 #14 Q.Brown return 10 yards to the Duke31 (#41 A.Cottrill), out 4-3 of bounds. 3 plays, 7 yards, 01:07 Duke drive starts at 07:24 1-10 Duke31 (07:24) No Huddle-Shotgun #6 M.Murphy pass complete short right to #7 J.Harvey caught at Duke35, for 4 yards to the Duke35 (#23 F.Cypress II). 2-6 Duke35 (07:05) No Huddle-Shotgun #6 M.Murphy pass incomplete short middle to #7 J.Harvey thrown to Duke48 broken up by #23 F.Cypress II. 3-6 Duke35 (07:02) Shotgun #6 M.Murphy pass incomplete short left to #4 E.Pancol thrown to Duke42 broken up by #6 D.Jackson Jr.. Duke35 (06:58) #41 K.Reynoldson punt 45 yards to the Fla St20 fair catch by #15 L.McCoy at Fla St20. 4-6 3 plays, 4 yards, 00:31 Florida St. drive starts at 06:53 1-10 Fla St20 (06:52) Shotgun #11 B.Glenn pass complete short left to #0 J.Douglas caught at Fla St16, for 6 yards to the Fla St26 (#97 W.Williams). 2-4 Fla St26 (06:15) No Huddle-Shotgun #11 B.Glenn pass incomplete short left to #6 J.Brown thrown to Fla St40. 3-4 (06:12) No Huddle-Shotgun #11 B.Glenn pass incomplete short middle to #84 K.Morlock thrown to Fla St40 broken up by Fla St26 #91 K.Charles QB hurried by #7 V.Anthony Jr.. 4-4 Fla St26 (06:00) No Huddle #84 K.Morlock rush left for 31 yards gain to the Duke43 (#1 T.Moore; #14 Q.Brown), 1ST DOWN. R3 1-10 Duke43 (05:24) No Huddle-Shotgun #3 K.Davis rush middle for 16 yards gain to the Duke27 (#3 A.Howard; #12 T.Freeman), 1ST R4 DOWŃ. 1-10 Duke27 (04:56) No Huddle-Shotgun #3 K.Davis rush middle for 3 yards loss to the Duke30 (#44 D.Anderson; #7 V.Anthony Jr.). 2-13 Duke30 (04:20) No Huddle-Shotgun #11 B.Glenn pass incomplete short middle to #1 K.Poitier thrown to Duke28. (04:17) Timeout by FSU. 3-13 Duke30 (04:16) No Huddle-Shotgun #11 B.Glenn pass incomplete short right to #10 M.Benson thrown to Duke22. (04:11) Florida St. field goal attempt from 48 yards NO GOOD blocked by #97 W.Williams (H: #29 A.Mastromanno, LS: #32 4-13 Duke30 M.Arnold), clock 04:08 recovered by Fla St #86 B.Courtney at Duke33, End Of Play. 9 plays, 50 yards, 02:45 Duke drive starts at 04:08 1-10 Duke33 PENALTY Duke Illegal Substitution 5 yards from Duke33 to Duke28. NO PLAY. 1-15 Duke28 (04:04) No Huddle-Shotgun #6 M.Murphy pass complete short left to #4 E.Pancol caught at Duke34, for 10 yards to the Duke38 (#16 Q.Jones) 2-5 Duke38 (03:36) No Huddle-Shotgun #17 S.Thomas rush middle for 3 yards gain to the Duke41 (#95 D.Lyons; #18 C.Riley).

3-2 Duke41 (03:00) No Huddle-Shotgun #6 M.Murphy pass incomplete short right to #8 J.Moore thrown to Duke45 broken up by #8 A.Thomas.





R2

4-2 Duke41 (02:55) #41 K.Reynoldson punt 34 yards to the Fla St25 fair catch by #15 L.McCoy at Fla St25. *3 plays, 8 yards, 01:15*

Florida St. drive starts at 02:53

1-10 Fla St25 (02:53) No Huddle-Shotgun #9 L.Toafili rush middle for 1 yard gain to the Fla St26 (#3 A.Howard; #4 C.Bergeron).

2-9 Fla St26 (02:24) No Huddle-Shotgun #9 L.Toafili rush middle for 0 yards to the Fla St26 (#45 O.Nicholas).

3-9 Fla St26 (01:46) No Huddle-Shotgun #11 B.Glenn pass intercepted by #0 C.Rivers at Fla St36 #0 C.Rivers return 36 yards to the Fla St00 TOUCHDOWN, clock 01:38.

Fla St03 #29 T.Pelino kick attempt good (H: #41 K.Reynoldson, LS: #57 C.Cooper).

Florida St. 3, Duke 7.

3 plays, 1 yards, 01:15 (01:35) #48 R.Degyansky kickoff 62 yards to the Fla St03 #28 S.Singleton Jr. return 21 yards to the Fla St24 (#15 P.Djungu-Sungu).

Florida St. drive starts at 01:33

1-10 Fla St24 (01:33) No Huddle-Shotgun #11 B.Glenn rush left for 12 yards gain to the Fla St36 fumbled by #11 B.Glenn at Fla St28 forced by #45 O.Nicholas recovered by Duke #40 R.Smith at Fla St36, End Of Play.

1 plays, 12 yards, 00:07

Duke drive starts at 01:26

- 1-10 Fla St36 (01:25) Shotgun #14 Q.Brown rush right for 0 yards to the Fla St36 (#28 J.Cryer), out of bounds.
- 2-10 Fla St36 (00:52) Shotgun #17 S.Thomas rush middle for 9 yards gain to the Fla St27 (#28 J.Cryer; #1 S.Brown).

3-1 Fla St27 (00:26) Shotgun #17 S.Thomas rush middle for 1 yard gain to the Fla St26 (#7 M.Jones Jr.), 1ST DOWN. (11:48) Timeout by DU.

		Time		1st D	owns		Conve	ersions			
Summary	Score	Poss	R	Р	Х	Т	3rd	4td	Rushing	Passing	Penalties
Florida St.	3	08:19	3	1	0	4	0-5	1-1	11-79	3-9-1-37	1-5
Duke	7	06:41	1	0	1	2	1-5	0-0	7-13	4-9-0-21	1-5

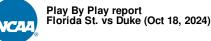




FIRST QUARTER									Fla St				Duk	e	
Score									3				7		
FIRST DOWNS									4				2		
RUSHES-YARDS (NET	Г)								11-79				7-13	3	
PASSING YDS (NET)									37				21		
Passes Cmp-Att-Int									3-9-1				4-9-	0	
TOTAL OFFENSE PL	AYS-YAF	RDS							20-116				16-3	4	
Fumble Returns-Yards									0-0				0-0		
Punt Returns-Yards									12				1-1()	
Kickoff Returns-Yards									1-21				1-18	3	
Interception Returns-Ya	ards								0-0				1-36	6	
Punts (Number-Avg)									1-50.0				4-36	8	
Fumbles-Lost									1-1				0-0		
Penalties-Yards									1-5				1-5		
Possession Time									08:19				06:4	1	
Third-Down Conversion	s								0 of 5				1 of	5	
Fourth-Down Conversion	ons								1 of 1				0 of	0	
Red-Zone Scores-Char	ices								1-1				1-1		
	FL	ORIC	DA ST.							DUł	٢E				
Rushing	No.	Gain	Loss	Net	TD	Lg	Avg	Rushing	No.	Gain	Loss	Net	TD	Lg	Avg
Kyle Morlock	1	31	0	31	0	31	31.0	Star Thomas	5	16	0	16	0	9	3.2
Brock Glenn	3	19	0	19	0	12	6.3	Que'Sean Brown	1	0	0	0	0	0	0.0
Kam Davis	4	21	5	16	0	16	4.0	Peyton Jones	1	0	3	-3	0	0	-3.0
Lawrance Toafili	3	13	0	13	0	12	4.3								
Passing	C-A-I	Y	′ds T	D	Long	I	Sack	Passing	C-A-	I Y	′ds [·]	TD	Lon	g	Sack
Brock Glenn	3-9-1	:	37	0	27		0	Maalik Murphy	4-9-0) 2	21	0	10		0
Receiving	TAR	No.	Yards	YA	.c .	TD	Long	Receiving	TAR	No.	Yards	s Y	AC	TD	Long
Lawrance Toafili	1	1	27	3.	1	0	27	Javon Harvey	3	2	10		4	0	6
Ja'Khi Douglas	1	1	6	1(C	0	6	Eli Pancol	4	1	10		4	0	10
Hykeem Williams	1	1	4	2	2	0	4	Jake Taylor	1	1	1		1	0	1
Landen Thomas	1	0	0	0)	0	0	Jordan Moore	1	0	0		0	0	0
Punting	No.	Yds	Avg	Lon	g	In20	тв	Punting	No.	Yds	Avg	Lo	ng	In20	тв
Alex Mastromanno	1	50	50.0	50)	0	0	Kade Reynoldson	4	147	36.8	4	5	0	0
Punt Returns	No.		Yards	٦	ГD	L	ong	Punt Returns	No.		Yards		TD	L	ong
					0		0	Que'Sean Brown	1		10		0		10
Lawayne McCoy	1		-2		0									-	ong
Lawayne McCoy Kick Returns			-2 Yards		ГD	L	ong	Kick Returns	No.		Yards		TD	L	ung
	1			1			ong 21	Kick Returns Peyton Jones	No.		Yards 18		TD 0		18
Kick Returns Samuel Singleton Jr.	1 No .		Yards	٦	ΓD		-		-	A					•
Kick Returns Samuel Singleton Jr.	1 No. 1	N	Yards 21	٦	D		21	Peyton Jones	1		18		0		18
Kick Returns Samuel Singleton Jr. Tackles Patrick Payton	1 No. 1 UA-A	<u> </u>	Yards 21 Total	٦	TD 0 Sacks		21 TFL 0.5	Peyton Jones Tackles	1 UA-)	18 Total 3		0 Sacks		18 TFL 0.0
Kick Returns Samuel Singleton Jr. Tackles Patrick Payton Shyheim Brown	1 No. 1 UA-A 0-3	<u>\</u>	Yards 21 Total 3	٦	D 0 Sacks 0.0		21 TFL 0.5 0.0	Peyton Jones Tackles Jaylen Stinson Ozzie Nicholas	1 UA- 3-0)	18 Total		0 Sacks 0.0 0.0		18 TFL 0.0 0.0
Kick Returns Samuel Singleton Jr. Tackles	1 No. 1 UA-A 0-3 2-1	\	Yards 21 Total 3 3	٦	D 0 Sacks 0.0 0.0		21 TFL 0.5	Peyton Jones Tackles Jaylen Stinson	1 UA- 3-0 2-1	2	18 Total 3 3		0 Sacks 0.0		18 TFL 0.0

1st 01:38 Duke - #0 C.Rivers 36 yd interception return (#29 T.Pelino kick), 01:15





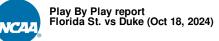
2nd Quarter 1-10 Fla St26 (14:58) Shotgun #17 S.Thomas rush right for 2 yards gain to the Fla St24 (#24 K.Kirkland; #5 J.Farmer) PENALTY Fla St Offside (#5 J.Farmer) 5 yards from Fla St26 to Fla St21. NO PLAY. (14:33) Shotgun #6 M.Murphy pass incomplete short right to #15 J.Taylor thrown to Fla St25 QB hurried by #11 P.Payton. (14:29) No Huddle-Shotgun #17 S.Thomas rush middle for 1 yard loss to the Fla St22 (#28 J.Cryer). 1-5 Fla St21 2-5 Fla St21 3-6 Fla St22 (13:46) No Huddle-Shotgun #6 M.Murphy pass complete short middle to #2 S.Hagans caught at Fla St15, for 11 yards to P3 the Fla St11 (#3 K.Knowles II), 1ST DOWN. 1-10 Fla St11 (13:10) No Huddle-Shotgun #6 M.Murphy pass incomplete short middle to #7 J.Harvey thrown to Fla St00 PENALTY Fla St Offside (#11 P.Payton) 5 yards from Fla St11 to Fla St06. NO PLAY. Fla St06 (13:06) No Huddle-Shotgun #6 M.Murphy pass incomplete short left to #4 E.Pancol thrown to Fla St01. 1-5 Fla St06 (13:03) Shotgun #5 P.Jones rush middle for 2 yards gain to the Fla St04 (#13 S.Lolohea; #95 D.Lyons). 2-5 (12:31) Shotgun #5 P.Jones rush right for 2 yards gain to the Fla St02 (#6 D.Jackson Jr.). Fla St04 3-3 (11:48) Timeout by DU 4-1 Fla St02 (11:47) No Huddle-Shotgun #17 S.Thomas rush middle for 2 yards gain to the Fla St00 TOUCHDOWN, clock 11:43, 1ST R4 DOWN. Fla St03 #29 T.Pelino kick attempt good (H: #41 K.Reynoldson, LS: #57 C.Cooper). Florida St. 3, Duke 14. 10 plays, 36 yards, 04:43 (11:43) #48 R.Degyansky kickoff 58 yards to the Fla St07 #28 S.Singleton Jr. return 26 yards to the Fla St33 (#50 K.O'Connor; #8 D.Stone). Florida St. drive starts at 11:36 1-10 Fla St33 (11:33) No Huddle-Shotgun #11 B.Glenn pass intercepted by #45 O.Nicholas at Fla St40 #45 O.Nicholas return 29 yards to the Fla St11 (#9 L.Toafili). 1 plays, 0 yards, 00:07 Duke drive starts at 11:29 1-10 Fla St11 (11:27) No Huddle-Shotgun #5 P.Jones rush middle for 0 yards to the Fla St11 (#5 J.Farmer; #13 S.Lolohea) (10:47) Shotgun #6 M.Murphy pass incomplete short left to #5 P.Jones thrown to Fla St00 broken up by #18 C.Riley QB 2-10 Fla St11 hurried by #13 S.Lolohea. 3-10 Fla St11 (10:43) No Huddle-Shotgun #5 P.Jones rush middle for 1 yard gain to the Fla St10 (#27 A.Barker). Fla St10 (10:02) #29 T.Pelino field goal attempt from 27 yards GOOD (H: #41 K.Reynoldson, LS: #57 C.Cooper), clock 10:00. 4-9 Florida St. 3, Duke 17. 4 plays, 1 yards, 01:29 (10:00) #48 R.Degyansky kickoff 65 yards to the Fla St00 #28 S.Singleton Jr. return 23 yards to the Fla St23 (#17 V.Floyd; #22 M.Kane) Florida St. drive starts at 09:51 1-10 Fla St23 (09:51) No Huddle-Shotgun #3 K.Davis rush right for 12 yards gain to the Fla St35 (#45 O.Nicholas), 1ST DOWN. 1-10 Fla St35 (09:22) No Huddle-Shotgun #3 K.Davis rush middle for 1 yard gain to the Fla St36 (#96 C.Rorie; #12 T.Freeman). R5 (08:44) No Huddle-Shotgun #14 L.Kromenhoek sacked for loss of 2 yards to the Fla St34 (#3 A.Howard). 2-9 Fla St36 (07:58) No Huddle-Shotgun #14 L.Kromenhoek rush right for 6 yards gain to the Fla St40 (#4 C.Bergerón). 3-11 Fla St34 Fla St40 (07:17) #29 A.Mastromanno punt 52 yards to the Duke08 fair catch by #14 Q.Brown at Duke08. 4-5 4 plays, 17 yards, 02:40 Duke drive starts at 07:11 1-10 Duke08 (07:10) No Huddle-Shotgun #17 S.Thomas rush middle for 2 yards gain to the Duke10 (#6 D.Jackson Jr.). (06:36) No Huddle-Shotgun #17 S.Thomas rush left for 1 yard loss to the Duke09 (#27 A.Barker; #33 E.Joseph). 2-8 Duke10 3-9 Duke09 (05:58) No Huddle-Shotgun #17 S.Thomas rush right for 1 yard gain to the Duke10 (#9 O.Graham Jr.; #5 J.Farmer). Duke10 (05:18) #41 K.Reynoldson punt 46 yards to the Fla St44 blocked by #41 A.Cottrill. 4-8 3 plays, 2 yards, 02:03 Florida St. drive starts at 05:08 (05:06) No Huddle-Shotgun #3 K.Davis rush middle for 3 yards gain to the Fla St47 (#4 C.Bergeron). 1-10 Fla St44 2-7 Fla St47 (04:36) No Huddle-Shotgun #3 K.Davis rush middle for 6 yards gain to the Duke47 (#1 T.Moore). Duke47 (04:09) No Huddle-Shotgun #3 K.Davis rush right for 3 yards gain to the Duke44 (#4 C.Bergeron; #45 O.Nicholas), 1ST R6 3-1 DOWN. 1-10 Duke44 (03:34) No Huddle-Shotgun #14 L.Kromenhoek pass incomplete deep middle to #1 K.Poitier thrown to Duke00 broken up by #5 K.Robinson. 2-10 Duke44 (03:28) No Huddle-Shotgun #9 L.Toafili rush middle for 3 yards gain to the Duke41 (#40 R.Smith; #14 M.Reese) (02:44) No Huddle-Shotgun #14 L.Kromenhoek sacked for loss of 7 yards to the Duke48 (#26 J.Pickett) PENALTY Duke 3-7 Χ7 Duke41 Personal Foul (#7 V.Anthony Jr.) 15 yards from Duke41 to Duke26, 1ST DOWN. NO PLAY. PENALTY Fla St False Start (#53 M.Smith) 5 yards from Duke26 to Duke31. NO PLAY. 1-10 Duke26 (02:39) No Huddle-Shotgun #14 L.Kromenhoek rush left for 4 yards gain to the Duke27 (#4 C.Bergeron; #45 O.Nicholas). 1-15 Duke31 (01:58) No Huddle-Shotgun #14 L.Kromenhoek sacked for loss of 8 yards to the Duke35 (#3 A.Howard). 2-11 Duke27 (01:57) Timeout. 3-19 Duke35 (01:57) No Huddle-Shotgun #14 L.Kromenhoek pass incomplete short right to #10 M.Benson thrown to Duke25. (01:49) #88 R.Fitzgerald field goal attempt from 53 yards GOOD (H: #29 A.Mastromanno, LS: #32 M.Arnold), clock 01:46. 4-19 Duke35 Florida St. 6, Duke 17. 9 plays, 21 yards, 03:22 (01:46) #88 R.Fitzgerald kickoff 63 yards to the Duke02 #5 P.Jones return 18 yards to the Duke20 (#18 L.Thomas; #41 À.Cottrill).

Duke drive starts at 01:41

- 1-10 Duke20 (01:41) No Huddle-Shotgun #17 S.Thomas rush left for 0 yards to the Duke20 (#9 O.Graham Jr.).
- 2-10 Duke20 (00:57) Shotgun #17 S.Thomas rush right for 8 yards gain to the Duke28 (#28 J.Cryer), out of bounds.
- 3-2 Duke28 (00:51) Shotgun #17 S.Thomas rush middle for 1 yard gain to the Duke29 (#5 J.Farmer; #9 O.Graham Jr.).
- (00:48) Timeout by FSU.
- 4-1 Duke29 PENALTY Duke False Start (#50 K.O'Connor) 5 yards from Duke29 to Duke24. NO PLAY.

4-6 Duke24 (00:38) #41 K.Reynoldson punt 53 yards to the Fla St23 #15 L.McCoy return 7 yards to the Fla St30 (#17 V.Floyd; #57

POWERED BY genius sports



C.Cooper).

3 plays, 4 yards, 01:03

Florida St. drive starts at 00:38 1-10 Fla St30 (00:37) No Huddle-Shotgun #14 L.Kromenhoek pass complete short right to #9 L.Toafili caught at Fla St28, for 4 yards to the Fla St34 (#12 T.Freeman), out of bounds.

Fla St34 (00:29) No Huddle-Shotgun #14 L.Kromenhoek rush middle for 0 yards to the Fla St34 (#4 C.Bergeron; #7 V.Anthony Jr.). 2-6 (00:24) Timeout by FSU.

3-6 Fla St34 (00:23) No Huddle-Shotgun #14 L.Kromenhoek pass complete short right to #0 J.Douglas caught at Fla St39, for 8 yards P8 to the Fla St42 (#12 T.Freeman), 1ST DOWN. 1-10 Fla St42 (00:10) No Huddle-Shotgun #14 L.Kromenhoek pass incomplete deep right to #8 H.Williams thrown to Duke30.

2-10 Fla St42 (00:06) No Huddle-Shotgun #14 L.Kromenhoek sacked for loss of 6 yards to the Fla St36 (#97 W.Williams).

5 plays, 6 yards, 00:38

		Time		1st D	owns		Conve	rsions			
Summary	Score	Poss	R	Р	Х	Т	3rd	4td	Rushing	Passing	Penalties
Florida St.	3	07:03	2	1	1	4	2-4	0-0	12-22	2-6-1-12	3-15
Duke	10	07:57	1	1	0	2	1-5	1-1	12-17	1-4-0-11	2-20





3-10

													20.100	
SECOND QUARTER								Fla St				Duke		
Score								3				10		
FIRST DOWNS								4				2		
RUSHES-YARDS (NET	T)							12-22				12-17		
PASSING YDS (NET)								12				11		
Passes Cmp-Att-Int								2-6-1				1-4-0		
TOTAL OFFENSE PL	AYS-YAF	RDS						18-34				16-28		
Fumble Returns-Yards								0-0				0-0		
Punt Returns-Yards								1-7				0-0		
Kickoff Returns-Yards								2-49				1-18		
Interception Returns-Ya	ards							0-0				1-29		
Punts (Number-Avg)								1-52.0				2-49.5	j	
Fumbles-Lost								0-0				0-0		
Penalties-Yards								3-15				2-20		
Possession Time								07:03				07:57		
Third-Down Conversior	าร							2 of 4				1 of 5		
Fourth-Down Conversion	-							0 of 0				1 of 1		
Red-Zone Scores-Char								0-0				1-1		
			DA ST.					00	DU	/E		• •		
Rushing	No.	Gain	Loss	Net T	D Lg	Avg	Rushing	No.	Gain	Loss	Net	TD	Lg	A
Kam Davis	5	25	0) 12	5.0	Star Thomas	8	14	2	12	1	8	1
_awrance Toafili	1	3	0	3 (3.0	Peyton Jones	4	5	0	5	0	2	1
Luke Kromenhoek	6	10	16	-6 (-1.0	i cyton bonco	-	0	U	0	U	-	
Passing	C-A-I	-	-	-	ong	Sack	Passing	C-A-	I Y	′ds T	D	Long		Sac
Luke Kromenhoek	2-5-0				8	3	Maalik Murphy	1-4-(D	11		0
Brock Glenn	0-1-1		0 (-	0	0	maan mapry				0			Ŭ
Receiving	TAR	No.	Yards	YAC	TD	Long	Receiving	TAR	No.	Yards	YA	c ı	ГD	Lon
Ja'Khi Douglas	1	1	8	3	0	8	Sahmir Hagans	1	1	11	4	-	0	11
Lawrance Toafili	1	1	4	6	0	4	Jake Taylor	1	0	0	0		0	0
Landen Thomas	1	0	0	0	0	0	Eli Pancol	1	0	0	0		0	0
Kentron Poitier	1	0	0	0	0	0	Peyton Jones	1	0	0	0		0	0
Punting	No.	Yds			In20	тв	Punting	No.	Yds	Avg			0 In20	т
Alex Mastromanno	1	52	Avg 52.0	Long 52		0			53	53.0	Lon 53	<u> </u>		
Alex Mastromanno	I	52	52.0	52	1	0	Kade Reynoldson TEAM	1					0	
	Ne		Verde	TD				1	46	46.0	46	' D	0	(
Punt Returns Lawayne McCoy	No.		Yards 7	TD		.ong 7	Punt Returns	No.		Yards	Т	0		ong
Kick Returns	No.		Yards	TD		.ong	Kick Returns	No.		Yards	т	D	1.	ong
Samuel Singleton Jr.	2		49	0	•	26	Peyton Jones	1		18		0		18
Tackles	UA-/	Δ	Total	Sac	ks	TFL	Tackles	UA-	-Δ	Total		acks		TFL
Joshua Farmer	0-3		3	0.0		0.0	Cameron Bergeron	2-3		5		0.0		0.0
Omar Graham Jr.	1-2		3	0.0		0.0	Ozzie Nicholas	1-2		3		0.0		0.0
	1-2		2	0.0		0.0	Tre Freeman	2-1		3		0.0		0.0
Ashlynd Barker														
Darrell Jackson Jr.	2-0		2	0.0	J	0.0	Alex Howard	2-0	J	2		2.0		2.0
Qtr Time Scoring P	-													V
2nd 11:43 Duke - #17			,		kick), 1	0-36, 04:4	3							0-
and 10.00 Duke #20	TDaling	- 07 v.d		01.00										0

2nd 10:00 Duke - #29 T.Pelino 27 yd FG, 4-1, 01:29

2nd 01:46 Fla St - #88 R.Fitzgerald 53 yd FG, 9-21, 03:22



3rd Quarter

					ff 60 yard	ds to the	Fla St05	#28 S.Sing	leton Jr. ret	urn 95 yards to	the Duke00		
	Duke03	TOUCHDOW #88 R.Fitzger			ood (H: #	29 A.Ma	astroman	no, LS: #32	M.Arnold).				
						Flor	ida St. 1	3, Duke 17.					
Duke	drivo sta	(14:47) #88 F I rts at 14:44	R.Fitzgerald	l kickoff	60 yards	s to the I	Duke05 #	5 P.Jones r	eturn 21 ya	rds to the Duke	26 (#47 D.Hiebe	ert).	
		(14:43) No H		gun #6	M.Murph	y pass o	complete	short right t	o #14 Q.Bro	own caught at D	uke29, for 5 ya	rds to the	
2-5	Duke31		gun #17 S.							Graham Jr.), ou			55
3-2										uke39 (#27 A.B ackson Jr.; #5 J.		WN.	R5
2-5			gun #6 M.N	lurphy p	bass com	plete sh				at Fla St46, for		Fla St44	P6
1-10	Fla St44	(11:34) No H	uddle-Shot	gun #5	P.Jones	rush rigi	nt for 20	yards gain t	o the Fla St	24 (#22 D.Brow	n), 1ST DOWN.		R7
		(10:58) Shoto (10:16) Shoto								wles II). t Fla St28, for 4	yards loss to th	e Fla St26	
0 10		(#28 J.Cryer)		aun #6	MAuroh	v noos i	noomolot	o obort rich	+ +o #7 Uo	rugu thrown to F			
4-12	Fla St26	(09:37) NO H (09:35) #29 1	Lino fiel	gun #6 d goal a	attempt fi	om 44 y	ards GO	<u>OD (H: #41</u>	K.Reynolds	rvey thrown to F son, LS: #57 C.C	Cooper), clock 0	9:32.	
								3, Duke 20.					
Elori	do Ct duis			ky kicko	ff 43 yard			/ards, 05:12 #84 K.Morl		3 yards to the FI	a St30 (#10 T.F	Reed).	
		/e starts at 09 (09:28) No H		aun #3	K Davis ı	ush riah	t for 4 va	rds gain to	the Fla St34	1 (#45 O.Nichola	as: #99 A Hall)		
			uddle-Shot							L.Toafili throw		3 hurried by	
3-6	Fla St34			gun #14	4 L.Krom	enhoek	rush left i	or 4 yards (gain to the F	⁻ la St38 (#50 K.	O'Connor; #12		
4-2	Fla St38		A.Mastroma	anno pu	nt 48 yar			#14 Q.Brov ards, 01:31	wn return 0	yards to the Du	ke14 (#12 C.Hu	ssey).	
		rts at 07:58											
		¥90 G.Kelly.		0						Hagans thrown		. ,	
2-10 3-9		(07:14) No H	uddle-Shot	gun #6						ke15 (#90 G.Ke ol caught at Duk			
4-5	Duke19		<.Reynolds	on punt	48 yards	s to the F	-la St33 a	#15 L.McCo	y return for	loss of 2 yards	to the Fla St31	(#2	
		J.Stinson; #1	/ V.Floyd).			3 0	lavs 5 va	ards, 01:34					
Flori	da St. driv	ve starts at 06	6:24			υp	layo, o ye	100, 01.04					
		(05:39) No H	uddle-Shot	gun #14						(#45 O.Nicholas M.Benson caug			
3-2	Fla St39		uddle-Shot	gun #3	K.Davis ı	ush mid	dle for 0	yards to the	e Fla St39 (#	#91 K.Charles).			
4-2	Fla St39	(04:28) Time (04:26) #29 #			nt 53 yar								
Duke	drivo sta	rts at 04:18				3 p.	lays, 8 ya	ards, 02:06					
			uddle-Shot	gun #17	7 S.Thom	as rush	middle fo	or 1 vard ga	in to the Du	ke09 (#7 M.Jon	es Jr.; #31 D.W	ard).	
2-9	Duke09	(03:39) No H	uddle-Shot	gun #6	M.Murph	y pass c	complete	short right t	o #8 J.Moo	re caught at Dul	ke17, for 10 yar	ds to the	P8
1 10	Duke19	Duke19 (#3 k						2 varde gair	to the Duk	e42 (#23 F.Cyp	roce II) out of h	ounde	
1-10	Dukers	PENALTY Du										Journus	
1-19	Duke10		uddle-Shot	gun #6	M.Murph					vn caught at Du	ke07, for 15 yaı	rds to the	
2-4	Duke25	(02:13) No H	uddle-Shot	gun #5	P.Jones					6 (#18 C.Riley;			
3-3 4-3	Duke26 Duke26	(01:35) Shoto (01:29) #41 k						to #15 J. l'a	ylor thrown	to Duke28 QB h	iurried by #7 M.	Jones Jr	
		. ,		on punt	-ro yarut			ards, 02:56					
		ve starts at 01				-			"0 L T ""		00 (De
1-10	ria St25	(01:18) No H St35 (#2 J.St							#9 L. I oatili	caught at Fla St	22, for 10 yards	s to the Ha	P9
1-10		(00:51) No H	uddle-Shot	gun #9	L.Toafili	rush righ	nt for 2 ya	ards gain to		7 (#45 O.Nichola			
2-8	Fla St37	(00:15) No H	uddle-Shot	gun #11	1 B.Glenr	n rush rig	ght for 17	' yards gain	to the Duke	e46, out of boun	ds at Duke46, 1	ST DOWN.	R10
			Time		1st D	owne		Conve	rsions				
Sum	mary	Score	Poss	R	P	X	т	3rd	4td	Rushing	Passing	Penalti	es
Floric	da St.	7	05:13	1	1	0	2	0-2	0-0	6-28	2-3-0-17	0-0	-
Duke	1	3	09:47	2	2	0	4	1-4	0-0	8-38	6-9-0-42	1-9	





Score 7 3 FIRST DOWNS 2 4 PASSING VID (NET) 6-28 8-38 PASSING VID (NET) 17 42 PASSING VID (NET) 9-45 17.40 Passes Omp-Mithit 0-0 0-0 TOTAL OFFENSE PLAYS-YARDS 9-45 17.40 Furntle Returns-Yards 0-0 0-0 Furntle Returns-Yards 2-03 0-0 Furntle Number-Avg) 2-50.5 2-48.5 Furntle-Sourd Conversions 0-0 0-0 Fourth-Down Conversions 0-0 0-0 Fourth-Down Conversions 0-0 0-0 Fourth-Down Conversions 0-0 0-0 Fourth-Down Conversions 0-0 0-0 Stock Glenn 1 1 0 10 Fassing C-AI Yds Yds Ydc TD Lawarance Toaliii 2 0 0 0 0 0 Lake Kromenhook 1-4 0 0 0														,				
PIRST DOWNS 2 4 RUSHES-YARDS (NET) 6-28 8-38 Passing Org, Att.Int 2-3-0 6-90 6-90 Passes Org, Att.Int 2-3-0 6-945 17 6-90 Passes Org, Att.Int 2-3-0 6-945 17 6-90 6-90 Purt Rutms-Yards	THIRD QUARTER									Fla St				Duke	÷			
Bases Cing-Attage Site in the sense of t	Score									7				3				
PAASSING YDS (NET) 17 42 Paases Omp-Art-Int 2-3-0 6-3-0 Paases Omp-Art-Int 2-3-0 6-3-0 Paases Omp-Art-Int 2-3-0 6-3-0 Pumble Ratums-Yands 0.0 0.0 0.0 Pumble Ratums-Yands 2-10.3 1.2 1.2 Vent Ratums-Yands 0.0 0.0 0.0 1.2 Punts (Number-Nayo) 2-10.3 1.2 0.0 0.0 Prunts (Number-Nayo) 0.0 0.0 0.0 0.0 0.0 Paalitie-Yands 0.0 0.0 0.0 0.0 0.0 0.0 Paalitie-Yands 0.0 0.0 0.0 0.0 0.0 0.0 Paalitie-Yands 0.0 0.0 1.0 0.0 0.0 0.0 0.0 Red-Zone Scores-Chances 1.1 0 0 1.7 1.7 1.0 1.0 0 0.0 0.0 0.0 0.0 0.0 0.0 0.0 0.0 0.0 <	FIRST DOWNS									2				4				
Passes Cmp-Art.Int 2-3.0 6-9.0 707AL OFFENSE PLAYS-YARDS 94.5 77.80 COTAL OFFENSE PLAYS-YARDS 94.5 77.80 COTAL OFFENSE PLAYS-YARDS 0.0 0.0 0.0 Punt Returns-Yards 2.50.5 2.48.5 Punts (Number Avg) 0.0 0.0 0.0 Prints (Number Avg) 0.0 0.0 0.0 0.0 FLORIDATION OFFENENT 0.0 0.0 0.0 0.0 Red-Kione Scores-Chances 0.0 0.0 0.0 0.0 0.0 0.0 0.0 0.0 0.0 0.0 0.0 0.0 0.0 0.0 0.0 0.0 0.0 0.0 0.0 <th <="" colspan="2" td=""><td>RUSHES-YARDS (NE</td><td>Τ)</td><td></td><td></td><td></td><td></td><td></td><td></td><td></td><td>6-28</td><td></td><td></td><td></td><td>8-38</td><td>i</td><td></td></th>	<td>RUSHES-YARDS (NE</td> <td>Τ)</td> <td></td> <td></td> <td></td> <td></td> <td></td> <td></td> <td></td> <td>6-28</td> <td></td> <td></td> <td></td> <td>8-38</td> <td>i</td> <td></td>		RUSHES-YARDS (NE	Τ)								6-28				8-38	i	
TorAL OFFENSE PLAYS-YARDS 945 17.80 Fundle Ratums-Yards 0.0 0.0 0.0 Undle Ratums-Yards 1-2 1-2 1.21 1.21 Variable Ratums-Yards 2-103 0.0 1.21	PASSING YDS (NET)									17				42				
Fund Betumes Yards	Passes Cmp-Att-Int									2-3-0				6-9-0)			
Punt Returns-Yards 1-2 1.0	TOTAL OFFENSE PL	AYS-YAF	RDS							9-45				17-80)			
Rickoff Returns-Yards 2-103 1-2 0.0 0.0 0.0 0.0 Paradies-Yards 0.0 0.0 0.0 0.0 Paradies-Yards 0.0 0.0 0.0 0.0 0.0 0.0 0.0 0.0 0.0 0.0 0.0 0.0 0.0 0.0 0.0 0.0 0																		

3rd 09:32 Duke - #29 T.Pelino 44 yd FG, 10-48, 05:12





4th Quarter

1	-10	Duke46	(14:59) Shotgun #11 B.Glenn pass complete short left to #0 J.Douglas caught at Duke37, for 19 yards to the Duke27 (#3 A.Howard), 1ST DOWN.	P11											
1	-10	Duke27	(14:29) No Huddle-Shotgun #3 K.Davis rush left for 11 yards gain to the Duke16 (#91 K.Charles), 1ST DOWN.	R12											
1	-10	Duke16	PENALTY Fla St Delay Of Game 5 yards from Duke16 to Duke21. NO PLAY.												
1	-15	Duke21	(13:28) No Huddle-Shotgun #11 B.Glenn pass incomplete short right to #8 H.Williams thrown to Duke15 broken up by #5 K.Robinson.												
2	-15	Duke21	(13:24) No Huddle-Shotgun #11 B.Glenn pass complete short left to #9 L.Toafili caught at Duke25, for 4 yards to the Duke17 (#4 C.Bergeron; #7 V.Anthony Jr.) PENALTY Fla St Illegal Block in Back (#6 J.Brown) 10 yards from Duke21 to												
2	-25	Duke31. NO PLAY. 25 Duke31 (13:02) No Huddle-Shotgun #11 B.Glenn pass complete short right to #9 L.Toafili caught at Duke31, for 2 yards loss to													
			Duke33 (#5 K.Robinson).												
		Duke33 Duke19	(12:14) No Huddle-Shotgun #11 B.Glenn rush right for 14 yards gain to the Duke19 (#1 T.Moore), out of bounds. (11:37) #88 R.Fitzgerald field goal attempt from 38 yards GOOD (H: #29 A.Mastromanno, LS: #32 M.Arnold), clock 11:35.												
Florida St. 16, Duke 20.															
9 plays, 56 yards, 04:47															
(11:35) #88 R.Fitzgerald kickoff 65 yards to the Duke00, Touchback. Duke drive starts at 11:35															
			(11:33) No Huddle-Shotgun #6 M.Murphy pass intercepted by #1 S.Brown at Fla St45, End Of Play PENALTY Fla St	X9											
		24.1020	Holding (#27 A.Barker) 10 yards from Duke25 to Duke35, 1ST DOWN. NO PLAY.	,											
1	-10	Duke35													
1	-10	Fla St21	(10:32) Shotgun #17 S.Thomas rush left for 0 yards to the Fla St21 (#5 J.Farmer; #13 S.Lolohea).												
2	-10	Fla St21	(09:50) Shotgun #5 P.Jones rush right for 1 yard loss to the Fla St22 (#23 F.Cypress II).												
3	-11	Fla St22	(09:07) Shotgun #6 M.Murphy pass incomplete deep left to #4 E.Pancol thrown to Fla St02 broken up by #3 K.Knowles II												
			QB hurried by #5 J.Farmer and #13 S.Lolohea.												
4	-11	Fla St22	(09:02) #29 T.Pelino field goal attempt from 39 yards GOOD (H: #41 K.Reynoldson, LS: #57 C.Cooper), clock 08:58.												
L			Florida St. 16, Duke 23.												
			<i>5 plays, 53 yards, 02:37</i> (08:58) #48 R.Degyansky kickoff 56 yards to the Fla St09 #26 C.Holmes return 24 yards to the Fla St33 (#34 L.Mergott;												
			#22 M.Kane) PENALTY Fla St UNR: Unnecessary Roughness (#48 J.West) 15 yards from Fla St32 to Fla St17.												
F	loric	a St. driv													
			(08:52) No Huddle-Shotgun #11 B.Glenn sacked for loss of 2 yards to the Fla St15 (#40 R.Smith).												
			(08:12) No Huddle-Shotgun #11 B.Glenn pass complete short right to #8 H.Williams caught at Fla St28, for 14 yards to the Fla St29 (#1 T.Moore; #5 K.Robinson), 1ST DOWN.	P13											
1	-10	Fla St29	(07:26) No Huddle-Shotgun #9 L.Toafili rush middle for 6 yards gain to the Fla St35 (#14 M.Reese).												
2	-4	Fla St35	(06:53) No Huddle-Shotgun #9 L.Toafili rush middle for 11 yards gain to the Fla St46 (#4 C.Bergeron), 1ST DOWN.	R14											
1	-10	Fla St46	(06:12) No Huddle-Shotgun #11 B.Glenn pass complete short right to #1 K.Poitier caught at Duke42, for 17 yards to the Duke37 (#2 J.Stinson; #5 K.Robinson), 1ST DOWN.	P15											
1	-10	Duke37	(05:26) No Huddle-Shotgun #3 K.Davis rush left for 6 yards gain to the Duke31 fumbled by #3 K.Davis at Duke33 forced by												
			#96 C.Rorie recovered by Duke #95 P.Watson at Duke31, End Of Play. 6 plays, 52 yards, 03:30												
D	uke	drive sta	rts at 05:22												
1			(05:16) No Huddle-Shotgun #17 S.Thomas rush left for 3 yards gain to the Duke34 (#1 S.Brown).												
		Duke34	(04:32) Shotgun #17 S.Thomas rush right for 3 yards gain to the Duke37 (#8 A.Thomas; #28 J.Cryer).												
3	-4	Duke37	(03:49) No Huddle-Shotgun #17 S.Thomas rush right for 26 yards gain to the Fla St37 (#11 P.Payton) PENALTY Duke												
3	-14	Duke27	Holding (#71 C.Krings) 10 yards from Duke37 to Duke27. NO PLAY. (03:36) Shotgun #6 M.Murphy pass complete short left to #2 S.Hagans caught at Duke22, for 4 yards loss to the Duke23												
4	-18	Duke23	(#33 E.Joseph; #95 D.Lyons). (02:49) #41 K.Reynoldson punt 36 yards to the Fla St41, out of bounds at Fla St41.												
			3 plays, -8 yards, 02:39												
			e starts at 02:43												
			(02:41) No Huddle-Shotgun #9 L.Toafili rush left for 2 yards loss to the Fla St39 (#91 K.Charles).												
			(02:12) No Huddle-Shotgun #11 B.Glenn sacked for loss of 1 yard to the Fla St38 (#99 A.Hall). (02:00) Timeout.												
			(01:59) No Huddle-Shotgun #11 B.Glenn rush right for 9 yards gain to the Fla St47 (#1 T.Moore), out of bounds.	D / -											
4	-4	Fla St47	(01:51) No Huddle-Shotgun #11 B.Glenn pass complete short left to #0 J.Douglas caught at Duke47, for 15 yards to the	P16											
1	-10	Duke38	Duke38 (#4 C.Bergeron), 1ST DOWN. (01:23) No Huddle-Shotgun #11 B.Glenn sacked for loss of 9 yards to the Duke47 (#7 V.Anthony Jr., #97 W.Williams).												
_		D / ·=	(01:18) Timeout by FSU.												
	-	Duke47	PENALTY Fla St False Start (#63 J.Byers) 5 yards from Duke47 to Fla St48. NO PLAY.												
			(01:16) No Huddle-Shotgun #11 B.Glenn pass incomplete short left to #40 A.Williams thrown to Duke40.												
3	-24	FIA 5148	(01:13) No Huddle-Shotgun #11 B.Glenn pass incomplete deep right to #10 M.Benson thrown to Duke32 broken up by #26 J.Pickett PENALTY Fla St Holding declined. The previous play is under automatic review - "Incomplete pass". PLAY												
4	-24	Fla St48	STANDS. (01:00) No Huddle-Shotgun #9 L.Toafili rush middle for 10 yards loss to the Fla St38 (#7 V.Anthony Jr.), TURNOVER ON												
			DOWNS. 8 plays 3 yards 01:50												
П	uke	drive sta	<i>8 plays, -3 yards, 01:50</i> rts at 00:53												
			(00:51) Kneel down by Duke at Fla St40 for loss of 2 yards.												
0	-12	Fla Stan	(00:51) Timeout by FSU. (00:48) Kneel down by Duke at Fla St43 for loss of 3 yards.												
2	-12 -15	Fla St40	(00:48) Kneel down by Duke at Fla St43 for loss of 3 yards. (00:19) Kneel down by Duke at Fla St45 for loss of 2 yards.												
0	15		3 plays, -7 yards, 00:53												





		Time		1st Downs			Conve	ersions			
Summary	Score	Poss	R	Р	Х	т	3rd	4td	Rushing	Passing	Penalties
Florida St.	3	08:51	2	4	0	6	0-3	1-2	11-33	5-8-0-63	5-45
Duke	3	06:09	1	0	1	2	0-3	0-0	8-42	1-2-04	1-10





FOURTH QUARTER									Fla St				Duk	е			
Score									3				3				
FIRST DOWNS									6				2				
RUSHES-YARDS (NET	Г)							11-33				8-42					
PASSING YDS (NET)								63				-4					
Passes Cmp-Att-Int									5-8-0					1-2-0			
TOTAL OFFENSE PL	AYS-YAF	RDS							19-96				10-3	8			
Fumble Returns-Yards									0-0				0-0				
Punt Returns-Yards								0-0					0-0				
Kickoff Returns-Yards									1-23				0-0				
Interception Returns-Ya	ards								0-0			0-0					
Punts (Number-Avg)									0-0.0				1-36.	0			
Fumbles-Lost								1-1				0-0					
Penalties-Yards								5-45			1-10						
Possession Time									08:51				06:0	9			
Third-Down Conversion	IS							0 of 3					0 of 3				
Fourth-Down Conversion	ons								1 of 2			0 of	0				
Red-Zone Scores-Char	ices								0-0				0-0				
	FI		A ST.							DUI	ΚE						
Rushing	No.	Gain	Loss	Net	TD	Lg	Avg	Rushing	No.	Gain	Loss	Net	TD	Lg	Avg		
Kam Davis	2	17	0	17	0	11	8.5	Star Thomas	4	50	0	50	0	44	12.5		
Brock Glenn	5	23	12	12 11 0 14 2.2		Peyton Jones	1	0	1	-1	0	0	-1.0				
Lawrance Toafili	4	17	12	5	0	11	1.2	TEAM	3	0	7	-7	0	0	-2.3		
Passing	C-A-I	Y	ds T	D	Long		Sack	Passing	C-A-I	١	′ds 1	D	Lon	g	Sack		
Brock Glenn	5-8-0	(63	0	19		3	Maalik Murphy	1-2-0		-4	0	0		0		
Receiving	TAR	No.	Yards	YA		ГD	Long	Receiving	TAR	No.	Yards	Y	AC	TD	Long		
Ja'Khi Douglas	2	2	34	1	9	0	19	Sahmir Hagans	1	1	-4		1	0	0		
Kentron Poitier	entron Poitier 1		17	5		0	17	Eli Pancol	1	0	0	0		0 0			
Hykeem Williams	2	1	14	1	1	0	14										
Lawrance Toafili	1	1	-2	-)	2	0	0										
Punting	No.	Yds	Avg	Lor	ng	In20	тв	Punting	No.	Yds	Avg	Loi	ng	In20	тв		
-					-			Kade Reynoldson	1	36	36.0	36	6	0	0		
Punt Returns	No.		Yards		TD	L	.ong	Punt Returns	No.		Yards		TD	L	.ong		
Kick Returns	No. Yards		TD		L	.ong	Kick Returns	No.		Yards		TD	L	.ong			
Caziah Holmes	1		23		0		23										
Tackles	UA-/	UA-A Total		Sacks				Tackles	UA-	4	Total		Sacks		s TFL		
Azareye'h Thomas	0-2	0-2 2		0.0			0.0	Kimari Robinson	1-2		3		0.0		1.0		
Shyheim Brown	1-1	1-1 2		0.0		0.0		Terry Moore	2-1		3	0.0		0.0			
Daniel Lyons	0-1			0.0	0.5		Cameron Bergeron	2-0		2	0.0		0.0				
Edwin Joseph	0-1		1 0.0			0.5		Kendy Charles	2-0		2		0.0		1.0		
Qtr Time Scoring P															V-H		
4th 11:35 Fla St - #8			0 1 5 0	0.50	04.47										3-0		

4th 08:58 Duke - #29 T.Pelino 39 yd FG, 5-53, 02:37

