

February 25, 2023 • Watsco Center - Coral Gables

FINAL STATISTICS



Official Basketball Box Score - Final Florida St. at Miami (FL)

02/25/23 Watsco Center, Coral Gables 2022-23 Men's Basketball

Officials: Roger Ayers, Tommy Morrissey, Nathan Farrell

Florid	la St 85		Re	cord: 9-	20 (7-1	1)												
				FG	3P	FT	Re	ebou	Inds	Fo	uls	ΤР	AS	то	ет	Blo	cks	+/-
NO.	Name		Min	M-A	M-A	M-A	OR	DR	тот	PF	FD	IF	AS	10	31	BS	BA	+/-
3	Cameron Corhen	F	22:40	4-5	0-0	0-1	0	3	3	3	1	8	0	1	0	2	0	12
1	Jalen Warley	G	28:26	4-6	0-0	3-3	1	6	7	0	4	11	5	0	3	1	0	5
4	Caleb Mills	G	29:23	5-8	0-2	3-4	0	2	2	1	2	13	5	2	0	0	0	-4
22	Darin Green Jr.	G	40:00	7-18	3-10	3-3	2	3	5	2	1	20	2	1	4	0	0	1
35	Matthew Cleveland	G	28:45	8-15	1-2	3-3	1	4	5	2	2	20	0	2	1	0	2	19
24	Naheem McLeod		08:13	0-1	0-0	0-0	1	0	1	0	0	0	0	0	0	1	0	-13
0	Chandler Jackson		15:19	4-6	2-3	0-0	0	3	3	0	0	10	2	1	1	1	0	-6
11	Baba Miller		14:25	1-3	1-2	0-0	0	0	0	2	0	3	2	3	1	1	0	-9
51	Sola Adebisi		01:56	0-0	0-0	0-0	0	0	0	0	0	0	0	0	0	0	0	-2
5	De'Ante Green		07:11	0-0	0-0	0-0	0	3	3	2	2	0	0	0	0	0	0	4
12	Tom House		03:42	0-1	0-1	0-0	0	0	0	0	0	0	2	0	0	0	0	-2
Tear	n				•		0	1	1			0		1		-		
Tota	ls			33-63	7-20	12-14	5	25	30	12	12	85	18	11	10	6	2	1
													Т	echn	nical	Fou	ls::N	ONE

Shooting By Period 1st FG% 12-32 37.5% 3PT% 5-14 35.7% 2-2 100% FT% 2nd FG% 21-31 67.7% 3PT% 2-6 33.3% FT% 10-12 83.3% GM FG% 33-63 52.4% 3PT% 7-20 35.0% FT% 12-14 85.7%

Dead Ball Rebounds: 2, 0

<i>l</i> iam	i (FL) - 84		Rec	ord: 23	-6 (14-	5)													
				FG	3P	FT	Re	bou	nds	Fo	uls	ΤР	40	то	ст	Blo	cks	. /	
NO.	Name		Min	M-A	M-A	M-A	OR	DR	тот	PF	FD	IP	A5	10	51	BS	ва	+/-	1
15	Norchad Omier	F	28:51	7-12	1-1	0-1	3	5	8	2	2	15	3	3	1	1	2	9	
2	Isaiah Wong	G	34:19	5-11	3-6	1-2	1	2	3	1	3	14	3	3	0	1	1	3	
4	Bensley Joseph	G	37:17	4-8	1-4	3-3	1	6	7	4	2	12	5	3	0	0	0	-6	2
11	Jordan Miller	G	33:41	9-16	1-2	2-3	1	6	7	1	3	21	2	3	3	0	1	-2	
55	Wooga Poplar	G	29:42	4-9	1-3	2-2	0	1	1	1	1	11	3	0	2	0	1	-2	
1	Anthony Walker		17:28	3-3	0-0	0-0	0	3	3	1	1	6	1	0	1	0	0	-9	G
5	Harlond Beverly		15:14	2-5	1-3	0-0	0	0	0	2	0	5	1	0	0	0	1	-4	
3	Christian Watson		03:28	0-0	0-0	0-0	0	0	0	0	0	0	0	0	0	0	0	6	
Tear	n						1	1	2			0		0					
Tota	ls			34-64	8-19	8-11	7	24	31	12	12	84	18	12	7	2	6	-1	I

	Shooti	ng By Pe	eriod
1 st	FG%	23-35	65.7%
	3PT%	5-9	55.6%
	FT%	3-4	75%
2 nd	FG%	11-29	37.9%
	3PT%	3-10	30.0%
	FT%	5-7	71.4%
GM	FG%	34-64	53.1%
	3PT%	8-19	42.1%
	FT%	8-11	72.7%

Dead Ball Rebounds: 1, 1

	FSU	MIA		FOU					
Biggest lead	4 (ond 0.07)		Points from	FSU	MIA	Period	by P	eriod S	Scoring
	4 (2 nd 2:37)	, ,	Turnovers	12	16		1st	2nd	TOT
Best Scoring Run	11(2 nd 7:26)	14(1 st 4:35)	Paint	44	50	5011		F 4	0.5
Lead Changes	1	1	Second Chance	4	11	FSU	31	54	85
Times Tied	0	3	Fast Breaks	14	18	МІА	54	30	84
Time with Lead	04:59	34:32	Bench	13	11	WIIA	54	30	04

Technical Fouls::NONE





Official Basketball Play by Play - First Half

Florida St. at Miami (FL)

02/25/23 Watsco Center, Coral Gables 2022-23 Men's Basketball

Officials: Roger Ayers, Tommy Morrissey, Nathan Farrell

Period 1

Quarter Starte					
AIA	2 Wong I 4 Jo	seph B 11 Mill	er J	15 Omier N	55 Poplar W
SU	1 Warley J 3 C	orhen C 4 Mills	С	22 Green Jr. D	35 Cleveland M
Game Time	MIA	Score	Diff		FSU
20:00	15 OMIER N jumpball lost			3 CORHEN C jumpba	ıll won
19:39				35 CLEVELAND M 2p	ot FG outside the paint, jump shot bloc
19:39	2 WONG I block (1)				
19:35	15 OMIER N defensive rebound (1)				
19:31	2 WONG I 3pt FG , jump shot made (3)	3-0	3		
19:31	4 JOSEPH B assist (1)				
19:17	15 OMIER N steal (1)			4 MILLS C turnover lo	st ball (1)
19:13	15 OMIER N 2pt FG fast break from turnover in th made (2)	e paint, dunk, 5-0	5		
19:13	55 POPLAR W assist (1)				
19:04				Timeout 30 Sec	
18:42		5-2	3	1 WARLEY J 2pt FG ii	n the paint, layup made (2)
18:42				4 MILLS C assist (1)	
18:19	55 POPLAR W 3pt FG , jump shot made (3)	8-2	6		
18:19	4 JOSEPH B assist (2)				
18:15				35 CLEVELAND M tu	rnover bad pass (1)
18:11	2 WONG I 2pt FG from turnover in the paint, drivi (5)	ng layup made 10-2	8		
18:11	4 JOSEPH B assist (3)				
17:48				3 CORHEN C 2pt FG	in the paint, jump shot missed
17:46	4 JOSEPH B defensive rebound (1)				
17:28	15 OMIER N 2pt FG in the paint, layup missed				
17:26	15 OMIER N offensive rebound (2)				
17:24	15 OMIER N 2pt FG second chance in the paint,	layup made (4) 12-2	10		
17:06		, , ,		3 CORHEN C turnove	er lost ball (1)
17:06				3 CORHEN C substitu	. ,
17:06				24 MCLEOD N substi	tution in
16:50	15 OMIER N 2pt FG from turnover in the paint, dr missed	iving layup			
16:47				defensive rebound (1)
16:36	55 POPLAR W steal (1)			35 CLEVELAND M tu	rnover lost ball (2)
16:33	55 POPLAR W 2pt FG fast break from turnover in dunk, made (5)	the paint, 14-2	12		••
16:16		14-5	9	22 GREEN JR. D 3pt	FG , jump shot made (3)
16:16				1 WARLEY J assist (1)
15:55	4 JOSEPH B 2pt FG outside the paint, step back made (2)	jump shot 16-5	11		·
15:43				1 WARLEY J 2pt FG in	n the paint, pull up jump shot missed
15:40				1 WARLEY J offensive	e rebound (1)
15:40	2 WONG I foul shooting (1 - 1)			1 WARLEY J foul drav	wn (1)
15:40		Time	out media		
15:40	11 MILLER J substitution out				
15:40	1 WALKER A substitution in				
15:40	-	16-6	10	1 WARLEY J free thro	w 1 - 2 made (3)
-	+		9		w 2 - 2 made (4)



02/25/23 Watsco Center, Coral Gables 2022-23 Men's Basketball

Game Time	MIA	Score	Diff	FSU
15:24	4 JOSEPH B turnover bad pass (1)			
14:56				35 CLEVELAND M 2pt FG from turnover outside the paint, pull up jump shot missed
14:52	1 WALKER A defensive rebound (1)			
14:46	4 JOSEPH B 3pt FG , jump shot missed			
14:42				1 WARLEY J defensive rebound (2)
14:33		16-9	7	4 MILLS C 2pt FG outside the paint, jump shot made (2)
14:18	15 OMIER N 2pt FG in the paint, driving layup made (6)	18-9	9	
13:59				35 CLEVELAND M 2pt FG outside the paint, pull up jump shot missed
13:56	1 WALKER A defensive rebound (2)			
13:36	15 OMIER N 2pt FG in the paint, dunk, blocked			
13:36				24 MCLEOD N block (1)
13:31				1 WARLEY J defensive rebound (3)
13:30				4 MILLS C 3pt FG , jump shot missed
13:29	15 OMIER N defensive rebound (3)			
13:29	15 OMIER N foul drawn (1)			35 CLEVELAND M foul personal (1 - 1)
13:29	15 OMIER N substitution out			
13:29	11 MILLER J substitution in			
13:29				1 WARLEY J substitution out
13:29				24 MCLEOD N substitution out
13:29				35 CLEVELAND M substitution out
13:29				0 JACKSON C substitution in
13:29				11 MILLER B substitution in
13:29				51 ADEBISI S substitution in
13:09	1 WALKER A 2pt FG in the paint, dunk, made (2)	20-9	11	
13:09	11 MILLER J assist (1)			
12:56				22 GREEN JR. D 3pt FG , jump shot missed
12:53				22 GREEN JR. D offensive rebound (1)
12:51		20-11	9	22 GREEN JR. D 2pt FG second chance in the paint, floating jump shot made (5)
12:25	2 WONG I 2pt FG in the paint, driving layup blocked			
12:25				0 JACKSON C block (1)
12:22	2 WONG I offensive rebound (1)			
12:22	2 WONG I turnover lost ball (1)			22 GREEN JR. D steal (1)
12:18				0 JACKSON C 3pt FG from turnover, jump shot missed
12:13	11 MILLER J defensive rebound (1)			
12:12	11 MILLER J turnover lost ball (1)			11 MILLER B steal (1)
12:03	1 WALKER A steal (1)			4 MILLS C turnover bad pass (2)
11:57	11 MILLER J 2pt FG fast break from turnover in the paint, layup made (2)	22-11	11	
11:57	2 WONG I assist (1)			
11:35	11 MILLER J steal (1)			22 GREEN JR. D turnover lost ball (1)
11:33	11 MILLER J turnover lost ball (2)			
11:33		Timeou	ut media	
11:33	2 WONG I substitution out			
11:33	5 BEVERLY H substitution in			
11:33				4 MILLS C substitution out
11:33				51 ADEBISI S substitution out
11:33				5 GREEN D substitution in





Game Time	MIA	Score	Diff	FSU
11:33				35 CLEVELAND M substitution in
11:21		22-13	9	0 JACKSON C 2pt FG from turnover in the paint, driving layup made (2)
11:01	1 WALKER A foul drawn (1)			35 CLEVELAND M foul personal (2 - 2)
10:57	55 POPLAR W 2pt FG in the paint, layup made (7)	24-13	11	
10:57	11 MILLER J assist (2)			
10:48		24-15	9	35 CLEVELAND M 2pt FG in the paint, layup made (2)
10:48				11 MILLER B assist (1)
10:28	55 POPLAR W 2pt FG in the paint, layup blocked			
10:28				11 MILLER B block (1)
10:23				0 JACKSON C defensive rebound (1)
10:20	11 MILLER J steal (2)			11 MILLER B turnover bad pass (1)
10:17	11 MILLER J 2pt FG fast break from turnover in the paint, dunk, made (4)	26-15	11	
09:59		26-18	8	22 GREEN JR. D 3pt FG , jump shot made (8)
09:59				11 MILLER B assist (2)
09:38	11 MILLER J 3pt FG , jump shot missed			
09:35				5 GREEN D defensive rebound (1)
09:28		26-21	5	11 MILLER B 3pt FG , jump shot made (3)
09:28				0 JACKSON C assist (1)
09:03	5 BEVERLY H 3pt FG , jump shot missed			
09:00				5 GREEN D defensive rebound (2)
08:46				0 JACKSON C 2pt FG in the paint, floating jump shot missed
08:43	55 POPLAR W defensive rebound (1)			
08:34	1 WALKER A 2pt FG in the paint, layup made (4)	28-21	7	
08:34	4 JOSEPH B assist (4)			
08:18	5 BEVERLY H foul personal (1 - 2)			5 GREEN D foul drawn (1)
08:18	1 WALKER A substitution out			
08:18	55 POPLAR W substitution out			
08:18	2 WONG I substitution in			
08:18	15 OMIER N substitution in			
08:18				0 JACKSON C substitution out
08:18				5 GREEN D substitution out
08:18				11 MILLER B substitution out
08:18				35 CLEVELAND M substitution out
08:18				1 WARLEY J substitution in
08:18				3 CORHEN C substitution in
08:18				4 MILLS C substitution in
08:18				12 HOUSE T substitution in
08:18	4 JOSEPH B substitution out			
08:18	3 WATSON C substitution in			
08:13		28-23	5	1 WARLEY J 2pt FG in the paint, hook shot made (6)
07:48	11 MILLER J 2pt FG in the paint, layup made (6)	30-23	7	
07:48	11 MILLER J foul drawn (1)			3 CORHEN C foul shooting (1 - 3)
07:48		Timeou	it media	
07:48	11 MILLER J free throw 1 - 1 made (7)	31-23	8	
07:35				4 MILLS C 2pt FG in the paint, layup missed
07:33	15 OMIER N defensive rebound (4)			
07:29	5 BEVERLY H 2pt FG fast break in the paint, layup made (2)	33-23	10	
07:29	15 OMIER N assist (1)			





		-		
Game Time	MIA	Score	Diff	FSU
07:14				22 GREEN JR. D 2pt FG outside the paint, step back jump shot missed
07:11	11 MILLER J defensive rebound (2)			
06:55	11 MILLER J 2pt FG in the paint, hook shot missed			
06:50				1 WARLEY J defensive rebound (4)
06:40				22 GREEN JR. D 3pt FG , jump shot missed
06:36	11 MILLER J defensive rebound (3)			
06:21	15 OMIER N 2pt FG outside the paint, turnaround jump shot missed			
06:18				1 WARLEY J defensive rebound (5)
06:12				12 HOUSE T 3pt FG , jump shot missed
06:09	15 OMIER N defensive rebound (5)			
06:05	3 WATSON C substitution out			
06:05	4 JOSEPH B substitution in			
06:05				3 CORHEN C substitution out
06:05				12 HOUSE T substitution out
06:05				11 MILLER B substitution in
06:05				24 MCLEOD N substitution in
	C DEVERING to the bask is the shot made (E)	00.00	10	
05:42	5 BEVERLY H 3pt FG , step back jump shot made (5)	36-23	13	
05:30				11 MILLER B 2pt FG in the paint, driving layup missed
05:27				24 MCLEOD N offensive rebound (1)
05:25				24 MCLEOD N 2pt FG second chance in the paint, layup missed
05:25	15 OMIER N defensive rebound (6)			
05:25	4 JOSEPH B 2pt FG fast break in the paint, layup made (4)	38-23	15	
05:25	15 OMIER N assist (2)			
05:25	4 JOSEPH B foul drawn (1)			22 GREEN JR. D foul shooting (1 - 4)
05:25	5 BEVERLY H substitution out			
05:25	11 MILLER J substitution out			
05:25	1 WALKER A substitution in			
05:25	55 POPLAR W substitution in			
05:25	4 JOSEPH B free throw fast break 1 - 1 made (5)	39-23	16	
04:55			-	11 MILLER B 3pt FG , jump shot missed
04:54				offensive dead ball rebound (1)
04:54				turnover shot clock (8)
04:47	2 WONG I foul drawn (1)			11 MILLER B foul personal (1 - 5)
04:47				1 WARLEY J substitution out
04:47		40.00	10	0 JACKSON C substitution in
04:35	15 OMIER N 3pt FG from turnover, jump shot made (9)	42-23	19	
04:35	1 WALKER A assist (1)			
04:15		42-25	17	22 GREEN JR. D 2pt FG outside the paint, step back jump shot made (10)
04:15				4 MILLS C assist (2)
03:50	4 JOSEPH B 3pt FG , step back jump shot missed			
03:45				22 GREEN JR. D defensive rebound (2)
03:36				4 MILLS C 3pt FG , jump shot missed
03:32	4 JOSEPH B defensive rebound (2)			
03:26	55 POPLAR W 2pt FG in the paint, layup missed			
03:23				22 GREEN JR. D defensive rebound (3)
03:16				22 GREEN JR. D 3pt FG, jump shot missed





02/25/23 Watsco Center, Coral Gables 2022-23 Men's Basketball

Game Time	MIA	Score	Diff	FSU
03:13	4 JOSEPH B defensive rebound (3)			
03:10	55 POPLAR W 2pt FG fast break in the paint, dunk, made (9)	44-25	19	
03:10	4 JOSEPH B assist (5)			
02:49	55 POPLAR W steal (2)			0 JACKSON C turnover bad pass (1)
02:45	1 WALKER A 2pt FG fast break from turnover in the paint, dunk, made (6)	46-25	21	
02:45	55 POPLAR W assist (2)			
02:44				Timeout 30 Sec
02:44	· · · · · · · · · · · · · · · · · · ·	Timeou	t media	
02:44	2 WONG I substitution out			
02:44	15 OMIER N substitution out			
02:44	55 POPLAR W substitution out			
02:44	3 WATSON C substitution in			
02:44	5 BEVERLY H substitution in			
02:44	11 MILLER J substitution in			
02:44				4 MILLS C substitution out
02:44				1 WARLEY J substitution in
02:19				22 GREEN JR. D 3pt FG, jump shot missed
02:16				22 GREEN JR. D offensive rebound (4)
02:15				22 GREEN JR. D 2pt FG second chance outside the paint, jun shot missed
02:13	1 WALKER A defensive rebound (3)			
01:53	4 JOSEPH B 3pt FG , pull up jump shot made (8)	49-25	24	
01:32	11 MILLER J steal (3)			11 MILLER B turnover lost ball (2)
01:29	11 MILLER J foul drawn (2)			11 MILLER B foul shooting (2 - 6)
01:29	11 MILLER J free throw fast break 1 - 2 missed			
01:29	offensive dead ball rebound (1)			
01:29	3 WATSON C substitution out			
01:29	55 POPLAR W substitution in			
01:29				11 MILLER B substitution out
01:29				24 MCLEOD N substitution out
01:29				3 CORHEN C substitution in
01:29				12 HOUSE T substitution in
01:29	11 MILLER J free throw fast break 2 - 2 made (8)	50-25	25	
01:11		50-28	22	0 JACKSON C 3pt FG , jump shot made (5)
01:11				12 HOUSE T assist (1)
00:45	11 MILLER J 2pt FG in the paint, driving layup made (10)	52-28	24	
00:25		52-31	21	0 JACKSON C 3pt FG , jump shot made (8)
00:25				12 HOUSE T assist (2)
00:18	Timeout 30 Sec			
00:18	1 WALKER A substitution out			
00:18	5 BEVERLY H substitution out			
00:18	2 WONG I substitution in			
00:18	15 OMIER N substitution in			
00:01	11 MILLER J 2pt FG in the paint, driving layup made (12)	54-31	23	
00:01	2 WONG I assist (2)	-	-	
	· · ·	OF PERIOD		_





Florida St. - 31

Official Basketball Box Score - First Half Florida St. at Miami (FL)

02/25/23 Watsco Center, Coral Gables 2022-23 Men's Basketball

37.5%

35.7%

100%

37.5%

35.7% 100.0%

Officials: Roger Ayers, Tommy Morrissey, Nathan Farrell

1st FG%

GM FG%

3PT%

FT%

3PT%

FT%

Shooting By Period

12-32

5-14

2-2

12-32

5-14

2-2 Dead Ball Rebounds: 1, 0

			FG	3P	FT	Re	bou	nds	Fo	uls	ТР	AS	то	ST	Blo	cks	+/-
NO.	Name	Min	M-A	M-A	M-A	OR	DR	тот	PF	FD	IF	A D	10	31	BS	ВА	+/-
3	Cameron Corhen F	06:36	0-1	0-0	0-0	0	0	0	1	0	0	0	1	0	0	0	-12
1	Jalen Warley G	12:46	2-3	0-0	2-2	1	4	5	0	1	6	1	0	0	0	0	-20
4	Caleb Mills G	14:01	1-4	0-2	0-0	0	0	0	0	0	2	2	2	0	0	0	-25
22	Darin Green Jr. G	20:00	4-10	2-6	0-0	2	2	4	1	0	10	0	1	1	0	0	-23
35	Matthew Cleveland G	09:46	1-4	0-0	0-0	0	0	0	2	0	2	0	2	0	0	1	-5
24	Naheem McLeod	08:13	0-1	0-0	0-0	1	0	1	0	0	0	0	0	0	1	0	-13
0	Chandler Jackson	09:58	3-5	2-3	0-0	0	1	1	0	0	8	1	1	0	1	0	-5
11	Baba Miller	09:47	1-3	1-2	0-0	0	0	0	2	0	3	2	2	1	1	0	-12
51	Sola Adebisi	01:56	0-0	0-0	0-0	0	0	0	0	0	0	0	0	0	0	0	-2
5	De'Ante Green	03:15	0-0	0-0	0-0	0	2	2	0	1	0	0	0	0	0	0	4
12	Tom House	03:42	0-1	0-1	0-0	0	0	0	0	0	0	2	0	0	0	0	-2
Tean	n					0	1	1			0		1				
Tota	ls		12-32	5-14	2-2	4	10	14	6	2	31	8	10	2	3	1	-23
_			12-32	5-14	2-2	-	10	14	6	2	-	-		_	-	1	

Technical Fouls::NONE

+/-

25

27 20

19

12

2

4 6

23

Miami	i (FL) - 54															
			FG	3P	FT	Re	ebou	nds	Fo	uls	ТР	AS	то	ST	Blo	ocks
NO.	Name	Min	M-A	M-A	M-A	OR	DR	тот	PF	FD	IF	AS	10	31	BS	BA
15	Norchad Omier F	12:23	4-8	1-1	0-0	1	5	6	0	1	9	2	0	1	0	1
2	Isaiah Wong G	14:19	2-3	1-1	0-0	1	0	1	1	1	5	2	1	0	1	1
4	Bensley Joseph G	17:47	3-5	1-3	1-1	0	3	3	0	1	8	5	1	0	0	0
11	Jordan Miller G	15:08	5-7	0-1	2-3	0	3	3	0	2	12	2	2	3	0	0
55	Wooga Poplar G	15:52	4-6	1-1	0-0	0	1	1	0	0	9	2	0	2	0	1
1	Anthony Walker	12:29	3-3	0-0	0-0	0	3	3	0	1	6	1	0	1	0	0
5	Harlond Beverly	08:34	2-3	1-2	0-0	0	0	0	1	0	5	0	0	0	0	0
3	Christian Watson	03:28	0-0	0-0	0-0	0	0	0	0	0	0	0	0	0	0	0
Tean	n					0	0	0			0		0			
Tota	ls		23-35	5-9	3-4	2	15	17	2	6	54	14	4	7	1	3

Shooti	ng By Pe	riod
1 st FG%	23-35	65.7%
3PT%	5-9	55.6%
FT%	3-4	75%
GM FG%	23-35	65.7%
3PT%	5-9	55.6%
FT%	3-4	75.0%

Dead Ball Rebounds: 1, 0

	FSU	MIA							
<u> </u>			Points from	FSU	MIA	Period	by P	eriod S	Scoring
Biggest lead	0 (1 st 20:00)	25 (1 st 1:29)	Turnovers	2	16		1st	2nd	TOT
Best Scoring Run	6(1 st 9:28)	14(1 st 4:35)	Paint	10	34	5011	~	F 4	05
Lead Changes	()	Second Chance	4	2	FSU	31	54	85
Times Tied	()	Fast Breaks	0	18	МІА	54	20	04
Time with Lead	00:00	19:31	Bench	11	11	MIA	54	30	84

Technical Fouls::NONE





2022-23 Men's Basketball

Officials: Roger Ayers, Tommy Morrissey, Nathan Farrell

Period 2

MIA	2 Wong I	4 Joseph B	11 Miller J		15 Omier N	55 Poplar W
FSU	1 Warley J	3 Corhen C	4 Mills C		22 Green Jr. D	35 Cleveland M
Game Time	MIA		Score	Diff		FSU
20:00					0 JACKSON C substi	tution out
20:00					12 HOUSE T substitu	ition out
20:00					4 MILLS C substitutio	on in
20:00					35 CLEVELAND M st	ubstitution in
19:47	11 MILLER J 2pt FG in the paint, layup made	e (14)	56-31	25		
19:47	15 OMIER N assist (3)					
19:34			56-33	23	1 WARLEY J 2pt FG i	in the paint, driving layup made (8)
19:34	4 JOSEPH B foul shooting (1 - 1)				1 WARLEY J foul dra	wn (2)
19:34			56-34	22	1 WARLEY J free thro	ow 1 - 1 made (9)
19:15	11 MILLER J 2pt FG in the paint, layup block	ked				
19:15					3 CORHEN C block (
19:12					22 GREEN JR. D def	
19:04					35 CLEVELAND M 2 missed	pt FG outside the paint, pull up jump shot
19:03	defensive rebound (18)					
18:47	2 WONG I 2pt FG in the paint, pull up jump s	hot made (7)	58-34	24		
18:28	15 OMIER N foul personal (1 - 2)				1 WARLEY J foul dra	
18:21			58-36	22	22 GREEN JR. D 2pt made (12)	FG outside the paint, step back jump sho
18:21					1 WARLEY J assist (2	2)
17:52	15 OMIER N 2pt FG in the paint, turnaround (11)	jump shot made	60-36	24		
17:38			60-38	22	3 CORHEN C 2pt FG (2)	i in the paint, turnaround jump shot made
17:38					22 GREEN JR. D ass	sist (1)
17:16	15 OMIER N turnover bad pass (1)				1 WARLEY J steal (1	
17:13			60-40	20	35 CLEVELAND M 2 alleyoop made (4)	pt FG fast break from turnover in the paint
17:13					4 MILLS C assist (3)	
17:13	15 OMIER N foul shooting (2 - 3)				35 CLEVELAND M fo	oul drawn (1)
17:13	15 OMIER N substitution out					
17:13	1 WALKER A substitution in					
17:13			60-41	19	35 CLEVELAND M fr	ee throw fast break 1 - 1 made (5)
17:02	11 MILLER J 2pt FG in the paint, layup miss	ed				
17:00					3 CORHEN C defens	()
16:54			60-43	17	· · ·	i fast break in the paint, dunk, made (4)
16:54					22 GREEN JR. D ass	
16:34	2 WONG I foul drawn (2)				22 GREEN JR. D fou	l shooting (2 - 1)
16:34	2 WONG I free throw 1 - 2 made (8)		61-43	18		
16:34	2 WONG I free throw 2 - 2 missed					,
16:33					35 CLEVELAND M d	()
16:28			61-45	16	35 CLEVELAND M 2 made (7)	pt FG fast break in the paint, driving layup
16:04	2 WONG I 3pt FG , step back jump shot miss	ed				
16:01					35 CLEVELAND M d	efensive rebound (2)





Game Time	MIA	Score	Diff	FSU
15:35		61-47	14	3 CORHEN C 2pt FG in the paint, layup made (6)
15:35				4 MILLS C assist (4)
15:07	2 WONG I 3pt FG , step back jump shot missed			
15:02				3 CORHEN C defensive rebound (2)
14:47		61-49	12	35 CLEVELAND M 2pt FG in the paint, jump shot made (9)
14:47				1 WARLEY J assist (3)
14:45	Timeout 30 Sec			
14:45		Timeou	it media	•
14:45	1 WALKER A substitution out			
14:45	15 OMIER N substitution in			
14:45				1 WARLEY J substitution out
14:45				3 CORHEN C substitution out
14:45				4 MILLS C substitution out
14:45				0 JACKSON C substitution in
14:45				5 GREEN D substitution in
14:45				11 MILLER B substitution in
14:24	2 WONG I 2pt FG in the paint, driving layup missed			
14:22				0 JACKSON C defensive rebound (2)
14:13	4 JOSEPH B foul personal (2 - 4)			5 GREEN D foul drawn (2)
14:13		Timeou	it media	
14:07				22 GREEN JR. D 2pt FG outside the paint, jump shot missed
14:05	defensive dead ball rebound (2)			
13:35	55 POPLAR W 2pt FG outside the paint, pull up jump shot missed			
13:35	offensive rebound (19)			
13:35	11 MILLER J foul drawn (3)			5 GREEN D foul personal (1 - 2)
13:35	55 POPLAR W substitution out			
13:35	5 BEVERLY H substitution in			
13:25	11 MILLER J 2pt FG second chance in the paint, layup made (16)	63-49	14	
13:01		63-51	12	35 CLEVELAND M 2pt FG outside the paint, jump shot made (11)
13:01				0 JACKSON C assist (2)
12:43	15 OMIER N turnover bad pass (2)			22 GREEN JR. D steal (2)
12:38				11 MILLER B turnover bad pass (3)
12:38	15 OMIER N substitution out			
12:38	1 WALKER A substitution in			
12:24	2 WONG I 2pt FG from turnover outside the paint, pull up jump shot missed			
12:19				5 GREEN D defensive rebound (3)
12:13		63-53	10	0 JACKSON C 2pt FG in the paint, driving layup made (10)
11:44	4 JOSEPH B 2pt FG in the paint, floating jump shot made (10)	65-53	12	
11:44	2 WONG I assist (3)			
11:34	1 WALKER A foul shooting (1 - 5)			35 CLEVELAND M foul drawn (2)
11:34		Timeou	it media	1
11:34	11 MILLER J substitution out			
11:34	15 OMIER N substitution in			
11:34				0 JACKSON C substitution out
11:34				5 GREEN D substitution out
11:34				1 WARLEY J substitution in





Game Time	MIA	Score	Diff	FSU
11:34				3 CORHEN C substitution in
11:34		65-54	11	35 CLEVELAND M free throw 1 - 2 made (12)
11:34		65-55	10	35 CLEVELAND M free throw 2 - 2 made (13)
11:11	2 WONG I 3pt FG, step back jump shot made (11)	68-55	13	
11:11	5 BEVERLY H assist (1)			
10:51		68-57	11	22 GREEN JR. D 2pt FG in the paint, driving layup made (14)
10:28	5 BEVERLY H 2pt FG in the paint, driving layup blocked			
10:28				1 WARLEY J block (1)
10:27				1 WARLEY J defensive rebound (6)
10:27	5 BEVERLY H foul personal (2 - 6)			1 WARLEY J foul drawn (4)
10:13		68-59	9	35 CLEVELAND M 2pt FG in the paint, jump shot made (15)
10:07	1 WALKER A substitution out			
10:07	11 MILLER J substitution in			
10:07				11 MILLER B substitution out
10:07				4 MILLS C substitution in
09:39	4 JOSEPH B 3pt FG , jump shot missed			
09:36				35 CLEVELAND M defensive rebound (3)
09:26		68-61	7	4 MILLS C 2pt FG in the paint, driving layup made (4)
09:15	4 JOSEPH B 2pt FG outside the paint, step back jump shot missed			
09:10				35 CLEVELAND M defensive rebound (4)
09:07				35 CLEVELAND M 2pt FG in the paint, driving layup missed
09:04	4 JOSEPH B defensive rebound (4)			
08:50	5 BEVERLY H 3pt FG , jump shot missed			
08:46				1 WARLEY J defensive rebound (7)
08:44				35 CLEVELAND M 3pt FG , jump shot missed
08:41	4 JOSEPH B defensive rebound (5)			
08:26	2 WONG I turnover lost ball (2)			1 WARLEY J steal (2)
08:21		68-63	5	1 WARLEY J 2pt FG fast break from turnover in the paint, driving layup made (11)
08:00	4 JOSEPH B turnover bad pass (2)			22 GREEN JR. D steal (3)
07:54				1 WARLEY J 2pt FG from turnover outside the paint, pull up jump shot missed
07:50	11 MILLER J defensive rebound (4)			
07:30	15 OMIER N turnover lost ball (3)			1 WARLEY J steal (3)
07:26		68-66	2	22 GREEN JR. D 3pt FG fast break from turnover, jump shot made (17)
07:26				1 WARLEY J assist (4)
07:25	Timeout 30 Sec			
07:25		Timeou	ıt media	
07:25	4 JOSEPH B substitution out			
07:25	55 POPLAR W substitution in			
07:25				35 CLEVELAND M substitution out
07:25				0 JACKSON C substitution in
06:56	11 MILLER J 2pt FG outside the paint, step back jump shot missed			
06:55	15 OMIER N offensive rebound (7)			
06:55	15 OMIER N 2pt FG second chance in the paint, layup made (13)	70-66	4	
06:55	15 OMIER N foul drawn (2)			3 CORHEN C foul shooting (2 - 3)
06:55	5 BEVERLY H substitution out			





Game Time	MIA	Score	Diff	FSU
06:55	4 JOSEPH B substitution in			
06:55	15 OMIER N free throw 1 - 1 missed			
06:51	11 MILLER J offensive rebound (5)			
06:49	Timeout 60 Sec			
06:44	55 POPLAR W 3pt FG second chance, jump shot missed			
06:40				0 JACKSON C defensive rebound (3)
06:24	4 JOSEPH B foul shooting (3 - 7)			22 GREEN JR. D foul drawn (1)
06:24		70-67	3	22 GREEN JR. D free throw 1 - 3 made (18)
06:24		70-68	2	22 GREEN JR. D free throw 2 - 3 made (19)
06:24				0 JACKSON C substitution out
06:24				35 CLEVELAND M substitution in
06:24		70-69	1	22 GREEN JR. D free throw 3 - 3 made (20)
06:06	11 MILLER J 2pt FG in the paint, hook shot missed			
06:03				4 MILLS C defensive rebound (1)
05:56		70-71	-1	4 MILLS C 2pt FG in the paint, driving layup made (6)
05:36	55 POPLAR W foul drawn (1)			4 MILLS C foul shooting (1 - 4)
05:36	55 POPLAR W free throw 1 - 2 made (10)	71-71	0	
05:36			-	3 CORHEN C substitution out
05:36				5 GREEN D substitution in
05:36	55 POPLAR W free throw 2 - 2 made (11)	72-71	1	
05:22		72-73	-1	4 MILLS C 2pt FG in the paint, driving layup made (8)
05:12	2 WONG I turnover lost ball (3)		•	22 GREEN JR. D steal (4)
				22 GREEN JR. D 2pt FG from turnover in the paint, driving la
05:07				missed
05:05	4 JOSEPH B defensive rebound (6)			
04:51	4 JOSEPH B foul drawn (2)			5 GREEN D foul shooting (2 - 5)
04:51	4 JOSEPH B free throw 1 - 2 made (11)	73-73	0	
04:51				1 WARLEY J substitution out
04:51				5 GREEN D substitution out
04:51				0 JACKSON C substitution in
04:51				3 CORHEN C substitution in
04:51	4 JOSEPH B free throw 2 - 2 made (12)	74-73	1	
04:42		74-75	-1	3 CORHEN C 2pt FG in the paint, layup made (8)
04:42				4 MILLS C assist (5)
04:42	55 POPLAR W foul shooting (1 - 8)			3 CORHEN C foul drawn (1)
04:42				3 CORHEN C free throw 1 - 1 missed
04:41	11 MILLER J defensive rebound (6)			
04:25	jump ball situation			
04:25	4 JOSEPH B turnover lost ball (3)			0 JACKSON C steal (1)
04:10				35 CLEVELAND M 2pt FG from turnover in the paint, driving
04:10	15 OMIER N block (1)			layup blocked
04:06	11 MILLER J defensive rebound (7)			
03:54	11 MILLER J 2pt FG in the paint, layup made (18)	76-75	1	
03:42	4 JOSEPH B foul shooting (4 - 9)		· · ·	4 MILLS C foul drawn (1)
03:42		Timeou	t media	
03:42	1			0 JACKSON C substitution out
03:42				1 WARLEY J substitution in
03:42		76-76	0	4 MILLS C free throw 1 - 2 made (9)
				4 MILLS C free throw 1 - 2 made (9) 4 MILLS C free throw 2 - 2 made (10)
03:42		76-77	-1	4 MILLO G IREE LITOW 2 - 2 Made (10)



Game Time	MIA	Score	Diff	FSU
03:18	55 POPLAR W 3pt FG , jump shot missed			
03:13				4 MILLS C defensive rebound (2)
03:08	11 MILLER J foul shooting (1 - 10)			4 MILLS C foul drawn (2)
03:08				4 MILLS C free throw 1 - 2 missed
03:08				offensive dead ball rebound (2)
03:08		76-78	-2	4 MILLS C free throw 2 - 2 made (11)
02:40	11 MILLER J turnover lost ball (3)			35 CLEVELAND M steal (1)
02:37		76-80	-4	35 CLEVELAND M 2pt FG fast break from turnover in the paint, dunk, made (17)
02:18	2 WONG I 3pt FG , step back jump shot made (14)	79-80	-1	
01:54				22 GREEN JR. D 3pt FG , jump shot missed
01:49				35 CLEVELAND M offensive rebound (5)
01:47				22 GREEN JR. D 3pt FG second chance, jump shot missed
01:45	2 WONG I defensive rebound (2)			
01:28	2 WONG I 3pt FG , step back jump shot missed			
01:24				3 CORHEN C defensive rebound (3)
01:02				22 GREEN JR. D 3pt FG , jump shot missed
00:59	2 WONG I defensive rebound (3)			
00:40	11 MILLER J 2pt FG in the paint, hook shot missed			
00:38	15 OMIER N offensive rebound (8)			
00:38	15 OMIER N 2pt FG second chance in the paint, dunk, made (15)	81-80	1	
00:33				Timeout 60 Sec
00:22		81-82	-1	4 MILLS C 2pt FG in the paint, floating jump shot made (13)
00:14	2 WONG I foul drawn (3)			3 CORHEN C foul personal (3 - 6)
00:11	15 OMIER N 2pt FG in the paint, layup blocked			
00:11				3 CORHEN C block (2)
00:08	4 JOSEPH B offensive rebound (7)			
00:06	11 MILLER J 3pt FG second chance, jump shot made (21)	84-82	2	
00:06	55 POPLAR W assist (3)			
00:00		84-85	-1	35 CLEVELAND M 3pt FG , jump shot made (20)
00:00				1 WARLEY J assist (5)
	E	ND OF GAME		
	Μ	IIA 84-85 FSU		





Florida St. - 54

Official Basketball Box Score - Second Half Florida St. at Miami (FL)

02/25/23 Watsco Center, Coral Gables 2022-23 Men's Basketball

Officials: Roger Ayers, Tommy Morrissey, Nathan Farrell

				FG	3P	FT	Re	bou	nds	Fo	uls	ТР	10	то	ет	Blo	cks	+/-
NO.	Name	Mi	n	M-A	M-A	M-A	OR	DR	тот	PF	FD	IF	A3		31	BS	BA	+/-
3	Cameron Corhen	F 16:	04	4-4	0-0	0-1	0	3	3	2	1	8	0	0	0	2	0	24
1	Jalen Warley 0	G 15:	40	2-3	0-0	1-1	0	2	2	0	3	5	4	0	3	1	0	25
4	Caleb Mills 0	G 15:	22	4-4	0-0	3-4	0	2	2	1	2	11	3	0	0	0	0	21
22	Darin Green Jr.	G 20:	00	3-8	1-4	3-3	0	1	1	1	1	10	2	0	3	0	0	24
35	Matthew Cleveland	G 18:	59	7-11	1-2	3-3	1	4	5	0	2	18	0	0	1	0	1	24
12	Tom House	00:	00	0-0	0-0	0-0	0	0	0	0	0	0	0	0	0	0	0	0
0	Chandler Jackson	05:	21	1-1	0-0	0-0	0	2	2	0	0	2	1	0	1	0	0	-1
5	De'Ante Green	03:	56	0-0	0-0	0-0	0	1	1	2	1	0	0	0	0	0	0	0
11	Baba Miller	04:	38	0-0	0-0	0-0	0	0	0	0	0	0	0	1	0	0	0	3
Tean	n						0	0	0			0		0				
Tota	ls			21-31	2-6	10-12	1	15	16	6	10	54	10	1	8	3	1	24
													Те	echn	ical	Foul	s::N	ONE

Shooting By Period 2 nd FG% 21-31 67.7											
2nd FG% 21-31 67.7	Shooting By Period										
-	7%										
3PT% 2-6 33.3	3%										
FT% 10-12 83.3	3%										
GM FG% 21-31 67.7	7%										
3PT% 2-6 33.3	3%										
FT% 10-12 83.3	3%										

Dead Ball Rebounds: 1,0

FG 3P FT Rebounds Fouls Blocks то ST TΡ AS +/-OR DR TOT PF FD BS NO. Name Min M-A M-A M-A BA 15 Norchad Omier F 16:28 3-4 0-0 0-1 2 0 2 2 1 6 1 3 0 1 1 -16 2 Isaiah Wong G 20:00 3-8 2-5 1-2 0 2 2 0 2 9 1 2 0 0 0 -24 Bensley Joseph G 19:30 2-2 3 4 4 0 2 0 -26 4 1-3 0-1 1 4 1 0 0 11 Jordan Miller G 18:33 4-9 1-1 0-0 3 4 1 9 0 0 0 1 -21 1 1 1 55 Wooga Poplar 2-2 1 2 G 13:50 0-3 0-2 0 0 0 1 1 0 0 0 0 -14 0-0 1 Anthony Walker 04:59 0-0 0-0 0 0 0 1 0 0 0 0 0 0 0 -11 5 Harlond Beverly 06:40 0-2 0 0 0 -8 0-1 0-0 0 0 0 1 1 0 0 1 1 1 2 0 0 Team Totals 11-29 3-10 5-7 5 9 14 10 6 30 4 8 0 -24 1 3

 	 	 	_

Shooti	Shooting By Period										
2 nd FG%	11-29	37.9%									
3PT%	3-10	30.0%									
FT%	5-7	71.4%									
GM FG%	11-29	37.9%									
3PT%	3-10	30.0%									
FT%	5-7	71.4%									

Dead Ball Rebounds: 0, 1

	FSU	MIA				
Biggest lead	4 (2 nd 2:37)	25 (2 nd 19:47)				
Best Scoring Run	11(2 nd 7:26)	5(2 nd 0:38)				
Lead Changes		11				
Times Tied	3					
Time with Lead	04:59	14:48				

Points from	FSU	MIA	Peri
Turnovers	10	0	
Paint	34	16	
Second Chance	0	9	FS
Fast Breaks	14	0	N.A.I
Bench	2	0	IVIL

Technical Fouls::NONE

IA		Period	by Pe	eriod S	Scoring
0	Î		1st	2nd	TOT
6	Î	FSU	31	E A	05
9		F30	31	54	85
0		МІА	54	30	84
0		IVITA	54	30	04



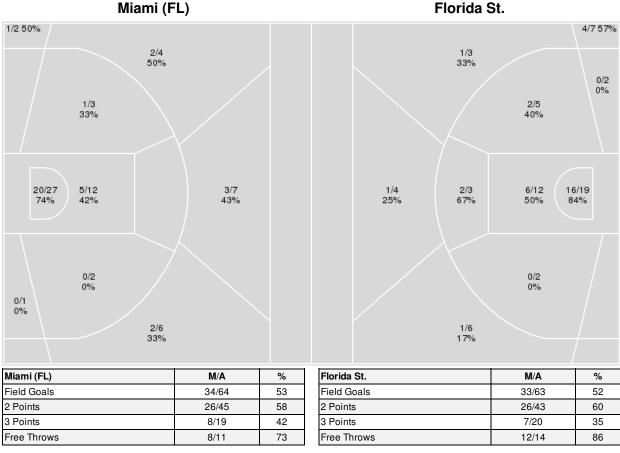


Officials: Roger Ayers, Tommy Morrissey, Nathan Farrell

 $\{ Players => 0, 1, 2, 3, 4, 5, 10, 11, 12, 13, 15, 23, 24, 32, 55; \} FG$ Types => All; Results => All;

Miami (FL)

 $\{ Players => 0, 1, 3, 4, 5, 10, 11, 12, 21, 22, 24, 33, 35, 40, 41, 42, 43,$ 44, 45, 51; } FG Types => All; Results => All;







5/23 Watsco Center, Coral Gabl 2022-23 Men's Basketball

Officials: Roger Ayers, Tommy Morrissey, Nathan Farrell

Florida St.

No	Name	Mi	ns	Sc	ore	Point	s Diff	Points	per Min	Ass	sists	Rebo	ounds	Ste	als	Turn	overs
NO	Name	On	Off	On	Off	On	Off	On	Off	On	Off	On	Off	On	Off	On	Off
0	Chandler Jackson	15:19	24:41	28 - 34	57 - 50	-6	7	1.83	2.31	8	10	10	20	4	6	6	5
1	Jalen Warley	28:26	11:34	65 - 60	20 - 24	5	-4	2.29	1.73	12	6	22	8	6	4	6	5
3	Cameron Corhen	22:40	17:20	58 - 46	27 - 38	12	-11	2.56	1.56	12	6	16	14	6	4	3	8
4	Caleb Mills	29:23	10:37	59 - 63	26 - 21	-4	5	2.01	2.45	12	6	23	7	9	1	8	3
5	De'Ante Green	07:11	32:49	16 - 12	69 - 72	4	-3	2.23	2.10	4	14	5	25	2	8	2	9
11	Baba Miller	14:25	25:35	24 - 33	61 - 51	-9	10	1.66	2.38	5	13	11	19	3	7	7	4
12	Tom House	03:42	36:18	8 - 10	77 - 74	-2	3	2.16	2.12	2	16	2	28	0	10	0	11
22	Darin Green Jr.	40:00	00:00	85 - 84	0 - 0	1	0	2.12	0.00	18	0	30	0	10	0	11	0
24	Naheem McLeod	08:13	31:47	9 - 22	76 - 62	-13	14	1.10	2.39	2	16	8	22	0	10	4	7
35	Matthew Cleveland	28:45	11:15	71 - 52	14 - 32	19	-18	2.47	1.24	15	3	22	8	8	2	6	5
51	Sola Adebisi	01:56	38:04	2 - 4	83 - 80	-2	3	1.03	2.18	0	18	1	29	2	8	2	9

Miami (FL)

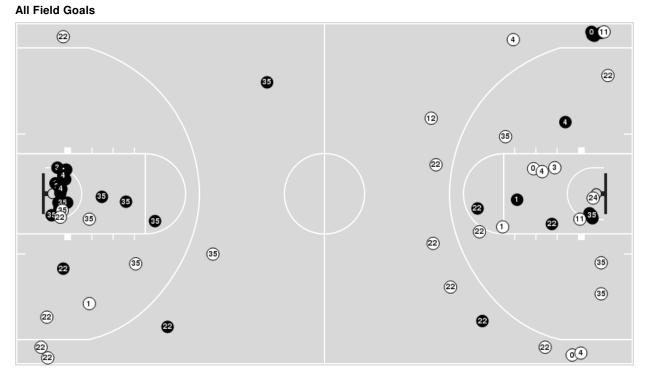
No	Name	Mi	ns	Sc	ore	Poin	ts Diff	Points	per Min	Ass	sists	Rebo	ounds	Ste	als	Turn	overs
NO	Name	On	Off	On	Off	On	Off	On	Off	On	Off	On	Off	On	Off	On	Off
1	Anthony Walker	17:28	22:32	32 - 41	52 - 44	-9	8	1.83	2.31	9	9	9	22	5	2	4	8
2	Isaiah Wong	34:19	05:41	72 - 69	12 - 16	3	-4	2.10	2.11	16	2	29	2	5	2	12	0
3	Christian Watson	03:28	36:32	8 - 2	76 - 83	6	-7	2.31	2.08	1	17	5	26	1	6	0	12
4	Bensley Joseph	37:17	02:43	77 - 83	7 - 2	-6	5	2.07	2.58	17	1	26	5	7	0	12	0
5	Harlond Beverly	15:14	24:46	31 - 35	53 - 50	-4	3	2.04	2.14	6	12	11	20	2	5	4	8
11	Jordan Miller	33:41	06:19	71 - 73	13 - 12	-2	1	2.11	2.06	14	4	26	5	6	1	11	1
15	Norchad Omier	28:51	11:09	65 - 56	19 - 29	9	-10	2.25	1.70	13	5	27	4	3	4	9	3
55	Wooga Poplar	29:42	10:18	64 - 66	20 - 19	-2	1	2.15	1.94	14	4	22	9	6	1	8	4



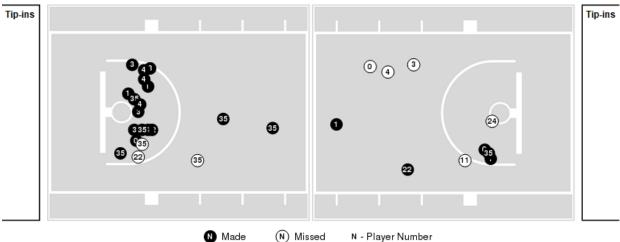


Officials: Roger Ayers, Tommy Morrissey, Nathan Farrell

 $Players => 0, 1, 3, 4, 5, 10, 11, 12, 21, 22, 24, 33, 35, 40, 41, 42, 43, 44, 45, 51 FG \ Types => All Results => All Players => All Player$ Florida St.



Blow Up Chart



Florida St.	M/A	%	Florida St.	M/A	%
Field Goals	33/63	52	Points in the Paint	44 (22 / 31)	71
2 Points	26/43	60	Fast Break Points	14 (7/7)	100
3 Points	7/20	35	Second Chance Points	4 (3/6)	50
Free Throws	12/14	86	Effective FG%	58	

N - Player Number

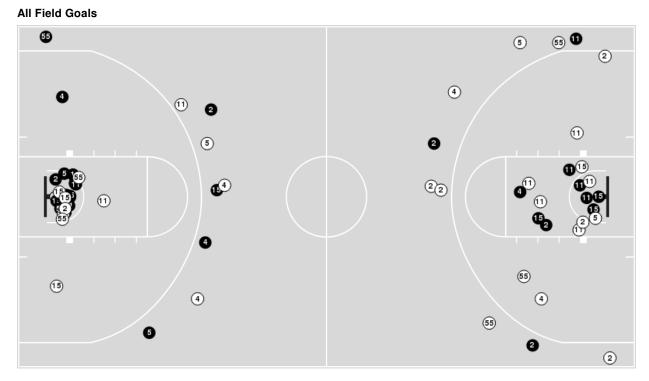




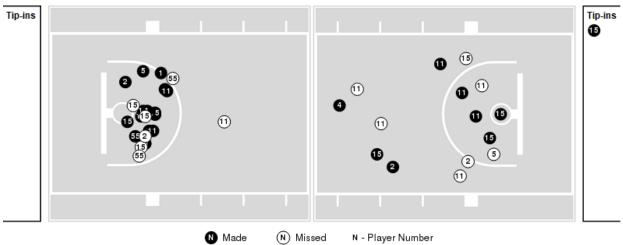
Officials: Roger Ayers, Tommy Morrissey, Nathan Farrell

$Players => 0, 1, 2, 3, 4, 5, 10, 11, 12, 13, 15, 23, 24, 32, 55 FG \ Types => All Results => All \ Players => All \ Players$









N - Player Number

Miami (FL)	M/A	%	Miami (FL)	M/A	%
Field Goals	34/64	53	Points in the Paint	50 (25 / 39)	64
2 Points	26/45	58	Fast Break Points	18 (10/11)	91
3 Points	8/19	42	Second Chance Points	11 (5/7)	71
Free Throws	8/11	73	Effective FG%	59	





Florida St.

02/25/23 Watsco Center, Coral Gables 2022-23 Men's Basketball

Lineup	Quarter On	Time On	Quarter Off	Time Off	Time on Court	Score	Score Diff	Reb	Stl	Tov	Ass	PPP
1- Warley J/ 3- Corhen C/ 4- Mills C/ 22- Green Jr. D/ 35- Cleveland M/	1	20:00	1	17:06	02:54	2-12	-10	0	0	3	1	0.3333
1- Warley J/ 4- Mills C/ 22- Green Jr. D/ 24- McLeod N/ 35- Cleveland M/	1	17:06	1	13:29	03:37	7-6	1	4	0	1	1	1.0174
0- Jackson C/ 4- Mills C/ 11- Miller B/ 22- Green Jr. D/ 51- Adebisi S/	1	13:29	1	11:33	01:56	2-4	-2	1	2	2	0	0.5000
0- Jackson C/ 5- Green D/ 11- Miller B/ 22- Green Jr. D/ 35- Cleveland M/	1	11:33	1	08:18	03:15	10-6	4	3	0	1	3	1.6667
1- Warley J/ 3- Corhen C/ 4- Mills C/ 12- House T/ 22- Green Jr. D/	1	08:18	1	06:05	02:13	2-5	-3	2	0	0	0	0.4000
1- Warley J/ 4- Mills C/ 11- Miller B/ 22- Green Jr. D/ 24- McLeod N/	1	06:05	1	04:47	01:18	0-6	-6	1	0	1	0	0.0000
0- Jackson C/ 4- Mills C/ 11- Miller B/ 22- Green Jr. D/ 24- McLeod N/	1	04:47	1	02:44	02:03	2-7	-5	2	0	1	1	0.5000
0- Jackson C/ 1- Warley J/ 11- Miller B/ 22- Green Jr. D/ 24- McLeod N/	1	02:44	1	01:29	01:15	0-3	-3	1	0	1	0	0.0000
0- Jackson C/ 1- Warley J/ 3- Corhen C/ 12- House T/ 22- Green Jr. D/	1	01:29	2	20:00	01:29	6-5	1	0	0	0	2	3.0000
1- Warley J/ 3- Corhen C/ 4- Mills C/ 22- Green Jr. D/ 35- Cleveland M/	2	20:00	2	14:45	05:15	18-7	11	5	1	0	6	1.8219
0- Jackson C/ 5- Green D/ 11- Miller B/ 22- Green Jr. D/ 35- Cleveland $$\rm M'$$	2	14:45	2	11:34	03:11	4-4	0	2	1	1	1	1.0000
1- Warley J/ 3- Corhen C/ 11- Miller B/ 22- Green Jr. D/ 35- Cleveland M/	2	11:34	2	10:07	01:27	6-3	3	1	0	0	0	2.0833
1- Warley J/ 3- Corhen C/ 4- Mills C/ 22- Green Jr. D/ 35- Cleveland M/	2	10:07	2	07:25	02:42	7-0	7	3	3	0	1	1.1667
0- Jackson C/ 1- Warley J/ 3- Corhen C/ 4- Mills C/ 22- Green Jr. D/	2	07:25	2	06:24	01:01	2-2	0	1	0	0	0	2.2727
1- Warley J/ 3- Corhen C/ 4- Mills C/ 22- Green Jr. D/ 35- Cleveland M/	2	06:24	2	05:36	00:48	3-1	2	1	0	0	0	2.0833
1- Warley J/ 4- Mills C/ 5- Green D/ 22- Green Jr. D/ 35- Cleveland M/	2	05:36	2	04:51	00:45	2-2	0	0	1	0	0	1.0000
0- Jackson C/ 3- Corhen C/ 4- Mills C/ 22- Green Jr. D/ 35- Cleveland M/	2	04:51	2	03:42	01:09	2-3	-1	0	1	0	1	0.8197
1- Warley J/ 3- Corhen C/ 4- Mills C/ 22- Green Jr. D/ 35- Cleveland M/	2	03:42	2	00:00	03:42	10-8	2	3	1	0	1	1.4793





2022-23 Men's Basketball

Miami (FL)												
Lineup	Quarter On	Time On	Quarter Off	Time Off	Time on Court	Score	Score Diff	Reb	Stl	Τον	Ass	PPP
2- Wong I/ 4- Joseph B/ 11- Miller J/ 15- Omier N/ 55- Poplar W/	1	20:00	1	15:40	04:20	16-5	11	3	2	0	4	2.0000
1- Walker A/ 2- Wong I/ 4- Joseph B/ 15- Omier N/ 55- Poplar W/	1	15:40	1	13:29	02:11	2-4	-2	3	0	1	0	0.5000
1- Walker A/ 2- Wong I/ 4- Joseph B/ 11- Miller J/ 55- Poplar W/	1	13:29	1	11:33	01:56	4-2	2	2	2	3	2	0.8000
1- Walker A/ 4- Joseph B/ 5- Beverly H/ 11- Miller J/ 55- Poplar W/	1	11:33	1	08:18	03:15	6-10	-4	1	1	0	2	1.0000
2- Wong I/ 4- Joseph B/ 5- Beverly H/ 11- Miller J/ 15- Omier N/	1	08:18	1	08:18	00:00	0-0	0	0	0	0	0	0.0000
2- Wong I/ 3- Watson C/ 5- Beverly H/ 11- Miller J/ 15- Omier N/	1	08:18	1	06:05	02:13	5-2	3	4	0	0	1	1.1261
2- Wong I/ 4- Joseph B/ 5- Beverly H/ 11- Miller J/ 15- Omier N/	1	06:05	1	05:25	00:40	5-0	5	1	0	0	1	2.5000
1- Walker A/ 2- Wong I/ 4- Joseph B/ 15- Omier N/ 55- Poplar W/	1	05:25	1	02:44	02:41	8-2	6	2	1	0	3	1.4706
1- Walker A/ 3- Watson C/ 4- Joseph B/ 5- Beverly H/ 11- Miller J/	1	02:44	1	01:29	01:15	3-0	3	1	1	0	0	2.0833
1- Walker A/ 4- Joseph B/ 5- Beverly H/ 11- Miller J/ 55- Poplar W/	1	01:29	1	00:18	01:11	3-6	-3	0	0	0	0	2.0833
2- Wong I/ 4- Joseph B/ 11- Miller J/ 15- Omier N/ 55- Poplar W/	1	00:18	2	17:13	03:05	8-9	-1	1	0	1	2	1.3333
1- Walker A/ 2- Wong I/ 4- Joseph B/ 11- Miller J/ 55- Poplar W/	2	17:13	2	14:45	02:28	1-9	-8	0	0	0	0	0.2577
2- Wong I/ 4- Joseph B/ 11- Miller J/ 15- Omier N/ 55- Poplar W/	2	14:45	2	13:35	01:10	0-0	0	1	0	0	0	0.0000
2- Wong I/ 4- Joseph B/ 5- Beverly H/ 11- Miller J/ 15- Omier N/	2	13:35	2	12:38	00:57	2-2	0	0	0	1	0	1.0000
1- Walker A/ 2- Wong I/ 4- Joseph B/ 5- Beverly H/ 11- Miller J/	2	12:38	2	11:34	01:04	2-2	0	0	0	0	1	1.0000
1- Walker A/ 2- Wong I/ 4- Joseph B/ 5- Beverly H/ 15- Omier N/	2	11:34	2	10:07	01:27	3-6	-3	0	0	0	1	1.5000
2- Wong I/ 4- Joseph B/ 5- Beverly H/ 11- Miller J/ 15- Omier N/	2	10:07	2	07:25	02:42	0-7	-7	3	0	3	0	0.0000
2- Wong I/ 5- Beverly H/ 11- Miller J/ 15- Omier N/ 55- Poplar W/	2	07:25	2	06:55	00:30	2-0	2	1	0	0	0	2.0000
2- Wong I/ 4- Joseph B/ 11- Miller J/ 15- Omier N/ 55- Poplar W/	2	06:55	2	00:00	06:55	14-19	-5	8	0	3	1	1.1475





Florida St.

Officials: Roger Ayers, Tommy Morrissey, Nathan Farrell

Lineup Time Score Score Diff Pts/Min Reb StI Tov Ass PPP 1- Warley J/ 3- Corhen C/ 4- Mills C/ 22- Green Jr. D/ 35- Cleveland M/ 2.6059 5 1.3298 15:21 40-28 12 12 3 9 0- Jackson C/ 5- Green D/ 11- Miller B/ 22- Green Jr. D/ 35- Cleveland M/ 14-10 4 5 4 06:26 2.1762 2 1.4000 1 1- Warley J/ 4- Mills C/ 22- Green Jr. D/ 24- McLeod N/ 35- Cleveland M/ 03:37 7-6 1 1.9355 4 0 1 1 1.0174 1- Warley J/ 3- Corhen C/ 4- Mills C/ 12- House T/ 22- Green Jr. D/ -3 2 02:13 2-5 0.9023 0 0 0 0.4000 0- Jackson C/ 4- Mills C/ 11- Miller B/ 22- Green Jr. D/ 24- McLeod N/ 2-7 -5 0.9756 2 02:03 0 1 1 0.5000 0- Jackson C/ 4- Mills C/ 11- Miller B/ 22- Green Jr. D/ 51- Adebisi S/ 01:56 2-4 -2 1.0345 1 2 2 0 0.5000 0- Jackson C/ 1- Warley J/ 3- Corhen C/ 12- House T/ 22- Green Jr. D/ 01:29 6-5 1 4.0449 0 0 0 2 3.0000 1- Warley J/ 3- Corhen C/ 11- Miller B/ 22- Green Jr. D/ 35- Cleveland M/ 01:27 6-3 4.1379 0 2.0833 3 1 0 0 1- Warley J/ 4- Mills C/ 11- Miller B/ 22- Green Jr. D/ 24- McLeod N/ 01:18 0-6 -6 0.0000 1 0 1 0 0.0000 0- Jackson C/ 1- Warley J/ 11- Miller B/ 22- Green Jr. D/ 24- McLeod N/ -3 0.0000 0 0.0000 01:15 0-3 1 1 0 0- Jackson C/ 3- Corhen C/ 4- Mills C/ 22- Green Jr. D/ 35- Cleveland M/ -1 1 1 01:09 2-3 1.7391 0 0 0.8197 0- Jackson C/1- Warley J/3- Corhen C/4- Mills C/22- Green Jr. D/ 01:01 2-2 0 1.9672 1 0 0 0 2.2727 1- Warley J/ 4- Mills C/ 5- Green D/ 22- Green Jr. D/ 35- Cleveland M/ 00:45 2-2 0 2.6667 0 1 0 0 1.0000





Lineup	Time	Score	Score Diff	Pts/Min	Reb	Stl	Tov	Ass	PPP
2- Wong I/ 4- Joseph B/ 11- Miller J/ 15- Omier N/ 55- Poplar W/	15:30	38-33	5	2.4516	13	2	4	7	1.3971
1- Walker A/ 2- Wong I/ 4- Joseph B/ 15- Omier N/ 55- Poplar W/	04:52	10-6	4	2.0548	5	1	1	3	1.0593
1- Walker A/ 4- Joseph B/ 5- Beverly H/ 11- Miller J/ 55- Poplar W/	04:26	9-16	-7	2.0301	1	1	0	2	1.2097
1- Walker A/ 2- Wong I/ 4- Joseph B/ 11- Miller J/ 55- Poplar W/	04:24	5-11	-6	1.1364	2	2	3	2	0.5631
2- Wong I/ 4- Joseph B/ 5- Beverly H/ 11- Miller J/ 15- Omier N/	04:19	7-9	-2	1.6216	4	0	4	1	0.7000
2- Wong I/ 3- Watson C/ 5- Beverly H/ 11- Miller J/ 15- Omier N/	02:13	5-2	3	2.2556	4	0	0	1	1.1261
1- Walker A/ 2- Wong I/ 4- Joseph B/ 5- Beverly H/ 15- Omier N/	01:27	3-6	-3	2.0690	0	0	0	1	1.5000
1- Walker A/ 3- Watson C/ 4- Joseph B/ 5- Beverly H/ 11- Miller J/	01:15	3-0	3	2.4000	1	1	0	0	2.0833
1- Walker A/ 2- Wong I/ 4- Joseph B/ 5- Beverly H/ 11- Miller J/	01:04	2-2	0	1.8750	0	0	0	1	1.0000
2- Wong I/ 5- Beverly H/ 11- Miller J/ 15- Omier N/ 55- Poplar W/	00:30	2-0	2	4.0000	1	0	0	0	2.0000



Official Box Score Florida St. vs Miami (FL) Game Totals -- Final Statistics February 25, 2023 at Watsco Center - Coral Gables



Florida St. 85

No.	Player	S	Pts	FG	3FG	FT	OR	DR	TR	PF	Α	то	Blk	Stl	Min	+/-
01	WARLEY, JALEN	G	11	4-6	0-0	3-3	1	6	7	0	5	0	1	3	28	5
03	CORHEN, CAMERON	F	8	4-5	0-0	0-1	0	3	3	3	0	1	2	0	23	12
04	MILLS, CALEB	G	13	5-8	0-2	3-4	0	2	2	1	5	2	0	0	29	-4
22	GREEN JR., DARIN	G	20	7-18	3-10	3-3	2	3	5	2	2	1	0	4	40	1
35	CLEVELAND, MATTHEW	G	20	8-15	1-2	3-3	1	4	5	2	0	2	0	1	29	19
00	JACKSON, CHANDLER	G	10	4-6	2-3	0-0	0	3	3	0	2	1	1	1	15	-6
05	GREEN, DE'ANTE	F	0	0-0	0-0	0-0	0	3	3	2	0	0	0	0	7	4
11	MILLER, BABA	F	3	1-3	1-2	0-0	0	0	0	2	2	3	1	1	14	-9
12	HOUSE, TOM	G	0	0-1	0-1	0-0	0	0	0	0	2	0	0	0	4	-2
24	MCLEOD, NAHEEM	С	0	0-1	0-0	0-0	1	0	1	0	0	0	1	0	8	-13
51	ADEBISI, SOLA	F	0	0-0	0-0	0-0	0	0	0	0	0	0	0	0	2	-2
	TEAM						0	1	1	0		1				
	TOTALS		85	33-63	7-20	12-14	5	25	30	12	18	11	6	10	200	

Game	33-63	52.4%	7-20	35.0%	12-14	85.7%
2nd Half	21-31	68%	2-6	33%	10-12	83%
1st Half	12-32	38%	5-14	36%	2-2	100%
Shooting By Period Period	/ FG	FG%	3FG	3FG%	FT	FT%

Deadball Rebounds: 2,0 Last FG: 2nd-00:00 Biggest Run: 11-0 Largest lead: By 4 at 2nd-02:37 Technical Fouls: None.

Miami (FL) 84

	TOTALS		84	34-64	8-19	8-11	7	24	31	12	18	12	2	7	200	
	TEAM		• •	<u></u>	0.40	0.44	1	1	2	0	4.0	0		-		
05	BEVERLY, HARLOND	G	5	2-5	1-3	0-0	0	0	0	2	1	0	0	0	15	-4
03	WATSON, CHRISTIAN	G	0	0-0	0-0	0-0	0	0	0	0	0	0	0	0	3	6
01	WALKER, ANTHONY	F	6	3-3	0-0	0-0	0	3	3	1	1	0	0	1	17	-9
55	POPLAR, WOOGA	G	11	4-9	1-3	2-2	0	1	1	1	3	0	0	2	30	-2
15	OMIER, NORCHAD	F	15	7-12	1-1	0-1	3	5	8	2	3	3	1	1	29	9
11	MILLER, JORDAN	G	21	9-16	1-2	2-3	1	6	7	1	2	3	0	3	34	-2
04	JOSEPH, BENSLEY	G	12	4-8	1-4	3-3	1	6	7	4	5	3	0	0	37	-6
02	WONG, ISAIAH	G	14	5-11	3-6	1-2	1	2	3	1	3	3	1	0	34	3
	Player	S	Pts	FG	3FG	FT	OR	DR	TR	PF	А	то	Blk	Stl	Min	+/-

Game	34-64	53.1%	8-19	42.1%	8-11	72.7%	
2nd Half	11-29	38%	3-10	30%	5-7	71%	Lar Tec
1st Half	23-35	66%	5-9	56%	3-4	75%	Big
Shooting By Period Period	FG	FG%	3FG	3FG%	FT	FT%	Dea Las

Deadball Rebounds: 1,1 Last FG: 2nd-00:06 Biggest Run: 14-0 Largest lead: By 25 at 2nd-19:47 Technical Fouls: None.

Game Notes:	Score	1st	2nd	тот	Points	FSU	MIA
Officials: Roger Ayers, Tommy Morrissey, Nathan	FSU	31	54	85	In the Paint	44	50
Farrell Attendance: 7972	MIA	54	30	84	Off Turns	12	16
					2nd Chance	4	11
Start Time: 04:06 PM ET End Time: 06:04 PM ET	FSU led for 4:5		for 34:33.		Fast Break	14	18
Game Duration: 1:58	Game was tied Times tied: 3		hanges: 1 1	1	Bench	13	11
Conference Game;	Times ded. J	Leau C	nanges. 1	•	Per Poss	1.181 38/72	1.167 38/72

Official Box Score Florida St. vs Miami (FL) First Half Statistics Only February 25, 2023 at Watsco Center - Coral Gables



Florida St. 31

No.	Player	S	Pts	FG	3FG	FT	OR	DR	TR	PF	Α	ТО	Blk	Stl	Min	+/-
01	WARLEY, JALEN	G	6	2-3	0-0	2-2	1	4	5	0	1	0	0	0	13	-20
03	CORHEN, CAMERON	F	0	0-1	0-0	0-0	0	0	0	1	0	1	0	0	7	-12
04	MILLS, CALEB	G	2	1-4	0-2	0-0	0	0	0	0	2	2	0	0	14	-25
22	GREEN JR., DARIN	G	10	4-10	2-6	0-0	2	2	4	1	0	1	0	1	20	-23
35	CLEVELAND, MATTHEW	G	2	1-4	0-0	0-0	0	0	0	2	0	2	0	0	10	-5
00	JACKSON, CHANDLER	G	8	3-5	2-3	0-0	0	1	1	0	1	1	1	0	10	-5
05	GREEN, DE'ANTE	F	0	0-0	0-0	0-0	0	2	2	0	0	0	0	0	3	4
11	MILLER, BABA	F	3	1-3	1-2	0-0	0	0	0	2	2	2	1	1	10	-12
12	HOUSE, TOM	G	0	0-1	0-1	0-0	0	0	0	0	2	0	0	0	4	-2
24	MCLEOD, NAHEEM	С	0	0-1	0-0	0-0	1	0	1	0	0	0	1	0	8	-13
51	ADEBISI, SOLA	F	0	0-0	0-0	0-0	0	0	0	0	0	0	0	0	2	-2
	TEAM						0	1	1	0		1				
	TOTALS		31	12-32	5-14	2-2	4	10	14	6	8	10	3	2	100	

Shooting By Period Period	d FG	FG%	3FG	3FG%	FT	FT%	Deadball Rebounds: 2,0 Last FG Half: FSU 2nd-00:00
1st Half	12-32	38%	5-14	36%	2-2	100%	
Game	33-63	52.4%	7-20	35.0%	12-14	85.7%	

Miami (FL) 54

No.	Player	S	Pts	FG	3FG	FT	OR	DR	TR	PF	Α	ТО	Blk	Stl	Min	+/-
02	WONG, ISAIAH	G	5	2-3	1-1	0-0	1	0	1	1	2	1	1	0	14	27
04	JOSEPH, BENSLEY	G	8	3-5	1-3	1-1	0	3	3	0	5	1	0	0	18	20
11	MILLER, JORDAN	G	12	5-7	0-1	2-3	0	3	3	0	2	2	0	3	15	19
15	OMIER, NORCHAD	F	9	4-8	1-1	0-0	1	5	6	0	2	0	0	1	12	25
55	POPLAR, WOOGA	G	9	4-6	1-1	0-0	0	1	1	0	2	0	0	2	16	12
01	WALKER, ANTHONY	F	6	3-3	0-0	0-0	0	3	3	0	1	0	0	1	12	2
03	WATSON, CHRISTIAN	G	0	0-0	0-0	0-0	0	0	0	0	0	0	0	0	3	6
05	BEVERLY, HARLOND	G	5	2-3	1-2	0-0	0	0	0	1	0	0	0	0	9	4
	TEAM						0	0	0	0		0				
	TOTALS		54	23-35	5-9	3-4	2	15	17	2	14	4	1	7	100	

Shooting By Period Period	FG	FG%	3FG	3FG%	FT	FT%
1st Half	23-35	66%	5-9	56%	3-4	75%
Game	34-64	53.1%	8-19	42.1%	8-11	72.7%

Deadball Rebounds: 1,1 Last FG Half: MIA 2nd-00:06

Game Notes:	Score	1st	2nd	TOT	Points (This Period)	FSU	MIA
Officials: Roger Ayers, Tommy Morrissey, Nathan Farrell	FSU	31	54	85	In the Paint	10	34
Attendance: 7972	MIA	54	30	84	Off Turns	2	16
					2nd Chance	4	2
Start Time: 04:06 PM ET End Time: 06:04 PM ET					Fast Break	0	18
Game Duration: 1:58					Bench	11	11
Conference Game;					Per Poss	0.795 13/39	1.385 25/39

Official Play-By-Play Florida St. vs Miami (FL) First Half February 25, 2023 at Watsco Center - Coral Gables



Period 1

Time	VISITORS: Florida St.	Score	Margin	HOME: Miami (FL)
19:39	MISSED JUMPER by CLEVELAND, MATTHEW			
19:39				BLOCK by WONG, ISAIAH
19:35				REBOUND (DEF) by OMIER, NORCHAD
19:31		3-0	H 3	GOOD! 3PTR by WONG, ISAIAH
19:31				ASSIST by JOSEPH, BENSLEY
19:17	TURNOVER (LOSTBALL) by MILLS, CALEB			
19:17				STEAL by OMIER, NORCHAD
19:13		5-0	H 5	GOOD! DUNK by OMIER, NORCHAD [FB]
19:13				ASSIST by POPLAR, WOOGA
19:04	TIMEOUT 30SEC			
18:42	GOOD! LAYUP by WARLEY, JALEN	5-2	H 3	
18:42	ASSIST by MILLS, CALEB			
18:19		8-2	H 6	GOOD! 3PTR by POPLAR, WOOGA
18:19				ASSIST by JOSEPH, BENSLEY
18:15	TURNOVER (BADPASS) by CLEVELAND, MATTHEW			
18:11		10-2	H 8	GOOD! LAYUP by WONG, ISAIAH
18:11				ASSIST by JOSEPH, BENSLEY
17:48	MISSED JUMPER by CORHEN, CAMERON			
17:46				REBOUND (DEF) by JOSEPH, BENSLEY
17:28				MISSED LAYUP by OMIER, NORCHAD
17:26				REBOUND (OFF) by OMIER, NORCHAD
17:24		12-2	H 10	GOOD! LAYUP by OMIER, NORCHAD
17:06	TURNOVER (LOSTBALL) by CORHEN, CAMERON			
17:06	SUB OUT: CORHEN, CAMERON			
17:06	SUB IN: MCLEOD, NAHEEM			
16:50				MISSED LAYUP by OMIER, NORCHAD
16:47	REBOUND (DEF) by TEAM			
16:36	TURNOVER (LOSTBALL) by CLEVELAND, MATTHEW			
16:36				STEAL by POPLAR, WOOGA
16:33		14-2	H 12	GOOD! DUNK by POPLAR, WOOGA [FB]
16:16	GOOD! 3PTR by GREEN JR., DARIN	14-5	H 9	
16:16	ASSIST by WARLEY, JALEN			
15:55		16-5	H 11	GOOD! JUMPER by JOSEPH, BENSLEY
15:43	MISSED JUMPER by WARLEY, JALEN			
15:40	REBOUND (OFF) by WARLEY, JALEN			
15:40				FOUL (PERSONAL) by WONG, ISAIAH
15:40				
15:40				SUB OUT: MILLER, JORDAN
15:40				SUB IN: WALKER, ANTHONY
15:40	GOOD! FT by WARLEY, JALEN	16-6	H 10	
15:40	GOOD! FT by WARLEY, JALEN	16-7	H 9	
15:24				TURNOVER (BADPASS) by JOSEPH, BENSLEY
14:56	MISSED JUMPER by CLEVELAND, MATTHEW			
14:52				REBOUND (DEF) by WALKER, ANTHONY
14:46				MISSED 3PTR by JOSEPH, BENSLEY
14:42	REBOUND (DEF) by WARLEY, JALEN			
14:33	GOOD! JUMPER by MILLS, CALEB	16-9	H 7	
14:18		18-9	Н 9	GOOD! LAYUP by OMIER, NORCHAD
13:59	MISSED JUMPER by CLEVELAND, MATTHEW			
13:56				REBOUND (DEF) by WALKER, ANTHONY
13:36				MISSED DUNK by OMIER, NORCHAD
13:36	BLOCK by MCLEOD, NAHEEM			
13:31	REBOUND (DEF) by WARLEY, JALEN			
13:30	MISSED 3PTR by MILLS, CALEB			
13:29				REBOUND (DEF) by OMIER, NORCHAD
13:29	FOUL (PERSONAL) by CLEVELAND, MATTHEW			
13:29				SUB OUT: OMIER, NORCHAD
13:29				SUB IN: MILLER, JORDAN
13:29	SUB OUT: WARLEY, JALEN			
13:29	SUB OUT: MCLEOD, NAHEEM			
13:29	SUB OUT: CLEVELAND, MATTHEW			
13:29	SUB IN: JACKSON, CHANDLER			
13:29	SUB IN: MILLER, BABA			
13:29	SUB IN: ADEBISI, SOLA			
13:09		20-9	H 11	GOOD! DUNK by WALKER, ANTHONY
	1	200		

Time	VISITORS: Florida St.	Score	Margin	HOME: Miami (FL)
13:09				ASSIST by MILLER, JORDAN
12:56	MISSED 3PTR by GREEN JR., DARIN			
12:53	REBOUND (OFF) by GREEN JR., DARIN			
12:51	GOOD! JUMPER by GREEN JR., DARIN [PNT]	20-11	H 9	
12:25				MISSED LAYUP by WONG, ISAIAH
12:25	BLOCK by JACKSON, CHANDLER			····· ································
12:22				REBOUND (OFF) by WONG, ISAIAH
12:22				TURNOVER (LOSTBALL) by WONG, ISAIAH
12:22				TORNOVER (LOSTBALL) BY WONG, ISAIAH
	STEAL by GREEN JR., DARIN			
12:18	MISSED 3PTR by JACKSON, CHANDLER			
12:13				REBOUND (DEF) by MILLER, JORDAN
12:12				TURNOVER (LOSTBALL) by MILLER, JORDAN
12:12	STEAL by MILLER, BABA			
12:03	TURNOVER (BADPASS) by MILLS, CALEB			
12:03				STEAL by WALKER, ANTHONY
11:57		22-11	H 11	GOOD! LAYUP by MILLER, JORDAN [FB]
11:57				ASSIST by WONG, ISAIAH
11:35	TURNOVER (LOSTBALL) by GREEN JR., DARIN			
11:35				STEAL by MILLER, JORDAN
11:33				TURNOVER (LOSTBALL) by MILLER, JORDAN
11:33				
11:33				
11:33				SUB IN: BEVERLY, HARLOND
11:33	SUB OUT: MILLS, CALEB			
11:33	SUB OUT: ADEBISI, SOLA			
11:33	SUB IN: GREEN, DE'ANTE			
11:33	SUB IN: CLEVELAND, MATTHEW			
11:21	GOOD! LAYUP by JACKSON, CHANDLER	22-13	H 9	
11:01	FOUL (PERSONAL) by CLEVELAND, MATTHEW			
10:57		24-13	H 11	GOOD! LAYUP by POPLAR, WOOGA
10:57				ASSIST by MILLER, JORDAN
10:48	GOOD! LAYUP by CLEVELAND, MATTHEW	24-15	Н9	
10:48	ASSIST by MILLER, BABA	24 13	113	
	ASSIST by WILLER, BABA			
10:28				MISSED LAYUP by POPLAR, WOOGA
10:28	BLOCK by MILLER, BABA			
10:23	REBOUND (DEF) by JACKSON, CHANDLER			
10:20	TURNOVER (BADPASS) by MILLER, BABA			
10:20				STEAL by MILLER, JORDAN
10:17		26-15	H 11	GOOD! DUNK by MILLER, JORDAN [FB]
09:59	GOOD! 3PTR by GREEN JR., DARIN	26-18	H 8	
09:59	ASSIST by MILLER, BABA			
09:38				MISSED 3PTR by MILLER, JORDAN
09:35	REBOUND (DEF) by GREEN, DE'ANTE			
09:28	GOOD! 3PTR by MILLER, BABA	26-21	H 5	
09:28	ASSIST by JACKSON, CHANDLER	20 21	113	
	ASSIST BY JACKSON, CHANDLER			
09:03				MISSED 3PTR by BEVERLY, HARLOND
09:00	REBOUND (DEF) by GREEN, DE'ANTE			
08:46	MISSED JUMPER by JACKSON, CHANDLER			
08:43				REBOUND (DEF) by POPLAR, WOOGA
08:34		28-21	H 7	GOOD! LAYUP by WALKER, ANTHONY [PNT]
08:34				ASSIST by JOSEPH, BENSLEY
08:18				FOUL (PERSONAL) by BEVERLY, HARLOND
08:18				SUB OUT: WALKER, ANTHONY
08:18				SUB OUT: POPLAR, WOOGA
08:18				SUB IN: WONG, ISAIAH
08:18				SUB IN: WONG, ISAIAN SUB IN: OMIER, NORCHAD
08:18	SUB OUT: JACKSON, CHANDLER			SOD IN. OWIER, NORCHAD
	· ·			
08:18	SUB OUT: GREEN, DE'ANTE			
08:18	SUB OUT: MILLER, BABA			
08:18	SUB OUT: CLEVELAND, MATTHEW			
08:18	SUB IN: WARLEY, JALEN			
08:18	SUB IN: CORHEN, CAMERON			
08:18	SUB IN: MILLS, CALEB			
08:18	SUB IN: HOUSE, TOM			
08:18				SUB OUT: JOSEPH, BENSLEY
08:18				SUB IN: WATSON, CHRISTIAN
08:13	GOOD! JUMPER by WARLEY, JALEN [PNT]	28-23	H 5	
07:48		30-23	H7	GOOD! LAYUP by MILLER, JORDAN
		30-23	117	GOOD: LATOP BY WILLER, JORDAN
07:48	FOUL (PERSONAL) by CORHEN, CAMERON			
07:48				
07:48		31-23	H 8	GOOD! FT by MILLER, JORDAN
07:35	MISSED LAYUP by MILLS, CALEB			
07:33				REBOUND (DEF) by OMIER, NORCHAD
		22.22	H 10	GOOD! LAYUP by BEVERLY, HARLOND [FB]
07:29		33-23	1110	COOD: LATOR BY DEVENEL, HARLOND IT D
		33-23	1110	ASSIST by OMIER, NORCHAD

Time	VISITORS: Florida St.	Score	Margin	HOME: Miami (FL)
07:11				REBOUND (DEF) by MILLER, JORDAN
06:55				MISSED JUMPER by MILLER, JORDAN
06:50	REBOUND (DEF) by WARLEY, JALEN			
06:40	MISSED 3PTR by GREEN JR., DARIN			
06:36				REBOUND (DEF) by MILLER, JORDAN
06:21				MISSED JUMPER by OMIER, NORCHAD
06:18	REBOUND (DEF) by WARLEY, JALEN			
06:12	MISSED 3PTR by HOUSE, TOM			
06:09				REBOUND (DEF) by OMIER, NORCHAD
06:05				SUB OUT: WATSON, CHRISTIAN
06:05				SUB IN: JOSEPH, BENSLEY
06:05	SUB OUT: CORHEN, CAMERON			
06:05	SUB OUT: HOUSE, TOM			
06:05	SUB IN: MILLER, BABA			
06:05	SUB IN: MCLEOD, NAHEEM			
05:42		36-23	H 13	GOOD! 3PTR by BEVERLY, HARLOND
05:30	MISSED LAYUP by MILLER, BABA			
05:27	REBOUND (OFF) by MCLEOD, NAHEEM			
05:25		38-23	H 15	GOOD! LAYUP by JOSEPH, BENSLEY [FB]
05:25		30-23	1113	ASSIST by OMIER, NORCHAD
05:25				ASSIST BY OMIER, NORCHAD
	FOUL (PERSONAL) by GREEN JR., DARIN			
05:25				SUB OUT: BEVERLY, HARLOND
05:25				SUB OUT: MILLER, JORDAN
05:25				SUB IN: WALKER, ANTHONY
05:25		-		SUB IN: POPLAR, WOOGA
05:25		39-23	H 16	GOOD! FT by JOSEPH, BENSLEY [FB]
05:25	MISSED LAYUP by MCLEOD, NAHEEM			
05:25				REBOUND (DEF) by OMIER, NORCHAD
04:55	MISSED 3PTR by MILLER, BABA			
04:54	REBOUND (OFF) by TEAM			
04:54	TURNOVER (SHOTCLOCK) by TEAM			
04:47	FOUL (PERSONAL) by MILLER, BABA			
04:47	SUB OUT: WARLEY, JALEN			
04:47	SUB IN: JACKSON, CHANDLER			
04:35		42-23	H 19	GOOD! 3PTR by OMIER, NORCHAD
04:35				ASSIST by WALKER, ANTHONY
04:15	GOOD! JUMPER by GREEN JR., DARIN	42-25	H 17	
04:15	ASSIST by MILLS, CALEB			
03:50				MISSED 3PTR by JOSEPH, BENSLEY
03:45	REBOUND (DEF) by GREEN JR., DARIN			
03:36	MISSED 3PTR by MILLS, CALEB			
03:32	WIGGED ST TRUBY WIELD, CALED			REBOUND (DEF) by JOSEPH, BENSLEY
03:26				MISSED LAYUP by POPLAR, WOOGA
				MISSED LATOP BY POPLAR, WOOGA
03:23	REBOUND (DEF) by GREEN JR., DARIN			
03:16	MISSED 3PTR by GREEN JR., DARIN			
03:13				REBOUND (DEF) by JOSEPH, BENSLEY
03:10		44-25	H 19	GOOD! DUNK by POPLAR, WOOGA [FB]
03:10				ASSIST by JOSEPH, BENSLEY
02:49	TURNOVER (BADPASS) by JACKSON, CHANDLER			
02:49				STEAL by POPLAR, WOOGA
02:45		46-25	H 21	GOOD! DUNK by WALKER, ANTHONY [FB]
02:45				ASSIST by POPLAR, WOOGA
02:44	TIMEOUT 30SEC			
02:44				
02:44				SUB OUT: WONG, ISAIAH
02:44				SUB OUT: OMIER, NORCHAD
02:44				SUB OUT: POPLAR, WOOGA
02:44				SUB IN: WATSON, CHRISTIAN
02:44				SUB IN: BEVERLY, HARLOND
02:44				SUB IN: MILLER, JORDAN
02:44	SUB OUT: MILLS, CALEB			
02:44	SUB IN: WARLEY, JALEN			
02:19	MISSED 3PTR by GREEN JR., DARIN			
02:15	REBOUND (OFF) by GREEN JR., DARIN			
02:10	MISSED JUMPER by GREEN JR., DARIN			
02:15	MIGGED JOWN EX BY GREEN JIA, DARIN			REBOUND (DEF) by WALKER, ANTHONY
		49-25	Ц 24	
01:53		49-25	H 24	GOOD! 3PTR by JOSEPH, BENSLEY
01:32	TURNOVER (LOSTBALL) by MILLER, BABA			
01:32				STEAL by MILLER, JORDAN
01:29	FOUL (PERSONAL) by MILLER, BABA			
01:29				MISSED FT by MILLER, JORDAN
01:29				REBOUND (OFF) by TEAM
01:29				SUB OUT: WATSON, CHRISTIAN
01:29				SUB IN: POPLAR, WOOGA
	SUB OUT: MILLER, BABA			
01:29				

Time	VISITORS: Florida St.	Score	Margin	HOME: Miami (FL)
01:29	SUB IN: CORHEN, CAMERON			
01:29	SUB IN: HOUSE, TOM			
01:29		50-25	H 25	GOOD! FT by MILLER, JORDAN [FB]
01:11	GOOD! 3PTR by JACKSON, CHANDLER	50-28	H 22	
01:11	ASSIST by HOUSE, TOM			
00:45		52-28	H 24	GOOD! LAYUP by MILLER, JORDAN
00:25	GOOD! 3PTR by JACKSON, CHANDLER	52-31	H 21	
00:25	ASSIST by HOUSE, TOM			
00:18				TIMEOUT 30SEC
00:18				SUB OUT: WALKER, ANTHONY
00:18				SUB OUT: BEVERLY, HARLOND
00:18				SUB IN: WONG, ISAIAH
00:18				SUB IN: OMIER, NORCHAD
00:01		54-31	H 23	GOOD! LAYUP by MILLER, JORDAN
00:01				ASSIST by WONG, ISAIAH

Florida St. 31, Miami (FL) 54

Points (This Period)	FSU	MIA
In the Paint	10	34
Off Turns	2	16
2nd Chance	4	2
Fast Break	0	18
Bench	11	11
Per Poss	0.795 13/39	1.385 25/39

Official Box Score Florida St. vs Miami (FL) Second Half Statistics Only February 25, 2023 at Watsco Center - Coral Gables



Florida St. 54

No.	Player	S	Pts	FG	3FG	FT	OR	DR	TR	PF	Α	ТО	Blk	Stl	Min	+/-
01	WARLEY, JALEN	G	5	2-3	0-0	1-1	0	2	2	0	4	0	1	3	16	25
03	CORHEN, CAMERON	F	8	4-4	0-0	0-1	0	3	3	2	0	0	2	0	16	24
04	MILLS, CALEB	G	11	4-4	0-0	3-4	0	2	2	1	3	0	0	0	15	21
22	GREEN JR., DARIN	G	10	3-8	1-4	3-3	0	1	1	1	2	0	0	3	20	24
35	CLEVELAND, MATTHEW	G	18	7-11	1-2	3-3	1	4	5	0	0	0	0	1	19	24
00	JACKSON, CHANDLER	G	2	1-1	0-0	0-0	0	2	2	0	1	0	0	1	5	-1
05	GREEN, DE'ANTE	F	0	0-0	0-0	0-0	0	1	1	2	0	0	0	0	4	0
11	MILLER, BABA	F	0	0-0	0-0	0-0	0	0	0	0	0	1	0	0	5	3
12	HOUSE, TOM	G	0	0-0	0-0	0-0	0	0	0	0	0	0	0	0	0	0
24	MCLEOD, NAHEEM	С	0	0-0	0-0	0-0	0	0	0	0	0	0	0	0	0	0
51	ADEBISI, SOLA	F	0	0-0	0-0	0-0	0	0	0	0	0	0	0	0	0	0
	TEAM						0	0	0	0		0				
	TOTALS		54	21-31	2-6	10-12	1	15	16	6	10	1	3	8	100	

Shooting By Period Period	FG	FG%	3FG	3FG%	FT	FT%	Deadball Rebounds: 2,0 Last FG Half: FSU -
2nd Half	21-31	68%	2-6	33%	10-12	83%	Last I O Hall. I SO
Game	33-63	52.4%	7-20	35.0%	12-14	85.7%	

Miami (FL) 30

No.	Player	S	Pts	FG	3FG	FT	OR	DR	TR	PF	Α	ТО	Blk	Stl	Min	+/-
02	WONG, ISAIAH	G	9	3-8	2-5	1-2	0	2	2	0	1	2	0	0	20	-24
04	JOSEPH, BENSLEY	G	4	1-3	0-1	2-2	1	3	4	4	0	2	0	0	20	-26
11	MILLER, JORDAN	G	9	4-9	1-1	0-0	1	3	4	1	0	1	0	0	19	-21
15	OMIER, NORCHAD	F	6	3-4	0-0	0-1	2	0	2	2	1	3	1	0	16	-16
55	POPLAR, WOOGA	G	2	0-3	0-2	2-2	0	0	0	1	1	0	0	0	14	-14
01	WALKER, ANTHONY	F	0	0-0	0-0	0-0	0	0	0	1	0	0	0	0	5	-11
03	WATSON, CHRISTIAN	G	0	0-0	0-0	0-0	0	0	0	0	0	0	0	0	0	0
05	BEVERLY, HARLOND	G	0	0-2	0-1	0-0	0	0	0	1	1	0	0	0	7	-8
	TEAM						1	1	2	0		0				
	TOTALS		30	11-29	3-10	5-7	5	9	14	10	4	8	1	0	100	
Shoo	ting By Period															

Shooting By Period Period	FG	FG%	3FG	3FG%	FT	FT%
2nd Half	11-29	38%	3-10	30%	5-7	71%
Game	34-64	53.1%	8-19	42.1%	8-11	72.7%

Deadball Rebounds: 1,1 Last FG Half: MIA -

Game Notes:	Score	1st	2nd	TOT	Points (This Period)	FSU	MIA
Officials: Roger Ayers, Tommy Morrissey, Nathan Farrell	FSU	31	54	85	In the Paint	34	16
Attendance: 7972	MIA	54	30	84	Off Turns	10	0
					2nd Chance	0	9
Start Time: 04:06 PM ET End Time: 06:04 PM ET					Fast Break	14	0
Game Duration: 1:58					Bench	2	0
Conference Game;					Per Poss	1.500 26/36	0.857 14/35

Official Play-By-Play Florida St. vs Miami (FL) Second Half February 25, 2023 at Watsco Center - Coral Gables



Period 2

Time	VISITORS: Florida St.	Score	Margin	HOME: Miami (FL)
20:00	SUB OUT: JACKSON, CHANDLER			
20:00	SUB OUT: HOUSE, TOM			
20:00	SUB IN: MILLS, CALEB			
20:00	SUB IN: CLEVELAND, MATTHEW			
19:47		56-31	H 25	GOOD! LAYUP by MILLER, JORDAN
19:47				ASSIST by OMIER, NORCHAD
19:34	GOOD! LAYUP by WARLEY, JALEN	56-33	H 23	
19:34				FOUL (PERSONAL) by JOSEPH, BENSLEY
19:34	GOOD! FT by WARLEY, JALEN	56-34	H 22	
19:15				MISSED LAYUP by MILLER, JORDAN
19:15	BLOCK by CORHEN, CAMERON			
19:12	REBOUND (DEF) by GREEN JR., DARIN			
19:04	MISSED JUMPER by CLEVELAND, MATTHEW			
19:03				REBOUND (DEF) by TEAM
18:47		58-34	H 24	GOOD! JUMPER by WONG, ISAIAH [PNT]
18:28				FOUL (PERSONAL) by OMIER, NORCHAD
18:21	GOOD! JUMPER by GREEN JR., DARIN	58-36	H 22	
18:21	ASSIST by WARLEY, JALEN			
17:52		60-36	H 24	GOOD! JUMPER by OMIER, NORCHAD [PNT]
17:38	GOOD! JUMPER by CORHEN, CAMERON [PNT]	60-38	H 22	
17:38	ASSIST by GREEN JR., DARIN			
17:16				TURNOVER (BADPASS) by OMIER, NORCHAD
17:16	STEAL by WARLEY, JALEN			
17:13	GOOD! DUNK by CLEVELAND, MATTHEW [FB]	60-40	H 20	
17:13	ASSIST by MILLS, CALEB			
17:13				FOUL (PERSONAL) by OMIER, NORCHAD
17:13				SUB OUT: OMIER, NORCHAD
17:13				SUB IN: WALKER, ANTHONY
17:13	GOOD! FT by CLEVELAND, MATTHEW [FB]	60-41	H 19	
17:02				MISSED LAYUP by MILLER, JORDAN
17:00	REBOUND (DEF) by CORHEN, CAMERON			
16:54	GOOD! DUNK by CORHEN, CAMERON [FB]	60-43	H 17	
16:54	ASSIST by GREEN JR., DARIN			
16:34	FOUL (PERSONAL) by GREEN JR., DARIN			
16:34		61-43	H 18	GOOD! FT by WONG, ISAIAH
16:34				MISSED FT by WONG, ISAIAH
16:33	REBOUND (DEF) by CLEVELAND, MATTHEW			
16:28	GOOD! LAYUP by CLEVELAND, MATTHEW [FB]	61-45	H 16	
16:04				MISSED 3PTR by WONG, ISAIAH
16:01	REBOUND (DEF) by CLEVELAND, MATTHEW	01.47	1144	
15:35	GOOD! LAYUP by CORHEN, CAMERON [PNT]	61-47	H 14	
15:35	ASSIST by MILLS, CALEB			
15:07				MISSED 3PTR by WONG, ISAIAH
15:02	REBOUND (DEF) by CORHEN, CAMERON	C1 40	11.10	
14:47	GOOD! JUMPER by CLEVELAND, MATTHEW [PNT]	61-49	H 12	
14:47	ASSIST by WARLEY, JALEN			
14:45				TIMEOUT 30SEC
14:45				
14:45				SUB OUT: WALKER, ANTHONY
14:45				SUB IN: OMIER, NORCHAD
14:45	SUB OUT: WARLEY, JALEN			
14:45	SUB OUT: CORHEN, CAMERON			
14:45	SUB OUT: MILLS, CALEB			
14:45	SUB IN: JACKSON, CHANDLER			
14:45	SUB IN: GREEN, DE'ANTE			
14:45	SUB IN: MILLER, BABA			
14:24				MISSED LAYUP by WONG, ISAIAH
14:22	REBOUND (DEF) by JACKSON, CHANDLER			
14:13				FOUL (PERSONAL) by JOSEPH, BENSLEY
14:13				
14:07	MISSED JUMPER by GREEN JR., DARIN			
14:05				REBOUND (DEF) by TEAM
13:35				MISSED JUMPER by POPLAR, WOOGA
13:35				REBOUND (OFF) by TEAM

Time	VISITORS: Florida St.	Score	Margin	HOME: Miami (FL)
13:35				SUB OUT: POPLAR, WOOGA
13:35				SUB IN: BEVERLY, HARLOND
13:25		63-49	H 14	GOOD! LAYUP by MILLER, JORDAN [PNT]
13:01	GOOD! JUMPER by CLEVELAND, MATTHEW	63-51	H 12	
13:01	ASSIST by JACKSON, CHANDLER			
12:43 12:43				TURNOVER (BADPASS) by OMIER, NORCHAD
12:43	STEAL by GREEN JR., DARIN TURNOVER (BADPASS) by MILLER, BABA			
12:38	TORNOVER (BADFA33) by MILLER, BABA			SUB OUT: OMIER, NORCHAD
12:38				SUB IN: WALKER, ANTHONY
12:24				MISSED JUMPER by WONG, ISAIAH
12:19	REBOUND (DEF) by GREEN, DE'ANTE			
12:13	GOOD! LAYUP by JACKSON, CHANDLER	63-53	H 10	
11:44		65-53	H 12	GOOD! JUMPER by JOSEPH, BENSLEY [PNT]
11:44				ASSIST by WONG, ISAIAH
11:34				FOUL (PERSONAL) by WALKER, ANTHONY
11:34				
11:34				SUB OUT: MILLER, JORDAN
11:34 11:34	SUB OUT: JACKSON, CHANDLER			SUB IN: OMIER, NORCHAD
11:34	SUB OUT: GREEN, DE'ANTE			
11:34	SUB IN: WARLEY, JALEN			
11:34	SUB IN: CORHEN, CAMERON			
11:34	GOOD! FT by CLEVELAND, MATTHEW	65-54	H 11	
11:34	GOOD! FT by CLEVELAND, MATTHEW	65-55	H 10	
11:11		68-55	H 13	GOOD! 3PTR by WONG, ISAIAH
11:11				ASSIST by BEVERLY, HARLOND
10:51	GOOD! LAYUP by GREEN JR., DARIN	68-57	H 11	
10:28				MISSED LAYUP by BEVERLY, HARLOND
10:28	BLOCK by WARLEY, JALEN			
10:27	REBOUND (DEF) by WARLEY, JALEN			
10:27		C0 F0	110	FOUL (PERSONAL) by BEVERLY, HARLOND
10:13 10:07	GOOD! JUMPER by CLEVELAND, MATTHEW [PNT]	68-59	H 9	
10:07				SUB OUT: WALKER, ANTHONY SUB IN: MILLER, JORDAN
10:07	SUB OUT: MILLER, BABA			SOB IN. MILLER, SONDAN
10:07	SUB IN: MILLS, CALEB			
09:39				MISSED 3PTR by JOSEPH, BENSLEY
09:36	REBOUND (DEF) by CLEVELAND, MATTHEW			
09:26	GOOD! LAYUP by MILLS, CALEB	68-61	H7	
09:15				MISSED JUMPER by JOSEPH, BENSLEY
09:10	REBOUND (DEF) by CLEVELAND, MATTHEW			
09:07	MISSED LAYUP by CLEVELAND, MATTHEW			
09:04				REBOUND (DEF) by JOSEPH, BENSLEY
08:50				MISSED 3PTR by BEVERLY, HARLOND
08:46	REBOUND (DEF) by WARLEY, JALEN			
08:44	MISSED 3PTR by CLEVELAND, MATTHEW			
08:41				REBOUND (DEF) by JOSEPH, BENSLEY TURNOVER (LOSTBALL) by WONG, ISAIAH
08:20	STEAL by WARLEY, JALEN			TORNOVER (LOSTBALL) BY WONG, ISAIAH
08:20	GOOD! LAYUP by WARLEY, JALEN [FB]	68-63	H 5	
08:00				TURNOVER (BADPASS) by JOSEPH, BENSLEY
08:00	STEAL by GREEN JR., DARIN			
07:54	MISSED JUMPER by WARLEY, JALEN			
07:50				REBOUND (DEF) by MILLER, JORDAN
07:30				TURNOVER (LOSTBALL) by OMIER, NORCHAD
07:30	STEAL by WARLEY, JALEN			
07:26	GOOD! 3PTR by GREEN JR., DARIN [FB]	68-66	H 2	
07:26	ASSIST by WARLEY, JALEN			
07:25				TIMEOUT 30SEC
07:25				
07:25 07:25				SUB OUT: JOSEPH, BENSLEY
07:25	SUB OUT: CLEVELAND, MATTHEW			SUB IN: POPLAR, WOOGA
07:25	SUB IN: JACKSON, CHANDLER			
07.25				MISSED JUMPER by MILLER, JORDAN
06:55				REBOUND (OFF) by OMIER, NORCHAD
06:55		70-66	H 4	GOOD! LAYUP by OMIER, NORCHAD
06:55	FOUL (PERSONAL) by CORHEN, CAMERON			
06:55				SUB OUT: BEVERLY, HARLOND
06:55				SUB IN: JOSEPH, BENSLEY
06:55				MISSED FT by OMIER, NORCHAD
06:51				REBOUND (OFF) by MILLER, JORDAN
06:49				TIMEOUT TEAM
06:44				MISSED 3PTR by POPLAR, WOOGA
06:40	REBOUND (DEF) by JACKSON, CHANDLER			

Time	VISITORS: Florida St.	Score	Margin	HOME: Miami (FL)
06:24				FOUL (PERSONAL) by JOSEPH, BENSLEY
06:24	GOOD! FT by GREEN JR., DARIN	70-67	H 3	
06:24	GOOD! FT by GREEN JR., DARIN	70-68	H 2	
06:24	SUB OUT: JACKSON, CHANDLER			
06:24	SUB IN: CLEVELAND, MATTHEW			
06:24	GOOD! FT by GREEN JR., DARIN	70-69	H 1	
06:06				MISSED JUMPER by MILLER, JORDAN
06:03 05:56	REBOUND (DEF) by MILLS, CALEB GOOD! LAYUP by MILLS, CALEB	70-71	V 1	
05:36	FOUL (PERSONAL) by MILLS, CALEB	70-71	VI	
05:36	TODE (TERSONAE) BY MILES, CALEB	71-71	Т	GOOD! FT by POPLAR, WOOGA
05:36	SUB OUT: CORHEN, CAMERON			
05:36	SUB IN: GREEN, DE'ANTE			
05:36		72-71	H1	GOOD! FT by POPLAR, WOOGA
05:22	GOOD! LAYUP by MILLS, CALEB	72-73	V 1	
05:12				TURNOVER (LOSTBALL) by WONG, ISAIAH
05:12	STEAL by GREEN JR., DARIN			
05:07	MISSED LAYUP by GREEN JR., DARIN			
05:05				REBOUND (DEF) by JOSEPH, BENSLEY
04:51	FOUL (PERSONAL) by GREEN, DE'ANTE			
04:51		73-73	Т	GOOD! FT by JOSEPH, BENSLEY
04:51	SUB OUT: WARLEY, JALEN			
04:51 04:51	SUB OUT: GREEN, DE'ANTE SUB IN: JACKSON, CHANDLER			
04:51	SUB IN: CORHEN, CAMERON			
04:51	SOB IN. CONTEN, CAMERON	74-73	H1	GOOD! FT by JOSEPH, BENSLEY
04:42	GOOD! LAYUP by CORHEN, CAMERON	74-75	V 1	
04:42	ASSIST by MILLS, CALEB			
04:42				FOUL (PERSONAL) by POPLAR, WOOGA
04:42	MISSED FT by CORHEN, CAMERON			
04:41				REBOUND (DEF) by MILLER, JORDAN
04:25				TURNOVER (LOSTBALL) by JOSEPH, BENSLEY
04:25	STEAL by JACKSON, CHANDLER			
04:10	MISSED LAYUP by CLEVELAND, MATTHEW			
04:10				BLOCK by OMIER, NORCHAD
04:06				REBOUND (DEF) by MILLER, JORDAN
03:54		76-75	H1	GOOD! LAYUP by MILLER, JORDAN
03:42				FOUL (PERSONAL) by JOSEPH, BENSLEY
03:42 03:42				
03:42	SUB OUT: JACKSON, CHANDLER SUB IN: WARLEY, JALEN			
03:42	GOOD! FT by MILLS, CALEB	76-76	т	
03:42	GOOD! FT by MILLS, CALEB	76-77	V 1	
03:18				MISSED 3PTR by POPLAR, WOOGA
03:13	REBOUND (DEF) by MILLS, CALEB			•
03:08				FOUL (PERSONAL) by MILLER, JORDAN
03:08	MISSED FT by MILLS, CALEB			
03:08	REBOUND (OFF) by TEAM			
03:08	GOOD! FT by MILLS, CALEB	76-78	V 2	
02:40				TURNOVER (LOSTBALL) by MILLER, JORDAN
02:40	STEAL by CLEVELAND, MATTHEW			
02:37	GOOD! DUNK by CLEVELAND, MATTHEW [FB]	76-80	V 4	
02:18 01:54	MISSED 3PTR by GREEN JR., DARIN	79-80	V 1	GOOD! 3PTR by WONG, ISAIAH
01:34	REBOUND (OFF) by CLEVELAND, MATTHEW			
01:49	MISSED 3PTR by GREEN JR., DARIN			
01:47				REBOUND (DEF) by WONG, ISAIAH
01:43				MISSED 3PTR by WONG, ISAIAH
01:20	REBOUND (DEF) by CORHEN, CAMERON			
01:02	MISSED 3PTR by GREEN JR., DARIN			
00:59				REBOUND (DEF) by WONG, ISAIAH
00:40				MISSED JUMPER by MILLER, JORDAN
00:38				REBOUND (OFF) by OMIER, NORCHAD
00:38		81-80	H1	GOOD! DUNK by OMIER, NORCHAD
00:33	TIMEOUT TEAM			
00:22	GOOD! JUMPER by MILLS, CALEB	81-82	V 1	
00:14	FOUL (PERSONAL) by CORHEN, CAMERON			
00:11				MISSED LAYUP by OMIER, NORCHAD
00:11	BLOCK by CORHEN, CAMERON			
00:08		04.00		REBOUND (OFF) by JOSEPH, BENSLEY
00:06		84-82	H 2	GOOD! 3PTR by MILLER, JORDAN ASSIST by POPLAR, WOOGA
00.00			1	ASSIST BY POPLAR, WOUGA
00:00	GOOD! 3PTR by CLEVELAND, MATTHEW	84-85	V 1	

Points (This Period)	FSU	MIA
In the Paint	34	16
Off Turns	10	0
2nd Chance	0	9
Fast Break	14	0
Bench	2	0
Per Poss	1.500 26/36	0.857 14/35

Official Scoring/Possession Reference Chart Florida St. vs Miami (FL) Period 1 February 25, 2023 at Watsco Center - Coral Gables



Period 1

Time	VISITORS: Florida St.	Score	Margin	HOME: Miami (FL)
19:31		3-0	H 3	GOOD! 3PTR by WONG, ISAIAH
19:13		5-0	H 5	GOOD! DUNK by OMIER, NORCHAD [FB]
18:42	GOOD! LAYUP by WARLEY, JALEN	5-2	H 3	
18:19		8-2	H 6	GOOD! 3PTR by POPLAR, WOOGA
18:11		10-2	H 8	GOOD! LAYUP by WONG, ISAIAH
17:24		12-2	H 10	GOOD! LAYUP by OMIER, NORCHAD
16:33		14-2	H 12	GOOD! DUNK by POPLAR, WOOGA [FB]
16:16	GOOD! 3PTR by GREEN JR., DARIN	14-5	Н 9	
15:55		16-5	H 11	GOOD! JUMPER by JOSEPH, BENSLEY
15:40	GOOD! FT by WARLEY, JALEN	16-6	H 10	
15:40	GOOD! FT by WARLEY, JALEN	16-7	Н 9	
14:33	GOOD! JUMPER by MILLS, CALEB	16-9	Η 7	
14:18		18-9	Н 9	GOOD! LAYUP by OMIER, NORCHAD
13:09		20-9	H 11	GOOD! DUNK by WALKER, ANTHONY
12:51	GOOD! JUMPER by GREEN JR., DARIN [PNT]	20-11	Н 9	
11:57		22-11	H 11	GOOD! LAYUP by MILLER, JORDAN [FB]
11:21	GOOD! LAYUP by JACKSON, CHANDLER	22-13	Н 9	
10:57		24-13	H 11	GOOD! LAYUP by POPLAR, WOOGA
10:48	GOOD! LAYUP by CLEVELAND, MATTHEW	24-15	Н 9	
10:17		26-15	H 11	GOOD! DUNK by MILLER, JORDAN [FB]
09:59	GOOD! 3PTR by GREEN JR., DARIN	26-18	H 8	
09:28	GOOD! 3PTR by MILLER, BABA	26-21	H 5	
08:34		28-21	Η7	GOOD! LAYUP by WALKER, ANTHONY [PNT]
08:13	GOOD! JUMPER by WARLEY, JALEN [PNT]	28-23	H 5	
07:48		30-23	Η7	GOOD! LAYUP by MILLER, JORDAN
07:48		31-23	H 8	GOOD! FT by MILLER, JORDAN
07:29		33-23	H 10	GOOD! LAYUP by BEVERLY, HARLOND [FB]
05:42		36-23	H 13	GOOD! 3PTR by BEVERLY, HARLOND
05:25		38-23	H 15	GOOD! LAYUP by JOSEPH, BENSLEY [FB]
05:25		39-23	H 16	GOOD! FT by JOSEPH, BENSLEY [FB]
04:35		42-23	H 19	GOOD! 3PTR by OMIER, NORCHAD
04:15	GOOD! JUMPER by GREEN JR., DARIN	42-25	H 17	
03:10		44-25	H 19	GOOD! DUNK by POPLAR, WOOGA [FB]
02:45		46-25	H 21	GOOD! DUNK by WALKER, ANTHONY [FB]
01:53		49-25	H 24	GOOD! 3PTR by JOSEPH, BENSLEY
01:29		50-25	H 25	GOOD! FT by MILLER, JORDAN [FB]
01:11	GOOD! 3PTR by JACKSON, CHANDLER	50-28	H 22	· · ·
00:45		52-28	H 24	GOOD! LAYUP by MILLER, JORDAN
00:25	GOOD! 3PTR by JACKSON, CHANDLER	52-31	H 21	
00:01		54-31	H 23	GOOD! LAYUP by MILLER, JORDAN

Official Scoring/Possession Reference Chart Florida St. vs Miami (FL) Period 2 February 25, 2023 at Watsco Center - Coral Gables



Period 2

Time	VISITORS: Florida St.	Score	Margin	HOME: Miami (FL)
19:47		56-31	H 25	GOOD! LAYUP by MILLER, JORDAN
19:34	GOOD! LAYUP by WARLEY, JALEN	56-33	H 23	
19:34	GOOD! FT by WARLEY, JALEN	56-34	H 22	
18:47		58-34	H 24	GOOD! JUMPER by WONG, ISAIAH [PNT]
18:21	GOOD! JUMPER by GREEN JR., DARIN	58-36	H 22	
17:52		60-36	H 24	GOOD! JUMPER by OMIER, NORCHAD [PNT]
17:38	GOOD! JUMPER by CORHEN, CAMERON [PNT]	60-38	H 22	
17:13	GOOD! DUNK by CLEVELAND, MATTHEW [FB]	60-40	H 20	
17:13	GOOD! FT by CLEVELAND, MATTHEW [FB]	60-41	H 19	
16:54	GOOD! DUNK by CORHEN, CAMERON [FB]	60-43	H 17	
16:34		61-43	H 18	GOOD! FT by WONG, ISAIAH
16:28	GOOD! LAYUP by CLEVELAND, MATTHEW [FB]	61-45	H 16	
15:35	GOOD! LAYUP by CORHEN, CAMERON [PNT]	61-47	H 14	
14:47	GOOD! JUMPER by CLEVELAND, MATTHEW [PNT]	61-49	H 12	
13:25		63-49	H 14	GOOD! LAYUP by MILLER, JORDAN [PNT]
13:01	GOOD! JUMPER by CLEVELAND, MATTHEW	63-51	H 12	
12:13	GOOD! LAYUP by JACKSON, CHANDLER	63-53	H 10	
11:44		65-53	H 12	GOOD! JUMPER by JOSEPH, BENSLEY [PNT]
11:34	GOOD! FT by CLEVELAND, MATTHEW	65-54	H 11	
11:34	GOOD! FT by CLEVELAND, MATTHEW	65-55	H 10	
11:11		68-55	H 13	GOOD! 3PTR by WONG, ISAIAH
10:51	GOOD! LAYUP by GREEN JR., DARIN	68-57	H 11	
10:13	GOOD! JUMPER by CLEVELAND, MATTHEW [PNT]	68-59	Н 9	
09:26	GOOD! LAYUP by MILLS, CALEB	68-61	Η 7	
08:21	GOOD! LAYUP by WARLEY, JALEN [FB]	68-63	H 5	
07:26	GOOD! 3PTR by GREEN JR., DARIN [FB]	68-66	H 2	
06:55		70-66	H 4	GOOD! LAYUP by OMIER, NORCHAD
06:24	GOOD! FT by GREEN JR., DARIN	70-67	Н 3	
06:24	GOOD! FT by GREEN JR., DARIN	70-68	H 2	
06:24	GOOD! FT by GREEN JR., DARIN	70-69	H 1	
05:56	GOOD! LAYUP by MILLS, CALEB	70-71	V 1	
05:36		71-71	Т	GOOD! FT by POPLAR, WOOGA
05:36		72-71	Н1	GOOD! FT by POPLAR, WOOGA
05:22	GOOD! LAYUP by MILLS, CALEB	72-73	V 1	
04:51		73-73	Т	GOOD! FT by JOSEPH, BENSLEY
04:51		74-73	H 1	GOOD! FT by JOSEPH, BENSLEY
04:42	GOOD! LAYUP by CORHEN, CAMERON	74-75	V 1	-
03:54		76-75	H 1	GOOD! LAYUP by MILLER, JORDAN
03:42	GOOD! FT by MILLS, CALEB	76-76	т	-
03:42	GOOD! FT by MILLS, CALEB	76-77	V 1	
03:08	GOOD! FT by MILLS, CALEB	76-78	V 2	
02:37	GOOD! DUNK by CLEVELAND, MATTHEW [FB]	76-80	V 4	
02:18		79-80	V 1	GOOD! 3PTR by WONG, ISAIAH

Time	VISITORS: Florida St.	Score	Margin	HOME: Miami (FL)
00:38		81-80	H 1	GOOD! DUNK by OMIER, NORCHAD
00:22	GOOD! JUMPER by MILLS, CALEB	81-82	V 1	
00:06		84-82	H 2	GOOD! 3PTR by MILLER, JORDAN
00:00	GOOD! 3PTR by CLEVELAND, MATTHEW	84-85	V 1	

Florida St. 85, Miami (FL) 84

Official Substitutions Log Florida St. vs Miami (FL) Period 1 February 25, 2023 at Watsco Center - Coral Gables



VISITORS: Florida St.	Time	Score	HOME: Miami (FL)
1 WARLEY, JALEN			2 WONG,ISAIAH
3 CORHEN,CAMERON			4 JOSEPH,BENSLEY
4 MILLS,CALEB			11 MILLER, JORDAN
22 GREEN JR.,DARIN			15 OMIER,NORCHAD
35 CLEVELAND, MATTHEW			55 POPLAR,WOOGA
SUB OUT: 3 CORHEN,CAMERON	17:06	2-12	
SUB IN: 24 MCLEOD,NAHEEM	17:06		
	15:40	5-16	SUB OUT: MILLER, JORDAN
	15:40		SUB IN: WALKER, ANTHONY
	13:29	9-18	SUB OUT: OMIER,NORCHAD
	13:29		SUB IN: MILLER, JORDAN
SUB OUT: 1 WARLEY, JALEN	13:29		
SUB OUT: 24 MCLEOD,NAHEEM	13:29		
SUB OUT: 35 CLEVELAND, MATTHEW	13:29		
SUB IN: 0 JACKSON, CHANDLER	13:29		
SUB IN: 11 MILLER,BABA	13:29		
SUB IN: 51 ADEBISI,SOLA	13:29	11.00	
	11:33	11-22	
	11:33		SUB IN: BEVERLY,HARLOND
SUB OUT: 4 MILLS, CALEB	11:33		
SUB OUT: 51 ADEBISI,SOLA	11:33		
SUB IN: 5 GREEN, DE'ANTE	11:33		
SUB IN: 35 CLEVELAND, MATTHEW	11:33	21.20	
	08:18	21-28	SUB OUT: WALKER, ANTHONY
	08:18		SUB OUT: POPLAR,WOOGA
	08:18		SUB IN: WONG, ISAIAH
	08:18		SUB IN: OMIER,NORCHAD
SUB OUT: 0 JACKSON, CHANDLER	08:18		
SUB OUT: 5 GREEN, DE'ANTE	08:18		
SUB OUT: 11 MILLER, BABA			
SUB OUT: 35 CLEVELAND,MATTHEW	08:18		
SUB IN: 1 WARLEY, JALEN	08:18		
SUB IN: 3 CORHEN,CAMERON	08:18		
SUB IN: 4 MILLS,CALEB	08:18		
SUB IN: 12 HOUSE,TOM	08:18		
	08:18		SUB OUT: JOSEPH, BENSLEY
	08:18	23-33	SUB IN: WATSON, CHRISTIAN
	06:05	23-33	SUB OUT: WATSON,CHRISTIAN SUB IN: JOSEPH,BENSLEY
SUB OUT: 3 CORHEN, CAMERON	06:05		SUB IN. JUSEPH, BENSLET
SUB OUT: 12 HOUSE,TOM	06:05		
	06:05		
SUB IN: 11 MILLER,BABA SUB IN: 24 MCLEOD,NAHEEM			
SUB IN. 24 MCLEOD, NAREEM	06:05	23-38	
	05:25	23-36	SUB OUT: BEVERLY,HARLOND
	05:25		SUB OUT: MILLER,JORDAN SUB IN: WALKER,ANTHONY
	05:25	23-39	SUB IN: POPLAR,WOOGA
SUB OUT: 1 WARLEY, JALEN SUB IN: 0 JACKSON, CHANDLER	04:47	23-39	
SUB IN. U JACKSON, CHANDLER	04:47	25-46	SUB OUT: WONG,ISAIAH
	02:44	23-40	SUB OUT: WONG, ISAIAH
	02:44		SUB OUT: OMIER,NORCHAD
	02:44		SUB IN: WATSON,CHRISTIAN
	02:44		SUB IN: BEVERLY, HARLOND
	02:44		SUB IN: MILLER, JORDAN
SUB OUT: 4 MILLS,CALEB	02:44		SUB IN. MILLER, JURDAN
SUB IN: 1 WARLEY, JALEN	02:44		
SOD IN. 1 WARLET, JALEN		25-40	
	01:29	25-49	SUB OUT: WATSON,CHRISTIAN
	01:29		SUB IN: POPLAR,WOOGA
SUB OUT: 11 MILLER,BABA	01:29		
SUB OUT: 24 MCLEOD,NAHEEM	01:29		
SUB IN: 3 CORHEN,CAMERON	01:29		
SUB IN: 12 HOUSE,TOM	01:29	21.52	
	00:18	31-52	SUB OUT: WALKER, ANTHONY
	00:18		SUB OUT: BEVERLY, HARLOND
	00:18		SUB IN: WONG, ISAIAH

Official Substitutions Log Florida St. vs Miami (FL) Period 2 February 25, 2023 at Watsco Center - Coral Gables



VISITORS: Florida St.	Time	Score	HOME: Miami (FL)
1 WARLEY, JALEN			2 WONG,ISAIAH
3 CORHEN,CAMERON			4 JOSEPH, BENSLEY
4 MILLS,CALEB			11 MILLER, JORDAN
22 GREEN JR.,DARIN			15 OMIER,NORCHAD
35 CLEVELAND, MATTHEW			55 POPLAR,WOOGA
SUB OUT: 0 JACKSON, CHANDLER	20:00	-	
SUB OUT: 12 HOUSE,TOM	20:00		
SUB IN: 4 MILLS,CALEB	20:00		
SUB IN: 35 CLEVELAND, MATTHEW	20:00		
	17:13	40-60	SUB OUT: OMIER,NORCHAD
	17:13		SUB IN: WALKER, ANTHONY
	14:45	49-61	SUB OUT: WALKER, ANTHONY
	14:45		SUB IN: OMIER,NORCHAD
SUB OUT: 1 WARLEY, JALEN	14:45		
SUB OUT: 3 CORHEN, CAMERON	14:45		
SUB OUT: 4 MILLS,CALEB	14:45		
SUB IN: 0 JACKSON, CHANDLER	14:45		
SUB IN: 5 GREEN, DE'ANTE	14:45		
SUB IN: 11 MILLER, BABA	14:45		
	13:35	49-61	SUB OUT: POPLAR,WOOGA
	13:35		SUB IN: BEVERLY, HARLOND
	12:38	51-63	SUB OUT: OMIER,NORCHAD
	12:38		SUB IN: WALKER, ANTHONY
	11:34	53-65	SUB OUT: MILLER, JORDAN
	11:34		SUB IN: OMIER,NORCHAD
SUB OUT: 0 JACKSON, CHANDLER	11:34		
SUB OUT: 5 GREEN, DE'ANTE	11:34		
SUB IN: 1 WARLEY, JALEN	11:34		
SUB IN: 3 CORHEN, CAMERON	11:34		
	10:07	59-68	SUB OUT: WALKER, ANTHONY
	10:07		SUB IN: MILLER, JORDAN
SUB OUT: 11 MILLER, BABA	10:07		
SUB IN: 4 MILLS, CALEB	10:07		
	07:25	66-68	SUB OUT: JOSEPH, BENSLEY
	07:25		SUB IN: POPLAR, WOOGA
SUB OUT: 35 CLEVELAND, MATTHEW	07:25		
SUB IN: 0 JACKSON, CHANDLER	07:25		
	06:55	66-70	SUB OUT: BEVERLY, HARLOND
	06:55		SUB IN: JOSEPH, BENSLEY
SUB OUT: 0 JACKSON, CHANDLER	06:24	68-70	
SUB IN: 35 CLEVELAND, MATTHEW	06:24		
SUB OUT: 3 CORHEN, CAMERON	05:36	71-71	
SUB IN: 5 GREEN, DE'ANTE	05:36		
SUB OUT: 1 WARLEY, JALEN	04:51	73-73	
SUB OUT: 5 GREEN, DE'ANTE	04:51		
SUB IN: 0 JACKSON, CHANDLER	04:51		
SUB IN: 3 CORHEN, CAMERON	04:51		
SUB OUT: 0 JACKSON, CHANDLER	03:42	75-76	
SUB IN: 1 WARLEY, JALEN	03:42		

Florida St. 85, Miami (FL) 84