FLORIDA STATE

2023 FOOTBALL GAMEDAY





Every day is game day for mangos.

They're in season all year long!



GAMEDAY



FLORIDA STATE vs. LOUISVILLE

- Florida State is 12-0 for the fourth time in program history, joining the 1999, 2013 and 2014 teams, and completed a perfect regular season for the seventh time. FSU is one of five remaining undefeated FBS teams in 2023.
- FSU is making its sixth ACC Championship Game appearance and first since 2014. The Seminoles are 4-1 all-time in the conference title game and have won three ACC Championship Game appearances in a row. Florida State's wins and appearances are both the 2nd-highest totals in the ACC since the championship game debuted in 2005.
- The Seminoles are No. 4 in this week's Associated Press poll. It is the 13th consecutive week FSU has been ranked in the top-5, the program's longest streak since 2013-14 when Florida State was in the top-5 for 27 consecutive polls.
- The win at Florida completed an unbeaten season on the road for the 11th time in program history and extended the Seminoles' overall winning streak to 18 games, the longest active streak in the ACC and 3rd-longest active streak in the country. During its streak, which is also the 2nd-longest in program history and 3rd-longest ever by an ACC program, Florida State has outscored its opponents 718-310.
- FSU has held every opponent this season to fewer than 30 points. The 12-game streak is the longest active in the ACC and the 3rd-longest active streak in the country. The last time Florida State held 12 straight opponents to fewer than 30 points was a 12-game streak in 2015, which also covered every game of the regular season.
- The Seminoles boast one of the nation's best pass defenses, leading the country in opponent completion percentage (47.6) and pass breakups (67). FSU's defense also ranks 2nd nationally in total passes defended (76), 4th in fewest passing touchdowns allowed (8) and 5th in opponent passing efficiency (100.32).

Allstate_®

save on auto insurance spend on Noles merch

Safe driving and Drivewise® saves you 40%*

*INSURANCE PEALURE NOT AVAILABLE IN EVERY STATE. COUNTRYWING average premium savings for customers with sate criving discounts and Drivewise vs. those without, savings vary by state, based on or driving behaviors & based on how you buy. Subject to terms, conditions & availability. In some states, through your participation in Drivewise, your driving data may be used for purposes of rating & your rate could increase with high-risk driving. Allstate Fire and Casualty Ins. Co. & affiliates. 3100 Sanders Rd, Northbrook, IL. © 2023 Allstate Insurance Co.

Marks are registered trademarks of their respective owners





IN CASE YOU MISSED IT



QUICK HITS

- Florida State (47.6%) is the only team in the nation forcing more incompletions than completions allowed. The last time a P5 team held its opponents below 50 percent completions in a season was 2018, when Michigan and LSU posted marks of 49.5 and 49.7 percent, respectively, and the last time FSU held its opponents below 50 percent completions for a season was 2012.
- FSU leads the ACC in both scoring offense (38.8, 10th nationally) and scoring defense (16.8, 11th), and is the only team in the ACC and one of four nationally ranked in the top-12 in both categories.
- Florida State is one of five teams in the country ranked in the top-30 in both pass defense (175.3, 10th) and passing offense (276.5, 26th).
- The Seminoles rank 5th nationally in 3rd-down defense (28.5%) and pass efficiency defense (100.32) and are 7th in the country in sacks per game (3.17).
- Florida State's offense leads the ACC in fewest turnovers (5, 1st nationally), fewest interceptions thrown (2, 2nd), turnover margin per game (+0.92), touchdowns scored (60, 9th), passing efficiency (155.64, 21st), yards per completion (13.71, 21st) and red zone offense (89.8%, 26th).
- FSU leads the ACC and ranks 3rd in the country with a kickoff return average of 27.08 yards, and their net punting average of 43.54 yards per punt is 4th nationally.
- Florida State's defense has faced 59 plays inside their 10-yard line this season and allowed just 15 touchdowns. In the 45-24 win over No. 5 LSU, the Seminoles faced 10 snaps inside their own 5-yard line and allowed only two scores. On LSU's first drive of the game, the Tigers had six plays inside the five-yard line, including four snaps from the 1-yard line, and the FSU defense forced a turnover on downs with a 13-yard sack on 4th-and-1.







Best Coke Ever?

© 2023 The Coca-Cola Company. "Coke" and "Coca-Cola" are registered trademarks of The Coca-Cola Company.

12-0 (8-0)





vs. #5 LSU

SEPTEMBER 3

45-24

TV: ABC





vs. SOUTHERN MISS

SEPTEMBER 9 TV: ACC NETWORK





BOSTON COLLEGE

SEPTEMBER 16

31-29





@ CLEMSON

SEPTEMBER 23

31-24 OT





vs. VIRGINIA TECH

OCTOBER 7

39-17

TV: ABC

TV: ABC

TV: ABC





vs. SYRACUSE

OCTOBER 14

41-3

TV: ABC





vs. #16 DUKE

OCTOBER 21

38-20

TV: ABC





@ WAKE FOREST

41-16



@ PITT

OCTOBER 28

24-7

TV: ABC



Patt

vs. MIAMI

NOVEMBER 4

27-20

TV: ESPN



NOVEMBER 11

NOVEMBER 18

TV: ABC

58-13



vs. NORTH ALABAMA

TV: THE CW



@ FLORIDA

24-15



NOVEMBER 25

TV: ESPN



vs. #15 LOUISVILLE

DECEMBER 2 (ACC CHAMPIONSHIP)

TV: ABC

8:00 P.M.









THE OFFICIAL EMPANADAS OF FLORIDA STATE ATHLETICS

CLICK HERE TO LEARN MORE!

LOCATIONS FLORIDA INEW JERSEY ESUATHLEHOS ONLINE

SCHEDULE & RESULTS

10-2 (7-1)























@ GEORGIA TECH SEPTEMBER 1	39-34	W
VS. MURRAY STATE SEPTEMBER 7	56-0	W
@ INDIANA SEPTEMBER 16	21-14	W
vs. BOSTON COLLEGE SEPTEMBER 23	56-28	W
O NC STATE SEPTEMBER 29	13-10	W
vs. NOTRE DAME OCTOBER 7	33-20	W
@ PITT OCTOBER 14	21-38	L
vs. DUKE OCTOBER 28	23-0	W

NOVEMBER 4 vs. VIRGINIA

NOVEMBER 9

vs. KENTUCKY



NOVEMBER 25



vs. #4 FLORIDA STATE

@ vs. VIRGINIA TECH

DECEMBER 2 (ACC CHAMPIONSHIP)

31-24

31-38

8:00 P.M.

34-3











EASY TO DRINK EASY TO ENJOY



BUD LIGHT.

PROUD SPONSOR OF FLORIDA STATE ATHLETICS



STATISTICAL COMPARISON



SEMINOLES		
	FLORIDA STATE	OPPONENTS
POINTS PER GAME	38.8	16.8
YARDS PER GAME	432.7	315.5
Passing YPG	276.4	175.3
Rushing YPG	156.3	140.2
CARDINALS		
	LOUISVILLE	OPPONENTS
POINTS PER GAME	33.0	20.0

YARDS PER GAME

Passing YPG

Rushing YPG

438.6

255.1

183.5

314.7

217.9

96.8



Proud to provide your LOCAL coverage of FSU Athletics on your LOCAL WilheartRADIO stations!



FOOTBALL





BASEBALL



Men's

BASKETBALL

Women's










QUARTERBACK



TATE RODEMAKER

- Tate Rodemaker became the third Seminole in program history to make his first or second career start at Florida - and first to win - when he led FSU to a 24-15 victory over the Gators. Rodemaker was making his first start since 2020 and averaged 11.2 yards per completion.
- In relief against North Alabama,
- Rodemaker's completed a careerhigh 13 passes for 217 yards and two touchdowns.
- For the season, Rodemaker is 32-for-56 for 510 yards and 5 touchdowns with 0 interceptions.
- Rodemaker has a career-high two touchdowns in 2022 at Louisville and in
- 2023 against Southern Miss and North Alabama.
- Rodemaker is one of six quarterbacks with a perfect record as starting QB at FSU Don Gladden (3-0), Rodemaker (2-0), Norman Eubanks (2-0), Bill Driver (2-0), Ed Trancygier (1-0) and Dan Kendra (1-0).



How Noles Do Tolls



Let your team spirit drive you. Personalize your windshield with the NolePass toll sticker, a product of E-PASS. Whether you're headed to the next game, work or school, NolePass gets you there faster - and it works on all toll roads in FL, GA and NC. Plus, it's the only way rivals will see you coming.

Hey Nole fans, what's on your windshield?

BENEFITS

- Volume toll savings
- ✓ No monthly fees
- Save up to 30% over paying tolls with cash
- ✓ Pays for parking at Orlando Intl. Airport and Port Canaveral
- ✓ Works on all toll roads in FL, GA, NC
- ◆ \$18.50 + tax and only \$10 in prepaid tolls to get started

Pass

Where to Get Nole

GetNolePass.com

Available at the FSU Bookstore and Seminole Sportshop

407-823-7277 or 1-800-353-7277

Walk-In E-PASS Service Center • 525 S. Magnolia Avenue, Orlando, FL 32801









RUNNING BACK



TREY BENSON

- Returning All-ACC back Trey Benson ranks 12th nationally and 2nd in the ACC with 14 rushing touchdowns, and his 15 total touchdowns are 15th in the country. Twice this season Benson has tied a career-high with three rushing touchdowns, against Southern Miss and last week at Florida, and is the only player in the ACC with multiple three-rushing touchdown games in 2023.
- Benson has three rushing TDs in consecutive seasons against the Gators; he is the only Seminole in series history with three rush TDs in a game against Florida.
- Benson's 14 rushing touchdowns are tied for 7th on FSU's single-season list and his 23 career touchdowns on the ground are tied for 11th. With 1,828 career rushing yards, Benson ranks 18th in FSU history.
- Benson set the FSU single-game record (min. 10 rushes) with 18.2 yards per carry against Virginia Tech, running for 200 yards and two touchdowns on just 11 rushes.
- Benson's rushing total is the 2nd-most in the ACC this year (most in a conference game) and the 5th-most in Doak Campbell Stadium's 74-year history.



EXPERIENCE

WIN TICKETS AND HOTEL TO THE MIAMI GAME ON NOVEMBER 11TH!

FOUR (4) GAME TICKETS

FOUR (4) PRE-GAME HOSPITALITY PASSES

HOTEL ACCOMMODATIONS

NOLES GEAR

REGISTER TO WIN AT SEMINOLES.COM/FFBISWEEPS!

GO TO FFBIC.COM TO FIND YOUR LOCAL FARM BURAU INSURANCE TEAM.
HELPING YOU IS WHAT WE DO BEST.

WIDE RECEIVER



WR #4 KEON COLEMAN

- Biletnikoff Award semifinalist
- Leads FSU with 46 catches, 639 receiving yards and 11 receiving touchdowns
- Leads ACC and ranks 9th nationally in receiving TDs
- Added punt return responsibilities for the first time in his career and ranks 2nd in the ACC and 10th nationally averaging
- 12.0 yards per return
- Caught nine passes for 140 yards and a touchdown against Syracuse...added 107 punt return yards on six returns
- Just the second player in FSU history - joining Peter Warrick - with at least 100 receiving yards and 100 punt return yards in a single game.
- Coleman's 58-yard touchdown against

the Orange was the longest of his career. His 72-yard punt return was the longest for FSU since 2018 and the 18th-longest in school history

 Coleman's 72-yard punt return is the 14th-longest nationally in 2023. His 107 punt return yards are the 5th-most in a game this season It's the traditions, triumphs and rivalries. It's the culture, competition and unrivaled coverage, year-round.


It's more than the game. Come for it all.







DEFENSIVE END



JARED VERSE

- Lombardi Award and Lott IMPACT Trophy semifinalist
- Has 35 tackles, 9.5 TFL, 7.0 sacks, 1 blocked PAT, 1 forced fumble
- Recovered a fumble and returned it 11 yards against Syracuse
- · Career-high three pass breakups this season
- Career-high 2.5 sacks and 3.0 TFL at Florida...
- seven career games with 2.0 sacks, including five at Florida State
- Added 1.5 tackles for loss at Boston College
- Season-high six tackles at Florida...2.0 sacks came on same drive in 4th Qtr
- Blocked PAT vs. North Alabama
- Has started all 12 games in 2023 and 17 consecutive dating back to 2022
- FSU's active career leader with 16.0 sacks, 26.5 tackles for loss, two fumble recoveries and two blocked kicks
- Served as game captain 10 times, including nine straight
- Was a preseason All-American and first-team All-ACC selection and on watch lists for the Bednarik, Walter Camp, Nagurski & Wuerffel Awards

THE 2023 FLORIDA STATE SEMINOLES



NO.	NAME	POS.	НТ.	WT.	YR.	HOMETOWN
0	Ja'Khi Douglas	WR	5′ 9′′	189	R-Jr.	Houma, La.
0	Fabien Lovett, Sr.	DL	6′ 4′′	318	R-Sr.	Vicksburg, Miss.
1	Akeem Dent	DB	6′ 1′′	191	R-Sr.	Pahokee, Fla.
3	Trey Benson	RB	6′ 1′′	223	R-Jr.	Greenville, Miss.
3	Kevin Knowles II	DB	5′ 11′′	187	Jr.	Hollywood, Fla.
4	Keon Coleman	WR	6' 4''	215	Jr.	Opelousas, La.
4	Kalen DeLoach	LB	6′ 1′′	212	R-Sr.	Savannah, Ga.
5	Deuce Spann	WR	6' 4''	207	R-Jr.	St. Petersburg, Fla.
5	Jared Verse	DL	6' 4''	260	R-Jr.	Dayton, Ohio
6	Jaheim Bell	TE	6' 3''	239	R-Jr.	Lake City, Fla.
6	Dennis Briggs, Jr.	DL	6' 4''	290	R-Sr.	Kissimmee, Fla.
7	Destyn Hill	WR	6' 0''	193	Fr.	New Orleans, La.
7	Jarrian Jones	DB	6′ 0′′	191	R-Sr.	Magee, Miss.
8	Renardo Green	DB	6′ 0′′	186	R-Sr.	Orlando, Fla.
8	Hykeem Williams	WR	6' 2''	208	Fr.	Fort Lauderdale, Fla.
9	Lawrance Toafili	RB	6′ 0′′	188	R-Jr.	St. Petersburg, Fla.
10	AJ Duffy	QB	6' 2''	217	R-Fr.	Inland Empire, Calif.
10	DJ Lundy	LB	6′ 1′′	244	R-Jr.	Ocilla, Ga.
11	Brock Glenn	QB	6' 2''	213	Fr.	Covington, Tenn.
11	Patrick Payton	DL	6′ 5′′	239	R-So.	Miami, Fla.
12	Michael Grant	QB	6′ 3′′	201	Fr.	Tallahassee, Fla.
12	Conrad Hussey	DB	6′ 0′′	195	Fr.	Sunrise, Fla.
13	Edwin Joseph	DB	6′ 0′′	190	Fr.	Tamarac, Fla.
13	Jordan Travis	QB	6′ 1′′	212	R-Sr.	West Palm Beach, Fla.
14	Darrell Jackson, Jr.	DL	6′ 5′′	334	Jr.	Havana, Fla.
14	Johnny Wilson	WR	6' 7''	237	R-Jr.	Pacoima, Calif.
15	Tatum Bethune	LB	6′ 1′′	230	R-Sr.	Miami, Fla.
16	Quindarrius Jones	DB	6' 2''	191	Fr.	Meridian, Miss.
16	Dylan McNamara	QB	6′ 2′′ 6′ 3′′	218	R-Fr.	Naples, Fla.
18	Blake Nichelson	LB	6 3 6′ 4′′	215	Fr.	Ripon, Calif.
18 19	Tate Rodemaker Gilber Edmond	QB DL	6 4 6′ 4′′	196 257	R-Jr. R-Jr.	Valdosta, Ga. Fort Pierce, Fla.
19	Vandrevius Jacobs	WR	6′ 0′′	175	Fr.	Fort Pierce, Fla.
20	Azareye'h Thomas	DB	6′ 2′′	194	So.	Niceville, Fla.
21	Greedy Vance, Jr.	DB	5′ 11′′	170	R-Jr.	Kenner, La.
21	Darion Williamson	WR	6′ 3′′	204	R-Jr.	Brownsville, Tenn.
22	CJ Campbell Jr.	RB	5′ 9′′	196	R-So.	Kaplan, La.
22	Jaden Jones	DL	6′ 5′′	252	R-So.	Montgomery, Ala.
23	Fentrell Cypress II	DB	6′ 0′′	187	R-Jr.	Rock Hill, S.C.
24	K.J. Kirkland	DB	6′ 1′′	197	Fr.	Jacksonville, Fla.
26	Caziah Holmes	RB	5′ 11′′	208	R-Jr.	Titusville, Fla.
26	Dwayne Wells Jr.	DB	6′ 1′′	201	R-Sr.	Tampa, Fla.
27	Ashlynd Barker	DB	6' 3''	206	R-Fr.	Columbus, Ga.
28	Justin Cryer	LB	6′ 1′′	225	Fr.	Katy, Texas
28	Samuel Singleton Jr.	RB	5′ 11′′	188	Fr.	Charleston, S.C.
29	Rodney Hill	RB	5′ 10′′	190	R-Fr.	Statesboro, Ga.
29	Alex Mastromanno	Р	6′ 1′′	235	R-Jr.	Melbourne, Australia
30	Ja'Bril Rawls	DB	6′ 1′′	170	Fr.	Pensacola, Fla.
31	Solomon Lowery Jr.	WR	6′ 3′′	192	Fr.	St. Petersburg, Fla.
31	DeMarco Ward	LB	6′ 1′′	227	Fr.	Duluth, Ga.
32	Jeremiah Giedrys	WR	6′ 1′′	201	R-Jr.	Fernandina Beach, Fla.
32	Peter Warrick Jr.	DB	5′ 10′′	170	R-So.	Marietta, Ga.
33	Demetric Stephens	RB	5′ 11′′	205	Fr.	Tallahassee, Fla.
35	Dylan Brown-Turner	LB	6′ 1′′	210	Fr.	Dallas, Texas
36	Omar Graham, Jr.	LB	6′ 1′′	225	R-Fr.	Fort Lauderdale, Fla.
37	Christian White	DB	5′ 11′′	177	R-Fr.	Ellenwood, Ga.
38	Shyheim Brown	DB	6′ 2′′	205	R-So.	Lake City, Fla.
39	Jaden Floyd	DB	5′ 11′′	197	R-So.	Winter Garden, Fla.
39	Vance Nicklaus	TE	6′ 5′′	240	R-So.	Norcross, Ga.
41	AJ Cottrill	LB	6′ 0′′	222	R-Fr.	Tampa, Fla.

THE 2023 FLORIDA STATE SEMINOLES



NO.	NAME	POS.	HT.	WT.	YR.	HOMETOWN
42	Harold Stubbs IV	DB	5′ 11′′	173	R-Fr.	Jacksonville, Fla.
43	Danj Altine	DB	5′ 9′′	190	R-Sr.	Miami, Fla.
43	Mac Chiumento	Р	6' 4''	219	R-Fr.	Daytona Beach, Fla.
44	Joshua Farmer	DL	6′ 3′′	311	R-So.	Port St. Joe, Fla.
45	Preston Daniel	TE	6' 4''	236	R-Jr.	Memphis, Tenn.
45	Lamont Green, Jr.	DL	6′ 3′′	223	Fr.	Miami, Fla.
46	Ashton Bracewell	LB	6′ 3′′	227	Fr.	Palm Coast, Fla.
47	Jimmy Casey	TE	6' 7''	237	R-Fr.	Quakertown, Penn.
47	Donny Hiebert	DB	6′ 2′′	196	Fr.	Gainesville, Fla.
48	Jayden Bradford	DB	6′ 0′′	172	Fr.	Kissimmee, Fla.
48	Jackson West	TE	6' 4''	244	R-So.	Huntsville, Ala.
49	James Rosenberry, Jr.		6′ 0′′	230	R-Sr.	Delaware, Ohio
52 53	Robert Scott, Jr.	OL	6′ 5′′	313	R-Jr.	Conway, Ark.
53 53	Maurice Smith Brandon Torres	OL LB	6′ 3′′ 6′ 1′′	296 225	R-Jr. Fr.	Miami, Fla.
53 54	Jaylen Early	OL	6′ 4′′	225 299	R-Fr.	Naples, Fla. Duncanville, Texas
54	Byron Turner, Jr.	DL	6′ 4′′	244	R-So.	Port Sulpher, La.
55	Braden Fiske	DL	6′ 5′′	297	R-Sr.	Michigan City, Ind.
55 55	Qae'shon Sapp	OL	6′ 4′′	325	R-Fr.	Leesburg, Ga.
56	KJ Sampson	DL	6′ 3′′	304	Fr.	New Bern, N.C.
57	Aaron Hester	DL	6′ 2′′	241	R-Fr.	Jacksonville, Fla.
58	Emile Aime	LB	5′ 9′′	220	R-So.	Miami Gardens, Fla.
58	Bless Harris	OL	6' 5''	326	R-Sr.	New Orleans, La.
60	Peyton Naylor	LS	5′ 10′′	191	Fr.	Tallahassee, Fla.
61	Mason Arnold	LS	6' 0''	215	R-So.	Tampa, Fla.
63	Jeremiah Byers	OL	6' 4''	325	R-Jr.	Austin, Texas
64	David Stickle	OL	6' 3''	285	R-Jr.	Pace, Fla.
65	Andre' Otto	OL	6′ 5′′	326	Fr.	Key West, Fla.
66	Ben Ostaszewski	OL	6' 3''	291	R-Jr.	Cumming, Ga.
67	Thomas Shrader	OL	6′ 5′′	295	R-Jr.	Venice, Fla.
68	LaNard Toney	OL	6' 0''	306	R-Fr.	Rockledge, Fla.
69	Kanaya Charlton	OL	6′ 5′′	338	R-Fr.	Brunswick, Ga.
70	Casey Roddick	OL	6' 4''	309	R-Sr.	Ojai, Calif.
71	D'Mitri Emmanuel	OL	6′ 2′′	309	R-Sr.	Charlotte, N.C.
72	Julian Armella	OL	6' 6''	320	R-Fr.	Miami, Fla.
75	Keiondre Jones	OL	6′ 3′′	332	R-Jr.	LaGrange, Ga.
76	Darius Washington	OL	6' 4''	306	R-Jr.	Pensacola, Fla.
77	Bryson Estes	OL	6′ 3′′	300	R-So.	McDonough, Ga.
78	Daughtry Richardson	OL	6′ 5′′	316	R-Fr.	Miami, Fla.
79	Lucas Simmons	OL	6′ 8′′	313	Fr.	Stockholm, Sweden
80	Goldie Lawrence	WR	6′ 0′′	193	Fr.	Sanford, Fla.
81	Joshua Burrell	Athlete	6′ 2′′	216	R-So.	Blythewood, S.C.
82	Carson Pielock	WR	6′ 1′′	192	R-Fr.	Lake Nona, Fla.
83	Zamari McKenley	WR TE	5′ 10′′ 6′ 6′′	167 220	Fr.	Fort Lauderdale, Fla.
84 85	Kyle Morlock Markeston Douglas	TE	6′ 4′′	239 285	R-Jr. R-Jr.	Blairsville, Ga. Brownsville, Tenn.
86	Brian Courtney	TE	6′ 3′′	238	So.	Ashburn, Va.
87	Xavier Johnson	WR	6′ 2′′	196	JR	Chandler, Ariz.
88	Ryan Fitzgerald	K	6′ 1′′	198	R-Jr.	Coolidge, Ga.
88	Kentron Poitier	WR	6′ 3′′	205	R-Jr.	Coconut Grove, Fla.
89	Xavier Perkins	DL	6′ 4′′	245	Fr.	Tampa, Fla.
89	Jerrale Powers	TE	6' 4''	236	R-Fr.	Fort Worth, Texas
91	Ayobami Tifase	DL	6' 4''	299	R-Fr.	Baltimore, Md.
92	Liam McCormick	DL	6′ 3′′	283	R-So.	Islip, N.Y.
93	Malakai Menzer	DL	6′ 1′′	247	R-Jr.	Punta Gorda, Fla.
94	George Sklavenitis	DL	6' 2''	242	R-Fr.	Cooper City, Fla.
95	Daniel Lyons	DL	6' 4''	288	R-Fr.	Miami, Fla.
96	Dante Anderson	DL	6' 3''	240	R-Fr.	Miami, Fla.
97	Dylan Brown	DL	6' 2''	335	R-Sr.	Tampa, Fla.
98	Grant Fielder	DL	6' 2''	235	Fr.	Smyrna, Ga.
98	Tyler Keltner	K	5′ 11′′	188	R-Sr.	Tallahassee, Fla.
99	Max Larson	K	6' 0''	196	R-So.	Davie, Fla.
99	Malcolm Ray	DL	6′ 2′′	292	R-Jr.	Miami Gardens, Fla.

LOUISVILLE ROSTER

THE 2023 LOUISVILLE CARDINALS

NO.	NAME	POS.	НТ.	WT.	YR.	HOMETOWN
0	Chris Bell	WR	6′ 2′′	225	So.	Yazoo City, Miss.
1	Jamari Thrash	WR	6′ 1′′	185	R-Jr.	LaGrange, Ga.
2	Jarvis Brownlee, Jr.	DB	6' 0''	190	Jr.	Miami Gardens, Fla.
2	Jadon Thompson	WR	6' 2''	190	Jr.	Chicago, III.
3	Kevin Coleman	WR	5′ 11′′	180	So.	St. Louis, Mo.
3	Quincy Riley	DB	6′ 0′′	185	R-Jr.	Columbia, S.C.
4	Maurice Turner	RB	5′ 10′′	190	So.	Nicholls, Ga.
4	Aaron Williams	DB	6' 2''	185	Fr.	Moreno Valley, Calif.
5	Josh Minkins	DB	6' 2''	200	Jr.	Louisville, Ky.
6	Stanquan Clark	LB	6' 3''	230	Fr.	Miami, Fla.
6	Evan Conley	QB	6' 2''	210	Sr.	Marietta, Ga.
7	Jimmy Calloway	WR	6' 0''	190	R-So.	Morrow, Ga.
9	Ashton Gillotte	DL	6′ 3′′	270	Jr.	Boca Raton, Fla.
9	Ahmari Huggins-Bruce		5′ 11′′	170	Jr.	Dillon, S.C.
10	Pierce Clarkson	QB	6′ 1′′	190	Fr.	Bellflower, Calif.
10	Benjamin Perry	DB	6′ 3′′	205	R-So.	Chicago, III.
11	Jamari Johnson	TE	6′ 5′′	265	Fr.	Inglewood, Calif.
11	Cam'Ron Kelly	DB	6′ 2′′	210	R-Sr.	Chesapeake, Va.
12	Brady Allen	QB	6′ 6′′	220	R-Fr.	Fort Branch, Ind.
12	Popeye Williams	DL	6′ 3′′	250	So.	Westfield, Ind.
13	Gilbert Frierson	DB-LB	6′ 1′′	220	R-Sr.	Coconut Grove, Fla.
	Jack Plummer		6′ 5′′		Sr.	
13		QB		215		Gilbert, Ariz.
14	Stephen Herron	DL	6' 4''	240	R-Sr.	Louisville, Ky
14	Sam Vaulton	QB	6' 3''	215	So.	Knoxville, Tenn.
15	Harrison Bailey	QB	6′ 5′′	230	Jr.	Marietta, Ga.
15	Kameron Wilson	DL	6' 2''	230	R-So.	McDonough, Ga.
17	Travis Egan	QB	6′ 2′′	200	Fr.	Mt. Washington, Ky.
17	Jackson Hamilton	LB	6′ 1′′	220	R-So.	Woodstock, Ga.
18	T.J. Capers	LB	6′ 2′′	230	Fr.	Miami, Fla.
18	Sam Young	QB	6' 3''	195	So.	LaGrange, Ky.
19	Brock Domann	QB	6′ 2′′	225	Sr.	Colorado Springs, Colo.
19	Marquis Groves-Killebro		6′ 0′′	185	R-Fr.	Kennesaw, Ga.
20	Victoine Brown	DL	6' 4''	250	R-So.	Loganville, Ga.
21	D'Angelo Hutchinson	DB	6′ 3′′	195	So.	St. Petersburg, Fla.
22	Keith Brown	LB	6′ 2′′	235	Jr.	Lebanon, Ore.
22	Keyjuan Brown	RB	5′ 10′′	205	Fr.	Atlanta, Ga.
23	Isaac Guerendo	RB	6′ 1′′	225	Sr.	Clayton, Ind.
24	Jaylin Alderman	LB	6′ 1′′	230	Jr.	Valdosta, Ga.
25	Jawhar Jordan	RB	5′ 10′′	185	R-Jr.	Long Island, N.Y.
26	M.J. Griffin	DB	6′ 1′′	210	R-Jr.	Ypsilanti, Mich.
26	Thane Martin	RB	5′ 11′′	210	Fr.	Wilmington, Del.
27	Devin Neal	DB	6′ 0′′	210	Jr.	Lexington, Ky.
28	Trey Franklin	DB	5′ 10′′	185	R-Jr.	Robins, Ga.
29	Storm Duck	DB	6′ 1′′	200	R-Sr.	Boiling Springs, N.C.
30	Derrick Edwards	DB	5′ 11′′	180	R-So.	Miami, Fla.
30	Kaden Moorman	RB	6′ 0′′	215	Fr.	Frankfort, Ky.
31	Marcus Washington	DB	6′ 1′′	185	R-Fr.	Grovetown, Ga.
32	Ryheem Craig	DL	6′ 3′′	235	R-So.	Taylorsville, N.C.
32	Hayden Travelstead	LS	6′ 0′′	200	Fr.	Acworth, Ga.
33	Mario Agyen	RB	5′ 7′′	190	R-Jr.	Bronx N.Y.
34	TJ Quinn	LB	6′ 1′′	230	R-So.	Valdosta, Ga.
35	Antonio Watts	LB	6' 2''	225	So.	Columbus, Ga.
36	Destin Cheirs	DB	6′ 2′′	185	Fr.	Madisonville, Ky.
36	Jatavian Churchill	WR	5′ 10′′	185	Jr.	Springfield, Ky.
37	Jeremy Hamilton	DB	6′ 1′′	190	R-Fr.	Georgetown, Ky.
38	Kevin Longstreet	DB	5′ 10′′	180	Fr.	Inglewood
39	Daniel Martens	DB	5′ 11′′	185	R-Fr.	Franklin, Wisc.
39	Carter Schwartz	Р	6' 4''	215	Fr.	Louisville, Ky.
40	Brock Travelstead	K	6′ 1′′	205	Jr.	Acworth, Ga.

LOUISVILLE ROSTER

THE 2023 LOUISVILLE CARDINALS

U A	MDINALS					
NO.	NAME	POS.	НТ.	WT.	YR.	HOMETOWN
41	Ramon Puryear	DL	6′ 3′′	270	R-Jr.	Louisville, Ky.
42	Josh Lifson	TE	6′ 3′′	235	Gr.	Louisville, Ky.
43	Jack Reiger	LB	6′ 1′′	225	R-Sr.	Hoffman Estates, III.
44	Selah Brown	DL	6' 2''	285	So.	Louisville, Ky.
45	Duane Martin	TE	6' 2''	260	Jr.	Laurens, S.C.
46	Darrian Bell	LB	6' 0''	235	Jr.	Danville, Ky.
47	Jaedon King	WR	6' 0''	175	Fr.	Columbus, Ind.
48	Shai Kochav	LS	6′ 3′′	240	R-So.	Miami, Fla.
48	Dakadrien Saunders	DB	5′ 10′′	180	So.	Eminence, Ky.
49	Kris Hughes	WR	5′ 11′′	190	Fr.	Morganfield, Ky.
51	Austin Collins	OL	6′ 3′′	290	R-So.	Perrysburg, Ohio
52	Saadiq Clements	DL	6' 4''	285	Fr.	Henderson, Ky.
53	Lance Robinson	OL	6' 4''	295	R-Sr.	Camilla, Ga.
54	Jaxon Panariello	LB	6' 2"	220	Fr.	Louisville, Ky.
55	Willie Tyler	OL	6' 6''	320	R-Sr.	Racine, Wisc.
56	Renato Brown	OL	6' 4''	315	R-Jr.	West Palm Beach, Fla.
58	Jeff Clark	DL	6′ 0′′	290	R-Jr.	Powder Springs, Ga.
59	Mike Powell	OL	6' 2''	290	R-Fr.	Louisville, Ky.
60	Sam Secrest	OL	6' 6''	305	R-Fr.	Indianapolis, Ind.
61	Bryan Hudson	OL	6′ 5′′	305	R-Sr.	Georgetown, Ky.
64	Travis Taylor	OL	6′ 3′′	285	Jr.	Houston, Texas
65	Izaiah Reed	OL	6′ 5′′	295	R-Fr.	Jackson, Tenn.
67	John Paul Flores	OL	6' 4''	305	R-Sr.	Arlington, Texas
68	Michael Gonzalez	OL	6' 4''	305	Jr.	Indian Trail, N.C.
70	Trevonte Sylvester	OL	6' 6''	280	R-So.	Breaux Bridge, La.
71	Joshua Black	OL	6' 2''	280	R-Jr.	Stone Mountain, Ga.
72	Emmanual Sowders	OL	6' 4''	290	Gr.	Louisville, Ky.
73	Madden Sanker	OL	6′ 5′′	310	Fr.	Douglasville, Ga.
74	Eric Miller	OL	6' 7''	305	R-Sr.	Mason, Ohio
76	Luke Burgess	OL	6′ 8′′	300	Fr.	New Palestine, Ind.
77	Vincent Lumia	OL	6' 2''	295	Sr.	Riviera Beach, Fla.
78	Joe Crocker	OL	6' 7''	310	Fr.	Nashville, Tenn.
79	Makhete Gueye	OL	6' 6''	305	R-Fr.	Bradenton, Fla.
81	Cataurus Hicks	WR	5′ 10′′	170	Fr.	Miami, Fla.
82	Jahlil McClain	WR	5′ 11′′	185	Fr.	Bellflower, Calif.
83	Allan Houston	WR	6′ 1′′	190	R-Sr.	Greenwich, Conn.
84	Joey Gatewood	TE	6′ 4′′	245	R-Sr.	Jacksonville, Fla.
85	Nate Kurisky	TE	6′ 3′′	235	So.	Washington, D.C.
86	Elijah Downing	WR	6′ 5′′	200	R-So.	Louisville, Ky.
88	William Fowles	WR	6′ 3′′	205	Fr.	Hialeah, Fla.
89	Gage Reale	TE	6′ 2′′	235	So.	Charlotte, N.C.
90	Jermayne Lole	DL	6′ 3′′	310	Gr.	Long Beach, Calif.
91	Tawfig Thomas	DL	6′ 4′′	300	So.	Tampa, Fla.
92	Micah Carter	DL	6' 6''	250	Fr.	Louisville, Ky.
92	Nick Lopez	K	6′ 1′′	190	R-Sr.	Huntington Beach, Calif.
93	Jared Dawson	DL	6' 2''	305	R-So.	Collierville, Tenn.
93	Brady Hodges	Р	6′ 1′′	200	Jr.	Knoxville, Tenn.
94	Cole Hussung	K	5′ 10′′	190	So.	Floyd Knobs, Ind.
94	William Spencer	DL	6′ 5′′	315	Fr.	New Albany, Ind.
95	Mason Reiger	DL	6′ 4′′	250	Jr.	Hoffman Estates, III.
96	R.J. Sorensen	DL	6' 4''	260	R-So.	West Palm Beach, Fla
97	Rodney McGraw	DL	6' 6''	260	So.	Chicago, III.
98	Adonijah Green	DL	6' 6''	225	Fr.	Ellenwood, Ga.
98	Nick Keller	K	6′ 1′′	200	R-Fr.	Hebron, Ky.
99	Dezmond Tell	DL	6′ 1′′	290	Jr.	Stockbridge, Ga.
						<i>y - , </i>

COACHES



HEAD COACH MIKE NORVELL



ALEX ATKINS

OFFENSIVE COORDINATOR/ OFFENSIVE LINE

ADAM FULLER

DEFENSIVE COORDINATOR

JOHN PAPUCHIS

SPECIAL TEAMS COORDINATOR/
DEFENSIVE ENDS

RANDY SHANNON

CO-DEFENSIVE COORDINATOR/ LINEBACKERS

CHRIS THOMSEN

DEPUTY HEAD COACH/TIGHT ENDS

ODELL HAGGINS

ASSOCIATE HEAD COACH/ DEFENSIVE TACKLES

RON DUGANS

WIDE RECEIVERS

DAVID JOHNSON

RUNNING BACKS

TONY TOKARZ

QUARTERBACKS

PATRICK SURTAIN SR.

DEFENSIVE BACKS

COACHES



HEAD COACH JEFF BROHM



BRIAN BROHM

OFFENSIVE COORDINATOR/ QUARTERBACKS

MARK HAGEN

CO-DEFENSIVE COORDINATOR/ DEFENSIVE LINE

RON ENGLISH

CO-DEFENSIVE COORDINATOR/ SECONDARY

CHRIS BARCLAY

RUNNING BACKS

STEVE ELLIS

CORNERBACKS

MARK IVEY

LINEBACKERS

KARL MASLOWSKI

SPECIAL TEAMS COORDINATOR/ ASST. LINEBACKERS

GARRICK MCGEE

WIDE RECEIVERS

RICHARD OWENS

OFFENSIVE LINE

RYAN WALLACE

TIGHT ENDS/SPECIAL TEAMS

2023 SEMINOLE SPORTS NETWORK AFFILIATES

FOOTBALL GAMES AND MIKE NORVELL TALK SHOW

PLEASE CHECK SEMINOLES.COM FOR UP-TO-DATE LISTINGS

Tallahassee - FM - 94.9 WTNT

DeFuniak Springs - AM - 1460 WZEP

Ft. Walton Beach. - AM - 1400 WFDM

Jacksonville - AM - 690 WOKV

Lakeland - AM - 1430 WLKF

Lake City - AM - 1340 WDSR

Lake City - FM - 95.5 WDSR

Live Oak - FM - 106.1 WJZS

Marianna - FM - 100.9 WJAQ

Melbourne - FM - 105.5 WIXC

Melbourne - AM - 1060 WIXC

Miami/West Palm Beach - AM - 850 WFTL

Orlando - AM - 660 WDYZ

Panama City - FM - 94.5 WFLF

Pensacola - AM - 1620 WNRP

Pensacola - FM - 92.3 WNRP

Port St Lucie - AM - 1590 WPSL

Tampa - FM - 92.1 WHFS

Tampa - AM - 1010 WHFS

Bainbridge, Ga. - FM - 101.9 WBGE



SEMINOLE SPORTS NETWORK BROADCASTERS


Jeff Culhane was named Director of Broadcasting for LEARFIELD's Seminole Sports Properties on June 20, 2022, and is in his first season serving as the voice for Florida State football and men's basketball. Culhane has over 20 years of multimedia experience and has extensive experience growing radio networks through adding new affiliates and producing original content, including daily shows, weekly features and podcasts that highlight student-athletes and coaches in each program.

Tom Block is currently in his 29th year on the FSU radio network. Block holds the role of VP of Advanced Relations for the FSU Foundation and was the former Sports Director at WTXL ABC 27. In addition to Sports Director, Block has been a longtime announcer for various sports networks including Sunshine Network, Sun Sports, Bally Sports Florida, ESPNU and ACCN.

William "Bar None" Floyd started as an Analyst in 2008 alongside legendary FSU voice Gene Deckerhoff after a decorated college and pro football career. Floyd is the most recent fullback to be selected in the first round of the NFL Draft (1994) and spent seven seasons in the pros, winning a Super Bowl with the San Francisco 49ers. Floyd was inducted in the FSU Football Hall of Fame in 2017 and was an ACC Legends inductee in 2006.



JEFF CULHANE Play-By-Play



WILLIAM "BAR NONE" FLOYD
Analyst



TOM BLOCK Sideline, Pregame Show Host

CONFERENCE STANDINGS

ACC CONFERENCE STANDINGS



	ACC RECORD	Overall Record
FLORIDA STATE	8-0	12-0
Louisville	7-1	10-2
NC STATE	6-2	9-3
Georgia Tech	5-3	6-6
Virginia Tech	5-3	6-6
CLEMSON	4-4	8-4
North Carolina	4-4	8-4
DUKE	4-4	7-5
Міамі	3-5	7-5
Boston College	3-5	6-6
SYRACUSE	2-6	6-6
Рітт	2-6	3-9
Virginia	2-6	3-9
WAKE FOREST	1-7	4-8

AP TOP 25 STANDINGS

TEAM	2023 RECORD	Previous
1 GEORGIA	12-0	1
² Michigan	12-0	3
3 Washington	12-0	4
4 FLORIDA STATE	12-0	5
5 OREGON	11-1	6
6 OHIO STATE	11-1	2
7 TEXAS	11-1	7
8 ALABAMA	11-1	8
9 MISSOURI	10-2	10
10 PENN STATE	10-2	11
11 OLE MISS	10-2	12
OKLAHOMA	10-2	13
13 LSU	9-3	14
14 ARIZONA	9-3	16
15 LOUISVILLE	10-2	9
16 NOTRE DAME	9-3	17
17 TULANE	11-1	18
18 lowa	10-2	20
⁽¹⁹⁾ Oklahoma State	9-3	21
20 LIBERTY	12-0	22
21 NC STATE	9-3	22
21 OREGON STATE	8-4	15
23 TOLDEO	11-1	23
24 James Madison	11-1	24
25 SMU	10-2	NR