FLORIDA STATE SOCCER





☑ @FSUSOCCER




anolesoccer





ACC

TABLE OF CONTENTS



FLORIDA STATE SOCCER: A TRADITION OF EXCELLENCE 2018 NATIONAL CHAMPIONS

Table of Contents	1
232 " " 25 1 ME. " 25	6
FSU SOCCER	
FSU SOCCER 2021 Schedule	2
A Tradition of Excellence	3
ACC Powerhouse	4
Playing on the Biggest Stage2014 National Championship	5
2014 National Championship	6
2018 National Championship	8
All-Americans	10
Noles in the Pros	12
International Success	14
Academic Success	15
The Plex	16
In the Spotlight By the Numbers Nike	18
By the Numbers	19
Nike	20
The Seminole Tribe of Florida	21
COACHING STAFF	
Head Coach Mark Krikorian	23

COACHING STAFF	
Head Coach Mark Krikorian	23
Assistant Coach Mike Bristol	28
Assistant Coach Morinao Imaizumi	29
Director of Soccer Ops. Nathan Minion	30
Athletic Trainer Alora Sullivan	30
Support Staff	31
2021 Roster	32
2021 Photo Roster	33

PLAYERS	
Christina Roque	34
Jenna Nighswonger	36
Kristina Lynch	38
Jaelin Howell	40
Ran Iwai	41
Lauren Flynn	42
Jody Brown	44

	- Car
Kirsten Pavlisko	46
Heather Payne	48
LeiLanni Nesbeth	50
Kaitlyn Zipay	52
Kaitlyn ZipayGabby Carle	54
Gianna Mitchell	56
Emily Madril	58
Clara Robbins	60
Yujie Zhao	62
Newcomers	64
Quick Facts	69
2019 REVIEW	

2019 REVIEW	
2020 Season In Review	70
2019 Final Stats	72

<u>UPPUNE</u>	:N15			
All-Time	Opponent 9	Series	Records	 73

THE RECURD BOOK	
Florida State Record Book	77
National Award Winners	84
Honors & Awards	85
First Team All-Americans	91
Seminole Streaks	95
Scoring Records & Rankings	96
National Rankings	
Endowed Scholarships	99
All-Time Letterwinners	100
All-Time Career Player Stats	101
Season Recaps (1995-2020)	106
NCAA Tournament History	119

<u>MEDIA INFORMATION</u>	
University & Athletic Administration	130
Florida State Media Information	13

ALMANAC CREDITS

The 2019 Seminole Almanac is a publication of the Florida State University Sports Information Office. Written and edited by Bret Clein. page template designed by Bret Clein. Page layout designed by Bret Clein. Featured Photographers: Jeff Romance, Colin Abbey, Perrone Ford, Phil Kelly, Ryals Lee, Maury Neipris, Larry Novey, Ross Obley and Shane Lardinois. Contributing Photographers: Don Feria - isiphotos, isiphotos, U.S. Soccer, and the ACC.

MARK KRIKORIAN SOCCER ACADEMY

The Mark Krikorian Soccer Academy is driven by the desire to help young soccer players increase their confidence with the ball and love of the game. This is accomplished through a three part approach:

- Providing an environment that challenges.
 Striving daily to improve comfort on the ball.
- 3. Application of skill in game-like tactical situations.

The camp is under the direction of FSU Head Coach Mark Krikorian; a man whose experience and dedication to a beautiful game is reflected in his success as a Youth National Team Head Coach, a Professional WUSA Champion Head Coach, a collegiate Champion Head Coach, and the Director of the Academy.

The Mike Bristol Goalkeeper Academy runs sessions at all Mark Krikorian Soccer Academies. FSU Assistant Coach Mike Bristol's experience in developing six U.S. Youth National Team Goalkeepers is shared with the Goalkeeping Academy.

An emphasis is placed on creating a challenging and complete training environment. The Academy is designed to equip goalkeepers with the technique and tactics necessary for the position and to provide opportunities to apply the skills in a game situations. Coach Bristol uses a threestep process with goalkeepers: learning proper technique in a controlled environment (morning sessions), introducing tactical decision making principles in small groups (afternoon session), and playing in full-field matches (evening sessions).

It is Florida State's goal that every player leaves camp with a feeling of accomplishment, a better understanding of the game and an intensified passion for soccer.

To learn more information about the Mark Krikorian Soccer Academy and the dates and times of when the camps are offered, please call 850-645-3200 or go to the website at www.SeminoleSoccerCamps.com.





Florida State has played for an ACC Championship 12 times, the second-most all-time.

Florida State captured its first ACC Tournament Title in 2011 and since has captured **8** in the last **11** years. The Seminoles have also won **4** ACC regular season titles.

Over the last **21** seasons, only one other school in the ACC has more overall wins than FSU.

Florida State is **1** of **5** ACC schools to claim a league title.



A crowd of **12,512** was on hand to witness Florida State's thirlling 1-0 victory over North Carolina in the 2018 National Championship Game.

The Seminole Soccer Complex is filled with energy unlike any other facility in the country. Stadium capacity has been exceeded 28 times since 2000, including a facility record 4,582 people on hand in 2006 when Florida State defeated Florida.

The Seminoles have been amongst the nations leaders in attendence for 19 consecutive years. More than 10,000 fans have entered the Seminole Soccer Complex 13 out of the last 19 seasons, including 23,944 in 2018





















In **2014**, the Seminoles earned the programs first National Championship with a **1-0** win over Virginia in Boca Raton, Fla.

Florida State secured the win on the games only goal in the **83**rd minutes from Jamia Fields.







The **2018** National Championship marked the Seminoles **2**nd National Championship in **5** years.

Dallas Dorosy's goal in the
60th was the games only
goal as Florida State defeated
North Carolina 1-0 in front of
12,512 fans



ALL-AMERICAN HONORS EARNED BY

DIFFERENT STUDENT ATHLETES





CASTELLANOS



BRYNJARSDÖTTIR

OLIVIA BERGAU - THROTTUR RAYKJAVIK FC (ICELAND) KRISTEN McFARLAND - SC HEERENVEEN (NETHERLANDS) MALIA BERKELY - FC GIRONDINS DE BORDEAUX (FRANCE) TIANA BROCKWAY - UMF SELFOSS (ICELAND) DAGNY BRYNJARSDOTTIR - WEST HAM UNITED (ENGLAND) JANICE CAYMAN - OLYMPIQUE LYONNAIS (FRANCE) MEGAN CAMPBELL - LIVERPOOL (ENGLAND) DEYNA CASTELLANOS - ATLETICO MADRID (SPAIN) MEGAN CONNOLLY - BRIGHTON & HOVE ALBION (ENGLAND) AMANDA DA COSTA - BOSTON BREAKERS

DALLAS DOROSY - IF LIMHAMN BUNKEFLO (SWEDEN) BECKY EDWARDS - ORLANDO PRIDE JAMIA FIELDS - HOUSTON DASH KATYA GOKHMAN - RYAZAN VOV (RUSSIA) KRISTIN GRUBKA - SKY BLUE FC MICHAELA HAHN - HOUSTON DASH TORI HUSTER - WASHINGTON SPIRIT IRAIA ITURREGI - ATHLETIC BILBAO (SPAIN) INES JAURENA - FCF JUVISY (FRANCE) **KASSEY KALLMAN - BOSTON BREAKERS** EMMA KOIVISTO - BRIGHTON & HOVE ALBION (ENGLAND) NATALIA KUIKKA - PORTLAND THORNS SELIN KURALAY - MELBOURNE VICTORY (AUSTRALIA) TIFFANY McCARTY - WASHINGTON SPIRT

CASSIE MILLER - CHICAGO RED STARS VIOLA ODEBRECHT - VFI WOLFSBURG (GERMANY) CARSON PICKETT - NORTH CAROLINA COURAGE TONI PRESSLEY - ORLANDO PRIDE KATRIN SCHMIDT - FC ROSENGARD (SWEDEN) CASEY SHORT - CHICAGO RED STARS ELLA STEPHAN - GLASGOW CITY [ENGLAND] **ERIKA SUTTON - BOSTON BREAKERS** SANNA TALONEN - KIF OREBRO DFF (SWEDEN) KAYCIE TILLMAN - PSV EINDHOVEN (NETHERLANDS) BERGLIND THORVALDSDOTTIR - LE HAVRE (FRANCE) INDIA TROTTER - CAROLINA ELITE COBRAS TAYLOR VANCIL - CHICAGO RED STARS KIRSTEN VAN DE VEN - FC ROSENGARD (SWEDEN) SARAH WAGENFUHR - ST. LOUIS ATHLETICA CHEYNA WILLIAMS - RACING LOUISVILLE FC KELSEY WYS - UMF SELFOSS (ICELAND) MAMI YAMAGUCHI - OKAYAMA YUNOGO (JAPAN)





INTERNATIONAL SUCCESS

FLORIDA STATE WOMEN'S SOCCER

JAELIN HOWELL 2018-PRESENT 2008-2011 **CASEY SHORT** 2008-2012 INDIA TROTTER 2003-2006

U-23 NATIONAL TEAM

KIRSTEN CROWLEY AMANDA DACOSTA

SELIN KURALAY

CANADA

FNGLAND

EMMA KOIVISTO

HEIDI KOLLANEN

BERMUDA

LEILANNI NESBETH 2019-PRESENT U-17

2013-2016 2007-2010

2005-2006

2017-PRESENT FULL TEAM

2014-2017

2015-2018

2009-2012

2012-2013

2012-2015

U-21

FULL TEAM

FULL TEAM

FULL TEAM

FULL TEAM FULL TEAM

FULL TEAM

FULL TEAM

MICHAELA HAHN KASSEY KALLMAN **TIFFANY MCCARTY CARSON PICKETT**

2011-2014 2012-2015 2010-2013 2008-2012 2012-2015 2008-2011 2014-2015

U-20 NATIONAL TEAM NICKOLETTE DRIESSE JULIE LANCOS CASSIE MILLER

ADRIENNE RICHARDSON JULIA SCHNUGG KAYCIE TILLMAN

2013-2014 MALIA BERKELY 2008

2013-2017 2017 2003-2004 2015-2018 2007-2009

2016-2020 2018-2020 **BROOKE BOLLINGER** TAYLOR HALLMON 2016-2019 **EMILY MADRIL** 2017-PRESENT

U-17 NATIONAL TEAM 2021-PRESENT **MIA JUSTUS** MARISSA KAZBOUF 2007-2010 TAYLOR VANCIL 2011-2012 2010-2013

ELIN METTA JENSEN

2015-2016

FULL TEAM FULL TEAM FULL TEAM

2020-PRESENT FULL TEAM **FULL TEAM**

JAPAN

RAN IWAI YO TACHIBANA MAMI YAMAGUCHI 2005-2007

2020-PRESENT U-17 2016 U-17 **FULL TEAM**

MEGAN CONNOLLY 2015-2018 HEATHER PAYNE

FULL TEAM

KATYA GOKHMAN

SWEDEN



ACC Academic Honor Roll

ACC All-Academic Team

ACC Post Grad Scholars

ACC Scholar Athletes of the Year

Elite 89 Winner

Elite 90 Winner

United Soccer Coaches/NSCAA

Scholar Athlete of the Year



SEMINOLES.COM FLORIDA STATE





TOP-10 ATTENDANCES

Rank	Date	Opponent	Score	Attendance
1.	9/8/2006	Florida	W, 1-0	4,582
2.	9/5/2014	Florida	L, 1-2	3,569
3.	9/7/2018	Florida	W, 1-0	3,379
<u>4.</u>	9/6/2019	Florida	W, 2-1	3,154
5.	9/14/2018	North Carolina	L, 1-0	3,146
<u>6.</u>	9/13/2012	Duke	W, 1-0	2,300
7.	8/31/2012	Florida	W, 1-0	2,243
8.	11/23/2018	Penn State	W, 1-0	*2,209
9.	8/28/2015	SE Louisiana	W, 3-0	2,194
10.	9/4/2015	Texas A&M	W, 3-1	2,090

* NCAA Tournament



Florida State is **48-2 (.960)** at home during the post season.

Over the last **10** seasons, the Seminoles have played in front of an above capacity crowd 15 times.







ELITE 8 APPERANCES



TOP FOUR FINISHES IN THE ACC SINCE 200









NCE!



ALL-ACC 1ST TEAM SELECTIONS







FRESHMAN TEAM SELECTIONS







WINNING PERCENTAGE (2ND HIGHEST ALL-TIME)



VISION

As Florida State University leads and embraces the future -entering new markets, connecting with new students, faculty and staff, and expanding its presence –it is essential that the Florida State Athletics brand grows with the university. The objective of this exercise is to make sure that the brand is consistent across all applications and captures new audiences in an authentic and meaningful way. The Seminole Tribe of Florida was consulted through the brand development process and approved all modifications of these beloved symbols.

THE FLORIDA STATE UNIVERSITY ATHLETICS BRAND

What are the elements that make up our Brand Identity? The words you choose. The type you use. The colors, graphics, and imagery you display. A unique and iconic primary logo. The way you position and apply the primary logo. These are the key building blocks that help tell the Florida State story and shape people's perception of Florida State University.

Perfection is in the details. Underlying all Florida State brand expressions is a detailed, wellordered system of visual assets. This unified system defines the Florida State experience.

EVOLUTION NOT REVOLUTION

At first glance, the new Florida State Brand Identity System may look revolutionary. It's bold and intriguing. It's designed to serve as an evolution of an already iconic identity and position the brand for

BRAND ATTRIBUTES

Brand Attributes are a set of characteristics that represent the essence of the Florida State brand. These attributes identify personality traits and serve as a filter for all of the components of the identity system. When you experience the Florida State brand, we want you to be reminded of:

RESPECT | INTEGRITY | STRENGTH | PRIDE CHARACTER | FIGHT | PASSION | **FAMILY | TRADITION**

PRIMARY IDENTITY-THE SEMINOLE LOGO

The Seminole logo is indisputably iconic and unique to Florida State Athletics. It signals a consistent foundation-honoring the brand equity that has been built across decades of competition while creating distinction and reinforcing the brand for the next generation. The mark is strong, youthful and bold paying off the true attributes of a Seminole Warrior. It purposefully incorporates the Florida State color palette, and with the head held high it expresses our position with purpose and conviction.

The Seminole logo is the primary representation of the brand and is used as the main identifying device for athletics. Reinforcement of the primary identity will build equity in Florida State Athletics. In primary or secondary colors, the Seminole logo works well across all media. With a flexible approach to palettes and logo staging, the Seminole logo now comes alive with renewed spark and energy.



SEMINOLE PATTERN

In the early 1900s, a new decorative technique was developed by Seminole women, now commonly known as patchwork. Early patterns included blocks and bars of alternating color with occasional sawtooth designs that were sewn directly into garments. Patchwork was rapidly adopted as a standard means of embellishing the Seminoles' traditionally vibrant clothing. These authentic and meaningful patterns live on through today's Seminole natives, and are now an official element of the performance apparel palette for Florida State Athletics.

FSU and Nike were determined to incorporate meaningful symbolism into their uniforms and designers included Seminole lore in each element. The Seminole symbols for Fire, Arrow and Man on Horse (top striping, an image of the state of Florida with STATE running down it, to bottom, repeating) were the inspiration for this unique pattern.

FSU LOGO

The FSU Logo is a stylistic ligature. At the origin of typographical ligatures is the simple running together of letters in manuscripts. In writing and typography, a typographic ligature occurs where two or more letters are joined as a single glyph.

The FSU Logo was created from the custom unconquered alphabet. It works closely in support of the primary identity to represent Seminole Athletics. This type-based mark gives the identity flexibility while staying consistent with the main look and feel.



SEMINOLE SPEAR

Perhaps the most spectacular tradition in all of college football occurs in Doak Campbell Stadium when a student portraying the famous Seminole leader, Osceola, charges down the field riding an Appaloosa horse named Renegade and plants a flaming spear at midfield to begin every home game. Together, Osceola and Renegade highlight a pre-game ritual, considered to be one of the most popular in the

Florida State's trademark helmet with the Seminole spear is well known throughout all of college football. This design was first introduced during Bobby Bowden's first year as head coach in 1976. Prior to that season, FSU had used a variety of different helmets ranging from gold with a garnet FSU, solid gold with garnet and white and various others. The refined spear now reflects the same visual language as the other elements of the identity system

THE SEMINOLE TRIBE OF FLORIDA THE UNCONQUERED PEOPLE

By Barry Ray, FSU Office of News and Public Affairs

As a people, few have prevailed over more trying circumstances than the Seminole Indians of Florida. Over the course of almost two centuries, Florida's Seminoles endured three wars with the U.S. government, resisted numerous efforts to relocate them to federal reservations in the West, and ultimately made their home in one of the world's most inhospitable environments, the Florida Everglades. That they have not only survived, but thrived – all the while maintaining their fierce independence and rich culture - is a tribute to their courage and perseverance. This is their story.

Long before European explorers ever visited the area now known as Florida, native peoples had been living here for thousands of years. In fact, as many as 100,000 members of four Indian nations - the Apalachee, the Tequesta, the Timucua and the Calusa - were living in highly organized settlements throughout the peninsula when the Spanish first arrived in 1513.

The native peoples' lack of resistance to smallpox, yellow fever and other "European" diseases, as well as later slaving raids from the English colonies of Georgia and South Carolina, eventually decimated their numbers. By the mid-18th century, the Indian nations of Florida

In their place, groups of Indians from a confederation of tribes collectively referred to as the Lower Creeks began moving into Florida from Alabama and Georgia. They had been pushed out of their former homes by the encroachment of white settlers, as well as by conflicts with other tribes. It was around this time that the name "Seminoles" first appeared; there are several possible explanations as to its

When the first English speakers began arriving in Florida in 1763, they found many Creeks living as yat'siminoli, or "free people," across the northern part of the Florida peninsula. ("Yat'siminoli" was a term used in the Mikisúkî, or Miccosukee, language, which still is spoken today.) The settlers may have simply ignored the Indians' separate tribal affiliations and called them all Seminolies, or Seminol

Others believe that the Seminole name comes from the Spanish word cimarron, meaning "wild men" or "unconquered." The Indians may have been given this name because they had escaped from slavery in the English-controlled colonies to the north.

With the end of the American Revolutionary War in 1784, Englishspeaking settlers began moving southward in ever greater numbers, buying or seizing land from the native inhabitants. By 1813, some of the Creek tribes in Alabama rose up against the white settlers and the Indian tribes that supported them. This conflict, known as the Creek War of 1813-14, proved disastrous to all of the tribes. U.S. troops led by Gen. Andrew Jackson crushed the uprising and forced a treaty on the Creeks that took more than 2 million acres of land from them. Several thousand Creek warriors and their families migrated south into Spanish Florida, where they and the Seminoles increased their resistance to white settlement.

In 1814, such conflicts escalated into the first of three Seminole wars. Over the next four years, Jackson illegally entered Spanish Florida numerous times to burn Seminole villages and kill resistance

With the end of the First Seminole War in 1818, many Indians moved further into Florida. By 1820, the year before Spanish Florida became a U.S. territory, there were at least 5,000 Seminoles, Creeks and Mikisúkî people living here. However, a series of federal treaties failed to protect their rights and, in 1835, war broke out again.

The Second Seminole War (1835-42) proved to be the longest, most costly, and the last of the U.S. wars of Indian removal fought east of the Mississippi River. It also would be the first guerilla-style war faced by U.S. troops. Led by the fierce warrior Osceola, the Seminoles were aided by runaway slaves, who received protection from their allies in return for a portion of the agricultural staples that they grew. These so-called "Black Seminoles" also had a reputation as fierce

THE SYMBOL: SEMINOLES

Florida State would play two games in 1947 before students demanded the school acquire a symbol. While details conflict, most believe the account of a poll of the student body is accurate. The Florida Flambeau reported that Seminoles had won by 110 votes over Statesmen. The rest of the top contenders (in order) were Rebels, Tarpons, Fighting Warriors and Crackers.

In the 1950s, a pair of students dressed in Native American costumes and joined the cheerleaders on the field which eventually evolved into the majestic symbol of Osceola and Renegade that FSU now enjoys. Today, the Seminole Indian Tribe participates in many campus activities.



Florida State University is proud of its longstanding cooperative relationship

with the Seminole Tribe of Florida. The Seminole people have suffered many hardships and injustices, but they have remained brave, dignified and proud. The Seminoles are unconquered. They symbolize what we hope will be the traits of all of our graduates, including our student-athletes. delle

fighters, and were equally determined to preserve their freedom.

The fighting ended in a stalemate in 1842, and an uneasy peace lasted for 14 years. In 1856, however, Seminole leader Billy Bowlegs and his followers were provoked by U.S. soldiers. They retaliated, and the ensuing series of skirmishes became known as the Third Seminole War (1856-58).

When U.S. troops once more withdrew – again with no treaty or victory – the Seminole Wars finally ended. All told, more than 3,000 Seminoles had been forcibly removed from Florida to the Western territories of Arkansas and Oklahoma. As few as 300 remained in Florida, and they took refuge within the dense swamps of the Everglades. However, their place in history was assured as the only American Indian tribe never to have signed a peace treaty with the U.S. government.

From the 1920s onward, as the development boom exploded in South Florida, the Seminoles lost more and more of their hunting lands to tourists and settlers. They became agricultural workers in the vegetable fields of South Florida, and also ran tourist attractions, wearing their colorful patchwork clothing, producing souvenirs and

On Aug. 21, 1957, the Seminole Tribe of Florida was established through a majority vote of Florida's Seminole Indians. This vote gave the Seminoles federal recognition as a self-governing tribe with a constitutional form of government. The Seminole Tribe of Florida now has almost 3,000 members living on five reservations across the peninsula at Hollywood, Big Cypress, Brighton, Immokalee and Tampa.

The Seminoles work hard to be economically independent. Tourism and gaming profits pay for infrastructure and schools on their reservations, while citrus groves, cattle agriculture, aircraft production, tobacco sales, land leases and aquaculture are other significant sources of revenue.

Having persevered through two centuries of adversity, the Seminole Indians of Florida have earned the right to call themselves "the unconquered people." Their indomitable spirit is one that Florida State University proudly seeks to emulate in all of its endeavors.

Mark KRIKORIAN

Head Coach 17th Season

Alma Mater: St. Anselm College (1983)

Home Town: Malden, Mass.

Record at Florida State: 289-67-32 (.786)

Collegiate Record: 457-116-38 (.779)

Overall Record: 484-135-57 (.758)

Florida State head coach Mark Krikorian took over the Seminole women's soccer program in 2005 and has proven to the nation that FSU soccer will be a national title contender on an annual basis. Through 16 seasons in Tallahassee, Krikorian has led FSU to a pair of NCAA National Championships in 2014 and 2018, 10 College Cup appearances, five appearances in the national title game (2007, 2013, 2014, 2018 and 2020), four ACC regular-season titles (2009, 2012, 2014 and 2020) and eight league championships (2011, 2013, 2014, 2015, 2016, 2018

To further prove the model of consistency that Krikorian continues to provide, Florida State was the only school in the country to finish each season from 2005-2015 ranked in the top 10 of the final NSCAA/United Soccer Coaches poll. The Seminoles were ranked in the top 25 of the United Soccer Coaches poll for 171 straight weeks - a streak spanning from September 6, 2005, to October 31, 2017. That streak hit an all-time high in 2012 when Florida State took over the top spot in the NSCAA top 25 poll on August 28. The Seminoles would maintain that No. 1 ranking for a school-record eight consecutive weeks posting a record of 7-1-0 against ranked opponents during that run including three wins over teams ranked in the top 10. FSU's climb to the top spot marked a first for the Seminoles in the NSCAA poll and a first since 2006 when Soccer America had the Noles at No. 1 for four consecutive weeks. The Seminoles regained the No. 1 spot in the polls following their 1-0 victory over Virginia to secure the 2014 National Championship. FSU remained the No. 1 team in the country for four weeks during the 2015 season and owned the top spot for the first four weeks of the 2016 season. In 2018, the Seminoles garnered the No. 1 ranking once again after defeating North Carolina in the National Championship. The Noles started 2019 ranked No. 1 in the country for two weeks before losing to USC and UCLA. In 2020, the Noles were ranked No. 1 after finishing the fall 11-0 and ACC Champions. The Noles took that ranking all the way into the NCAA Tournament.

Krikorian has registered at least 16 wins in 13 of 16 seasons at Florida State while finishing no lower than second place a total of 13 times in the Atlantic Coast Conference, the nation's premier soccer conference. Krikorian led the Seminoles to a share of the ACC regular-season title and the No. 1 seed in the ACC Tournament for the first time in school history in 2009. Two years later he guided the Seminoles to their first ACC Championship as Florida State defeated Wake Forest 3-1 in penalty kicks. The Seminoles reigned supreme in the ACC once again in 2012 winning the outright regular-season title with an 8-2-0 record. In 2013, FSU went on to capture its second league championship with a 1-0 victory over Virginia Tech becoming just the third school in ACC history to win multiple league titles. In 2014, Florida State earned both the ACC regular-season and tournament championships for the first time in school history, allowing just three total goals against league opponents in 13 total games. During 2015, the Noles finished 6-1-3 in conference play in the regular-season and defeated No. 1 Virginia, 7-6 on PKs, to secure their third consecutive ACC Tournament title. The Noles entered the 2016 ACC Tournament as the No. 6 seed, but FSU won its fourth conference championship in a row after topping No. 6-ranked Duke, No. 9 Clemson and No. 10 North Carolina. In 2018, Florida State finished seventh in the ACC regular-season standings but took down each of the top three schools in the conference - No. 1 North Carolina, No. 2 Duke and No. 3 Virginia - on its way to its sixth ACC Championship in eight seasons. The 2020 season was a different one, but a special one for the Seminoles. In an eight-game regular season that was constructed of just conference games the Seminoles finished unbeaten throughout the regular season and the ACC Tournament, going 11-0 and winning a share of the ACC Regular Season and the ACC Tournament title with a 3-2 win over No. 1 North Carolina.

2020 was a season to remember for the Noles as they finished the fall season with a perfect record. The Seminoles went a perfect 8-0 in the regular-season, earning a share of the ACC regular season title and the No. 1 seed in the ACC Tournament. Florida State earned wins over three ranked teams including No. 11 Virginia (4-3), No. 5 Duke (1-0) and No. 3 Clemson (2-0). FSU went on to run their way through the ACC Tournament shutting out No. 12 Notre Dame 2-0 in the first round and then No. 6 Duke 4-0 in the Semifinals. Florida State would go on to win their seventh ACC Tournament Championship with a 3-2 win over No. 1 North Carolina. Florida State dominated their opponents throughout the year, outscoring their opponents 34-6, including eight shutouts in 11 games.

The Seminoles were dominant in the NCAA Tournament during the spring of 2021, earning their fifth trip to the national championship game. The Seminoles shut out three of their first four opponents in the NCAA Tournament before losing to Santa Clara in the national championship game in PKs. The Seminoles shutout 11 of their 16 opponents throughout the season and outscored their opponents

Krikorian earned his fifth ACC Coach of the Year honor in 2020 and the coaching staff was named the United Soccer Coaches Staff of the Year as he had what many consider to be Florida State's best team in program history. Malia Berkely was named the ACC Defensive Player of the Year for the second straight, making her the first player in ACC history to win back-to-back Player of the Year hon-ors. Jaelin Howell was named ACC Midfielder of the Year, making it the second straight season a Seminole earned such honor. Florida State earned a league-high 10 spots on the All-ACC teams, including three on the first team (Berkely, Howell and Yujie Zhao). Yujie Zhao became the third Seminole to be named to the All-ACC First Team three times. The Seminoles also had three on the All-ACC Second Team - Clara Robbins, Emily Madril and Cristina Roque. Jenna Nighswonger was the only Nole named to the All-ACC Third Team. Florida State also placed three on the All-ACC Freshman Team - Roque, Jody Brown and Kaitlyn Zipay.

In the spring, the awards continued to come in for the Seminoles as they had a student-athlete win just about every award. The Seminoles placed five on the United Soccer Coaches All-Atlantic Region Team. FSU had four first teamers (Howell, Berkely, Madril and Zhao) and one second teamer (Roque). This led to four All-American for the Noles. Howell and Berkely were named First Team All-Americans while Madril was on the second team and Zhao on the third team. Berkely became the Seminoles fifth two time First team All-American. The award season was capped off as Howell became just the second Seminoles to win the MAC Hermann Award as the nation's best collegiate soccer player.

The 2019 season was business as usual for Krikorian and the Seminoles as they earned a national seed in the NCAA Tournament for the 15th straight season. After finishing the regular season with a 15-5 record and a second place finish in the ACC, Florida State earned a one seed in the NCAA Tournament for the eighth time and second year in a row. Florida State would make it to the Elite 8 for the

The Seminoles placed three on the All-ACC First team and two on the All-ACC Freshman team. Deyna Castellanos earned her fourth All-ACC honor and third first team honor as she was also named an All-American for the third year in a row, tying Tiffany McCarty for the most All-American honors for a Seminole



soccer player. Castellanos was also the second Seminole to ever record double digit goals and assists in the same season with 12 goals and 11 assists. Malia Berkely earned her first All-ACC honor, making the first team and was named FSU's 19th first team All-American. Jaelin Howell and Yujie Zhao were also named First Team All-ACC members. Jenna Nighswonger and Heather Payne were named to the All-Freshman team.

Earning the 2018 NCAA Championship was a complete team effort, as the Seminoles played with 14 different starting lineups through the 27 matches of the season due to a combination of injuries, international call-ups and illnesses. Nineteen of the 23 players that saw game action on the year earned at least one start and no lineup combination was used more than six times on the year.

That allowed the team to gain valuable experience and versatility and depth to make the run to the ACC and NCAA Championship. The Seminoles finished with a 20-4-3 record and defeated each of the last three national champions in the 2018 NCAA Tournament en route to their second title - 2017 Stanford, 2016 USC and 2015 Penn State. Florida State defeated No. 1 Stanford in the NCAA semifinal by a score of 2-0, snapping the Cardinal's 45-match unbeaten streak, which was the fourth-longest in NCAA history. Overall, Florida State held a 9-1-2 record against ranked opponents on the season, including a 6-1-2 mark against Top 10 teams. The Seminoles culminated the season with a 1-0 shutout of No. 3 North Carolina in the NCAA Championship Game, defeating the Tar Heels for the second time in 2018 and tenth time in school history, the most of any school in the

The offensive production from the Seminoles came from all over the pitch as 16 different players scored at least one goal - matching a school record set in 2012 - and 10 players had multiple goals on the year. Deyna Castellanos posted an All-American season by leading Florida State with 28 points on 10 goals and eight assists. Freshman Yujie Zhao made the most of her first season of collegiate soccer, earning ACC Freshman of the Year and TopDrawerSoccer National Freshman of the Year honors, as she scored seven goals and added five assists. Krikorian also earned TopDrawer Soccer National Coach of the Year honors in

The 2017 season was marked by youth and versatility as the Seminoles routinely had six freshmen in the starting lineup and a total of 16 players earned a start, with 14 players posting at least seven starts. FSU finished with a 13-7-1 record, including a 7-2 mark at home at the Seminole Soccer Complex. Florida State won its first three home matches of the season to push its home unbeaten streak to 36 games, before falling 1-0 to No. 10 North Carolina. That streak is the second-longest in program history, trailing only the 37-match home unbeaten streak set from 2011-14. For the second year in a row, the Florida State-Florida match was affected by a hurricane, with Hurricane Irma moving the match from September 8 to October 12. The Seminoles triumphed over the No. 10 Gators with a 2-0 victory on the road in Gainesville.

Individually, sophomore Deyna Castellands led the Noles offensively with 41 points on 19 goals and three assists. The 19 goals ranked second-most in the NCAA in 2017 and is the second-most goals scored by Seminole in a season in program history, trailing only Mami Yamaguchi's 24 from 2007. Castellanos earned United Soccer Coaches Second-Team All-American honors, to go along with All-ACC First-Team accolades. Castellanos was also a top-three finalist at the 2017 FIFA Best Awards for Best Female Player of the Year, as well as the Puskas Award. Redshirt senior goalkeeper Cassie Miller capped off her Seminole career with eight more shutouts, giving her a career total of 48, which ranks third-most all-time in NCAA history. Two of those shutouts came in the NCAA Tournament, improving her postseason shutout total to 13 in her career.

Youth was on display for the Seminoles in 2016 as eight of the 11 starters were either freshmen or sophomores, while 18 of the 24 players on the roster were underclassmen. It matched the highest total of combined freshmen and sophomores on an FSU roster under Krikorian, while the ratio of 75% underclassmen was the highest of any team he has had. Each of the top five scorers on the team were freshmen and sophomores, as sophomore Megan Connolly led the team in points for the second consecutive season. Freshman Deyna Castellanos made the most of her first year of collegiate soccer, tying for the team lead with seven goals in just 13 games, as the Venezuela native missed a month during the season to play for her national team at the 2017 FIFA U-17 Women's World Cup.

The FSU veteran presence in 2016 was felt on the defensive backline, as redshirt senior defender Kirsten Crowley, junior defender Emma Koivisto and redshirt junior goalkeeper Cassie Miller led a Seminole defense that finished second in the nation in goals against average and fourth in shutout percentage at the Noles posted 15 clean sheets on the year.

The 2015 season saw Florida State reach the College Cup for the fifth consecutive season, setting two NCAA Tournament records in the process. Building off of the success in 2014, the Seminoles own NCAA marks of 10 consecutive shutouts and a consecutive scoreless streak of 931:47 during postseason play. Overall, the Noles finished with an 18-3-4 record and a No. 3 ranking by the NSCAA. Freshman Megan Connolly led the Noles with 28 points on nine goals and 10 assists and was named the ACC Freshman and Midfielder of the Year. Connolly became the first FSU freshman to be named a First-Team All-American by the NSCAA and she was also a semifinalist for the MAC Hermann Trophy.

In 2014, the Seminoles earned their first national championship in an impressive season that saw Florida State control its opponents all season long. FSU posted 19 shutouts over 26 games, allowing only nine goals on the season. Florida State closed out the season with seven shutouts and became just the Second-Team in history to win a national championship without allowing a goal in all six games of the NCAA Tournament (North Carolina, 2003).

The 2013 season marked the 13th straight year Krikorian led a team to the NCAA Women's Soccer Tournament and the 9th time he guided a Division I squad into the quarterfinals. He took Hartford to the NCAA Tournament from 1997-2000 including trips to the quarterfinals and two appearances in the round of 16. He has guided FSU to a berth in the quarterfinals in 11 of his 12 seasons, along with a lifetime winning percentage of .765 (50-15-1) in the NCAA Division I Women's Soccer Tournament, while he has captured two Division II National Championships with Franklin Pierce. Krikorian's national championship in 2014 makes him the second head coach to win a title at two different NCAA divisions and the only one to do it at two different schools.

Since Krikorian's arrival in 2005, Florida State has produced 350 All-ACC firstteam selections, 34 United Soccer Coaches All-Americans, 14 Soccer America Freshman All-Americans, 14 players that have earned United Soccer Coaches Scholar All-America honors or Capital One/CoSIDA Academic All-America acco-lades, 14 MAC Hermann Trophy Semifinalists and six Honda Award finalists.

During Florida State's run to the national championship game in 2007, three athletes were honored at the national level for their outstanding season. Mami Yamaguchi became the most decorated soccer player to come out of Tallahas-see claiming the MAC Hermann Trophy, presented to the top female player in NCAA Division I soccer. After rewriting the Seminole single-season record books and finishing the season as the national leader in points (66), Yamaguchi added NSCAA Player of the Year and ACC Offensive Player of the Year to her list of accolades while becoming FSU's first consensus first-team All-American. Amanda DaCosta and Sanna Talonen were named National Freshman of the Year by Soccer Buzz and Soccer America, respectively, the first recipients of such an award in the history of the program.

Four student-athletes received All-America accolades from the NSCAA in 2008 for the first time in school history. Tiffany McCarty became the first Seminole to earn ACC Freshman of the Year honors, while a school record seven student-athletes earned All-ACC recognition including three first-team All-ACC honorees which tied a school mark.

In 2011, the Seminoles completed a series of firsts en route to their first ACC Championship in school history. As the sixth-seed in the tournament, Florida State became the lowest-seeded team to win the league title as FSU defeated Wake Forest 3-1 in penalty kicks. FSU added to its series of firsts in the quarterinals by going on the road and handing North Carolina its first-ever loss in the ACC Tournament and then defeating Virginia (semifinals) for the first time in school history.

The Seminoles have flourished both offensively and defensively under Krikorian's idance. In 2005, Florida State finished with a +43 goal differential, 11 points better than the previous school-record, en route to establishing single-season records for goals (65) and points (188). Those records were shattered two years later as the 2007 squad became the highest-scoring team in school history. The ninoles tallied 233 points on 81 goals and 71 assists, good for a +55 goal differential. FSU went on to set school records for points per game (8.63), goals per game (3.00), assists per game (2.63) and shots on goal (202). The offensive production also made ACC history marking the first time that a school other than North Carolina led the league in every major offensive category. In 2009, scoring was once again at a premium as the Seminoles reached the 200-point plateau for just the second time in school history finishing the season with 204 points on 67 goals and 70 assists. Florida State led the ACC in points, goals, goals per game (2.68) and assists per game (2.80) that year while ranking eighth nationally in scoring offense. To show just how potent the Seminole offense has been under Krikorian, the five highest-scoring seasons at Florida State have all come under his watch and eight of the top 10.

Defensively, Krikorian's teams have been just as good registering sub-1.00 goals against average in nine of his first 10 years. Since 2005, the Seminole defense has posted a 0.77 GAA yielding just under 20 goals a season. Goals have certainly been hard to come by for opponents since Krikorian's arrival as the Seminoles have posted a shutout in over half of the total games he has coached - 191 shutouts in 348 games (54.9%). In 2014, FSU set the schoo-lrecord for

HONORS & AWARDS

* 2005, 2009, 2012, 2014ACC Coach of the Year
* 2014, 2018 NSCAA National Coach of the Year
* 2012, 2014NSCAA Southeast Region Coach of the Year
* 2005, 2014Soccer America National Coach of the Year
* 2005Soccer Buzz National Coach of the Year
* 2005SCAA South Region Coach of the Year
* 2002WUSA Coach of the Year
* 1997 NSCAA Northeast Coach of the Year
* 1995Coach of the Year
* 1995Northeast Region Coach of the Year
* 1995 NECC Coach of the Year
* 1994NECC Coach of the Year
* 1993 NSCAA D-II New England Coach of the Year
* 1992 NSCAA D-II National Coach of the Year
* 1992Northeast Region Coach of the Year
* 1990 NSCAA D-II New England Coach of the Year

	KRIKORIAN YEAR-BY	-YEAR
1990	Franklin Pierce	10-6-2
1991	Franklin Pierce	8-9-1
1992	Franklin Pierce	20-1-0
1993	Franklin Pierce	16-3-0
1994	Franklin Pierce*	19-0-0
1995	Franklin Pierce*	<u> 20-0-0</u>
		93-19-3 (.809)
1996	Hartford	4-14-0
1997	Hartford	19-2-1
1998	Hartford	17-5-0
1999	Hartford	18-5-2
2000	Hartford	17-4-0
		75-30-3 (.708)
2001	Philadelphia Charge	11-5-6
5005	Philadelphia Charge	11-3-8
2003	Philadelphia Charge	5-11- <u>5</u>
		27-19-19 (.546)
2005	Florida State	20-4-1
2006	Florida State	18-4-4
2007	Florida State	18-6-3
2008	Florida State	17-3-3
2009	Florida State	19-5-1
2010	Florida State	16-6-1
2011	Florida State	18-7-1
2012	Florida State	20-4-0
2013	Florida State	23-2-3
2014	Florida State*	24-1-1
2015	Florida State	18-3-4
2016	Florida State	14-4-4
2017	Florida State	13-7-1
2018	Florida State*	20-4-3
2019	Florida State	18-6-0
2020	Florida State	13-1-2
		289-67-32 (.786)
CAREER COLL	EGIATE RECORD	457-116-38 (.779)

/DTVODTAN VEAD-DV-VEAD

CAREER RECORD

* = National Champions

the fewest goals allowed (9) and the lowest goals against average in a season (10.34), while setting a school-record for shutout with 19. The Seminoles allowed just two goals to ACC opponents in the regular-season and recorded two separate streaks of over 500 minutes without surrendering a goal. With 19 shutouts in 2014, FSU extended the school's streak of reaching double-digit shutouts to 10 consecutive years. In the postseason, Florida State has posted 43 shutouts since 2005 including a school-record six shutouts in 2014.

His first year on the job was nothing short of magnificent leading the Seminoles to their first 20-win season and second College Cup in 2005. In his second year at the helm, the Seminoles continued their dominance reaching the College Cup for the third time in the program's 12th year. The 2008 season was no different as he directed the Seminoles to an 8-1-1 record in the ACC, their highest winning percentage (.850) in league play in school history. In 2012, the Seminoles tied the school-record for victories (20) while winning their first outright regular-season ACC title with an 8-2-0 record. A year later Krikorian led the Seminoles to a school-record 23 victories, including 10 wins in a 13-game ACC schedule, and to just two losses all season, the fewest recorded in school history. The 2014 season saw Krikorian decrease that loss category to one, as the Seminoles earned their first national championship and first undefeated season in conference play

In 13 of his 15 seasons at FSU, Krikorian has earned at least three NCAA Tournament wins and reached the tournament quarterfinals, a feat that had only occurred once prior in program history. It should not be surprising when examining Krikorian's past. He won two National Championships following undefeated seasons at Franklin Pierce. He then built Hartford into a national power before coming to FSU. Krikorian has never posted a winning percentage below .700 at any of his collegiate head coaching positions. With that kind of success, it is easy to see why he is one of the most successful coaches of all-time. Krikorian currently ranks eighth on the all-time list for winningest coaches across all divisions and has the second-winningest percentage among active head coaches in Division I.

After what Krikorian has done at Florida State, it would be hard not to argue that he is one of the best coaches in Division I. In 2012, he led FSU to its best start in school history as the Seminoles won its first 14 matches outscoring the opposition 31-3. The 14-game win streak was five better than the previous win streak set in 2005 and one better than the 13-game unbeaten streak orchestrated by the 2008 squad. The 10 longest win streaks in school history have all come under Krikorian's guidance.

Thirteen seasons ago, Krikorian became just the second coach in ACC history to lead his team to seven consecutive wins in conference play. He tied the mark in 2008 with a string of seven straight wins against league opponents. Both marks fell after the Seminoles won 10 straight ACC games over two seasons from 2011 to 2012, including eight consecutive league wins to open 2012. The Seminole boss also led FSU to a school-record 37-game home unbeaten streak (36-0-1) from 2011 to 2014. The home unbeaten streak stands as the ninth lon gest streak in NCAA history.

Krikorian's impact at FSU was immediate. In his first 30 games, Krikorian posted a .850 winning percentage, 300 percentage points higher than any previous coach in FSU history. With a 2-1 victory over Stetson in 2006, he became the fastest FSU coach to earn 30 wins, reaching it in just 38 matches. He also established a new record when his 2006 squad had just one loss after 15 matches (a feat matched in 2012 and then surpassed in 2013 and 2014). No previous FSU team had ever played more than 10 games without suffering multiple losses. In 2010, Krikorian reached yet another milestone at Florida State, claiming victory number 100 with a dramatic 1-0 overtime victory over Wake Forest in Tallahassee. And in 2012, Krikorian recorded career college win No. 300 with a 1-0 victory at Arkansas to become the 25th coach across all divisions to reach the historic milestone. Coaching win No. 400 came on September 24, 2017, in a 2-0 victory on the road at Virginia Tech

Krikorian hasn't just produced wins; he has secured big wins as well. In the first 10 years and 206 games of FSU soccer history, the Seminoles recorded seven wins over top 10 teams. In 371 games under Krikorian, Florida State has recorded 106 ranked wins and 45 top 10 victories including six in 2018. In addition to the win streaks, wins over top teams and trips to the College Cup, Krikorian led FSU to its highest ranking ever in all four college soccer polls including the first No. 1 ranking in school history. After downing No. 1 Portland 2-1 to kick-off the 2006 season, the Seminoles jumped to the top spot in the nation in the Soccer America top 25 poll, a spot they held for four consecutive weeks. Following their national championship in 2014, the Seminoles finished the season ranked No. 1 by the NSCAA. FSU spent a total of four weeks of 2015 as the No. 1 team in the country, including two weeks after defeating No. 1 North Carolina.

In Krikorian's first year at the helm of the Seminole program, FSU established new records for overall wins, winning percentage, fewest losses, most ACC wins, the best ACC winning percentage and longest win streak both in and out of the conference. Krikorian's 2005 squad was the first in school history to reach 20 wins and they matched the highest finish ever by an FSU team in ACC play as they tied for second. He led Florida State to a school-record seven wins over NSCAA top 25 teams and for the first time in program history, FSU spent a month ranked among the nation's top 10 teams in every soccer poll.

Krikorian took a Seminole team that was eliminated in the first round of the NCAA Tournament in 2004 and led them to the College Cup the very next season. He was just the sixth coach in the history of DI women's soccer to lead his team to the national semifinals in his first season at a school. At the time, FSU was one of six schools who had gone to the College Cup under the direction of two

For his efforts, Krikorian was honored both regionally and nationally in his first season. He was named the first ACC Coach of the Year in Seminole soccer histo-ry, the 2005 Soccer America National Coach of the Year, the 2005 Soccer Buzz National Coach of the Year, Soccer Buzz's Southeast Region Coach of the Year and the NSCAA's South Region Coach of the Year.

On top of his impressive resume in coaching the top talent at the collegiate level, Krikorian has worked with the world's best players during his stops as the head coach of the U.S. U-19 National Team and his three years with the Philadelphia Charge. Florida State's head coach has worked with soccer greats from all over the world including U.S. National Team stars Brandi Chastain, Kristine Lilly, Tiffeny Milbrett, Heather Mitts and Lorie Fair, English National Team player Kelly Smith, French National Marinette Pichon and Brazilian National Team players Sissi and

Florida State players haven't only been recognized for their success on the field,

KRIKORIAN'S WINNING PERCENTAGE

YEAR	SCHOOL	RECORD	WINNING %	NCAA
1990	Franklin Pierce	10-6-2	.611	
1991	Franklin Pierce	8-9-1	.472	
1992	Franklin Pierce	20-1-0	.952	Semifinals
1993	Franklin Pierce	16-3-0	.842	Semifinals
1994	Franklin Pierce	19-0-0	1.000	Nat'l Champ
1995	Franklin Pierce	20-0-0	1.000	Nat'l Champ
1996	Hartford	4-14-0	.222	
1997	Hartford	19-2-1	.886	Sweet 16
1998	Hartford	17-5-0	.773	Sweet 16
1999	Hartford	18-5-2	.760	Elite 8
2000	Hartford	17-4-0	.809	1st Round
2005	Florida State	20-4-1	.820	Semifinals
2006	Florida State	18-4-4	.769	Semifinals
2007	Florida State	18-6-3	.722	Finals
2008	Florida State	17-3-3	.804	Elite 8
2009	Florida State	19-5-1	.780	Elite 8
2010	Florida State	16-6-1	.717	Elite 8
2011	Florida State	18-7-1	.712	Semifinals
2012	Florida State	20-4-0	.833	Semifinals
2013	Florida State	23-2-3	.875	Finals
2014	Florida State	24-1-1	.942	Nat'l Champ
2015	Florida State	18-3-4	.800	Semifinals
2016	Florida State	14-4-4	.727	Second Round
2017	Florida State	13-7-1	.643	Third Round
2018	Florida State	20-4-3	.796	Nat'l Champ
2019	Florida State	18-6-0	.750	Elite 8
2020	Florida State	13-1-2	.875	Nat'l Runner-Up

25

484-135-57 (.756)



but in the classroom as well. Over the last 24 years, Florida State has earned regional/district academic awards 56 times. Katrin Schmidt and Kirsten van de Ven were named First-Team Scholar All-Americans by the NSCAA in 2007 and Becky Edwards followed suit in 2008. In 2009, Edwards was named a Third-Team Academic All-American by CoSIDA/ESPN the Magazine. Kassey Kallman became the program's first two-time Academic All-American earning second team honors in 2012 and 2013. Emma Koivisto was named a Third-Team Academic All-American in 2015 and All-Region in 2017, while Kirsten Crowley earned First-Team Scholar All-American honors in 2016. In 2018, Gabby Carle won the NCAA's Elite 90 Award for having the highest GPA at the College Cup and a year later was named a 2019 CoSIDA First Team Academic All-American. In 2020-21 Kristina Lynch was named the NCAA's Elite 90 winner and Malia Berkely was named the United Soccer Coaches Scholar Player of the Year. Additionally, FSU soccer players have been named to the ACC All-Academic Team 67 times including 44 times over the last six years with a school-record 10 named to the team in 2020. Tori Huster led the pack in 2011 becoming the first Seminole soccer player to earn ACC Scholar-Athlete of the Year honors, while Kallman won the award in 2013 and Dagny

A five-time ACC Coach of the Year (2005, 2009, 2012, 2014 and 2018), Krikorian has been at the helm of a college team for a total of 26 seasons now and has recorded 18+ wins 15 times during that span. The 2005 season bettered his first year coaching at Franklin Pierce and Hartford for wins, fewest losses and highest winning percentage.

U.S. U-19 NATIONAL TEAM

Prior to taking over the Seminole soccer program, Krikorian came to Florida State fresh off leading the United States U-19 National Team to the bronze medal, while winning the FIFA Fair Play Award at the 2004 U-19 Women's World Cup. As the head coach for the U.S. U-19 National Team, Krikorian was responsible for all technical aspects of the program as the team prepared for the second-ever U-19 FIFA World Championship

His U-19 squad cruised through group play with an undefeated record beating South Korea, Russia and European Champion Spain. They were the only team to win all three group matches in the tournament, as the U.S. outscored its opponents 8-1. Krikorian then led the U.S. past Australia in the quarterfinals before falling to eventual World Champion Germany in the tournament semifinals. The team responded by beating Brazil 3-0 to secure the bronze medal.

The team not only left Thailand with the bronze medal but they also were awarded the FIFA Fair Play Trophy. Individually, U.S. midfielder Angie Woznuk received the Silver Ball as the tournament's second Most Outstanding Player and the Bronze Shoe as the tournament's third-leading scorer. Overall, Krikorian's squad outscored the competition 13-4 during the World Championships.

Krikorian's work with the national program continued at the 2011 FIFA World Cup serving as an advanced scout for the United States Women's National Team. He was one of four scouts that provided expert analysis for Team USA and head coach Pia Sundhage. Krikorian scouted eight teams, in eight games covering six different cities in Germany. He was on hand in Berlin for the opening game featuring Germany and Canada and in the stands for the U.S.'s amazing comeback in the quarterfinals against Brazil.

As head coach of the Philadelphia Charge from 2000-2003, Krikorian had anoth-

er opportunity to coach the top players in the world and he once again proved he could develop talent and guide players to great heights. Not only did he coach 2002 WUSA MVP and Offensive MVP Pichon, but he also tutored the league's top keeper in Melissa Moore, who led the league with a 1.00 GAA. He coached the Charge to two playoff berths in his three seasons and was named the league's coach of the year in 2002. Krikorian drafted and coached 10 WUSA All-Stars in just three years on the Charge bench.

In his first season with Philadelphia, Krikorian posted 11 wins in leading the Charge into the playoffs. The team finished the season ranked third in the regular-season standings. The next year the Charge once again won 11 games and finished second in the standings, which was an amazing accomplishment considering Krikorian's top player was lost for the season when Kelly Smith went down with an injury. His squad still finished the regular-season 11-4-6.

UNIVERSITY OF HARTFORD

WOMEN'S SOCCER

Krikorian had achieved an equal measure of success on the college level before jumping to the WUSA. He coached the University of Hartford for five seasons from 1996-2000 leading the squad to an Elite Eight and two 'Sweet 16' appearances during his four consecutive trips to the NCAA Tournament. He recruited five NSCAA All-Americans, three academic All-Americans and his squads received the NSCAA Team Academic Award on four occasions. Overall, Krikorian's teams averaged 15 wins per season as he posted a 75-30-3 overall record while winning three conference championships. Three of his squads finished the year ranked in the NSCAA's top 15.

Krikorian wasted little time in turning Hartford into a national power. After going 4-14 in his first season, Krikorian's Hawks won at least 17 and never lost more than five games, while advancing to the NCAA Tournament in each of his next

Hartford immediately improved to 19-2-1 in just the second season under Krikorian including a win over national power Connecticut. Hartford also won just the second NCAA Tournament game in school history that year. In 1998, the success continued as the Hawks posted a 17-5 record while advancing to the 'Sweet 16'. That year Krikorian led Hartford to wins over Texas A&M and Harvard in the opening round of the NCAA Tournament.

In 1999, only his third year at the helm of the Hawks program, Krikorian put together the best soccer season in school history. Hartford finished the regular-season 15-4-2 and as conference champions for the third straight year. That regular-season success was tame compared to the team's magical run through the NCAA Tournament. After opening with a home win over Princeton, Krikorian traveled to Gainesville to take on the defending National Champions. His Hawks dethroned the Gators on the road and then did the same thing a week later to inia in a 3-2 triple overtime win. The victory moved the Hawks into the Elite Eight for the first time in school history.

In his final season at Hartford, Krikorian put together his most impressive regular-season as his Hawks went 17-2. They defeated both Virginia and Florida again. The win over Florida was a decisive 3-0 victory. Krikorian also led the Hawks to the school's first-ever victory over Dartmouth in the seventh meeting between

FRANKLIN PIERCE COLLEGE

Krikorian came to Hartford after spending six years as head coach at Frank-lin Pierce College in Rindge, N.H., (1990-1995) where he built one of the most dominant soccer programs in the college game. His teams won two National Championships, both during undefeated seasons, and appeared in two other final fours. His squad had a remarkable 39-game winning streak and his 1995 National Championship team finished 20-0-0. Krikorian's teams compiled a 93-



19-3 record in six seasons. He recruited three National Players of the Year, eight All-Americans, five Academic All-Americans and four national scoring champions. His team at Franklin Pierce also garnered the NSCAA Team Academic Award.

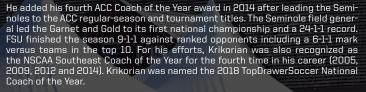
In 1990, his first year in New Hampshire, Krikorian went 10-6-2. The school's 10 victories were just four shy of tying the program's total from its first five years of existence. Two seasons later the Ravens went 20-1-0 with a berth in the NCAA semifinals. After a 16-3-0 season in 1993 and another NCAA semifinal appear ance, Krikorian completed his reclamation of Franklin Pierce by going a perfect 19-0-0 and winning the school's first-ever NCAA women's soccer champi What did Krikorian do for an encore? In 1995 he repeated as National Champi ons, this time with a record of 20-0-0.

After departing for Hartford following the 1995 season, the Ravens went on to capture three more National Championships. Franklin Pierce and North Carolina are still the only two schools in the history of NCAA soccer to win four consecutive NCAA Championships across all divisions.

Before Krikorian arrived at Franklin Pierce, the school had an all-time record of 21-36-4 in five seasons winning just under 38% of their games. Upon his arrival in 1990, the Ravens have had just two losing seasons in 24 years and have won five National Championships. Krikorian helped build the foundation for the Franklin Pierce dynasty in just six years on the job. And for his efforts was recognized as one of Franklin Pierce's top 10 most influential people during the school's 50th Anniversary celebration in 2012-13.

HONORS & AWARDS

Krikorian's two national coach of the year awards in 2005 continued an impressive trend in which the Seminole boss has been honored at every stop of his career. He was named WUSA Coach of the Year in 2002 and received numerous honors and awards throughout his coaching career prior to moving to the professional ranks. He was named the NSCAA's Northeast Division I Coach of the Year in 1997, the NSCAA Division II National Coach of the Year in 1992 and 1995, the NSCAA Division II Northeast Region Coach of the Year in 1992 and 1995 and was a two-time New England Collegiate Conference Coach of the Year in 1994 and 1995. In 1990 and 1993 he was named the Division II New England Coach of the Year or well of the Year as well



Krikorian earned his fifth ACC Coach of the Year honor in 2020 after leading the Seminoles to their first perfect regular season. The Seminoles went 8-0 in the regular season and cruised through the ACC Tournament with three wins, including two shutouts and a 3-2 win over No. 1 North Carolina. The Seminoles had eight shutouts in 11 games. Krikorian and the rest of the Seminole coaching staff were named the United Soccer Coaches National Staff of the Year after leading the Seminoles to the national championship game and finishing the season with a

Krikorian was a standout player at St. Anselm College in Manchester, N.H. from 1981-1983. He was a two-time captain and team MVP. In 1983, he was a New England Indoor Soccer League (NEISL) All-Star and a First-Team All-New England

Krikorian graduated with a degree in history from St. Anselm College and he earned his master's degree in education from Keene (N.H.) State College in 1994 Krikorian also served as an assistant men's coach at the University of Maine at Farmington and was a Social Studies teacher at Mt. Abram High School in Maine and Raymond High School in New Hampshire. Krikorian was born in Malden, Mass., on March 28, 1960. He is married to the former Linda Mastrogiovanni. They have two children, Alexandra (19) and Michael (17).

KRIKORIAN ALL-TIME VERSUS D-T OPPONENTS

VERSUS D-I OPPONENTS								
٥٧	/ERALL	NCAA	0/	/ERALL	NCAA			
UAB			Massachusetts					
Alabama			Mercer					
Arizona		1-0	Miami					
Arizona State			Middle Tennessee		1-0			
Arkansas			Milwaukee					
Auburn		2-N	Minnesota					
Boston College			Mississippi		5-N			
Boston University			Mississippi Valley 9					
Brown		1-0	New Hampshire					
Cal-Berkeley			New Mexico					
UCLA			North Carolina		1-0-1			
 Cal State Northridg			UNC Greensboro					
Canisius			NC State					
Central Connecticu			North Florida					
UCF		1-0	Northeastern		1-0			
The Citadel			Notre Dame	8-4	5-3			
Clemson		1-0	Oklahoma					
Colgate			Oklahoma State					
College of Charlest			Oregon State					
Colorado	1-0		Penn State	4-2	5-5			
Connecticut	5-3	1-2	Pitt					
			Portland		1-0			
Dartmouth			Princeton					
Delaware			Richmond					
Drexel			Rutgers					
Duke		1-1	St. John's					
Evansville			Samford		2-0			
Fairfield			Santa Clara					
Florida		1-0	Siena					
Florida Atlantic			South Alabama		O			
Florida Gulf Coast			South Carolina					
Florida Internation			USF					
Francis Marion	1-0		SE Louisiana	2-0	1-0			
George Mason			Southern Cal					
Gonzaga			Stanford	2-3	2-3			
Grand Canyon			Stetson					
Harvard		1-1	Syracuse	2-0-1				
Hofstra			TĆU					
Holv Cross	1-0		Texas	1-0	1-0			
Illinois	2-0	2-0	Texas A&M	6-1	3-0			
Jackson State			Texas Tech					
Jacksonville		1-0	Towson	5-1				
Kennesaw State			Troy					
Kentucky			UCĹA		0-1			
Louisvillé		1-0	Utah					
Loyola (MD)	1-0		Vanderbilt	2-0				
Loyola Chicago	1-0	1-0	Vermont					
Loyola Marymount	1-0		Villanova	1-0				
LSÚ		1-0	Virginia	12-11-5	4-0			
Maine	4-1		Virginia Tech	17-0-2	1-0			
Marquette	2-0	1-0	Wake Forest					
Maryland			Washington State					
Maryland-BC			Wisconsin					
			Yale	4-0				





Assistant Coach 13th Season

Alma Mater: Western Illinois (1999)

Mike Bristol is in his 13th season at Florida State where his primary responsibilities with the Seminoles include the training of the goalkeepers and team defense. He took over as the program's re-cruiting coordinator in 2012. Bristol joined the Seminole coaching staff after spending five seasons as an assistant coach with the Eclipse Select Soccer Club in Libertyville, Ill.

Since his arrival in Tallahassee, Bristol has helped guide the Seminoles to seven consecutive trips to the Elite Eight from 2009-2015, including five straight appearances in the College Cup from 2011 to 2015, four ACC regular-season titles (2009, 2012, 2014 and 2020), seven league championships (2011, 2013, 2014, 2015, 2016, 2018 and 2020), two national runner-up finishes in 2013 2020 and NCAA National Championships in 2014 and 2018.

In his 13 years at FSU, the Seminoles have compiled an overall record of 227-50-21. Bristol has coached 26 All-Americans, eight Freshman All-Americans, nine former Seminoles playing in the National Women's Soccer League, the 2011, 2013, 2014, 2015, 2016, 2018 and 2020 ACC Tournament Most Valuable Players, the 2020-21 MAC Hermann Trophy winner (Jaelin Howell) and numerous student-athletes who have competed internationally.

In overseeing the team defending, Bristol has led the Seminoles to a goals against average of 0.69 in his 13 years. The Seminole backline has averaged over 14 shutouts a season under Bristol reaching double-digits 11 times. During the 2020 season, Bristol helped coach a defense, led by freshman goal ceeper Cristina Roque, which only allowed eight goals in 16 games with 11 shutouts. Roque fir the season with a 0.48 goals against average, ranking 18th nationally and second in the ACC after playing all but eight minutes for the Seminoles during the season. Roque was the first true freshman

In 2018, redshirt freshman goalkeeper Brooke Bollinger ranked sixth in the nation with a 0.45 goals against average and 11th with 10 shutouts before a season-ending injury in the ACC Champior Game. Caroline Jeffers played the remainder of the season in goal, posting a 7-0-1 record and a 0.52 goals against average with seven matches against ranked teams and posting shutouts against No. 14 Penn State, No. 1 Stanford and No. 3 North Carolina to help lead the Seminoles to the national title.

Cassie Miller closed out her impressive goalkeeping career in 2017 with eight shutouts, improving her career total to 48, which ranks third-most in NCAA career history, including 13 during the NCAA postseason. In 2016, Florida State tallied 15 shutouts and finished second in the nation with a 0.39 goals against average as the Noles allowed just nine goals in 22 games, to tie a program record. During the 2015 season, FSU recorded 15 shutouts and allowed just five goals during ACC play. The Noles also set two NCAA tournament records with 10 consecutive postseason shutouts and a consecutive scoreless streak of 931:47. In 2014, Florida State set school records with 19 shutouts (also an NCAA record), a GAA of 0.34, the fewest goals allowed in ACC play (2), wins (24) and the fewest goals allowed in a single season (9). In 2013, the Seminoles posted 15 shutouts in 28 games. FSU went on to secure 23 wins while earning

a spot in the national championship game for the second time in school history. FSU finished the year ranked second in GAA (0.55) and tied for second in goals allowed (16) and shutouts. Nationally, the Florida State defense ranked in the top 25 in GAA (11th - 0.551) and shutout percentage (23rd - 0.536).

FSU's run of seven ACC titles in the last 11 years can be attributed to great defense and goalkeeping. In 2011, Kelsey Wys finished the championship with a 0.59 GAA and 10 saves allowing just two goals in over 300 minutes of action. Wys was outstanding in net in the finals against Wake Forest making four saves and then three more in penalty kicks to help FSU secure its first ACC title. Two years later another impressive defensive effort led by senior captain Kassey Kallman paved the way for another league crown. Against three ranked opponents, Kallman and the Seminoles allowed just one goal in over 270 minutes. In 2014, the Noles allowed just one goal in the tournament, defeating Notre Dame (3-1) and Virginia to secure the title. In 2015, goalkeeper Cassie Miller helped FSU earn its third straight ACC Championship as her save in the seventh round of penalty kicks against No. 1 Virginia allowed the Noles to take the title. Defense and penalty kicks were key in FSU's run to the title in 2016, as Miller and the Seminole backline allowed just one goal in 310 combined minutes to No. 6 Duke, No. 9 Clemson and No. 10 UNC, and advanced on penalty kicks in both the quarterfinals and in the championship game. The Noles defeated each of the ACC's top three seeds in 2018 en route to the conference championship. During 2020, the Seminoles shut out No. 12 Notre Dame (2-0) and No. 6 Duke (4-0) before defeating No. 1 UNC, 3-2. Wys (2011), Kallman (2013), Dagny Brynjarsdottir (2014) and Natalia Kuikka (2015 and 2016) were recognized as the ACC Tournament MVP for their efforts. Wys concluded her playing career at Florida State holding 17 goalkeeping records including minutes played (8,518), wins (74), shutouts (45.0) and starts (96). Her transition as one of the top goalkeepers in the nation began to take shape during her freshman season in 2010. The Coral Springs, Fla., native started 22 matches between the posts tallying 2,004 minutes while registering a 16-51 record, 91 saves and 12 shutouts. She allowed just 17 goals including five during the ACC regular season en

route to a GAA of 0.76. Wys finished the season leading the ACC in saves, shutouts, shutouts per game and save percentage (.843). She would go on to earn a spot on the All-ACC Second-Team, All-ACC Freshman Team and garner Second-Team Freshman All-America honors from Soccer America. Wys would later make school history becoming the first goalkeeper in program history to earn All-America accolades following her junior year in 2012.

Miller spent a redshirt season under Wys in 2013 before taking over goalkeeping duties in 2014. The Cave Creek, Ariz., native shined in her first season, leading the Noles to its first National Champion ship, playing all 2,375 minutes in goal for FSU and surrendering just nine goals as Miller set an NCAA record with 19 solo shutouts. An All-ACC Second-Team member in three of her four seasons, Miller received national accolades in 2016, earning NSCAA First-Team All-American honors, as well as being a nominee for the Honda Award. She finished her career with a 0.569 GAA in 8,537 minutes, which ranks 22nd in NCAA history and is second in GAA among goalkeepers with over 7,000 minutes played, trailing only UCLA's Katelyn Rowland (2011-14), who recorded a 0.40 GAA over 7,870 minutes.

In Bristol's first season at Florida State in 2009, the Seminole defense turned in a GAA of 0.85 allowing 22 goals in over 2,300 minutes of action. FSU closed out the year ranked among the best in the ACC finishing fourth in GAA, tied for fourth in goals allowed and fifth in shutouts. Bristol's work with a very young defensive squad, comprised of two sophomores and two freshmen, was on full display right from the very beginning as the defensive unit opened the season posting three consecutive shutouts. The Seminoles allowed just seven shots through the first three games including three shots on goal. The three shutouts to open the season marked the first time the feat occurred in school history. The stifling defense was at it again in the ACC Championship in Cary, N.C., with the Noles recording shutouts in the first two matches of the tournament for just the second time in the program's existence.

Florida State continues to receive national recognition for their defensive efforts under Bristol as six Seminole defenders have been honored as semifinalists for the MAC Hermann Trophy. Jaelin Howell (2021) and Malia Berkely (2019 and 2021) are recent members as they were finalists during the 2020-21 season. Howell went on to become just the second Seminole to win the award. They joined Kristin Grubka (2014), Kassey Kallman (2013) Ines Jaurena (2011 and 2012) and Becky Edwards (2009) as the only defenders in Florida State history to be recognized as Hermann Trophy semifinalists. Wys' an-nouncement as a 2013 watch list candidate was the first of its kind by a Seminole goalkeeper. Cassie Miller was recognized as a Honda Award nominee after her successful 2016 season.

During his time with the Eclipse, Bristol led the club team to four national championships; had five goalkeepers selected as pool members of national teams and eight goalkeepers named to regional teams. In 2008, Bristol tutored Alexa Gaul (University of Texas) and Taylor Vancil, a two-year member of the Seminole soccer team (2011-12), who both served as goalkeepers on the United States U-17 National Team that finished second at the 2008 FIFA Youth World Cup in New Zealand. Four of his goalkeepers received the Golden Glove Award at the USYSA National Championships, presented to the tournament's most outstanding goalkeeper. Vancil was one of the Golden Glove Award recipients as she was recognized as the best goalkeeper at the 2008 World Cup.

Before joining the staff at Florida State, Bristol served as an assistant coach at Illinois State University from 2002-04 where he was in charge of the goalkeepers and the backs. During his time at Illinois State, his goalkeepers ranked in the top 12 nationally in goals against average. Following his time at Illinois State, Bristol served as the goalkeeper coach for the women's program at the

His coaching background also includes stints with the Region II ODP and Illinois ODP programs. Bris tol also traveled to Germany as the goalkeeper coach with the 1992 Regional ODP team. During the 2009-10 season, he was named the Region III ODP Goalkeeping Director. Bristol has earned a level 3 goalkeeping diploma as well as a premier diploma, both from the NSCAA. The Granite City, Ill., native is also on the NSCAA goalkeeping instructional staff for state and regional diplomas. Bristol earned his national goalkeeping license from the United States Soccer Federation (USSF).

As a player, Bristol was a four-year starting goalkeeper at Western Illinois University (1995-99). During his freshman season, he was voted team most valuable player and earned First-Team All Mid-Continent Conference honors. Bristol served as team captain for three years and was selected to numerous all-tournament teams. Following his collegiate career, Bristol played for the PDL Cocoa Expos soccer team in Cocoa Beach, Fla., during the summer of 1999.

Bristol graduated with a degree in Secondary Education and a master's degree in Sports Management from Western Illinois University.

Mike Moriano BRISTOL IMAIZUMI

Assistant Coach 9th Season

The state of the s

Alma Mater: University of Tsukuba (1983)

Morinao Imaizumi is in his ninth season at Florida State, returning from Japan in 2015 after being a volunteer assistant in 2011 and an assistant coach in 2012. Imaizumi aids with player development and has a large role in planning the offensive attack. He has helped the Seminoles to win five ACC Championships (2011, 2015, 2016, 2018 and 2020) and the 2018 NCAA National Championship.

The 2020-21 season was a special one for the Seminoles offense as the finished ranked in the top-11 in the country in assists per game (1.88), points per game (7.00), scoring offense (2.56), total goals (41) and total points (112). The Florida State offense was a balanced attack, led by Clara Robbins who finished the season with six goals and six assists. LeiLanni Nesbeth, Jenna Nighswonger and Jaelin Howell all had five goals of their own. Florida State would score three or more goals in nine of their 16 games, outscoring their opponents by a combined 41-8.

In 2019 the Seminoles ranked in the top 25 in assists (23rd - 44), goals (16th - 49) and points (15th - 142) as the Seminoles advanced to their 13th Elite eight. Deyna Castellanos once again led the Noles in scoring with 35 points on 12 goals and 11 assists. This performance propelled her to her third All-American honor and moved her into second all-time at FSU in points and goals. 12 different Seminoles scored a goal for the 17th time in school history. Florida State has six games in which a student-athlete scored multiple goals, coming from four different players.

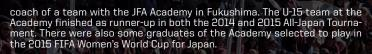
The 2018 Seminoles ranked in the top 10 in total points (seventh - 152), goals (eighth - 52) and assists (eighth - 48) as Florida State won its second national championship in program history. Deyna Castellanos led the team with 28 points on 10 goals and eight assists as 16 different players scored a goal to tie a school record set in 2012, and 10 different players had multiple goals scored. Every field player that posted at least 400 minutes on the season scored at least one goal on the season.

In 2017, sophomore forward Deyna Castellanos led the Seminole offense, scoring 41 points on 19 goals and three assists. The 19 goals finished ranked second in the NCAA and also was the second-most goals scored in a single season in FSU history, trailing only Mami Yamaguchi's 24 goals scored in 2007. Overall, the Noles scored 43 goals and added 39 assists in 2017, and posted a .468 shot on goal percentage.

During the 2016 season, Florida State earned its fourth consecutive ACC Championship behind a very youthful squad, including eight underclassmen in the starting lineup. Each of the top five leading scorers on the squad were either freshmen or sophomores, topped by sophomore Megan Con-nolly (18 points on seven goals and four assists) for the second season in a row. Freshman Deyna Castellanos tied for the team lead with seven goals, but accomplished the feat in just 13 matches, as the Venezuela native missed over a month of the regular season to compete for her country at the 2016 FIFA U-17 Women's World Cup, earning Bronze Boot and Bronze Ball accolades as Venezuela finished fourth in the tournament.

In 2015, the Seminoles reached the College Cup for the fifth consecutive season and won their third straight ACC Championship. Florida State led the nation with 69 assists and finished in the top five of four other statistical categories - goals, points, assists per game and points per game. Freshman Megan Connolly led the team with 28 points on her way to becoming FSU's first freshman to be named an NSCAA First-Team All-American and the ACC Freshman and Midfielder of the Year. Overall, the Noles posted an 18-3-4 record and finished the year with a 24-game home unbeaten streak. For his work with the team, Imaizumi was named the Southeast Region Glenn "Mooch" Myernick Women's Assistant Coach of the Year.

Imaizumi moved back to Japan following the 2012 season, continuing to grow the game with the youth. In 2013, he worked with the Japan Football Association as the Chief Coach of the girls division. In 2014, he became the assistant director of coaching education at the JFA and also was a head



In his second year at Florida State in 2012, the Seminoles reached the College Cup for the second-straight season and the sixth time overall. FSL opened the season with a school-record 14 consecutive victories and ended the year with 20 wins - tying the program-best mark from 2005. The Noles earned their second ACC regular-season championship and placed a league-best eight players on the 2012 All-ACC teams. Senior defender Ines Juarena was named a NSCAA First-Team All-American and a MAC Hermann Trophy semifinalist. Forward Tiffany McCarty led the team with 17 goals and 39 points in 2012, ending her career with 63 goals and 150 points - FSU records in both categories.


As a volunteer assistant in 2011, Imaizumi helped the Seminoles secure an 18-win season, their first ACC Championship and a berth in the College Cup. He was able to apply his unique teaching style from his experience as a head coach with the Japan Football Association (JFA) and implement it into the day-to-day workings of the Seminole offense. The new style was a success as Florida State finished the year ranked in the top four in the ACC in points per game (3rd - 6.58), goals per game (4th - 2.35). The offensive production in 2011 of 172 points on 55 goals and 62 assists was an immediate upgrade from the previous season which the team tallied 130 points on 45 goals and 40 assists. Three players including First-Team All-American Tiffany McCarty turned out season career-highs in total points and goals.

Imaizumi began his coaching career in Japan where he served as head coach of the Funabashi Futawa High School football club for six years from 1983 to 1988. His next two coaching stints would keep him in the high school circuit as he landed the head job at Yachiyo High School (1988-2000) and then at Makuhari Sogo High School (2000-2003). He led Yachiyo to the inter-high school championship in 1999 and the final 16 in 1994. His 1997 squad reached the final eight of the All Japan High School Soccer Tourna ment. Imaizumi brought his winning ways to Makuhari Sogo High Schoo leading the football club to the inter-high school championship in 2002. Imaizumi took his coaching skills to the national level in 2002 where he served as head coach of the Japanese Women's Universiade National Team for two years. He led the Japanese to a runner-up finish at the 2003 Universiade in Daegu. From 2004 to 2005, Imaizumi worked as an assistant coach with Japan's Full National Team, while serving as the head coach of the U-17 team. He led the U-17's to a gold medal at the 2005 Asian Footbal Confederation Championship as the Japanese defeated China PR in the title game. From 2004 to 2006, Imaizumi worked as head coach of Japan's U-20 National Team. He would later serve for two years (2006-07) as Japan's Olympic Committee Development coach.

With the JFA, Imaizumi worked as an instructor for A-License, B-License and C-License coaching certification. In 2003, he served as the boy's Youth Development coach in the Kanto Region. Two years later, Imaizumi took over as the Youth Development chief coach for the girls and in 2006 became the head coach of the JFA Academy Fukushima girl's squad.

A native of Fukushima Prefecture, Japan, Imaizumi earned a bachelor's degree in health and physical education from the University of Tsukuba in Tsukuba Ibaraki, Japan in 1983. Imaizumi was a member of the football club at Tsukuba and was a candidate on the U-20 Japanese National Team. He is married to Nami Imaizumi.





Nathan MINION

Director of Operations 10th Season

Alma Mater: LSU (2010)

Nathan Minion enters his 10th season at Florida State serving as the Director of Soccer Operations with the Seminoles. Minion is responsible for the day-to-day operations of the Seminole soccer program including team travel, game day operations, soccer camps and community involvement. He also oversees all aspects of the Seminole Soccer budget. In addition, Minion communicates with the Garnet and Goal Club and the Seminole Boosters on a regular basis.

Prior to his arrival in Tallahassee, Minion spent five seasons as a member of the LSU soccer support staff serving as head manager and Director of Soccer Operations. Minion began his tenure with the Tigers as the team's head manager from 2006-10 during which he graduated with a bachelor's degree in business management in May 2010. He was promoted to Director of Soccer Operations by head coach Brian Lee on

July 22, 2010, a position he held for one year before leaving for Florida State. Minion also received his master's degree in sport management from LSU in May 2012.

With the Tigers, Minion spearheaded the day-to-day operations of the LSU soccer program which included scheduling of team travel and game day operations. His administrative duties also included the scheduling of team meetings and meals, organizing equipment and equipment distribution and coordinating video exchange.

A native of Houston, Texas, Minion was also instrumental in the growth and success of LSU's summer camps serving as assistant director of the Tiger Soccer Camp.

SOCCER SUPPORT STAFF



Jim Curry Senior Associate Athletics Directory/Sport Oversight



Scott Trulock Director of Sports Medicine



Cathy Badger Assistant Director of SAAS/ Director of Advising



Austin Phillips Video Coordinator



Elisa Angeles Director of Olympic Strength and Conditioning



Dane Smith Director of Equipment Operations and Manager



Julie Querido Associate Director of Facilities and Events



Jerry Latimer Associate Director of Sports Medicine



Bret Clein Soccer Sports Information Director



Sue Wallrich Assistant Director of Mar-




Athletic Trainer



Sara Buckley Graduate Assistant



Andrew Hudson Volunteer Coach



Ahmad Brown Analyst



Graduate Assistant

2021 ROSTER

NUMER	RICAL ROSTER				
No.	Name	Pos.	Ht.	Yr	Hometown/Last School
	Cristina Roque	GK	5-7	SO	Winter Garden, Fla./West Orange HS
2 "	Jenna Nighswonger	MF/F	5-4	JR	Huntington Beach, Calif/Huntington Beach HS
3	Alyssa Stadeker	D	5-5	FR	Smyrna, Ga./Woodward Academy
4	Kristina Lynch	F/MF	5-7	SR	Granger, Ind./Penn HS
6	Jaelin Howell	MF	5-8	SR	Lone Tree, Colo./Fossil Ridge HS
7	Ran Iwai	MF	5-3	SO	Mitaka City, Tokyo, Japan/FutabaMiraiGakuen
8	Lauren Flynn	MF/F	5-6	SO	Arlington, Va./ Yorktown HS
9	Taya Hjorth	D	5-8	FR	
10	Jody Brown	F	5-4	SO	St. Ann, Jamaica/ Montverde Academy
11	Kirsten Pavlisko	D	5-6	SR	Middleburg, Fla./St. Johns Country Day HŚ
12	Heather Payne	MF/D	5-7	JR	Ballinasloe, Ireland/Ardscoil Mhuire Ballinasloe
13	Leilanni Nesbeth	MF/F	5-4	JR	St. David's, Bermuda/Bedes Senior School (UK)
15	Kaitlyn Zipay	MF	5-7	SO	
16	Gabby Carle	MF	5-6	SR	Levis, Quebec, Canada/ Cégep de Saint-Laurent
17	Emma Bissell	MF	5-9	FR	
18	Maria Alagoa	MF	5-6	FR	Viseu, Portugal/Escola Secundaria Alves Martins
19	Amelia Horton	F	5-3	FR	Olathe, Kan./Olathe Northwest
21	Gianna Mitchell	- D	5-10	R-Ir	Springfield Mass/Roston College
22	Megan Morgan	F	5-4	FR	Weston, Fla./Cypress Bay HS Lakewood, Ohio/IMG Academy
23	Mia Justus	GK	5-9	FR	Lakewood, Ohio/IMG Academy
25	Emily Madril	MF	5-7	R-SR	Navarre, Fla./Navarre HŚ Stafford, Va./Colonial Forge HS
26	Clara Robbins		5-7	R-SR	Stafford, Va./Colonial Forge HS
30	Beata Olsson	AL OF	5-5	SO	.Enkoping, Sweden/ Celsiusskolan Uppsala/University of Florida
33	Yujie Zhao	MF	5-6	SR	Shanghai, China/Youji HS

COACHING STAFF


Head Coach: Mark Krikorian (17th Season) St. Anselm College (1983)
Assistant Coach: Mike Bristol (13th Season) Western Illinois (1999)
Assistant Coach: Morinao Imaizumi (9th Season) University of Tsukba (1983)
Director of Operations: Nathan Minion (10th Season) LSU (2010)

No. of the last				
ALPHAB	ETICAL ROSTER		8	
No.	Name	Pos.	Ht.	YrHometown/Last School
18	Maria Alagoa	MF i	5-6	FRViseu, Portugal/Escola Secundaria Alves Martins
17	Emma Bissell	MF =	5-9	FRChester, Chershire, UK/The Catholic HighSchool, St. Bede's
10	Jody Brown	F.	5-4	SOSt. Ann, Jamaica/ Montverde Academy
16	Gabby Carle	MF	5-6	SRLevis, Quebec, Canada/ Cégep de Saint-Laurent
8	Lauren Flynn	MF/F	5-6	SOArlington, Va./ Yorktown HS
19	Amelia Horton	F	5-3	FROlathe, Kan./Olathe Northwest
9	Taya Hjorth	D	5-8	FRCommerce Township, Mich./Walled Lake Central HS
6	Jaelin Howell	MF	5-8	SRLone Tree, Colo./Fossil Ridge HS
7	Ran Iwai	MF	5-3	SOMitaka City, Tokyo, Japan/FutabaMiraiGakuen
23	Mia Justus	GK	5-9	FRLakewood, Ohio/IMG Academy
4	Kristina Lynch	F/MF	5-7	SR Granger Ind /Penn HS
25	Emily Madril	MF	5-7	R-SRNavarre, Fla./Navarre HS
21	Gianna Mitchell	D	5-10	R-JrSpringfield, Mass/Boston College
22	Megan Morgan	F F	5-4	FRWeston, Fla./Cypress Bay HS
13	Leilanni Nesbeth	MF/F	5-4	JRSt. David's, Bermuda/Bedes Senior School (UK)
2	Jenna Nighswonger	MF/F	5-4	JRHuntington Beach, Calif/Huntington Beach HS
30	Beata Olsson	F 10 45	5-5	SOEnkoping, Sweden/ Celsiusskolan Uppsala/University of Florida
11	Kirsten Pavlisko	D	5-6	SRMiddleburg, Fla./St. Johns Country Day HS
12	Heather Payne	MF/D	5-7	JRBallinasloe, Ireland/Ardscoil Mhuire Ballinasloe
26	Clara Robbins	D	5-7	R-SRStafford, Va./Colonial Forge HS
1	Cristina Roque	GK	5-7	SOWinter Garden, Fla./West Orange HS
3	Alyssa Stadeker	D	5-5	FRSmyrna, Ga./Woodward Academy
15	Kaitlyn Zipay	MF	5-7	SOWinter Springs, Fla./Oviedo HS
33	Yujie Zhao	MF	5-6	SRShanghai, China/Youji HS

PRONUNCE ATTOMS 1 Cristina Roque 6 Jaelin Howell 7 Ran Iwai 9 Taya Hjorth 11 Kirsten Pavlisko 13 Leilanni Nesbeth	Row-kay JAY-lynn ee-why Jorth (silent H) Kear-stin Lay-lon-ee	15 Kaitlyn Zipay 16 Gabby Carle 25 Emily Madril 30 Beata Olsson 33 Yujie Zhao AC Morinao Imaizumic HC Mark Krikorian	Zip-aye Carl Ma-DRILL Be-at-a You-gee zhow MORE-ee-now ee-MY-zoo-mee kruh-CORE-ee-an
--	--	--	--





























































- HONORS & AWARDS
 * TopDrawerSoccer Best XI Freshman Team (2020-21) United Soccer Coaches All-Atlantic Region Second Team
- TopDrawerSoccer Preseason Best XI Freshman Team
- * ACC All-Tournament Team (2020) * All-ACC Second Team (2020)
- * All-ACC Freshman Team (2020)
- * ACC Defensive Player of the Week (November 3, 2020)

FRESHMAN

Cristina

GOALKEEEPER • 5-7 • SOPHOMORE • WINTER GARDEN, FLA. • WEST ORANGE HIGH SCHOOL

2020 Highlights:

- * Finished the season with 10 shutouts to rank second in the ACC and fifth in the country
- * Also finished the season second in the ACC and 18th in the country in Goals Against Average with a 0.483 GAA. * Was named to the United Soccer Coaches All-Atlantic Region Second Team, the TopDrawer Soccer Best XI Freshman Team, the All-ACC Second Team, the All-ACC Freshman Team and the ACC All-Tournament Team.
- * Started all 16 games of the season, becoming just the second true freshman to start the season in goal for Mark Krikorian.
- * Earned a combined shutout and a complete shutout in her first two games against Notre Dame (9/17) and Louisville (9/20), while recording two saves.
- * Recorded two more shutouts in her second weekend of action against Virginia Tech (10/1) and Wake Forest (10/4).
- * Finished off the 2020 regular season with her fourth and fifth shutouts of the season with a 1-0 win over No. 5 Duke (11/13) and a 2-0 win over No. 3 Clemson (11/1).
- * Grabbed her sixth career shutout in the ACC Tournament Quarterfinal with a 2-0 win over No. 12 Notre Dame.
- * Had a career game in the ACC Tournament Semifinal against No. 6 Duke. Recorded a career-high nine saves, matching her save total from the previous nine games. It was her seventh career shutout.

- * In the NCAA Tournament, Roque recorded three shutouts - Milwaukee (5/1), Duke (5/9) and Virginia (5/13)
- * Roque led the Seminoles to back to advancements on PKs with the quarterfinals and semifinals of the NCAA Tournament. She saved five shots and two penalty kicks against Virginia (5/13) in the College Cup Semifinals and saved another penalty kick in the quarterfinals against Duke (5/9).

Prior to FSU:

- *U.S. Olympic Development Program for three years *2018 and 2019 Senior Select Goalkeeper of the Year, 2018 ECNL Playoffs
- *Selected to ECNL Southeastern Conference Selection Program (2017)
- *U17/U18 Southeastern All-Conference Team
- *Played in the Women's Premier Soccer League (2018 and 2019)
- *Florida Rush Select (Fall 2015-Summer 2016)
- *West Conference All-State Team

National Team:

- *Played on the Puerto Rican National Team Superior Team
- *Part of the U17 and U20 Puerto Rican National Team

- *Daughter of Raul and Hannah Roque
- *Was a part of the National Honors Society at West Orange
- *Was a member of the Academic Honor Roll and Academic Athletic Honor Roll
- *Uncle was a member of the Puerto Rican National Water Polo Team







OVERALL CAREER

W-L-T 11 13-0-3 11 13-0-3 27 27 5050 1491:05 0.49 16/16 TOTAL 0.49

ROQUE CAREER-HIGHS

..110:00 (3x last vs. Santa Clara, 5/17/21) Fewest Goals Allowed:.....0 (11x, last vs. Virginia, 5/14/21)





- * College Cup All-Tournament Team (2020)
- * Preseason Top-100 No. 88 (2020-21)
- * ACC All-Tournament Team (2020)
- * All-ACC Third Team (2020)
- * TopDrawerSoccer Best XI Freshman Second Team (2019)
- * ACC All-Freshman Team (2019)

Jenna NIGHSWONGER

JUNIOR

MIDFIELDER/FORWARD • 5-4 • JUNIOR • HUNTINGTON BEACH, CALIF. • HUNTINGTON BEACH HS

2020 HIGHLIGHTS:

- * Came off the bench in all 15 of 16 games of the 2020-21 season and played in 953 minutes.

 * Was named to the College Cup All-Tournament Team, the
- All-ACC Third Team and to the ACC All-Tournament Team. * Finished the season second on the team in points with 15
- coming from five goals and five assists.
- * Recorded her first goal of the season in the 68th minute against Notre Dame (9/17) in Florida State's 5-0 win.
- * Had an impressive second weekend of action, recording three assists in two games. Had one assist in FSU's 4-0 win over Virginia Tech (10/1).
- * Had her second career two-assist game against Wake Forest (10/4) in Florida State's 4-0 win.
- * Earned her third career two-goal game against Pitt (10/15) in Florida State's 4-1 win.
- * Grabbed her third assist of the season against No. 12 Notre Dame (11/10) in FSU's 2-0 win over the Irish in the ACC Tournament quarterfinals.
- * Recorded a goal and an assist in the ACC Tournament semifinal win over No. 6 Duke (11/13) helping to lead the Seminoles to a 4-0 win.
- * Earned her fifth goal of the season in the National Championship game against Santa Clara (5/17) to give the Seminoles a 1-0 lead in the 63rd minute.

2019 HIGHLIGHTS:

- * Played in 23 games in her freshman season, including 20
- * Made starts in two NCAA Tournament games.
- * Earned 15 points off of five goals and five assists.
- * Earned her first assist against UCLA (8/29) and her first goal a game later against USC (9/1).
- Scored points in three consecutive games when she recorded two goals against Colorado (9/12), two assists against Villanova (9/15) and two more goals in her ACC opener against Boston College (9/19).
- * Finished fourth on the team in points (15) third on the team in assists (5) and third on the team in goals (5).

National Team:

- *Member of the U14, U16, U17, U18, U19, U20 and U23 U.S. National Team
- *U.S. National Team U16 First Delle Nazioni Tournament Gradisca, Italy 2016 (First meeting between USA and Iran in Women's International soccer at any age level)
- *U.S. National Team U19 CFA International Tournament -winners Duyun, China 2017
- *U.S. Soccer Development Academy League U18/U19 National Champions
- *U.S. Soccer Development Academy Awards
- *Southwest Regional Champions

Club Honors:

- *Elite Club National League U17 3rd Place Champions
- *Elite Club National League U17 Southwest Regional
- *Elite Club National League U15 National Champions *Elite Club National League U14 National Champions
- *Southwest Regional Champions
- *2014 ODP Region IV Champions
- *2015 ODP Region IV Champions
- *2016 ODP Region IV Champions *2017 ODP National Champions

High School:

*2016 Sunset League Champions, High School award MVP *2017 South-California State Champions runner-up, High School Award Offensive Player of the Year

Personal:

- *Daughter of Jeff and Leanna Nighswonger *Magna Cum Laude Award (2019)
- *California State Seal of Biliteracy (Spanish) (2019)
- *Scholars with Honors (2019)
- *Golden State Seal Merit Diploma (2019)
- *Honor Roll (2015-2019)







OVERALL CAREER

	GP/GS	SH	G	Α	PTS	GWG	
2019	23/20	52	5	5	15	2	
5050	16/1	47	5	5	15	0	
TOTAL	39/21	99	10	10	30	2	

NIGHSWONGER CAREER-HIGHS

Points	4 (3x, last at Pittsburgh, 10/15/20)	
Goals	2 (3x, last at Pittsburgh, 10/15/20)	
Assists	2 (2x, last at Wake Forest, 10/4/20)	
Shots	6 (2x, last at Wake Forest, 10/4/20)	
Shots on Goal	5 (vs. Boston College, 9/22/19)	



- * NCAA Elite 90 Winner (2020-21)
- * FSU Golden Torch winner (2020)
- * All-ACC Academic Team (2019)
- * CoSIDA Academic All-Region Team (2019)
- * FSU Golden Torch winner (2018) * All-ACC Academic Team (2018)
- * NCAA National Champion (2018)

Kristina

FORWARD/MIDFIELDER • 5-7 • SENIOR • GRANGER, IND. • PENN HS

2020 HIGHLIGHTS:

- * Started in 14 of the 15 games she played in, playing a combined 828 minutes.
- * Finished the season with four goals on 21 shots.
- * Recorded her first goal of the season against Wake Forest (10/4) in FSU's 4-0 win.
- * Grabbed her second goal of the season to give FSU a 2-1 lead over Pitt (10/15) in Florida State's 4-1 win.
- * Earned her third and final goal of 2020 in the ACC Tournament semifinal against No. 6 Duke (11/13), helping to lead Florida State to a 4-0 win.
- * Scored her fourth goal of the season against Penn State (5/5) in the round of 16 of the NCAA Tournament. The goal came in the 31st minute to tie the game up at 1 as FSU went on to win 3-1.

2019 HIGHLIGHTS:

- * Played in 15 games and started in one after recovering from a knee injury that ended her season in 2018.
- * Recorded two goals on the season.
- * Scored her first goal of the season in FSU's 6-0 win over Samford (9/8)
- * Her second goal of the season came against Miami (10/18) in a 3-0 win over Florida State's in-state rival.

2018 HIGHLIGHTS:

- * Appeared in 23 matches and started 20 in her first season at Florida State.
- * Scored the game-winning goal in the ACC Championship over No. 3 North Carolina for the Seminoles to clinch their sixth conference title.
- * Tied for fifth on the team with ten points on the year despite missing the last four matches of the season due
- * Registered four goals and two assists on the season.
- * Scored the first two goals of her Florida State career in the Seminoles' 5-0 defeat over Troy on August 19.
- * Opened the scoring for the Seminoles in their 2-1 victory over Wake Forest (October 7).
- * Recorded assists in back-to-back games in the ACC Tournament in Florida State's wins over No. 5 Duke and No. 11 Virginia in pursuit of its 2018 ACC Championship.

HIGH SCHOOL:

- * 2017 United Soccer Coaches High School National Player
- * 2017 TopDrawerSoccer High School National Player of the
- * 2016-17 and 2017-18 Indiana Gatorade Player of the Year
- * 2016-17 and 2017-18 USA Today First Team All-American
- * 2017 Indiana Soccer Coaches Association (ISCA) Player

of the Year

- of the Year * 2017-18 Indianapolis Star Girls Soccer and Female Athlete of the Year
- * Three-Time ISCA All-State honoree (2015-17)
- * Four-time ISCA All-District First Team (2014-17)
- * 2016 and 2017 Northern Indiana Conference (NIC)
- Player of the Year
- * Earned First Team All-NIC in all four seasons
- * 2017 Class 3A Indiana State Champion, 2016 Class 2A Indiana State Champion and was a runner-up for the 2015 Class 2A championship
- * Set Penn HS single-season records for goals (44), assists (26) and points (107). Also holds the school career records with 130 goals, 68 assists and 328
- 2010 and 2012 NFL Punt, Pass and Kick National Champion
- 2016 and 2017 ISCA Academic All-State ODP/CLUB:
- Competed with the Indiana Fire Juniors, Indiana ODP and Region II ODP
- * 2015 US Youth Soccer ODP Thanksgiving Interregional Best XI Selection

PERSONAL:

- Graduated with a 4.2 GPA
- * Member of the National Honors Society, Key Club, Kingsman Court (HS Student Council), Student-Athlete Leadership Council and the Fellowship of Christian Athletes
- Father, Greg Lynch, played baseball at the University of Wisconsin.
- * Majoring in Biology and plans to go to medical school to become an orthopedic surgeon







OVERALL CAREER GP/GS 23/20 PTS GWG 2018 24 2019 15/1 0 5050 15/14 8 TOTAL 48/30

LYNCH'S CAREER-HIGHS

Points	4 (vs. Troy, 8/19/18)
Goals	2 (vs. Troy, 8/19/18)
Assists:	1 (2x, last at Virginia, 11/2/18)
Shots	4 (2x, last vs. NC State, 10/13/18)
SOG	4 (vs. Troy, 8/19/18)





- * TopDrawerSoccer Best XI First Team (2020-21) * Honda Award Finalist (2021)

- * United Soccer Coaches First Team All-American (2020-21)

 * MAC Hermann Trophy Finalist (2020-21)

 * United Soccer Coaches All-Atlantic Region First Team (2020-21)

 * MAC Hermann Trophy Semifinalist (2020-21)
- * Outstanding Achievement in Soccer (Sportswomen of Colorado) * Preseason Top-100 No. 1 (2020-21)
- * TopDrawerSoccer Preseason Best XI First Team (2020-21)

 * MAC Hermann Trophy Watch List (2020-21)

 * TopDrawerSoccer Team of the Week (November 17, 2020)

 * ACC All-Tournament Team (2020)

- * ACC Midfielder of the Year (2020)
- * All-ACC First Team (2020) * TopDrawerSoccer Player of the Week (November 3, 2020)
- * USWNT Camp Invite (October 2020) * TopDrawerSoccer Team of the Week (October 6, 2020)
- * Preseason All-ACC Team (2020)

SENIOR

Jaelin

MIDFIELDER • 5-8 • SENIOR • LONE TREE, COLO. • FOSSIL RIDGE HS

2020 HIGHLIGHTS:

- * Started in each of Florida State's 16 games, playing in 1,454 minutes while leading the Seminoles to the National Championship game.

 * Participated in the She Believes Cup with the US Women's National Team and recorded 28
- minutes off the bench against Argentina.
- Became Florida State's second ever winner of the MAC Hermann Award
- * Was named a United Soccer Coaches and TopDrawerSoccer First Team All-American.
- * Was named to the All-ACC First Team, ACC Midfielder of the Year and to the ACC All-
- Tournament Team.
- * Helped anchor Florida State's defense that only allowed 38 shots and eight goals throughout the 2020 season.
- * Scored her first goal of the season against Virginia Tech (10/1) on a header just outside the six-yard box off of a Jenna Nighswonger corner
- * Earned her first assist of 2020 on a nice cross to Clara Robbins to give the Noles a 2-0 lead in their 4-3 win over No. 11 Virginia (10/18).
- * Grabbed the game-winner against No. 5 Duke (10/29) with 12 seconds on the clock on a Yujie

Zhao corner kick.

- * Had an impressive ACC Tournament finishing with two goals and an assist in three games
- * Earned a goal against No. 12 Notre Dame (11/10) in the 2-0 ACC Tournament quarterfinal against the Irish.
- * Had a goal and an assist in the Seminoles 4-0 win over No. 6 Duke (11/13) in the ACC
- Tournament semifinal.
 * Recorded her fifth goal of the season against Milwaukee (5/1) in the second round of the NCAA Tournament.

2019 HIGHLIGHTS:

- * Started in all 23 games she played in.
- * Third on the team in minutes played with 2,060 behind defenders Malia Berkely and Kristen Pavlisko.
- * Helped anchor the defensive midfield as the holding mid, leading Florida State to its 10 shutouts on the season.
- * Recorded five goals and four assists on the season. The five goals were good for the third most on the team.
- * Earned her first goal of the season and second of her career against UCLA (8/29)
- * Registered a two goal game against Samford (9/8) double her career goal total.
- * Had an assist on the Seminole's only goal in the ACC

Tournament Semifinal, heading a ball in off of a Deyna Castellanos corner to Kristen McFarland who finished for the goal.

- * Recorded her fourth assist of the season against South Alabama in the first round of the ACC Tournament (11/16).
- * Her fifth goal of the season came against South Florida (11/24) in the NCAA Tournament third round. The goal came on a one timer in the six-yard box on an assist from Heather Payne.

2018 HIGHLIGHTS:

- * Played in 26 matches as a freshman with 24 starts in the midfield, starting every game from the start of ACC play.
- * Missed the season-opener due to competing in the 2018 FIFA U-20 Women's World Cup for the United States.
- * Ranked third on the team in minutes played with 2,152 behind defenders Malia Berkely and Kirsten Pavlisko.
- * Competed primarily as a holding midfielder, helping the Seminole defense in its 16 shutouts in 2018, including its two at the College Cup over No. 1 Stanford and No. 3 UNC in route to the 2018 NCAA National Championship.
- * Registered one goal and four assists on the season.
- * Opened the scoring for the Seminoles in their 3-0 victory over Middle Tennessee on August 26.
- * Recorded an assist in her first start of the season on the road at Wisconsin in a 3-0 defeat over the Badgers.
- * Assisted on the Seminoles' game-winning goal by Yujie Zhao in their 2-1 victory over Wake Forest.
- * Helped to open the scoring in the ACC Championship Game by assisting on Dallas Dorosy's first of two goals on the afternoon in the 36th minute against No. 3 North Carolina on November 4.
- * Registered an assist on Dallas Dorosy's game-tying goal against No. 6 USC in the third round of the NCAA Championship as the Seminoles advanced 5-4 on penalty kicks.

CLUB/ODP:

- * 2017 United Soccer Coaches Youth National Player of the Year
- 2016 NSCAA All-American
- * Played in the inaugural season of the U.S. Soccer Girls' Development Academy with Real Colorado U-18/19
- * Member of Real Colorado from U-12 to U-18/19
- * Played U-9 through U-14 with Arsenal Colorado
- * Helped Real Colorado to a runner-up finish in the 2014 U-14 ECNL National Championship and the 2016 U-16 ECNL National Championship
- * Team captain for Real Colorado at the U-15 and U-16 levels.

U.S. NATIONAL TEAM:

- * Finalist for 2017 U.S. Soccer Youth Player of the Year
- * Competed at the 2016 FIFA U-17 Women's World Cup
- * Chosen as one of the Best XI at the 2016 CONCACAF Championships
- * Competed at the 2018 FIFA U-20 Women's World Cup
- * Chosen as one of the Best XI at the 2018 CONCACAF Championships
- * Called up to senior USWNT in 2017 for a friendly with Russia, but did not earn a cap.
- * Member of the U-23 WNT in 2017 at the Portland Thorns Spring Invitational and Women's U-23 Four-Nations Nordic Tournament

PERSONAL:

- * Daughter of John and Laura Howell
- * Father played football at Colorado State and played seven years in the NFL with the Tampa Bay Buccaneers and Seattle Seahawks, winning a Super Bowl with the Bucs in 2002.





OVERALL CAREER							
	GP/GS	SH	G	Α	PTS	GWG	
2018	26/24	24	1	4	6	1	
2019	23/23	35	5	4	14	1	
5050	16/16	23	5	2	12	3	
TOTAL	65/63	82	11	10	32	5	

HOWELL'S CAREER-HIGHS					
Points	4 (at Syracuse, 9/29/19)				
Goals	2 (vs. Colorado, 9/12/19)				
Assists:	1 (10x, last vs. Duke, 11/13/20)				
Shots					
SOG	2 (6x, last vs. Milwaukee 5/1/21)				





SOPHOMORE

Ran

Midfielder • 5-3 • Sophomore • Mitaka City, Tokyo, Japan. • FutabaMiraiGakuen

SOPHOMORE Lauren

MIDFIELDER/FORWARD • 5-6 • SOPHOMORE • ARLINGTON, VIRGINIA • YORKTOWN HIGH SCHOOL

2020 HIGHLIGHTS:

- * Played in all 16 games for the Seminoles earning 493
- * Scored one goal on 11 shots with eight shots on goal.
- * Earned her first career goal in Florida State's 4-0 win over Virginia Tech (10/1).

ACADEMY:

- Placed third at the 2017 Asian Football Confederation (AFC) U-16 Women's Championship.
- * 2018 Japan Women's Club Youth Champion.
- * Placed third at the 2019 Japan Women's Club Youth Championship.
- * Named the Golden Boot for scoring 15 goals in
- * 2016 U-15 Japan Football Association (JFA) National Champion
- * Scored 177 goals in six years for JFA Academy Fukushima

JAPANESE NATIONAL TEAM:

- * Competed at the 2018 U-17 FIFA Women's World Cup
- * Captain of the U-17 International Friendly Match against France. Scored the game's only goal in a 1-0 win.
- * Was a flag bearer for the USA vs. Germany game in the 2014 FIF World Cup in Brazil.

PERSONAL:

- * U-12 Track and Field National Champion in the 4x100 Relay (ran the anchor leg).
- * 2013 U-12 Japan Flag Football National Champion.
- * Father Ayumu Iwai is the head coach of Japan's men's flag football national team.
- * Born March 29, 2002
- * Daughter of Ayumu and Ayako Iwai

2020 TOTAL	GP/GS 16/0 16/0	SH 11 11	G 1 1	A O O	PTS 2 2	GWG O O	



IWAI CAREER-HIGHS

Points	2 (vs. Virginia Tech, 10/1/20)
Goals	1 (vs. Virginia Tech, 10/1/20)
Shots	3 (2x, last vs. Louisville, 9/20/20)
SOG	2 (2x, last vs. Louisville, 9/20/20)

2020 HIGHLIGHTS

- * Played a combined 265 minutes in 10 games for the Seminoles in the fall.
- * In the NCAA Tournament, she transitioned to be the Seminoles starting center back. She started all five games of the tournament, playing all 510 minutes.\
 * In total, Flynn played in 15 games, starting six of them.
- She totaled 780 minutes during her freshman season.
- * Earned her first career start against No. 5 Duke (10/29)
- * Recorded her first career assist on Ran Iwai's goal against Virginia Tech (10/1) in FSU's 4-0 win.
- * During the NCAA Tournament she was a part of a Seminole defense that only allowed two goals in five games. The Seminoles only allowed 19 shots in those five games with nine of them on goal.

High School:

- * First Team All-State (2019)
- * Second Team All-State (2018)
- * First Team All-State (2017-19)
- * Yorktown High School Girls Soccer Most Valuable Player
- * Yorktown High School Girls Soccer Best Competitor (5019)
- * Liberty District Champion (2017-19)
- * Northern Region Champion (2019)
- * Virginia 6A State Champion (2017 & 2019) * United Soccer Coaches All-East Region Team in (2019)
- * ECNL All-Mid Atlantic Conference Team (2018-19 & 2019-50)

PERSONAL:

- * Member of AP Scholars (2016-20)
- * Liberty District Honor Roll (2017-19)

OVERALL	. CAREER						
	GP/GS	SH	G	Α	PTS	GWG	
2019	15/6	8	0	1	1	0	
TOTAL	15/6	8	0	1	1	0	

- * VHSL Academic Excellence Award (2017-19)
- * 6A North Region Athletic Honor Roll (2017-19)
- * Member of the Best Buddies Club of Yorktown, Va.
- * Member of the National Honors Society (2018-20) Older sister Meghan Flynn played soccer at the University
- of Tennessee (2014-19)
- * Father Chris Flynn played golf at George Washington University
- * Born May 22, 2002
- * Daughter of Chris and Debby Flynn



FLYNN CAREER-HIGHS

Points	1 (at Virginia Tech, 10/1/20)
Goals	
Assists:	1 (at Virginia Tech, 10/1/20)
Shots	3 (vs Notre Dame, 11/10/20)
SOG	1 (2x, last at Milwaukee, 5/1/21)





* All-ACC Freshman Team (2020)

SOPHOMORE Jody

Forward • 5-4 • Sophomore • St. Ann, Jamaica • Montverde Academy

2020 HIGHLIGHTS:

- * Gave significant contributions off the bench in Florida State's 16 games, including five goals on 16 shots and one assist in just 661 minutes of action.
- * Her five goals tied for the team lead with LeiLanni Nesbeth and Clara Robbins.
- * Was named to the All-ACC Freshman Team

 * Scored a goal in her first career collegiate game in the 79th minute against Notre Dame, helping the Seminoles defeat the Irish 5-0 in the season opener.
- * Earned her second goal of the season against Virginia Tech (10/1) giving the Florida State its fourth goal of their 4-0 win over the Hokies.
- * Grabbed her first career assist in the Seminoles 4-1 win over Pitt (10/15).
- * Had a career game with two goals and a brace against No. 3 Clemson (11/1) at home, helping the Seminoles finish the regular season a perfect 8-0 for the first time in program history.
- * Scored her fifth goal of the season in the Seminoles 4-0 win over No. 6 Duke in the ACC Tournament semifinals (11/13).

HIGH SCHOOL:

* Led Montverde Academy to the school's first two state championships in 2017-18 and 2018-19.

- * Finished the season as the No. 1 high school in the nation according to Top Draw Soccer during the 2019-20 season.
- * Scored 58 goals while recording 14 assists during high
- * Never lost a game in high school, finishing a perfect 37-0. * Named a first-team All-American by Top Draw Soccer.

JAMAICAN NATIONAL TEAM:

- * Competed in the 2018 Concacaf Tournament helping Jamaica become the first country in the Caribbean to qualify for the World Cup.
- * Earned a hat trick in the quarterfinal match against Cuba.
- * Earned first international start in the semifinal match against the United States.
- * Earned fourth goal of the Concacaf in a shootout against Panama to help Jamaica advance to the World Cup.
 - * Named to the Concacaf Best IX team.
- * Named the Concacaf Best Young Player of the Tournament.

PERSONAL:

- * Born April 16, 2002
- * Daughter of Andrew Brown and Novelette Hall Brown





OVERALL	CAREER					
	GP/GS	SH	G	Α	PTS	GWG
2019	16/0	16	5	1	11	2
TOTAL	16/0	16	5	1	11	2

BROWN'S CAREER-HIGHS

Points	4 (vs. Clemson, 11/1/20)
Goals	2 (vs. Clemson, 11/1/20)
Assists:	1 (at Pittsburgh, 10/15/20
Shots	3 (vs. Clemson, 11/1/20)
SOG	3 (vs. Clemson, 11/1/20)





* NCAA National Champion (2018)

SENIOR

Kirsten

DEFENDER • 5-6 • SENIOR • MIDDLEBURG, FLA. • ST. JOHNS COUNTRY DAY HS

2020 HIGHLIGHTS:

- * Started in all 16 games for the Seminoles, playing in 1,473 minutes.
- * Part of a defensive backline that has limited Florida State's opponents to just 67 shots in 16 games with 38 of those 67 shots on goal.
- * Helped anchor one of the nation's best defense as FSU only allowed eight goals in 16 games with 11 shutouts.
- * During the NCAA Tournament she was a part of a Seminole defense that only allowed two goals in five games. The Seminoles only allowed 19 shots in those five games with nine of them on goal.

2019 HIGHLIGHTS:

- * Started all 24 games as a defender in her second season.
- * Finished the season second on the team in minutes with 2,125 trailing only Malia Berkely.
- * Helped Florida State record 10 shutouts on the season, including two in the NCAA Tournament.
- * Recorded one assist on the season at Wake Forest on a pass to Kristen McFarland to tie the game at one.

2018 HIGHLIGHTS:

- * Started each of the 26 games she played in her first season as a defender.
- * Ranked second on the team in minutes played with

- 2,228, trailing only fellow defender Malia Berkely.
- * Helped the Seminoles to register 16 shutouts on the season, including four in the NCAA Tournament.
- * Contributed to a Seminole defense that shut out both No. 1 Stanford and No. 3 UNC at the 2018 College Cup in route to the program's second national title.
- * Aided in setting a program record with five consecutive shutouts to start the season by the Florida State defense.
- * Totaled one goal and one assist on the season.
- * Recorded her lone goal on the season in the Seminoles' 4-1 victory over No. 2 UCLA on Sept. 2.
- * Assisted on Gloriana Villalobos's insurance goal in the second round of the NCAA Tournament in Florida State's 3-1 win over No. 20 USF on November 16.

HIGH SCHOOL:

- * Four-time Class 1A State Champions (2014-15, 2015-16, 2016-17 and 2017-18)
- * 2018 TopDrawerSoccer All-American
- * Two-time All First Coast First Team member (2017 and
- * Set high school record with 50 goals and 37 assists

ODP/CLUB:

* Won the 2018 WPSL National Championship with the Seattle Sounders Women

- Competed with the Florida ODP State Team and Florida Elite
- Soccer Academy * Member of 1999 ODP International Travel Team to Brazil and England
- * Named to All-Region ECNL Team
- * Competed in the 2018 ECNL National Championship

- * Daughter of Ambra and Stave Morris
- * Member of National Junior Honors Society and National Honors Society throughout high school, as well as the National Society of High School Scholars











OVERALI	L CAREER						
	GP/GS	SH	G	Α	PTS	GWG	
2018	26/26	13	1	1	3	1	
2019	24/24	3	0	1	1	0	
2020	16/16	2	0	0	0	0	
TOTAL	66/66	18	1	2	4	1	

PAVLISKO'S CAREER-HIGHS
2 (vs. UCLA, 9/2/18)
2 (vs. UCLA, 9/2/18)
1 (2x, last at Wake Forest, 10/27/19)
4 (at Notre Dame, 9/27/18)

.1 (3x, last vs, Duke, 11/13/20)

47

Goals ... Assists:





* ACC All-Freshman Team (2019)

JUNIOR

Heather

Midfielder/Defender • 5-7 • Junior • Ballinasloe, Ireland • Ardscoil Mhuire Ballinasloe

2020 HIGHLIGHTS:

- * Played in 11 games for the Seminoles with five starts, playing a total of 382 minutes.
- * After missing the first two games of the season because of international duty she earned minutes in each of Florida State's games against Virginia Tech (10/1), Wake Forest (10/4) and Pittsburgh (10/15).
- * Played 168 minutes in her six games of action, recording one shot against Wake Forest and two against Pitt.
- * Earned her first start of the season against No. 12 Notre Dame (11/10) in the ACC Tournament quarterfinal.
- * Recorded an assist in FSU's 4-0 win over No. 6 Duke in the ACC Tournament semifinals (11/13).
- * Started in four of the five NCAA Tournament games for the Seminoles on their way to the National Championship game.

2019 HIGHLIGHTS:

- * Started in all 20 matches she played in during her
- * Recorded a goal in her first career game against TCU (8/22). She was the first Seminole freshman to score a goal in their first game since Deyna Castellanos did so in 2016.
- * Finished the season with two goals and two assists, while playing the center back position most of the season.

- * Was on the field to help the Seminoles to nine shutouts this season as a defender.
- * Registered and assist on the game-winning goal by Malia Berkely in the second game of the season, leading to an overtime win over a ranked Wisconsin team (8/25).
- * Earned her second goal of the season against Miami (10/18) in a 3-0 Florida State win.
- st Assisted on the equalizer against No. 17 USF in the third $^\circ$ round of the NCAA Tournament (11/24) on a nice pass from the right side of the box to Jaelin Howell who was standing inside the six-yard box.

International Honors:

- *Current member of the Republic of Ireland Senior Women's team (7 caps)
- *Ireland Senior Women's International debut Ireland vs. Scotland at age 17
- *Member of the Irish Senior Women's National Team who took part in the FIFA Women's World Cup Qualifying
- *Republic of Ireland U19 Women's National Team from 2017-19 (12 caps)
- *Republic of Ireland U17 Women's National Team from 2015-17 (24 caps)
- *Competed in two UEFA U17 European Championship Finals in Iceland 2015 & The Czech Republic 2017



*Republic of Ireland U15 Women's National Team 2014-15 (8 caps)

Republic of Ireland U16 Women's National

Club Honors:

- *Signing with Bristol City WFC who compete in the English FAWSL
- *Member of Peamount Utd, Runners up in the Irish Women's National League 2017
- *Galway Gaynor Cup Winners 2016, Player of the
- *Salthill Devon FC, All-Ireland National U16
- Champions Player of the Match *Represented Connaught in the School's
- Interprovincial Tournament in 2013/2014/2015

Honors & Awards:

- *FAI U17 International Player of the Year nomination 2018
- *FAI U16 International Player of the Year 2015 *Vice-Captain of the Irish Women's U19 Team
- *Captained Ireland at the U17 UEFA European Championship Finals vs. England
- *Women's National League Young Player of the Year nomination 2017
- *Women's National League Player of the Month 2017
- *Peamount Utd Player's Player of the Year 2017
- *Ballinasloe People of the Year Award 2017
- *Roscommon Herald Overall Sportsperson of the Year
- *Westmeath Independent Soccer Sportsperson of the Year 2013/2016

Personal:

- *Daughter of Grainne and Brendan Payne
- *Played Gaelic Football and swam
- *Member of her high school's German debate team (runner-up finish in the 2017 regional finals)
- *Member of her schools Spikeball and Gaelic Football
- *Member of the school choral society (2012-18) playing a major role in the school musical.
- *Uncle Tommy Carmody was a champion National Hunt Jockey of the modern era.



34	TE JUK 12

OVERALL CAREER						
	GP/GS	SH	G	Α	PTS	GWG
2019	20/20	6	2	2	6	1
2020	11/5	4	0	1	1	0
TOTAL	31/25	10	2	3	7	1

PAYNE'S CAREER-HIGH	GHS
---------------------	-----

Points	2 (2x last vs. Miami, 10/18/19)
Goals	1 (2x last vs. Miami, 10/18/19)
Assists:	1 (3x last vs. Duke, 11/13/20)
Shots	2 (at Pittsburgh, 10/15/20)
SOG	1 (4x, last at Wake Forest, 10/4/20)



LeiLanni

MIDFIELDER/FORWARD • 5-4 • JUNIOR • St. DAVID'S, BERMUDA • BEDES SENIOR SCHOOL (UK)

2020 HIGHLIGHTS

- * Started in all 16 games for the Seminoles during the 2020-21 season, recording 595 minutes.
 * Finished tied for the team lead in goals with five. Also
- recorded three assists.
- * Score her second career goal and the game's only goal against Louisville (Sept. 20) in the 60th minute, leading Florida State to a 1-0 win in their second game of the
- * Earned her second game-winning goal of the season against Wake Forest (10/4) when she scored her second goal of the season in the sixth minute in FSU's 4-0 win over the Demon Deacons.
- * Put the Noles up 1-0 against Pitt (10/15) with her third goal of the season coming off of a rocket from 25 yards out into
- the bottom left corner of the net.

 * Grabbed her fourth goal of the season in the Seminoles
 4-3 win over No. 11 Virginia (10/18).
- * Had an impressive showing in the ACC Tournament, finishing with one goal and three assists in three games, helping lead the Seminoles to their seventh ACC Championship in program history.
- * Recorded and assist in FSU's 4-0 win over No. 6 Duke in the ACC Tournament semifinal (11/13).
- * Was a part of all three goals for Florida State in their 3-2 win over No. 1 North Carolina in the ACC Championship (11/15). She had one goal and two assists.

2019 HIGHLIGHTS:

- * Played in 12 games as a freshman.
- * Recorded a season-high 55 minutes against Samford.
- * Registered a goal and an assist on the season.
- * Her first career goal came as a game-winner against Virginia Tech (10/10) in overtime.
- * First career point came against Boston College (9/19) in Florida State's 5-4 win in the ACC opener.

Prior to FSU:

- *Defensive MVP in Basketball for Bermuda in 2014
- *Denton Hurdle Memorial Winner for football and cricket in
- *National Sport Award for Cricket in 2016
- *Leading goal scorer in U17 Concacaf tournament in 2018 for Bermuda
- *Received first England ISFA national cap vs Scotland in
- *Brighton and Hove Albion Ladies First Team Debut in 2018 *Bermuda 2018 Junior Female Athlete of the year for football *Top scorer in the 2017 CONCACAF Caribbean qualifiers with 12 goals.

Personal:

- *Daughter of Gauntlet Nesbeth and Latonya Garcia
- *Played Cricket and Basketball
- *Majoring in Sport Management and plans on playing professionally after college and then become a PE teacher.









OVE	DAI	ור	ΛDI	EER
UVL		<u>- L U</u>		

	GP/GS	SH	G	Α	PTS	GWG
2019	12/0	8	1	1	3	1
2020	16/16	23	5	3	13	3
TOTAL	28/46	31	6	4	16	4

NESBETH'S CAREER-HIGHS

Points	4 (vs.	North	Carolina,	11/15/20)
Goals	1 (6x, last vs.	North	Carolina,	11/15/20)
Assists:	2 (vs.	North	Carolina,	11/15/20)
Shots	4 (2x, la	ist vs. F	Penn Stat	e, 5/5/21)
SOG		.3 (vs. l	_ouisville,	9/20/20)





SOPHOMORE

Kaitlyn

MIDFIELDER • 5-6 • SOPHOMORE • WINTER SPRINGS. FLA. • OVIEDO HIGH SCHOOL

2020 HIGHLIGHTS:

- * Started in all 11 games during the fall of her freshman season, logging 442 minutes.

 * Was named to the ACC All-Freshman Team for her performance throughout the season.

 * Earned her first career assist against No. 11 Virginia (10/15) in the Seminoles 4-3 win.

- * Took 14 shots with four on goal.
- * Did not participate in the NCAA Tournament due to injury.

Prior to FSU:

- *All-State All-American 2019 *Ranked 139 in the TopDrawerSoccer Girls IMG Academy 150
- *2018 Senior Club Player of the Year (2018 ECNL Playoffs)
 *Selected to ECNL Southeastern Conference Selection
 Program (2017)
- *U17/U18 SE All-Conference Team
- *2017 High School State Champion *2018 High School State Finalists
- *2017 Seminole All-Conference second team as a freshman *2018 Seminole All-Conference first team as a sophomore
- *2017 Freshman Rookie of the Year for Oviedo High School

- *Daughter of Peter and Laura Zipay
 *Member of the Dean's list (2017-2020)
 *Graduated with honors





OVERALL CAREER						
	GP/GS	SH	G	Α	PTS	GWG
2020	11/11	14	0	1	1	0
TOTAL	11/11	14	0	1	1	0

ZIPAY'S CAREER-HIGHS

Points	1 (at Virginia, 10/18/20)
Goals	
Assists:	1 (at Virginia, 10/18/20)
Shots	3 (2x, last vs. Duke, 11/13/20)
SOG	1 (4x, last vs. Duke, 11/13/20)





* Preseason Top-100 No. 65 (2020-21) * United Soccer Coaches Women's Scholar All-East Region Third Team (2019)

* CoSIDA First Team Academic All-American (2019)

* CoSIDA Academic All-Region Team (2019) * 2019 FIFA Women's World Cup (Canada)

* NCAA National Champion (2018)

* College Cup All-Tournament Team (2018)

* NCAA Elite 90 Winner (2018)

R-SENIOR Gabby

MIDFIELDER • 5-6 • R-SENIOR • LEVIS, QUEBEC, CANADA • CEGEP DE SAINT-LAURENT

2020 HIGHLIGHTS:

- * Started and played in all but 15 minutes during the Seminoles 16 game season.
- * Part of a defensive backline that has limited Florida State's opponents to just 67 shots in 16 games with 38 of those 67
- * Helped anchor one of the nation's best defenses as FSU only allowed eight goals in 16 games with 11 shutouts.
- * During the NCAA Tournament she was a part of a Seminole defense that only allowed two goals in five games. The Seminoles only allowed 19 shots in those five games with nine of them on goal.
- * Carle made an impact on the offensive end during the NCAA Tournament, recording two goals and an assist. She scored the game's second goal against Milwaukee (5/1) in FSU's 3-0 round of 32 win. Carle scored a goal and assisted on another in Seminoles 3-1 win over Penn State (5/5) in the round of 16.

2019 HIGHLIGHTS:

- * Started in all 20 matches she played in during her third year at Florida State.
- * Missed four games due to competition with the Canadian National Team.
- * Recorded four points off one goal and two assists.
- * Assisted on the game-winning goal to Jenna Nighswonger

- in Florida State's 3-2 win over No. 24 Colorado (9/12).
- * Registered both a goal and an assist in FSU's 5-4 win over Boston College (9/19) in the ACC opener.
- * Was on the backline for nine Florida State shutouts during the 2019 season.

2018 HIGHLIGHTS:

- * Started each of the 20 matches she played in her second year as a defender.
- * Missed seven games due to competing for Canada at the 2018 CONCACAF Championships as Canada finished second and qualified for the 2019 FIFA Women's World Cup
- * Earned the 2018 NCAA Women's Soccer Elite 90 Award, given to the player at the College Cup with the highest cumulative GPA.
- * Registered six points off one goal and four assists.
- * Scored her lone goal of the season in the College Cup Semifinal to open up the scoring for the Seminoles in their 2-0 defeat over No. 1 Stanford.
- * Contributed to a Florida State defense that shut out 16 of its opponents in 2018, including four in the NCAA Tournament and two at the College Cup against No. 1 Stanford and No. 3 UNC.
- * Recorded an assist on the Seminoles' first goal against No. 20 USF in their 3-1 defeat over the Bulls in the second round of the NCAA Tournament.

* Helped open the scoring in Florida State's 2-0 defeat over South Alabama by assisting on Yujie Zhao's game-winning goal.

* Registered assists in back-to-back contests - on August 19 against Troy and August 23 at Wisconsin - for her first two assists of the season.

2017 HIGHLIGHTS:

- * Started in all 21 matches for Florida State this season, primaril as a defender after starting the season in the midfield.
- * Played every minute of 19 matches and finished with 1,844 minutes on the pitch in 2017.
- * Finished with three points with one goal and one assist.
- * Assisted on Dallas Dorosy's game-winner in the 20th minute at Louisville on September 21.
- * Scored the first goal of her career in the 86th minute against Ole Miss on November 10 in the first round of the NCAA Women's Soccer Championship.
- * Helped the Seminole defense record eight shutouts, including a 5-0 win over Ole Miss and a 2-0 victory against Arizona in the NCAA Tournament.

CLUB:

- * Competed for Dynamo de Québec
- * Named best Junior player in the province of Quebec in 2015, and the best Senior player in Quebec in 2016
- * Earned Most Valuable Player honors and the golden boot in the U-16 AAA league in 2014
- * Received her first MVP accolade as part of the U-15 AAA league in 2013

CANADIAN NATIONAL TEAM:

- * Competed at the U-20 FIFA Women's World Cup
- * Played in the 2018 CONCACAF Championship as Canada qualified for the 2019 FIFA Women's World Cup.
- * Was a reserve member of the senior women's team at the 2016 Rio Olympics where the team won a bronze medal.
- * Played in the 2016 Olympic qualifiers and placed second.
- * Competed at the 2015 Pan American Games, earning a fourth-place
- * Participated at the 2014 FIFA U-17 Women's World Cup, along with teammates Gloriana Villalobos (Costa Rica) and Deyna Castellanos (Venezuela)

PERSONAL:

- * Pursuing a degree in Exercise Physiology
- * Attained the highest grade point average in her class from grade 7 to





		UX
	18	

OVERALL	CAREER						
	GP/GS	SH	G	Α	PTS	GWG	
2017	21/21	16	1	1	3	0	
2018	20/20	18	1	4	6	1	
2019	20/20	17	1	2	4	0	
2020	16/16	8	2	1	5	0	
TOTAL	77/77	59	5	8	18	1	

CVDIEG	CAREER-HIGHS
CANLL J	CULTURAL CHARLE

Points	3 (2x, last vs. Penn State, 5/5/21)
Goals	1 (5x, last vs. Penn State, 5/5/21)
Assists:	1 (8x, last vs. Penn State, 5/5/21)
Shots	3 (2x, last at Miami, 10/21/18)
SOG	2 (3x, last at Miami, 10/21/18)



R-SENIOR Gianna

FORWARD • 5-10 • R-SENIOR • SPRINGFIELD, MASS. • POPE FRANCIS HS/BOSTON COLLEGE

2020 HIGHLIGHTS:

* Joined the team in the spring and played in all five games of the NCAA Tournament, recording 81 minutes of action.

2019 HIGHLIGHTS (AT BOSTON COLLEGE):

Played in 17 of 18 contests for the Eagles, starting the final five of the year ... scored five goals, tied for third on the team ... her 10 points were fourth overall ... scored against Boston University on Aug. 29 ... notched the game-winning goal against Northeastern on Sept. 5 ... went on to recorded goals against Providence (Sept. 12), Florida State (Sept. 19) and Wake Forest (Oct. 13) ... saw time up top in the early part of the season as she returned from injury before returning to the back line ... recorded 25 shot attempts on the year, landing eight on frame ... logged 802 minutes, including a season-high 110 against Wake Forest.

2018 HIGHLIGHTS (AT BOSTON COLLEGE):

Started all 20 games ... Recorded five goals and one assist, including the game winning goals during the 1-0 win over Northeastern on Aug. 19 and the 1-0 win against Texas Tech on Sept. 1 ... Finished the season third in points (11), third in goals (5), and third in game winning goals (2) ... Totaled 1797 minutes during the 2018 season ... Named to the All-New England first team ... Named to the Top Drawer Soccer Team of the Week honor roll on Oct. 9.

2017 HIGHLIGHTS (AT BOSTON COLLEGE):

Started every game this season ... Scored her first career goal on a header vs. Colgate on Aug. 27 in a 5-1 victory ... Also scored in the 3-0 win over Boston University on Sept. 10 ... Averaging over 84.9 minutes per game ... Recorded 3 goals, 1 assist, and 1773 minutes during the 2017 season ... Team Co-Rookie of the Year.

PRIOR TO BOSTON COLLEGE:

Played for FC Stars of Massachusetts ... Helped the Stars to a No. 4 ranking ... ECNL 2016 Playoffs Best XI (Under-16) honoree in July ... A four-time starter at Wilbraham and Monson Academy ... Helped the team to the New England Class B tournament final in 2014 & 2016.









OVERALL CAREER GP/GS 20/20 20/0 17/0 5/0 SH 13 12 25 3 2017 2018 2019 2020 0

MITCHELL'S CAREER-HIGHS

Points	4 (vs. Albany (NY), 8/23/18)
Goals	2 (vs. Albany (NY), 8/23/18)
Assists:	1 (2x, last vs. Pittsburgh, 10/25/18)
Shots	4 (2x, last at Mississippi State, 9/15/19)
SOG	2 (4x, last vs. Penn State, 5/5/21)





- * TopDrawerSoccer Best XI First Team (2020-21)
- * College Cup All-Tournament Team (2020)
 * United Soccer Coaches Second Team All-American (2020-21) * United Soccer Coaches All-Atlantic Region First Team (2020-21)
- * Preseason Top-100 No. 28 (2020-21)
- * TopDrawerSoccer Preseason Best XI Third Team (2020-21)
- * All-ACC Second Team (2020)
- * TopDrawerSoccer Team of the Week (September 22, 2020)
- * NCAA National Champion (2018)

R-SENIOR

Emily

MIDFIELDER • 5-7 • R-SENIOR • NAVARRE, FLA. • NAVARRE HS

2020 HIGHLIGHTS:

- * Started in all 16 games and played all but 10 minutes from her center back position.
- * Named a United Soccer Coaches Second Team All-American, to the United Soccer Coaches All-Atlantic Region First Team, to the College Cup All-Tournament team, and to the All-ACC Second Team for her performance throughout the 2020-21 season.
- * Part of a defensive backline that has limited Florida State's opponents to just 67 shots in 16 games with 38 of those 67 shots on goal.
- * Helped anchor one of the nation's best defenses as FSU only allowed eight goals in 16 games with 11 shutouts.
- * During the NCAA Tournament she was a part of a Seminole defense that only allowed two goals in five games. The Seminoles only allowed 19 shots in those five games with nine of them on goal.
- * Scored her a goal in her first game played since 2017 against Notre Dame (9/17) in Florida State's 5-0 win.
- * Scored her second goal of the season on a PK against Wake Forest (10/4) to help lead the Seminoles to a 4-0 win over the Demon Deacons.

2019 HIGHLIGHTS:

* Missed the 2019 season due to injury

2018 HIGHLIGHTS:

* Redshirted the 2018 season due to injury

2017 HIGHLIGHTS:

- * Played in all 21 matches as a freshman in 2017, including 20 starts primarily on the defensive backline.
- * Finished with six points on a goal and four assists.
- * Opened the season with two assists in Florida State's 3-0 victory over UNC Greensboro on August 18, finding Deyna Castellanos in the 13th minute and again in the 19th minute.
- * Assisted on Megan Connolly's game-winner in the 39th minute against South Alabama on August 20.
- * Scored the first goal of her career on October 5 against Boston College in the 44th minute.
- * Started the scoring play that led to Dallas Dorosy's goal in the 24th minute at Florida on October 12. The Seminoles earned a 2-0 win on the road at the No. 10 Gators.
- * Helped the Seminoles record eight shutouts on the season, including two in the NCAA Tournament.
- * Averaged 79 minutes played on the season, including every minute of 12 different matches.

HIGH SCHOOL:

- * Tallied 107 goals and 70 assists in her career at Navarre High
- School.
 * Two-time Player of the Year honoree from the Pensacola News
- * Received 2016 Florida Dairy Farmer Miss Soccer award and was named the FHSAA 4A Player of the Year
- * Led Navarre to its first FHSAA state semifinal appearance in 2014.

- * Competed for Gulf Coast Texans club team.
- * Earned a spot on the Honor Roll as a junior and a senior.





OVERALL CAREER							
	GP/GS	SH	G	Α	PTS	GWG	GWA
2017	21/20	7	1	4	6	0	2
2020	16/16	7	2	0	4	0	0
TOTAL	37/36	14	3	4	10	0	2

MADRIL'S CAREER-HIGHS .. 2 (4x, last at Wake Forest, 10/4/20) ...1 (3x, last at Wake Forest, 10/4/20) 2 (vs. UNC Greensboro, 8/18/17)

59

...3 (vs. Kentucky, 9/3/17)1 (7x, last vs. Clemso, 11/1/20)



- * TopDrawerSoccer Best XI Third Team (2020-21)
- * United Soccer Coaches Scholar All-South Region Second Team (2020-21)
- * College Cup All-Tournament Team (2020)
- * TopDrawerSoccer Player of the Week (November 17, 2020)
- * ACC Tournament MVP (2020)
- * ACC All-Tournament Team (2020)
- * All-ACC Second Team (2020)
- * ACC Co-Offensive Player of the Week (October 20, 2020)
- * TopDrawerSoccer Team of the Week (October 20, 2020)
- * NCAA National Champion (2018)

Clara ROBBINS

R-SENIOR

Defender • 5-7 • R-Senior • Stafford, Va. • Colonial Forge HS

2020 HIGHLIGHTS:

- * Started in all 16 games for the Seminoles, playing in 1095
- * Finished as the team lead in goals (6), assists (6) and points
- * Was named to the All-ACC Second Team and to the United Soccer Coaches Scholar All-South Region Second Team.
- * Named to the ACC All-Tournament Team and the ACC Tournament MVP. Finished the ACC tournament with three goals and two assists in three games, including two goals and an assist in the 3-2 win over No. 1 North Carolina in the ACC Championship game.
- * Recorded an assist against Notre Dame (9/17) on Yujie Zhao's second goal of the game, giving Florida State a 3-0 lead on the way to defeating the Irish 5-0.
- * Earned her second assist of the season on Florida State's first goal by LeiLanni Nesbeth against Wake Forest (10/4) in the Seminoles 4-0 win.
- * Grabbed her first two career goals against No. 11 Virginia (10/18). She gave the Seminoles a 2-0 lead with her first goal and then scored the game-winner in the 81st minute.
- * Earned her third assist of the season in Florida State's 2-0 win over No. 3 Clemson (11/1). The assist came on a perfectly weighted pass to Jody Brown for her second goal of the game.
- * Named to the College Cup All-Tournament Team after recording one goal and one assist in the NCAA Tournament. She assisted on the game's first goal against Milwaukee (5/1)

on a goal by Kristen McFarland in the Round of 32. Robbins scored her only goal of the NCAA Tournament in FSU's 3-1 win over Penn State (5/5).

2019 HIGHLIGHTS:

- * Played 22 games her junior season, starting in 11 of them.
- Averaged 55 minutes a game and played the 12th most
- * Registered her only assist of the season against Samford (9/8) in the Seminoles' 6-0 win.

2018 HIGHLIGHTS:

- * Played in three games during 2018, before suffering a season-ending injury.
- * Earned the start in the season-opener against Vanderbilt on August 16, played 45 minutes and tallied a shot on goal.
- * Also saw action against Florida on September 7 and South Alabama on September 9.

2017 HIGHLIGHTS:

- * Played in all 21 matches and started each of the final 16 games as a redshirt freshman in 2017.
- * Finished with five assists, which tied for the most on the team this season.
- * Helped Dallas Dorosy cap off the Seminole scoring with an 89th-minute goal Samford on August 24.
- * Recorded two assists, both on goals by Deyna Castellanos,

in Florida State's 4-1 victory on the road at Troy on September 13.

- September 13.
 * Connected with Castellanos again at Wake Forest on October 15, helping the Noles score their first goal of the match in the 61st minute.
- * Found Deyna Castellanos with a cross from the left in the fourth minute of the NCAA first-round match against Ole Miss, helping the Noles take an early 1-0
- * Played in both the midfield and on the backline and was a part of eight Seminole shutouts in 2017, including a 5-0 win against Ole Miss and a 2-0 victory versus Arizona in the NCAA Women's Soccer Championship.
- * Averaged 62 minutes played, including playing every minute of four different games this season.

2016 HIGHLIGHTS:

* Redshirted the 2016 season.

HIGH SCHOOL:

- * Attended Colonial Forge High School ODP/CLUB:
- * Played for the Fredericksburg FC '98 Gold and the Virginia and Region 1 ODP
- * Captain of FFC and she won 41 of her final 43 matches with the team, dating back to January 2014.
- * Named an Interregional ODP Tournament All-Star in 2014

- * Daughter of Don and Katie Robbins
- * Graduated with Distinguished Honors with a GPA of over
- * A member of the Spanish Honor Society.
- * Majoring in Exercise Physiology.





OVERALL CAREER GP/GS 21/16 2017 2018 28 2019 22/11 18 0 16/16 40 2020 18 TOTAL

ROBBINS' CAREER-HIGHS

Points	4 (2x, last vs. North Carolina, 11/15/20)
Goals	2 (2x, last vs. North Carolina, 11/15/20)
Assists:	2 (at Troy, 9/13/17)
Shots	6 (vs. Penn State, 5/5/21)
SOG	3 (2x last vs. Duke, 5/9/21)



- * College Cup All-Tournament Team (2020)

 * United Soccer Coaches Third Team All-American (2020-21)

 * United Soccer Coaches All-Atlantic Region First Team (2020-21)

 * Preseason Top-100 No. 25 (2020-21)
- * TopDrawerSoccer Preseason Best XI Third Team (2020-21)

 * MAC Hermann Trophy Watch List (2020-21)

 * All-ACC First Team (2020)

 * Preseason All-ACC Team (2020)

- * United Soccer Coaches All-Atlantic Region Third Team (2019) * All-ACC First Team (2019)
- * MAC Herman Trophy Watch List (2019) * NCAA National Champion (2018)
- TopDrawerSoccer National Freshman of the Year (2018)
- United Soccer Coaches All-American Second Team (2018)
- United Soccer Coaches All-Atlantic Region First Team (2018)
- * ACC Freshman of the Year (2018) * All-ACC First Team (2018)
- * ACC All-Freshman Team
- TopDrawerSoccer Team of the Week (Sept. 4, 2018; November 20, 2018) ACC Offensive Player of the Week (Sept. 4, 2018)

SENIOR

MIDFIELDER • 5-6 • SENIOR • SHANGHAI, CHINA • YOUJI HS

2020 HIGHLIGHTS:

- * Played in all 16 games for the Seminoles, coming off the bench in 15 of them. She played a total of 897 minutes.
- * Finished the season with three goals and five assists.
- * Was named to the All-ACC First team for the third straight season, becoming the third Seminole to have been named to the First Team three times.
- * Named a United Soccer Coaches Third Team All-American, and First Team All-Atlantic Region.
- * Earned her second career multi-goal game after scoring twice against Notre Dame (Sept. 17) in Florida State's 5-0
- * Scored her third goal of the season against Wake Forest (10/4) in the Seminoles 4-0 win over the Demon Deacons.
- * Earned her first assist of the season on a corner kick to give FSU a 4-3 lead over No. 11 Virginia (10/18)
- * Assisted on the game's only goal against No. 5 Duke (10/29) on a corner kick to Jaelin Howell.
- * Grabbed her team-high tying third assist of the season against No. 3 Clemson (11/1) on a perfect pass over the defense to Jody Brown to give the Noles a 1-0 lead.
- * Named to the College Cup All-Tournament Team after recording two assists in the NCAA Tournament. Assisted on FSU's first goal by Kristina Lynch to tie the game against Penn State (5/5) in the Round of 16.
- * Earned her second assist of the NCAA Tournament in the National Championship game (5/17). She assisted on Jenna

Nighswonger's goal in the 63rd minute to give FSU a 1-0

- * Finished the season second on the team in assists with
- *Backed that game up with her assist of the season against
- State's 5-0 win. It was her first career two goal game.
- (9/26). Gave the Seminoles a 1-0 lead with her goal in the 11th minute. Helped expand the Seminole lead to 2-0 with a nice cross to Deyna Castellanos for the assist.
- Earned an assist to Castellanos in FSU's 1-0 win at Syracuse (9/29)
- * Assisted Castellanos on Florida State's first goal against
- * Scored her fifth goal of the season against Miami (10/18) the season.

2019 HIGHLIGHTS:

- * Played in and started all 24 matches of 2019 in the midfield
- * Scored the game-winning goal against Florida (9/6) on an
- * Put two in the back of the net at Villanova (9/15) in Florida

- Virginia Tech (10/10).
- * Assisted on both of Kristen McFarland's goal in the NCAA

- * Finished third on the team in points with 16.
- * Was fourth on the team in minutes played with 1,973.
- six and tied for third in goals with five.
- assist from Jaelin Howell.
- Samford (9/8).
- * Earned points on both Florida State goals at No. 9 Clemson

- in FSU's 3-0 win. It was her second game-winning goal of

2018 HIGHLIGHTS:

- * Played in 26 matches as a freshman and tallied 23 starts in the midfield
- * Shined in her first year of collegiate soccer, earning TopDrawerSoccer National Freshman of the Year honors and ACC
- Freshman of the Year honors as she ranked second on the team with 19 points on seven goals and five assists.
- * Recorded four game-winning goals at Wisconsin (August 23), South Alabama (September 9), Wake Forest (October 7) and No. 20 USF (November 16) - as the Seminoles won their second NCAA National Championship in school history.
- Scored a goal in each of her first two shots of the season versus Troy and at Wisconsin.
- * Had a career day against No. 2 UCLA on September 2, recording a goal and two assists as the Seminoles defeated the
- * Assisted on Kaycie Tillman's game-winning goal at Notre Dame on September 27.
- * Tallied goals in back-to-back conference matches against Wake Forest (October 7) and NC State (October 12).
- * Converted the final penalty kick against No. 6 USC on November 18 as FSU topped the Trojans, 5-4, in the shootout to advance to the NCAA quarterfinals.
- * Gave a great pass to Deyna Castellanos on November 23 as her goal gave the Noles a 1-0 win over No. 14 Penn State and sent Florida State to the 2018 College Cup for the 10th time in program history.

* Competed for Shanghai Youth Women's Team * Champion of the U-18 National Games

Tournament opener against South Alabama (11/16).

- * 2016 Champion of the WeiFang CFA International Women's Youth Football Tournament
- 2015 Champion at China Youth National Games
- * MVP and Champion of China National U-15 League

CHINESE NATIONAL TEAM:

- * Competed at 2018 U-20 FIFA Women's World Cup and scored a goal against Haiti in China's 2-1 win.
- * Placed third at the 2015 Asian Football Confederation (AFC) U-16 Women's Championship
- Champion of AFC U-14 Girls Regional Championship
- * Runner-up and MVP at AFC U-13 Girls Regional Championship

PERSONAL:


- * Daughter of Shuangxi Zhao
- * Pursuing a degree in Exercise Science

OVERALL CAREER

	MP/MS	SH	G	Α	PTS	GWG
2018	26/23	52	7	5	17	4
2019	24/24	62	5	6	16	2
2020	16/0	25	3	5	11	1
TOTAL	66/47	139	15	16	46	7

ZHAO'S CAREER-HIGHS

Points	
Goals	
Assists:	2 (2x, last vs. South Alabama, 11/16/19)
Shots	8 (vs Clemson, 10/4/18)
SOG	4 (vs. Colorado, 9/12/19)





FRESHMAN



* U-15 NATIONAL TEAM CAMPS: EIGHT, NINTH AND TENTH

* U-19 WOMEN'S NATIONAL TEAM VIRTUAL MEETINGS AND

* GIRLS ACADEMY LEAGUE NATIONAL RUNNER-UP (2021)

* YNT REGIONAL IDENTIFICATION CENTER CAMP (2021)

* HIGH SCHOOL 4A REGION CHAMPIONS (2019)

* GA ALL-STAR HIGH SCHOOL SOCCER TEAM (2019)

* HIGH SHOOL 5A REGION CHAMPIONS (2021)

FRESHMAN

Alyssa

Defender • 5-5 • Freshman • Smyrna, Ga. • Woodward Academy

PERSONAL:

- * DAUGHTER OF MARCIA BULL STADEKER AND WILKIE
- * GOLDEN EAGLE ROLL FOR A 4.0 GPA OR HIGHER (2017-21)
- * NATIONAL HONOR SOCIETY (2020-21)
 * NATIONAL SPANISH HONOR SOCIETY (2019-21)
 * MAJORING IN BIOLOGICAL SCIENCES
- * ASPIRES TO ATTEND GRADUATE SCHOOL AND MEDICAL SCHOOL AS WELL AS PLAY SOCCER PROFESSIONALLY

FRESHMAN

Taya HJORTH

DEFENDER • 5-8 • FRESHMAN • COMMERCE TOWNSHIP, MICH. • WALLED LAKE CENTRAL HIGH SCHOOL

Prior to FSU:

PRIOR TO FSU:

GRADE (2017-2018)

PLAYER POOL (2021)

- * High School All-Region Soccer (freshman)
- * ODP State, Regional, National Poll (2015-2018)
- * Michigan Soccer State Champion (2017 and 2018)
- * AAA Hockey State Champion (2018)

Personal:

- * Daughter of Tom and Tracy Hjorth
- * 4.0 and above Honor Roll all four years of high school
- * National Honor Society (2019-21)
- * Student Council Representative (2017-21)
- * Spanish Club (2019-20)
- * Aspires to attend PA school to practice in the field of Cardiothoracic/Vascular Surgery
- * Majoring in Exercise Physiology
- * Also ran track and played basketball
- * Majoring in Sport management

Emma

MIDFIELDER • 5-9 • FRESHMAN • CHESTER, CHESHIRE, UK • THE CATHOLIC SCHOOL, St. BEDE'S

PRIOR TO FSU:

- 1500 meter high school record holder.
- * Qualified and competed for England School Girls cross
- * FA Youth Cup Champion with Manchester City.
- * Senior Debut for Manchester City Women at age 16 vs.
- * Highest goal scorer and assister in WSL academy league for Man City.
- * England U-19 and U-21 Teams
- * Competed in the ICC Tournament with Man City Women against Lyon, Athletico Madrid and North Carolina Courage.

- * Daughter of Jayne and Gary Bissell * Earned the Oscar Award for the highest achieving student in year 10 at high school.
- * Highly placed in National/UK writing competition year 11: GCSE results achieved in top 5% of UK
- * Also ran cross country
- * Aspires to play soccer professionally after college and represent England.
- * Majoring in Sport Management.



FRESHMAN Maria

ALAGOA

MIDFIELDER • 5-6 • FRESHMAN • VISEU, PORTUGAL • ESCOLA SECUNDARIA ALVES MARTINS

PRIOR TO FSU:

- * Best Scorer II Senior Division of Portugal with 22 goals in 11 games during the 2019-20 season and in 2018-19 with 14 goals in 11 games.
- * First scorer of Euro WU17 in 2019 and became the first Portuguese player to score in an Euro WU17

PERSONAL:

- * Daughter of Isabel Rodrugues and Fernando Alagoa
- * Honor Roll since the fifth grade
- * Winner of the Mathematics Junior Olympics (2014 & 2015) and the Science Junior Olympics (2015 & 2016)
- * Can play the Saxophone and Guitar.
- * Likes to skateboard and surf

- * Aspires to get a Master's Degree in Marketing and play professional soccer
- * Majoring in Management.

Amelia HORTON Forward • 5-3 • Freshman • Olathe, Kan. • Olathe Northwest

Prior to FSU:


- *Ranked the No. 41 player in the country by TopDrawSoccer
- *Ranked the No. 2 player in the region by TopDrawSoccer
- *Ranked the No. 11 forward in the country by TopDrawSoccer

National Team:

*Attended National Team camps in 2015-2020

Personal:

- *Daughter of Jen Heller and Adic Horton
- * Earned a 4.0 her senior year of high school
- * Was a member of the Freshman, Sophomore and Junior Committee in high school.
- *Aspires to work in sports photography



Megan MORGAN

FORWARD • 5-4 • FRESHMAN • WESTON, FLA. • CYPRESS BAY HS

PRIOR TO FSU:

- * 7A-5A Miami Harald Female Athlete of the Year in 2020
- * Miami Herald Broward County 7A-5A Player of the Year in
- * Sun Sentinel 7A-6A High School Player of the Year in 2020
- * 2019 Golden Ball Award National Championship
- * 2019 National Championship Best 11
- * First Team All-Country Broward County (2018-21)
- * BCAA Female Athlete of the Year in 2021

PERSONAL:

- * Daughter of Mindy and Russ Morgan
- * BCAA Scholar Athlete for the 2020-21 school year
- * Member of the UNICEF Club (2018-21)
- * Can play the Saxophone and Guitar.
- * Sister Cassidy Morgan plays soccer at Florida Gulf Coast
- * Aspires to play soccer professionally and become a physical therapist
- * Majoring in Exercise Physiology

PRIOR TO FSU:

- Member of the US National Team since 2015
- Named to the US Soccer Development Academy Best XI



GOALKEEPER • 5-9 • FRESHMAN • LAKEWOOD, OHIO • IMG ACADEMY

PERSONAL:

- * Daughter of Lauren and Leon Justus * Cousin of Tim Howard
- * Also played basketball competitively
- * Majoring in Marketing and Business



67

FORWARD • 5-5 • SOPHOMORE • ENKOPING, SWEDEN • ELSIUSSKOLAN UPPSALA/FLORIDA

Spring 2021:

- * Seven goals led the 2020-21 Gators.
- * Finished second on the team with 14 points.
- * Southeastern Conference Offensive Player of the Week (March 29) after providing both goals in a 2-0 win at North
- * SEC Freshman Player of the Week (April 5), scored against Georgia (1-1 20T) and at Miami (2-0)
- * Enrolled at UF for the spring semester, starting each
- * Had her first two-goal game against College of Charleston. It was the first two-goal match in a Gator debut since Savannah Jordan in 2013.
- * Recorded another two-goal game against UNF
- * Provided assist on Sammie Better's goal versus Washington and a pair of assists versus FAU
- * Assisted on Alyssa Howell's goal with less than a minute remaining in the opening half of 6-0 win at Kentucky and again connected with Howell for tying goal in 43rd minute versus LSU
- * Her five assists stood second for Florida

- * IK Uppsala finished the 2019 Elitettan League in second place, earning the club promotion to the Damallsveskan (Sweden's top division) in 2020
- * Led Division 2 (Mellersta Svealand) in 2016 with 27 goals
- * Three year member of IK Uppsala Fotboll, where coached by Jonas Valfridsson

International:

- * Member of Sweden U-19 National Team; scored seven goals during U-19 UEFA Championships qualification play
- * Represented Sweden at the U-18 level versus Iceland and Norway in the summer of 2018
- * Scored six goals for Sweden's U-17 National Team in UEFA Championship qualification play
- * Played in 39 matches for Swedish Youth National Teams (2016-20), scoring 10 goals with U-17 team and seven for U-19

SOCCER QUICK FACTS

.www.theacc.com

SIC	INFORMATION
Soccer SID	Bret Clein
Fax Number	(850) 644-3820
Cell Phone	(954) 802-4770
Press Box Number	(850) 645-3240
Email Address	bclein@fsu.edu
	Florida State Sports Information
	403 Stadium Drive West Room D0107
	Tallahassee, FL 32306
Athletic Website	www.seminoles.com
	@FSUSoccer
Instagram	NoleSoccerwww.facebook.com/FSUSoccer
Facebook	www.facebook.com/FSUSoccer
	Justin Wilson
Email Address	iwilson@theacc.org

	UNIVERS	ITY INF	ORMATION
--	---------	---------	----------

Conference Website ...

Location	Tallahassee, Fla.
Symbol	
Colors	Garnet and Gold
Enrollment	
President	
Athletics Director	David Coburn
Senior Associate Athletic Director/Sc	occer Oversight Jim Curry
Conference	Atlantic Coast Conference
National Affiliation (Division)	Division I

SOCCER INFORMATION

Home Fleid/Lapacity	Seminole Soccer Complex/2,000
	Mark Krikorian
	St. Anselm College (1983)
Record at Florida State	
Career Coaching Record	.457-116-38 (.779 win % in 26 Seasons)
National Championships	2014 & 2018(FSU), 1994-95 (Franklin
Pierce)	
	Mike Bristol (13th Season)
Assistant Coach	
Director of Soccer Operation	nsNathan Minion (10th Season)
Soccer Office Phone Numbe	r(850) 645-7205

TEAM INFORMATION

<u>I EAIVI INFURIVIAI IUN</u>	
2020 Overall Record	13-1-2
2020 Conference Record/Finish	8-0/1st
2020 ACC Tournament	Champions
Defeated Notre Dame 2-0	
Defeated Duke 4-0	
Defeated North Carolina 3-2	
2020 NCAA TournamentNatio	onal Runner-Ups
Defeated Milwaukee 3-0	
Defeated Penn State 3-1	
Defeated Duke O-O (5-3)	
Defeated Virginia O-O (3-0)	
Lost To Santa Clara 1-1 (1-4)	
Letterwinners Returning/Lost	16/6

20	21	SC	HE	DU	ILE

Thurs.	Aug. 19	Texas A&M	7:00 PM
Sun.	Aug. 22	Alabama	1:00 PM
Thurs.	Aug. 26	South Alabama	
Sun.	Aug. 29	at Colorado	1:30 PM
Thurs.	Sept. 2	Florida	
Thurs.	Sept. 9	at Florida Gulf Coast	
Sun.	Sept. 12	at Auburn	3:00 PM
Sat.	Sept. 18	Boston College*	6:00 PM
Thurs.	Sept. 23	Pittsburgh*	
Sun.	Sept. 26	at Louisville*	
Fri.	Oct. 1	at Clemson*	7:00 PM
Thurs.	Oct. 7	Syracuse*	7:00 PM
Sun.	Oct. 10	Miami*	
Fri.	Oct. 15	at Virginia Tech*	7:00 PM
Thurs.	Oct. 21	at North Carolina*	7:00 PM
Sun.	Oct. 24	at Duke*	1:00 PM
Thurs.	Oct. 28	Virginia*	7:00 PM
		2 100 100 100 100 100 100 100 100 100 10	The same of the sa

ACC Tournament

Sun.-Sun. Oct. 1-Nov. 7Quarterfinals/Semifinals/Finals (WakeMed Soccer Park - Cary, N.C.) * denotes ACC match; All Match Times EST; (bold denotes home match)

2020 FINAL ACC TEAM STATS

Goals	41 (2nd)
Assists	30 (T-4th)
	273 (3rd)
Points	112 (3rd)
Saves	31 (14th)
Goals Against Average	0.48 (2nd)
Goals Allowed	
Shutouts	10 (2nd)
Corner Kicks	98 (4th)

RETURNING STAT LEADERS

	STATE PERIODER STATE OF THE STA
Goals	Clara Robbins (6) LeiLanni Nesbeth (5)
	LeiLanni Nesbeth (5)
	Jenna Nighswonger (5)
	Jaelin Howell (5)
	Jody Brown (5)
Assists	Jaelin Howell (5)Jody Brown (5)Clara Robbins (6)
	lenna Nighswonger (5)
	Yujie Zhao (5)
Points	Yujie Zhao (5)
	Jenna Nighswonger (15)
	LeiLanni Nesbeth (13)
	Jaelin Howell (12)
Shots	Uenna Nighswonger (47) Clara Robbins (40) Yujie Zhao (25)
	Clara Robbins (40)
	Yujie Zhao (25)
	Jaelin Howell (23)
	LeiLanni Nesbeth (23)
Game-Winning Goals	LeiLanni Nesbeth (3)
	Jaelin Howell (3)
	Clara Robbins (2)
	Indy Brown (2)

2020 SEASON IN REVIEW



2020 SEMINOLE SOCCER TEAM

SEMINOLE QUICK HITS

* Florida State earned a bid to the NCAA Tournament as a No. 1 national seed. It marked the 21st consecutive appearance in the NCAA postseason for the Seminoles and their 16th straight time as a national seed in the NCAA Tournament. FSU is one of eight schools all-time at the Division I level to post a streak of 21 consecutive NCAA Tournament appearances, four of those schools are on active streaks, including three from the ACC, led by North Carolina's 39 straight from 1982-2020.

* Florida State is 63-16-13 in its last 82 games against teams in the ACC, including ACC Tournament and NCAA Tournament matches. The Seminoles have an impressive 15-2-3 record in their last 18 ACC Tournament matches, earning titles in 2013, 2014, 2015, 2016, 2018 and 2020.

* The 2020 Seminoles finished with 112 points on 41 goals and 30 assists. Defensively, FSU allowed a 0.48 goals-against average and 8 total goals. Florida State tallied 11 shutouts in its 16 matches, and the Noles have had at least eight shutouts each year under head coach Mark Krikorian.

* Florida State won the regular season ACC for the fourth time with a perfect 8-0 record. The Noles were led offensively by senior Clara Robbins, who had a career high six goals and six. Jenna Nighswonger, LeiLanni Nesbeth, Jaelin Howell and Jody Brown all had five goals each.

* Jaelin Howell earned ACC Midfielder, while Malia Berkely took home ACC Defender of the Year for the second straight season, becoming the first ACC soccer player to win back to back ACC Player of the Year honors.. Florida State also earned four United Soccer Coaches All-Americans - Malia Berkey (First Team), Jaelin Howell (First Team), Emily Madril (Second Team) and Yujie Zhao (Third Team) and placed three on the All-ACC First Team (Berkely, Howell and Zhao.)

* Florida State placed a program record 10 on the All-ACC Academic Team -Kristina Lynch, Gabby Carle, Malia Berkely, Heather Payne and Jenna Nighswonger, Jody Brown, Emily Madril, Kirsten Pavlisko, Cristina Roque and Kaitlyn Zipay

2020 Honors & Awards

Inited Soccer Coaches All-Americans alein Howell (First Team

Malia Berkely (First Team

Yujie Zhao (Third Team) **United Soccer Coaches All-Atlantic Region**

Jalein Howell (First Team) Malia Berkely (First Team Emily Madril (First Team) Yujie Zhao (First Team)

United Soccer Coaches Atlantic Region Staff of the Year

Malia Berkley

Colorado Sportswoman of the Year

Preseason All-ACC

Malia Berkely

ACC Player of the Week

rSoccer Team of the Week

Jaelin Howell (October 6, 2020) Clara Robbins (October 20, 2020)

Jaelin Howell - Player of the Week (November 3, 2020)

ACC Coach of the Year

Mark Krikorian **ACC** Defensive of the Year

Malia Berkely **ACC Midfielder of the Year**

All-ACC First Team

Malia Berkely

All-ACC Second Team

Emily Madril

Cristina Roque

All-ACC Third Team

Jody Brown

Kaitĺyn Zipay

Cristina Roque

TopDrawerSoccer Preseason Top-100 Jalein Howell - No. 1

> Yujie Zhao - No. 25 Emily Madril - No. 28

Gabby Carle - No. 65

Jenna Nighswonger - No. 88

rawerSoccer Midseason Top-100

Jalein Howell - No. 1

Yujie Zhao - No. 20

Emily Madril - No. 25

Gabby Carle - No. 50

Jenna Nighswonger - No. 85 ason Top-100 Freshmen

Cristina Roque - 9

Jody Brown - 16

TopDrawerSoccer Preseason Best XI

Jalein Howell - First Team

Yujie Zhao - Third Team Fmily Madril - Third Team

MAC HERMANN TROPHY WATCH LIST

Yujie Zhao

Starters Returning/Lost

All-Time School Record (Yrs)

All-Time NCAA Record (Yrs)..

All-Time ACC Record (Yrs).

.401-157-48/.701 (26)

.132-77-24/.618 (26)

...67-18-4/.775 (21)

Overall Home Away Maybral

2020 FINAL STATS

2020 SEASON IN REVIEW

ALL-ACC HONORS

* Florida State placed nine student-athletes on the All-ACC team. Malia Berkely, Yujie Zhao and Jaelin Howell earned first team honors while Emily Madril, Cristina Roque and Clara Robbins were named to the second team and Jenna Nighswonger was named to the third team. Roque, Jody Brown and Kaitlyn Zipay were named to the All-ACC Freshman Team.

JAELIN HOWELL: A LEGACY CEMENTED

* Howell became the second Florida State player to claim the top individual honor in women's soccer. She started in all 16 games for the Seminoles this season as their starting holding midfielder. She has helped anchor a backline that recorded 11 shutouts in 16 games and only allowed



Jaelin Howell

eight goals all season. Howell also made her presence known on the offensive end as she has scored five goals to go with a pair of assists.

* The Lone Tree, Colorado native was named to the United Soccer Coaches All-Atlantic Region First Team and was named a United Soccer Coaches First Team All-American. Howell was also named to the TopDrawerSoccer Best XI First team and was rated the No. 3 player in the country by TopDrawerSoccer in the end of season top-100. Howell was named to the All-ACC First Team in the fall and the ACC's Midfielder of the Year. She was also named to the ACC All-Tournament team as she helped lead the Seminoles to their seventh ACC Tournament title.

HOME SWEET HOME

- * The Seminole Soccer Complex has provided quite the home field advantage for the Florida State soccer program with an all-time record of 217-31-12 (.858) in 22 seasons.
- * With head coach Mark Krikorian at the helm, Florida State is 170-15-9 (.899) at home.

FSU has compiled seven home unbeaten seasons in program history - 2001 (8-0-0), 2006 (11-0-2), 2012 (14-0-0), 2013 (16-0-1), 2015 (12-0-1), 2016 (8-0-1) and 2020 (4-0)

- * FSU has compiled home winning streaks of 21 (2011-13), 18 (2008-09) and 15 (2013-14) straight home victories - the three longest home winning streaks in school history.
- * The Seminoles posted a 36-game home unbeaten streak from 2014 to 2017, which was just one game short of the 37-game home unbeaten streak set from 2011 to 2014.

2020 FINAL UNITED SOCCER **COACHES RANKINGS**

Rank	Team Last Week
1	Santa Clara University10
2	Florida State University1
3	University Of North Carolina2
4	University Of Virginia13
5	TCU4
6	Clemson University6
7	Duke University8
8	Texas A&M University11
9	UCLA3
10	Georgetown University12
(11) L	Penn State University9
12	University Of Arkansas7
13	West Virginia University5
14	Oklahoma State University19
15	University Of Washington21
16	Rice University22
17	Brigham Young University17
18	University Of Southern California14
19	University Of South Florida15
20	Saint Louis University20
21	Vanderbilt University16
22	University Of South Carolina18
23	University of Mississippi24
24	Rutgers UniversityRV
25	Arizona State UniversityRV

NC44

2020-21 Florida St. Women's Soccer **Combined Statistics** All games

Page 1/1 as of Jul 26, 2021

	Date	Opponent		Score	Att.
*	09/17/2020	Notre Dame	W	5-0	298
*	09/20/2020	Louisville	W	1-0	331
*	10/01/2020	at Virginia Tech	W	4-0	124
*	10/04/2020	at Wake Forest	W	4-0	100
*	10/15/2020	at Pittsburgh	W	4-1	50
*	10/18/2020	at Virginia	W	4-3	188
*	10/29/2020	Duke	W	1-0	284
*	11/01/2020	Clemson	W	2-0	400
	11/10/2020	vs Notre Dame	W	2-0	217
	11/13/2020	vs Duke	W	4-0	277
	11/15/2020	vs North Carolina	W	3-2	320
	05/01/2021	vs Milwaukee	W	3-0	144
	05/05/2021	vs Penn St.	W	3-1	185
	05/09/2021	vs Duke	Tot2	0-0	164
	05/13/2021	vs Virginia	Tot2	0-0	2166
	05/17/2021	vs Santa Clara	Lot2	1-1	5000

Team statistics

	FSU	OPF
SHOT STATISTICS		
Goals-Shot attempts	41-273	8-67
Goals scored per game	2.56	0.5
Shot pct.	.150	.119
Shots on goal-Attempts	118-273	38-67
SOG pct.	.432	.567
Shots/Game	17.1	4.2
Assists	30	5
GOAL BREAKDOWN		
Total Goals	41	8
Penalty	2	2
Unassisted	-	
Overtime	0	0
Goals scored average	2.56	0.5
CORNER KICKS	98	37
Goals off corners	-	3
PENALTY KICKS	2-2	2-2
OFFSIDES	34	27
PENALTIES		
Fouls	141	160
Yellow cards	8	12
Red cards	0	0
ATTENDANCE		
Total	1313	462
Dates/Avg Per Date	4/328	4/116
Neutral Site #/Avg	8/1059	7/4

Record			OV	cia		по	ine		way	146	Wedtial	
All	All Games 13-1-2		2	4-0-0		4-0-0		5-1-2				
Conference			8-0-0			4-0-0		4-0-0		0-0-0		
No	Non-Conference		5-1-2			0-0-0		0-0-0		5-1-2		
								Division to the same				
#	Player	GP	G	Α	PTS	SH	SH%	SOG	SOG%	GWG	PK-ATT	
26	Robbins, Clara	16	6	6	18	40	.150	16	.400	2	0-0	
2	Nighswonger, Jenna	16	51	5	15	47	.106	20	.426	0	0-0	
	Mighswonger, Jenna	10	2	-	17	11/	.100	20	1420		0-0	

#	Player	GP	G	Α	PTS	SH	SH%	SOG	SOG%	GWG	PK-ATT
26	Robbins, Clara	16	6	6	18	40	.150	16	.400	2	0-0
2	Nighswonger, Jenna	16	5	5	15	47	.106	20	.426	0	0-0
13	Nesbeth, Leilanni	16	5	3	13	23	.217	11	.478	3	0-0
6	Howell, Jaelin	16	5	2	12	23	.217	10	.435	3	0-0
10	Brown, Jody	16	5	1	11	16	.313	10	.625	2	0-0
33	Zhao, Yujie	16	3	5	11	25	.120	12	.480	1	0-0
4	Lynch, Kristina	15	4	0	8	21	.190	9	.429	1	0-0
16	Carle, Gabby	16	2	1	5	8	.250	4	.500	0	1-1
20	McFarland, Kristen	15	1	3	5	13	.077	2	.154	1	0-0
25	Madril, Emily	16	2	0	4	7	.286	5	.714	0	1-1
7	Iwai, Ran	16	1	0	2	11	.091	8	.727	0	0-0
15	Zipay, Kaitlyn	11	0	1	1	14	.000	4	.286	0	0-0
8	Flynn, Lauren	15	0	1	1	8	.000	2	.250	0	0-0
17	Berkely, Malia	11	0	1	1	7	.000	1	.143	0	0-0
12	Payne, Heather	11	0	1	1	4	.000	1	.250	0	0-0
21	Mitchell, Gianna	5	0	0	0	3	.000	2	.667	0	0-0
11	Pavlisko, Kirsten	16	0	0	0	2	.000	1	.500	0	0-0
24	Thomas, Makala	3	0	0	0	1	.000	0	.000	0	0-0
5	Bogren, Linn	1	0	0	0	0	.000	0	.000	0	0-0
45	Bollinger, Brooke	1	0	0	0	0	.000	0	.000	0	0-0
1	Roque, Cristina	16	0	0	0	0	.000	0	.000	0	0-0
22	Conarton, Alyssa	4	0	0	0	0	.000	0	.000	0	0-0
Tot	tal	16	41	30	112	273	.150	118	.432	-	2-2
Op	ponents	16	8	5	21	67	.119	38	.567		2-2

##	Goalie	GP	MIN.	GA	GAAVG	SAVES	PCT	W-L-T	SHO/CBO
45	Bollinger, Brooke	1	08:57	0	0.00	0	.000	0-0-0	0/1
1	Roque, Cristina	16	1491:03	8	0.48	27	.771	13-0-3	10/1
TM	TEAM		00:00	0	0.00	4	1.000	0-0-0	0/0
Tot	al	16	1500:00	8	0.48	31	.795	13-1-2	11
Opp	onents	16	1500:00	41	2.46	79	.658	1-13-2	2

Goals by Periods

Team	1st	2nd	OT1	OT2	TOTAL
FSU	15	26	0	0	41
Opponents	3	5	0	0	8

Shots by Periods Team

FSU	107	156	0	8	273
Opponents	33	32	0	0	67
Saves by Periods					

2nd OT1 OT2

2nd OT1 OT2

TOTAL

71

Team

FSU	15	15	0	0	31
Opponents	35	41	0	2	79

1st

Team	1st	2nd	OTI	OT2	TOTAL
FSU	31	59	0	5	98
Opponents	18	19	0	0	37

Fouls by Periods

Team	1st	2nd	OT1	OT2	TOTAL
FSU	69	66	0	2	141
Opponents	70	79	0	4	160



ALL-TIME OPPONENT RECORDS

	ALABAMAO-1
	Home 0-0 • Away 0-1 • Neutral 0-0
	2017 - ALABAMA 1, Florida St. O
	ALABAMA-BIRMINGHAM3-0
	Home 1-0 • Away 2-0 • Neutral 0-0
	1997 - Florida St. 1, UAB O
	2009 - FLORIDA ST. 8, UAB 0 2011 - Florida St. 4, UAB 0
	Edit Fidrida de. 1, drib d
	APPALACHIAN STATE2-0
	Home 1-0 • Away 1-0 • Neutral 0-0
	1996 - FLORIDA ST. 4, Appalachian St. 0 1997 - Florida St. 2, APPALACHIAN ST. 0
	ARIZONA1-0
	Home O-O • Away O-O • Neutral 1-O 2017 - Florida St. 2, Arizona O (NCAA- Stanford, CA)
25	
	ARIZONA STATE2-0
	Home 1-0 • Away 1-0 • Neutral 0-0 2004 - FLORIDA ST. 3, Arizona State 2
	2006 - Florida St. 1, ARIZONA STATE O (ot)
	ARKANSAS2-0
1	Home 1-0 • Away 1-0 • Neutral 0-0 2010 - FLORIDA ST. 1, Arkansas O (ot)
	2012 - Florida St. 1, ARKANSAS O
	AUBURN10-2 Home 6-0 • Away 3-1 • Neutral 1-1
	1995 - Auburn 1, Florida St. O (at Athens, Ga.)
	1998 - FLORIDA ST. 6, Auburn 1
	1999 - Florida St. 4, AUBURN O 2001 - Florida St. 1, Auburn O (NCAA - Clemson, S.C.)
	2002 - FLORIDA ST. 2, Auburn 1 (NCAA)
	2003 - FLORIDA ST. 2, Auburn 1 (NCAA)
	2007 - FLORIDA ST. 3, Auburn O 2008 - Florida St. 3, AUBURN O
Œ	2008 - Florida St. 3, AUBURN 0 (NCAA)
- 22	2010 - AUBURN 3, Florida St. 2 (2ot)
	2013 - FLORIDA ST. 4, Auburn 1
	2015 - FLORIDA ST. 2, Auburn O (NCAA)
	BOSTON COLLEGE14-3-3, 10-3-2
	Home 10-0-1 • Away 3-3-1 • Neutral 1-0-1
	2004 - Florida State O, Boston College O (2ot, NCAA - Gainesville, Fla.) 2005 - FLORIDA ST. 3, Boston College O
	2006 - Florida St. O, BOSTON COLLEGE O (2ot)
	2007 - FLORIDA ST. 1, Boston College O
	2007 - Florida St. 1, Boston College O (ACC - Lake Buena Vista, Fla.) 2008 - Florida St. 1, BOSTON COLLEGE O
	2008 - FLORIDA ST. 1, Boston College O (NCAA)
	2009 - FLORIDA ST. 3, Boston College 2
	2010 - Florida St. 1, BOSTON COLLEGE O 2011 - FLORIDA ST. 1, Boston College O
	2012 - BOSTON COLLEGE 3, Florida St. 2
	2012 - FLORIDA ST. 4, Boston College O (ACC 1st Rd)
	2013 - FLORIDA ST. 4, Boston College 3
	2013 - FLORIDA ST. 4, Boston College O (NCAA) 2014 - Florida St. 2, BOSTON COLLEGE O
	2015 - FLORIDA ST. 2, Boston College 2 (20t)
	2016 - BOSTON COLLEGE 2, Florida St. 1
	2017 - FLORIDA ST. 3, Boston College 0 2018 - BOSTON COLLEGE 2, Florida St. 1
	2019 - FLORIDA ST. 5, Boston College 4
	BROWN1-0 Home 1-0 • Away 0-0 • Neutral 0-0
	2019 - FLORIDA ST. 2, Brown O (NCAA)
	CALIFORNIA3-0
	Home 3-0 • Away 0-0 • Neutral 0-0 2005 - FLORIDA ST. 2, California 1 (NCAA)
	2006 - FLORIDA ST. 3, California 1 (NCAA)
	2009 - FLORIDA ST. 3, California O (NCAA)

2009 - FLORIDA ST. 3, California O (NCAA)

	UCLA1-4 Home 1-1 • Away 0-1 • Neutral 0-2	c
	2005 - UCLA 4, Florida St. O (NCAA - College Station, Texas)	H 2
	2013 - UCLA 1, Florida St. O (ot, NCAA - Cary, N.C.) 2018 - FLORIDA ST. 4, UCLA 1	2
	2019 - UCLA 2, Florida St. 1 2019 - UCLA 4, FLORIDA ST. O (NCAA - Tallahassee)	5
	CAL STATE FULLERTON1-0	5
	Home 1-0 • Away 0-0 • Neutral 0-0	
	2012 - FLORIDA ST. 2, Cal State Fullerton 1	D BH
	CAL STATE NORTHRIDGE1-0 Home 0-0 • Away 0-0 • Neutral 1-0	2
	2007 - Florida St. 6, Cal St. Northridge 1 (at Portland, Ore.)	D
	UCF12-3-1	H 1
Ļ	Home 8-1 • Away 4-2-1 • Neutral 0-0 1998 - UCF 1, Florida St. 0	$\frac{1}{1}$
100	2000 - FLORIDA ST. 3, UCF 1 2001 - Florida St. 5, UCF 0	ī 1
1	2002 - FLORIDA ST. 3, UCF 1	2
	2003 - Florida St. 3, UCF 0 2004 - UCF 3, FLORIDA ST. 2	2 2 2
ľ	2005 - Florida St. 3, UCF 0 2006 - FLORIDA ST. 2, UCF 0	2
	2007 - Florida St. 3, UCF 3 (2ot)	2
	2008 - FLORIDA ST. 5, UCF 0 2009 - UCF 1, Florida St. 0 (2ot)	2
	2010 - FLORIDA ST. 3, UCF 1 2012 - Florida St. 1, UCF 0	2
	2013 - FLORIDA ST. 1, UCF (0 (ot) 2014 - FLORIDA ST. 1, UCF (0 (NCAA)	2
	2015 - FLORIDA ST. 4, UCF 0	5
	THE CITADEL1-0	2
	Home 1-0 · Away 0-0 · Neutral 0-0 2005 · FLORIDA ST. 5, Citadel 0	2
		2
	CLEMSON19-8-4, 15-6-3 Home 10-3-1 • Away 7-5-2 • Neutral 2-0-1	5
	1995 - CLEMSON 6, Florida St. 0 1996 - FLORIDA ST. 1, Clemson 0	2
	1997 - CLEMSON 2, Florida St. 1 1998 - Clemson 2, FLORIDA ST. 0	2 2 2
	1999 - CLEMSON 4, Florida St. O	
	2000 - Clemson 3, FLORIDA ST. 2 2000 - CLEMSON 2, Florida St. 0 (NCAA)	5 2
	2001 - Florida St. 3, CLEMSON 2 2001 - CLEMSON 1, Florida St. 0 (NCAA)	2
	2002 - FLORIDA ST. 4, Clemson 3 (ot) 2003 - Florida St. 1, CLEMSON 0	E H
	2 004 - FLORIDA ST. 2, Clemson 1	1
	2004 - Clemson 2, Florida St. 2 (2ot ACC - Cary, N.C.) 2005 - Florida St. 3, CLEMSON 0	Е
	2005 - Florida St. 4, Clemson O (ACC - Cary, N.C.) 2006 - FLORIDA ST. O, Clemson O (2ot)	H 1
	2006 - FLORIDA ST. 2, Clemson 1 (NCAA)	
	2007 - Florida St. 2, CLEMSON 0 2008 - FLORIDA ST. 4, Clemson 0	E H
	2009 - Florida St. 5, CLEMSON 1 2010 - FLORIDA ST. 3, Clemson 0	2
	2011 - Florida St. 6, CLEMSON 2 2012 - FLORIDA ST. 7, Clemson 0	F
	2013 - Florida St. 1, CLEMSON 1 (2ot)	1
	2015 - FLORIDA ST. 3, Clemson 1 2016 - Florida St. 1, Clemson O (ACC - Charleston, S.C.)	1 1
	2017 - Florida St. 2, CLEMSON 2 (2ot) 2018 - Clemson 1, FLORIDA ST. 0	1 1
	2019 - Florida St. 2, CLEMSON 1	2
	2019 - FLORIDA ST. 2, Clemson 1 (ACC 1st Rd) 2020 - FLORIDA ST. 2, Clemson 0	2 2 2
	COLLEGE OF CHARLESTON1-0	
	Home 1-0 • Away 0-0 • Neutral 0-0 2012 - FLORIDA ST. 4, College of Charleston 0	2 2 2
		2
	COLORADO2-0	2

CONNECTICUT Home 1-0 · Away 1-1 · Neutral 1-1 2002 - CONNECTICUT 1, Florida St. 0 (NCAA - at 2007 - FLORIDA ST. 3, Connecticut 2 (2ct) (NC 2008 - Florida St. 3, Connecticut 0 (at Universit 2014 - Florida St. 3, Connecticut 0 (at Universit 2014 - Florida St. 3, CONNECTICUT 2 2016 - FLORIDA ST. 5, Dartmouth 0 (NCAA) DARTMOUTH Home 1-0 · Away 0-0 · Neutral 0-0 2003 - FLORIDA ST. 5, Dartmouth 0 (NCAA) E.J. DUKE DUKE DUKE 16-1 1995 - DUKE 3, Florida ST. 0 1996 - DUKE 3, Florida ST. 0 1997 - DUKE 3, Florida ST. 0 1997 - DUKE 3, Florida ST. 1 2000 - FLORIDA ST. 3, DUKE 2 (ot) 2003 - FLORIDA ST. 3, DUKE 2 (ot) 2004 - DUKE 2, Florida ST. 0 2005 - FLORIDA ST. 3, DUKE 1 (2ct) 2005 - FLORIDA ST. 3, DUKE 1 (2ct) 2006 - Florida ST. 2, DUKE 1 (2ct) 2007 - Florida ST. 2, DUKE 1 (2ct) 2008 - Florida ST. 2, DUKE 0 (ACC - Cary, N.C.) 2007 - Florida ST. 2, DUKE 0 (2ct) 2009 - Florida ST. 2, DUKE 0 (2ct) 2009 - Florida ST. 3, DUKE 1 2011 - DUKE 2, Florida ST. 1 2012 - FLORIDA ST. 3, DUKE 0 2013 - FLORIDA ST. 1, DUKE 0 (2ct) 2015 - Florida ST. 2, DUKE 0 2016 - FLORIDA ST. 1, DUKE 0 2016 - FLORIDA ST. 1, DUKE 0 2016 - FLORIDA ST. 1, DUKE 0 (2ct) 2017 - DUKE 2, Florida ST. 0 (NCAA - Cary N.C.) 2016 - FLORIDA ST. 1, DUKE 0 (2ct) 2017 - Florida ST. 0 DUKE 0 (2ct) 2019 - FLORIDA ST. 1, DUKE 0 2015 - Florida ST. 0 DUKE 1 (2ct) 2015 - Florida ST. 0 DUKE 0 (2ct) 2016 - Florida ST. 0 DUKE 0 (2ct) 2017 - Florida ST. 0 DUKE 0 (2ct) 2018 - Florida ST. 0 DUKE 0 (2ct) 2019 - FLORIDA ST. 1, DUKE 0 2010 - FLORIDA ST. 1, DUKE 0 2010 - FLORIDA ST. 1,	4-2
Home 1-0 • Away 1-1 • Neutral 1-1 2002 • CONNECTICUT Florida St. 0 (NCAA - at 2007 • FLORIDA ST. 3, Connecticut 2 (20t) (NC 2008 • Florida St. 3, Connecticut 2 (20t) (NC 2008 • Florida St. 3, Connecticut 0 (at Universit 2014 • Florida St. 3, Connecticut 0 2016 • FLORIDA ST. 3, Connecticut 0 DARTMOUTH Home 1-0 • Away 0-0 • Neutral 0-0 2003 • FLORIDA ST. 5, Dartmouth 0 (NCAA) e.] DUKE	Y
2002 - CONNECTICUT 1, Florida St. 0 (NCAA) 2003 - Connecticut 2, Florida St. 0 (NCAA) 2007 - FLORIDA ST. 3, Connecticut 0 (2ct) (NC 2008 - Florida St. 3, CONNECTICUT 2 (2ct) (NC 2008 - Florida St. 3, CONNECTICUT 2 (2ct) (NC 2008 - Florida St. 3, CONNECTICUT 2 (2ct) (NC 2008 - FLORIDA ST. 3, Connecticut 0 (2ct) (NCAA) (NCAA) (2ct) (NCAA) (NCAA) (2ct) (NCAA) (NC	Cary N.C.)
2003 - Connecticut 2, Florida St. 0 (NCAA - at 2007 - Florida St. 3, Connecticut 2 (20t) (NC 2008 - Florida St. 3, Connecticut 0 (at Universit 2014 - Florida St. 3, CONNECTICUT 2 2016 - FLORIDA ST. 5, Dartmouth 0 (NCAA) 2003 - FLORIDA ST. 5, Dartmouth 0 (NCAA) 2004 - FLORIDA ST. 6, Dartmouth 0 (NCAA) 2004 - FLORIDA ST. 6, Dartmouth 0 (NCAA) 2005 - FLORIDA ST. 6, Dartmouth 0 (NCAA) 2006 - FLORIDA ST. 3, Duke 2 2009 - FLORIDA ST. 3, Duke 1 (20t) 2008 - FLORIDA ST. 4, Duke 1 (20t) 2008 - FLORIDA ST. 5, Duke 2 2009 - Florida St. 2, Duke 0 (ACC - Cary, N.C.) 2007 - Florida St. 2, Duke 0 (ACC - Cary, N.C.) 2007 - Florida St. 2, Duke 0 (ACC - Cary, N.C.) 2009 - Florida St. 2, Duke 0 (ACC - Cary, N.C.) 2010 - FLORIDA ST. 3, Duke 1 (20t) 2009 - Florida St. 2, Duke 0 (ACC - Cary, N.C.) 2010 - FLORIDA ST. 3, Duke 0 (ACC Lat Rd) 2014 - FLORIDA ST. 1, Duke 0 (ACC Lat Rd) 2014 - FLORIDA ST. 1, Duke 0 (ACC Lat Rd) 2015 - FLORIDA ST. 1, Duke 0 (ACC Lat Rd) 2015 - FLORIDA ST. 1, Duke 0 (ACC Lat Rd) 2016 - FLORIDA ST. 1, Duke 0 (ACC Lat Rd) 2017 - DUKE 2, Florida St. 0 (NCAA - Cary N.C.) 2016 - FLORIDA ST. 1, Duke 0 (ACC Lat Rd) 2017 - DUKE 2, Florida St. 0 (NCAA - Cary N.C.) 2016 - FLORIDA ST. 1, Duke 0 (ACC Lat Rd) 2017 - DUKE 2, Florida St. 0 (ACC Lat Rd) 2019 - FLORIDA ST. 1, Duke 0 (ACC Lat Rd) 2019 - FLORIDA ST. 1, Duke 0 (ACC Lat Rd) 2019 - FLORIDA ST. 1, Duke 0 (ACC Lat Rd) 2015 - FLORIDA ST. 1, FLORIDA ST. 0 1996 - FLORIDA ST. 1, EAST CAROLINA D 1996 - FLORIDA ST. 1, FLORIDA ST. 0 1997 - FLORIDA ST. 0 1998 - FLORIDA ST. 0 1998 - FLORIDA ST. 0 1999 - FLORIDA ST. 0 1999 - FLORIDA ST. 0 1999 - FLORIDA ST. 0 19	Cary N.C.)
2008 - Florida St. 3, Connecticut 0 (at Universit 2014 - Florida St. 3, CONNECTICUT 2 (2016 - FLORIDA ST. 3, Connecticut 0 (2016 - FLORIDA ST. 3, Connecticut 0 (2016 - FLORIDA ST. 3, Connecticut 0 (2013 - FLORIDA ST. 3, Connecticut 0 (2003 - FLORIDA ST. 5, Dartmouth 0 (NCAA) (2016 - FLORIDA ST. 5, Dartmouth 0 (NCAA) (2016 - FLORIDA ST. 1) (2016 - FLORIDA ST. 1) (2016 - FLORIDA ST. 1) (2017 - FLORIDA ST. 3, Duke 2) (2017 - FLORIDA ST. 3, Duke 3) (2017 - FLORIDA ST. 3, Duke 4) (2017 - FLORIDA ST. 3, Duke 4) (2017 - FLORIDA ST. 4, DUKE 1) (2018 - FLORIDA ST. 5, Duke 2) (2009 - FLORIDA ST. 5, Duke 3) (2017 - FLORIDA ST. 7, Duke 4) (2017 - FLORIDA ST. 7, Duke 6) (2017 - FLORIDA ST. 7, Duke 6) (2017 - FLORIDA ST. 7, Duke 6) (2017 - FLORIDA ST. 7, Duke 7) (2016 - FLORIDA ST. 7, Duke 1) (2017 - DUKE 2, Florida St. 1) (2018 - FLORIDA ST. 7, Duke 2) (2018 - FLORIDA ST. 7, Duke 3) (2018 - FLORIDA ST. 7, Elorida St. 1) (2018 - FLORIDA ST. 7, FLORIDA ST. 0) (2018 - FLORIDA ST. 7, FLORIDA ST. 0) (2018 - FLORIDA ST. 2, FLORIDA ST. 0) (2018 - FLORIDA ST. 2, FLORIDA ST. 0)	Cary, N.C.J
2014 - FIORIDA ST. 3, CONNECTICUT 2 2016 - FLORIDA ST. 3, CONNECTICUT 2 2016 - FLORIDA ST. 3, CONNECTICUT 2 2016 - FLORIDA ST. 5, Dartmouth D (NCAA) 10 2003 - FLORIDA ST. 5, Dartmouth D (NCAA) e.) DUKE	
DARTMOUTH Home 1-0 · Away 0-0 · Neutral 0-0 2003 - FLORIDA ST. 5, Dartmouth 0 (NCAA) e.) DUKE 1995 - Duke 3, FLORIDA ST. 0 1996 - DUKE 3, FLORIDA ST. 0 1996 - DUKE 3, FLORIDA ST. 0 1997 - Duke 3, FLORIDA ST. 0 1998 - DUKE 3, FLORIDA ST. 0 1999 - Duke 3, FLORIDA ST. 0 1999 - Duke 3, FLORIDA ST. 0 1999 - Duke 3, FLORIDA ST. 1 2000 - DUKE 3, Florida St. 0 (2 ot) 1999 - Duke 3, FLORIDA ST. 1 2000 - DUKE 3, Florida St. 2 2001 - FLORIDA ST. 3, Duke 2 (ot) 2002 - DUKE 1, Florida St. 1 (2 ot) 2003 - FLORIDA ST. 3, Duke 0 2004 - DUKE 2, Florida St. 0 2005 - FLORIDA ST. 2, Duke 1 (2ot) 2006 - FLORIDA ST. 2, Duke 1 (2ot) 2007 - Florida St. 1, DUKE 1 (2ot) 2008 - FLORIDA ST. 2, Duke 0 (ACC - Cary, N.C.) 2007 - Florida St. 2, Duke 0 (ACC - Cary, N.C.) 2009 - Florida St. 2, Duke 0 (ACC - Cary, N.C.) 2010 - FLORIDA ST. 3, Duke 1 2011 - DUKE 2, Florida St. 1 2011 - DUKE 2, Florida St. 1 2012 - FLORIDA ST. 2, DUKE 0 2013 - FLORIDA ST. 2, DUKE 0 2013 - FLORIDA ST. 2, DUKE 0 2015 - FLORIDA ST. 2, DUKE 0 2015 - FLORIDA ST. 2, DUKE 0 2015 - FLORIDA ST. 2, DUKE 0 2016 - FLORIDA ST. 1, DUKE 0 2015 - FLORIDA ST. 1, DUKE 0 2016 - FLORIDA ST. 1, DUKE 0 2016 - FLORIDA ST. 1, DUKE 0 2017 - DUKE 2, Florida St. 0 2018 - Florida St. 0, DUKE 1 (ACC 1st Rd) 2017 - DUKE 2, Florida St. 0 2018 - Florida St. 1, DUKE 0 (ACC 1st Rd) 2019 - FLORIDA ST. 1, DUKE 0 2010 - FLORIDA ST. 2, FLORIDA ST. 0 1998 - FLORIDA ST. 3, FLORIDA ST. 0 1999 - FLORIDA ST. 2, FLORID	y Park, Pa.J
Home 1-0 · Away 0-0 · Neutral 0-0 2003 - FLORIDA ST. 5, Dartmouth 0 (NCAA) e.) DUKE	
Home 1-0 · Away 0-0 · Neutral 0-0 2003 - FLORIDA ST. 5, Dartmouth 0 (NCAA) e.) DUKE	10
E. DUKE	1-0
Home 11-3 • Away 2-6-6 • Neutral 3-1-1 1995 - Duke 2, FLORIDA ST. 0 1996 - DUKE 3, FLORIDA ST. 2 (ot) 1998 - DUKE 0, Florida St. 0 (2 ot) 1999 - DUKE 3, FLORIDA ST. 1 2000 - DUKE 3, Florida St. 2 2001 - FLORIDA ST. 3, Duke 2 (ot) 2003 - FLORIDA ST. 3, Duke 0 2004 - DUKE 2, Florida St. 0 2005 - FLORIDA ST. 3, Duke 0 2004 - DUKE 2, Florida St. 1 2006 - DUKE 3, Florida St. 1 2006 - FLORIDA ST. 2, Duke 0 (ACC - Cary, N.C.) 2007 - Florida St. 2, Duke 0 (ACC - Cary, N.C.) 2009 - Florida St. 1, DUKE 1 (2ot) 2009 - Florida St. 2, Duke 0 (ACC - Cary, N.C.) 2009 - Florida St. 2, Duke 0 (ACC - Cary, N.C.) 2010 - FLORIDA ST. 3, Duke 1 2011 - DUKE 2, Florida St. 1 2012 - FLORIDA ST. 3, Duke 1 2013 - Florida St. 2, DUKE 0 2013 - Florida St. 2, DUKE 0 2014 - FLORIDA ST. 2, DUKE 0 2015 - Florida St. 2, DUKE 0 2015 - Florida St. 2, DUKE 0 2016 - Florida St. 1, DUKE 1 2017 - DUKE 2, Florida St. 0 2016 - Florida St. 1, DUKE 1 2017 - DUKE 2, Florida St. 0 2016 - Florida St. 1, DUKE 0 (ACC 1st Rd) 2017 - DUKE 2, Florida St. 0 2018 - Florida St. 1, DUKE 0 (ACC 1st Rd) 2019 - FLORIDA ST. 1, Duke 0 2020 - Florida St. 1, DUKE 0 (ACC 1st Rd) 2019 - FLORIDA ST. 1, DUKE 0 2019 - Florida St. 1, DUKE 0 (ACC 2nd Rd) 2020 - Florida St. 1, DUKE 0 (ACC 2nd Rd) 2020 - Florida St. 1, DUKE 0 (ACC 2nd Rd) 2020 - Florida St. 1, EAST CAROLINA 0 EAST CAROLINA Home 0-0 • Away 1-0 • Neutral 0-0 1996 - Florida St. 1, EAST CAROLINA 0 ELON COLLEGE Home 1-0 • Away 0-0 • Neutral 0-0 1997 - FLORIDA ST. 3, Evansville 0 (NCAA) FLORIDA Home 6-6 • Away 7-7 • Neutral 0-0 1995 - FLORIDA ST. 3, Florida St. 0 1998 - Florida St. 9, Florida St. 0 1999 - FLORIDA ST. 3, Florida St. 0 1999 - FLORIDA ST. 3, Florida St. 0 1993 - FLORIDA ST. 3, Florida St. 0 1993 - FLORIDA ST. 2, Florida St. 0 1993 - FLORIDA ST. 2, Florida St. 0 1993 - FLORIDA ST. 2, Florida St. 0 1994 - Florida St. 2, FLORIDA ST. 0 1995 - Florida St. 2, FLORIDA ST. 0 1995 - Florida St. 2, FLORIDA ST. 0 1996 - Florid	
Home 11-3 • Away 2-6-6 • Neutral 3-1-1 1995 - Duke 2, FLORIDA ST. 0 1996 - DUKE 3, FLORIDA ST. 2 (ot) 1998 - DUKE 0, Florida St. 0 (2 ot) 1999 - DUKE 3, FLORIDA ST. 1 2000 - DUKE 3, Florida St. 2 2001 - FLORIDA ST. 3, Duke 2 (ot) 2003 - FLORIDA ST. 3, Duke 0 2004 - DUKE 2, Florida St. 0 2005 - FLORIDA ST. 3, Duke 0 2004 - DUKE 2, Florida St. 1 2006 - DUKE 3, Florida St. 1 2006 - FLORIDA ST. 2, Duke 0 (ACC - Cary, N.C.) 2007 - Florida St. 2, Duke 0 (ACC - Cary, N.C.) 2009 - Florida St. 1, DUKE 1 (2ot) 2009 - Florida St. 2, Duke 0 (ACC - Cary, N.C.) 2009 - Florida St. 2, Duke 0 (ACC - Cary, N.C.) 2010 - FLORIDA ST. 3, Duke 1 2011 - DUKE 2, Florida St. 1 2012 - FLORIDA ST. 3, Duke 1 2013 - Florida St. 2, DUKE 0 2013 - Florida St. 2, DUKE 0 2014 - FLORIDA ST. 2, DUKE 0 2015 - Florida St. 2, DUKE 0 2015 - Florida St. 2, DUKE 0 2016 - Florida St. 1, DUKE 1 2017 - DUKE 2, Florida St. 0 2016 - Florida St. 1, DUKE 1 2017 - DUKE 2, Florida St. 0 2016 - Florida St. 1, DUKE 0 (ACC 1st Rd) 2017 - DUKE 2, Florida St. 0 2018 - Florida St. 1, DUKE 0 (ACC 1st Rd) 2019 - FLORIDA ST. 1, Duke 0 2020 - Florida St. 1, DUKE 0 (ACC 1st Rd) 2019 - FLORIDA ST. 1, DUKE 0 2019 - Florida St. 1, DUKE 0 (ACC 2nd Rd) 2020 - Florida St. 1, DUKE 0 (ACC 2nd Rd) 2020 - Florida St. 1, DUKE 0 (ACC 2nd Rd) 2020 - Florida St. 1, EAST CAROLINA 0 EAST CAROLINA Home 0-0 • Away 1-0 • Neutral 0-0 1996 - Florida St. 1, EAST CAROLINA 0 ELON COLLEGE Home 1-0 • Away 0-0 • Neutral 0-0 1997 - FLORIDA ST. 3, Evansville 0 (NCAA) FLORIDA Home 6-6 • Away 7-7 • Neutral 0-0 1995 - FLORIDA ST. 3, Florida St. 0 1998 - Florida St. 9, Florida St. 0 1999 - FLORIDA ST. 3, Florida St. 0 1999 - FLORIDA ST. 3, Florida St. 0 1993 - FLORIDA ST. 3, Florida St. 0 1993 - FLORIDA ST. 2, Florida St. 0 1993 - FLORIDA ST. 2, Florida St. 0 1993 - FLORIDA ST. 2, Florida St. 0 1994 - Florida St. 2, FLORIDA ST. 0 1995 - Florida St. 2, FLORIDA ST. 0 1995 - Florida St. 2, FLORIDA ST. 0 1996 - Florid	10.7 11.0.6
3-1 1995 - Duke 2, FLORIDA ST. 0 1996 - DUKE 3, Florida St. 0 1997 - Duke 3, FLORIDA ST. 2 (ot) 1998 - DUKE 0, Florida St. 0 (2 ot) 1999 - Duke 3, FLORIDA ST. 1 2000 - DUKE 3, FLORIDA ST. 1 2000 - DUKE 3, Florida St. 2 2001 - FLORIDA ST. 3, Duke 2 (ot) 2003 - FLORIDA ST. 3, Duke 2 (ot) 2003 - FLORIDA ST. 3, Duke 0 2004 - DUKE 2, Florida St. 1 (2 ot) 2005 - FLORIDA ST. 2, Duke 1 (2ot) 2006 - DUKE 3, Florida St. 1 2006 - Florida St. 2, Duke 1 (2ot) 2007 - Florida St. 1, DUKE 1 (2ot) 2008 - FLORIDA ST. 5, Duke 2 2009 - Florida St. 1, DUKE 0 (2ot) 2009 - Florida St. 2, Duke 0 (ACC - Cary, N.C.) 2010 - FLORIDA ST. 3, Duke 0 2013 - FLORIDA ST. 3, Duke 1 2011 - DUKE 2, Florida St. 1 2012 - FLORIDA ST. 2, DUKE 0 2013 - Florida St. 2, DUKE 0 2013 - Florida St. 2, DUKE 1 2013 - FLORIDA ST. 2, DUKE 0 2014 - FLORIDA ST. 2, DUKE 0 2015 - Florida St. 0, DUKE 0 (2 ot) 2014 - FLORIDA ST. 2, DUKE 0 2015 - Florida St. 0, DUKE 0 (2 ot) 2016 - Florida St. 0, DUKE 0 (2 ot) 2016 - Florida St. 1, DUKE 1 (ACC 1st Rd) 2017 - DUKE 2, Florida St. 0 2018 - Florida St. 1, DUKE 1 (ACC 1st Rd) 2019 - FLORIDA ST. 1, DUKE 0 (ACC 2nd Rd) 2020 - Florida St. 1, DUKE 0 (ACC 2nd Rd) 2020 - Florida State 4, Duke 0 (ACC 2nd Rd) 2020 - Florida State 0, Duke 0 (5-3) (NCAA OF) EAST CAROLINA Home 0-0 • Away 1-0 • Neutral 0-0 1996 - Florida St. 1, EAST CAROLINA 0 ELON COLLEGE Home 1-0 • Away 0-0 • Neutral 0-0 1997 - FLORIDA ST. 3, Elon 0 EVANSVILLE Home 1-0 • Away 7-7 • Neutral 0-0 1997 - FLORIDA ST. 3, Elorida St. 0 1998 - Florida St. 3, FLORIDA ST. 0 1999 - FLORIDA ST. 3, Florida St. 0 1999 - FLORIDA ST. 3, Florida St. 0 1998 - Florida St. 2, FLORIDA ST. 0 1999 - FLORIDA ST. 3, Florida St. 0 1993 - FLORIDA ST. 3, Florida St. 0 1993 - FLORIDA ST. 4, Florida St. 0 1993 - FLORIDA ST. 5, Florida St. 0 1993 - FLORIDA ST. 5, Florida St. 0 1993 - FLORIDA ST. 5, Florida St. 0 1993 - FLORIDA ST. 6, Florida St. 0 1993 - Florida ST. 2, Florida ST. 0 19	10-7, 11-9-6
1997 - Duke 3, FLORIDA ST. 2 (ot) 1998 - DUKE 0, Florida St. 0 (2 ot) 1999 - Duke 3, FLORIDA ST. 1 2000 - DUKE 3, Florida St. 2 2001 - FLORIDA ST. 3, Duke 2 (ot) 2002 - DUKE 1, Florida St. 1 (2 ot) 2003 - FLORIDA ST. 3, Duke 0 2004 - DUKE 2, Florida St. 0 2005 - FLORIDA ST. 2, Duke 1 (2ot) 2006 - DUKE 3, Florida St. 1 2006 - Florida St. 2, Duke 1 (2ot) 2007 - Florida St. 2, Duke 1 (2ot) 2008 - FLORIDA ST. 5, Duke 2 2009 - Florida St. 1, DUKE 1 (2ot) 2009 - Florida St. 0, DUKE 0 (2ot) 2009 - Florida St. 2, Duke 0 (ACC - Cary, N.C.) 2010 - FLORIDA ST. 3, Duke 1 2011 - DUKE 2, Florida St. 1 2012 - FLORIDA ST. 3, Duke 1 2013 - FLORIDA ST. 2, DUKE 0 2013 - Florida St. 2, DUKE 1 2013 - FLORIDA ST. 2, DUKE 0 2014 - FLORIDA ST. 2, DUKE 0 2015 - Florida St. 0, DUKE 0 (2 ot) 2015 - Duke 2, Florida St. 0 (NCAA - Cary N.C) 2016 - FLORIDA ST. 1, DUKE 0 2016 - FLORIDA ST. 1, DUKE 0 2016 - FLORIDA ST. 1, DUKE 0 2017 - DUKE 2, Florida St. 0 2018 - Florida St. 1, DUKE 1 (ACC 1st Rd) 2017 - DUKE 2, Florida St. 0 2018 - Florida St. 1, DUKE 0 (ACC 2nd Rd) 2019 - FLORIDA ST. 1, Duke 0 2020 - Florida St. 1, DUKE 0 2020 - Florida State 4, Duke 0 (ACC 2nd Rd) 2020 - Florida State 4, Duke 0 (ACC 2nd Rd) 2020 - Florida State 0, Duke 0 (5-3) (NCAA QF EAST CAROLINA	311 THE
1998 - DUKE O, Florida St. O (2 ot) 1999 - Duke 3, FLORIDA ST. 1 2000 - DUKE 3, Florida St. 2 2001 - FLORIDA ST. 3, Duke 2 (ot) 2002 - DUKE 1, Florida St. 1 (2 ot) 2003 - FLORIDA ST. 3, Duke 0 2004 - DUKE 2, Florida St. 0 2005 - FLORIDA ST. 2, Duke 0 2006 - DUKE 3, Florida St. 1 2006 - Florida St. 2, Duke 0 (ACC - Cary, N.C.) 2007 - Florida St. 1, DUKE 1 (2ot) 2008 - FLORIDA ST. 5, Duke 0 2009 - Florida St. 0, DUKE 0 (2ot) 2009 - Florida St. 2, Duke 0 (ACC - Cary, N.C.) 2010 - FLORIDA ST. 3, Duke 1 2011 - DUKE 2, Florida St. 1 2012 - FLORIDA ST. 3, Duke 1 2013 - FLORIDA ST. 3, Duke 1 2013 - FLORIDA ST. 2, DUKE 0 2013 - FLORIDA ST. 2, DUKE 0 2013 - FLORIDA ST. 2, DUKE 0 2015 - Florida St. 0, DUKE 0 (2 ot) 2015 - Duke 2, Florida St. 0 (NCAA - Cary N.C.) 2016 - FLORIDA ST. 1, DUKE 0 2016 - Florida St. 1, DUKE 1 (ACC 1st Rd) 2017 - DUKE 2, Florida St. 0 2018 - Florida St. 1, DUKE 0 2018 - Florida St. 1, DUKE 0 (ACC 1st Rd) 2017 - DUKE 2, Florida St. 0 2018 - Florida St. 1, DUKE 0 (ACC 2nd Rd) 2019 - FLORIDA ST. 1, Duke 0 2020 - FLORIDA ST. 1, Duke 0 2020 - Florida St. 1, DUKE 0 (ACC 2nd Rd) 2019 - Florida St. 1, DUKE 0 (ACC 2nd Rd) 2020 - Florida State 4, Duke 0 (ACC 2nd Rd) 2020 - Florida State 4, Duke 0 (ACC 2nd Rd) 2020 - Florida State 0, Duke 0 (5-3) (NCAA QF EAST CAROLINA Home 0-0 - Away 1-0 - Neutral 0-0 1996 - Florida St. 1, EAST CAROLINA 0 ELON COLLEGE Home 1-0 - Away 0-0 - Neutral 0-0 1997 - FLORIDA ST. 3, Elon 0 EVANSVILLE Home 1-0 - Away 0-0 - Neutral 0-0 1997 - FLORIDA ST. 3, Elon 0 1998 - Florida 2, FLORIDA ST. 0 1998 - Florida 3, FLORIDA ST. 0 1999 - FLORIDA ST. 3, Florida 2 2000 - FLORIDA ST. 3, Florida 1 2000 - FLORIDA ST. 2, Florida St. 0 2003 - FLORIDA ST. 2, Florida St. 0 2003 - FLORIDA ST. 2, Florida St. 0 2003 - FLORIDA ST. 2, Florida St. 0 2004 - Florida St. 2, FLORIDA ST. 1	The state of
2000 - DUKE 3, Florida St. 2 2001 - FLORIDA ST. 3, Duke 2 (ot) 2002 - DUKE 1, Florida St. 1 (2 ot) 2003 - FLORIDA ST. 3, Duke 0 2004 - DUKE 2, Florida St. 0 2005 - FLORIDA ST. 2, Duke 1 (2ot) 2006 - DUKE 3, Florida St. 1 2006 - Florida St. 2, Duke 0 (ACC - Cary, N.C.) 2007 - Florida St. 1, DUKE 1 (2ot) 2008 - FLORIDA ST. 5, Duke 2 2009 - Florida St. 1, DUKE 0 (2ot) 2008 - FLORIDA ST. 5, Duke 0 (ACC - Cary, N.C.) 2009 - Florida St. 2, Duke 0 (ACC - Cary, N.C.) 2010 - FLORIDA ST. 3, Duke 1 2011 - DUKE 2, Florida St. 1 2012 - FLORIDA ST. 1, Duke 0 2013 - Florida St. 2, Duke 0 (ACC 1st Rd) 2014 - FLORIDA ST. 2, Duke 0 (ACC 1st Rd) 2014 - FLORIDA ST. 2, Duke 0 (ACC 1st Rd) 2014 - FLORIDA ST. 2, DUKE 0 2015 - Duke 2, Florida St. 0, (NCAA - Cary N.C.) 2016 - FLORIDA ST. 1, DUKE 0 2017 - DUKE 2, Florida St. 0 2018 - Florida St. 1, DUKE 1 (ACC 1st Rd) 2017 - DUKE 2, Florida St. 0 2018 - Florida St. 1, DUKE 0 (ACC 2nd Rd) 2019 - FLORIDA ST. 1, Duke 0 2020 - FLORIDA ST. 1, Duke 0 2020 - Florida State 4, Duke 0 (ACC 2nd Rd) 2020 - Florida State 4, Duke 0 (5-3) (NCAA QF EAST CAROLINA Home 0-0 - Away 1-0 - Neutral 0-0 1996 - Florida St. 1, EAST CAROLINA 0 ELON COLLEGE Home 1-0 - Away 0-0 - Neutral 0-0 1997 - FLORIDA ST. 3, Elon 0 EVANSVILLE Home 1-0 - Away 0-0 - Neutral 0-0 1995 - FLORIDA ST. 3, Elon 0 1999 - FLORIDA ST. 3, Elon 0 1999 - FLORIDA ST. 3, Florida St. 0 1999 - FLORIDA ST. 2, Florida St. 0 1999 - FLORIDA ST. 2, Florida St. 0 2003 - Florida St. 2, FLORIDA ST. 0 2003 - Florida St. 2, FLORIDA ST. 0 2004 - Florida St. 2, FLORIDA ST. 0 2007 - FLORIDA ST. 2, Florida St. 0 2009 - Florida St. 2, FLORIDA ST. 1	
2001 - FLORIDA ST. 3, Duke 2 (ot) 2002 - DUKE 1, Florida St. 1 (2 ot) 2003 - FLORIDA ST. 3, Duke 0 2004 - DUKE 2, Florida St. 0 2005 - FLORIDA ST. 2, Duke 1 (2ot) 2006 - DUKE 3, Florida St. 1 2006 - Florida St. 2, Duke 0 (ACC - Cary, N.C.) 2007 - Florida St. 2, Duke 0 (ACC - Cary, N.C.) 2007 - Florida St. 1, DUKE 1 (2ot) 2008 - FLORIDA ST. 5, Duke 2 2009 - Florida St. 0, DUKE 0 (2ot) 2009 - Florida St. 2, Duke 0 (ACC - Cary, N.C.) 2010 - FLORIDA ST. 3, Duke 1 2011 - DUKE 2, Florida St. 1 2012 - FLORIDA ST. 3, Duke 1 2013 - FLORIDA ST. 1, Duke 0 2013 - Florida St. 2, DUKE 1 2013 - FLORIDA ST. 2, DUKE 0 2014 - FLORIDA ST. 2, DUKE 0 2015 - Florida St. 0, DUKE 0 (2 ot) 2015 - Duke 2, Florida St. 0 (NCAA - Cary N.C) 2016 - FLORIDA ST. 1, Duke 0 2016 - FLORIDA ST. 1, DUKE 0 (ACC 1st Rd) 2017 - DUKE 2, Florida St. 0 2018 - Florida St. 1, DUKE 1 (ACC 1st Rd) 2019 - FLORIDA ST. 1, Duke 0 2010 - FLORIDA ST. 1, Duke 0 2020 - Florida St. 1, DUKE 0 (ACC 2nd Rd) 2019 - FLORIDA ST. 1, Duke 9 2020 - Florida State 4, Duke 0 (ACC 2nd Rd) 2020 - Florida State 0, Duke 0 (5-3) (NCAA QF EAST CAROLINA	1304
2002 - DUKE 1, Florida St. 1 (2 ot) 2003 - FLORIDA ST. 3, Duke 0 2004 - DUKE 2, Florida St. 0 2005 - FLORIDA ST. 2, Duke 1 (2ot) 2006 - DUKE 3, Florida St. 1 2006 - Florida St. 2, Duke 0 (ACC - Cary, N.C.) 2007 - Florida St. 2, Duke 0 (ACC - Cary, N.C.) 2007 - Florida St. 1, DUKE 1 (2ot) 2008 - FLORIDA ST. 5, DUKE 0 2009 - Florida St. 2, Duke 0 (ACC - Cary, N.C.) 2010 - FLORIDA ST. 3, Duke 1 2011 - DUKE 2, Florida St. 1 2012 - FLORIDA ST. 3, Duke 1 2013 - FLORIDA ST. 2, DUKE 0 2013 - Florida St. 2, DUKE 0 2013 - FLORIDA ST. 2, DUKE 0 2015 - FLORIDA ST. 2, DUKE 0 2015 - Florida St. 0, DUKE 0 (2 ot) 2015 - Duke 2, Florida St. 0 (NCAA - Cary N.C.) 2016 - FLORIDA ST. 1, DUKE 0 2016 - Florida St. 1, DUKE 1 (ACC 1st Rd) 2017 - DUKE 2, Florida St. 0 2018 - Florida St. 1, DUKE 0 (ACC 1st Rd) 2017 - DUKE 2, Florida St. 0 2018 - Florida St. 1, DUKE 0 (ACC 1st Rd) 2019 - FLORIDA ST. 1, DUKE 0 2020 - FLORIDA ST. 1, DUKE 0 2020 - FLORIDA ST. 1, DUKE 0 2020 - Florida St. 1, DUKE 0 (ACC 2nd Rd) 2020 - Florida State 4, Duke 0 (ACC 2nd Rd) 2020 - Florida State 4, Duke 0 (ACC 2nd Rd) 2020 - Florida State 0, Duke 0 (5-3) (NCAA QF EAST CAROLINA	il in
2004 - DUKE 2, Florida St. 0 2005 - FLORIDA ST. 2, Duke 1 (2ot) 2006 - DUKE 3, Florida St. 1 2006 - Florida St. 2, Duke 0 (ACC - Cary, N.C.) 2007 - Florida St. 1, DUKE 1 (2ot) 2008 - FLORIDA ST. 5, Duke 2 2009 - Florida St. 0, DUKE 0 (2ot) 2009 - Florida St. 2, Duke 0 (ACC - Cary, N.C.) 2001 - FLORIDA ST. 3, Duke 1 2011 - DUKE 2, Florida St. 1	
2005 - FLORIDA ST. 2, Duke 1 (2ot) 2006 - DUKE 3, Florida St. 1 2006 - Florida St. 2, Duke 0 (ACC - Cary, N.C.) 2007 - Florida St. 1, DUKE 1 (2ot) 2008 - FLORIDA ST. 5, Duke 2 2009 - Florida St. 0, DUKE 0 (2ot) 2009 - Florida St. 0, DUKE 0 (ACC - Cary, N.C.) 2010 - FLORIDA ST. 3, Duke 1 2011 - DUKE 2, Florida St. 1 2012 - FLORIDA ST. 1, Duke 0 2013 - Florida St. 2, DUKE 1 2013 - FLORIDA ST. 2, DUKE 0 2014 - FLORIDA ST. 2, DUKE 0 2015 - Florida St. 0, DUKE 0 (2ot) 2015 - Florida St. 0, DUKE 0 (2ot) 2016 - FLORIDA ST. 1, DUKE 0 2017 - DUKE 2, Florida St. 0 2018 - Florida St. 1, DUKE 0 (ACC 1st Rd) 2019 - FLORIDA ST. 1, DUKE 0 2020 - FLORIDA ST. 3, Elon 0 EVANSVILLE Home 1-0 • Away 0-0 • Neutral 0-0 1997 - FLORIDA ST. 3, Evansville 0 (NCAA) FLORIDA Home 6-6 • Away 7-7 • Neutral 0-0 1995 - FLORIDA ST. 3, FLORIDA ST. 0 1999 - FLORIDA ST. 3, FLORIDA ST. 0 1999 - FLORIDA ST. 3, Florida St. 1 2000 - FLORIDA ST. 3, Florida St. 1 2000 - FLORIDA ST. 3, Florida St. 1 2000 - FLORIDA ST. 2, FLORIDA 1 (NCAA) 2001 - FLORIDA ST. 2, FLORIDA ST. 0 2002 - FLORIDA ST. 2, FLORIDA ST. 0 2003 - FLORIDA ST. 2, FLORIDA ST. 0 2004 - FLORIDA ST. 2, FLORIDA ST. 0 2007 - FLORIDA ST. 2, FLORIDA ST. 0 2009 - FLORIDA ST. 2, FLORIDA ST. 0 2009 - FLORIDA ST. 2, FLORIDA ST. 0 2000 - FLORIDA ST. 2, FLORIDA ST. 0 2000 - FLORIDA ST. 2, FLORIDA ST. 1	. 71.01
2006 - DUKE 3, Florida St. 1 2006 - Florida St. 2, Duke 0 (ACC - Cary, N.C.) 2007 - Florida St. 1, DUKE 1 (2ot) 2008 - FLORIDA ST. 5, Duke 2 2009 - Florida St. 0, DUKE 0 (2ot) 2009 - Florida St. 0, DUKE 0 (ACC - Cary, N.C.) 2010 - FLORIDA ST. 3, Duke 1 2011 - DUKE 2, Florida St. 1 2012 - FLORIDA ST. 1, Duke 0 2013 - FLORIDA ST. 1, Duke 0 2013 - FLORIDA ST. 2, DUKE 1 2013 - FLORIDA ST. 2, DUKE 0 2014 - FLORIDA ST. 2, DUKE 0 2015 - Florida St. 0, DUKE 0 (2 ot) 2015 - Duke 2, Florida St. 0 (NCAA - Cary N.C) 2016 - FLORIDA ST. 1, DUKE 0 2016 - FLORIDA ST. 1, DUKE 0 (ACC 1st Rd) 2017 - DUKE 2, Florida St. 0 2018 - Florida St. 1, DUKE 0 (ACC 1st Rd) 2019 - FLORIDA ST. 1, DUKE 0 (ACC 1st Rd) 2019 - FLORIDA ST. 1, DUKE 0 (ACC 2nd Rd) 2019 - FLORIDA ST. 1, Duke 0 2020 - Florida State 4, Duke 0 (ACC 2nd Rd) 2020 - Florida State 4, Duke 0 (ACC 2nd Rd) 2020 - Florida State 0, Duke 0 (5-3) (NCAA QF EAST CAROLINA	
2007 - Florida St. 1, DUKE 1 (20t) 2008 - FLORIDA ST. 5, Duke 2 2009 - Florida St. 0, DUKE 0 (20t) 2009 - Florida St. 2, Duke 0 (ACC - Cary, N.C.) 2010 - FLORIDA ST. 3, Duke 1 2011 - DUKE 2, Florida St. 1 2012 - FLORIDA ST. 1, Duke 0 2013 - Florida St. 2, DUKE 1 2013 - FLORIDA ST. 2, DUKE 0 2014 - FLORIDA ST. 2, DUKE 0 2015 - Florida St. 0, DUKE 0 (2 ot) 2015 - Florida St. 0, DUKE 0 (2 ot) 2016 - FLORIDA ST. 1, DUKE 0 2016 - FLORIDA ST. 1, DUKE 0 2016 - FLORIDA ST. 1, DUKE 1 (ACC 1st Rd) 2017 - DUKE 2, Florida St. 0 2018 - Florida St. 1, DUKE 1 (ACC 1st Rd) 2017 - DUKE 2, Florida St. 0 2018 - Florida St. 1, DUKE 0 (ACC 1st Rd) 2019 - FLORIDA ST. 1, DUKE 0 (ACC 1st Rd) 2019 - FLORIDA ST. 1, DUKE 9 2020 - Florida State 4, Duke 0 (ACC 2nd Rd) 2020 - Florida State 4, Duke 0 (5-3) (NCAA QF EAST CAROLINA Home 0-0 - Away 1-0 - Neutral 0-0 1996 - Florida St. 1, EAST CAROLINA 0 ELON COLLEGE Home 1-0 - Away 0-0 - Neutral 0-0 1997 - FLORIDA ST. 3, Elon 0 EVANSVILLE Home 1-0 - Away 0-0 - Neutral 0-0 1997 - FLORIDA ST. 3, Evansville 0 (NCAA) FLORIDA Home 6-6 - Away 7-7 - Neutral 0-0 1998 - Florida 3, FLORIDA ST. 0 1998 - Florida 3, FLORIDA ST. 0 1999 - FLORIDA 5, Florida St. 0 1998 - Florida 3, FLORIDA ST. 0 1999 - FLORIDA 5, Florida St. 0 1990 - FLORIDA 5, Florida St. 1 2000 - FLORIDA ST. 3, Florida St. 0 2002 - FLORIDA ST. 2, Florida St. 0 2003 - FLORIDA ST. 2, Florida St. 0 2004 - Florida St. 2, FLORIDA ST. 1	1 1
2008 - FLORIDA ST. 5, Duke 2 2009 - Florida St. 0, DUKE 0 (2ct) 2009 - Florida St. 2, Duke 0 (ACC - Cary, N.C.) 2010 - FLORIDA ST. 3, Duke 1 2011 - DUKE 2, Florida St. 1 2012 - FLORIDA ST. 1, Duke 0 2013 - Florida St. 2, DUKE 1 2013 - FLORIDA ST. 1, Duke 0 2013 - Florida St. 2, DUKE 1 2013 - FLORIDA ST. 2, DUKE 0 (ACC 1st Rd) 2014 - FLORIDA ST. 2, DUKE 0 (2 ct) 2015 - Duke 2, Florida St. 0 (NCAA - Cary N.C.) 2016 - FLORIDA ST. 1, DUKE 0 (2 ct) 2016 - FLORIDA ST. 1, DUKE 0 (ACC 1st Rd) 2017 - DUKE 2, Florida St. 0 2018 - Florida St. 1, DUKE 1 (ACC 1st Rd) 2017 - DUKE 2, Florida St. 0 2018 - FLORIDA ST. 1, DUKE 0 (ACC 1st Rd) 2019 - FLORIDA ST. 1, DUKE 0 2020 - FLORIDA ST. 1, DUKE 0 2020 - FLORIDA ST. 1, DUKE 0 2020 - Florida State 4, Duke 0 2020 - Florida State 4, Duke 0 (5-3) (NCAA QF EAST CAROLINA Home 0-0 - Away 1-0 - Neutral 0-0 1996 - Florida St. 1, EAST CAROLINA 0 ELON COLLEGE Home 1-0 - Away 0-0 - Neutral 0-0 1997 - FLORIDA ST. 3, Elon 0 EVANSVILLE Home 1-0 - Away 0-0 - Neutral 0-0 1995 - FLORIDA ST. 3, Evansville 0 (NCAA) FLORIDA Home 6-6 - Away 7-7 - Neutral 0-0 1995 - FLORIDA ST. 3, Florida St. 0 1996 - Florida 3, FLORIDA ST. 0 1997 - FLORIDA 6, Florida St. 1 2000 - FLORIDA ST. 2, FLORIDA ST. 0 1999 - FLORIDA ST. 3, Florida 2 2000 - FLORIDA ST. 2, FLORIDA 1 (NCAA) 2001 - FLORIDA ST. 2, FLORIDA 1 (NCAA) 2001 - FLORIDA 2, FLORIDA ST. 0 2003 - FLORIDA 2, FLORIDA ST. 0 2003 - FLORIDA 2, FLORIDA ST. 0 2003 - FLORIDA 2, FLORIDA ST. 0	1020
2009 - Florida St. 0, DUKE 0 (2ct) 2009 - Florida St. 2, Duke 0 (ACC - Cary, N.C.) 2010 - FLORIDA ST. 3, Duke 1 2011 - DUKE 2, Florida St. 1 2012 - FLORIDA ST. 1, Duke 0 2013 - Florida St. 2, DUKE 1 2013 - FLORIDA ST. 2, DUKE 0 2014 - FLORIDA ST. 2, DUKE 0 2015 - FLORIDA ST. 2, DUKE 0 2015 - Florida St. 0, DUKE 0 (2 ct) 2015 - Duke 2, Florida St. 0 (NCAA - Cary N.C) 2016 - FLORIDA ST. 1, DUKE 0 2016 - Florida St. 1, DUKE 1 (ACC 1st Rd) 2017 - DUKE 2, Florida St. 0 2018 - Florida St. 1, DUKE 0 (ACC 1st Rd) 2019 - FLORIDA ST. 1, Duke 0 2020 - FLORIDA ST. 1, Duke 0 2020 - FLORIDA ST. 1, Duke 0 2020 - Florida State 4, Duke 0 (ACC 2nd Rd) 2020 - Florida State 4, Duke 0 (ACC 2nd Rd) 2020 - Florida State 0, Duke 0 (5-3) (NCAA QF EAST CAROLINA	25 32
2010 - FLORIDA ST. 3, Duke 1 2011 - DUKE 2, Florida St. 1 2012 - FLORIDA ST. 1, Duke 0 2013 - Florida St. 2, DUKE 1 2013 - FLORIDA ST. 2, DUKE 0 2014 - FLORIDA ST. 2, DUKE 0 2014 - FLORIDA ST. 2, DUKE 0 2015 - Florida St. 0, DUKE 0 (2 ot) 2015 - Duke 2, Florida St. 0 (NCAA - Cary N.C) 2016 - FLORIDA ST. 1, DUKE 0 2016 - FLORIDA ST. 1, DUKE 1 (ACC 1st Rd) 2017 - DUKE 2, Florida St. 0 2018 - Florida St. 1, DUKE 1 (ACC 1st Rd) 2019 - FLORIDA ST. 1, DUKE 0 (ACC 1st Rd) 2019 - FLORIDA ST. 1, DUKE 0 2020 - FLORIDA ST. 1, DUKE 0 2020 - Florida State 4, Duke 0 (ACC 2nd Rd) 2020 - Florida State 4, Duke 0 (5-3) (NCAA OF) EAST CAROLINA Home 0-0 • Away 1-0 • Neutral 0-0 1996 - Florida St. 1, EAST CAROLINA 0 ELON COLLEGE Home 1-0 • Away 0-0 • Neutral 0-0 1997 - FLORIDA ST. 3, Elon 0 EVANSVILLE Home 1-0 • Away 0-0 • Neutral 0-0 2015 - FLORIDA ST. 3, Evansville 0 (NCAA) FLORIDA Home 6-6 • Away 7-7 • Neutral 0-0 1995 - FLORIDA ST. 3, Florida St. 0 1996 - Florida 3, FLORIDA ST. 0 1997 - FLORIDA 6, Florida St. 0 1998 - Florida 2, FLORIDA ST. 0 1999 - FLORIDA ST. 3, Florida St. 1 2000 - FLORIDA ST. 3, Florida St. 0 1999 - FLORIDA ST. 3, Florida St. 0 2002 - FLORIDA ST. 2, Florida St. 0 2003 - FLORIDA ST. 2, Florida St. 0 2004 - Florida St. 2, FLORIDA ST. 0	
2011 - DUKE 2, Florida St. 1 2012 - FLORIDA ST. 1, Duke 0 2013 - Florida St. 2, DUKE 1 2013 - Florida St. 2, DUKE 0 2013 - FLORIDA ST. 2, DUKE 0 2014 - FLORIDA ST. 2, DUKE 0 2015 - Duke 2, Florida St. 0 (NCAA - Cary N.C) 2016 - FLORIDA ST. 1, DUKE 0 (2 ot) 2016 - FLORIDA ST. 1, DUKE 0 (2 ot) 2016 - Florida St. 1, DUKE 1 (ACC 1st Rd) 2017 - DUKE 2, Florida St. 0 2018 - Florida St. 1, DUKE 0 (ACC 1st Rd) 2019 - FLORIDA ST. 1, DUKE 0 2020 - FLORIDA ST. 1, DUKE 0 2020 - FLORIDA ST. 1, DUKE 0 2020 - Florida State 4, DUKE 0 (ACC 2nd Rd) 2020 - Florida State 4, DUKE 0 (5-3) (NCAA QF EAST CAROLINA Home 0-0 - Away 1-0 - Neutral 0-0 1996 - Florida St. 1, EAST CAROLINA 0 ELON COLLEGE Home 1-0 - Away 0-0 - Neutral 0-0 1997 - FLORIDA ST. 3, Elon 0 EVANSVILLE Home 1-0 - Away 0-0 - Neutral 0-0 1995 - FLORIDA ST. 3, Evansville 0 (NCAA) FLORIDA Home 6-6 - Away 7-7 - Neutral 0-0 1995 - FLORIDA 4, Florida St. 0 1996 - Florida 3, FLORIDA ST. 0 1997 - FLORIDA 5, Florida St. 0 1998 - Florida 3, FLORIDA ST. 0 1999 - FLORIDA ST. 3, Florida 2 2000 - Florida St. 2, FLORIDA 1 (NCAA) 2001 - FLORIDA ST. 2, Florida St. 0 2002 - FLORIDA ST. 2, Florida St. 0 2003 - FLORIDA ST. 2, FLORIDA ST. 0	Di A
1-0 2012 - FLORIDA ST. 1, Duke 0 2013 - Florida St. 2, DUKE 1 2013 - FLORIDA ST. 2, DUKE 0 2014 - FLORIDA ST. 2, DUKE 0 2014 - FLORIDA ST. 2, DUKE 0 2015 - Florida St. 0, DUKE 0 2015 - FLORIDA ST. 2, DUKE 0 2015 - Duke 2, Florida St. 0 (NCAA - Cary N.C) 2016 - FLORIDA ST. 1, DUKE 0 2016 - FLORIDA ST. 1, DUKE 0 2016 - FLORIDA ST. 1, DUKE 0 400	A COLUMN
2013 - FLORIDA ST. 2, Duke 0 (ACC 1st Rd) 2014 - FLORIDA ST. 2, DUKE 0 2014 - FLORIDA ST. 2, DUKE 0 2015 - Florida St. 0, DUKE 0 (2 ot) 2015 - Duke 2, Florida St. 0 (NCAA - Cary N.C) 2016 - FLORIDA ST. 1, DUKE 0 (ACC 1st Rd) 2017 - DUKE 2, Florida St. 0 2018 - Florida St. 1, DUKE 1 (ACC 1st Rd) 2017 - DUKE 2, Florida St. 0 2018 - Florida St. 1, DUKE 0 (ACC 1st Rd) 2019 - FLORIDA ST. 1, DUKE 0 2020 - FLORIDA ST. 1, DUKE 9 2020 - Florida State 4, Duke 0 (ACC 2nd Rd) 2020 - Florida State 0, Duke 0 (5-3) (NCAA QF EAST CAROLINA Home 0-0 • Away 1-0 • Neutral 0-0 1996 - Florida St. 1, EAST CAROLINA 0 ELON COLLEGE Home 1-0 • Away 0-0 • Neutral 0-0 1997 - FLORIDA ST. 3, Elon 0 EVANSVILLE Home 1-0 • Away 0-0 • Neutral 0-0 2015 - FLORIDA ST. 3, Evansville 0 (NCAA) FLORIDA Home 6-6 • Away 7-7 • Neutral 0-0 1995 - FLORIDA ST. 3, Florida St. 0 1996 - Florida 3, FLORIDA ST. 0 1997 - FLORIDA 6, Florida St. 1 2000 - FLORIDA ST. 3, Florida 2 2000 - FLORIDA ST. 2, Florida St. 0 2002 - FLORIDA ST. 2, Florida St. 0 2002 - FLORIDA ST. 2, Florida St. 0 2003 - FLORIDA ST. 2, FLORIDA ST. 1	
2014 - FLORIDA ST. 2, DUKE 0 2015 - Florida St. 0, DUKE 0 (2 ot) 2015 - Duke 2, Florida St. 0 (NCAA - Cary N.C) 2016 - FLORIDA ST. 1, Duke 0 2016 - Florida St. 1, DUKE 1 (ACC 1st Rd) 2017 - DUKE 2, Florida St. 0 2018 - Florida St. 1, DUKE 0 (ACC 1st Rd) 2019 - FLORIDA ST. 1, Duke 0 2020 - FLORIDA ST. 1, Duke 0 2020 - Florida State 4, Duke 0 (ACC 2nd Rd) 2020 - Florida State 4, Duke 0 (5-3) (NCAA QF EAST CAROLINA Home 0-0 • Away 1-0 • Neutral 0-0 1996 - Florida St. 1, EAST CAROLINA 0 ELON COLLEGE Home 1-0 • Away 0-0 • Neutral 0-0 1997 - FLORIDA ST. 3, Elon 0 EVANSVILLE Home 1-0 • Away 0-0 • Neutral 0-0 2015 - FLORIDA ST. 3, Evansville 0 (NCAA) FLORIDA Home 6-6 • Away 7-7 • Neutral 0-0 1995 - FLORIDA ST. 3, Evansville 0 (NCAA) FLORIDA 1999 - FLORIDA 4, Florida St. 0 1998 - Florida 3, FLORIDA ST. 0 1999 - FLORIDA 5, Florida St. 1 2000 - FLORIDA ST. 2, Florida 1 2001 - FLORIDA ST. 2, Florida 1 2003 - FLORIDA 2, Florida St. 0 2002 - FLORIDA 2, Florida St. 0 2003 - FLORIDA 2, FLORIDA ST. 1	
2015 - Florida St. 0, DUKE 0 (2 ot) 2015 - Duke 2, Florida St. 0 (NCAA - Cary N.C) 2016 - FLORIDA ST. 1, Duke 0 2016 - FLORIDA ST. 1, DUKE 1 (ACC 1st Rd) 2017 - DUKE 2, Florida St. 0 2018 - Florida St. 1, DUKE 0 (ACC 1st Rd) 2019 - FLORIDA ST. 1, Duke 0 2020 - FLORIDA ST. 1, Duke 0 2020 - FLORIDA ST. 1, Duke 0 2020 - Florida State 4, Duke 0 (ACC 2nd Rd) 2020 - Florida State 4, Duke 0 (5-3) (NCAA QF EAST CAROLINA Home 0-0 - Away 1-0 - Neutral 0-0 1996 - Florida St. 1, EAST CAROLINA 0 ELON COLLEGE Home 1-0 - Away 0-0 - Neutral 0-0 1997 - FLORIDA ST. 3, Elon 0 EVANSVILLE Home 1-0 - Away 0-0 - Neutral 0-0 2015 - FLORIDA ST. 3, Evansville 0 (NCAA) FLORIDA Home 6-6 - Away 7-7 - Neutral 0-0 1995 - FLORIDA 4, Florida St. 0 1996 - Florida 3, FLORIDA ST. 0 1997 - FLORIDA 6, Florida St. 0 1998 - Florida 2, FLORIDA ST. 0 1999 - FLORIDA ST. 3, Florida 2 2000 - FLORIDA ST. 2, Florida 1 2001 - FLORIDA ST. 2, Florida St. 0 2002 - FLORIDA ST. 2, Florida St. 0 2003 - FLORIDA ST. 2, FLORIDA 1 (NCAA) 2001 - FLORIDA 2, Florida St. 0 2003 - FLORIDA ST. 2, FLORIDA ST. 0	
2016 - FLORIDA ST. 1, Duke 0 2016 - Florida St. 1, DUKE 1 (ACC 1st Rd) 2017 - DUKE 2, Florida St. 0 2018 - Florida St. 1, DUKE 0 (ACC 1st Rd) 2019 - FLORIDA ST. 1, Duke 0 2020 - FLORIDA ST. 1, Duke 0 2020 - Florida State 4, Duke 0 (ACC 2nd Rd) 2020 - Florida State 0, Duke 0 (ACC 2nd Rd) 2020 - Florida State 0, Duke 0 (5-3) (NCAA QF EAST CAROLINA Home 0-0 • Away 1-0 • Neutral 0-0 1996 - Florida St. 1, EAST CAROLINA 0 ELON COLLEGE Home 1-0 • Away 0-0 • Neutral 0-0 1997 - FLORIDA ST. 3, Elon 0 EVANSVILLE Home 1-0 • Away 0-0 • Neutral 0-0 2015 - FLORIDA ST. 3, Evansville 0 (NCAA) FLORIDA Home 6-6 • Away 7-7 • Neutral 0-0 1995 - FLORIDA ST. 3, Florida St. 0 1996 - Florida 3, FLORIDA ST. 0 1997 - FLORIDA 6, Florida St. 0 1998 - Florida 2, FLORIDA ST. 0 1999 - FLORIDA ST. 3, Florida 2 2000 - Florida St. 2, FLORIDA 1 (NCAA) 2001 - FLORIDA 5T. 2, Florida St. 0 2002 - FLORIDA 2, Florida St. 0 2003 - FLORIDA 2, FLORIDA ST. 1	
2016 - Florida St 1, DUKE 1 (ACC 1st Rd) 2017 - DUKE 2, Florida St. 0 2018 - Florida St. 1, DUKE 0 (ACC 1st Rd) 2019 - FLORIDA ST. 1, Duke 0 2020 - FLORIDA ST. 1, Duke 9 2020 - Florida State 4, Duke 0 (ACC 2nd Rd) 2020 - Florida State 4, Duke 0 (S-3) (NCAA QF EAST CAROLINA	
2017 - DUKE 2, Florida St. 0 2018 - Florida St. 1, DUKE 0 (ACC 1st Rd) 2019 - FLORIDA ST. 1, Duke 0 2020 - FLORIDA ST. 1, Duke 9 2020 - Florida State 4, Duke 0 (ACC 2nd Rd) 2020 - Florida State 4, Duke 0 (ACC 2nd Rd) 2020 - Florida State 0, Duke 0 (5-3) (NCAA QF EAST CAROLINA Home 0-0 • Away 1-0 • Neutral 0-0 1996 - Florida St. 1, EAST CAROLINA 0 ELON COLLEGE Home 1-0 • Away 0-0 • Neutral 0-0 1997 - FLORIDA ST. 3, Elon 0 EVANSVILLE Home 1-0 • Away 0-0 • Neutral 0-0 2015 - FLORIDA ST. 3, Evansville 0 (NCAA) FLORIDA Home 6-6 • Away 7-7 • Neutral 0-0 1995 - FLORIDA 4, Florida St. 0 1996 - Florida 3, FLORIDA ST. 0 1997 - FLORIDA 6, Florida St. 0 1998 - Florida 2, FLORIDA ST. 0 1999 - FLORIDA ST. 3, Florida 2 2000 - FLORIDA ST. 2, Florida 2 2000 - FLORIDA ST. 2, Florida St. 0 2001 - FLORIDA 2, Florida St. 0 2002 - FLORIDA 2, Florida St. 0 2003 - FLORIDA 2, Florida St. 0 2003 - FLORIDA ST. 2, FLORIDA I (NCAA) 2001 - FLORIDA ST. 2, FLORIDA ST. 0	
2019 - FLORIDA ST. 1, Duke 0 2020 - FLORIDA ST. 1, Duke 9 2020 - FLORIDA ST. 1, Duke 0 (ACC 2nd Rd) 2020 - Florida State 4, Duke 0 (ACC 2nd Rd) 2020 - Florida State 0, Duke 0 (5-3) (NCAA QF EAST CAROLINA	
2020 - FLORIDA ST. 1, Duke 9 2020 - Florida State 4, Duke 0 (ACC 2nd Rd) 2020 - Florida State 0, Duke 0 (5-3) (NCAA QF EAST CAROLINA	
2020 - Florida State O, Duke O (5-3) (NCAA QF EAST CAROLINA	
EAST CAROLINA	
Home 0-0 • Away 1-0 • Neutral 0-0 1996 - Florida St. 1, EAST CAROLINA 0 ELON COLLEGE Home 1-0 • Away 0-0 • Neutral 0-0 1997 - FLORIDA ST. 3, Elon 0 EVANSVILLE Home 1-0 • Away 0-0 • Neutral 0-0 2015 - FLORIDA ST. 3, Evansville 0 (NCAA) FLORIDA Home 6-6 • Away 7-7 • Neutral 0-0 1995 - FLORIDA 4, Florida St. 0 1996 - Florida 3, FLORIDA ST. 0 1997 - FLORIDA 6, Florida St. 0 1998 - Florida 2, FLORIDA ST. 0 1999 - FLORIDA 5, Florida St. 1 2000 - FLORIDA ST. 3, Florida 2 2000 - Florida St. 2, Florida St. 0 2001 - FLORIDA ST. 2, Florida 1 2003 - FLORIDA 2, Florida St. 0 2003 - FLORIDA 2, Florida St. 0 2003 - Florida St. 2, Florida 1	
1996 - Florida St. 1, EAST CAROLINA O ELON COLLEGE Home 1-0 • Away 0-0 • Neutral 0-0 1997 - FLORIDA ST. 3, Elon 0 EVANSVILLE Home 1-0 • Away 0-0 • Neutral 0-0 2015 - FLORIDA ST. 3, Evansville 0 (NCAA) FLORIDA Home 6-6 • Away 7-7 • Neutral 0-0 1995 - FLORIDA 4, Florida St. 0 1996 - Florida 3, FLORIDA ST. 0 1997 - FLORIDA 6, Florida St. 0 1998 - Florida 2, FLORIDA ST. 0 1999 - FLORIDA 5, Florida St. 1 2000 - FLORIDA ST. 3, Florida 2 2000 - Florida St. 2, FLORIDA 1 (NCAA) 2001 - FLORIDA 2, Florida St. 0 2002 - FLORIDA 2, Florida St. 0 2003 - FLORIDA 2, Florida St. 0 2003 - Florida St. 2, FLORIDA 1 (NCAA) 2001 - FLORIDA 2, Florida St. 0 2003 - Florida St. 2, FLORIDA 1 (NCAA) 2004 - Florida St. 2, FLORIDA ST. 1	1-0
ELON COLLEGE Home 1-0 • Away 0-0 • Neutral 0-0 1997 - FLORIDA ST. 3, Elon 0 EVANSVILLE Home 1-0 • Away 0-0 • Neutral 0-0 2015 - FLORIDA ST. 3, Evansville 0 (NCAA) FLORIDA Home 6-6 • Away 7-7 • Neutral 0-0 1995 - FLORIDA 4, Florida St. 0 1996 - Florida 3, FLORIDA ST. 0 1997 - FLORIDA 6, Florida St. 0 1998 - Florida 2, FLORIDA ST. 0 1999 - FLORIDA 5, Florida St. 1 2000 - FLORIDA ST. 3, Florida 2 2000 - FLORIDA ST. 3, Florida 2 2000 - FLORIDA ST. 2, FLORIDA 1 (NCAA) 2001 - FLORIDA 2, Florida St. 0 2002 - FLORIDA 2, Florida St. 0 2003 - FLORIDA 2, Florida St. 0 2003 - FLORIDA ST. 2, FLORIDA 1 (NCAA) 2001 - FLORIDA ST. 2, FLORIDA 1 (NCAA)	
Home 1-0 • Away 0-0 • Neutral 0-0 1997 - FLORIDA ST. 3, Elon 0 EVANSVILLE. Home 1-0 • Away 0-0 • Neutral 0-0 2015 - FLORIDA ST. 3, Evansville 0 (NCAA) FLORIDA	
1997 - FLORIDA ST. 3, Elon 0 EVANSVILLE	1-0
EVANSVILLE	
Home 1-0 • Away 0-0 • Neutral 0-0 2015 - FLORIDA ST. 3, Evansville 0 (NCAA) FLORIDA	
2015 - FLORIDA ST. 3, Evansville 0 (NCAA) FLORIDA	1-0
FLORIDA	
Home 6-6 • Away 7-7 • Neutral 0-0 1995 - FLORIDA 4, Florida St. 0 1996 - Florida 3, FLORIDA ST. 0 1997 - FLORIDA 6, Florida St. 0 1998 - Florida 2, FLORIDA ST. 0 1999 - FLORIDA 5, Florida St. 1 2000 - FLORIDA ST. 3, Florida 2 2000 - Florida St. 2, FLORIDA 1 (NCAA) 2001 - FLORIDA 2, Florida St. 0 2002 - FLORIDA ST. 2, Florida 1 1-0 2003 - FLORIDA 2, Florida St. 0 2003 - FLORIDA 2, Florida St. 0 2004 - Florida St. 2, FLORIDA 1 (NCAA)	
1995 - FLORIDA 4, Florida St. 0 1996 - Florida 3, FLORIDA ST. 0 1997 - FLORIDA 6, Florida St. 0 1998 - Florida 2, FLORIDA ST. 0 1999 - FLORIDA 5, Florida St. 1 2000 - FLORIDA ST. 3, Florida 2 2000 - Florida St. 2, FLORIDA 1 (NCAA) 2001 - FLORIDA ST. 2, Florida St. 0 2002 - FLORIDA ST. 2, Florida 1 2003 - FLORIDA 2, Florida St. 0 2003 - FLORIDA 2, FLORIDA 1 (NCAA) 2004 - Florida St. 2, FLORIDA 1 (NCAA)	13-13
1996 - Florida 3, FLORIDA ST. 0 1997 - FLORIDA 6, Florida St. 0 1998 - Florida 2, FLORIDA ST. 0 1999 - FLORIDA 5, Florida St. 1 2000 - FLORIDA ST. 3, Florida 2 2000 - Florida St. 2, FLORIDA 1 (NCAA) 2001 - FLORIDA 2, Florida St. 0 2002 - FLORIDA 2, Florida 1 1003 - FLORIDA 2, Florida St. 0 2003 - Florida St. 2, Florida St. 0 2003 - Florida St. 2, FLORIDA 1 (NCAA) 2004 - Florida 2, FLORIDA ST. 1	
1998 - Florida 2, FLORIDA ST. 0 1999 - FLORIDA 5, Florida St. 1 2000 - FLORIDA St. 3, Florida 2 2000 - Florida St. 2, FLORIDA 1 (NCAA) 2001 - FLORIDA 2, Florida St. 0 2002 - FLORIDA ST. 2, Florida 1 2003 - FLORIDA 2, Florida St. 0 2003 - Florida St. 2, FLORIDA 1 (NCAA) 2004 - Florida 2, FLORIDA ST. 1	
1999 - FLORIDA 5, Florida St. 1 2000 - FLORIDA ST. 3, Florida 2 2000 - Florida St. 2, FLORIDA 1 (NCAA) 2001 - FLORIDA 2, Florida St. 0 2002 - FLORIDA ST. 2, Florida 1 1-0 2003 - FLORIDA 2, Florida St. 0 2003 - Florida St. 2, FLORIDA 1 (NCAA) 2004 - Florida 2, FLORIDA ST. 1	
2000 - FLORIDA ST. 3, Florida 2 2000 - Florida St. 2, FLORIDA 1 (NCAA) 2001 - FLORIDA 2, Florida St. 0 2002 - FLORIDA ST. 2, Florida 1 I-O 2003 - FLORIDA 2, Florida St. 0 2003 - Florida St. 2, FLORIDA 1 (NCAA) 2004 - Florida 2, FLORIDA ST. 1	
2001 - FLORIDA 2, Florida St. 0 2002 - FLORIDA ST. 2, Florida 1 1-0 2003 - FLORIDA 2, Florida St. 0 2003 - Florida St. 2, FLORIDA 1 (NCAA) 2004 - Florida 2, FLORIDA ST. 1	
2002 - FLORIDA ST. 2, Florida 1 I-O 2003 - FLORIDA 2, Florida St. 0 2003 - Florida St. 2, FLORIDA 1 (NCAA) 2004 - Florida 2, FLORIDA ST. 1	
2003 - Florida St. 2, FLORIDA 1 (NCAA) 2004 - Florida 2, FLORIDA ST. 1	
2004 - Florida 2, FLORIDA ST. 1	
2005 - Florida St. 4, FLORIDA 2	
2-0 2006 - FLORIDA ST. 1, Florida 0	
2007 - FLORIDA 2, Florida St. 1 2008 - Florida 1, FLORIDA ST. 0	
2009 - Florida St. 1, FLORIDA O (ot)	

	2010 - Florida 2, FLORIDA ST. 1 (ot) 2011 - Florida St. 3, FLORIDA 2 2012 - FLORIDA ST. 1, Florida 0 2013 - Florida St. 3, FLORIDA 0 2014 - Florida 2, FLORIDA STATE 1 2015 - FLORIDA 3, Florida St. 2 2017 - Florida St. 2, FLORIDA 0 2018 - FLORIDA ST. 1, Florida 0 2019 - FLORIDA ST. 2, Florida 1		10 10 10 10 10 10 10 10 10 10 10 10 10 1
	FLORIDA ATLANTIC	3-0	5 5
	Home 1-0 • Away 1-0 • Neutral 1-0 2003 - FLORIDA ST. 7, Florida Atlantic 0 2005 - Florida St. 3, Florida Atlantic 0 (NCAA - Gainesville, Fl 2006 - Florida St. 2, FLORIDA ATLANTIC 1	a.]	2000
Nº		1-0	5
N. Y.	Home 1-0 · Away 0-0 · Neutral 0-0 2008 - FLORIDA ST. 4, Florida Gulf Coast 0		J/ H 19
	FLORIDA INTERNATIONALE Home 4-0 • Away 2-0 • Neutral 0-0	i-0	K
	1998 - FLORIDA ST. 1, Florida International O (2ot)		H
	1999 - Florida St. 3, FLORIDA INTERNATIONAL 0 2000 - FLORIDA ST. 4, Florida International 1	十举	5
1	2001 - Florida St. 4, FLORIDA INTERNATIONAL 1 2004 - FLORIDA ST. 1, Florida International 0		K
N.	2008 - FLORIDA ST. 5, Florida International 0	M	H 2
	FRANCIS MARION	I-O	KH
		2-1	2
_1	Home 2-0 • Away 0-1 • Neutral 0-0 1996 - FLORIDA ST. 4, Furman 0		L: H
	1997 - FURMAN 2, Florida St. 1		19
	1998 - FLORIDA ST. 4, Furman 2		19 2
	GEORGE MASON	2-0	2
	2001 - FLORIDA ST. 3, George Mason 2 2002 - Florida St. 3, GEORGE MASON 1		LI
è	EUUE - FIUTIUA St. S, GEURGE MASUN I		5
	GEORGIA	5-5	5
	1995 - GEORGIA 5, Florida St. 4		5
	1998 - GEORGIA 2, Florida St. 0 1999 - FLORIDA ST. 2, Georgia O		5
	2004 - FLORIDA ST. 1, Georgia O		5
	GEORGIA SOUTHERN	0-1	LI H
	1995 - Georgia Southern 2, FLORIDA ST. 1		2
	GEORGIA STATE1-1	0-1	2
	Home O-O-1 • Away O-O • Neutral 1-O 1996 • Florida St. 2, Georgia State 1 (at Atlanta, Ga.) 1998 • FLORIDA ST. 1, Georgia State 1 (2ot)		H 2
	GONZAGA	l-O	LI
	2010 - Florida St. 2, Gonzaga O (Pulman, Wash.)		2
	GRAND CANYON1-0 Home 1-0 • Away 0-0 • Neutral 0-0 2015- FLORIDA STATE 3, Grand Canyon 0		N H 19
	ILLINOIS	2-0	5
	Home 1-0 • Away 0-0 • Neutral 1-0		N
	2005 - Florida St. 2, Illinois 1 (NCAA - Gainesville, Fla.) 2006 - FLORIDA ST. 1, Illinois 0 (NCAA)		H 19
	IOWA STATE	L-O	19
	Home 0-0 • Away 0-0 • Neutral 1-0 1995 - Florida St. 4, Iowa St. 1 (at Lincoln, Neb.)		19
	JACKSON STATE	l-O	19 2
	Home 1-0 • Away 0-0 • Neutral 0-0		5
	2012 - FLORIDA ST. 5, Jackson St. 0		5

	OPPONENT I	RECORDS
	JACKSONVILLE13-1	2002 - Maryland 4, FLORIDA ST. 2 (ACC)
	Home 9-1 • Away 4-0 • Neutral 0-0	2003 - FLORIDA ST. 2, Maryland 1
	1995 - FLORIDA ST. 11, Jacksonville O	2003 - Florida St. 1, Maryland O (ACC - Cary, N.C.)
	1996 - Florida St. 11, JACKSONVILLE O	2004 - Florida St. 1, MARYLAND 1 (20t)
	1998 - Jacksonville 2, FLORIDA ST. 1 1999 - Florida St. 4, JACKSONVILLE 1	2005 - FLORIDA ST. 3, Maryland 1 2006 - Florida St. 1, MARYLAND 0
	2000 - FLORIDA ST. 3 , Jacksonville 0	2007 - FLORIDA ST. 2, Maryland 0
	2000 - FLORIDA ST. 4, Jacksonville 1 (NCAA)	2008 - Florida St. 1, MARYLAND 0 (ot)
	2001 - Florida St. 5, JACKSONVILLE 1	2009 - FLORIDA ST. 2, Maryland 1
	2002 - FLORIDA ST. 3, Jacksonville 1 2003 - Florida St. 3, JACKSONVILLE 1	2010 - MARYLAND 2, Florida St. 1 2011 - Maryland 3, FLORIDA ST. 0
	2004 - FLORIDA ST. 5, Jacksonville 0	2012 - FLORIDA ST. 1, Maryland 0
	2005 - FLORIDA ST. 7, Jacksonville O	2013 - FLORIDA ST. 2, Maryland 1
7	2006 - FLORIDA ST. 3, Jacksonville 0	MEMPHIS
N.	2006 - FLORIDA ST. 6, Jacksonville 0 (NCAA) 2009 - FLORIDA ST. 7, Jacksonville 0	Home 0-0 • Away 0-0 • Neutral 1-0
		1995 - Florida St. 3, Memphis 1 (at Baton Rouge, La.)
1	JACKSONVILLE STATE1-0	
	Home 1-0 • Away 0-0 • Neutral 0-0 1996 - FLORIDA ST. 4, Jacksonville St. 0	MERCER6-0 Home 4-0 • Away 2-0 • Neutral 0-0
-		1998 - Florida St. 4, MERCER 3
Y	KANSAS1-1	1999 - FLORIDA ST. 4, Mercer 1
	Home 1-0 • Away 0-1 • Neutral 0-0	2005 - FLORIDA ST. 2, Mercer 0
	2001 - FLORIDA ST. 4, Kansas 1 2003 - KANSAS 3, Florida St. 0	2010 - Florida St. 3, MERCER 0 2011 - FLORIDA ST. 4, Mercer 0
		2011 - FLORIDA ST. 4, Mercer 0
	KENNESAW STATE1-0	
110	Home 1-0 • Away 0-0 • Neutral 0-0	MIAMI16-4, 12-2
	2007 - FLORIDA ST. 3, Kennesaw St. 0 (NCAA)	Home 9-1 • Away 7-3 • Neutral 0-0 1998 - MIAMI 4, Florida St. 2
	KENTUCKY1-0	1999 - Miami 3, FLORIDA ST. 0
5	Home 1-0 • Away 0-0 • Neutral 0-0	2000 - Florida St. 3, MIAMI 1
	2017 - FLORIDA ST. 4, Kentucky O	2001 - FLORIDA ST. 3, Miami 1
	LSU2-1-1	2002 - Florida St. 2, MIAMI 1 2003 - FLORIDA ST 7, Miami 1
3	Home 2-1 • Away 0-0-1 • Neutral 0-0	2004 - Florida St.1, MIAMI 0
1	1995 - Florida St. 1, Louisiana St. 1 (called in second ot)	2005 - Florida St. 3, MIAMI 1
	1997 - FLORIDA ST. 3, Louisiana St. 0	2006 - FLORIDA ST. 2, Miami 0
	2002 - Louisiana St. 2, FLORIDA ST. 1 2007 - FLORIDA ST. 4, Louisiana St. 0 (NCAA)	2007 - FLORIDA ST. 4, Miami 1 2008 - Florida St. 2, MIAMI 0
	EGGI TEGRIEM St. 4, Eddisidha St. 5 (NGAA)	2009 - FLORIDA ST. 4, Miami 1
	LOUISVILLE7-0, 5-0	2010 - Florida St. 2, MIAMI O
	Home 3-0 • Away 2-0 • Neutral 1-0	2011 - FLORIDA ST. 4, Miami 2
	2001 - FLORIDA ST. 3, Louisville 2 2011 - Florida St. 2, Louisville 0 (NCAA - Memphis, Tenn.)	2012 - MIAMI 1, Florida St. 0 2013 - FLORIDA ST. 4, Miami 0
	2014 - FLORIDA ST. 6, Louisville O	2014 - Florida St. 3, MIAMI O
	2015 - Florida St. 3, LOUISVILLE O	2016 - FLORIDA ST. 1, Miami O
	2016 - FLORIDA ST. 1, Louisville 0 2017 - Florida St. 2, LOUISVILLE	2018 - MIAMI 1, Florida St. O (OT) 2019 - FLORIDA ST. 3, Miami O
	2020 - FLORIDA ST. 1, Louisville 0	2019 - FLORIDA 31. 3, IVIIAIIII U
		MIDDLE TENNESSEE3-0
	LOYOLA COLLEGE (MD)2-0	Home 2-0 • Away 1-0 • Neutral 0-0
	Home 1-0 • Away 0-0 • Neutral 1-0 2001 - FLORIDA ST. 2, Loyola 0	2010 - FLORIDA ST. 3, Middle Tennessee O (NCAA) 2016 - Florida St. 3, MIDDLE TENNESSEE O
	2006 - Florida St. 3, Loyola 1 (at Tempe, Ariz.)	2018 - FLORIDA ST. 3, Middle Tennessee 0
	LOYOLA Chicago1-0	MILWAUKEE1-0 Home 0-0 • Away 0-0 • Neutral 1-0
	Home 1-0 • Away 0-0 • Neutral 0-0 2018 - FLORIDA ST. 1, Loyola Chicago O (NCAA)	2020 - Florida St. 3, Milwaukee O (NCAA - Cary, N.C.)
	2010 Teoritarion i, Edyord Ornologo o (Norm)	ESES FISHING St. S, MINWAGNOS S (NO.W. Sary, M.S.)
	LOYOLA MARYMOUNT1-0	MINNESOTA2-0
	Home 0-0 • Away 1-0 • Neutral 0-0	Home 1-0 · Away 1-0 · Neutral 0-0
	2005 - Florida St. 2, Loyola Marymount 1 (2ot)	2012 - Florida St. 3, MINNESOTA 2 2014 - FLORIDA ST. 4, Minnesota 1
	MARQUETTE2-1	EGT TEGNIENCON I, MININGSOCA I
	Home 2-0 • Away 0-0 • Neutral 0-1	MISSISSIPPI4-0-1
	1995 - Marquette 1, Florida St. 0 (at Clemson, S.C.)	Home 4-0 • Away 0-0 • Neutral 0-0-1
	2010 - FLORIDA ST. 3, Marquette O (NCAA) 2011 - FLORIDA ST. 3, Marquette 1	1996 - Florida St. 2, Mississippi 2 (at Atlanta, Ga.) 2002 - FLORIDA ST. 2, Mississippi 0 (NCAA)
	LOTI TEORIDA ST. S, Marquette I	2003 - FLORIDA ST. 2, Mississippi o (NCAA)
	MARYLAND13-8-1, 11-7-1	2013 - FLORIDA ST. 3, Mississippi 1 (NCAA)
	Home 6-5 • Away 5-3-1 • Neutral 2-0	2017 - FLORIDA ST. 5, Mississippi O (NCAA)
	1995 - Maryland 5, FLORIDA ST. 1 1996 - MARYLAND 2, Florida St. 0	MISSISSIPPI VALLEY STATE2-0
	1996 - Maryland 2, Florida St. 0 1997 - Maryland 4, FLORIDA ST. 0	Home 1-0 • Away 0-0 • Neutral 1-0
	1998 - Florida St. 3, MARYLAND 2 (ot)	2008 - Florida St. 7, Mississippi Valley St. 0 (NCAA - Auburn, Ala.)
	1999 - Maryland 1, FLORIDA ST. O	2012 - FLORIDA ST. 6, Mississippi Valley St. 0 (NCAA)
	2000 - MARYLAND 2, Florida St. 0	MICCOURT
	2001 - FLORIDA ST. 2, Maryland 0 2001 - Florida St. 7, Maryland 2 (ACC - Winston-Salem, N.C.)	MISSOURI0-1-1 Home 0-0-1 • Away 0-1 • Neutral 0-0
	2002 - Florida St. 1, MARYLAND 0	2000 - MISSOURI 2, Florida St. 1

1	
٦	
	RECORDS
	2002 - Maryland 4, FLORIDA ST. 2 (ACC)
	2003 - FLORIDA ST. 2, Maryland 1 2003 - Florida St. 1, Maryland 0 (ACC - Cary, N.C.)
	2004 - Florida St. 1, MARYLAND 1 (2ot)
4	2005 - FLORIDA ST. 3, Maryland 1
	2006 - Florida St. 1, MARYLAND 0
	2007 - FLORIDA ST. 2, Maryland 0 2008 - Florida St. 1, MARYLAND 0 (ot)
	2009 - FLORIDA ST. 2, Maryland 1
	2010 - MARYLAND 2, Florida St. 1
	2011 - Maryland 3, FLORIDA ST. 0
	2012 - FLORIDA ST. 1, Maryland 0 2013 - FLORIDA ST. 2, Maryland 1
	EDIO FEDITORIO I. E, Maryiana I
	MEMPHIS1-
	Home 0-0 • Away 0-0 • Neutral 1-0
	1995 - Florida St. 3, Memphis 1 (at Baton Rouge, La.)
	MERCER6-
	Home 4-0 • Away 2-0 • Neutral 0-0
	1998 - Florida St. 4, MERCER 3
X	1999 - FLORIDA ST. 4, Mercer 1 2005 - FLORIDA ST. 2, Mercer 0
8	2010 - Florida St. 3, MERCER O
	2011 - FLORIDA ST. 4, Mercer O
	2016 - FLORIDA ST. 2, Mercer 0
g	MIAMI16-4, 12-
	Home 9-1 • Away 7-3 • Neutral 0-0
	1998 - MIAMI 4, Florida St. 2
	1999 - Miami 3, FLORIDA ST. 0 2000 - Florida St. 3, MIAMI 1
3	2001 - FLORIDA ST. 3, Miami 1
	2002 - Florida St. 2, MIAMI 1
C	2003 - FLORIDA ST 7, Miami 1
4	2004 - Florida St.1, MIAMI 0 2005 - Florida St. 3, MIAMI 1
1	2006 - FLORIDA ST. 2, Miami 0
	2007 - FLORIDA ST. 4, Miami 1
	2008 - Florida St. 2, MIAMI O
	2009 - FLORIDA ST. 4, Miami 1 2010 - Florida St. 2, MIAMI 0
4	2011 - FLORIDA ST. 4, Miami 2
4	2012 - MIAMI 1, Florida St. O
	2013 - FLORIDA ST. 4, Miami 0
	2014 - Florida St. 3, MIAMI 0 2016 - FLORIDA ST. 1, Miami 0
	2018 - MIAMI 1, Florida St. 0 (OT)
	2019 - FLORIDA ST. 3, Miami O
	MIDDLE TENNESSEE3-
	Home 2-0 • Away 1-0 • Neutral 0-0
	2010 - FLORIDA ST. 3, Middle Tennessee O (NCAA)
	2016 - Florida St. 3, MIDDLE TENNESSEE 0
	2018 - FLORIDA ST. 3, Middle Tennessee O
	MILWAUKEE1-
	Home O-O • Away O-O • Neutral 1-O
	2020 - Florida St. 3, Milwaukee O (NCAA - Cary, N.C.)
	MINNESOTA2-
	Home 1-0 • Away 1-0 • Neutral 0-0
	2012 - Florida St. 3, MINNESOTA 2

73

Home 2-0 • Away 0-0 • Neutral 0-0 2013 - FLORIDA ST. 4, Colorado O (NCAA) 2019 - FLORIDA ST. 3, Colorado 2 (ot)

ALL-TIME OPPONENT RECORDS

Home O-O · Away O-1 · Neutral O-O 1995 - NEBRASKA 6, Florida St. O **NEW MEXICO..** Home 1-0 • Away 1-0 • Neutral 0-0 2011 - FLORIDA ST. 1, New Mexico O 2015- Florida St. 3, NEW MEXICO 1

2002 - FLORIDA ST. 2, Missouri 2 (2ot)

NORTH CAROLINA11-29-4, 5-18-2 Home 4-9 • Away 2-10-3 • Neutral 5-10-1 1995 - NORTH CAROLINA 3, Florida St. 1 (ot) 1995 - North Carolina 9, Florida St. 0 (ACC - College Park, Md.) 1996 - North Carolina 9, FLORIDA ST. 0 1996 - North Carolina 7, Florida St. 1 (ACC - Clemson, S.C.) 1997 - NORTH CAROLINA 9, Florida St. O 1997 - North Carolina 5, Florida St. O (ACC - Winston-Salem, N.C.) 1998 - North Carolina 7, FLORIDA ST. 0 1999 - North Carolina 9, Florida St. 0 (Winston-Salem, N.C.) 1999 - NORTH CAROLINA 4, Florida St. 0 (ACC) 2000 - FLORIDA ST. 3, North Carolina 2 (2ot) 2000 - North Carolina 3, Florida St. 0 (ACC - Durham, N.C.) 2001 - NORTH CAROLINA 4, Florida St. 1 2001 - North Carolina 4, Florida St. 0 (ACC - Winston-Salem, N.C.)

2002 - North Carolina 5, FLORIDA ST. 1 2003 - NORTH CAROLINA 1, Florida St. 0 2003 - North Carolina 3, Florida St. 2 (ACC - Cary, N.C.) 2004 - North Carolina 4, FLORIDA ST. 0 2005 - North Carolina 4, FLORIDA ST. 1 2005 - Florida St. 1, NORTH CAROLINA 1 (2ot, NCAA) 2006 - NORTH CAROLINA 2, Florida St. 1 2006 - North Carolina 2, Florida St. 1 (ot, ACC - Cary, N.C.) 2007 - North Carolina 2, FLORIDA ST. 1 (ot) 2007 - North Carolina 1, Florida St. O (ACC - Lake Buena Vista, Fla.)

2008 - Florida St. 2, NORTH CAROLINA 2 (2ot) 2009 - FLORIDA ST. 3, North Carolina 2 (2ot) 2009 - North Carolina 3, Florida St. O (ACC - Cary, N.C.) 2010 - NORTH CAROLINA 1, Florida St. O 2011 - North Carolina 2, FLORIDA ST. O 2011 - Florida St. 1, NORTH CAROLINA O (20t, ACC 1st Rd)

2013 - FLORIDA ST. 1, North Carolina O 2013 - Florida St. 2, North Carolina 1 (ot, ACC - Cary, N.C.) 2014 - Florida St. 1, NORTH CAROLINA 1 (2ot) 2015 - FLORIDA ST. 1, North Carolina O

2012 - Florida St. 1, NORTH CAROLINA O

2015 - Florida St. 2, North Carolina 1 (ACC - Cary N.C.) 2016 - NORTH CAROLINA 1, Florida St. 0 2016 - Florida St. O, North Carolina O (2ot, ACC - Charleston, S.C.) 2017 - North Carolina 1, FLORIDA ST. 0 2017 - NORTH CAROLINA 2. Florida St. 1 (ACC - Cary, N.C.)

2018 - North Carolina 1, FLORIDA ST. 0 2018 - Florida St. 3, North Carolina 2 (ACC - Cary, N.C.) 2018 - Florida St. 1, North Carolina O (NCAA Championship - Cary, N.C.) 2019 - NORTH CAROLINA 2, Florida St. O 2020 - Florida St. 3, North Carolina 2 (ACC Cary, N.C.)

UNC CHARLOTTE. Home O-O • Away O-O • Neutral O-1 2002 - Charlotte 4, Florida St. 3 (at Miami, Fla.)

Home 1-0 • Away 1-1 • Neutral 0-0 1997 - UNC GREENSBORO 3, Florida St. 2 2015 - Florida St. 6, UNC GREENSBORO O 2017 - FLORIDA ST. 3, UNC Greensboro O

NC STATE18-3-3, 18-3-3 Home 10-0-2 • Away 8-3-1 • Neutral 0-0

1995 - NC STATE 3, Florida St. 0 1996 - FLORIDA ST. 4, NC State 2 1997 - NC STATE 4, Florida St. 1 1998 - NC STATE 2, Florida St. 1 1999 - FLORIDA ST. 2, NC State 2 (2ot) 2000 - NC STATE O, Florida St. O (2ot) 2001 - FLORIDA ST. 2, NC State 1 (ot) 2002 - Florida St. 5, NC STATE 1 2003 - FLORIDA ST. 1. NC State O 2004 - Florida St. 3, NC STATE 2 2005 - FLORIDA ST. 3, NC State 1

2006 - Florida St. 2, NC STATE 0 2007 - FLORIDA ST. 4, NC State 1 2008 - Florida St. 5, NC STATE 2 2009 - FLORIDA ST. 2, NC State O 2010 - Florida St. 4, NC STATE 1 2011 - FLORIDA ST. 2, NC State O 2012 - Florida St. 2, NC STATE O 2013 - FLORIDA ST. 1, NC State 0 2014 - Florida St. 4, NC STATE O 2015 - FLORIDA ST. 4, NC State O 2016 - Florida St. 1, NC STATE O 2017 - FLORIDA ST. 1, NC State O 2018 - FLORIDA ST. 1. NC State 1 (2ot)

NORTH FLORIDA Home 2-0 • Away 1-0 • Neutral 0-0 1996 - Florida St. 4, NORTH FLORIDA 1 2007 - FLORIDA ST. 7, North Florida O 2011 - FLORIDA ST. 5, North Florida 0

NOTRE DAME

Home 3-2 · Away 2-1 · Neutral 3-1 2006 - Notre Dame 2, Florida St. 1 (NCAA - Cary, N.C.) 2007 - Florida St. 3, Notre Dame 2 (NCAA - College Station, Texas) 2008 - NOTRE DAME, 2, Florida St. 0 (NCAA) 2009 - Notre Dame 2, FLORIDA ST. 0 (NCAA) 2012 - FLORIDA ST. 1, Notre Dame O (NCAA) 2013 - FLORIDA ST. 2, Notre Dame 1 (2ot) 2014 - Florida St. 3, Notre Dame 1 (ACC - Greensboro, N.C.) 2015 - Florida St. 1, NOTRE DAME O 2017 - Notre Dame 4, FLORIDA ST. 3 2018 - Florida St. 4, NOTRE DAME O 2020 - FLORIDA ST. 5, Notre Dame O 2020 - Florida St. 2, Notre Dame O (ACC - Cary. N.C.)

Home 0-0 • Away 0-0 • Neutral 0-1 2000 - Ohio St. 2, Florida St. 1 (at Columbia, Mo.)

Home 1-0 • Away 1-0 • Neutral 0-0 2013 - FLORIDA ST. 1, Oklahoma 0 2014 - Florida St. 1, OKLAHOMA O OKI AHOMA STATE .. Home 0-0-1 • Away 1-0 • Neutral 0-0 2013 - FLORIDA ST. 1, Oklahoma St. 1 (2ot) 2014 - Florida St. 2, OKLAHOMA ST. 1 (2ot)

Home 1-0 • Away 1-0 • Neutral 0-0 2000 - Florida St. 1, OREGON O 2002 - FLORIDA ST. 2, Oregon 1 OREGON STATE.

Home 1-0-1 • Away 2-0 • Neutral 0-0 2000 - Florida St. 2, OREGON ST. 1 2002 - FLORIDA ST. O, Oregon St. O (2ot) 2011 - Florida St. 1, OREGON ST. O 2013 - FLORIDA ST. 1, Oregon St. 0

Home 2-1 • Away 1-0 • Neutral 1-1 2003 - Penn St. 2, FLORIDA ST. 1 2008 - Florida St. 4, PENN ST. 1 2009 - FLORIDA ST. 2, Penn St. 1 2012 - Penn St. 2, Florida St. 1 (ot, NCAA - San Diego, Calif.) 2018 - FLORIDA ST. 1, Penn State O (NCAA) 2020 - Florida St. 3, Penn State 1 (NCAA R16)

Home 4-0 • Away 4-0 • Neutral 0-0 2013 - FLORIDA ST. 4, Pitt 0 2014 - Florida St. 3, PITT 0 2015 - FLORIDA ST. 6. Pitt 0 2016 - Florida St. 2, PITT 0 2017 - FLORTDA ST. 2, Pitt 1

2019- FLORIDA ST. 1, Pitt 2020 - Florida State. 4, PITT 1

Home 2-0 • Away 0-2 • Neutral 1-1 2001 - Portland 3, Florida St. 1 (at Winston-Salem, N.C.) 2006 - FLORIDA ST. 2, Portland 1 2007 - PORTLAND 2, Florida St. 1 (ot)

2011 - PORTLAND 2, Florida St. 1 2011 - Florida St. 3, Portland 1 (NCAA - Memphis, Tenn.) 2014 - FLORIDA ST. 1, Portland O

Home 3-0 • Away 1-0 • Neutral 0-0 2011 - FLORIDA ST. 2, Samford O (NCAA) 2016 - FLORIDA ST. 4, Samford O (NCAA) 2017 - Florida St. 4, SAMFORD 2 2019- FLORIDA ST. 6, Samford O

SAN DIEGO STATE Home O-O • Away O-O • Neutral 1-O 2003 - Florida St. 6, San Diego St. 1 (at Lawrence, Kan.)

SANTA CLARA Home 0-0 • Away 0-0 • Neutral 0-2 2001 - Santa Clara 4, Florida St. 1 (at Winston-Salem, 2020 - Santa Clara 1, Florida State 1 (4-1) (NCAA Champ

SOUTH ALABAMA. Home 9-0 • Away 2-1 • Neutral 0-0 1996 - Florida St. 3, SOUTH ALABAMA O 1997 - FLORIDA ST. 2, South Alabama 1 1999 - FLORIDA ST. 5, South Alaba 2000 - Florida St. 2, SOUTH ALABAMA 0 2009 - FLORIDA ST. 8, South Alabama 0 2013 - FLORIDA ST. 5, South Alabama O (NCAA) 2014 - FLORIDA ST. 5, South Alabama O (NCAA) 2015 - FLORIDA ST. 5, South Alabama O (NCAA) 2016 - SOUTH ALABAMA 1, Florida St. O 2017 - FLORIDA ST. 2, South Alabama 1 2018 - FLORIDA ST. 2, South Alabama 0 2019 - FLORIDA ST. 2, South Alabama O (NCAA)

SOUTH CAROLINA 1-0-1 Home 1-0 • Away 0-0 • Neutral 0-0-1 2008 - Florida St. 3, South Carolina 3 (2ot, at Auburn, Ala.) 2014 - FLORIDA ST. 5, South Carolina O (NCAA)

.10-0-1

Home 6-0-1 • Away 4-0 • Neutral 0-0 1997 - Florida St. 1, USF O 1998 - FLORTDA ST. 1. USF 1 (2nt) 1999 - Florida St. 1, USF O 2000 - FLORIDA ST. 2, USF 1 (2ot) 2001 - Florida St. 1, USF 0 2002 - FLORIDA ST. 3, USF 2 2003 - Florida St. 3, USF O 2004 - FLORIDA ST. 2, USF 0 2010 - FLORIDA ST. 2, USF 1 (NCAA) 2018 - FLORIDA ST. 3, USF 1 (NCAA) 2019 - FLORIDA ST. 2, USF 1 (NCAA)

SOUTHEASTERN LOUISIANA. Home 2-0 • Away 0-0 • Neutral 0-0 2009 - FLORIDA ST. 4, SE Louisiana 1 (NCAA) 2015 - FLORIDA STATE 3, SE Louisiana O

SOUTHERN CALIFORNIA .. Home 1-1-2 • Away 1-1 • Neutral 1-1 2003 - Southern California 2, FLORIDA ST. 1 2004 - FLORIDA ST. 2, Southern California 1 2005 - Florida St. 4, SOUTHERN CALIFORNIA O 2007 - Southern California 2, Florida St. O (NCAA - College Station, Texas) 2015 - Florida St. 1, Southern California O (Albuquerque, N.M) 2018 - FLORIDA ST. O. Southern California O 2018 - FLORIDA ST. 1, Southern California 1 (NCAA) 2019 - SOUTHERN CALIFORNIA 3, Florida St. 1 (ot)

Home 1-0 • Away 0-0 • Neutral 0-0 2014 - FLORIDA ST. 4, St John's O Home 0-0 • Away 0-2 • Neutral 2-1

The state of the s

2010 - STANFORD 5, Florida St. O (NCAA) 2011 - Stanford 3, Florida St. O (NCAA - Kennesaw, Ga.) 2014 - Florida St. 2, Stanford O (NCAA - Boca Raton, Fla.) 2017 - STANFORD 1, Florida St. O (NCAA - Stanford, Calif.) 2018 - Florida St. 2, Stanford O (NCAA - Cary, N.C.)

STETSON Home 5-0 • Away 3-0 • Neutral 0-0 1997 - FLORIDA ST. 3, Stetson 0 1998 - Florida St. 4, STETSON O 1999 - Florida St. 4, STETSON 0 2004 - FLORIDA ST. 1, Stetson 0 (ot) 2006 - FLORIDA ST. 2, Stetson 1 2009 - Florida St. 3, STETSON 0 2010 - FLORIDA ST. 6, Stetson 0 2014 - FLORIDA ST. 7. Stetson O

SYRACUSE .. Home 1-0 • Away 2-0-1 • Neutral 1-0 1998 - Florida St. 3, Syracuse 2 (at Athens, Ga.) 2013 - Florida St. 1, SYRACUSE 0 (ot) 2014 - FLORIDA ST. 2, Syracuse 0 2016 - Florida St. 1, SYRACUSE 1 (2ot) 2019 - Florida St. 1, SYRACUSE 0

Home 1-0 • Away 0-0 • Neutral 0-0 2019 - FLORIDA ST. 2, TCU 0

TENNESSEE Home 1-0 • Away 0-1 • Neutral 0-0 1996 - FLORIDA ST. 5, Tennessee O 1997 - TENNESSEE 4, Florida St. 1

Home 1-0 • Away 0-0 • Neutral 0-0 2007 - FLORIDA ST. 4, Texas 0 (NCAA)

TEXAS ASM ..

Home 5-0 • Away 1-1 • Neutral 0-0 1999 - TEXAS A&M 2, Florida St. 1 2000 - FLORIDA ST. 4, Texas A&M 1 2009 - FLORIDA ST. 2, Texas A8M 1 (2ot, NCAA) 2012 - FLORIDA ST. 4, Texas A&M O (NCAA) 2015 - FLORIDA ST. 3, Texas A&M 1 2015 - FLORIDA ST. 5, Texas A&M 0 (NCAA) 2016 - Florida St. 1, TEXAS A&M 0

TEXAS TECH. Home 1-0 • Away 0-0 • Neutral 0-0 2012 - FLORIDA ST. 3, Texas Tech 2 (2ot, NCAA)

Home 3-0 • Away 1-0 • Neutral 0-0 2007 - FLORIDA ST. 8, Troy O 2016 - FLORIDA ST. 1, Troy O (ot) 2017 - Florida St. 4, TROY 1 2018 - FLORIDA ST 5, Troy 0

Home O-O • Away O-O • Neutral O-1 2016 - Utah 2, Florida St. O (NCAA - Los Angeles, Calif.) Home 1-0 • Away 1-0 • Neutral 0-0

2016 - Florida St. 3, VANDERBILT O 2018 - FLORIDA ST. 1, Vanderbilt O VILLANOVA Home 0-0 • Away 1-0 • Neutral 0-0 2019 - Florida St. 5, VANDERBILT 0

VTRGTNTA ...9-21-7. 4-17-4 Home 3-7-3 • Away 1-9-1 • Neutral 4-4-2 1995 - VIRGINIA 6, Florida St. O

1997 - VIRGINIA 2, Florida St. 1 1998 - Virginia 4, FLORIDA ST. 3 (ot) 1998 - Virginia 2, Florida St. O (ACC - Orlando, Fla.) 1999 - VIRGINIA 1, Florida St. O 2000 - Virginia 1, FLORIDA ST. 0 2001 - VIRGINIA 3, Florida St. 2 2001 - Florida St. O, Virginia O (4ot, ACC - Winston-Salem, N.C.) 2002 - Virginia 2, FLORIDA ST. 1 2003 - VIRGINIA 3, Florida St. 2 2004 - Virginia 1, FLORIDA ST. 0 2005 - VIRGINIA 1, Florida St. 0 2005 - Virginia 2, Florida St. D (ACC - Cary, N.C.) 2006 - FLORIDA ST. O, Virginia O (2ot) 2007 - Florida St. 1, VIRGINIA 1 (2ot) 2008 - Virginia 1, FLORIDA ST. 0 2008 - VIRGINIA 1, Florida St. 0 2010 - FLORIDA ST. 0, Virginia 0 (20t) 2011 - VIRGINIA 4, Florida St. 3 (ot)

2011 - Florida St. 2, Virginia 1 (ACC - Cary, N.C.) 2011 - FLORIDA ST. 3, Virginia 0 (NCAA) 2012 - FLORIDA ST. 1, Virginia 0 (ot) 2012 - Virginia 4, Florida St. 2 (ACC - Cary, N.C.) 2013 - VIRGINIA 1, Florida St. 0 (ot) 2014 - FLORIDA St. 1, Virginia 0 2014 - Florida St. 1, Virginia 0 (ACC - Greensboro, N.C.) 2014 - Florida St. 1, Virginia O (NCAA - Boca Raton, Fla.) 2015 - VIRGINIA 1, Florida St. 0 2015 - Florida St. 2, Virginia 2 (2ot) (ACC- Cary, N.C.) 2016 - FLORIDA ST. 1, Virginia 1 (ot) 2018 - Florida St. 2, VIRGINIA O 2018 - Florida St. 3, Virginia 1 (ACC - Cary, N.C.) 2019 - Virginia 1, FLORIDA ST. 0 (2ot)

2019 - Virginia 2, Florida St. 1 (ACC - Cary, N.C.) 2020 - Florida State 4, VIRGINIA 3 2020 - Florida State O, Virginia O (3-0) (NCAA College Cup - Cary, N.C.) VIRGINIA TECH ..

Home 7-0 • Away 8-0-1 • Neutral 4-0-1 2002 - Florida St. 1, Virginia Tech O (at Miami, Fla.) 2004 - FLORIDA ST. 1 Virginia Tech O 2005 - Florida St. 3, VIRGINIA TECH O 2006 - FLORIDA ST. 2 Virginia Tech 1 2007 - Florida St. 1. VIRGINIA TECH O 2008 - FLORIDA ST. 3, Virginia Tech 1 2008 - Florida St. O, Virginia Tech O (2ot, ACC - Cary, N.C.)
2009 - Florida St. 2, VIRGINIA TECH 1 2009 - Florida St. 2, Virginia Tech O (ACC - Cary, N.C.) 2010 - FLORIDA ST. 2, Virginia Tech O 2011 - Florida St. 2, VIRGINIA TECH O 2012 - FLORIDA ST. 1, Virginia Tech O 2013 - Florida St. 2, VIRGINIA TECH 1 2013 - Florida St. 1, Virginia Tech O (ACC - Cary, N.C.) 2013 - Florida St. 3, Virginia Tech 2 (NCAA - Cary, N.C.) 2014 - FLORIDA ST. 2, Virginia Tech 1 2015 - Florida St. O, VIRGINIA TECH O (2ot) 2017 - Florida St. 2, VIRGINIA TECH O 2018 - FLORIDA ST. 3, Virginia Tech O

WASHINGTON STATE . Home 1-0 • Away 1-0 • Neutral 0-0 2009 - FLORIDA ST. 4, Washington St. 1 2010 - Florida St. 1, WASHINGTON ST. 0

2019 - Florida St. 3, VIRGINIA TECH 2 (2ot)

2020 - Florida St. 4, VIRGINIA TECH O

Home 8-3 • Away 3-8-2 • Neutral 2-1-3 1995 - WAKE FOREST 4, Florida St. 1 1996 - Wake Forest 1, FLORIDA ST. O 1997 - WAKE FOREST 2, Florida St. 1 1998 - Wake Forest 3, FLORIDA ST. 1 1999 - WAKE FOREST 2, Florida St. 1 2000 - FLORIDA ST. 2, Wake Forest 0 2000 - Florida St. 1, Wake Forest 1 (2ot, ACC - Durham, N.C.) 2001 - WAKE FOREST 4, Florida St. 2 2002 - Wake Forest 3, FLORIDA ST. 2 (2ot) 2003 - WAKE FOREST 0, Florida St. 0 (2ot) 2003 - Florida St. 2, Wake Forest 1 (ACC - Cary, N.C.) 2004 - FLORIDA ST. 1, Wake Forest O

SHING ALL-TIME OPPONENT RECORDS 2006 - Florida St. 3, WAKE FOREST 2 2006 - Florida St. O, Wake Forest O (2ot, ACC - Cary, N.C.) 2007 - WAKE FOREST 3, Florida St. 2 2007 - Florida St. 5, Wake Forest 2 (ACC - Lake Buena Vista, Fla.) 2008 - FLORIDA ST. 5, Wake Forest O 2009 - WAKE FOREST 3, Florida St. 0 2010 - FLORIDA ST. 1, Wake Forest O (ot) 2010 - Wake Forest 3, Florida St. 1 (ACC - Cary, N.C.) 2011 - WAKE FOREST 2, Florida St. O 2011 - Florida St. 1, Wake Forest 1 (2ot, ACC - Cary, N.C.) 2012 - FLORIDA ST. 1, Wake Forest O 2013 - Florida St. O, WAKE FOREST O (2ot) 2016 - FLORIDA ST. 3, Wake Forest 0 2017 - WAKE FOREST 2. Florida State 1 2018 - FLORIDA ST. 2, Wake Forest 1 2019 - Florida St. 2, WAKE FOREST 1 2020 - Florida St. 4, WAKE FOREST 0

> WEST FLORIDA. Home 1-0 · Away 1-0 · Neutral 0-0 1995 - FLORIDA ST. 5, West Florida 1 1996 - Florida St. 4, WEST FLORIDA 1 WEST VIRGINIA ..

Home O-O • Away 1-O • Neutral O-O 2003 - Florida St. 3, WEST VIRGINIA 2 (NCAA) WTSCONSTN.... Home 1-0 • Away 1-0 • Neutral O-0 2018 - Florida St. 3, WISCONSIN O 2019 - FLORIDA ST. 1, Wisconsin O (ot)

...1-0

WOFFORD. Home 1-0 • Away 0-0 • Neutral 0-0 1997 - FLORIDA ST. 5, Wofford 1

WRIGHT STATE. Home 1-0 • Away 0-0 • Neutral 0-0 1999 - FLORIDA ST. 3, Wright St. 0

All CAPS denotes home team First record indicates all-time record vs. opponent Second record indicates ACC regular season record vs.



MALE BECAR

WOMEN'S SOCCER

r	GAME.	ER RECORDS APPEARANCES	
	104	Kristin Grubka11-	14
	103	Michaela Hahn12- Carson Pickett12-	
	103	Jamia Fields11-	
	100	Katrin Schmidt	
	98	Tiffany McCarty08-09, 11-	
	98	Kirsten Crowley13-	16
	97	India Trotter03-0	
	96	Kelsey Wys10-	13
	96 96	Ines Jaurena09- Toni Pressley08-	
	96	Amanda DaCosta07-	
	96	Kelly Rowland03-0	
	Dur		2
L		STARTS	
	100 96	Katrin Schmidt05-l Kelsey Wys10-	
	96	Kelly Rowland03-1	
	95	Ines Jaurena09-	
	95	Tiffany McCarty08-09, 11-	12
	95	India Trotter03-0	36
	94	Cassie Miller14-	
	94	Kassey Kallman10-	13
	94	Tiana Brockway09- Amanda DaCosta07-	1U TS
	34	Amanda DacostaOr	10
	POINT		
	150	Tiffany McCarty (63g, 24a)08-09, 11-	12
	118	Deyna Castellanos (48g, 22a)2016-	19
	111	Dagny Brynjarsdottir (44g, 23a) 11-	14
	102 94	Cindy Schofield (40g, 22a)99-1 Mami Yamaguchi (32g, 30a)05-	U2 07
	85	Jessica Price (25g, 35a)08-09, 11-	12
	78	Sanna Talonen (34g, 10a)07-0	38 C
	75	Maren Vik Edvardsen (28g, 19a) 98-	01
	70	Selin Kuralay (29g, 12a)05-(36
	70	Leah Gallegos (28g, 14a)	04
	69	Camie Bybee (24g, 21a)01-0	J4
	GOALS	and the second second	
	63	Tiffany McCarty08-09, 11-	12
	48	Deyna Castellanos16-	19
	44	Dagny Brynjarsdottir11-	14
	40 34	Cindy Schofield99-1 Sanna Talonen07-0	טב יס
	32	Mami Yamaguchi	
	29	Selin Kuralay05-0	36
	28	Leah Gallegos02-0	
	28	Maren Vik Edvardsen98-	
	27	Berglind Thorvaldsdottir12-	15
	ASSIS	TS	
	35	Jessica Price	12
	31	Megan Campbell13-	
	31	Carson Pickett12-	
	30	Jamia Fields11-	
	30	Mami Yamaguchi05-	07
	25 24	Amber Tollefson	.19
	24	Amanda DaCosta07-	
	23	Dagny Brynjarsdottir11-	
	22	Deyna Castellanos16-	19
	22	Cindy Schofield99-1	02
	55	Kaycie Tillman2015-	18
	GAME-	WINNING GOALS	
	20	Deyna Castellanos16-	19
	19	Dagny Brynjarsdottir11-	14
	14	Tiffany McCarty08-09, 11-	12
	12 11	Sanna Talonen07-0 Jessica Price	12 12
	11	Selin Kuralay05-03-11-	
	11	Leah Gallegos02-(
	11	0:1-0-1-6:-1-1 00 1	00

11 Cindy Schofield......

	WHE REU		
10 10	Megan Connolly Cheyna Williams	. 15-18 14-15	
GAME- 12 12 10 10 10	WINNING ASSISTS Megan Campbell	l, 11-12 .07-10 05-07	
MULTI: 13 9 6 6 6 6	-GOAL GAMES Tiffany McCarty	07-08 . 16-19 11-14 05-06 02-03	
\$HOTS 344 283 232 218 207 202 197 194 183 161 154	Deyna Castellanos (48 goals)	, 11-12 11-14 11-14 05-07 99-02 05-06 02-04 08-11	
GOAL MINUT	KEEPING (CAREER)		I
8538 8518 5926 4647 4449 3923	Cassie Miller	. 10-13 04-06 95-98 07-09	
WINS	Juy Mickenzie	.01-04	
74 69 46 36 26 26	Kelsey Wys Cassie Miller Ali Mims O1, Erin McNulty Joy McKenzie Melissa Juhl	14-17 04-06 07-09 .01-04	9
SAVES 297 297 235 212 204 176	Melissa Juhl (120 GA)	. 10-13 04-06 14-17 99-00	
SHUTO 48.0	UTS Cassie Miller	14-17	,
45.0 21.5 13.5 13.0 13.0 13.0	Kelsey Wys Ali Mims	. 10-13 04-06 .01-04 . 18-19 07-09	
	AGAINST AVERAGE (min 2000 minu	ites)	
0.39_{-}	Rrooke Rollinger 19 124 20189 min		
0.39 0.57 0.70	Brooke Bollinger (9 GA, 2089 min) Cassie Miller (54 GA, 8358 min) Kate Milstead (17 GA, 2199 min) Kelsey Wys (70 GA, 8518 min)	14-17 07-08	

		14-
$\mathbb{R}\mathbb{I}$	15	P
61 57 52 41 41	Ali Mims	95-98 07-09 .01-04
NDI\ OINT	/IDUAL SEASON RECORDS	
66 42 42 42 41 41 41 41 39 39	Mami Yamaguchi (24g, 18a). Tiffany McCarty (18g, 10a). Jessica Price (16g, 10a). Sanna Talonen (18g, 6a). Cindy Schofield (17g, 8a). Deyna Castellanos (19g, 3a). Tiffany McCarty (17g, 7a). Selin Kuralay (16g, 9a) Tiffany McCarty (17g, 5a). Leah Gallegos (18g, 3a)	2011 .2009 2007 2001 2017 .2009 .2005 2012
OALS		0007
24 19 18 18 17 17 16 16 16	Mami Yamaguchi. Deyna Castellanos Tiffany McCarty Sanna Talonen Leah Gallegos Tiffany McCarty Cindy Schofield Dagny Brynjarsdottir Jessica Price Sanna Talonen Selin Kuralay	2017 2011 2007 .2003 3 2012 2001 2014 2009 2008
SSIS 18	TS Mami Yamaguchi	2007
13 13 12 11 11 10 10 10	Carson Pickett Megan Campbell Megan Campbell Deyna Castellanos Amber Tollefson Megan Connolly Jessica Price Katrin Schmidt Julia Schnugg Maren Vik Edvardsen	2014 2013 2014 2019 2003 2015 3.2012 2007
	ATTEMPTED	2010
114 109 108 108 95 94 87 84 80 76	Deyna Castellanos (10 goals)	.2003 2007 .2006 2019 .2005 2014 2017 2011
	ON GOAL	2002
60 55 50 50 49 48 47 45 44 42 39	Leah Gallegos (18 goals)	2018 2014 2007 2011 .2009 .2002 2019 2017
AME-\ 8	WINNING GOALS Jessica Price	2009
7 7 7 6	Dessida Frice	2017 2013 .2003

. 10-13 .. 14-17

	W SIDE	BEM		
6	Selin Kuralay	2005	23	Kelsey Wys
6	Cindy Schofield Kelley Poole	2001	19 19	Kelsey Wys Ali Mims Cassie Miller
GAME	-WINNING ASSISTS		18 18	Erin McNulty
7 6	Jessica Price Megan Campbell	2012 2014	18	Ali Mims
5	Becky Edwards	2006		LOSSES
5 4	Amber Tollefson Carson Pickett		12 11	Melissa Juhl Jamie Gurtov
4	Cheyna Williams Megan Campbell		10 8	Melissa Juhl Sarah Crawford
4	Michaela Hahn	2013	7	Cassie Miller
44	Jamia Fields Jessica Price		7	Melissa Juhl
4	Lauren Switzer	2009	MOST	
4 4	Amanda DaCosta Mami Yamaguchi		4 4	Cassie Miller Ali Mims
4)	Kelly Rowland	2004	3	Kelsey Wys
4	Maren Vik Edvardsen	5000 8 500I	3	Kate Milstead Erin McNulty
	I-GOAL GAMES	2017	3	Joy McKenzie
6 5	Deyna CastellanosSanna Talonen	2007	3	Kerry York Jamie Gurtov
5 5	Mami Yamaguchi Selin Kuralay	2007	EREC	HMAN RECORD
5	Leah Gallegos	2003	SHOTS	10000
GOAL	KEEPING (SEASON)	NO TO	73 68	Tiffany McCarty Sanna Talonen
MINU	TES		67	Megan Connolly
261 237			64 62	Leah Gallegos Emma Breland
235	5:28 Ali Mims	2006	53	Julia Schnugg
2309 2273			52 52	Jenna Nighswonge Yujie Zhao
2219	8:02 Cassie Miller	2015	POINT	Te William
SAVES		7	42	Sanna Talonen
155 139	Melissa JuhlSarah Crawford		31 28	Emma Breland Megan Connolly
108	Jamie Gurtov	1998	28	Tiffany McCarty
98 91	Kerry York Kelsey Wys		27 24	Camie Bybee Kasey McCall
SHUTO	OUTS		GOALS	
19.0 15.0	Cassie Miller Kelsey Wys		18 12	Sanna Talonen Emma Breland
13.0	Cassie Miller		11	Tiffany McCarty
12.0 11.0	Kelsey WysAli Mims		10 9	Camie Bybee Megan Connolly
10.0	Cristina Roque	2020	9	Kasey McCall
10.0 10.0	Brooke Bollinger Kate Milstead		ASSIS	STS
10.0	Kelsey Wys		10	Megan Connolly
CONS	ECUTIVE SHUTOUT MINUTE	S	10 9	Julia Schnugg Amanda DaCosta
788:	48 Kelsey Wys	2012	8 8	Kaycie Tillman
739: 683:	,		8	Becky Edwards Mami Yamaguchi
589:l 507:l			7 7	Nickolette Driesse Leah Gallegos
487:	27 Brooke Bollinger	2018	7	Camie Bybee
469: 		2008	7	Emma Breland
(minim	S AGAINST AVERAGE um 1000 minutes)		6	-WINNING GOALS Sanna Talonen
0.34 0.40	Cassie Miller (9 GA, 2375 mi Cassie Miller (9 GA, 2032 mi		5 4	Emma Breland Yujie Zhao
0.45	Brooke Bollinger (9 GA, 1808	3 min) 2018	4	Megan Connolly
0.48 0.55	Cristina Roque (8 GA, 150) Kelsey Wys (16 GA, 2614 mir		3	Deyna Castellanos Amanda DaCosta
0.61	Cassie Miller (15GA, 2219 m	in)2015	3	Leah Gallegos
0.65 0.68	Ali Mims (17 GA, 2355 min) Kate Milstead (15 GA, 1992)		3	Camie Bybee
				-WINNING ASSIST
MOST 24	Cassie Miller	2014	5 4	Becky Edwards Mami Yamaguchi
			3	Natalia Kuikka

	OLE REC		
		ૠ ₹ ∦	1 1
23	Kelsey Wys	2013	3
19	Kelsey Wys	2012	3
19	Ali Mims	2005	3
18	Cassie Miller		3
18	Erin McNulty2007 8	2010 - 2009	3
18	Ali Mims		J
TO	All Willia	LUUU	GOA
MOCT	LOSSES		WINS
12	Melissa Juhl	1007	24
			10.00
11	Jamie Gurtov		18
10	Melissa Juhl	1995	16
8	Sarah Crawford		13
7	Cassie Miller		13
7	Melissa Juhl	1996	8
等人			7
MOST	TIES		
4	Cassie Miller	2015	GOAL
4	Ali Mims		0.34
3	Kelsey Wys		0.45
3	Kate Milstead	5008	0.48
3	Erin McNulty		0.76
3	Joy McKenzie		0.94
3			1.59
Jan Jan	Kerry York		1.59
3	Jamie Gurtov	1998	3 11
13 35		THE YEAR	SHU
	HMAN RECORDS		19.0
SHOTS			12.0
73	Tiffany McCarty	2008	10.5
68	Sanna Talonen	2007	10.0
67	Megan Connolly	2015	8.0
64	Leah Gallegos	2002	3.0
62	Emma Breland		2.5
53	Julia Schnugg		
52	Jenna Nighswonger	2010	SAVE
52			155
סכ	Yujie Zhao	cnrg	
DOTNIT			91
POINT			84
42	Sanna Talonen		62
31	Emma Breland		54
28	Megan Connolly		
28	Tiffany McCarty	2008	CAR
27	Camie Bybee		POIN
24	Kasey McCall	1996	55
			52
GOALS			44
18	Sanna Talonen	2007	30
12	Emma Breland		26
11			26
	Tiffany McCarty		24
10	Camie Bybee		
9	Megan Connolly	5012	24
9	Kasey McCall	1996	24
ASSIS	TS		GOAL
10	Megan Connolly	2015	22
10	Julia Schnugg	2003	21
9	Amanda DaCosta	2007	18
8	Kaycie Tillman	2015	13
8	Becky Edwards		12
8	Mami Yamaguchi	2005	11
	Nickolette Driesse	2012	10
7 7			
	Leah Gallegos		10
7	Camie Bybee		10
7	Emma Breland	5000	
			ASSI
	-WINNING GOALS		14
6	Sanna Talonen		14
5	Emma Breland	2000	12
4	Yujie Zhao		12
4	Megan Connolly		11
3	Deyna Castellanos		11
3	Amanda DaCosta		11
3	Leah Gallegos		9
3	Camie Bybee		J

	-		
		15	
7			
		No. 1 and 10 and	0010
13 12	3	Nickolette Driesse Casey Short	
15 05	3	Sanna Talonen	2008 2007
15	3	Leah Gallegos	
19	3	Jez Ratliff	
6	0041	MEEDING	
		KEEPING	
97	WINS 24	Cassie Miller	201/1
38	18	Erin McNulty	
95	16	Kelsey Wys	
95 90	13	Cristina Roque	
17	13	Brooke Bollinger	2018
96	8	Ali Mims	
	7	Kerry York	5001
15	CUVIC	AGAINST AVERAGE	W C
16	0.34	Cassie Miller	2014
13	0.45	Brooke Bollinger	2018
18	0.48	Cristina Roque	
70	0.76	Kelsey Wys	
14	0.94	Erin McNulty	
)2 98	1.59	Ali Mims	5001
	SHUTC	IUTS	3
MA	19.0	Cassie Miller	2014
	12.0	Kelsey Wys	2010
18	10.5	Brooke Bollinger	
27	10.0	Cristina Roque	
15)2	8.0 3.0	Erin McNulty Kerry York	2UU /
)O	2.5	Ali Mims	5001
3	THE PERSON NAMED IN COLUMN TWO IS NOT THE PERSON NAMED IN COLUMN TO PE		2001
19	SAVES		
18	155	Melissa Juhl	
	91	Kelsey Wys	
7	84 62	Erin McNulty	
	54	Kerry York	2001
15			
18		ER RECORDS (ACC GAMES)	
01 96	POINT 55		0 11 10
10	52	Tiffany McCarty (22g, 11a)08-0 Deyna Castellanos (21g, 11a)	9, 11-12 0016-10
	44	Dagny Brynjarsdottir (18g, 8a)	11-14
70	30	Berglind Thorvaldsdottir (13g, 4a)	13-15
00	26	Sanna Talonen (12g, 2a)	07-08
18	26	Cindy Schofield (11g, 4a)	
01	24	Marta Bakowska-Mathews (10g, 4	
15 96	24 24	Tori Huster (9g, 6a) Mami Yamaguchi (9g, 6a)	U8-11
00	E4	Mailii failiaguciii (5g, 0a)	03-01
	GOALS		
15	22	Tiffany McCarty08-0	
13	21	Deyna Castellanos	
27	18	Dagny Brynjarsdottir	
15 16	13 12	Berglind Thorvaldsdottir Sanna Talonen	
)5	11	Cindy Schofield	
13	10	Berglind Thorvaldsdottir	13-14
12	10	Marta Bakowska-Mathews	
01	10	Selin Kuralay	05-06
00	ACCTO	TE	
	ASSIS	Jamia Fields	11-1/1
07	14	Megan Campbell	
00	12	Deyna Castellanos	
18	12	Carson Pickett	12-15
15	11	Tiffany McCarty08-0	
16	11	Casey Short	
07 02	11 9	Megan Connolly	
)2)1	3	U8-U	o, 11 1C

GAME-WINNING GOALS

10 Deyna Castellanos
9 Dagny Brynjarsdottir..
6 Mami Yamaguchi.......

..2006 ..2005 ...2015

A TRADITION OF EXCELLENCE: 2014 & 2018 National Champions • 11 College Cups (2003, '05, '06, '07, '11, '12, 13, '14, '15, '18, '20)

STARTS
96 Kelsey Wys.....
94 Cassie Miller...

... 16-19 11-14 .. 05-07

WOMEN'S SOCCER

	5	Cheyna Williams14-15	E
	5	Ines Jaurena09-12	E
	5	Tiffany McCarty08-09, 11-12	E
	4	Marta Bakowska-Mathews 11-14	Ē
	4	Sanna Talonen	
	4	Selin Kuralay05-06	
	4	Selifi Kuralay05-06	GAM
	MILIT	-GOAL GAMES	GAIV!
	WIULI 1	Tiffany McCarty08-09, 11-12	
		Tillany McCarty08-09, 11-12	
	3	Berglind Thorvaldsdottir13-15	3
	3	Deyna Castellanos16-18	3
	2	Dagny Brynjarsdottir11-14	1 3
	2	Janice Cayman10-11	3
	2	Sanna Talonen07-08	3
	2	Selin Kuralay05-06	A 3
	2	Amber Tollefson	
1	2	Leah Gallegos	
	3	48	
	SHOTS		ASS
	141	Deyna Castellanos16-19	F
	108	Tiffany McCarty08-09, 11-12	
		Devise Contallers and 10.1*	
	141	Deyna Castellanos16-1*	9
	90	Dagny Brynjarsdottir11-14	
	85	Selin Kuralay05-06	307
	68	Mami Yamaguchi05-07	A CALE
		A STATE OF THE STA	1
		KEEPING (ACC CAREER)	L
	WINS		L
	29	Kelsey Wys10-13	0 1- L
	26	Cassie Miller14-17	T. L
	15	Ali Mims01, 04-06	4
	13	Erin McNulty	KIE 7
	9	Joy McKenzie01-04	ELO.
	3	Juy McKelizie01-04	
	SHUTC	NITC	
-	21 21	Cassie Miller14-17	SHU
	50	Kelsey Wys10-13	8
	7	Ali Mims01, 04-06	E
	7 7	Ali Mims01, 04-06 Joy McKenzie	E
	7 7 5	Ali Mims01, 04-06 Joy McKenzie01-04 Erin McNulty07-09	E E
	7 7	Ali Mims01, 04-06 Joy McKenzie	
	7 7 5 5	Ali Mims	
-	7 7 5 5 5	Ali Mims	E E
	7 7 5 5	Ali Mims	5 5 5 4 4
	7 7 5 5 5	Ali Mims	E E E L L L L L L L L L L L L L L L L L
2000	7 7 5 5 5 SAVES	Ali Mims	E E E E E E E E E E E E E E E E E E E
2-116	7 7 5 5 5 SAVES 132 105 95	Ali Mims	E E E L L L
	5 5 5 5 SAVES 132 105 95 81	Ali Mims	E E E E E E E E E E E E E E E E E E E
	5 5 5 5 SAVES 132 105 95 81 73	Ali Mims 01, 04-06 Joy McKenzie 01-04 Erin McNulty 07-09 Kate Milstead 07-08 Kelsey Wys 10-13 Cassie Miller 14-17 Melissa Juhl 95-98 Ali Mims 01, 04-06 Sarah Crawford 99-00	CAF
	5 5 5 5 SAVES 132 105 95 81	Ali Mims	CAF (NCA POIN
	7 7 7 5 5 5 SAVES 132 105 95 81 73 66	Ali Mims	CAF (NCA POIN 28
	7 7 7 5 5 5 SAVES 132 105 81 73 66 CONSE	Ali Mims	CAF (NCA POIN 28
	7 7 7 5 5 5 SAVES 132 105 81 73 66 CONSE 621:10	Ali Mims	CAF (NCA POIN 28 26 26
	7 7 7 5 5 5 5 SAVES 132 105 95 81 73 66 CONSI 621:11 532:23	Ali Mims	CAF (NCA POIN 28 26 22
	7 7 7 5 5 5 5 SAVES 132 105 95 81 73 66 CONSI 621:11 532:25 531:55	Ali Mims	CAF (NCA POIN 28 26 20 20
	7 7 7 5 5 5 SAVES 132 105 95 81 73 66 CONSI 621:10 532:22 469:0	Ali Mims	CAF (NCA POIN 28 26 22 20 20
	7 7 7 5 5 5 5 SAVES 132 105 95 81 73 66 CONSI 621:11 532:25 531:55	Ali Mims	CAF (NCA POIN 28 26 20 20
	7 7 7 5 5 5 5 SAVES 132 105 95 81 73 66 CONSI 621:11 532:2: 531:5: 4404:1: 404:1:	Ali Mims	CAF (NCA POIN 28 26 22 20 20
	7 7 7 5 5 5 5 SAVES 132 105 95 81 73 66 CONSI 621:11 532:25 5469:0 431:33	Ali Mims	CAF (NCA POIN 28 20 20 20 17
	7 7 7 5 5 5 SAVES 132 105 95 81 73 66 CONSI 621:11 532:25 469:0 431:31 404:1 1 376:20	Ali Mims	CAF (NCA POIN 28 20 20 20 17 17 17
	7 7 7 5 5 5 SAVES 132 105 95 81 73 66 CONSI 621:11 532:25 469:0 431:31 404:1 1 376:20	Ali Mims	CAF (NCA POIN 28 20 20 20 17
	7 7 7 5 5 5 SAVES 132 105 95 81 73 66 CONSI 621:11 532:25 469:0 431:33 404:14 376:2 SING (ACC 6	Ali Mims	CAF (NCA POIN 28 20 20 20 17 17 17
	7 7 7 5 5 5 SAVES 132 105 95 81 73 66 CONSI 621:11 532:25 469:0 431:33 404:14 376:2 SING (ACC 6	Ali Mims	CAF (NCA POIN 28 20 20 20 17 17 GOA
	77 77 55 5 5	Ali Mims	CAF (NCA POIN 28 20 20 17 17 17 17
	7 7 7 5 5 5 5 SAVES 132 105 95 81 73 66 CONSI 621:11 532:25 531:55 469:00 431:33 76:20 SING (ACC & POINT 20	Ali Mims	CAF (NCA POIN 28 20 20 17 17 GOA 11 10 10
	7 7 7 5 5 5 5 SAVES 132 105 95 81 73 66 CONSI 621:10 532:2: 531:5: 404:1: 376:2- SING (ACC OF POINT 20 19	Ali Mims	CAF (NCA POIN 28 20 20 17 17 GOA 11 10 8
	7 7 7 5 5 5 5 SAVES 132 105 95 81 73 66 CONSI 532:53 531:53 469:0 431:33 76:24 SING (ACC 6 POINT 20 19 18	Ali Mims	CAF (NCA POIN 28 20 20 20 17 17 GOA 11 10 10
	7 7 7 5 5 5 5 SAVES 132 105 95 66 CONSI 621:15 532:52 469:0 431:3: 404:14 376:20 SING (ACC 6 POINT 20 19 18 17	Ali Mims	CAF (NCA POIN 28 20 20 17 17 GOA 11 10 8
	7 7 7 5 5 5 SAVES 132 105 95 81 73 66 CONSI 621:11 532:25 469:0 431:33 404:14 376:20 SING (ACC 6 POINT 20 19 18 17 17	Ali Mims	CAF (NCAPOIN 28 20 20 20 20 17 17 17 60Al 11 10 10
	7 7 7 5 5 5 5 SAVES 132 105 95 81 73 66 62::1(532:2:531:2) 469::0 431:3:404:1(376:2:531:6) 531:62 POINT 20 19 18 17 17 15	Ali Mims	CAF (NCAF (NCAF POIN 28 20 20 20 20 20 17 17 17 17 4 4 4 4 4 4 4 4 4 4 4 4 4 4
	7 7 7 5 5 5 5 SAVES 132 105 95 81 73 66 621:11 532:25 531:55 469:00 431:33 404:14 376:20 POINT 20 19 18 17 17 15 15 15	Ali Mims	CAF (NCA POIN 28 20 20 20 17 17 17 GOAI 11 10 10 8 8 8 7 7
	7 7 7 5 5 5 5 SAVES 132 105 95 81 73 66 62::1(532:2:531:2) 469::0 431:3:404:1(376:2:531:6) 531:62 POINT 20 19 18 17 17 15	Ali Mims	CAF (NCA POIN 28 20 20 20 17 17 GOA 11 10 10 10 8 8 7 7
	7 7 7 5 5 5 5 SAVES 132 105 95 81 73 66 621:11 532:25 531:55 469:00 431:33 404:14 376:20 POINT 20 19 18 17 17 15 15 15	Ali Mims	CAF (NCA POIN 28 20 20 20 17 17 17 GOAI 11 10 10 8 8 8 7 7

8	/\	·【♥】■□□□□□□□□□□□□□□□□□□□□□□□□□□□□□□□□□□□□	{ •]	
	6	Deyna Castellanos	2018	
	6	Marta Bakowska-Mathews		
	6	Dagny Brynjarsdottir	2013	
	6	Janice Cayman		
	6	Mami Yamaguchi	2007	
GΔ	6 MF-	Cindy Schofield	בטטב	
0,	4	Deyna Castellanos	2019	
	4	Mami Yamaguchi	2007	
	3	Deyna Castellanos	2018	
	3	Megan Connolly		K
	3	Cheyna Williams2013 &		
	3	Marta Bakowska-Mathews		
	3	Jessica Price	2009	
18	3	Sanna Talonen		
	3	Selin Kuralay	2005	
AS	SIS	IS	a. 153	
	6	Deyna Castellanos	2019	
	6	Megan Connolly	2015	R
1	6	Megan Campbell	2013	Y
	5	Megan Campbell	2014 2014	7
	5	Sarah Wagenfuhr	5008 5008	
	4	Kaycie Tillman		
	4	Marta Bakowska-Mathews	2014	
1	4	Jamia Fields2011, 2012 &		
	4	Michaela Hahn		
34	4	Tiffany McCarty		
	4	Teresa Rivera	2005	7
	4	India Trotter		L
	4	Amber Tollefson	2001	
SH	IIITO	UTS		
	8	Cassie Miller	2014	
2	6	Cassie Miller	2016	
	6	Kelsey Wys2010, 2012 8	2013	
	5 5	Kate Milstead		
	4	Caroline Jeffers		
	4	Cassie Miller	2015	
	4	Erin McNulty	2007	
	4	Joy McKenzie	5003	
C.	ARE	ER RECORDS		
(N	CAA T	TOURNAMENT GAMES)		
	INT:			
	28	Dagny Brynjarsdottir (10g, 8a)	11-14	
	26 22	Tiffany McCarty (11g, 4a)08-09, Sanna Talonen (10g, 2a)	11-15 17-08	
	20	Cheyna Williams (8g, 4a)	14-15	
	20	Jamia Fields (7g, 6a)	11-14	
	17	Jessica Price (5g, 7a)08-09,	11-12	
	17 17	India Trotter (8g, 1a) Deyna Castellanos (7g, 3a)	13-06	
	Τί	Deyna Castellanus (rg, 5a)	10-19	
GO	ALS			
	11	Tiffany McCarty08-09,		
	10 10	Dagny Brynjarsdottir		
	8 10	Sanna Talonen	μ7-08 14-15	
	8	India Trotter	3-06	
	7	Jamia Fields	11-14	
	7	Deyna Castellanos	19	
۸۵	SIS	TE		
ΑĐ	12	Megan Campbell	13-15	
	8	Dagny Brynjarsdottir		
	8	Mami Yamaguchi	05-07	
	7	Jessica Price		
	7	Katrin SchmidtC	15-UB	
GΑ	ME-	WINNING GOALS		
		Nagny Brynjarsdottir	11-14	

F] i		
		Alexa
4	India Trotter	03-0
3	Deyna Castellanos	16-
3	Megan ConnollyTiffany McCarty	5U
3	Sanna Talonen	-11, 108-08. 17-1
	WINNING ASSISTS	//
5	Jessica Price	.08-09, 11-
4	Katrin Schmidt	05-0
3	Michaela Hahn	12-
3	Amanda DaCostaSelin Kuralay	U/
	Sellii Kuralay	
OVERT	IME GOALS	
2	IME GOALS Leah Gallegos	02-0
1	Tiffany McCarty	.08-09, 11-
	Jessica Price	.08-09, 11-
TO A	Sanna Talonen	The state of the s
MIII TT	-GOAL GAMES	9 130
3	Sanna Talonen	07-0
2	Deyna Castellanos	16-l
2	Dagny Brynjarsdottir	11-
5	Jamia Fields	11-
L C	Cheyna WilliamsTiffany McCarty	ZU
	Titrarry McGarty	.00-03, 11-
MULTI	-ASSIST GAMES	1 143/4
2	-ASSIST GAMES Megan Campbell	13-
2 2	Mami Yamaquchi	Ub-I
Ş	Jez Ratliff	J-IU
1	Elin Jensen Kaycie Tillman	20 20
	Cheyna Williams	
-31	Dagny Brynjarsdottir	11-
1	Nickolette Driesse	13-
1	Jamia Fields	11-
1	Emma Koivisto	
1	Carson Pickett Jessica Price	TS-
i	Amanda DaCosta	-11, 60-00. -17-
i	Lauren Switzer	07-0
1	Katrin Schmidt	05-0
1	Leah Gallegos	02-0
1	Emma Breland	200
SHOTS		
70	Deyna Castellanos	16-
68	Dagny Brynjarsdottir	
59	Tiffany McCarty	.08-09, 11-
37	Mami Yamaguchi	05-0
37	India Trotter	03-0
36	Sanna Talonen	U/-l
CARE	ER GOALKEEPING	
	TOURNAMENT GAMES)	
WINS		
16	Kelsey Wys	10-
13	Cassie Miller	14-
9 8	Caroline JeffersErin McNulty	18
8	Ali Mims	
5	Caroline Jeffers	20
SHUTO		
13	Cassie Miller	14-
9 6	Kelsey Wys Caroline Jeffers	-10
3	Cristina Roque	503
3	Erin McNulty	07-0
2	Kate Milstead	07-0
5	Ali Mims	01, 04-0
5	Joy McKenzie	
5	Kerry York	01-(

	- WEINE	HW		IOLE REC		RDS
2			2009	Jessica Price	10	GAME-WINNING
2:		07-09	2010	Tori Huster		1995 Alex Osor
اعا.	o Saran Crawioru	99-00	2012	Jessica Price Jessica Price		Erica Shu 1996 Kasey Mo
YE	ARLY LEADERS		2013	Megan Campbell		Lauren Ly
SHC	ITS		2014	Carson Pickett		Alex Osor
199		38	2015	Megan Connolly		1997 Alex Osor
199 199			2016 2017	Kaycie Tillman/Natalia Kuikka Kaycie Tillman/Adrienne Richardsor	5	1998 Alex Osor
199			5011	Clara Robbins		1999 April Mur
199	The state of the s		2018	Deyna Castellanos		Angela Bo 2000 Maren Vil
200			2019	Deyna Castellanos		2001 Maren Vik
200			5050	Clara Robbins	6	2002 Amber To
200 200	ARTICLE STATE OF THE STATE OF T		DOTN	Te		2003 Kelly Row
200			POIN 1995	Alex Osorio	15	2004 Kelly Row 2005 Mami Yan
500			1996	Kelley Poole		2005 Mami Yan 2006 Becky Ed
200			1997	Alex Osorio		2007 Katrin Sc
200			1998	Maren Vik Edvardsen		Mami Yan
200			1999	Maren Vik Edvardsen		Sanna Tal
200 201	The state of the s		2000	Emma Breland		2008 Amanda I
201		The state of the s	2002	Cindy Schofield		2009 Lauren Sv 2010 Janice Ca
201			2003	Leah Gallegos		2010 Janice Ca Kassey K
201		201 - 100	2004	Julia Schnugg		Rachel Li
201		87	2005	Selin Kuralay	41	2011 Jessica P
201			2006	Selin Kuralay		2012 Jessica P
201			2007	Mami Yamaguchi		2013 Megan Ca
201 201			2008	Sanna Talonen Jessica Price		Michaela
201	A STATE OF THE PARTY OF THE PAR		2010	Janice Cayman		2014 Megan Ca 2015 Carson Pi
202			2011	Tiffany McCarty	4.600	2016 Natalia Ki
Stein .		770	2012	Tiffany McCarty	39	Olivia Ber
GOA			2013	Dagny Brynjarsdottir		2017 Emily Mad
199			2014	Dagny Brynjarsdottir		2018 Deyna Ca
199 199			2015 2016	Megan Connolly Megan Connolly		2019 Deyna Ca 2020 Robbins/I
199			2017	Deyna Castellanos		2020 Robbins/I
199			2018	Deyna Castellanos		Italics = Single-Se
200			2019	Deyna Castellanos	35	
200			5050	Clara Robbins	18	FSU INDIVID
500 500			CAME	-WINNING GOALS		Most Points
500			1995	Alex Osorio/ Kelly McGrath		(Maren Vik E Leah Gallego
200	55		1000	Lizzie Easton/ Kelly Huff	1	Most 1st Half Poi
200	6 Selin Kuralay	13	1996	Kelley Poole		(Camie Byb
500	9		1997	Janna Walkup	3	Schmidt
200			1998	Sally Shelgren/Alex Osorio		vs Jacksonvi
200 201	, ,			Lauren Lynch/April Murphy Rachael Watkin/Maren Vik Edvards	an .	Troy 9/12/07
201				Heather Dyche		11/16/07) Most 2nd Half Po
201			1999	Maren Vik Edvardsen		(Cindy Schot
201			5000	Emma Breland		Most Goals
201	0 , , ,		2001	Cindy Schofield		(Maren Vik E
201			2002	Cindy Schofield		Leah Gallego
201	6 Megan Connolly Deyna Castellanos		2003 2004	Leah Gallegos Jez Ratliff		Most 1st Half Go
201			2005	Selin Kuralay		(Katrin Sch Mami
201	,		2006	Selin Kuralay		Marrii
201			2007	Sanna Talonen	6	Troy 9/12/07; Sar
505	O Clara Robbins	6	2008	Sanna Talonen		Kennesaw S
۸۵۵	TOTO		2009	Jessica Price	8	Most 2nd Half Go
199	SISTS 5 Alex Osorio	3	2010	Amanda DaCosta Tori Huster/Toni Pressley	Q	(Cindy Schot
199			2011	Tiffany McCarty		Latest Game-Tyir (Tori Huster
199			5015	Dagny Brynjarsdottir/Tiffany McCar		Latest Game-Win
199	8 Sally Shelgren	5	2013	Dagny Brynjarsdottir	7	(Jill Ford vs.
199			2014	Dagny Brynjarsdottir/Cheyna Willian		Latest Game-Win
200			2015	Cheyna Williams		(Ella Stepha
200 200			2016 2017	Megan Connolly Deyna Castellanos		Most Assists
500			2018	Deyna Castellanos		(Erin Grimsle Mami Yama
200			2019	Deyna Castellanos		11/16/07;
200	5 Selin Kuralay/India Trotter	9	2020	Jaelin Howell/LeiLanni Nesbeth		Jessica Pric
200						Marta Bako
500	7 Mami Yamaguchi	18				9/21/12; Carson F

2009	Jessica Price	10	Ľ
2010	Tori Huster		
2011	Jessica Price		
2012	Jessica Price		
2013	Megan Campbell	13	
2014	Carson Pickett		
2015	Megan Connolly	10	
2016	Kaycie Tillman/Natalia Kuikka	b	L
2017	Kaycie Tillman/Adrienne Richardson/	_	
2018	Clara Robbins Deyna Castellanos	0	3
2019	Deyna Castellanos	11	
5050	Clara Robbins	- Fi	
2020	State Nossilla	0	
POINT	S		
1995	Alex Osorio	15	
1996	Kelley Poole	.29	9
1997	Alex Osorio	12	1
1998	Maren Vik Edvardsen		
1999	Maren Vik Edvardsen	121	
2000	Emma Breland		7
2002	Cindy SchofieldCindy Schofield	26	
5003	Leah Gallegos	30	3
2004	Julia Schnugg		9
2005	Selin Kuralay		7
2006	Selin Kuralay		87
2007	Mami Yamaguchi	.66	4
2008	Sanna Talonen		
2009	Jessica Price		-
2010	Janice Cayman		17
2011	Tiffany McCarty		
2012	Tiffany McCarty	139	
2013 2014	Dagny Brynjarsdottir Dagny Brynjarsdottir	. 33 20	
2015	Megan Connolly	28	
2016	Megan Connolly	.18	
2017	Deyna Castellanos		
2018	Deyna Castellanos	.28	
2019	Deyna Castellanos	.35	
5050	Clara Robbins	.18	
GAME-	WINNING GOALS		
1995	Alex Osorio/ Kelly McGrath		
	Lizzie Easton/ Kelly Huff	1	3
1996	Kelley Poole	6	
1997	Janna Walkup	3	:
1998	Sally Shelgren/Alex Osorio		
	Lauren Lynch/April Murphy Rachael Watkin/Maren Vik Edvardsen		
	Heather Dyche	1	
1999	Maren Vik Edvardsen	4	
2000	Emma Breland	5	
2001	Cindy Schofield		
5005	Cindy Schofield		
2003	Leah Gallegos		
2004	Jez Ratliff		
2005	Selin Kuralay		
2006 2007	Selin KuralaySanna Talonen	5	
2008	Sanna Talonen		
2009	Jessica Price		
2010	Amanda DaCosta		
	Tori Huster/Toni Pressley		
2011	Tiffany McCarty	4	
2012	Dagny Brynjarsdottir/Tiffany McCarty		
2013	Dagny Brynjarsdottir	[
2014 2015	Dagny Brynjarsdottir/Cheyna Williams	5	
2016	Cheyna WilliamsMegan Connolly		
2017	Deyna Castellanos	7	
2018	Deyna Castellanos	5	
2019	Devna Castellanos	5	

	GAME	-WINNING ASSISTS	
	1995	Alex Osorio	1
		Erica Shuler	1
	1996	Kasey McCall	
		Lauren Lynch	
		Alex Osorio	2
	1997	Alex Osorio	
	1998	Alex Osorio	
	1999	April Murphy	
		Angela Bonnafino	3
	2000	Maren Vik Edvardsen	4
	2001	Maren Vik Edvardsen	5
	2002	Amber Tollefson	5
	2003	Kelly Rowland	3
	2004	Kelly Rowland	4
	2005	Mami Yamaguchi	4
	2006	Becky Edwards	
	2007	Katrin Schmidt	3
	576	Mami Yamaguchi	3
	1111 7	Sanna Talonen	3
	2008	Amanda DaCosta	
8	2009	Lauren Switzer	4
	2010	Janice Cayman	2
		Kassey KállmanRachel Lim	2
	375.	Rachel Lim	2
	2011	Jessica Price	4
	2012	Jessica Price	. 7
	2013	Megan Campbell	4
	22	Michaela Hahn	4
	2014	Megan Campbell	6
-	2015	Carson Pickett	4
	2016	Natalia Kuikka	3
	BALLE	Olivia Bergau	3
1	2017	Emily Madril	2
E	2018	Deyna Castellanos	5
	2019	Deyna Castellanos/Yujie Zhao	4
	2020	Robbins/Nighswonger/Zhao	3
		The same of the sa	

Italics = Single-Season Record

ESU INDIVIDUAL GAME RECORDS

FSU INDIVIDUAL GAME RECURDS
Most Points8
(Maren Vik Edvardsen vs Furman 9/1/98; Leah Gallegos vs FAU 10/27/03)
Most 1st Half Points6
(Camie Bybee vs Miami 9/19/03; Katrin
Schmidt
vs Jacksonville 11/10/06; Mami Yamaguchi vs.
Troy 9/12/07; Sanna Talonen vs. Kennesaw St.
11/16/07)
Most 2nd Half Points6
(Cindy Schofield vs Miami 10/25/01)
Most Goals4
(Maren Vik Edvardsen vs Furman 9/1/98;
Leah Gallegos vs FAU 10/27/03)
Most 1st Half Goals3
(Katrin Schmidt vs Jacksonville 11/10/06;
Mami
Yamaguchi vs.
Troy 9/12/07; Sanna Talonen vs.
Kennesaw State 11/16/07)
Most 2nd Half Goals3
(Cindy Schofield vs Miami 10/25/01)
Latest Game-Tying Goal89:24

(Cindy Schofield vs Miami 10/25/01)
_atest Game-Tying Goal89:24
(Tori Huster at Virginia, 3-3, 10/8/11)
_atest Game-Winning Goal89:32
(Jill Ford vs. USF, 1-0, 10/22/97)
Latest Game-Winning Goal in OT109:48
(Ella Stephan vs. UNC, 3-2, 10/22/09)
Most Assists3

(Erin Grimsley at Jacksonville, 9/15/96; Mami Yamaguchi vs. Kennesaw State, ll/16/07;

Jessica Price vs. South Alabama, 8/28/10; Marta Bakowska-Mathews vs. Jackson St., 9/21/12; Carson Pickett at Connecticut, 9/18/14;

79

Sanna Talonen. Tiffany McCarty Dagny Brynjarsdottir... Tiffany McCarty

6 Deyna Castellanos ..

4 Dagny Brynjarsdottir..

4 Jessica Price...

.....11-14 ...08-09, 11-12

..2009 ...2014 ...2011

SEMINOLE RECORDS

WOMEN'S SOCCER

	Megan Campbell vs. South Alabama, 11/14/14; Emma Koivisto vs. South Alabama, 11/14/14; Kaycie Tillman vs. Pitt, 10/3/15; Kaycie Tillman vs. Texas AGM, 11/27/15; Natalia Kuikka vs. Samford, 11/12/16); Deyna Castellanos vs. Boston College, 9/19/19 Most 1st Half Assists3	
	(Mami Yamaguchi vs. Kennesaw State, 11/16/07:	
	Kaycie Tillman vs. Pitt, 10/3/15)	
	Most 2nd Half Assists3 (Erin Grimsley at Jacksonville, 9/15/96; Emma Koivisto vs. South Alabama, 11/14/14)	
	Most Shots13	
	(Deyna Castellanos vs NC State 10/13/18)	
	Goalie Saves	
N.	(Melissa Juhl vs Duke 9/24/95) Ouickest Goal, 1st Half	
	48.01.000 000.1, 100 110.1	
	(Mami Yamaguchi vs. Notre Dame 12/7/07) Quickest Goal Allowed,1st Half30 (Robin Confer, North Carolina 9/26/96)	Y
	Quickest Goal, 2nd Half	
120	Quickest Goal Allowed, 2nd Half46:04 (KayAnne Gummersall vs Duke 10/19/08)	
	Quickest Goal Scored, Overtime	
	Quickest Goal Allowed, Overtime90:15 [Mckenzie Barney for Florida 9/10/10]	
	Most Consecutive Starts	
	FSU TEAM GAME RECORDS	

(Gd3316 Willer Troffi G/LL/14 to 11/13/11)
FSU TEAM GAME RECORDS Most Goals Scored
(vs Jacksonville 9/13/95; vs Jacksonville
9/15/96)
Most Goals Scored, Defeat4
(vs Georgia 10/27/95)
Most Goals Allowed9
(vs North Carolina, ACC Tourney 11/2/96;
vs North Carolina 9/26/96; vs North Carolina
9/7/97; at North Carolina 9/17/99)
Most Goals Allowed, Victory4
vs Boston College 9/19/19)
Most Goals Scored, Both Teams11
(vs Jacksonville 9/13/95; vs Jacksonville
9/15/96)
Most 1st Half Goals7
(vs. Troy 9/12/07)
Most 2nd Half Goals9
(vs Jacksonville 9/15/96)
Latest Game-Tying Goal in Program History89:24
(Tori Huster - FSU 3, Virginia 4 (ot) - 10/8/11)
Largest Margin of Victory11
(ve leekeenville 0/12/05, ve leekeenville

	[vs	Jacksonville	9/13/95;	vs	Jacksonvi
9	/15/96)				
La	argest	Margin of Vict	ory, Shuto	ut	
	(vs	Jacksonville	9/13/95;	vs	Jacksonvil

(vs Ja	cksonville	9/13/95;	VS	Jackson	ville
9/15/96)					
Largest Ma	argin of Vict	orv. Home			11

8/18/88)	
Largest Margin of Victory, Home	1
(vs Jacksonville 9/13/95)	
Largest Margin of Victory, Away	
(vs Mississippi Valley St, NCAA 11/14/08)	

argest Margin of Defeat	
(vs North Carolina, ACC Tourney 11/2/95; v	2
North Carolina 9/26/96; vs North Carolina	ı

9/7/97; at North Carolina 9/17/99)
_argest Margin of Defeat, Home
(vs North Carolina 9/26/96)

(10 1101 011	oa. oa	0,20,00,	
Largest Margir	of Defea	at. Awav	
(vs North			
9/17/99)			

9/17/99)
Largest Margin Of Defeat, Shutout9
(vs North Carolina, ACC Tourney 1995; vs North
Carolina 9/26/96; vs North Carolina 9/7/97; at
North Carolina 9/17/99)

Carolina 9/20/90; vs North Carolina 9/7/3
North Carolina 9/17/99)
Most Shots

(vs Jacksonville 10/24/06)	
Most First Half Shots	25
(vs Mercer 9/3/99)	
Most Second Half Shots	26
(vs Loyola 9/2/01)	
Most Shots (ACC games)	37
(vs NC State 10/13/18)	
Most SOG (ACC games)	19
(at Pittsburgh 10/18/14)	
Most Shots Allowed	45
(at Nebraska 10/8/95)	hall a

(at Nebraska 10/8/95)
Fewest Shots0
(at Clemson 9/29/95; at Virginia 10/13/95)
Fewest Shots Allowed0
(0:+

H	ewest Shots AllowedU
	(vs Citadel 10/25/05; vs Mississippi Valley St,
	NCAA 11/14/08; vs Stetson 8/29/10;
1	vs. Jackson St. 9/21/12; vs Pitt 10/13/13;
	at Pitt 10/18/14 vs. Samford 9/8/19)

	Shortest Span Between Goals Allowed	.:18
Ŋ	(vs Florida 10/15/97)	The second
	Shortest Span Answering An Opponents' Goal	:15
1	(vs Stetson 10/11/06)	

Shortest Span Answering An Opponents	CT: IBOO
(vs Stetson 10/11/06)	
Shortest Span Between FSU Goals	:23
(vs Miami 9/19/03)	

(V3 Midifii 0/10/00)
Largest FSU Shot Advantage
(vs Jacksonville 10/24/06 FSU 42, JU 1)
Most FSU Corner Kicks In A Game
(vs. lacksonville 11/4/01)

(vs Jacksonville 11/4/01)
Most Corner Kicks For FSU In The 1st Half10
(vs South Carolina, NCAA 11/28/14; at New
Mexico, 8/21/15)

ı	Most Corner Kicks For FSU In The 2nd Half
	(vs FIU 10/6/98; vs Ohio State 9/3/00;
	vs Loyola, Md. 9/2/01; vs Pitt 10/13/13)

COITIEL KICKS AllOWEU1	٤
(North Carolina 9/7/97)	
Fewest Corner Kicks Allowed	C
(53 times most recent vs. Arizona, 11/17/17)	
	d

(Marylana 10/10/00)
Opponent Fouls
(Boston College 10/8/06)
FSU Yellow Cards
(D. J 10/0/00)

FSU INDIVIDUAL GAME RECORDS FO	R
	6

Most Points	
(Katrin Schmidt vs Jacksonville 11/10/06	5;
Sanna	
T-1 /- // Ct-t- 11/10/07	-1

Talonen vs Kennesaw State 11/16/07	and
Connecticut 11/30/07)	
Most Goals	

[Katrin Schmidt vs Jacksonville 11/10/06;	
Sanna	
Talonen vs Kennesaw State 11/16/07 and	

Talonen vs Kennesaw State 11/16/07	and
Connecticut 11/30/07)	
Most 1st Half Goals	

(Katrin Schmidt vs Jacksonville 11/10/06;	
Sanna	
Talonen vs Kennesaw State 11/16/07)	

S	t 2nd Half Goals
	(Camie Bybee vs Dartmouth11/14/03;
	Kirsten van de Ven vs LSU 11/18/07;
	Casey Short vs Middle Tennessee 11/12/10
	Marta Bakowska-Mathews vs BC 11/29/13;

Marta bakowska Matricws vs bo 11/20/10,
Jamia Fields vs Virginia Tech 12/6/13;
Cheyna Williams vs South Carolina 11/28/14
lost OT Goals
(Leah Gallegos vs Auburn 11/16/03 and vs

V	Nest Virginia 11/23/03;
5	Sanna Talonen vs Connecticut 11/30/07;
J	lessica Price vs Texas A&M, 11/20/09;
1	Fiffany McCarty vs Texas Tech, 11/16/12)
	A:

11/10/07	
11/16/07;	

<i>,</i> ± <i>c</i>	3/01,
	Megan Campbell vs South Alabama 11/14/14
	Emma Koivisto vs South Alabama 11/14/14;
	Kaycie Tillman vs Texas A&M, 11/27/15;
	Natalia Kuikka vs. Samford, 11/12/16)

Natalia Kuikka vs. Samford, 11/12/16)
Most 1st Half Assist
3(Mami Yamaguchi
vs Kennesaw State 11/16/07)
Most 2nd Half Assists3
(5)

Most Shots9
(Sanna Talonen vs Connecticut 11/30/07;
Dagny Brynjarsdottir vs Miss Valley St.
11/09/12)

(Kelsey Wys at Stanford 11/26/10)

FSU TEAM GAME RECORDS FOR

NOAATOCKNAIVIEN
Most Goals Scored7
(vs Mississippi Valley St. 11/14/08)
Most Goals Scored, Defeat1
(vs Notre Dame 12/1/06; vs Penn St 11/30/12,
vsUtah 11/18/16)
Most Goals Allowed, Victory2
(vs West Virginia 11/23/03; vs Connecticut
11/30/07;

	11/30/07;
	vs Texas Tech 11/16/12; Virginia Tech 12/6/13)
	Most Goals Allowed
	(at Stanford 11/26/10)
i	Most Goals Scored, Both Teams
	(FSU 7, Mississippi Valley St. 0 - 11/14/08)
i	Largest Margin Of Victory

(FSU 7, Mississippi Valley St. 0 - 11/14/08)
Largest Margin Of Defeat
(Stanford 5, FSU 0 - 11/26/10)
Largest Margin Of Defeat, Shutout
(Stanford 5, FSU 0 - 11/26/10)
Largest Margin Of Defeat, Away
(0) () = = = 11/00/10)

Most Shots	3
(vs Mississippi Valley State 11/09/12)	
Most Shots Allowed	3
(at North Carolina 11/25/05)	
Fewest Shots	
(at Clemson 11/17/00)	
Fewest Shots Allowed	

(vs Mississippi Valley St. 11/14/08)

FSU TEAM SEASON RECORDS

Most Victories24 (2014)
Most Defeats14 (1995)
Most Ties4 (2006, 15, 16)
Most Consecutive Wins To Start A Season14 (2012)
Highest Winning Percentage
Highest ACC Winning Percentage 1.000 (2020)
Most ACC Victories10 (2013)
Most Consecutive ACC Wins8 (2020)
Fewest Victories
Fewest Defeats1 (2014, 15, 20)
Fewest Ties
Most Games Played28 (2013)
Fewest Games Played16 (2020)
Longest Winning Streak14 (2012)
Longest Unbeaten Streak24 (2014-15)
Longest Unbeaten Streak To Start A Season17 (2013)
Longest Losing Streak8 (1995)
Longest Non-Winning Streak8 (1995)
Most Home Field Victories16 (2013)
Fewest Home Field Defeats
0 (2001, 06, 12, 13, 15, 16, 20)
Most Away Victories11 (2014)
Most Consecutive Road Wins
To Start A Season6 (2014)
Languat Unhantan Street

SEMINOLE RECORDS

		A CONTRACTOR OF THE PARTY OF TH
	Fewest Away Defeats Most Neutral-Site Victories	5 (2020)
	Most Neutral Site Defeats	
۱	Most Goals Scored	81 (2007)
	Goals Per Game	
	Fewest Goals Scored	
	Most Assists	
J	Assists Per Game	
	Fewest Assists	
	Most Points	233 (2007)
	Points Per Game	8.85 (2014)
	Fewest Points	
	Most Goals Allowed	61 (1995)
	Fewest Goals Allowed	8 (2020)
	Most Shutouts	
	Most Consecutive Shutouts	9 (2012)
	Most Shots	
2	Shots Per Game	
Ą	Most Shots On Goal	229 (2014)
5	Fewest Shots Allowed	147 (2014)
	Saves	
	Saves Per Game	TO SERVICE AND THE RESERVE OF THE PARTY OF T
	Goals Against Average	
	Most Corner Kicks	175 (2009)
7	Fewest Corner Kicks Allowed	
	Tewest comer kicks Alloweu	
١	MOCT THE A CEACON	

POINTS	A AM	The Man		
233	(81g 71a)			200
230	(70g 90a).			201
204	(67g 70a)		43.00	200
197	(64g, 69a)			201
194	(64g 66a)	A 1 1 1 1 1 1 1 1 1 1 1 1 1 1 1 1 1 1 1		200
188	(65g 58a).			200
182	(60g 62a)		7.4	200
177	(59g, 59a)			201
173	(55g 63a).			201
172	(55g 62a).			201
POINTS PER GAME				
OTIVI 3 F LIV OAIVIL				

8.63	(27 games)	2007	
8.43	(23 games)	2007 2008	
8.16	(25 games)	2009	
7.88	(25 games)	2015	
7.52	(25 games)	2005	
7.21	(24 games)	2012	
7.00	(26 games)	2003	
7.00	(24 games)	2001	
6.62		5011	
OALS			
81		2007	
70		2014	

J.UU	(L1 yaiiics)L
2.78	(23 games)20
2.68	(25 games)20
2.69	(26 games)20
2.60	(25 games)20
2.56	(25 games)20
2.55	(20 games)19
2.31	(26 games)20
2.29	(24 games)20
2.29	(24 games)20

00	LU14
71	
70	2009
69	2015
66	2008
63	2012
62	
62	2011
59	2013
SISTS PER GAME	
3.46 (26 games)	2014

3.46	(26 games)	20
2.87	(23 games)	200
2.80	(25 games)	200
2.76	(25 games)	20
2.63	(27 games)	200
2.63	(24 games)	20
2.42	(24 games)	20
2.38	(26 games)	200
2.38	(26 games)	20
2 32	(25 games)	201

TS	A TOP OF THE PARTY	
3	(81g 71a)	2007
0\	(70g 90a)	2014
4	(67g 70a)	2009
17	(64a, 69a)	2015
4	(64g 66a)	2008
8	(65g 58a)	2005
2	(60g 62a)	2003
7	(59g, 59a)	2013
3	(55q 63a)	2012
2	(55g 62a)	2011
TC I	DED CAME	

0.00	(Lo garrico)	LO1
8.63	(27 games)	2007
8.43	(23 games)	
8.16	(25 games)	2009
7.88	(25 games)	2015
7.52	(25 games)	2005
7.21	(24 games)	2012
7.00	(26 games)	2003
7.00	(24 games)	2001
6.62	(26 games)	2011
DALS		
81		2007

U1	
70	201
67	200
65	200
64	201
64	200
60	200
59	
55	200
55	20:
55	201
ALS PER GAME	

3.00	(27 games)	20
2.78	(23 games)	201
2.68	(25 games)	201
2.69	(26 games)	20
2.60	(25 games)	201
2.56	(25 games)	20
2.55	(20 games)	199
2.31	(26 games)	20
2.29	(24 games)	20
2.29	(24 games)	20

[I	
70	2009
69	2015
66	2008
63	2012
62	2003
62	2011
59	2013
ISTS PER GAME	
15 15 PER GAME 46 (26 games)	2014
07 (22 gamas)	2008

.46	(26 games)	201
.87	(23 games)	200
.80	(25 games)	200
.76	(25 games)	201
.63	(27 games)	200
.63	(24 games)	201
.42	(24 games)	200
.38	(26 games)	200
.38	(26 games)	201
00	COE I	000

SHOTS ATTEMPTED

487	(70 goals)
471	(64 goals)
468	(44 goals)
456	(52 goals)
455	(64 goals)
446	(60 goals)
440	(81 goals)
425	(67 goals)
418	(59 goals)
407	(65 goals)
HOTS P	ER GAME

20.48 (23 games) 18.73 (26 games)

TR'50	(25 games)
18.00	(26 games)
17.15	(26 games)
17.00	(25 games)
16.89	(27 games)
16.42	(24 games)
16.30	(27 games)
16.28	(25 games)
15.30	(23 games)
14.93	(28 games)

SHOTS ON GOAL

	(10 guais)	⊏
228	(64 goals)	2
	(67 goals)	
	(52 goals)	
	(81 goals)	
	(64 goals)	

SOG PER GAME

5.51	(co yames)	CUU
8.81	(26 games)	201
		200
7.96	(25 games)	201
7.74	(23 games)	200
7.67	(27 games)	201

GOALS ALLOWED

2020	8	
2019	27	
2018	13	
2017	21	
2016	9	
2015	15	
2014	99	
2013	16	

011	82	17
010	20	5
09	22	12
0880	15	8
07	26	19
06	18	8
05	22	10
04	21	11
03	28	5
02	31	15
	100	

GOALKEEPING (SEASON)

VES		1 3 3 3
197	(61 GA)	199
		2000
128	(40 GA)	200
		1999
112	(43 GA)	1998
106	(37 GA)	200
97	(23 GA)	2010
95	(18 GA)	200
		200
00	(30 CV)	2000

SAVES PER GAME

...2014 ..2008 ..2006 ...2018 ...2015

2003 ...2007 ..2009

.. 2005

.2008

...2014 ...2015 ...2006 ...2003

...2018 ...2012 ...2007 ...2005

..2013

(19 games)	1995
(24 games)	2000
(20 games)	1999
(21 games)	1998
(24 games)	200
(23 games)	2002
(23 games)	2010
(20 games)	1996
(20 games)	1997
(20 games)	2004
	(24 games) (20 games) (21 games) (24 games) (23 games) (20 games) (20 games)

SHUTOUTS

10	
17	201
16	201
15	
15	201
15	201
14	
14	200
13	
12	20
12	200
11	200

GOALS AGAINST AVERAGE 0.34 (9 GA, 2375 min)...

0.39	(9 GA, 2057 min)2016
0.47	(13 GA, 2496 min)2018
0.48	(8 GA, 1500 min)2020
0.55	(16 GA, 2614 min)2013
0.58	(15 GA, 2330 min)2015
0.62	(15 GA, 2180 min)2012
0.63	(15 GA, 2137 min)2008
0.67	(18 GA, 2430 min)2006
0.85	(22 GA, 2325 min)2009
0.85	(20 GA, 2113 min)2010
0.86	(22 GA, 2299 min)2005

MOST WINS

24	[24-1-1]	2014
23	[23-2-3]	2013

81

SEMINOLE RECORDS

(20-4-3). (20-4-1).. (20-4-0). 20 .2005 ..20122009 (19-5-1)

MOST LOSSES

14	[4-14-1]	1995
12	(8-12-0)	1997
11	(7-11-3)	1998
10	(9-10-1)	1999
8	(14-8-2)	2000
8	(15-8-1)	200
0	(17 0 1)	2003

MOST TIES

	4	[14-4-4]	50TP
	4	(18-3-4)	2015
		(18-4-4)	
9	3	(20-4-3)	2018
		(7-11-3)	
	3	(13-7-3)	2002
		(12-5-3)	
		(18-6-3)	
	3	(17-3-3)	2008
	3	(23-2-3)	2013

SEMMUL & NATIONAL AWARD WINNERS



JAELIN HOWELL

2020 NATIONAL PLAYER OF THE YEAR *MAC Hermann Trophy Winner, the second in Florida State history

*United Soccer Coaches First Team All-American *ACC Midfielder of the Year

*All-ACC First Team

*Member of the ACC All-Tournament Team

*Anchored a Seminole defense that only allowed 8 goals in 16 games from her holding midfield position.

*Recorded five goals and two assists

*Honda Award Finalist

of Colorado) *Earned a Cap with the USWNT

YUJIE ZHAO 2018 NATIONAL FRESHMAN OF THE YEAR

*TopDrawerSoccer National Freshman of the Year

*ACC Freshman of the Year

*United Soccer Coaches Second Team All-American *TopDrawSoccer Freshman Best XI First Team *United Soccer Coaches All-Atlantic Region First

*First Team All-ACC Team

*Finished second on the team in points (19) and goals (7). Was third on the team in assists (5). *Scored a goal and an assist against South Florida in the second round of the 2018 NCAA Tournament *Outstanding Achievement in Soccer (Sportswomen and was a vital part of Florida State's second national title.



MEGAN CONNOLLY

2015 NATIONAL FRESHMAN OF THE YEAR *TopDrawerSoccer National Freshman of the Year

*NSCAA First Team All-American

*ACC Midfielder of the Year

*ACC Freshman of the Year

*ACC All-Tournament Team

*College Cup All-Tournament Team

*Led the team with 28 points on nine goals and 10 assists

*Became the first Seminole freshman to be named a First Team All-American by the National Soccer

Coaches Association of America.

*Four multi-point games in 2015, including a goal and an assist vs. No. 3 Texas A&M and a goal and two assists against No. 7 Clemson.



DAGNY BRYNJARSDOTTIR 2014 SOCCER AMERICA PLAYER OF THE YEAR 2014 NSCAA SCHOLAR PLAYER OF THE

YEAR *Earned 2014 Soccer America Player of the Year honors and was a finalist for the 2014

MAC Hermann Trophy and Honda Award as she led the Seminoles to their first NCAA National Championship

*Named the 2014 NSCAA Scholar Player of

*Led the team in goals (16) and points (38) as she was named a First Team All-American and

*Selected as the 2014 ACC Offensive Player of the Year, ACC Tournament MVP and ACC Scholar-

*Four-time member of the All-ACC team and ACC Academic Honor Roll.



MAMI YAMAGUCHI 2007 NATIONAL PLAYER OF THE YEAR

*MAC Hermann Trophy Winner *NSCAA National Player of the Year *ACC Offensive Player of the Year *First Team All-ACC

*Consensus First Team All-American *National leader in points (66)

*Second in nation in goals (24) and assists (18) *Finished 2007 as only player in nation to rank in top 10 in points/game, goals/game,

*Set FSU individual season records for points, goals, assists and multi-goal games *All-time career assists leader at FSU with 30

*First Seminole in school history to record double-digit goals and assists in a single-

Recorded five multiple goal games including three hat tricks during her junior season



AMANDA DACOSTA 2007 NATIONAL FRESHMAN OF THE YEAR

*Soccer Buzz National Freshman of the Year *Soccer Buzz Second Team All-American *Soccer Buzz & Soccer America First Team

*Freshman All-American

*Second Team All-ACC & ACC All-Freshman Team Became only the second freshman at FSU to garner a spot on both league teams in the

*Member of NCAA & ACC All-Tournament teams

*Third on team with 21 points on 6 goals and

*Nine assists second most all-time among Seminole freshman; tied for seventh in ACC in

*Recorded three GWGs including the decisive goal against Notre Dame in the College Cup



SANNA TALONEN 2007 NATIONAL FRESHMAN OF THE YEAR

*SOCCER AMERICA NATIONAL FRESHMAN OF THE YEAR

*SOCCER AMERICA & SOCCER BUZZ FIRST TEAM *FRESHMAN ALL-AMERICAN

*SOCCER BUZZ FRESHMAN OF THE YEAR

*MEMBER OF NCAA & ACC ALL-TOURNAMENT

*SET FSU FRESHMAN SINGLE-SEASON RECORDS

SHOTS (68), POINTS (42), GOALS (18) AND GWG (6)

*LED THE ACC WITH SIX GAME-WINNING GOALS *TIED FSU ALL-TIME RECORD FOR POSTSEASON POINTS (17) AND GOALS (8) IN JUST ONE SEASON *FINISHED IN THE TOP 10 IN THE ACC IN POINTS/ GAME, GOALS/GAME AND SHOTS/GAME

*TALLIED SIX MULTIPLE POINT PERFORMANCES & FIVE MULTI-GOAL GAMES INCLUDING TWO HAT TRICKS IN NOAA TOURNAMENT

83



HONORS & AWARDS

women's soccer

NATTONAL HONORS

NATIONAL HUNURS
M.A.C. HERMANN TROPHY Leah GallegosWatch List, 2004
Leah GallegosWatch List, 2004 Kelly RowlandWatch List, 2005 Selin KuralayWatch List & Semifinalist, 2006
India TrotterWatch List & Semifinalist, 2006
Mami Yamaguchi Winner, 2007 Semifinalist, Finalist, 2007 Sarah Wagenfuhr Watch List, 2007
Sarah WagenfuhrWatch List, 2007
Amanda DaCostaWatch List, 2008, 2009
Becky EdwardsWatch List, 2008, 2009
Semifinalist, 2009
Sanna TalonenSemifinalist, 2008 Tiffany McCartyWatch List 2010, 2011, 2012
Semifinalist, 2009, 2011
Toni Pressley
Ines JaurenaWatch List, 2012
Semifinalist, 2011, 2012
Kassey KallmanSemifinalist, 2013
Dagny BrynjarsdottirWatch List, 2013, 2014
Semifinalist & Runner-Un, 2014
Kelsey Wys Watch List 2013
Kristin GrubkaSemifinalist, 2014
Isabella SchmidWatch List, 2015
Cheyna WilliamsWatch List, 2015
Megan ConnollyWatch List, 2016, Semifinalist, 2015
Kirsten CrowleyWatch List, 2016
Cassie MillerWatch List, 2017
Natalia KuikkaWatch List, 2017, 2018
Deyna CastellanosWatch List, 2017, 2018, 2019
Malia BerkelySemifinalist, 2019
Finalist 2020
Jaelin HowellWinner, 2020
Watch list 2119

HONDA AWARD	
India Trotter	Finalist, 2006
Mami Yamaguchi	
Ines Jaurena	Finalist, 2012
Kassey Kallman	Finalist, 2013
Dagny Brynjaredottir	Finalist 2014



KASSEY KALLWAN BECAME THE SCHOOL'S (2012 & 2013).

Cassie Miller	Finalist, 2016
Natalia Kuikka	Winner, 2018
Jaelin Howell	Finalist, 2020
CoSIDA/CAPITAL ONE	
ACADEMIC ALL AMEDICAN	

Becky Edwards	Third Team, 2009
Kassey KallmanSecond	Team, 2012 & 2013
Emma Koivisto	Third Team, 2015
0 11 0 1	E' I T 0010

NSCAA/UNITED SOCCER COACHES

PLAYER OF THE YEAR Mami Yamaguchi	2007
COACH OF THE YEAR Mark Krikorian	2014
ASSISTANT COACH OF THE YEAR Mike Bristol	2014

<u>COACHING STAFF OF THE YEAR</u> Mark Krikorian, Mike Bristol, Morinao Imazami

4 6 3	
ALL-AMERICANS	
Leah Gallegos	Third, 2003
India Trotter	
India Trotter	First, 2006
Kelly Rowland	First, 2006
Selin Kuralay	Second. 2006
Mami Yamaguchi.	First, 2007
Amanda DaCosta.	First, 2008; Third, 2010
Becky Edwards	First, 2008; First, 2009
Sanna Talonen	Second, 2008
Sarah Wagenfuhr.	Second, 2008
Tiffany McCarty	.First, 2009; Second, 2011; Third, 2012
	Fourth, 2010
Ines Jaurena	Second, 2011; First, 2012
Tori Huster	Third, 2011
Kelsey Wys	Third, 2012
Kassey Kallman	First, 2013
Dagny Brynjarsdot	ttirSecond, 2013; First, 2014
Kristin Grubka	First, 2014
	Third, 2014
Megan Connolly	First, 2015
Cassie Miller	First, 2016
	Second, 2016
Natalia Kuikka	Third, 2016, 18
	sSecond, 2017-19
	Second, 2018; Third, 2020
	First, 2019; First, 2020
Jaelin Howell	First. 2020

SCHOLAR PLAYER OF THE YEAR	
Dagny Brynjarsdottir	2014
Maia Berkely	2020

SCHOLAR ALL-AMERICANS	
India Trotter First, 2005	
Katrin SchmidtFirst, 2007	
Kirsten van de VenFirst, 2007	
Team Academic AwardTeam GPA - 3.03, 2007	
Becky EdwardsFirst, 2008; First, 2009	
Tori HusterFirst, 2011	
Kassey KallmanSecond, 2012; First, 2013	
Casey ShortSecond, 2012	
Dagny BrynjarsdottirFirst, 2014	
Kirsten CrowleySecond, 2015; First, 2016	
Mishaala Haba Thiad 2015	

WEEKLY HONORS	
Sanna Talonen	Player of the Week (10/20/08)
Sanna Talonen	Player of the Week (11/3/08)
Jessica Price	Player of the Week (9/9/09)

Tiffany McCarty	Player of the Week (9/30/09)
Ella Stephan	Player of the Week (10/28/09)
Kristin Grubka	Player of the Week (9/3/12)
M. Bakowska-Mat	hewsPlayer of the Week
(9/15/14)	

SOCCER AMERICA
PLAYER OF THE YEAR
Dagny Brynjarsdottir

FRESHMAN OF THE YEAR

anna	Talonen	2007

....First, 2014

COACH OF THE YEAR	
Patrick Baker	2003
Mark Krikorian	2005, 2014
A 77 2 2 30	The state of the s

MVP HONORS	
Selin Kuralay	First, 2005
India Trotter	First, 2006
Mami Yamaguchi	First, 2007
Sanna Talonen	
Amanda DaCosta	Second, 2008
Tiffany McCarty	First, 2009; First, 2011
Becky Edwards	Second, 2009
Toni Pressley	First, 2010
Ines Jaurena	First, 2012
Tiffany McCarty	Second, 2012
Dagny Brynjarsdottir	First, 2013; First, 2014
Kassey Kallman	First, 2013
Kristin Grubka	First, 2014

FRESHMAN ALL-AMERICANS

	Emma Breland All-Freshman Team, 2000
	India Trotter Freshman All-American, 2003
ì	Kelly Rowland Freshman All-American, 2003
	Becky EdwardsSecond Team, 2006
	Amanda DaCostaFirst Team, 2007
	Sanna TalonenFirst Team, 2007
	Erin McNultySecond Team, 2007
	Tiffany McCartyFirst Team, 2008
	Casey Short2008
	Ines JaurenaSecond Team, 2009
	Kassey KallmanFirst Team, 2010
	Kelsey WysSecond Team, 2010
	Dagny BrynjarsdottirFirst Team, 2011
	Isabella SchmidFirst Team, 2012
	Nickolette DriesseFirst Team, 2013
	Emma KoivistoSecond Team. 2014
	Cassie Miller
	5 assie Millei 2014

WEEKLY HONORS

WEEKET HOROKO
Melissa Juhl Team of the Week (10/21/96)
Kelly Poole Team of the Week (10/28/96)
Heather Dyche Team of the Week (8/31/00)
April Murphy Team of the Week (8/31/00)
Emma Breland Team of the Week (9/14/00)
Camie Bybee Team of the Week (9/26/01)
Amber Tollefson Team of the Week (9/26/01)
Leah Gallegos Team of the Week (9/25/02)
Cindy Schofield Team of the Week (10/30/02)
Katie Beal Team of the Week (9/15/03)
Kelly Rowland Team of the Week (9/30/03)
Leah Gallegos Team of the Week (10/15/03)
Kelly Rowland Team of the Week (10/29/03)
Team of the Week (11/12/03)
Camie Bybee Team of the Week (9/01/04)
Kelly Rowland Team of the Week (9/21/04)
Team of the Week (10/12/04)
Mami Yamaguchi
Kelly RowlandTeam of the Week (9/5/06)
Tiffany McCartyTeam of the Week (8/25/08)
Sarah Wagenfuhr Team of the Week (9/29/08)
Sanna Talonen Player/Team of the Week (11/3/08)
Becky EdwardsTeam of the Week (8/24/09)
Jessica PriceTeam of the Week (9/8/09)
Toni PressleyTeam of the Week (9/22/09)

Tiffany McCartyTeam of the Week (9/29/09) Ella StephanTeam of the Week (10/26/09
Jessica PriceTeam of the Week (9/7/11)
Tiffany McCartyTeam of the Week (9/13/11)
Dagny BrynjarsdottirTeam of the Week (10/20/11)
Tiana BrockwayTeam of the Week (11/1/11)
Kelsey WysTeam of the Week (8/28/12)
Team of the Week (9/19/12)
Kristin GrubkaPlayer/Team of the Week (9/3/12)
Dagny BrynjarsdottirPlayer/Team of the Week
(10/2/12)
Hillory Murakami Toom of the Wook (10/19/19)

TOPDRAWERSOCCER.COM

COACH OF THE YEAR	200	
Mark Krikorian		2018

FRESHMAN OF THE YEAR Yujie Zhao...

INDIVIDUAL ACC	COLADES
Sanna Talonen	Team of Season - Second, 2008
Becky Edwards	Team of Season - First, 2009
Tiffany McCarty.	Team of Season - First, 2009
Toni Pressley	Team of Season - Third, 2010
Vanagary Valles are	T C C: 201

beeky Luwards really of Season That, Loos
Tiffany McCartyTeam of Season - First, 2009
Toni PressleyTeam of Season - Third, 2010
Kassey KallmanTeam of Season - First, 2012
Ines JaurenaTeam of Season - Second, 2012
Kassey KallmanBest XI - First, 2013
Dagny BrynjarsdottirBest XI - Second, 2013
Dagny BrynjarsdottirBest XI - First, 2014
Kristin GrubkaBest XI - First, 2014
Cheyna WilliamsBest XI - Third, 2014
Megan ConnollyBest XI - Third, 2015
Megan ConnollyFreshman of the Year,
2015

LUIJ
Megan ConnollyFreshman Best XI - First, 20
Kaycie TillmanFreshman Best XI - First, 20
Natalia Kuikka. Freshman Best XI - Second, 20
Cassie MillerBest XI - First, 20
Kirsten CrowleyBest XI - Second, 20
Deyna CastellanosFreshman Best XI - First, 20
Malia Berkely Freshman Best XI - Second, 20
Deyna Castellanos Best XI - First, 20
Gloriana Villalobos Freshman Best XI - Secon
2017

Natalia Ku	ıkka	Best XI - Se	cond, 2016
Deyna Cas	tellanos	Best XI -	Third, 2018
Yujie Zhao	Fresh	man Best XI -	First, 2018
Jaelin How	ell Fresh	man Best XI -	First, 2018
Brooke Bol	linger Freshm	nan Best XI - Si	econd, 2018
Deyna Cas	tellanos	Best XI -	First , 2019
Malia Berk	kely	Best XI -	Third, 2019
Jenna Nighs	wonger Fres	hman Best XI - !	Second, 2019
Jaelin Howel	l	Best X	I - First, 2020
Emily Madril		Best X	I - First 2020
Clara Robbir	1S	Best X	I - Third 2020
Cristina Roo	ue	Fresman Best X	I - First 2020

ALL-ROOKIE TEAM

Toni Pressley

liffany McCarty	First Team, 2008
Kassey Kallman	Second Team, 2010
Kelsey Wys	Second Team, 2010
Nickolette Driesse	Second Team, 2013
Emma Koivisto	First Team, 2014
Cassie Miller	First Team, 2014
WEEKLY HONORS	
Tiffany McCarty	Team of the Week (8/31/08)

.Team of the Week (9/7/09) ... Team of the Week (9/28/09) Team of the Week (10/19/09) Team of the Week (10/26/09 Jessica Price... ..Team of the We Kelsey Wys... Rachel Lim... Team of the

.Team of the

...Team of the W

sek (15/16/03)	ALL-AN
Veek (8/23/10)	Emma
Veek (10/4/10)	Cindy S
eek (12/15/10)	Amber
eek (12/22/10)	Cindy S

24-1	Mary		
		NORS & AWA	RDS
30/09)	Tiffany McCartyTeam of the Week (9/29/09)	Kassey KallmanTeam of the Week (8/29/11)	Leah Gallegos
28/09)	Ella StephanTeam of the Week (10/26/09	Tiffany McCartyTeam of the Week (9/12/11)	Katie Beal
3/3/12)	Jessica PriceTeam of the Week (9/7/11)	Team of the Week (9/26/11) & (11/29/11)	Kelly Rowland
e Week	Tiffany McCartyTeam of the Week (9/13/11)	Kelsey WysTeam of the Week (11/7/11)	Viola Odebrecht
	Dagny BrynjarsdottirTeam of the Week (10/20/11)	Tiana BrockwayTeam of the Week (11/14/11)	India Trotter
	Tiana BrockwayTeam of the Week (11/1/11)	Janice CaymanTeam of the Week (11/21/11)	Selin Kuralay
	Kelsey WysTeam of the Week (8/28/12)	Dagny Brynjarsdottir Team of the Week (11/29/11)	Katrin Schmidt
001//	Team of the Week (9/19/12)	Ines JaurenaTeam of the Week (11/29/11)	India Trotter
2014	Kristin GrubkaPlayer/Team of the Week (9/3/12)	Kristin GrubkaPlayer/Team of the Week (9/3/12)	Mami Yamaguchi.
	Dagny BrynjarsdottirPlayer/Team of the Week	Tiana BrockwayTeam of the Week (9/17/12) Kassey KallmanTeam of the Week (9/17/12)	Amanda DaCosta. Becky Edwards
2007	Hikaru MurakamiTeam of the Week (10/18/12)	Ines JaurenaTeam of the Week (9/17/12)	Sanna Talonen
	Tilkard Ividrakarii Tealii of the Week (10/10/11)	Team of the Week (10/15/12)	Sarah Wagenfuhr.
AND STORY	TOPDRAWERSOCCER.COM	Casey ShortTeam of the Week (9/17/12)	Saran Wagomani.
2003	A STATE OF THE STA	Kelsey WysTeam of the Week (10/3/12)	FRESHMAN ALL-A
5, 2014	COACH OF THE YEAR	Dagny BrynjarsdottirTeam of the Week (10/29/12)	Emma Breland
THE THE	Mark Krikorian2018	Tiffany McCartyTeam of the Week (11/19/12)	Katie Beal
12	a by the first and a second a second and a second a second and a second a second and a second an	Kirsten CrowleyTeam of the Week (9/3/13)	Camie Bybee
, 2005	FRESHMAN OF THE YEAR	Dagny BrynjarsdottirTeam of the Week (9/3/13)	India Trotter
, 2006	Yujie Zhao2018	Player/Team of the Week (11/25/13)	Julia Schnugg
2007		Kristin Grubka, Player/Team of the Week (9/17/13)	Kelly Rowland

	Kelsey WysTeam of the Week (9/24/13)
	Megan CampbellTeam of the Week (10/14/13)
3	Kassey KallmanTeam of the Week (11/13/13)
	Player/Team of the Week (12/3/13)
	Marta Bakowska-MathewsTeam of the Week
	Kristin Grubka Team of the Week (8/26/14)
	Team of the Week (11/24/14)
	Dagny Brynjarsdottir Team of the Week (9/2/14)

Marta Bakowska-MathewsTeam of the Week

(9/15/14)
Cheyna Williams Team of the Week (9/30/14)
Team of the Week (12/1/14)
Carson Pickett Team of the Week (11/10/14)
Jamia FieldsTeam of the Week (12/1/14)
Michaela HahnTeam of the Week (12/1/14)
Kirsten CrowleyTeam of the Week (9/29/15)
Team of the Week (12/1/15)
Megan ConnollyTeam of the Week (9/8/15)
Player/Team of the Week (9/29/15)
Team of the Week (10/20/15)

SOCCER BUZZ INDIVIDUAL ACCOLADES

Selin Kuralay Player of the Year Finalist, 2005 Viola Odebrecht Player of the Year Finalist, 2005 Selin Kuralay.......Player of the Year Finalist, 2006 Katrin Schmidt....Player of the Year Finalist, 2006 Mami Yamaguchi Player of the Year Finalist, 2007 Sanna Talonen.....Player of the Year Finalist, 2008 Amanda DaCostaPlayer of the Year Finalist, 2008 Amanda DaCosta......Freshman of the Year, 2007 Sanna TalonenFreshman of the Year Finalist, 2007 Tiffany McCarty...... Freshman of the Year Finalist, 2008 Mark Krikorian Coach of the Year, 2005 Patrick Baker Runner-Up Coach of the Year, 2000 Patrick Baker Runner-Up Coach of the Year, 2003

ird. 2000

on, 200

n. 2001

mma Breland .	Th
indy Schofield	Honorable Ment
mher Tollefson	Honorable Ment

	First, 2003
Katie Beal	Third, 2003
Kelly Rowland	Second, 2004
Viola Odebrecht	First, 2005
	Second, 2005
Selin Kuralay	Third, 2005; First, 2006
Katrin Schmidt	Second, 2006
	Second, 2006
Mami Yamaguchi	First, 2007
Amanda DaCosta	Second, 2007; First, 2008
Becky Edwards	Fourth, 2007
	First, 2008
Sarah Wagenfuhr	Second, 2008

Emma Breland	First Team, 2000
Katie Beal	First Team, 2001
Camie Bybee	Second Team, 2001
India Trotter	First Team, 2003
	First Team, 2003
Kelly Rowland	Honorable Mention, 2003
Sarah Wagenfuhr	First Team, 2005
Katrin Schmidt	Second Team, 2005
Mami Yamaguchi	Honorable Mention, 2005
Amanda DaCosta	First Team, 2007
Sanna Talonen	First Team, 2007
	Fourth Team, 2007
Erin McNulty	Fourth Team, 2007
Tiffany McCarty	First Team, 2008
	Third Team, 2008

	 Marte Vik Edvardsen Team of the Week (9/05/0
ĺ	Camie BybeeTeam of the Week (9/26/0
1	Cindy SchofieldTeam of the Week (10/10/0
	Leah GallegosTeam of the Week (9/25/0
	Cindy Schofield Team of the Week (10/30/0
	Julia SchnuggTeam of the Week (9/24/0
	Leah GallegosTeam of the Week (10/15/0
	Kelly RowlandTeam of the Week (11/12/0
	Camie BybeeTeam of the Week (9/01/04
	Kelly RowlandTeam of the Week (9/21/0
	Team of the Week (10/13/0
	Mami Yamaguchi Team of the Week (8/30/0
	Katrin SchmidtTeam of the Week (10/10/0
	Ali Mims Team of the Week (11/7/0)
	Becky EdwardsTeam of the Week (10/1/0
	Katrin SchmidtTeam of the Week (10/8/0
	Mami Yamaguchi Team of the Week (10/29/0
	Amanda DaCosta Team of the Week (11/5/0
	Tiffany McCartyTeam of the Week (8/25/0
	Team of the Week (10/13/0
	Sarah Wagenfuhr Team of the Week (9/29/0
	Sanna Talonen Team of the Week (10/27/0)

NCAA - COLLEGE CUP

India Trotter All-Tournament Team, 2003, 2005, 2006
Kelly RowlandAll-Tournament Team, 2006
Mami Yamaguchi All-Tournament Team, 2007
Amanda DaCosta All-Tournament Team, 2007
Sanna Talonen All-Tournament Team, 2007
Tori Huster All-Tournament Team, 2011
Tiffany McCartyAll-Tournament Team, 2018
Jamia FieldsMost Outstanding Player-Offense, 2013
All-Tournament Team, 2013
Kristin GrubkaAll-Tournament Team, 2013
Kelsey WysAll-Tournament Team, 2013
Dagny BrynjarsdottirAll-Tournament Team, 2014
Jamia FieldsAll-Tournament Team, 2014
Kristin GrubkaAll-Tournament Team, 2014
Cassie MillerAll-Tournament Team, 2014
Isabella SchmidAll-Tournament Team, 2014
Cheyna WilliamsMost Outstanding Player-Offense, 2014
All-Tournament Team, 2014
All-Tournament Team, 2015
Megan Connolly All-Tournament Team, 2015
Laws Allahaman All Tarmana Taran 2020



HONORS & AWARDS

	ent Team, 2020
NCAA - ELITE 89 AWARD Kacy Scarpa	2014
NCAA - ELITE 90 AWARD Gabby Carle Kristina Lynch	

NSCAA/UNITED SOCCER COACHES ALL-REGION

REGIONAL HONORS

	Melissa Juhl			
	Emma Breland			
	Sarah Crawford		Third,	2000
	Rachael Watkin	THE REAL PROPERTY.	Third.	5000
1	Cindy Schofield S	econd, 2001	l: Second.	2002
	Amber Tollefson		Second.	2001
	Amber Tollefson Leah Gallegos		First.	2003
	Katie Beal		Second.	2003
	Kristin Boyce	AS LINE	Third	2003
	Joy McKenzie		Third.	2003
	Kelly Rowland Secon			
	anne		9 3	
	Julia Schnugg Joy McKenzie		Third.	2004
	Inv McKenzie		Third	2007
	India Trotter Third, 20	ነበ4: First 20	N5: First	200F
	Viola Odebrecht	, , , , , , , , , , , , , , , , , , ,	First	2005
	Selin Kuralay	First 20	N5: First	2006
	Selin KuralaySarah Wagenfuhr Sec	and 2005: Se	cond. 2006	First
	2008		3 Test	
	Katrin Schmidt		Second.	200E
	Mami Yamaguchi		First.	2007
	Becky Edwards Fi	rst. 2007: Fil	rst 2008:	First
	2009			
	Amanda DaCosta	Second. 20	007: First.	2008
2	7:11			
	Sanna Talonen	100	First.	2008
	Tiffany McCarty	. Second, 20	08: First.	2009
		First. 201	l: Second.	2015
	Toni Presslev	Second. 20	109: First.	2010
	Jessica Price		Third.	2009
	Tori Huster			
	Ines Jaurena	First, 2	011; First,	2012
	Dagny Brynjarsdottir			
	ຂດງ4			
	Kassey Kallman	Second, 2	012; First,	2013
	Casev Short		Second.	ະເດຣ
	Kelsey Wys	Second, 2018	2; Second.	2013
	Kristin Grubka	First. 2	013; First.	2014
	Megan Campbell	,	Second.	2013
	Cheyna Williams		First.	2014
	O		1.0015	F1 .

Kaycie Tillman

Megan Connolly.

2018; First, 2019

Yujie ZhaoFirst, 2018; Third, 2019; First, 2020	
Jaelin Howell Third, 2018; Second, 2019; First,	
2020	
Malia BerkelyFirst, 2019; First, 2020	
Emily MadrilFirst, 2020	
Cristina RoqueSecond, 2020	
,	

Cassie Miller......Third, 2014; Second, 2015; First,

Deyna Castellanos..... First, 2016; First, 2017; First

Natalia Kuikka....... First, 2016; Second, 2017; First

.First, 2015

.Third, 2015; First, 2016

INDIVIDUAL ACCULADES
Mark Krikorian SE Coach of the Year, 200
Mick StathamSE Asst Coach of the Year, 200
Mark Krikorian SE Coach of the Year, 200
Mark KrikorianSE Coach of the Year, 201
Mark KrikorianSE Coach of the Year, 201
Mike BristolSE Asst Coach of the Year, 201
Morinao ImaizumiSE Asst Coach of the Year, 201

ACADEMIC ALL-REGION

	India Trotter	
	Katrin SchmidtFirst, 200	7; Third, 2008
	Kirsten van de Ven	First, 2007
	Becky EdwardsFirst, 200	8: First. 2009
	Marissa KazbourHonorable M	
	Casey Short	
	Janice Cayman	
	Tori HusterSecond. 201	
	Ella StephanSecond, 2010;	
	Janice Cayman	
	Tiana BrockwayThird, 201	
	Kassey KallmanFirst, 201	
	Casey Short	
	Dagny Brynjarsdottir	First 2014
	Michaela Hahn	Third, 2014
	Isabella Schmid	Third 2014
	Kirsten Crowley	First 2016
Ų	Emma Koivisto	
ş	Malia Rerkely	First 2020
	Malia BerkelyS	Second 2020
1		Socona, Loco

SOCCER BUZZ SOUTHEAST ALL-REGION

INDIVIDUAL ACCOLADES .. Coach of the Year, 2000 Tiffany McCarty.....Freshman of the Year, 2008

SOUTHEAST ALL-REGION

Becky Edwards.

	LITITIA DI CIATIU I II St, LOOO
ī	Sarah Crawford Second, 2000
	Marte Vik Edvardsen Second, 2000
	Rachael Watkin Second, 2000
	Cindy Schofield First, 2001; First, 2002
	Amber Tollefson First, 2001; Third, 2002
	Katie Beal Third, 2001; First, 2003
	Kristin Boyce Third, 2001; Third, 2002
	Leah Gallegos First, 2003
	Joy McKenzie Second, 2003
	India Trotter Second, 2003; Second, 2004; First,
	2006
	Kelly Rowland First, 2004; Third, 2005; Second,
	2006
	Joy McKenzie Second, 2004
	Julia Schnugg Second, 2004
	Sara Wagenfuhr Second, 2005
	Katrin Schmidt Third, 2005; First, 2006; Second,
	2007
	Selin KuralayFirst, 2006
	Ali MimsSecond, 2006
	Mami YamaguchiThird, 2006; First, 2007
	Amanda DaCoeta Firet 2007: Firet 2008

ALL-FRESHMAN	
Danielle Foard	All-Freshman, 1997
Emma Breland	All-Freshman, 2000
Katie Beal	All-Freshman, 2001
	All-Freshman, 2001
Leah Gallegos	All-Freshman, 2002
Kelly Rowland	All-Freshman, 2003
India Trotter	All-Freshman, 2003
Julia Schnugg	All-Freshman, 2003
Becky Edwards	All-Freshman, 2006
	All-Freshman, 2007
Sanna Talonen	All-Freshman, 2007
Marissa Kazbour	All-Freshman, 2007
Erin McNulty	All-Freshman, 2007
	All-Freshman, 2008
Tiffany McCarty	All-Freshman, 2008
Casey Short	All-Freshman, 2008

	CoSIDA/CAPITAL ONE	
	ACADEMIC ALL-DISTRICT	
	India Trotter First, 20	
	Kelly Rowland Third, 20	05
	Kelly RowlandThird, 20 Holly PeltzerThird, 20	05
	Katrin Schmidt Third, 2006; Second, 2007; Thi 2008	rd,
	Mami YamaguchiThird, 200	16
	Becky Edwards First, 2007; Second, 2008; Fir	st
	2009	٠,
	Kirsten van de VenSecond, 20	n7
	Sanna TalonenSecond, 200	<u>Б</u>
	Marissa KazbourThird, 2008; Third, 200	
	Lauren SwitzerThird, 2005, Third, 200	
	Tori Huster Second, 2009; Second, 2010; Fir	
	2011	pt,
3	Erin McNultyThird, 200	20
-2		
	Kassey KallmanFirst, 2011; First, 2012; First, 20	
	Janice CaymanSecond, 20	TT.
	Casey ShortFirst, 20	TS.
	Dagny BrynjarsdottirFirst, 20	14
Y	Kirsten CrowleyFirst, 20	15
	Michaela HahnFirst, 20	15
	Emma KoivistoFirst, 2015; First, 20	17

Kristina Lynch.

Cheyna Williams.

Gabby Carle.

India Trotter Florida Player of the Year - 2005,

.First, 2015

Tiffany McCarty.......Player of the Week (8/31/08)

COLLEGE SPORTS TELEVISION

Leah Gallegos...... Second All-American, 2003



TIFFANY MCCARTY IS ONE OF JUST SIX PLAYERS IN ACC HISTORY TO EARN BOTH PLAYER & FRESHMAN OF THE YEAR ACCOLADES.

SOCCER TIMES

	ALL-AIMERIL	ANS		
	Leah Gallego	S	Secon	d, 2003
d	Katie Beal	Hono	orable Mentio	n, 2003
	India Trotter	Hone	orable Mentio	n, 2003

THE RESERVE TO SERVE THE PARTY OF THE PARTY	
ACC OFFENSIVE PLAYER OF	THE YEAR
Mami Yamaguchi	2007
Tiffany McCarty	
Dagny Brynjarsdottir	
Deyna Castellanos	
ACC MIDFIELDER OF THE YE	AR
Deyna Castellanos	
	0000

ACC DEFENSIVE PLAYER OF THE YEAR

Walla Berkery	
ACC FRESHMAN OF THE YEA	R
Tiffany McCarty	2008
Megan Connolly	2015
	THE RESERVE OF THE PARTY OF THE

ACC COACH OF THE YEAR

Mark Krikorian...... 2005, 2009, 2012, 2014, 2020

ACC TOURNAMENT MVP Kassey Kallman...... Dagny Brynjarsdottir ..2014 Natalia Kuikka... ..2016 Natalia Kuikka...

ACC SCHOLAR-ATHLETE OF THE YEAR

Tori Huster	50TT
Kassey Kallman	2013
Dagny Brynjarsdottir	2014

ALL-AUU	
Melissa JuhlSecond, 1	99
Emma BrelandFirst, 21	
Cindy SchofieldFirst, 2001; First, 2	bo
Amber TollefsonSecond, 2	
Kristin BoyceFirst, 2	00
Leah GallegosFirst, 2	
Joy McKenzieFirst, 2	
India Trotter First, 2004; First, 2005; First, 2	
Kelly RowlandSecond, 2004; Second, 20	
Julia SchnuggSecond, 2	00
Selin KuralayFirst, 2005; First, 2	
Viola OdebrechtFirst, 2	
Katrin SchmidtFirst, 2	
Mami YamaguchiFirst, 2	
Amanda DaČostaSecond, 2007; First, 2	
Second, 2009; First, 2	
Sanna TalonenFirst, 21	
Sarah WagenfuhrFirst, 2	
Becky EdwardsSecond, 2008; First, 2	
Tiffany McCarty First, 2009; First, 2011; Sec	on
2012	
Toni PressleySecond, 2009; First, 2	
Jessica PriceSecond, 2	
Tori HusterSecond, 2010; First, 2	
Ines JaurenaSecond, 2	
Kassey Kallman Second, 2010; First, 2012; F	irs
2013	

Kelsey Wys	Second,	2010; First,	2012; Se	cond
2013				
Casey Short	Se	econd 2010	Second	2012

Lasey Short	econa, a	ZUIU;	Seco	ına, ∠	UΙC
Ines Jaurena	Firs	st, 20	11; Fi	rst, 2	012
Dagny Brynjarsdottir.	Second,	2012;	First, a	2013; 1	First

Megan Campbell.......Second, 2013; Second, 2015 ssie Miller....Second, 2014; Second, 2015; Second

HONORS & AWARDS

016		TINU
sabella Schmidd	Third,	2014
lerglind Thorvaldsdottir .	Third,	2014
legan Connolly	First,	201
heyna Williams		
irsten CrowleySe	econd, 2015; First,	2016
mma Koivisto		
arson Pickett		
/lichaela Hahn	Third,	201
leyna CastellanosSecono 1018; First, 2019	d, 2016; First, 2017	; Firs

$-$ 0 \pm 0 $,$ 1 \parallel 1	at, Luio				
√legan C	Connolly		S	econd,	2016
Vatalia k	(uikka Secor	d, 2016;	First, 2	017; Se	cond
2018				10	0
100		The second		ST 3 BY	

018	
loriana Villalobos	Third, 201
ujie ZhaoFirst, 2018	; First 2019; First 2020
eelin HowellSecond, 2018	3; First 2019; First 202
Malia BerkleyThird, 2018	; First 2019; First 2020
mily Madril	Second 2020
lara Robbins	Second 2020
ristina Roque	Second 2021
enna Nighswonger	Third 2020

.2001

2001

ALL-ACC FRESHMAN TEAM

	Jez Ratiiii		
۲	Leah Gallegos	20	02
L	Julia Schnugg	.20	03
	India Trotter	.20	03
	Libby Gianeskis	.20	04
	Sara Wagenfuhr	.20	05
	Katrin Schmidt	.20	05
	Mami Yamaguchi	20	05
	Becky Edwards	.20	06
	Amanda DaCosta	.20	107
	Tori Huster	.20	90
	Tiffany McCarty	20	08
	Casey Short	.20	90
	Ines Jaurena	.20	08
	Kassey Kallman	20)10
	Dagny Brynjarsdottir	20	01.
	Jamia Fields	20	01:
	Carson Pickett	.20)12
	Isabella Schmid	. 20	112
	Nickolette Driesse	.20	13
	Emma Koivisto	.20)][
	Megan Connolly	20)15
	Kaycie Tillman	.20)15
	Natalia Kuikka	.20)15
	Deyna Castellanos		
	Malia Berkely	.20	116
	Kristen McFarland	.20	116
	Gloriana Villalobos	20	017
	Yujie Zhao	.20	118
	Jaelin Howell	20	118
	Jenna Nighswonger	.20	119
	Heather Payne	.20	19
	Jody Brown	20	20
	Cristina Roque	20	20
	Kaitlyn Zipay	50	20
	ACC ALL-TOURNAMENT TEAM		
	Sarah Crawford	20	00

Rachael Watkin	.200
Katie Beal	200
Heather Dyche	200
Amber Tollefson	200
Katie Beal	.200
Joy McKenzie	.200
Kelly Rowland	.200
Leah Gallegos	.200

All IVIII113	LUU
Kelly Rowland	2000
India Trotter	200
Mami Yamaguchi	2000
Amanda DaČosta	200
Katrin Schmidt	
Lauren Switzer	200
Mami Yamaguchi	200
Amanda DaČosta	2009
Becky Edwards	2009
Tiffany McCarty Jessica Price	2009
Jessica Price	2009
Janice Cayman	201
Tiffany McCarty	
Toni Pressley	201
Jessica Price	201
Kelsey Wys	
Dagny Brynjarsdottir	201
Tiffany McCarty	201
Dagny Brynjarsdottir	2013
Kristin Grubka	201
Kassey Kallman	2013
Isabella Schmid	2013
Kelsey Wys	2013
Dagny Brynjarsdottir	2014
Megan Campbell	2014
Jamia Fields	2014
Carson Pickett	2014
Cheyna Williams	
Natalia Kuikka	
Megan Connolly	201
Chayna Williams	Inc

Kirsten Crowley

Kirsten Crowley

Deyna Castellanos Clara Robbins (MVP)

Malia Berkely. Cristina Roque

ACC STATISTICAL LEADERS
Cindy Schofield17 Goals, 2001
Leah Gallegos7 GWG, 2003
Mami Yamaquchi66 points, 2007
Mami Yamaguchi 2.44 points pergame, 2007
Mami Yamaguchi24 goals, 2007
Mami Yamaguchi 0.89 goals per game, 2007
Mami Yamaguchi18 assists, 2007
Mami Yamaguchi 0.67 assists per game, 2007
Sanna Talonen6 GWG, 2007
Jessica Price42 points, 2009
Jessica Price1.68 points per game, 2009
Tiffany McCarty17 goals, 2009
Tiffany McCarty0.68 goals per game, 2009
Jessica Price8 GWG, 2009
Kelsey Wys91 saves, 2010
Kelsey Wys12 shutouts, 2010
Kelsey Wys
Kelsey Wys843 save percentage, 2010
Kelsey Wys830 save percentage, 2012
Kelsey Wys10 shutouts, 2012
Kelsey Wys818 save percentage, 2013
Kelsey Wys15 shutouts, 2013
Kelsey Wys 0.54 shutouts per game, 2013
Dagny Brynjarsdottir3.78 shots per game, 2014
Dagny Brynjarsdottir & Cheyna Williams 5 GWG, 2014
Cassie Miller0.34 GAA, 2014
Cassie Miller 19 shutouts, 2014
Cassie Miller0.73 shutouts per game, 2014
Megan Connolly5 GWG, 2016
Cassie Miller
Cassie Miller13 shutouts, 2016
Deyna Castellanos114 Shots, 2018

.2016

.2016 ..2016 ..2016

..2019 ..2020

. 2020

SEMINOLES.COM

HONORS & AWARDS

WOMEN'S SOCCER

Brooke Bollinger 0.50,	Shutouts per game,
2018	

	V	
	ACC PLAYER OF	THE WEEK
	Oct. 21, 1996	Melissa Juhl
	Oct. 19, 1998	Jill Ford
		Amber Tollefson
	Oct. 8, 2001	Cindy Schofield
	Nov. 5, 2001	Cindy Schofield
	Sent 23 2002	Leah Gallegos
	Oct 14 2003	Leah Gallegos
	Sent 20 2004	Julia Schnugg
	Oct 11 2004	Joy McKenzie
		Selin Kuralay
	Sont 10 2005	Holly Peltzer
	Oct 31 2005	Selin Kuralay
		Mami Yamaguchi
int.	not 21 2000	Sanna Talonen
	Nov. /I 2000	Sanna Talonen
	Cont 9 2000	Jessica Price
	Sept. 0, 2009	Toni Pressley
	Sept. 22, 2009	Tiff- Maco-
	Sept. 29, 2009	Tiffany McCarty
	UCT. 2U, 2UU9	Tiffany McCarty
	UCT. 27, 2009	Ella Stepnan
	Uct. 4, 2010	Rachel Lim
	Sept. 6, 2011	Jessica Price
	Sept. 13, 2011	Tiffany McCarty
		Kelsey Wys
	Sept. 4, 2012	Kristin Grubka
	Sept. 18, 2012	Kelsey Wys
	Oct. 2, 2012	Bagny Brynjarsdottir Kirsten Crowley
	Sept. 3, 2013	Kirsten Crowley
	Sept. 24, 2013	Kelsey Wys
	Nov. 5, 2013	Marta Bakowska-Mathews
	Sept. 15, 2014	Marta Bakowska-Mathews
Ė	Oct. 28, 2014	Dagny Brynjarsdottir
	Aug. 25, 2015	Kirsten Crowley (Defensive)
i	Sept. 8, 2015	Megan Connolly (Offensive)
	Sept. 29, 2015	Kirsten Crowley (Defensive)
	Sept. 29, 2015	Megan Connolly (Offensive)
	Oct. 13, 2015	Cassie Miller (Defensive)
	Aug. 23, 2016	Cassie Miller (Defensive)
	Sept. 13, 2016	Kirsten Crowley (Defensive)
	Oct. 25, 2016	Cassie Miller (Defensive)
	Oct. 1, 2019	Deyna Castellanos (Offensive)
	Nov. 5, 2019	Deyna Castellanos (Offensive) Clara Robbins (Co-Offensive)
	Oct. 20, 2020	Clara Robbins (Co-Offensive)
	Nov. 3, 2020	Cristina Roque (Defensie)

ACC ALL-ACADEMIC TEAM

B)	Year:	
20	05	.3
20	06	.4
50	07	.6
20	08	.4
20	09	.6
20	10	.7
20	11	.8
20	12	.7
20	13	.5
	14	. 7
20	15	.9
20	16	.4
20	17	.з
20	18	.6
20	19	.5
20	20	lo

' Becky Edwards (4)	. 2006, 2007, 2008, 2009
Kassey Kallman (4)	2010, 2011, 2012, 2013
Emma Koivisto (4)	2014, 2015, 2016, 2017
Katrin Schmidt (4)	. 2005, 2006, 2007, 2008

Malia Berkley (3)	2018, 2019 , 2020
Megan Campbell (3)	2013, 2014, 2015
Tori Huster (3)	2009, 2010, 2011
Marissa Kazbour (3)	2007, 2008, 2009

Jessica Price (3)	2009, 2011, 2012
Kaycie Tillman (3)	2015, 2016, 2017

Tiana Brockway (2)	2011, 2012
Dagny Brynjarsdottir (2)	2013, 2014
Gabby Carle (3)	2018, 2019 , 2020
Janice Cayman (2)	2010, 2011
Kirsten Crowley (2)	2015, 2016
Jamia Fields (2)	2011, 2012
Kristina Lynch (3)	2018, 2019 , 2020
Natalia Kuikka (3)	2015, 2016, 2018

Dallas Dorosy (2)	2017, 2018
Kristin Grubka (2)	2013, 2014
Ines Jaurena (2)	2010, 2012
Tiffany McCarty (2)	2009, 2012
Erin McNulty (2)	2007, 2009
Heather Payne (2)	2020
Carson Pickett (2)	2014, 2015
Isabella Schmid (2)	2014, 2015
Casey Short (2)	
Sanna Talonen (2)	
Kirsten van de Ven (2)	2006, 2007
Cheyna Williams (2)	2014, 2015
Kelsey Wys (2)	2010, 2011
	The state of the s

	1 Obser
Jody Brown (1)	2020
Amanda DaCosta (1)	2010
Nickolette Driesse (1)	
Michaela Hahn (1)	2015
Emily Madril (1)	
Kristen McFarland (1)	
Ali Mims (1)	
Jenna Nighswonger (1)	2019
Viola Odebrecht (1)	2005
Kirsten Pavlisko (1)	2020
Cristina Roque (1)	2020
Kelly Rowland (1)	
Ella Stephan (1)	2011
Kaitlyn Zipay (1)	2020

ACC ACADEMIC HONOR ROLL
Six-Time Honoree
Jessica Price2007, 2008, 2009, 2010, 2011, 2012

<u>Five-Time Honoree</u>
Kirsten Crowley.......2012, 2013, 2014, 2015, 2016
Kristen McFarland . 2016, 2017, 2018, 2019, 2020
Clara Robbins.........2016, 2017, 2018, 2019, 2020
Casey Short..........2008, 2009, 2010, 2011, 2012

Four-Time Honoree	
Malia Berkely	2017, 2018, 2019, 2020
Dagny Brynjarsdottir	2011, 2012, 2013, 2014
	2017, 2018, 2019, 2020
Kimmy Diaz	. 2006, 2007, 2008, 2009
Heather Dyche	1998, 1999, 2000, 2001
	1999, 2000, 2001, 2002
Haylie Grant	2014, 2015, 2016, 2017
	2012, 2013, 2014, 2015
	1997, 1998, 1999, 2000
	2014, 2015, 2016, 2017
	2008, 2009, 2010, 2011
	2014, 2015, 2016, 2017
	1995, 1996, 1997, 1998
	2007, 2008, 2009, 2010
	1997, 1998, 1999, 2000
	2012, 2013, 2014, 2015
	. 2005, 2006, 2007, 2008
Ella Stephan	2008, 2009, 2010, 2011

Ella Stephan	2008, 2009, 2010, 2011
Three-Time Honoree Marta Bakowska-Mathew Olivia Bergau	2015, 2016, 2017 2001, 2002, 2003 2010, 2011, 2012 1995, 1996, 1997 2006, 2007, 2008 2015, 2016, 2017

Ines Jaurena	2009, 2010, 2012
Marissa Kazbour	2007, 2008, 2009
Lauren Lynch	1995, 1996, 1998
Kristina Ĺynch	2018, 2019, 2020
Emily Madril	2017, 2019, 2020
Tiffany McCarty	2008, 2009, 2012
Carson Pickett	2013, 2014, 2015
Jez Ratliff	2001, 2003, 2004
Kaycie Tillman	2015, 2016, 2017
Amber Tollefson	2001, 2002, 2003
Janna Walkup	1995, 1997, 1998
	1997, 1998, 2000

Two-Time Honoree Katie Beal	THE DESIGNATION OF THE PARTY OF
Katie Beal	2001. 2003
Jessica Bell	enne enna
Brooke Bollinger	2018 2010
Landar Dominger	2004 2005
Jordan Bryant	2004, 2005
Megan Campbell	2013, 2015
CC Cobb.	2010, 2011
Alvesa Conarton	2019 2020
Sarah Crawford	1999 2000
Sarah Deacon	1000, 2000
Saran Deacon	1999, 2000
Dallas Dorosy	2015, 2017
Maren Vik Edvardsen	1999, 2001
Jamia Fields	2011, 2012
Holly Fritz	2015, 2016
Tori George	soon soon
Libby Gianeskis	2007, 2005
Libby dialieskis	1000,1000
Jamie Gurtov	1998, 1999
Caroline Jeffers	5018, 2019
Meredith Jones	1999, 2000
Kassey Kallman	2010, 2012
Rachel Lim	2007, 2009
Katie Lunn	1996 1997
Margo McAuley	2007 2000
Nargo McAuley	
Rachel McDowell	2003, 2004
Ali Mims	2001, 2004
Tifani Mullen	2009, 2010
LeiLanni Nesbeth	2019. 2020
Jenna Nighswonger	
Molly Nye	
Kirsten Pavlisko	2010, 2020
Kirsten Paviisko	2019, 2020
Heather_Payne	5019, 2020
Christy Peacock	1999, 2001
Holly Peltzer	2004, 2007
Erin Preston	2002. 2003
Kelly Rowland	2004 2006
Melissa Samokishyn	200/1, 2005
Voor Coorne	2012 2012
Kacy Scarpa	
Nicole Sedgwick	1996, 1997
Sally Shelgren	1997, 1998
Jacki Stradtman	1995, 1996
Lauren Switzer	2007 2009
Makala Thomas	2019, 2020
Jessica Vaccaro	2004 2005
Virgton van de Ven	
Kirsten van de Ven	2005, 2006
Cheyna Williams	2014, 2015
Kelsey Wys	2009, 2010
Kerry York	2001, 2002
Susanna Zorn	2008, 2009

Une-Time Honoree	
Tori Abnathy	2012
Katie Bolinsky	2008
Erin Brown	2002
Jody Brown	2020
Camie Bybee	2001
Marion Cagle	2001
Janice Cavman	2010
Janice Cayman Taryn Cervi	1997
Megan Connolly	2017
Amanda DaCosta	2009
Leslie Del Rin	1999
Stephanie Dietrich Nickolette Driesse	1997
Nickolette Driesse	2013
Marte Vik Edvardsen	
Lauren Flynn Danielle Foard	2020
Danielle Foard	1997
Ashlee Fontes	2002
Jill Ford	1998

HONORS & AWARDS

	Ansley Gascoigne	.1999	
ı	Katva Gokhman	.2010	
ı	Janey Hallberg	.1999	
Ļ	Janéy Hallberg Taylor Hallmon	2017	
L	Kahlia Hogg	.2012	
ľ	Kelly Huff	.1995	i
ı	Iraia Iturregi	2006	i
h	Ran Iwai	5050	
Ī	Elin Jensen		
	Jordan Johnson	.2010	ė
	Kim Johnson	.1998	
	Melissa Juhl	.1998	
	Ali Kalayjian	.2019	
į	Nora Kervroedan	.2012	
J	Heidi Kollanen	.2016	Š
	Natalia Kuikka	.2016	8
	Selin Kuralay	2005	
	Julie Lancos	2008	
	Erica Lewis	2002	
	Brittany Marriott	.2007	
	Trish Martin	1999	ě
	Helena Mastrogianis Joy McKenzie Niki Mercier	2004	Ē
	Joy McKenzie	.2001	ĕ
	Niki Mercier	2009	
	Cassie Miller	.2016	7
	Kate Milstead	.2007	
	Abbey Newton	.2019	
١	Abbey NewtonViola Odebrecht	2005	
	Alexandra Osorio	.1998	
	Anna Patten	2017	
	Kelley Poole	.1996	
	Toni Pressley	2011	
	Natalie Punal	2011	
	Taylor Radecki	.2019	2
	Katie Riley Kelly Robinson	2011	h
Ę	Kelly Robinson	.1999	L
i	Cristina Roque	5050	z
	Cindy Schofield	.2001	
	Maike Seuren		
	Katherine Spicer		
	Colette Swensen		
	Katie Talley		
	Sanna Talonen		
	India Trotter	2004	
	Sarah Wagenfuhr		
	Melissa Wheeler		
	Mami Yamaguchi		
	Jennifer Yocca		
	Kaitlyn Zipay	5050	

ACC WEAVER-JAMES-CORRIGAN POSTGRADUATE SCHOLARSHIP AWARD RECIPIENTS

Jez Ratliff	2005
Kelly Rowland	2006
Tiana Brockway	

I JU HALL UI TAIVIL	
Cindy Schofield	2013
India Trotter	2017
Mami Yamaguchi	2018



TIFFANY McCARTY* 2009 - NSCAA, SOCCER AMERICA & TOPDRAWERSOCCER;

Tiffany McCarty was named a consensus first

team All-American by the NSCAA, Soccer Amercia

and TopDrawerSoccer.com in 2009 following an

outstanding sophomore campaign. The Laurel, Md.,

native finished the season with 41 points on 17 goals

and seven assists. She led the team in goals, shots

2011 - SOCCER AMERICA

(67) and a shots on goal percentage of .716, while closing out the year as

the ACC leader in goals scored and second in points. She set the single-

season record for points in ACC play in 2009 with 20 on eight goals and four

assists. McCarty was tabbed ACC Offensive Player of the Year joining Mami

Yamaguchi as the only two Seminole student-athletes to earn the honor. At

the time, she became just the sixth player in conference history to earn both

Freshman of the Year and Player of the Year accolades and is just the second

player in the ACC to win Player of the Year honors a year after being named

Freshman of the Year (Lindsay Tarpley, North Carolina, 2002-03). In 2011,

McCarty set career-highs for points (42), goals (18), shots (80) and GWGs (4), while becoming the school's all-time career leader in points, goals and shots.

FIRST TEAM ALL-AMERICANS

LEAH GALLEGOS 2003 - SOCCER BUZZ

Leah Gallegos made Florida State history in 2003 becoming the first Seminole to garner first team All-America honors. The distinction was well deserved as she played a vital role in leading Florida State to its first College Cup appearance scoring golden goals in back-to-back overtime victories over Auburn and West Virginia in the second and third rounds, respectively. Gallegos started all 26 games for the Garnet and Gold

in 2003 finishing her sophomore campaign with 39 points on 18 goals and three assists. It was a record breaking season for the Los Angeles, Calif., native as she established single-season school records for goals (18), gamewinning goals (7), multi-goal games (5), shots (109) and shots on goal (60). She tied an FSU single-game record on October 27 with four goals and eight points in a win over Florida Atlantic. Following her second year at Florida State, Gallegos had scored more goals in her first two seasons (25) than any other player in school history. She went on to garner first team All-ACC accolades, while becoming the first Florida State player to receive All-America honors from the NSCAA (Third Team).



VIOLA ODEBRECHT 2005 - SOCCER BUZZ

In just one season, Viola Odebrecht made a lasting mpression at Florida State joining former Seminole Leah Gallegos as the only Seminole to be named a first team All-American by any organization. Odebrecht started 24 games in 2005 finishing second on the team in game-winning goals (5), third in goals (9), points (26) and shots (50) and tied for third in assists with eight. It did not take long for the German junior

midfielder to make herself feel at home scoring the first goal of the 2005 season, the game-winner, in a 4-0 victory over Southern California in what was her first collegiate game. Odebrecht tallied three multi-point games including her first career hat trick as Florida State defeated Virginia Tech 3-0. She led a Seminole offensive attack that established new single-season marks for goals and points. Along with Selin Kuralay and India Trotter, Odebrecht formed the first Seminole trio to tally nine or more goals in one season for the first time in program history. Odebrecht earned a spot on the All-ACC first team and was a Soccer Buzz Player of the Year finalist. She also performed in the classroom as a member of the ACC All-Academic Team and ACC Honor Roll honoree.



SELIN KURALAY 2005 - SOCCER AMERICA 2006 - SOCCER BUZZ

Selin Kuralay earned the distinction as Florida State's first two-time, first team All-American claiming such honors from Soccer America and Soccer Buzz in 2005 and 2006, respectively. Kuralay had the most productive offensive season of any first-year Seminole in team history in 2005 with 41 points on 16 goals and nine assists. The Australian native recorded

either a game-winning goal (6) or game-winning assist (3) in nine of Florida State's school record 20 wins in 2005. She tallied five multi-goal games as a sophomore, while becoming the quickest player in FSU history to reach 10 goals doing so in the ninth game of the season. Kuralay finished the season becoming just the second player at Florida State to lead the team in every offensive category including points, goals, assists, game-winning goals shots and shots on goal. In 2006, Kuralay led FSU in goals (13), points (29), shots (108) and game-winning goals (5) in 26 games. She began the season registering either a goal or an assist in the first five games. Kuralay was a two-time, first team All-ACC honoree. In 2006, Kuralay joined teammate India Trotter as FSU's first semifinalists for the MAC Hermann Trophy presented to the nation's top collegiate player. The Seminole forward was also a two-time Soccer Buzz Player of the Year finalist.



KELLY ROWLAND 2006 - NSCAA

Kelly Rowland earned first team All-America honors from the NSCAA in her final season at Florida State. She finished her Seminole career appearing in 95 games while establishing a school record for consecutive starts with 87, a mark that stands to this day. Rowland led the Seminoles to three College Cup appearances including trips in her final two seasons. During her senior campaign, Rowland tallied 14 points

on five goals and four assists in over 2,200 minutes of action. She finished second on the team with four game-winning goals including the lone tally in a 1-O shutout victory over Illinois in the third round of the NCAA Tournament. Rowland will forever be part of Florida State history as she assisted on the first Seminole goal in College Cup play finding India Trotter for a goal against Notre Dame in 2006. The Seminole defender was a two-time, second team All-ACC honoree and was named to the 2006 ACC and NCAA All-Tournament teams. Rowland earned a spot on the 2006 ACC All-Academic Team and was a two-time ACC Academic Honor Roll honoree. The Wallingford, Pa., native was the recipient of the ACC Weaver-James-Corrigan Postgraduate Scholarship in 2006.



INDIA TROTTER 2006 - NSCAA & SOCCER AMERICA

India Trotter garnered first team All-America honors from the NSCAA and Soccer America as a senior in 2006. After receiving second team NSCAA All-America nonors in 2005, Trotter became the first two-time NSCAA All-American in school history. In her final season at Florida State, Trotter registered 19 points on eight goals and three assists in 26 games. She led the Seminoles to three appearances in the College

Cup including trips in her final two seasons and was named to the NCAA All-Tournament team in 2003, 2005 and 2006. Among her eight goals during her senior year, two came against 2006 National Champion North Carolina. Trotter will forever be part of Florida State history as she scored the first Seminole goal in College Cup play finding the back of the net against Notre Dame in 2006. She finished her career as Florida State's all-time leader in games played and the leading scorer in the NCAA Tournament tallying more goals, points and game-winning goals than any Seminole in postseason play. In 2006, Trotter joined teammate Selin Kuralay as FSU's first semifinalists for the MAC Hermann Trophy presented to the nation's top collegiate player. As a member of the All-ACC first team in 2006, the Ft. Lauderdale, Fla., native became FSU's first three-time All-ACC honoree. Trotter was also named one of four finalists for the Honda Award in 2006.



MAMI YAMAGUCHI* 2007 - NATIONAL PLAYER OF THE YEAR; OCCER BUZZ, SOCCER AMERICA,

Mami Yamaguchi became the most decorated player in Florida State soccer history in 2007 as the winner of the MAC Hermann Trophy, presented to the top female player in NCAA Division I soccer, and the school's first consensus first team All-American. Yamaguchi claimed the top individual honor after leading the

country in points (66), while finishing second in goals (24) and assists (18). She concluded the season as the only student-athlete in the nation to rank in the top 10 in three major offensive categories including points per game, goals per game and assists per game. In the 2007 NCAA Tournament, she paced the Seminoles with three goals and eight assists as her assist total set the all-time postseason school mark. The junior forward played a vital role in leading the Seminoles to their first appearance in the national championship game that same year. Yamaguchi began the 2007 season registering a point in her first 10 games, while setting the school record by scoring at least one anal in seven consecutive contests. She finished the season registering a point in 22 of 26 games for the Seminoles. By year's end, Yamaguchi held the FSU single-season records for points, goals and assists. She also set the school record for points in ACC play with 15. During the 27-game schedule in 2007, Yamaguchi registered 12 multi-point performances to lead the ACC. She tallied three hat tricks that year to become the first Seminole to register three three-goal games in a career. In 2007, the Tokyo, Japan native was also recognized as the NSCAA Player of the Year and the ACC Offensive Player of the Year as well as earning first team All-ACC recognition.

SEINIE FIRST TEAM ALL-AMERICANS



AMANDA DACOSTA 2008 - NSCAA & SOCCER BUZZ

Amanda DaCosta joined Leah Gallegos and Sanna Talonen as the only student-athletes in Florida State nistory to earn All-America honors as a sophomore. DaCosta finished the season fifth on the team in points with four goals and six assists. The Katonah, N.Y., native was involved in six game-winning situations in 2008 with two game-winning goals and a team-high four game-winning assists. She notched the first

multi-goal game of her career in the season opener against UCF scoring two first half goals, while tying a career-high with four points. The sophomore midfielder finished the season with three multi-point performances. She was fourth on the team in shots with 43 as she tallied at least one shot in 18 straight contests. DaCosta went on to receive first team All-ACC accolades in 2008 marking the only Seminole to repeat as an all-conference honoree from 2007. She was also named a MAC Hermann Trophy Watch List candidate and a finalist for Soccer Buzz Player of the Year, while adding second team MVP honors to her list of accolades in 2008.



The speedy forward finished ranked in the top 10 in the ACC in four offensive SANNA TALONEN 2008 - SOCCER AMERICA & SOCCER BUZZ

Sanna Talonen joined Leah Gallegos and Amanda DaCosta as the only student-athletes in Florida State history to earn All-America honors as a sophomore. Talonen had a stellar season in 2008 finishing the year as the team leader in points (36), goals (16) and game-winning goals (6) en route to earning first team All-ACC accolades. At one point during the year, Talonen registered a goal in six straight games, the

second longest streak in school history. She wreaked havoc away from home in her two seasons at Florida State notching 32 career points on the road, while 11 of her 16 goals in 2008 came away from home. On the career charts, Talonen sits first all-time at FSU in game-winning goals (12) and multi-goal games (9). She also set the single-season school record for points and goals in ACC play with 19 and nine, respectively. With two goals and an assist against Mississippi Valley State in the first round of the NCAA Tournament, Talonen became the all-time leader at Florida State for points (22) and goals (10) in postseason play. The Finnish native was named a semifinalist for the MAC Hermann Trophy and finalist for Soccer Buzz Player of the Year in 2008, while being named a first team MVP and a second team All-American by Soccer America and the NSCAA, respectively.



TONI PRESSLEY 2010 - SOCCER AMERICA

Toni Pressley earned first team All-America distinction by Soccer America in 2010. The Melbourne, Fla., native finished the season with 10 points on four goals and two assists, while serving as the leader on the Seminole backline. Pressley kicked a team high three game-winning goals, including the gamewinning goal against USF in the second round of the NCAA Tournament. She finished the year as

an All-ACC first team member, while garnering third team All-America honors from the NSCAA and fourth team accolades from TopDrawerSoccer. com. Pressley helped lead the Seminoles to the top ranked defense in the ACC allowing a conference low 14 goals during the regular season including five against league foes. After making it to the NCAA Quarterfinals for the third time in her career, the Seminole defense finished the season with the third lowest goals against average in school history at 0.85 allowing only 20 goals in 23 games of action.



BECKY EDWARDS 2008 & 2009 - NSCAA

Becky Edwards became FSU's second two-time, first team All-American by the NSCAA. The Downingtown, Pa., native had a breakout year in her final season at Florida State in 2009 starting all 25 games for the Seminoles in 2009. Edwards finished third on the team in points (18) recording career-highs in points, goals (5) and shots (46). She tied a career-high with eight assists, a mark she established as a freshman

back in 2006. The senior captain finished her Seminole career tied for fifth all-time in appearances with 95, while sitting sixth in career starts with 89. Edwards tallied 20 assists over her four year career, tied for sixth all-time at FSU, including eight game-winners. She earned first team All-ACC accolades as a senior and became the school's first CoSIDA Academic All-American earning third team honors in 2009. In 2008, Edwards appeared in 17 games while making 12 starts and tallied three points on a goal and an assist in over 1,300 minutes of action. Edwards played an integral role in the Seminole backline which gave up just 15 goals all season, the fewest allowed in school history. She was also part of the defensive unit that put together four consecutive shutout victories in league play for the first time in school history. The Seminole defense finished the 2008 season ranked ninth nationally in shutout percentage (.609) and 18th in goals against average (0.632). Edwards went on to claim a gold medal in 2008 as a member of the U.S. U-20 Women's National Team that captured the FIFA Youth World Cup in Chile.



INES JAURENA 2012 - NSCAA & SOCCER AMERICA

Ines Jaurena became the 12th Seminole to earn first team All-America accolades as she earned the honor from both the NSCAA and Soccer America in 2012. The French native started all 24 games in the backline for Florida State in leading the Seminoles to the College Cup for the second consecutive year and sixth time overall. FSU's defense ranked as one of the nation's best in 2012 finishing the year ranked in the top 40 in

shutout percentage (2nd - 0.708), goals against average (12th - .619) and save percentage (36th - .839). The Seminoles set the school-record for shutouts (17) and the lowest goals against average (0.62), while tying the record for the fewest goals allowed with 15. Offensively, Jaurena ranked sixth on the team with 11 points on four goals and three assists including a career-high three game-winning goals. She tallied the second most minutes played on the team with 2.114. The senior defender wrapped up a stellar playing career at Florida State as a three-time all-conference honoree earning first team All-ACC accolades in 2011 and 2012. Along with her first team All-America recognition, Jaurena was named a finalist for the Honda Award and a semifinalist for the MAC Hermann Trophy in 2012.

93

FIRST TEAM ALL-AMERICANS



KASSEY KALLMAN* 2013 - NSCAA, SOCCER AMERICA & TOPDRAWERSOCCER In 2013, Kassey Kallman was named a first team All-American by the NSCAA, Soccer America and

TopDrawerSoccer.com becoming just the third Seminole in program history to be recognized as a consensus All-American. Kallman added ACC Defensive Player of the Year accolades and garnered Most Valuable Player honors in leading Florida State to its

second ACC Championship title in three years. She was also honored as a semifinalist for the MAC Hermann Trophy and a finalist for both the Honda Award and the Senior CLASS Award. A three-time all-conference honoree, Kallman was named to the All-ACC first team for the second straight year. She started all 28 games in leading Florida State to a berth in the national championship game for the second time in school history. The senior defender was part of the Seminole backline that finished the season ranked in the top 25 nationally in goals against average (11th - .551) and shutout percentage (23rd - 0.536). She also guided FSU to 15 shutouts as the Seminoles closed out the 2013 campaign allowing just 16 goals, the third fewest allowed in



DAGNY BRYNJARSDOTTIR* 2013 - SOCCER AMERICA 2014* - NSCAA, SOCCER AMERICA &

The fourth two-time, first team All-American in Florida State history, Dagny Brynjarsdottir earned the distinction following a spectacular senior campaign that resulted in the Seminoles' first national championship in program history. The Icelandic native finished the 2014 season leading the Seminoles in

points (38), goals (16) and shots (87), all single-season career-highs, in 23 matches en route to earning consensus first team All-America honors. Brynjarsdottir was also the runner-up for the MAC Hermann Trophy, a finalist for the Honda Sports Award and garnered ACC Offensive Player of the Year, first-team All-ACC and ACC Tournament MVP accolades. She went on to become the first Seminole to claim Soccer America Player of the Year and NSCAA Scholar Player of the Year honors. As a junior, Brynjarsdottir started 25 matches in guiding Florida State to a national runner-up finish. She led the team in points (33), goals (14), shots (74), shots on goal (37) and game-winning goals (7). In 2013, Brynjarsdottir also went on to garner first team All-ACC and ACC All-Tournament honors and was recognized as a first team All-American by Soccer America and on TopDrawerSoccer.com's Best XI second team.



KRISTIN GRUBKA* 2014 - NSCAA, SOCCER AMERICA & TOPDRAWERSOCCER

All-American by the NSCAA, Soccer America and TopDrawerSoccer.com after leading the Seminoles to their first national title in school history in 2014. Grubka anchored Florida State's defensive efforts that did not concede a goal in six NCAA Tournament

matches while finishing the year ranked in the top five nationally in goals against average (2nd - 0.341) and shutout percentage (4th - 0.731). The Seminoles allowed just nine goals in 2014 with two coming against ACC competition. Both marks set school records for the fewest goals allowed and the fewest goals allowed in league play. FSU also went on to set the school record with 19 shutouts. For her efforts, Grubka was named a semifinalist for the MAC Hermann Trophy and was recognized as the ACC Defensive Player of the Year. She also garnered first team All-ACC honors during her senior campaign. Grubka concluded her Florida State career as the school's all-time career leader in appearances with 104, while establishing a new program record with 89 consecutive starts.



CHEYNA WILLIAMS 2014 - SOCCER AMERICA

Cheyna Williams was named a first team All-American by Soccer America in 2014 as she made an immediate impact during her first season at Florida State. Williams finished the year ranked second on the ceam in points (34), goals (14) and shots (76) and tied for first with five game-winning goals. During FSU's postseason run that culminated in the program's first national championship, Williams was lights out with

a team-best 13 points on six goals and one assist. She scored both goals in FSU's 2-0 victory over Stanford in the national semifinals and then assisted on the game-winning goal in the 83rd minute against Virginia in the national championship game. The Hampton, Ga., native ranked in the top 35 nationally in game-winning goals (t-27th), goals (t-29th) and points (t-32nd), while ranking in the top 10 in the ACC in eight offensive categories. Williams was also recognized as a third team All-American by the NSCAA and was named the College Cup's Most Outstanding Player on Offense.



MEGAN CONNOLLY

Megan Connolly became the first Florida State freshman to earn First Team All-America honors in 2015 as the Ireland native burst on to the collegiate scene, leading the Seminoles with 28 points on nine goals and 10 assists. She missed three games due to nternational appearances with the Ireland National Team, but still placed in the Top 10 of the ACC in six different categories, including assists (2nd - 10), points (6th - 28) and goals (T-10th - 9). Connolly was named TopDrawerSoccer

National Freshman of the Year, ACC Midfielder of the Year, ACC Freshman of the Year, a semifinalist for the MAC Hermann Trophy and also received several weekly accolades from the conference and TDS. She scored at least one point in 14 of 22 matches on the season, including four points on one goal and two assists against No. 7 Clemson, two goals against UCF and three points each with a goal and an assist against No. 3 Texas A&M and Louisville.



CASSIE MILLER* 2016 - NSCAA, TOPDRAWERSOCCER

Cassie Miller received All-ACC Second Team honors for the third consecutive season in 2016 as the redshirt unior led the conference, and finished fifth nationally, in both shutouts (13) and goals-against average (0.398). Her 0.866 save percentage ranked No. 18 overall in the NCAA, and third in the ACC, including key penalty kick saves in a victory over No. 4 Duke in the regular season and versus No. 6 Duke and No. 10 UNC

Kristin Grubka was named a consensus first team in the ACC Tournament as the Noles captured their fourth conference crown in a row. Miller is the second FSU goalkeeper to be named an All-American, joining Kelsey Wys who was selected to the third team in 2012.



DEYNA CASTELLANOS 2019 - TOPDRAWERSOCCER

Deyna Castellanos received her third consecutive All-ACC First Team honor in 2019. As a senior, she led the Seminoles in both goals (12) and assists (11) as she racked up 35 points in 2019. Castellanos led the conference in shots per game, while finished eighth in points per game and sixth in goals per game. She finished the season in the top-30 in the country in game-winning goals, shots per game, shots on goal

per game, total points, and assists. Castellanos left Florida State second all-time in points, goals and shots on goal. She leads FSU in shots, and game winning goals. She was named ACC Midfielder and Offensive Player of the Year for the first time in her career and was selected as a second team All-American by the United Soccer Coaches

SEMINUE & FIRST TEAM ALL-AMERICANS



MALIA BERKELY 2019 - UNITED SOCCER COACHES 2020 - UNITED SOCCER COACHES

Malia Berkely helped anchor the Seminole defense n 2019, while she finished first on the team in minutes with 2,214, missing only eight minutes the entire season. She helped lead the Seminole defense to 10 shutouts in 2019, including two in the NCAA Tournament. She recorded two goals and four assist

coming up from the centerback position as an offensive threat. She was named a MAC Hermann Award Semifinalist and to the All-ACC First team. She was named the ACC Defensive Player of the Year and was a part of the United Soccer Coaches All-Atlantic Region First Team, Berkely was a part of the TopDrawerSoccer Best XI Third Team.

Berkely started all 11 games in the fall of 2020 for the Seminoles, helping them to their seventh ACC Tournament title. She anchored the defensive backline from her center-back position that held opponents to six goals in 11 games. The Seminoles recorded seven shutouts in the fall, including shutouts in the first four games of the season. Berkely was named the ACC's Defensive Player of the Year and to the All-ACC First Team in the fall. She became the first player in ACC history to win back-to-back Player of the Year honors. Berkely was also named a MAC Hermann Trophy finalist.



JAELIN HOWELL 2020 - UNITED SOCCER COACHES

Howell has started in all 16 games for the Seminoles during the 2020 season as their starting holding midfielder. She has helped anchor a backline that has recorded 10 shutouts in 16 games and only allowed eight goals all season. Howell has also made her presence known on the offensive end as she has scored five goals to go with a pair of assists. She was

named the ACC's Midfielder of the Year and to the All-ACC First Team in the fall. Howell was announced as the Seminoles second every MAC Hermann Award Winner. The MAC Hermann is presented annually to the most outstanding male and female players of the year.

^{*} denotes consensus first team All-American

SEMINOLE STREAKS

Began with 3-2 win 8/17 at Minnesota; ended with 3-2 loss 10/28 at BC. Began with 4-0 win 9/14 vs. Notre Dame; ended with a 0-0 tie to Duke (5/9/21) Began with 4-0 win 10/26 at NC State; ended with 3-2 loss 8/30 at UF. Began with 4-0 win 9/8 vs St. John's; ended with 1-1 (20t) tie 10/23 at UNC. Began with 2-1 win 9/6 vs. Florida; ended with 1-0 (2ot) loss 10/13 vs. No. 1 Virginia Began with 3-0 win 10/2 vs Virginia Tech; ended with 2-0 loss 11/4 to Virginia. Began with 2-1 (ot) win 10/31 vs Notre Dame; ended with 1-0 (ot) loss 12/8 to UCLA Began with 4-0 win 8/26 vs Southern Cal; ended with 4-1 loss 9/22 to UNC. Began with 3-1 win 9/28 vs Virginia Tech; ended with 2-2 tie 10/30 at UNC. Began with 3-1 win 9/24 vs Clemson; ended with 0-0 tie 10/22 at VT. Began with 2-1 win 8/27 vs Portland; ended with 2-1 loss 9/21 at UNC. Began with 3-1 win 9/12 vs UCF; ended with 1-0 loss 10/14 at UNC. Began with 1-0 win 8/26 vs New Mexico ended; with 2-0 loss 9/15 at WF.

Began with 4-0 win 9/8 vs St. John's; ended with 3-2 loss 8/30 at UF Began with 1-0 win 8/23 vs Oregon State; ended with 1-0 (ot) loss 10/27 at UVA.
Began with 4-0 win 9/14 vs. Notre Dame; Ended with a 1-1 lost to Santa Clara in the National Championship Began with 3-2 win 8/17 at Minnesota; ended with 3-2 loss 10/28 at BC. Began with 3-1 win 9/28 vs Virginia Tech; ended with a 2-0 loss 11/28 at Notre Dame in NCAA Quarterfinals.

Began with 31 win 9/4 vs Texas A6M; ended with 1-0 loss 10/25 at UVA.

Began with a 1-0 win 10/28 vs. Duke; ended with 201 loss 8/29 at UCLA

Began with 1-0 win 10/16 vs Boston College; ended with 3-0 loss 12/2 vs Stanford. Began with 3-0 win 10/2 vs Virginia Tech; ended with 2-0 loss 11/4 to UVA. Began with 2-1 (ot) win 10/31 vs Notre Dame; ended with 1-0 (ot) loss 12/8 to UCLA

ALL-TIME WINNING STREAKS

Began with 3-2 win 8/17 at Minnesota; ended with 3-2 loss 10/28 at BC. Began with 5-0 win 9/17 vs. Notre Dame; ended with a 0-0 tie to Duke (5/9/21) Began with 4-0 win 8/26 vs Southern Cal; ended with 4-1 loss 9/22 to Began with 2-1 win 8/27 vs Portland; ended with 2-1 loss 9/21 at North Carolina Began with 7-0 win 8/21 vs JU; ended with 1-0 (ot) loss 9/10 at UCF.

ALL-TIME UNBEATEN STREAKS

(START OF A SEASON)

Began with 1-0 win 8/23 vs Oregon State; ended with 1-0 (ot) loss 10/27 at UVA. Began with 4-0 win 9/14 vs. Notre Dame; Ended with a 1-1 lost to Santa Clara in the National Championship Began with 3-2 win 8/17 at Minnesota; ended with 3-2 loss 10/28 at BC. Began with 1-0 win 8/16 vs Vanderbilt; ended with 1-0 loss 9/14 vs UNC Began with 4-0 win 8/26 vs Southern Cal; ended with 4-1 loss 9/22 to Began with 2-1 win 8/27 vs Portland; ended with 2-1 loss 9/21 at North Carolina. Began with 7-0 win 8/21 vs JU; ended with 1-0 (ot) loss 9/10 at UCF.

CONSECUTIVE HOME VICTORIES

2011-13 Began with 1-0 win 10/16/11 vs BC; ended with 1-1 (20t) tie 9/6/13 vs Oklahoma State. Began with 1-0 win 9/8 vs St. John's; ended with 2-2 (20T) draw 11/1 vs. BC. Began with 3-1 win 9/28/08 vs Virginia Tech; ended with 2-0 loss 11/27/09 to Notre Dame. Began with 1-0 win 9/8/13 vs Oklahoma; ended with 2-1 loss 9/5/14 to Florida. Began with 7-1 win 9/19 vs Miami; ended with 2-1 loss 9/14 to Florida. Began with 3-1 win 9/25 vs NC State; ended with 0-0 (2ot) tie 9/28 to UVA. 2007-08 Began with 4-1 win 9/30 vs NC State; ended with 1-0 loss 9/7 to Florida.

HOME UNBEATEN STREAKS

37	2011-14	Began with 1-0 win 10/16/11 vs BC; ended with 2-1 loss 9/5/14 to Florida.
36	2014-11	Began with 1-0 win 9/8/14 vs St. John's; ended with 1-0 loss 9/17/17 to North Carolina
24	2005-07	Began with 3-1 win 9/25/05 vs NC State; ended with 2-1 (ot) 9/27/07 to North Carolina.
18	2008-09	Began with 3-1 win 9/28/08 vs Virginia Tech; ended with 2-0 loss 11/27/09 to ND.
14	2010-11	Began with 3-1 win 9/12/10 vs UCF; ended with 2-0 loss 9/29/11 to UNC.
13	2018-19	Began with 2-1 win 10/7/18 vs. Wake Forest; ended with 1-0 loss 10/13/19 to Virginia
12	5000-05	Began with 4-1 win 11/8 vs. Jacksonville; ended with 2-1 loss 9/8 to LSU.

at Florida.
t) tie 10/23 at L
BC.
at UVA.
t Duke.
֡

13	2014-15	Began with 2-1 (2ot) win 8/29/14 at Ok St; ended with 3-2 loss 8/30 at UF.
12	2008	Began with 4-1 win 8/29 at Penn State; ended with 2-0 loss 11/28 at Notre Dame.
9	2004-05	Began with 3-2 win 10/17 at NC State; ended with 1-0 loss 9/29 at UVA.
7	2019-20	Began with 2-1 win 10/27/19 vs. Wake Forest; Still Active
6	2011	Began with 2-0 win 10/27 at Virginia Tech; ended with 3-0 loss 12/2 vs. Stanford.

6 2013 Began with 3-0 win 8/30 at Florida; ended with 1-0 (ot) loss 10/27 at UVA.

10 2019-20 Began with 2-1 win 10/27/19 vs. Wake Forest; Still Active Began with 1-0 win 10/16/11 vs BC; ended with 3-2 loss 10/18/12 at BC. Began with 2-1 (20t) win 10/31/13 vs ND; ended with 1-1 (20t) tie 10/23/14 at UNC. Began with 3-1 win 9/28 vs Virginia Tech; ended with 2-2 tie 10/30 at UNC. Began with 3-0 win 10/2 vs Virginia Tech; ended with 2-1 loss 9/21 at UNC. Began with 3-1 win 9/24 vs Clemson; ended with 0-0 (2011 tie 10/22 at VT.
Began with 5-1 win 9/24 vs Clemson; ended with 0-0 (2011 tie 10/22 at VT.
Began with 5-4 win 9/19 vs. Boston College; ended with 1-0 loss 10/13/19 to Virginia
Began with 2-1 win 11/1 at Virginia Tech; ended with 1-0 loss 10/14 at North Carolina.
Began with 4-3 win 10/3 vs BC; ended with 1-0 (ot) loss 10/27 at UVA.

19 2013-15 Began with 2-1 (2ot) win 10/31 vs ND; ended with 1-0 loss 10/25 at UVA
12 2008-09 Began with 3-1 win 9/28/08 vs Virginia Tech; ended with 3-0 loss 10/8/09 at WF. 2013 Began with 0-0 tie 9/12 at WF; ended with 1-0 (ot) loss 10/27 at UVA. Began with 2-1 win 10/27/19 vs. Wake Forest; Still Active Began with 1-0 win 10/16/11 vs BC; ended with 3-2 loss at BC 10/18/12. Began with 3-0 win 10/2/05 vs Virginia Tech; ended with 2-1 loss 9/21/06 at UNC Began with 2-0 win 9/24 at NC State; ended with 3-0 loss 10/22 at Duke.

CONSECUTIVE SHUTOUTS (TEAM)

Began with 1-0 win 9/9 at Arkansas; ended with 3-2 loss 10/18 at BC 2014 Began with 1-0 win 11/9/14 vs. UVA; ended with 3-1 win 8/21/15 at UNM. Began with 3-0 win 10/7 at UCF; ended with 1-0 loss 10/31 at North Carolina Began with 1-0 win 8/16 vs. Vanderbilt; ended with 4-1 win 9/2 vs UCLA Began with 3-0 win 9/8 vs. UConn; ended with 1-1 draw 9/25 vs. UVA. Began with 2-0 win 9/21 at BC; ended with 2-1 win 10/12 vs Virginia Tech Began with 1-0 win 10/29 vs. Duke; Ended with 3-2 win 11/15 vs. North Carolina Began with 5-0 win 9/17 vs. Notre Dame; Ended with 4-1 win 10/15 vs. Pitt Began with 1-0 win 9/27 at ND; ended with 3-1 win 10/17 at Louisville. Began with 4-0 win 9/10 vs. UCF; ended with 3-1 win 9/24 vs. Clemson.

CONSECULAR SHOLOOLS (INDIAIDONE)							
Cassie Miller	7	2014-15	Began with 1-0 win 11/9/14 vs. UVA; ended with 3-1 win 8/21/15 at NM.				
Kelsey Wys	6	2012	Began with 1-0 win 9/9 at Arkansas; end with 3-2 loss 10/18 at BC.				
Joy McKenzie	6	2003	Began with 3-0 win 10/7 at UCF; ended with 1-0 loss 10/31 at UNC.				
Caroline Jeffers	5	2018-19	Began with 1-0 win 11/23 vs. Penn State; ended with 2-1 loss 9/1 at UCLA				
Brooke Bollinger	5	2018	Began with 1-0 win 8/16 vs Vanderbilt; ended with 4-1 win 9/2 vs UCLA				
Cassie Miller	5	2014	Began with 2-0 win 9/21 at BC; ended with 2-1 win 10/12 vs VT.				
Cristina Roque	4	2020	Began with 1-0 win 10/29 vs. Duke; Ended with 3-2 win 11/15 vs. UNC				
Cristina Roque	4	5050	Began with 5-0 win 9/17 vs. Notre Dame; Ended with 4-1 win 10/15 vs. Pitt				
Kate Milstead	4	2008	Began with 1-0 win 10/2 at MD; ended with 5-2 win 10/19 vs. Duke.				
Ali Mims	4	2005	Began with 7-0 win 9/1 vs JU; ended with 4-2 win 9/16 at Florida.				

CONSECUTIVE SHUTOUT MINUTES (TEAM

934:09	2012	Began with 2-1 win 9/7 vs Cal St Fullerton; end with 3-2 loss 10/18 at BC.			
799:29	2003	Began with 3-2 loss 10/4 at Virginia; ended with 1-0 loss 10/31at UNC.			
683:07	2014-15	Began with 3-1 win 11/7/14 vs ND; ended with 3-1 win 8/21 at UNM.			
589:00	2014	Began with 3-2 win 9/18 at UConn; ended with 2-1 win 10/12 vs VT.			
519:03	2017-18	Began with 1-0 loss 11/19 at Stanford; ended with 4-1 win 9/2 vs UCLA			
518:28	2016	Began with 0-1 loss 9/5 at South Ala., ended with 1-1 draw 9/25 vs UVA.			
503:39	2015	Began with 3-1 win 9/24 vs. Clemson; ended with 3-1 win 10/17 at UofL.			
472:40	2015	Began with 3-1 win 9/4 vs. Texas A&M ended with 3-1 win 9/24 vs. Clemson.			

CONSECUTIVE ACC SHUTOUTS

8	2011-12	Began with 1-0 win 10/27/11 at VT; ended with 3-2 loss 10/18 at BC.
5	2014	Began with 2-0 win 9/21 at BC: ended with 2-1 win 10/12 vs VT.
4	5050	Began with 5-0 win 9/17 vs. Notre Dame; ended with 4-1 win 10/15 vs. Pitt
4	2015	Began with 1-0 win 9/27 at ND; ended with 3-1 win 10/17 at Louisville.
4	2003	Began with 3-0 win 10/10 vs. Duke; ended with 1-0 loss 10/31 at UNC.
4	2008	Began with 1-0 win 10/2 at Maryland; ended with 5-2 win 10/19 vs. Duke.
3	2016	Began with 1-0 win at NC State; end with 1-0 loss 10/27 at UNC.
3	2014-15	Began with 4-0 win 10/26 at NC State; ended with 3-1 win 9/24 vs. Clemson.

CONSECUTIVE GAMES WITH A GOAL SCORED (TEAM

34	2014-15	Began with 1-0 win 8/22/14 vs Portland; ended with 0-0 tie 9/20/15 at DU.
26	2006-07	Began with 2-1 (ot) loss 11/5/06 vs. North Carolina at ACC Tournament;
		ended with 1-0 loss 11/11/07 vs North Carolina at ACC Tournament.
24	2018-2019.	Began with 1-0 win over Duke 10/28; still active ended with 1-0 loss 10/13/19 to Virginia
21	5005	Began with 2-1 win over Oregon 9/1; ended with 1-0 loss to Connecticut 11/24.
16	2012	Began with 3-2 win 8/17 at Minnesota; ended with 1-0 loss 10/25 at Miami.
14	2000	Began with 3-2 win over Florida 8/25: ended with 0-0 tie at NC State 10/14

Tiffany McCarty	7	2012	Began 10/28 vs BC - ACC Tourney; ended 11/30 vs Penn Stat
Mami Yamaguchi	7	2007	Began 9/3 vs Cal State Northridge; ended 9/22 at UCF.
Dagny Brynjarsdottir	6	2014	Began 10/12 vs Virginia Tech; ended 11/9 vs UVA.
Sanna Talonen	6	2008	Began 10/12 at Miami; ended 11/2 at NC State.

SECORING RECORDS & RANKINGS

ALL-TIME HAT TRICKS

ALL-LIME HAT LKTCK2
8/18/17 vs. UNC Greensboro, Deyna Castellanos (3), So.
9/14/14vs Stetson, Marta Bakowska-Mathews (3), Sr.
9/22/11at Clemson, Tiffany McCarty (3), Jr.
8/21/09vs Jacksonville, Becky Edwards (3), Sr.
11/30/07vs Connecticut, Sanna Talonen (3), Fr.
11/16/07vs Kennesaw St., Sanna Talonen (3), Fr.
9/18/07 vs North Florida, Mami Yamaguchi (3), Jr.
9/12/07vs Troy, Mami Yamaguchi (3), Jr.
9/3/07vs Cal St. Northridge, Mami Yamaguchi (3), Jr.
11/10/06vs Jacksonville, Katrin Schmidt (3), So.
10/2/05at Virginia Tech, Viola Oderecht (3), Jr.
10/27/03vs FAU, Leah Gallegos (4), So.
9/20/02vs Clemson, Leah Gallegos (3), Fr.
10/23/01vs Miami, Cindy Schofield (3), Jr.
9/01/98vs Furman, Maren Vik Edvardsen (4), Fr.
9/15/96at Jacksonville, Kasey McCall (3), Fr.
10/27/95at Georgia, Alex Osorio (3), Fr.
9/13/95vs Jacksonville, Kelly McGrath (3), Sr.
9/13/95vs Jacksonville, Alex Osorio (3), Fr

ALL-TIME MULTI-GOAL GAMES
2020Yujie Zhao (Notre Dame), Jenna
Nighswonger (Pittsburgh), Jody Brown (Clemson),
Clara Robbins (North Carolina)
2019Jaelin Howell (Samford)
Jenna Nighswonger (Colorado, Boston College),
Yujie Zhao (Villanova), Kristen McFarland (South
Alabama, Brown)
2018 Deyna Castellanos (Virginia Tech, Virginia)
Kristina Lynch (Troy)
2017 Deyna Castellanos (UNC Greensboro,
Kentucky, Troy, Notre Dame, Ole Miss, Arizona)

Megan Connolly (South Alabama

Madisyn Pezzino (Kentucky)

Megan Connolly (UCF)

Elin Jensen (UNCG, TAMU) Berglind Thorvaldsdottir (Pitt, Evansville) Natalia Kuikka (Pitt) Cheyna Williams (UNC) Isabella Schmid (USA)Marta Bakowska-Mathews (STET) Dagny Brynjarsdottir (SJU, NCSU) Jamia Fields (SC)

Berglind Thorvaldsdottir (STET, UConn, UM) Cheyna Williams (UL, SC, STAN)

2013Marta Bakowska-Mathews (BC, ND)
Dagny Brynjarsdottir (CU, Ole Miss, VT , UF)
Jamia Fields (VT)
Carson Pickett (USA)
Berglind Thorvaldsdottir (UM, Auburn)
2012Tiffany McCarty (CoC, BC, MVSU, TTU)
Kristin Grubka (JSU)
2011Tiffany McCarty (CLEM, UF)
2010Janice Cayman (NCSU, VT)
Casey Short (NCSU, MTSU)
2009Becky Edwards (JU)
Rachel Lim (USA, UAB)
Jessica Price (STET, WSU, CLEM, SELA)
Tiffany McCarty (WSU, UAB, CLEM VT)
Katie Bolinsky (UAB)
2008Amanda DaCosta (UCF)

Tiffany McCarty (PSU, USC, Duke)

Sanna Talonen (UConn, Auburn, UNC, MVSU)

Marissa Kazbour (WF) Sarah Wagenfuhr (NCSU) 2007 .. Sanna Talonen (FMU, Troy, UM, KSU, UConn) Mami Yamaguchi (CSNU, Troy, UNF, CLEM, WF) Becky Edwards (Troy) Erika Sutton (FMU) Lauren Switzer (WF) Kirsten van de Ven (LSU) ..Katrin Schmidt (JU) Selin Kuralay (WF) . India Trotter (JU, FAU)

Selin Kuralay (UCF, UF, CLEM) Holly Peltzer (UF, CLEM) Viola Odebrecht (VT) Alli Ferreri (Citadel) ..Julia Schnugg (ASU)Leah Gallegos (JU, USF, WF, Duke, FAU) Katie Beal (SDSU) Camie Bybee (UM)

..Leah Gallegos (CLEM) Cindy Schofield (WF, GMU, JU) Erica Lewis (NCSU) . Cindy Schofield (GMU, UCF, UM) Amber Tollefson (CLEM, MD) Camie Bybee (MD) ...Emma Breland (J<mark>U, Ore St, TX A&M)</mark>

Julia Schnugg (UM)

Marte Vik Edvardsen (UM) .. Maren Vik Edvardsen (Mercer, STET) ...Danielle Foard (MD) Maren Vik Edvardsen (Furman, Syracuse) ..Kasev McCall (App ST, JU)

Erin Grimsley (UNF) Kelly Poole (Furman) ..Alex Osorio (JU) Kelly McGrath (JU) Jessica Driscoll (JU)

FSU'S ALL-TIME GOLDEN GOALS
Date Player Team
Oct. 10, 2019 Makala Thomas Virginia Tech
Sept. 12, 2019 Jenna Nighswonger Colorado
Aug. 25, 2019 Malia BerkelyWisconsin
Oct. 20, 2016 Kaycie TillmanDuke
Sept. 11, 2016 Kristen McFarlandTroy
Aug. 29, 2014 Emma Koivisto at Oklahoma State
Nov. 8, 2013 Own Goal^^vs North Carolina
Oct. 31, 2013 M. Bakowska-MathewsNotre Dame
Oct. 10, 2013 Dagny Brynjarsdottir at Syracuse
Sept. 1, 2013 Kirsten CrowleyUCF
Nov. 16, 2012 Tiffany McCarty^Texas Tech
Oct. 14, 2012 Ines JaurenaVirginia
Oct. 30, 2011 Jessica Price ^^at North Carolina
Sept. 30, 2010 Rachel Lim Wake Forest
Sept. 19, 2010. Tori HusterArkansas
Nov. 20, 2009 Jessica Price^Texas A&M
Oct. 22, 2009 Ella StephanNorth Carolina
Sept. 18, 2009 Toni Pressley at Florida
Oct. 2, 2008 Sanna Talonenat Maryland
Nov. 30, 2007 Sanna Talonen^Connecticut
Sept. 1, 2006 Selin Kuralay at Arizona State
Oct. 23, 2005 Mami YamaguchiDuke
Aug. 28, 2005 Selin Kuralayat Loyola Marymount
Sept. 12, 2004. Leah GallegosStetson

Nov. 23, 2003 Leah Gallegos ^at West Virginia
Nov. 16, 2003 Leah Gallegos^Auburn
Sept. 21, 2003. Julia SchnuggOle Miss
Sept. 20, 2002 Leah GallegosClemson
Oct. 7, 2001 Jez Ratliff
Sept. 23, 2001. Cindy SchofieldNC State
Oct. 17, 2000 Kristin BoyceNorth Carolina
Aug. 27, 2000 Marte Vik EdvardsenUSF
Oct. 18, 1998 Alex Osorioat Maryland
Oct. 6, 1998 Sally ShelgrenFlorida
International
^ denotes NCAA Tournament Match
^^ denotes ACC Tournament Match

FSU'S ALL-TIME COMEBACK WINS

	LON 2 ALL-1	TIME COMERAC	N AAT	NO
	Date	Team (Rank)	Deficit	Final
		Penn State (11)	1-0	3-1
	Nov 16, 2018	USF (20)	1-0	3-1
	Nov 2, 2018	Virginia (3)	1-0	3-1
	Sept 13, 2017	Troy	1-0	4-1
30	Sept. 4, 2015	Texas A&M (3)	1-0	3-1
	Sept. 18, 2014		2-0	3-2
		Oklahoma State	1-0	(2ot) 2-1
4		Virginia Tech (4)	1-0	3-2
	The second secon	North Carolina (4)	1-0	(ot) 2-1
è		Notre Dame (19)		(2ot) 2-1
į	Oct. 3, 2013	Boston College	2-0	
š	Sept. 15, 2013		1-0	TOPOL III
ÿ	Nov. 16, 2012	Texas Tech		(2ot) 3-2
		Minnesota		3-2
		Wake Forest (9)*		(2ot) 1-1
ì	Nov. 4, 2011	Virginia (5)	1-0	
		Miami	2-1	
	Oct. 3, 2010	Duke (16)	1-0	
		Texas A&M (23)		(2ot) 2-1
	Oct. 22, 2009	North Carolina (2)		(2ot) 3-2
	Nov. 2, 2008	NC State	5-0	5-2
		Connecticut (24)1		
	Sept. 30, 2007		ا-0 1-0	
	Nov. 24, 2006		1-0	
		Wake Forest (9) 1-		
		Stetson	1-0	
		Virginia Tech	1-0	
	Aug. 27, 2006		1-0	
		Wake Forest	1-0	
	Sept. 16, 2005		2-1	4-2
		Loyola Marymoun		(2ot) 2-1
	Aug. 29, 2004		1-0	2-1
	Aug. 27, 2004		1-0	
	Nov. 16, 2003		1-0	
	Sept. 26, 2003		1-0	
	Sept. 27, 2002		1-0	2-1
	Sept. 20, 2002		3-2	
	Nov. 4, 2001	Jacksonville	1-0	5-1
		Duke	2-0	(ot) 3-2
	Sept. 30, 2001	Louisville	1-0	3-2
	Sept. 21, 2001		1-0	4-1
	Sept. 17, 2001	Clemson (7)	2-1	3-2
		North Carolina (2)	1-0	(2ot) 3-2
	Sept. 29, 2000		1-0	2-1
	Aug. 27, 2000		1-0	(2ot) 2-1
	4 05 0000	EL . 1 (G)	0.1	

Aug. 25, 2000 Florida (6) Oct. 18, 1998 Maryland

Sept. 5, 1998 Syracuse

Sept. 11, 1997 South Alabama

1-0 (ot) 3-2

3-2

2-1

2-1

1-0



NATIONAL RANKINGS

Oct. 27, 1996 NC 9	State	2-1	4-2
BOLD denotes home	e game		
*denotes ACC Cham	pionship g	jame won in pk	s (3-1
		ALL DEL	

HIGHEST RANKING BY POLL

NSCAA/United !	Soccer Coaches1
(8	/2/16 - 9/6/16; 10/13/15 - 10/20/15
12	/9/14 - 8/25/15; 8/28/12 - 10/16/12;
	8/22/19-9/6/2019; 3/2/21-4/20/21
SoccerBuzz	2 (8/27/06-9/18/06)
SoccerTimes	1 (9/11/12 - 10/16/12)
Soccer America	a1 (10/13/15 - 10/20/15
	8/18/15 - 8/25/15; 11/12/13
9/1	.1/12 - 10/ <mark>23/</mark> 12; 8/27/06 - 9/18/06
TopDrawerSoco	cer1 (10/13/15 - 10/20/15
12/8/14	- 8/25/15: 11/11/13: 7/15/19-9/1/19

FINAL NSCAA/UNITED SOCCER COACHES RANKINGS

	OUACITES INAINETINGS	
	1995:	NR
	1996:	
	1997:	NR
	1998:	NR
	1999:	
	2000:	14
	2001:	
	2002:	19
	2003:	4
	2004:	NR
	2005:	4
ì	2006:	4
	2007:	2
	2008:	6
	2009:	6
	2010:	7
	2011:	
i	2012:	4
	2013:	2
	2014:	1
	2015:	3
	2016:	14
	2017:	15
	2018:	1
	2019:	7
	2020:	2

ALL-TIME NSCAA RANKINGS

2000 (Ranked: 10 Weeks	s; High: 14)	
Sept. 1121		
Sept. 1818	Oct. 23	1
Sept. 2521	Oct. 30	1
Oct. 222	Nov. 6	6
Oct. 919	Dec. 6 - Final	1
2001 (Ranked: 9 Weeks;	High: 12)	
Aug. 15 - Preseason16	Oct. 15	1
Sept. 313	Nov. 5	1
Sept. 24t-12	Nov. 12	1
Oct. 120	Nov. 26 - Final	6
Oct. 816		
2002 (Ranked: 9 Weeks;	High: 15)	
Aug 21 - Preseason 17	Oct 28	h

Sept. 3021	Dec. 16 - Final19
Oct. 719	
2003 (Ranked: 5 Weeks;	<u> High: 4)</u>
Aug. 18 - Preseason .15	Nov. 1012
Oct. 2718	Dec. 8 - Final4
Nov. 319	
2004 (Ranked: 11 Week;	<u> High: 6)</u>

2004 (Ranked: 11 Week;	<u> High: 6)</u>
Aug. 24 - Preseason7	Oct. 1214
Sept. 66	Oct. 1914
Sept. 1418	Oct. 2616
Sept. 2112	Nov. 220
Sept. 2814	Nov. 924
Oct. 517	
	TI THE BUILDING
2005 (Ranked: 11 Weeks	; High: 4)

LOGO (Natinca, II WCCKS	Trigit. D
Sept. 616	Oct. 18
Sept. 1316	Oct. 25
Sept. 2012	
Sept. 2714	Nov. 8
Oct. 417	Dec. 6 - Final
Oct. 119	
The state of the s	
2000 (D11 10 W1-	11:-1- Q Q W1-1

<u> 2006 (Ranked: 12 Weeks</u>	<u>; High: 2 - 3 Weeks)</u>
Aug. 15 - Preseason6	Oct. 10
Sept. 52	Oct. 17
Sept. 122	
Sept. 192	
Sept. 264	Nov. 7
Oct. 35	Dec. 5 - Final

2007 (Ranked: 12 Weeks;	<u> High: 2)</u>
Aug. 14 - Preseason6	
Sept. 49	Oct. 1612
Sept. 1113	Oct. 2310
Sept. 1811	Oct. 3015
Sept. 2514	Nov. 614
Oct. 217	Dec. 12 - Final
2008 (Ranked: 14 Weeks	; High: 4 - 2 Weeks)
Aug. 12 - Preseason4	Oct. 7

LOGO (Nankca, 1 1 WCCKS	, riigii. T E WCCKO)
Aug. 12 - Preseason4	Oct. 79
Aug. 265	Oct. 14
Sept. 24	Oct. 21E
Sept. 97	Oct. 28
Sept. 169	Nov. 4
Sept. 238	Nov. 11E
Sept. 3011	Dec. 9 - FinalE
2009 (Ranked: 14 Weeks	; High: 4 - 2 Weeks)
Aug. 11 - Preseason 6	Oct. 65

3	2009 (Ranked: 14 Weeks	; High: 4 - 2 Weeks)
7	Aug. 11 - Preseason 6	Oct. 65
3	Aug. 255	Oct. 139
)	Sept. 15	Oct. 207
+	Sept. 84	Oct. 274
	Sept. 155	Nov. 36
3	Sept. 225	Nov. 106
3	Sept. 295	Dec. 8 - Final6
3		
)	2010 (Ranked: 14 Weeks	<u>: High: 5)</u>
	Aug. 10 - Preseason 6	Oct. 512
	Aug. 246	Oct. 1210
	Aug. 315	Oct. 1910

Sept. 2814	Dec. 7 - Final7
<u> 2011 (Ranked: 14 Weeks;</u>	<u> High: 3 - 2 WeeksJ</u>
Aug. 9 - Preseason 5	Oct. 413
Aug. 239	Oct. 1117
Aug. 307	Oct. 1819
Sept. 65	Oct. 2517
Sept. 133	Nov. 114
Sept. 2010	Nov. 89
Sept. 279	Dec. 6 - Final3
The second second	

	2012 (Ranked: 14 Weeks	; High 1 - 8 Weeks)
	Aug. 7 - Preseason 4	Oct. 21
	Aug. 213	Oct. 91
	Aug. 281	Oct. 161
ì	Sept. 41	Oct. 233
ä,	Sept. 111	Oct. 305
	Sept. 181	Nov. 67
	Sept. 251	Dec. 4 - Final4
		11 19 大河 12

	2013 (Ranked: 14 Weeks; High 2 - 2 Weeks)		
	Aug. 13 - Preseason3	Oct. 8	3
	Aug. 273	Oct. 15	3
	Sept. 32	Oct. 22	3
	Sept. 104	Oct. 29	3
	Sept. 173	Nov. 5	3
d	Sept. 243	Nov. 12	3
1	Oct. 15	Dec. 10 - Final	2

2014 (Ranked: 14 Weeks	; High 1 - 1 Week)	
Aug. 6 - Preseason 2	Oct. 7	2
Aug. 262	Oct. 14	2
Sept. 22	Oct. 21	2
Sept. 95	Oct. 28	2
Sept. 165	Nov. 4	2
Sept. 235	Nov. 11	.2
Sept. 302	Dec. 9 - Final	1

2015 (Ranked: 14 Wee	ks;	<u>High</u>	<u>1 - 4 Weeks)</u>
Aug. 5 - Preseason	.1	Oct.	6
Aug. 25	.1	Oct.	13
Sept. 1	5	Oct.	20
Sept. 8	3	Oct.	27
Sept. 15	2	Nov.	3
Sept. 22	3	Nov.	10
Sept. 29	2	Dec.	8 - Final

2016 (Ranked: 14 Weeks	; High 1 - 4 Weeks)
Aug. 2 - Preseason1	Oct. 4
Aug. 231	Oct. 119
Aug. 301	Oct. 189
Sept. 61	Oct. 258
Sept. 133	Nov. 113
Sept. 203	Nov. 810
Sept. 272	Dec. 6 - Final14
0017 (0 1 1 10 14 1	111 1 7 (114) 1 3

2017 (Ranked: 13 Weeks:	; High 1 - 4 Weeks)
Aug. 1 - Preseason 15	Oct. 316
Aug. 226	Oct. 1016
Aug. 2915	Oct. 1718
Sept. 513	Oct. 2423
Sept. 1216	Oct. 3124
Sept. 1923	Nov. 7NR
Sept. 2621	Dec. 8 - Final15

SUNATIONAL RANKINGS

	COTO (Kaliken: 12 Meeks	; night - 4 weeks)
		Oct. 210
	Aug. 216	Oct. 913
	Aug. 284	Oct. 1614
	Sept. 43	Oct. 239
	Sept. 112	Oct. 30 7
	Sept. 187	Nov. 65
	Sept. 25	10
	Dec. 4 - Final	1
	2019 (Ranked: 13 Weeks	; High 1 - 2 Weeks)
	Aug. 6 - Preseason1	Oct. 85
1	Aug. 271	Oct 15

2	019 (Ranked: 13 Weeks	s; High 1 - 2 Weeks)
A	ug. 6 - Preseason1	Oct. 85
		Oct. 156
9	ept. 36	Oct. 225
5	ept. 106	Oct. 295
5	ept. 176	Nov. 55
5	ept. 246	Nov. 125
C	ct. 1	6
	ec. 7 - Final	10
	TO THE	
1		THE RESERVE OF THE PARTY OF THE

2020 (Ranked: 9 Weeks;	High 1 - 8 Weeks)
March 21	March 30
March 91	April 6
March 161	April 13
March 231	April 20
May 18 - Final	

WINS OVER RANKED TEAMS

₹	United Soccer C	oaches	ranking at time of the
	game		7 4
	Date	Site	Team, Score
	May 5, 2021	N^	No. 11 Penn State, 3-1
	Nov. 15, 2020	N^^	No. 1 North Carolin, 3-2
	Nov. 13, 2020	N^^	No. 6 Duke, 4-0
10	Nov. 10, 2020	N^^	No. 12 Notre Dame, 2-0
	Nov. 1, 2020	Н	No. 3 Clemson, 2-0
	Oct. 29, 2020	Н	No. 5 Duke, 1-0
	Oct. 18, 2020	Α	No. 11 Virginia, 4-3
	Nov. 24, 2019	H^	No. 17 USF, 2-1
	Nov. 22, 2019	H^	No. 16 Brown, 2-0
	Nov. 3, 2019	H^^	No. 22 Clemson, 2-1
	Oct. 31, 2019		No. 9 Duke, 1-0
	Oct. 10, 2019	A No.	20 Virginia Tech, 3-2 (2ot)
	Sept. 26, 2019		No. 9 Clemson, 2-1
	Sept. 12, 2019	Н	No. 24 Colorado, 3-2 (ot)
	Aug. 25, 2019		No. 16 Wisconsin, 1-0 (ot)
	Dec. 2, 2018	N^	No. 3 North Carolina, 1-0
	Nov. 30, 2018		No. 1 Stanford, 2-0
	Nov. 23, 2018	H^	No. 14 Penn State, 1-0
	Nov. 16, 2018		No. 20 USF, 3-1
	Nov. 4, 2018	N^^	No. 3 North Carolina, 3-1
	Nov. 2, 2018	N^^	No. Virginia, 3-1
	Oct. 28, 2018	A	No. 5 Duke, 1-0
	Oct. 21, 2018	A	No. 6 Virginia, 2-0
	Sept. 2, 2018	Н	No. 2 UCLA, 4-1
	Oct. 12, 2017		No. 10 Florida, 2-0
	Nov. 4, 2016	N^^	No. 9 Clemson, 1-0
	Oct. 20, 2016	Н	No. 4 Duke, 1-0 (ot)
	Sept. 17, 2016	Н	No. 17 UConn, 3-0
	Aug. 19, 2016	A	No. 8 Texas A&M, 1-0
	Nov. 27, 2015	H^	No. 21 Texas A&M, 5-0
	Nov. 22, 2015	H^	No. 19 Auburn, 2-0
	Nov. 6, 2015		No. 8 North Carolina, 2-1
	Oct. 11, 2015	Н	No. 1 North Carolina, 1-0
	Sept. 27, 2015	A	No. 16 Notre Dame, 1-0

ept. 24, 2015	HNo. 7 Clemson, 3
ept., 4, 2015	HNo. 3 Texas A&M, 3
ec. 7, 2014	N& No. 4 Virginia, 1-
ec. 5, 2014	N^No. 3 Stanford, 2-
ov. 28, 2014	H^No. 18 South Carolina, 5-
ov. 23, 2014	H^No. 21 UCF, 1-
ov. 9, 2014	N^^ No. 4 Virginia, 1-
ov. 7, 2014	N^^No. 10 Notre Dame, 3
ct. 12, 2014	HNo. 9 Virginia Tech, 2
ept. 28, 2014	H
ig. 22, 2014	HNo. 11 Portland, 1-
ec. 6, 2013	N^No. 4 Virginia Tech, 3
ov. 21, 2013	H^No. 22 Ole Miss, 3
ov. 10, 2013	N^^
ov. 8, 2013	N^^ No. 4 North Carolina, 2-1 (o
et. 31, 2013	HNo. 19 Notre Dame, 2-1 (20
ct. 24, 2013	ANo. 13 Notre barre, E 1 (20
ept. 18. 2013	HNo. 4 Virginia 1ech, E
ept. 15, 2013	ANo. 3 No. 12 Duke, 2
	HNo. 12 Duke, 2
ept. 1, 2013	
ıg. 30, 2013	ANo. 8 Florida, 3-
ov. 18, 2012	H^No. 15 Texas A&M, 4-
et. 28, 2012	H^^No. 21 Boston College, 4-
et. 21, 2012	A No. 5 Maryland, 1-
et. 14, 2012	HNo. 13 Virginia, 1-0 (o
et. 11, 2012	HNo. 19 Virginia Tech, 1
ept. 27, 2012	ANo. 9 North Carolina, 1-
ept. 16, 2012	HNo. 14 Wake Forest, 1-
ept. 13, 2012	HNo. 2 Duke, 1-
ıg. 31, 2012	HNo. 22 Florida, 1-
ıg. 24, 2012	ANo. 9 UCF, 1-
ov. 8, 2011	H^No. 8 Virginia, 3-
ov. 4, 2011	N^^No. 5 Virginia, 2
et. 30, 2011	A^^ No. 11 North Carolina, 1-0 (2o
ct. 16, 2011	HNo. 9 Boston College, 1-
ept. 9, 2011	ANo. 9 Florida, 3
ept. 2, 2011	HNo. 11 Marquette, 3
ıg. 19, 2011	ANo. 19 Oregon State, 1-
ov. 20, 2010	H^No. 12 Marquette, 3-
ov. 14, 2010	H^No. 25 South Florida, 2
et 31, 2010	A No. 11 Boston College, 1-
et 3, 2010	HNo. 16 Duke, 3
ept. 30, 2010	HNo. 19 Wake Forest, 1-
ig. 20, 2010	A No. 18 Washington State, 1-
ov. 20, 2009	H^ No. 22 Texas A&M, 2-1 (2o
ov. 6, 2009	N^^No. 14 Virginia Tech, 2-
ov. 1, 2009	ANo. 17 Virginia Tech, 2
ct. 22, 2009	H. No. 2 North Carolina, 3-2 (2o

Oct. 14, 2007	HNo. 7 Boston College, 1-
lov. 24, 2006	H^No. 21 Clemson, 2
Nov. 19, 2006	H^No. 15 Illinois, 1-
lov. 12, 2006	H^No. 24 California, 3
Oct. 19, 2006	ANo. 19 Wake Forest, 3
lug. 27, 2006	HNo. 1 Portland, 2
lov. 20, 2005	H^No. 6 California, 2
lov. 2, 2005	N^^No. 23 Clemson, 4-
Oct. 29, 2005	ANo. 23 Clemson, 3-
Oct. 23, 2005	HNo. 6 Duke, 2-1 (20
Oct. 21, 2005	HNo. 23 Wake Forest, 4
Oct. 9, 2005	HNo. 10 Boston College, 3
Sept. 16, 2005	ANo. 13 Florida, 4
Sept. 17, 2004	HNo. 10 Clemson, 2
lug. 27, 2004	HNo. 16 Arizona State, 3
lov. 28, 2003	A^ No. 8 Florida, 1-
lov. 23, 2003	A^ No. 10 West Virginia, 3-2 (2o
Nov. 7, 2003	N^^No. 25 Maryland, 1-
Oct. 10, 2003	HNo. 15 Duke, 3-
Oct. 25, 2002	ANo. 22 Maryland, 1-
Oct. 18, 2002	ANo. 20 NC State, 5
Sept. 17, 2001	ANo. 9 Clemson, 3
Nov. 12, 2000	A^ No. 11 Florida, 2
Oct. 17, 2000 🔌	H. No. 3 North Carolina, 3-2 (20
Oct. 7, 2000	HNo. 20 Wake Forest, 2-
Sept. 10, 2000	HNo. 7 Texas A&M, 4
lug. 25, 2000	HNo. 10 Florida, 3
Oct. 27, 1996	H No. 18 NC State, 4
Oct. 20, 1996	HNo. 10 Clemson, 1
THE REAL PROPERTY.	
denotes NCAA	Tournament National Championsh
Same	
denotes NCAA T	ournament Match
^ denotes ACC T	ournament Match
DE LES	

Oct. 5, 2008 A......No. 14 Boston College, 1-0

Nov. 30, 2007 H[^]. No. 24 Connecticut, 3-2 (2ot)

....No. 11 Notre Dame, 3-2

Sept. 18, 2009 A...

Aug. 31, 2008 N......



ENDOWED SCHOLARSHIPS

TALBOT "SANDY" D'ALEMBERTE SCHOLARSHIP

Former Florida State University President Talbot "Sandy" D'Alemberte appreciates the contribution that competitive sports can make to strengthen the intellect as well as the body. A classic Renaissance Man, President D'Alemberte enhanced the entire range of University initiatives through his own personal generosity. With a major gift, he propelled the Seminole Boosters Dynasty Campaign forward by establishing a fully endowed Scholarship for Seminole Women's Soccer.



"GOALKEEPER POSITION" SCHOLARSHIP

Vice Chairman of the Sembler Company, one of the country's most recognized shopping center development and management companies, Brent Sembler is among the most familiar names and faces in the highest echelons of Florida politics and finance. As renowned philanthropists, Brent and Debbie Sembler are relentless fundraisers for a range of charitable causes. Brent played Club Soccer for the Seminoles as a

student in the late 1970s and has continued to follow and encourage support for the sport among young people. Brent has expressed his love for the sport and for his University by endowing a Named Position Scholarship for Seminole Women's Soccer. The starting goalkeeper at FSU will now carry the Brent Sembler Scholarship.



CHARLES & DIANE MORRIS SCHOLARSHIP

A 1970 West Point graduate, Colonel Charles A. Morris, Ed.D., FSU 1994, honorably served our nation over a distinguished 27year Army career. Diane faithfully served FSU from 1990-94 as an honored academic advisor in the Department of Psychology while Chuck commanded the Army ROTC Seminole Battalion. The Morris' returned to FSU in 1997 and Chuck began work in the Department

of Athletics. Chuck and Diane became fans of Florida State soccer and recognized the importance of providing scholarships for future generations of student-athletes. As an expression of their loyalty, commitment and admiration for FSU, they have endowed the outside right forward position.



LES & RUTH AKERS SCHOLARSHIP

Successful businessman, tireless fundraiser for Seminole Athletics and leader in all areas of FSU alumni involvement, Les Akers and his wife Ruth, holder of a graduate degree in music, have expressed their love for the University by endowing a scholarship for soccer.



HUNTER MCINTOSH

After playing professional tennis for several years, former FSU studentathlete Hunter McIntosh decided to endow an athletic scholarship for soccer to show his support for women's athletics here at Florida State. Throughout his lifetime, he never lost his love or commitment to Seminole Athletics. Hunter's feeling for FSU can be summed up in his own words of "Once a Nole, always a Nole".



LOUIS J. & MARION T. TAORMINA SCHOLARSHIP

Marion Taormina Hargett ('93) and Louis Charles Taormina ('96) have endowed this scholarship in honor of their parents, Louis Joseph Taormina and Marion Thomson Taormina who were passionate sports fans and dedicated and loving parents. Their gift is in gratitude for the endless love, support and guidance provided by their parents and for exposing them to all types of academic and athletic activities, but the sport that the entire family embraced

98 A TRADITION OF EXCELLENCE: 2011, '13, '14, '15, '16, '18, '20 ACC Champions • 2009, '12, '14, '20 ACC Regular Season Champions

the most was soccer with Lou coaching both his daughter's and son's soccer teams. This scholarship reinforces their parents' core values of participation in athletics, hard work in the classroom and dedication to being an active member in the community. As parents of FSU graduates, Marion and Lou adopted FSU and this scholarship serves as a lasting memory of their love and admiration for this University.



formed the first Seminole Boosters organization in the summer of 1951. Their purpose was to support an ambitious Seminole football program rapidly growing in popularity. A brand new stadium and increasing program costs motivated the Boosters to make fundraising their first priority, a priority that remains their primary purpose.

Today, Seminole Boosters, Inc. is one of the leading collegiate athletic fundraising organizations in America. Contributors account for more than \$13 million in annual funds, plus at least \$10 million per year in capital gifts. The Seminole Boosters Scholarship Endowment has nearly \$50 million under management, and the Boosters are involved with a wide range of enterprises including affinity programs, logos & licensing, gameday parking, concessions, the University Center Club, skybox management and the construction of athletic facilities.

Florida State Athletics provides each of our men's and women's teams with the maximum number of scholarships allowed by the NCAA. In addition to the field competitors, scholarships are also provided to student trainers, managers and graduate assistants who are vital to an

The last 20 years have seen a threefold rise in the cost of athletic scholarships at Florida State. Today, more than \$350,000 is needed to permanently endow a Florida State athletic scholarship. Most of the top public universities with whom Florida State competes and to whom we are compared, have endowed all of their athletic scholarships.

Established in 1986 under the direction of William M. Parker of Clearwater, the Seminole Boosters Endowed Scholarship Program is the final step toward perpetual funding of all scholarships for student-athletes at Florida State. Those individuals who contribute to the endowment fund for athletic scholarships at Florida State University gain membership in the Seminole Heritage Foundation.

Thanks to the efforts of former FSU President Talbot "Sandy" D'Alemberte, Les and Ruth Akers, Charles and Diane Morris, Hunter McIntosh, Brent Sembler and Louis and Marion Taormina an effort has now begun to ensure the endowment of the Florida State soccer program.



SEMINICE & VALLETIME LETTER WINNERS Janet Burke Stephanie Byrd

Marion Cagle	2001-04
Megan Campbell Gabby Carle Abby Carr	2013-15
Gabby Carle	2017-20
Abby Carr	2010
Monterae Carter	2011
Deyna Castellanos	2016-19
Janice Cavman	2010-11
Janice Cayman. Janice Cayman. Taryn Cervi Christina (CC) Cobb Shannon Coe Alyssa Conarton.	1997
Christina (CC) Cobb	2010-11
Shannon Coe	2002
Alyssa Conarton	2019-20
Megan Connolly Summer Corum	2015-18
Summer Corum	2000-02
Sarah Crawford	1999-00
Sarah Crawford Marisha Crowe	2000
Kirsten Crowley	2013-16
Alex Crown	2009
AND DESCRIPTION OF THE PARTY OF	
D I State of the Control of the Cont	

	Amanda DaCostaStephanie Dame	2007-1
ä	Stephanie Dame	200
	Victoria Damren	2006-0
	Sarah Deacon	1998-0
	Leslie Del Rio	1996-9
	Dana Denker	200
	Kimmy Diaz	2006. 08-0
	Stephanie Dietrich	1997-0
	Bella Dorosy	2017-1
	Dallas Dorosy	2015-1
	Nickolette DriesseJessica Driscoll	2013-1
	Jessica Driscoll	1995-9
	Kelly Duffek	1995-9
	Sara Dunlap	200
	Heather Dyche	1998-0
	E	

Macayla Edwards	2015-18
F	
Alli Ferreri	2002-05
Jamia Fields	2011-14
Nicole Fischer	2012
Lauren Flynn	2020
Danielle Foard	1997-00
Ashlee Fontes	
Jill Ford	1997-98
Holly Fritz	2015-16

G	
Leah GallegosShane Gallo	2002-04
Shane Gallo	2001
Jenny Garcia	2000-02
Ansley Gascoigne Tori George Libby Gianeskis Katya Gokhman Haylie Grant Amanda Green	1999
Tori George	2000, 2002
Libby Gianeskis	2004-07
Katya Gokhman	2010-11
Haylie Grant	2014-17
Amanda Green	1999
Erin Grimslev	1996-97
Kristin Grubka	2011-14
Jamie Gurtov	1997-99
Н	

Debbie Hahn	2014
Michaela Hahn	2012-15
Janey Hallberg	
Taylor Hallmon	2016-18
Ashley Halter	1997-00
Dria Hampton	5015
Rylee Hart	5015
Allison Hogan	1995-97
Kahlia Hogg	2012-13
Jaelin Howell	2018-10
Ari Hudson	
ATT HUUSUIT	EU14-17
Kelly Huff Breezy Hupp Tori Huster	1995-96
Breezy Hupp	5009-10
Tori Huster	5008-11
I	
Gina Iacovella	1999
Iraia Iturregi	2006
Ran Iwai	2020
Contract of the second	
Ines laurena	2009-12

Melissa Juhl	1995-98
K	
Ali Kalayjian	2019
Kassev Kallman	2010-13
K Ali Kalayjian Kassey Kallman Marissa Kazbour	2007-09
Morgan Kennedy	2014
Nora Kervroedan Eirin Kleppa Emma Koivisto	2012-13
Eirin Kleppa	2010
Emma Koivisto	2014-17
Heidi Kollanen	2016-17
Amanda Kopale Natalia Kuikka	2016
Natalia Kuikka	2015-18
Selin Kuralay	2005-06
77.	

Julie Lancos	20
Janine Lavoie	1995-
Erica Lewis	2002-
Rachel Lim	2007
Yulie Lopez	20
Yulie Lopez Katie Lunn Lauren Lynch Kristina Lynch	1995
Lauren Lynch	1995-
Kristina Lynch	2018-
M	
Emily Madril	
Brittney Marriott	20
Trish Martin	19
Margo McAuley Kasey McCall	2007-
Tiffany McCarty	2008-09, 11
Anna McClung	20

asey McCall	1990-9
iffany McCarty	2008-09, 11-18
nna McClung	2013
achel McDowell	2003-09
risten McFarland	2016, 2018-20
elly McGrath	1995
ov McKenzie	2001-04
rin McNulty	2007, 09
lichole Mercier	
assie Miller	2014-1
ate Milstead	2007-08
li Mims	
ianna Mitchell	2020
oriana Moul	2016
ifani Mullen	
ikaru Murakami	2011-14
pril Murphy	1997-00
aige Murray	2009

Leilanni Nesbeth Jenna Nighswonger Molly Nye	2019-20	
O Viola Odebrecht Alexa Orrante Alexandra Osorio	2018	
P	0017.10	

A TRADITION OF EXCELLENCE: 2014 & 2018 National Champions • 11 College Cups (2003, '05, '06, '07, '11, '12, 13, '14, '15, '18, '20)

ılia Phillips	2016
arson Pickett	2012-15
elley Poole	1996
essica Poppel	1999
oni Pressley	2008-11
essica Price	
atalie Punal	2011
inna Pyykko	2005

ODY Ranck	
ez Ratliffaylor Radecki	2001-04
aylor Radecki	2019
rmani Rice	2004
ayior Rabecki indsey Rice indsey Rice drienne Richardson (atie Riley, eresa Rivera Clara Robbins	2010
drienne Richardson	2017
Catie Riley	2011
eresa Rivera	2002-05
Clara Robbins	2017-2020
enni Roberts	
(elly Robinson	1999
Cristina Roque	2020
Sarah Rosseau	2003-05
olara Nubbiris enni Roberts (elly Robinson Iristina Roque arah Rosseau (elly Rowland	2003-06
UNITED AND AND AND AND AND AND AND AND AND AN	
Aelissa Samokishyn	2004-06

Katrin Schmidt	2005-Ui
Julia Schnugg	2003-0
Cindy Schofield	1999-0
Erica Schuler	199
Nicole Sedgwick	
Maike Seuren	
Jenni Sharpe	199
Sally Shelgren	1997-9
Ceci Shell	200
Casey Short	2008-10. 1
Inrdan Sims	199
Sage SizemoreShannon Smith	2004-0
Shannon Smith	199
Annie Stalzer	2006-0
Ella Stephan	2008-1
Shannon Stoutamire	199
Jacki Stradtman	
Erika Sutton	
Marlo Sweatman	
Colette Swensen	2003-0
Lauren Switzer	2007-0
Autumn Swofford	
T	

70 lacnibana	
Katie Talley	1999-02
Sanna Talonen	
Makala Thomas	2018-20
Becky Thompson	2006
Berglind Thorvaldsdottir	2013-15
Kaycie Tillman	2015-18
Amber Tollefson	2000-03
lustina Torres	1996-97
India Trotter	
Onnie Trusty	2006
lessica Vaccaro	2005

avlor Vancıl	5011-15
aylor Vancılirsten van de Ven	2005-07
rin Vester	
Iloriana Villalobos	2017-19
V	
arah Wagenfuhr	2005-08
anna Walkup	1995-98
lachael Watkin	1997-00
Actions Wheeler	2006

Rachael Watkin	
Melissa Wheeler	2006
Chevna Williams	2014-15
Cheyna WilliamsMadison Winter	2010
Kelsev Wvs	
γ	
Mami Yamaguchi	2005-07

7	
Yuije Zhao	2018-20
Susanna Zorn	
Kaitlyn Zinay	nene

Bold = Returning Playe



101

ALL-TIME CAREER PLAYER STATS SEMINIC

	Briana	Alston			IA		
	Year	GP-GS	Sh	G	Α	P	GW
	2016	7-1	0	0	0	0	0
	Total	7-1	40	0	0	0	(0)
	Courtn	ey Asbra					
	Year	GP-GS	Sh	G	Α	P	GW
	1999	50-50	3	0	0	0	0
	Total	50-50	3	0	0	0	0
	Marta	Bakowska	a-Math	news			
	Year	GP-GS	Sh	G	Α	Р	GW
	2011	20-4	7	0	1	1	0
	2012	11-0	5	2	3	7	0
	2013 2014	23-3 26-7	36 42	8 9	4	20 24	3
	Total	80-14	90	19	14	52	6
		711			360		
	Katie E	THE PERSON NAMED IN	19.		9	-	
	Year	GP-GS	Sh	G	A	P	GW
	2001	23-23 17-9	5 7	0	1 3	1	0
	5003	26-25	28	6	7	19	0
	2004	50-50	21	2	1	5	0
	Total	86-77	61	8	12	28	0
	1 1						
	Jessica	GP-GS	Sh	G	A	P	GW
	Year 2002	9-0	211	1	0	2	O
	2003	7-0	ō	Ō	ō	0	O
	Total	16-0	2	11	0	5	0
	40	1-0	4	200			7
	Olivia E		CL	G	TA.	Р	GW
	Year 2015	GP-GS 11-3	Sh 1	0	A 1	1	0
	2016	22-18	57	0	4	4	o
	2017	21-7	6	2	1	5	1
- 14	2018	27-3	- 11	2	0	4	0
	Total	81-31	23	_ 4	6	14	1
	Malia E	Berkely				1	
	Year	GP-GS	Sh	G	Α	Р	GW
	2016	55-55	27	1	2	4	1
	2018	27-27	19		7	9	0
	2019	24-24	26	5	4	8	1
	<u>2020</u> Total	11-11 84-84	<u>7</u> 	<u>0</u> 4	14	22	<u>0</u>
	.oca.						
		Bolinsky					
	Year	GP-GS	Sh	G	A	P	GW
	<u>2009</u> Total	<u>17-0</u> 17-0	<u>7</u> 7	5	<u> </u>	4	<u>0</u>
	Total	11.0		-			Ü
	Angela	Bonaffin	0				
	Year	GP-GS	Sh	G	Α	Р	GW
	1996	20-20	30	4	4	12	1 1
	1997 1998	13-6 19-17	13 30	2	1 3	5 3	0
	1999	20-18	35	1	7	9	1
	Total	72-61	108	7	15	29	3
	Kristin Year	Boyce GP-GS	Sh	G	Α	Р	GW
	2000	22-18	9	2	1	5	1
	2001	24-24	30	5	1	11	1
	2002	23-23	19	1	1	3	0
	2003	14-14	14	3	_ 2	8	0
	Total	83-78	72	11	5	27	3
	Emma	Breland					
	Year	GP-GS	Sh	G	Α	Р	GW
	2000	24-24	62	12	7	31	<u>5</u>
	Total	24-24	62	12	7	31	5
	Tierre) and always					
	Tiana E Year	Brockway GP-GS	Sh	G	Α	Р	GW
	2009	25-25	4	0	2	2	0
	2010	20-20	5	0	3	3	Ō
	2011	26-26	22	2	4	8	0
	2012 Total	24-23 95-94	11 	<u>2</u> 4	<u>2</u> 11	<u>6</u> 19	
		THE PARTY OF	40				

Total 95-94 42 4 11 19

V	Ш		74	1							4	Y	Ŀ	14			A					
	Erin Br	rown						lanice	: Cayman						l eslie	Del Rio						
	Year	GP-GS	Sh	G	А	Р	GW	Year	GP-GS	Sh	G	Α	Р	GW	Year	GP-GS	Sh	G	Α	VР	GW	
		6-0	1	ō	0	0	0	2010	55-55	40	9	5	23	2	1996	3-2	5	0	0	0	0	
	Total	6-0	1	0	0	0	0	2011	26-25	37	7	6	20	2	1997	9-0	6	1	0	2	0	
				Miles				Total	48-47	77	16	11	43	4	1998	3-2	2	0	0	0	0	
	Micah	Brown		30											<u>1999</u>	20-12	17	1	0	2	0	
	Year	GP-GS	Sh	G	Α	P	GW	Taryn	Cervi					A	Total	35-16	35	2	0	4	0	
	2010	6-0	0	0	0	0	0	Year	GP-GS	Sh	G	Α	Р	GW	Dana l	Denker		1100				
	Total	6-0	0	0	0	0	0	1997	15-12	2	0	1_	1	0	Year	GP-GS	Sh	G	A	Р	GW	
								Total	15-12	5	0	1	1	0	2001	8-0	1		0_		0	
		l Brown	1 2 9											3	Total	8-0	1	0	0	0	0	
	Year	GP-GS	Sh	G	A	P	GW	CC Co			184	1		CHAN	0				11			
	2007	17-0	9	0	0	0	0	Year	GP-GS	Sh	G	A	P	GW		anie Diert				6	CIAL	88
	Total	17-0	9	0	0	0	0	2010	18-1 7-1	5	1	0	2	0	Year 1997	GP-GS 11-7	Sh 6	G 1	A 1	P	GW O	
	lordan	Bryant						Total	25-2	5	1	1014	3	0	1998	18-12	10	0	0	0	0	11
	Year	GP-GS	Sh	G	A	Р	GW	IUCAI	LJL	3	-	11.			1999	16-12	7	2	0	4	0	
	2005	2-0	0	0	0	0	0	Shann	on Coe		1	3			Total	45-31	23	3	1	7	Ö	
	Total	2-0	0	0	0		ō	Year	GP-GS	Sh	G	A	P	GW	Total	10.01	// 20			2		
	.0 ca.	1 110		M				2002	22-3	3	ō		i i	0	Dallas	Dorosy				13	A STATE OF THE PARTY OF THE PAR	
	Dagny	Brynjars	dottir		*		1	Total	22-3	3	0	201	1	0	Year	Gp-GS	SH	G	A	P	GW	
	Year	GP-GS	Sh	G	A	√ P	GW							- 0	2015	21-5	9	3	1	7	0	
	2011	21-20	28	5	3	13	2	Megar	n Connolly	1 3		AND S		1	2016	20-12	18	2	1	5	0	
1	2012	18-17	43	9	9	27	5	Year	GP-GS	Sh	G	Α	Pts	GW	2017	20-12	25	8	3	19	0	
P :	2013	25-25	74	14	5	33	7	2015	22-21	67	9	10	28	4	2018	27-0	30	7	2	16	1	
	2014	23-21	87	16	6	38	5	2016	55-55	49	17	4	18	5	Total	88-29	82	50	7	47	1	N.
	Total	87-83	232	44	23	111	19	2017	20-9	28	3	3	9	1	1	18		4	51	"\	18	F
	V. CAVA	N	1	3	1	30		2018	24-3	19	2	3	_ 7	0	4	ette Dries				SA CONTRACTOR		Α
	Kara B			1		1	WATER AND ADDRESS OF	Total	88-55	163	21	50	62	10	Year	GP-GS	Sh	G	Α	P	GW	
	Year	GP-GS	Sh	G	A	P	GW	1	100	W.E.					2013	28-27	30	0	7	7	0	¥
	2011	3-0	0	0	0	0	0	1/304	er Corum		G		207	CHAI	2014	20-6	14 44	1	1	3	0	
и	Total	3-0	0	0	0	0	0	Year	GP-GS	Sh		Α	P	GW	Total	48-33	44		8	10	0	Ь
	Janet I	Durko	-	dia		1	EMP.	2000	24-23 24-24	16 7	4	5 7	13	1 0	Joseph	a Driscoll	2	3		11		Æ
Н	Year	GP-GS	Sh	G	A	Р	GW	2002	21-16	8	3		8	5	Year	GP-GS	Sh	G	A	P	GW	4
	2000	23-0	14	0	3	3	0	Total	69-63	31	7	14	28	3	1995	14-6	8	3	5	8	0	
1	2001	8-0	4	0	Ö		0	Total	00 00	OI.			LU		1996	9-0	-1	Ĭ	ō	2	Ö	
	Total	31-0	18	Ō	3	3	T o	Maris	ha Crowe				42		1997	14-0	6	3	Ť	7	1	٠
					FO			Year	GP-GS	Sh	G	A	Р	GW	1998	8-1	2	ō	0	Ö	ō	
	Camie	Bybee		3				2000	14-0	2	Ó	0	0	0	Total	45-7	17	7	3	17	1	
	Year	GP-GS	Sh	G	A	P	GW	Total	14-0	2	0	0	0									
1	2001	24-22	49	10	7	27	2								Kelly [Ouffeck						
Al.	2002	23-23	39	5	5	15	0	Kirste	n Crowley	/					Year	GP-GS	Sh	G	Α	Р	GW	
	2003	26-25	73	8	6	55	0	Year	GP-GS	Sh	G	Α	Р	GW	1995	18-16	6	1	0	2	0	
	2004	15-11	22	1_	2	5_	<u> </u>	2013	26-19	5	1	0	2	1	1996	10-0	1	0	0	0	<u> </u>	
	Total	88-81	183	24	21	68	2	2014	26-26	11	1	- 1	3	0	Total	28-6	7	1	0	5	0	
								2015	24-24	21	3	5	11	0	100							
		anie Byrd						<u>2016</u>	22-22	15	_1_	4	6_	1	Sara D		-			_	-	
	Year	GP-GS	Sh	G	A	P	GW	Total	97-90	52	6	10	55	5	Year	GP-GS	Sh	G	Α	P	GW	
	1995	3-0	0	0_	0	0_	0								2000	1-0	0	0	0_	0_	0	
	Total	3-0	0	0	0	0	0	Alex C	rown GP-GS	Ch		Α.	Р	GW	Total	1-0	0	0	0	0	0	
	Marion	n Cagle						Year 2009		Sh 13	G 1	A 2	4	0	Heath	er Dyche						
	Year	GP-GS	Sh	G	Α	Р	GW	Total	21-1	13	1	5	4		Year	GP-GS	Sh	G	Α	Р	GW	
	2001	23-0	2	0	Ö	Ö	0	iotai	LII	10	-		7	U	1998	11-3	2	1	Ö	2	1	
	2002	18-0	1	0	0	0	Ö	Stenh	anie Dam	е					1999	1-0	Ō	Ō	0	Ō	Ō	
	2003	23-21	1	Ō	ō	Ō	ō	Year	GP-GS	Sh	G	Α	Р	GW	5000	17-5	5	1	Ō	5	Ō	
	2004	50-50	2	Ö	1	1	Ö	5005	6-0	1	o	Ö	Ö	0	2001	23-23	13	i	5	13	1	
	Total	84-41	4	Ō	2	5	ō	Total	6-0	1	0	0	0	0	Total	52-31	20	3	5	17	5	
	Megar	Campbe	II					Amano	da DaCos	ta					Lizzie	Easton						
	Year	GP-GS	Sh	G	Α	P	GW	Year	GP-GS	Sh	G	Α	Р	GW	Year	GP-GS	Sh	G	Α	Р	GW	
	2013	25-25	11	1	13	15	0	2007	27-27	34	6	9	21	3	1995	17-9	8	1	2	4	<u> </u>	
	2014	21-18	9	2	12	16	2	2008	23-23	43	4	6	14	2	Total	17-9	8	1	2	4	0	
	2015	14-14	13	1	6	8	0	2009	24-22	33	3		13	0								
	Total	60-57	33	4	21	29	2	2010	22-22	33	4	2	10	3	Macay	/la Edward	ds					
								Total	96-94	143	17	24	58	8	Year	GP-GS	Sh	G	Α	Р	GW	
	Abby C														2015	17-12	0	0	1	1	0	
	Year	GP-GS	Sh	G	Α	Р	GW		ia Damrei						2016	22-17	29	2	3	7	0	
	2010	6-1	0	0	0	0	0	Year	GP-GS	Sh	G	Α	P	GW	2017	8-7	3	0	0	0	0	
	Total	6-1	0	0	0	0	0	2006	6-0	4	0	1	1	0	2018	14-2	6			_1_	0	
								<u>2007</u>	7-0	2	0_		0	0	Total	61-38	38	5	5	9	0	
		Castellar		C	٨	В	CW	Total	13-0	6	0	1	1	0	M	Vile Edu	rdae					
	Year	GP-GS	Sh	G	A	P	GW	Covole	Поосел							Vik Edva		C	Λ	п	CW	
	2016 2017	13-13 20-20	51 41	7 19	3	14 41	3 7	Saran Year	Deacon	Ch	C	А	Р	GW	Year 1998	GP-GS 20-8	Sh 33	G 8	A 2	P 18	GW 1	
	2018	20-20 23-21	114	10	3 8	28	, 5	Year 1998	GP-GS 20-12	Sh 9	G 0	0	0	0	1998	50-50 50-8	33 30	9	3	21	4	
	5019	50-50	95	12	11	35	5	1999	20-12	21	5	1	5	0	5000	23-20	24	5	4	14	1	
	Total	82-80	344	48		118	50 2	2000		10	0	3	3	0	2001	24-23	50	6		55	0	
	- Deal	-02 00		-10											2001							

Total 62-36 40 2 4 8 0 Total 87-51 137 28 19 75 6

ALL-TIME CAREER PLAYER STATS

				1	ale .	11														IF				
Marte Vik		n				Ashley Gascoig	ne					Allison Hog	gan					Mere	dith Jones		=			
		ih G			GW	Year GP-GS	Sh	G	A	P	GW		-GS	Sh	G	A	P GW	Year	GP-GS	Sh	G	Α	Р	G
	_	3 3	_		0	<u>1999 5-0</u>	0		0	_0_	0	1995 11-		5	0	0	0 0	1999	18-6	4	1	0	5	
		35 4	_		0	Total 5-0	0	0	0	0	0	1996 19-		13	3	1	7 1	2000	24-24	8	0	4	4	
		6 5	_		2	Toui Coores						1997 4-0		0	0		0 0	2001	24-9	10	1		4 3	
		. <u>8 1</u> 32 13	3	<u>5</u> L 37	3	Tori George Year GP-GS	Sh	G	Α	Р	GW	Total 34	-Б	18	3	1	7 1	2002	23-22 89-61	19 41	3	7	<u>3</u> 13	_
Total 77	-09 10)C 13		1 31	3	2000 18-3	311 1	0	0	0	0	Kahlia Hog						Total	03-01	41	3	,	13	
Becky Edv	varde				-	2002 18-11	5	1	0	2	0	_	-GS	Sh	G	Α	P GW	Kacco	y Kallman					
		sh G		\ P	GW	Total 36-4	3	1 %	0	5	0	2012 10		4	0	î	1 0	Year	GP-GS	Sh	G	А	Р	G
		3 1	. 8		1		100		M.			2013 8-0		Ιi	Ō	Ō	0 0	2010	22-22	13	3	3	9	
		15 3			0	Libby Gianeskis	1 4		4			Total 18-		5	0		1 0	2011	26-26	11	3	3	9	
		4 1			0	Year GP-GS	Sh	G	Α	Р	GW							2012	18-18	15	2	O	4	
2009 25	5-25 L	6 6	3	18	1	2004 19-4	2	0	1	1_	0	Ari Hudsor						2013	28-28	21	2	1	5	3
Total 95	5-89 E	8 10	20	40	2	2005 19-5	6	0	1	1	0	Year GP	-GS	Sh	G	Α	P GW	Total	94-94	60	10	77 -	27	1
900	Sa M-	1	A. W.			2006 24-24	3	1	0	5	1	2014 10-	-0	3	1	1	3 0				6 7			
Alli Ferreri				300	199	2007 27-27	0	0	0	0	0	2015 11-		3	1	0	5 0	Maris	sa Kazbou	r	11/1		1 die	
		ih C		1000	GW	Total 89-60	11	1	2	4	1	5019 5-0		1	0	0	0 0	Year	GP-GS	Sh	G	Α	Р	G
2002 23		8			1	900			2	di	7-	<u>2017 7-0</u>		0	0	1	1 0	2007	27-19	18	3	5	11	1
2003 21		3 1		E 80 4 10	0	Katya Gokhmar		3 103	1	100	CIA	Total 30	1	7	5	2	6 0	2008	21-6	17	4	3	11	N.
2004 16		7]			0	Year GP-GS	Sh	G	A	P	GW	IV-IIIIEE		100		11/1	N THE	2009	23-7	<u>15</u>	1	3	5	3/2
2005 13 Total 73		11 3 29 E		6 l 13	0	2010 12-2 2011 7-1	6	1	-1 0	3	0	Kelly Huff Year GP	-GS	Sh	G	VE	P GW	Iotai	71-32	50	8	11	27	W
TULAI 13		5 (. 13	-	Total 19-3	6	1	1	3	0	1995 19		12	1	A 2	4 1	Mora	an Kenned				A	
Jamia Fiel	de			3 3		Iotal 13 3			A I	74	3	1996 13	100	9	5		4 0	Year	GP-GS	Sh	G	A	Р	G
		Sh E	31	D.P.	GW	Haylie Grant	A	The state of	1		126	Total 32		21	3	0 0	8 1	2014	17-3	3	0 0	2	2	No.
		0 2 2	31.04	T I WAY	0	Year GP-GS	Sh	-G	A	P	GW			36		A	15. 1	Total	17-3	3	0	2	2	7
		8 3	The second second second		10	2014 8-0	0	0	1	1	0	Breezy Huj	op qo	M				4 4		1		AN	1	清
2013 28	3-27	3 E	E	18	2	2015 11-1	4	0	0	0	0	Year GP	-GS	Sh	G	Α	P GW	Nora I	Kervroedar			<u></u>		
2014 25	5-25	37 L	E	16	1	2016 16-3	3	1	2	4	00	2009 22	-1	18	2	1	5 0	Year	GP-GS	Sh	G	Α	P	G
Total 10	3-86 14	8 14	30	58	4	2017 1-0	0	0	0	0	0	2010 23	-9	38	5	2	12 1	2012	20-4	13	5	2	6	
100		7	13.3		1	Total 36-4	7	1	3	5	0	Total 45	-10	56	7	3	17 1	2013	17-0	10	3	_1	7	1/
Danielle F			3	3 3	033	(0)	139	0								1	1 la	Total	37-4	23	5	3	13	1.1
		Sh G		P	GW	Amanda Green	-			N	CUM	Tori Huste					1			1		. 1	7	
THE STATE OF THE STATE OF	1-12	3 (1000		0	Year GP-GS	Sh 3	G	A	P 2	GW		-GS	Sh	G 4	A	P GW		(leppa				//	C
1998 17- 1999 8-		6 0	11000		0	1999 11-0 Total 11-0	3	1	0	2	0	5008 53 5008 55		34 31	4		13 2 11 0	Year 2010	GP-GS 19-2	Sh 7	G 0	A	÷	6
2000 4-3		0 0			0	10tai 11-0	3	1		5	0	2010 21-		55	6		19 3	Total	19-2	7	0	1	Si.	100
		.0 C			720	Erin Grimsley			60	16		2011 26		41	6		16 0	Total				-		
TOTAL TO	, 00					Year GP-GS	Sh	G	Α	Р	GW	Total 92		10 march 20	50		59 5	Emma	Koivisto				ald on	
Ashlee For	ntes	3 1	-			1996 16-12	25	4		12	2				96			Year	GP-GS	Sh	G	Α	Р	G
Year GF	P-GS S	Sh G	i A	P	GW	1997 10-6	15	3	1	7	_1_	Gina Iacov	ella					2014	23-23	15	2	6	10	
1999 12	-0	0 0		0	0	Total 26-18	40	7	5	19	3	Year GP	-GS	Sh	G	Α	P GW	2015	20-19	8	0	2	2	
2000 24	1-24	0 0) 0	0					10 00	100	<u>1999 18</u> -	-9	17	0	_7	9 1	2016	19-19	6	0	2	2	
	I-17	2 C			0	Kristin Grubka						Total 18-	-9	17	0	7	9 1	2017	17-17	0	0	_1_	_1_	-
	3-22	2 C			0	Year GP-GS	Sh	G	A	P	GW							Total	79-78	29	5	11	15	
Total 83	3-63	4 0) 1	0	2011 26-12	22	3	3	9	5	Iraia Iturr		-		1								
BU Food						2012 24-24	30	5		16	2		-GS	Sh	G	A	P GW		a Kuikka	CII				C
Jill Ford Year GF	P-GS 5	Sh G	. ,	Р	GW	2013 28-28 2014 26-26	30 33	4 3	0 5	8 11	1 2	2006 23 Total 23		<u>27</u> 27	1	<u>4</u> 4	6 O	Year 2015	GP-GS 19-18	SH 40	G 6	A 5	Р 17	G
		31 5			1	Total 104-90	115	15		44	_	IULAI LJ	10		1	70	0 0	2016	19-19	15	0	5	5	
		14 5			Ō	10tui 104 00	110	10	17			Ines Jaure	na					2017	17-17	23	1	0	2	
		75 1C		1 11	<u>_</u>	Debbie Hahn							-GS	Sh	G	Α	P GW	2018	24-24	16	2	1	5	
						Year GP-GS	Sh	G	Α	Р	GW	2009 25		15	3	3	9 2	Total	79-78	94	9	11	29	_
Holly Fritz						2014 11-0	4	0	1_	1_	0	2010 21-	-20	9	1	4	6 0							
Year GF	P-GS S	Sh G	i A	P	GW	Total 11-0	4	0		1	0	2011 26	-26	27	4	3	11 3	Selin	Kuralay					
2015 15	-2]	.0 0		0	0							<u>2012 24</u>		28	4		<u>11 3</u>	Year	GP-GS	Sh	G	Α	Р	G
2016 9-		<u>6 C</u>			0	Michaela Hahn						Total 96	-95	79	12	13	37 8	2005	24-23	94	16	9	41	
Total 24	I-2 I	.6 0) 0	0	Year GP-GS	Sh	G	Α	Р	GW							2006		108	13		29	_
						2012 24-2	55	1	0	2	0	Elin Jenser						Total	50-47	142	29	12	70	
Leah Galle					CIA	2013 28-27	39	3		13	0		-GS	Sh	G		P GW							
		Sh G		P	GW	2014 26-24	35	0	6 1	6	0	2015 25		32	7	5 :			Lademanı				Р	C
2003 26 2002 23	5-4 C	34 7 19 18		7 21	3 7	<u>2015 25-25</u> Total 103-78	41 128	<u>5</u> 9	14	11	<u>2</u>	2016 9-2 Total 34		<u>9</u> 41	8	<u>2</u> 7 8	4 0 23 1	Year	GP-GS 10-0	Sh 3	G	A 0	2	ای
2004 11-		24 3		1 10	i	10tai 105 10	ILU	J	1-1	JL		iotai 34	10	41	U	' '		Total	10-0	3	1	Ö	2	
		97 28		+ 70	11	Janey Hallberg						Jordan Joh	nson					rocar	10 0	J	-	Ü	_	
TOTAL OC	, 11 10	,,	_		- 11	Year GP-GS	Sh	G	Α	Р	GW		-GS	Sh	G	Α	P GW	Julie I	ancos					
Shane Gal	lo					1999 14-1	12	1	Ö	2	0	2010 19-		4	ō	1	1 0	Year	GP-GS	Sh	G	Α	Р	G
		Sh G	I	P	GW	Total 14-1	12	1	0	2	ō	2011 3-0		11	_ 	2	2 0	2008	9-1	4	1	1	3	
2001 12		2 0		1	0							Total 22		5	0		3 0	Total	9-1	4	1	1		
Total 12	-0	5 0		1	0	Ashley Halter																		
						Year GP-GS	Sh	G	Α	Р	GW	Kim Johns							e Lavoie					
Jenny Gard						1997 19-5	10	1	1	3	0		-GS	Sh	G		P GW	Year	GP-GS	Sh	G	Α	Р	G
		Sh G		P	GW	1998 16-2	8	0	0	0	0	1998 O-0		0			0 0	1995	19-19	5	3	1	7	
2000 20		4 0			0	1999 19-12	9	3	2	8	5	Total 0-0	J	0	0	0	0 0	1996	20-20	15	0	1	1	
2001 24 2002 23		15 3			0	<u>2000 24-21</u> Total 78-40	7_ 34	<u> </u>	<u>2</u> 5	<u>4</u> 15	0							1997	18-5	0	0	1	1	
		12 S		2 8	0	Total 78-40	34	J	J	10								<u>1998</u> Total	<u>21-19</u> 78-63	1 21	<u>0</u> 3	<u>0</u> 3	<u> </u>	
Total 01	-00 -			- 0														TULAI		L L				



ALL-TIME CAREE

					1		
	Erica L	ewis					
	Year	GP-GS	Sh	G	Α	Р	GV
	5005	21-0	27	4	0	8	
	2003 Total	5-0 26-0	<u>1</u> 28	<u>0</u> 4	0	<u>0</u> 8	
	IULAI	CO-O	EO	7	U	0	
	Rachel	Lim					
	Year	GP-GS	Sh	G	Α	Р	G۷
	2007	23-0	11	4	3	11	
	2008	23-10	31	3	6	12	
	2009	24-21	36	5	5	12	â
	2010 Total	19-15 89-46	12 90	3 15	15	10 45	Ē
	IULAI	03-40	50	13	13	40	
	Yulie Lo	pez			-		
	Year	GP-GS	Sh	G	Α	P	GV
	2013	15-3	7	0	2	5	
dan	Total	15-3	7	0	2	2	C
	Katie L	RAS-				THE	
	Year	GP-GS	Sh	G	А	P	GV
	1995	19-12	38	6	2	14	(
	1996	18-7	55	4	5	10	6
	1997	5-1	37	0	0	0	
	Total	42-20	61	10	4	24	31
	1						
	Lauren			10			
	Year 1995	GP-GS	Sh 38	G 6	A 2	P 14	GW
	1996	19-12 18-17	22	4	2	10	
	1997	20-16	13	ō	4	4	1
	1998	21-19	50	4	3	11	3
	Total	78-64	93	14	11	39	
		y Marriot					
	Year 2006	GP-GS	Sh 4	G	A	P	GW
	Total	5-0 5-0	4	1	0	5	
1	Total	3 0		L	ŭ		4
	Trish N	lartin				Α.	
	Year	GP-GS	Sh	G	Α	P	GV
	1999	5-0	1_	0	0	0	
	Total	5-0	1	0	0	0	
	Kasey	MaCall					
	Year	GP-GS	Sh	G	Α	P	GW
	1996	19-18	38	9	6	24	
	1997	12-7	16	1_	0	2	
	Total	31-25	54	10	6	26	
		II so a					
		McCarty	CL		^	Р	CM
	Year 2008	GP-GS 23-20	Sh 73	G 11	A	28	GW
	2009	25-25	67	17	7	41	3
	2011	26-26	80	18	6	42	L
	2012	24-24	63	17	5	39	Ę
	Total	98-95	283	63	24	150	14
	-348						
		lcClung	C		,		-
	Year 2013	GP-GS 25-1	Sh 20	G 2	A	P 4	GW
	Total	25-1	50	5	0	4	
	Rachel	McDowel	1				
	Year	GP-GS	Sh	G	Α	P	GV
	2003	26-2	5	1	2	4	0
	2004	16-10	10	1	5	4	
	<u>2005</u> Total	11-1 53-13	<u>2</u> 17	5	<u>0</u> 4	<u> </u>	
	TUCAL	33-13	17		4	0	
	Krister	McFarlar	nd				
	Year	GP-GS	Sh	G	Α	Р	GV
	2016	20-13	27	5	3	13	á
	2018	27-28	55	6	1	13	â
	2019	24-18	35	9	1	19	3
	2020	15-15	13	1	3_	<u>5</u>	
	Total	84-71	97	21	8	50	8
	Kelly M	lcGrath					
	Year	GP-GS	Sh	G	А	Р	GW
	1995	18-11	14	5	2	12	٠,
	Total	18-11	14	5	2	12	

1	TF		Λ			H	H	F				W	Œ	TF					I		1	
\prod		C	L	L	1		Ι				4.1	\mathbf{Y}		14			Δ	Ш	I			
																				45		
AA/	Niki M	ercier GP-GS	Sh	G	Α.	P	GW		n Pickett GP-GS	Ch	G	۸	Р	GW	_	Robinson GP-GS	Sh	G		V/P	GW	
W O	Year 2010	5-1	5n	0	• A	0	GW	Year 2012	6P-65 24-1	Sh 28	2	A 5	9	0	Year 1999	9-0	5n	1	A 1	3	ъw 1	
0	Total	5-1	5	0	0	0	0	2013	28-22	37	4	4	12	1	Total	9-0	2	1	1	3	1	
0	Dorigo	a Moul		*				2014 2015	26-25 25-25	35 40	2	13 9	17 11	1 0	Sarah	Rosseau				/		
	Year	GP-GS	Sh	G	Α	Р	GW	Total	103-73	140	9	31	49	2	Year	GP-GS	Sh	G	Α	P	GW	
W	2016	9-2	3	0	0	0	0		20 1					31	2003	14-0	3	0	0	0	0	
1	Total	9-2	3	0	0	0	0	Kelley Year	Poole GP-GS	Sh	G	А	Р	GW	2004 2005	15-6 13-3	10	1 0	0	2 7	0	
5	Hikaru	Murakam	9					1996	50-50	56	14	1	29	6	Total	32-9	14	1	5	9	O	
2	Year	GP-GS	Sh	G	A	P	GW	Total	50-50	56	14	1	29	6	1/-11-1				11			
5	2012	20-0 23-3	7 13	1	2	5	0	Jessic	a Poppel				50		Year	Rowland GP-GS	Sh	G	A	P	GW	N
4	2013	23-4	6	0	0	0	0	Year	GP-GS	Sh	G	A	P	GW	5003	26-26	31	6	4	16	2	4
W	<u>2014</u> Total	25-8 91-15	5 31	0	<u>3</u> 5	<u>3</u> 7	<u>0</u>	1999 Total	2-0	0	0	0	0	0	2004	20-20 24-24	39 15	3	7 4	13 10	11	
0	IULai	51-10	31		J		- I	TULAI	2-0					4571	2006	25-25	69	5	4	14	4	
7	April M			1-4			3		ressley	11/2	ME	14	A.C.		Total	95-95	154	17	19	53	8	
w	Year 1997	GP-GS 20-13	Sh 26	G 3	A	P 6	GW D	Year 2008	GP-GS 23-4	Sh 45	G 4	A 1	P 9	GW 1	Melier	sa Samoki	abyra	1			THE STATE OF THE S	P
0	1998	21-4	28	4	2	10	1	2009	25-25	31	2	6	10	1	Year	GP-GS	Sh	G	A	P	GW	
1	1999	20-19	28	6	7	19	1	2010	22-22	19	4	2	10	3	2004	17-17	4	0	3	3	0	
0	2000 Total	<u>24-6</u> 85-42	20 102	2	<u>2</u> 11	6 41	3	2011 Total	26-25 96-76	22 117	11	2	33	1 6	2005	23-9 6-0	6	0	5	2	0	
1	Tutai	00-46	TUE	74	1	41	٥	TULAI	30-70	111	3	- 11	33		Total	46-24	10	0	5	5	0	1
The state of	7 14 15 15	Murray	31	U	1	1		-	a Price		10			1	4		6	40	81	3		8
W	Year 2005	GP-GS 3-0	Sh 2	G	A	P	GW O	Year 2008	GP-GS 22-6	Sh 32	G 3	A	P 12	GW 1	Kacy S Year	Scarpa GP-GS	Sh	G	A	P	GW	1
1	Total	3-0	2	0	0	0	Ö	2009	25-24	59	16	10	42	8	2013	11-0	1	0	0	6	0	J
0	1	100	E		1		1-34	2011	24-12	22	4	9	17	5 2	2014	11-0	2	1	2	4	0	
<u>1</u>	Molly I Year	Nye GP-GS	Sh	G		4.1	GW	2012 Total	24-24	21 134	2	10	14	<u>0</u> 11	Total	55-0	3	<u>1</u>	2	4	0	6
2	1995	17-15	0	0	A 0	P	O	Total	95-66	134	25	35	85	CPA .	Isabe	lla Schmid	3	3		F.	1	R
	1996	18-7	1	ō	Ō	O	ō	Natali	e Punal				9		Year	GP-GS	Sh	G	A	P	GW	
W	1997	11-0	0	0	0	0	0	Year	GP-GS	Sh	G	A	P	GW	2012	19-19	25	1	1	3	1	
0	<u>1998</u> Total	1-1 47-23	<u>40</u> 0	0	0	0	0	2011 Total	7-0 7-0	1	0	0	0	0	2013	18-15 26-22	14 32	5	2	6 10	2	-
					To						7				2015	20-19	40	- 5	5	15	1	
101		Onecht	5		1		CW	Toby F		CI-			Р	CIM	Total	83-75	111	10	14	34	4	
W O	Year 2005	GP-GS 24-24	Sh 50	G 9	A 8	P 26	GW 5	Year 2003	GP-GS 22-2	Sh 5	G 0	A 0	0	GW 0	Katrin	Schmidt						
ō	Total	24-24	50	9	8	26	5	2004	20-9	10	1	2	4	ō	Year	GP-GS	Sh	G	Α	Р	GW	
			100					2005	16-3		1	1	3	0	2005	24-24	11	1	3	5	0	
w	Alexa I Year	Orrante GP-GS	Sh	G	Α	Р	GW	<u>2006</u> Total	<u>26-13</u> 64-27	<u>4</u> 26		<u>3</u> 6	3 10	<u>0</u> 0	2006 2007	26-26 27-27	34 36	5 1	3 10	13 12	1 1	
i	2018	11-1	5	1	0	5	0	iotai	0,2,		-		10		2008	23-23	19	2	2	6	0	
0	Total	11-1	5	1	0	5	0	Jez Ra							Total	100-100	100	9	18	36	5	
1	Δlevan	ndra Osorio	-					Year 2001	GP-GS 24-7	Sh 26	G 5	A 6	P 16	GW 1	lulia 9	Schnugg						
	Year	GP-GS	Sh	G	Α	Р	GW	5005	23-17	32	6	5	17	1	Year	GP-GS	Sh	G	Α	Р	GW	
W	1995	19-19	31	6	3	15	1	5003	26-26	37	5	7	17	1	5003	26-25	53	6	10	55	5	
3	1996 1997	20-20 17-12	31 23	3	3	9	1 1	<u>2004</u> Total	<u>20-20</u> 73-60	28 123	<u>6</u>	50 5	14 64	<u>5</u> 8	<u>2004</u> Total	20-19 46-44	53 106		<u>3</u> 13	<u>17</u> 39	<u>3</u> 5	
4	1998	21-20	23	4	4	12	i	Total	10 00	ILU		LU	07		Total	70 77	100	10	10	33	J	
<u>5</u>	Total	77-71	108	16	16	48	4	Armar								Schofield						
14	Christ	y Peacock						Year 2004	GP-GS	Sh 5	G 0	A 0	P 0	GW 0	Year 1999	GP-GS 18-1	Sh 19	G 3	A 1	P 7	GW 1	
	Year	GP-GS	Sh	G	Α	Р	GW	Total	16-1	5	0	0	0	0	5000	24-19	44	5	7	17	Ō	
W	1999	7-0	0	0	0	0	0								2001	24-18	69	17	8	42	6	
<u>1</u> 1	2000 2001	11-1 18-1	0	0	0	0	0	Lindse Year	y Rice GP-GS	Sh	G	А	Р	GW	<u>2002</u> Total	23-23 79-61	<u>75</u> 207	<u>15</u> 40	<u>6</u>	<u>36</u> 102	<u>4</u> 11	
	Total	36-2	0	0	0	0		2010	7-2	3	1	0	2	0	IULAI	19-01	בטו	40	ככ	IUC	11	
								Total	7-2	3	1	0	5	0		Schuler						
W	Holly F		CI-				CW	1/-+:- 1	D:1						Year	GP-GS	Sh	G	A	P 4	GW	
0	Year 2004	GP-GS 13-0	Sh 7	G 0	A 1	P 1	GW O	Katie I Year	GP-GS	Sh	G	А	Р	GW	<u>1995 </u>	<u>19-9</u> 19-9	<u>8</u> 8	1		4 4	<u> </u>	
0	2005	23-6	26	7	1	15	1	2011	25-2	2	0	4	4	0								
1	5006	19-4	8	0	1	1	0	Total	25-2	5	0	4	4	0		Sedgwick						
	<u>2007</u> Total	<u>27-23</u> 82-33	<u>17</u> 60	<u>3</u> 10	<u>1</u> 4	<u>7</u> 24	<u>1</u> 2	Teres	a Rivera						Year 1996	GP-GS 20-20	Sh 26	G 3	А З	P 9	GW 1	
w	rotur	-02-00	-00					Year	GP-GS	Sh	G	Α	Р	GW	1997	15-12	11	0	1	1	0	
2	Julia P							5005	21-12	1	0	1	1	0	Total	35-22	37	3	4	10	1	
3	Year 2016	GP-GS 2-0	Sh 0	G 0	A 0	P 0	GW O	2003 2004	24-16 20-17	6 2	0	3	3	0	Maike	Seuren						
1	Total	2-0	0	0	0	0	0	2005	25-25	4	0	6	6	<u> </u>	Year	GP-GS	Sh	G	Α	Р	GW	
8								Total	90-70	13	1	11	13	0	2006	4-0	2	0	0	0	<u> </u>	
															Total	4-0	2	0	0	0	0	
w															Jenni !	Sharpe						
1															Year	GP-GS	Sh	G	Α	P	GW	
1															1995	14-5					0	

	Total
F	Sally Sh Year 1997 1998 Total
	Ceci Sh Year 2005 Total
	Casey S Year 2008 2009 2010 2012 Total
	Jordan S Year 1998 Total
	Sage Si Year 2004 2005 2006 Total
	Shanno Year 1995 Total
	Annie S Year
	2006 2007
	<u>2008</u> Total
	Ella Ste Year 2008 2009
	2010 2011
	Total
	Shanno Year 1995 Total
	Jacki St Year 1995
	Total Erika Su
	Year 2007
	2008 Total
	Marlo S Year
	2013 Total
	Colette
	Year 2003
	2004 2005
	2005 2006 Total
	TULGI

1 1											7		
1		Ę				11	ΗE		¶	1	: 1		Н
							H					a y	
Total	14-5	2	0	0	0	0	Laurer	Switzer					
Colly C	helgren						Year 2007	GP-GS 24-4	Sh 11	G 2	A 1	P 5	GW O
Year	GP-GS	Sh	G	Α	Р	GW	2008	23-4	25	5	9	19	1
1997	16-4	10	0	0 5	0	0	2009	25-6	26	5	9	13	0
1998 Total	17-14 23-18	15 25	3	<u>5</u>	11 11	0	Total	72-14	62	9	19	37	1
		1						n Swoffo					
Ceci S Year	hell GP-GS	Sh	G	Α	P	GW	Year 1996	GP-GS 10-1	Sh O	G	A	P 0	GW O
2005	8-0	7	1	1	3	0	Total	10-1	0	0	0	0	0
Total	8-0	7	1	1	3	0	Vo Tac	hibana	1				
Casey	Short					1	Year	GP-GS	Sh	G	Α	P	GW
Year 2008	GP-GS 23-18	Sh 39	G 2	A 6	P 10	GW O	2016 Total	4-0 4-0	$\frac{1}{\frac{1}{2}}$	0	0	0	<u> </u>
2009	13-7	14	0	5	5	0	TULAI	4-0	F X	No.	U	U	7
2010	55-55	38	5	3	13	11-	Katie 1	Talley		6			
2012	23-23	16	0	4	4	0	Year	GP-GS	Sh	G	A	P	GW
Total	81-70	107	17	18	32	W.	1999	18-4 8-0	3	1	2	4	0
Jordan	Sims		The state of		1	2	2001	24-0	2	0	Ō	ō	ō
Year	GP-GS	Sh	G	A	P	GW	5005	23-1	6	1	0	5	0
1998 Total	8-0 8-0	3	0	0	0	0	Total	73-5	12	2	5	6	0
			1	10	de			Talonen	1	South	1	1-1	36
	Sizemore	PL C			X ₀	CW	Year 2007	GP-GS 25-25	Sh 68	G 18	A 6	P 42	GW 6
Year 2004	GP-GS 10-0	Sh O	G	А 1	P 0	GW O	2008	21-18	50	16	4	36	6
2005	2-0	0	0	0	0	0	Total	46-43	118	34	10	78	12
<u>2006</u> Total	2-0 14-0	0	0	0	0	0	Berglin	nd Thorva	ldedot	tir	-	部	全型
IULAI	14-0	U	U			98	Year	GP-GS	Sh	G	Α	Р	GW
	on Smith				T.	1	2013	26-26	51	7	3	17	1
Year 1995	GP-GS 19-18	Sh O	G O	Α	P 0	GW O	2014 2015	24-2 22-0	44 36	12 8	4 2	28 18	3
THE REAL PROPERTY.	19-18	0	0	0	0	0	Total	72-28	131	27	9	63	7
		9	A				Kavcie	Tillman			111	1	
Annie Year	Stalzer GP-GS	Sh	G	Α	Р	GW	Year	GP-GS	Sh	G	Α	P	GW
2006	11-0	5	1	Ô	2	0	2015	25-25	20	4	8	16	5
2007	18-0	19	2	4	8	0	2016 2017	22-21 19-17	30 14	3	5	11 11	2 1
<u>2008</u> Total	6-0 35-0	<u>5</u> 29	<u>0</u> 3	1_ 5	11	0	2018	17-25	19	2	4	8	_1_
rocui	000	and a	J	Ü	-		Total	93-88	83	12	55	46	6
Ella St			_			CIM	Amber	Tollefsor	-)		
Year 2008	GP-GS 21-21	Sh 3	G 0	A	P 0	GW O	Year	GP-GS	Sh	G	Α	P	GW
2009	16-14	9	3	1	7	1	2000	22-19 24-24	20 24	3 6	2 6	8 18	1 3
2010	20-18	13	1 n	1	3	0	5005	23-21	28	ō	6	6	ō
<u>2011</u> Total	77-68	<u>13</u> 31	4	3	11	<u>0</u> 1	2003 Total	<u>26-26</u> 95-90	<u>29</u> 101	<u>4</u> 13	11 25	19 51	<u>2</u> 6
							Total	33-30	101	10	EU	JI	U
Shann Year	on Stoutan GP-GS	nire Sh	G	Α	Р	GW		Torres	-				
1995	5-0	0	0	Ô	Ö	0	Year 1996	GP-GS 20-20	Sh 2	G 0	A	P 0	GW O
Total	5-0	0	0	0	0	0	1997	20-16	1_	0	1	1	<u> </u>
lacki 9	Stradtman						Total	40-36	3	0	1	1	0
Year	GP-GS	Sh	G	Α	Р	GW	Makala	a Thomas					
1995	16-5	11	1		4	0	Year	GP-GS	Sh	G	Α	P	GW
Total	16-5	11	1	5	4	0	2018 2019	4-0 22-2	1 5	5 0	0	0 5	0 1
Erika 9	Sutton						2020	3-0	1	0_	Ō	0	0
Year	GP-GS	Sh	G	Α	P	GW	Total	29-2	7	5	1	5	1
2007 2008	27-23 19-19	32 17	5 0	3 1	13 1	0	India 1	rotter					
Total	46-42	49	5	4	14	ō	Year	GP-GS	Sh	G	Α	Р	GW
Mand	Curantus						2003 2004	26-25 20-19	40 29	2 1	6 0	10 2	0 1
Mario Year	Sweatman GP-GS	Sh	G	Α	Р	GW	2005	25-25	59	13	9	35	4
2013	6-0	1	0	0	0	0	2006	26-26	66	8	3	19	<u>3</u>
Total	6-0	1	0	0	0	0	Total	97-95	194	24	18	66	8
Colett	e Swensen						Onnie '						
Year	GP-GS	Sh	G	Α	Р	GW	Year	GP-GS	Sh	G	A	P	GW
2003 2004	6-0	2	0	1 0	1 0	0	<u>2006</u> Total	14-7 14-7	<u>8</u> 8	$\frac{1}{1}$	$\frac{1}{1}$	<u>3</u> 3	$\frac{1}{1}$
2004 2005	3-1 17-0	7	1	1	3	0							
2006	10-2	8	0	1	1	0							
Total	36-3	17	1	3	5	0							

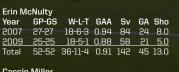
0 2005 18-07 29 5 3 3 1 1 1999 11-10 4-5-1 190 6 1 2006 24-19 4-2 1 3 5 0 2000 24-24 14-28 123 33 5 0 2000 24-24 14-28 123 33 5 0 2000 24-24 14-28 123 33 5 0 2000 24-24 14-28 123 33 5 0 2000 24-24 14-28 123 33 5 0 2007 26-26 14-2 120 13 10 36 1 1 10 10 16 16 19 0 10 0 0 0 0 0 0 0 0 0 0 0 0 0 0 0 0				7						E		7		
Kirsten van de Ven Vear GP-65 Sh	╛	1				V					/		<u> </u>	┫
W Vaar GP-GS Sh G A P GW GP-GS W-LT GAA Sh GAA GP-GS					N					ш			_	
W Vaar GP-GS Sh G A P GW GP-GS W-LT GAA Sh GAA GP-GS		I/:		M			6		Count	06	Æ			
0 2005 18-07 29 5 3 3 1 1 1999 11-10 4-5-1 190 6 1 2006 24-19 4-2 1 3 5 0 2000 24-24 14-28 123 33 5 0 2000 24-24 14-28 123 33 5 0 2000 24-24 14-28 123 33 5 0 2000 24-24 14-28 123 33 5 0 2000 24-24 14-28 123 33 5 0 2007 26-26 14-2 120 13 10 36 1 1 10 10 16 16 19 0 10 0 0 0 0 0 0 0 0 0 0 0 0 0 0 0 0	M				Ŀ	Δ	P	GW				GΔΔ	Sv	G
1													65	19
0 2007 26-26 49 7 4 18 0 Total 35-34 18-13-3 1.40 2001 Fin Vester										24-24				3
		2007	26-26	49	7	4	18	0	Total	35-34	18-13-3	1.40	204	50
		Total	68-62	120	13	10	36	1		111				
Name		Erin Ve	ester											
195 19-5	W	Year	GP-GS	Sh	G	Α	Р	GW					Sv	G
Sarah Wagen fuhr W Year GP-GS Sh G A P GW Ubby Sinterskie Was GP-GS Sh G A P GW Ubby Sinterskie Was GP-GS Sh G A P GW Ubby Sinterskie Was GP-GS Sh G A P GW Ubby Sinterskie Was GP-GS Sh G A P GW Ubby Sinterskie Was GP-GS W-LT GAA St GP-													1	
Year GP-6S Sh G A P GW Libby Gianeskip Year GP-6S Vest GAA St St St St St St St	0	Total	19-5	0	0	0	0	0					4	
2005 25-25 12 1 0 2 1 1 1 1 1 1 1 1 1		Sarah	Wagenfu	ıhr					Total	13-0	1-0-0	0.25	7	
0 2005 29-23 8 0 1 1 1 0 2006 1-0 0-0-0 0.00 0.00 0.00 0.00 0.00 0.00	W								Lihhy f	ianesk	5			7.1
2007 10-10	0											GAA	Sv	G
2008 23-23 19	0												1	
Total Si-8i 42 6 12 24 24 24 24 25 34 35 36 36 36 36 36 36 36									Total	1-0	0-0-0	0.00	1	
Sama Walkup Vear GP-GS Sh G A P GW 1996 4-0 0-0-0 1.30 1 1 1995 17-15 10 3 0 6 0 1998 20-20 6-11-3 201 10 0 1998 17-15 10 3 0 6 0 1998 20-20 6-11-3 201 10 0 1998 17-15 10 3 0 6 0 1998 20-20 6-11-3 201 10 0 1998 17-15 2 2 3 3 6 11 1 1 1 1 1 1 1	- 1/				_				lomio	Gustov			Ж.	
Name			1 0	39	3	30	5				W-L-T	GAA	Sv	G
1		Janna		Se e				33		77.10			3	B.
1995 1745 10 3 0 6 1998 20:20 6-1:3 20:11 1995 17412 23 3 6 11 1 1 1 1 1 1 1								A VIII	1997	7-0	0-0-0		14	0
0 1990 1-13	200				100									4
1998 21-15 5				-800										50
Total 72-58 23 2 4 8 1 Caroline Leffers Year GP-GS W-L-T GAA State GAA				24 D MI				141 3	Iotal	44-30	11-16-3	2.20	1/6	6
Var GP-GS V-LT GAA State Var GP-GS V-LT GAA State Var GP-GS Sh G A P GW Color Co	Month.	Total Control of the	THE RESERVE			- 10 1			Carolir	e leffe	re day	1	2	-
Note		rotai	12.00		7/3	1		. 17				GAA	Sv	G
1997 19-18 6		Racha	el Watkii	n widown.						9-7			12	
1997 1918 6 1 1 3 0 0 0 0 0 0 0 0 0		Year	GP-GS	Sh	G	A	P	GW					50	2
Melissa Juhl Year GP-GS W-LT GAA State GP-GS GP-GS W-LT GAA State GP-GS GP-GS W-LT GAA State GP-GS GP-	E N	1997		6	- 1	1		0	Total	30-28	21-6-1	1.06	62	3
No. 1999 20-20 7 0 0 0 0 0 0 0 0								0.000	Molice	a lubl		TA		
1	W			- 4.0				Section 1			W-I-T	GAA	Sv	G
1995 20-20 8-12-0 25-88 6		1	19087			70.0							155	4
Year GP-GS Sh G A P GW 1998 2-1 1-0-0 0-67 2006 3-1 1 0 0 0 0 0 0 0 0			1 676		1	4	ST	- 5	1996	50-50			76	3
2006 3-1			A 3755 A					CW					62	4
Total 3-1 1 0 0 0 0 Amanda Kopale Year GP-GS Sh G A P GW 1 2014 26-24 76 14 6 34 5 1 2015 25-25 70 10 7 27 5 6 Total 51-49 146 24 13 61 10 Wear GP-GS Sh G A P GW 20016 2-0 0-0-0 0.00 6 1 2005 24-24 46 2 8 12 1 2005 24-24 46 2 8 12 1 2006 26-25 64 6 4 16 2 3 2006 26-25 64 6 4 16 2 3 2006 26-25 64 6 4 16 2 3 2007 27-27 108 24 18 66 5 2 Total 79-78 218 32 30 94 8 W 1995 16-11 3 0 0 0 0 0 Total 52-52 36-11-4 0.91 146 W 1995 16-11 3 0 0 0 0 0 Total 52-52 36-11-4 0.91 146 W 1995 16-11 3 0 0 0 0 0 Total 52-52 18-51 0.88 56 W 1995 16-11 3 0 0 0 0 0 Total 52-52 18-51 0.88 56 W 1995 16-11 3 0 0 0 0 0 Total 52-52 18-51 0.88 56 W 1995 16-11 3 0 0 0 0 0 Total 52-52 18-51 0.88 56 W 1995 16-11 3 0 0 0 0 0 Total 52-52 18-51 0.88 56 W 1995 16-11 3 0 0 0 0 0 Total 52-52 18-51 0.88 56 W 1995 16-11 3 0 0 0 0 0 Total 52-52 18-51 0.88 56 W 1995 16-11 3 0 0 0 0 0 Total 52-52 18-51 0.88 56 W 1995 16-11 3 0 0 0 0 0 Total 52-52 18-51 0.88 56 W 1995 16-11 3 0 0 0 0 0 Total 52-52 18-51 0.88 56 W 1995 16-11 3 0 0 0 0 0 Total 52-52 18-51 0.88 56 W 1995 16-11 3 0 0 0 0 0 Total 52-52 18-51 0.88 56 W 1995 16-11 3 0 0 0 0 0 Total 52-52 18-51 0.88 56 W 1995 16-11 3 0 0 0 0 0 Total 52-52 18-51 0.88 56 W 1995 16-11 3 0 0 0 0 0 Total 52-52 18-51 0.88 56 W 2008 5-0 0 0 0 0 0 0 0 0 0 0 0 0 0 0 0 0 0 0	7							100					4	10
2 Cheyna Williams 2 Year GP-GS Sh G A P GW 2016 2-0 0-0-0 0.00 0 1 2014 26-24 76 14 6 34 5 1 2015 25-25 70 10 7 27 5 6 Total 51-49 146 24 13 61 10 W Year GP-GS Sh G A P GW 1 2005 24-24 46 2 8 12 1 2 2005 24-24 46 2 8 12 1 2 2007 27-27 108 24 18 66 5 2 Total 79-78 218 32 30 94 8 Frin McNutty Year GP-GS Sh G A P GW 2007 27-27 18-6-3 0.94 84 2008 5-0 0 0 0 0 0 0 0 0 0 0 0 0 0 0 0 0 0 0			762	-					lotal	57-56	25-30-2	2.10	297	120
2 Year GP-GS Sh G A P GW 2016 2-0 0-0-0 0.00 0 1 2014 26:24 76 14 6 34 5 1 2015 25:25 70 10 7 27 5 6 7 10 10 7 27 5 6 7 10 10 7 27 5 7 5 7 10 10 7 27 5 7 5 7 10 10 7 27 5 7 5 7 10 10 10 10 10 10 10 10 10 10 10 10 10	W	A	- Sanda				NEL.		Amanc	la Kopal	e		-	
1 2014 26-24 76 14 6 34 5 1 2015 25-25 70 10 7 27 5 6 Total 51-49 146 24 13 61 10 6 Mami Yamaguchi 6 Year GP-GS Sh G A P GW 1 2005 24-24 46 2 8 12 1 2005 24-24 46 2 8 12 1 2007 27-27 108 24 18 66 5 2 Total 79-78 218 32 30 94 8 6					6								Sv	G
Total 51-49 146 24 13 61 10 Mami Yamaguchi Year GP-GS Sh G A P GW 2002 4-0 01-0 2.94 7													0_	
Mami Yamaguchi									Tutal	2-0	ט-ט-ט	0.00	U	
Mami Yamaguchi									Joy Mc	Kenzie				
W Year GP-GS Sh G A P GW 2002 4-0 0-1-0 2.94 7.0 7	ь	Total	01 70	170		10	01	10			W-L-T	GAA	Sv	G
Year GP-GS Sh G A P GW 2002 4-0 0-1-0 2-94 7 2005 24-24 46 2 8 12 1 2004 20-19 11-5-3 1.09 61 2007 27-27 108 24 18 66 5 5 5 5 5 6 A P GW 2009 25-25 18-5-1 0.98 50 2007 27-27 108 24 18 66 5 5 2007 27-27 108 24 18 66 5 5 2007 27-27 18-6-3 0.94 8 2007 27-27 18-6-3 0.94 8 2007 27-27 18-6-3 0.94 8 2007 27-27 18-6-3 0.94 8 2007 27-27 18-6-3 0.94 8 2007 27-27 18-6-3 0.94 8 2007 27-27 18-6-3 0.94 8 2007 27-27 18-6-3 0.94 8 2009 25-25 18-5-1 0.88 50 2007 27-27 18-6-3 0.94 8 2009 25-25 18-5-1 0.88 50 2007 27-27 18-6-3 0.94 8 2009 25-25 18-5-1 0.88 50 2007 27-27 18-6-3 0.94 8 2009 25-25 18-5-1 0.88 50 2007 27-27 18-6-3 0.94 8 2008 25-25 36-11-4 0.91 14 26-26 24-1-1 0.34 4 26-26 24-1		Mami '	Yamaquo	chi									5	
1 2006 26-25 64 6 4 16 2 7 Total 49-41 26-12-4 1.10 15: 2 2007 27-27 108 24 18 66 5 7 Total 49-41 26-12-4 1.10 15: 2 2 30 30 94 8	W				G	Α	Р	GW					4	
3 2006 26-25 64 6 4 16 2 7 Total 49-41 26-12-4 1.10 15:0 2007 27-27 108 24 18 66 5 7 Total 79-78 218 32 30 94 8 8	1	2005	24-24	46	2	8	12	-1						5
Total 79-78 218 32 30 94 8	3		26-25	64		4	16	2						41
Susanna Zorn Year GP-GS Sh G A P GW 2009 25-25 18-51 0.88 58 69 1996 16-7 7 1 2 4 0 0 0 0 0 0 0 0 0		2007							Total	10 11	LO IL I	1.10	102	
Jennifer Yocca Year GP-GS Sh G A P GW 2009 25-25 18-5-1 0.88 58 58 1995 16-11 3 0 0 0 0 0 0 1995 16-11 3 0 0 0 0 0 0 0 0 0		Total	79-78	218	32	30	94	8	Erin M					
Year GP-GS Sh G A P GW 2009 25-25 18-5-1 0.88 56 W 1995 16-11 3 0 0 0 0 Total 52-52 36-11-4 0.91 144 0 1996 16-7 7 1 2 4 0 Cassie Miller Vear GP-GS N-L-T GAA SA 2014 26-26 24-11 0.34 44 2015 25-25 18-3-4 0.61 44 2015 25-25 18-3-4 0.61 44 2015 25-25 18-3-4 0.61 44 2015 25-25 18-3-4 0.61 44 2015 25-25 18-3-4 0.61 44 2016 22-22 14-4-4 0.40 50 2016 22-22 14-4-4 0.40 50 2016 22-22 14-4-4 0.40 50 2017 21-21 13-71 0.99 60 10 10 10	ь	loppif	or Vocas										Sv	G
March 1995 16-11 3 0 0 0 0 0 0 0 10tal 52-52 36-11-4 0.91 145 0 1996 16-7 7 1 2 4 0 0 0 0 0 0 0 0 0				Sh	G	Δ	Р	GW						5
0 1996 16-7 7 1 2 4 0 0 Total 32-18 10 1 2 4 0 0 Susanna Zorn	W													<u></u>
Description Total 32-18 10 1 2 4 0 Cassie Miller Year GP-GS W-L-T GAA State GP-GS GP-GS Sh G A P GW 2015 25-25 18-3-4 0.61 48 48 48 48 49 49 49 49									Total	OL OL	00 11 1	0.01		
Susanna Zorn 2014 26-26 24-1-1 0.34 44 240 208 208 5-0 0 0 0 0 0 2016 22-22 14-4-4 0.40 54 0.40 208 209 15-0 0 0 1 1 0 2017 21-21 13-7-1 0.99 62 2017 21-21 13-7-1 0.99 62 2017 21-21 20-20 0.57 212 20-20 20-20 0.00 0 0 0 0 20 2017 21-21 13-7-1 0.99 62 2017 21-21 20-20 0.57 212 20-20 0.57 212 20-20 0.57 212 20-20 0.57 212 20-20 0.57 212 20-20 0.57 212 20-20 0.57 212 20-20 0.57 20-20 20-2	0								Cassie	Miller				
Year GP-GS Sh G A P GW 2015 25-25 18-3-4 0.61 48	0												Sv	G
March Marc		Susan	na Zorn										44	
2008 15-0 0 0 1 1 0 2017 21-21 13-7-1 0.99 67 10-18 20-0 0 0 1 1 0 20-0 0 0 1 1 0 20-0 20-0 0 0 1 1 0 20-0 20-0 0 0 1 1 0 20-0			GP-GS	Sh	G	Α	Р	GW					48	1
1 Total 20-0 0 0 1 1 1 0 Total 94-9469-15-10 0.57 213 0 0 0 0 1 1 1 0 0 Total 94-9469-15-10 0.57 213 0 0 0 0 1 1 1 0 0 0 0 0 0 0 0 0 0 0 0														2
GOALKEEPING STATS Caroline Brockmeier Year GP-GS W-L-T GAA SV GA Sho Total 7-0 0-0-0 0.00 3 0 0.0 Total 7-0 0-0-0 0.00 3 0 0.0 Total 30-23 17-3-3 0.68 7-7														5
GOALKEEPING STATS Caroline Brockmeier Year GP-GS W-L-T GAA Sv GA Sho O Total 7-0 0-0-0 0.00 3 0 0.0 Brooke Bollinger 3 Year GP-GS W-L-T GAA Sv GA Sho 2008 23-23 17-3-3 0.68 74 Total 30-23 17-3-3 0.68 74 Total 30-23 17-3-3 0.68 74 Total 30-23 17-3-3 0.00 76 Ali Mims Year GP-GS W-L-T GAA Sv GA Sho 2018 20-20 13-4-0 0.45 38 9 12 2019 4-3 3-0-0 0.00 5 0 3 2019 4-3 3-0-0 0.00 5 0 3 2019 4-3 3-0-0 0.00 5 0 3 2020 1-0 0-0-0 0.00 0 0 0 0 Total 25-23 16-4-0 0.37 43 9 15 Total 71-61 46-13-6 0.92 23		Iotal	50-0	U	U	1	1	U						
Caroline Brockmeier Year GP-GS W-L-T GAA Sv GA Sho Brooke Bollinger 3 Year GP-GS W-L-T GAA Sv GA Sho 2015 7-0 0-0-0 0.00 3 0 0.0 1 HBrooke Bollinger 3 Year GP-GS W-L-T GAA Sv GA Sho 2018 20-20 13-4-0 0.45 38 9 12 2019 4-3 3-0-0 0.00 5 0 3 2020 1-0 0-0-0 0.00 5 0 3 2020 1-0 0-0-0 0.00 5 0 3 2020 1-0 0-0-0 0.00 0 0 0 W Total 25-23 17-3-3 0.68 74 Ali Mims Year GP-GS W-L-T GAA Sv 2001 18-10 8-5-1 1.59 62 2004 3-1 1-0-0 0.00 5 2004 3-1 1-0-0 0.00 5 2005 24-24 19-4-1 0.90 75 2006 26-26 18-4-4 0.65 85 Total 71-61 46-13-6 0.92 235		GOAL	KEEPT	NG ST	ATS									
Year GP-GS W-L-T GAA Sv GA Sho 2008 23-23 17-3-3 0.68 74													Sv	G
2015 7-0 0-0-0 0.00 3 0 0.0 Total 30-23 17-3-3 0.70 76 1 Total 7-0 0-0-0 0.00 3 0 0.0 Total 30-23 17-3-3 0.70 76 1 Total 30-23 17-3-3 0.70 76 1 Total 30-23 17-3-3 0.70 76 1 Total 30-23 17-3-3 0.70 76 76 76 76 76 76 76	.,			W-L-T	GAA								4 74	1
Iotal 7-0 0-0-0 0.00 3 0 0.0													74	1
4 Brooke Bollinger		Total	7-0	0-0-0	0.00	3	0	0.0						
3 Year GP-GS W-L-T GAA Sv GA Sho 2001 18-10 8-5-1 1.59 63 8 2018 20-20 13-4-0 0.45 38 9 12 2004 3-1 1.0-0 0.00 5 2019 4-3 3-0-0 0.00 5 0 3 2005 24-24 19-4-1 0.90 76 2020 1-0 0-0-0 0.00 0 0 0 2006 26-26 18-4-4 0.65 83 W Total 25-23 16-4-0 0.37 43 9 15 Total 71-61 46-13-6 0.92 233		Brook	a Rolling	or										
8 2018 20-20 13-4-0 0.45 38 9 12 2004 3-1 1-0-0 0.00 9 2019 4-3 3-0-0 0.00 5 0 3 2005 24-24 19-4-1 0.90 78 2020 1-0 0-0-0 0.00 0 0 2006 26-26 18-4-4 0.65 88 70 10-1 10-1 10-1 10-1 10-1 10-1 10-1 1					GAA	Sv	GA	Sho					Sv	G
2019 4-3 3-0-0 0.00 5 0 3 2004 3-1 1-0-0 0.00 3 2020 1-0 0-0-0 0.00 0 0 0 2006 26-26 18-4-4 0.65 89 W Total 25-23 16-4-0 0.37 43 9 15 Total 71-61 46-13-6 0.92 233													62	2:
<u>2020 1-0 0-0-0 0.00 0 0 0 2006 26-26 18-4-4 0.65 89</u> W Total 25-23 16-4-0 0.37 43 9 15 Total 71-61 46-13-6 0.92 239 1		2019	4-3	3-0-0	0.00	5	0	3					5 79	2: 2:
W lota 25-23 16-4-0 0.37 43 9 15 Tota 71-61 46-13-6 0.92 239 													89	1
		Iotal	25-23	16-4-0	0.37	43	9	15						6
	<u>1</u> 1	Monte	rae Cart	er					Minn	De ordedo				

 Year
 GP-GS
 W-L-T
 GAA
 Sv
 GA
 Sho

 2011
 2-0
 0-0-0
 0.00
 1
 0
 0.0

 Total
 2-0
 0-0-0
 0.00
 1
 0
 0.0

_									
				JE					
		Sarah	Crawfor	Ч					
P	GW	Year	GP-GS	W-L-T	GAA	Sv	GA	Sho	
13	1	1999	11-10	4-5-1	1.90	65	19	1.0	
5	ō	2000	24-24	14-8-2		139	31	6.0	
18	0	Total	35-34	18-13-3	1.40		50	7.0	
36	1	Total	0001	10 10 0	1. 10		00	1.0	
00			- N						
		Kimmy	Diaz				1120		
P	GW	Year	GP-GS	W-L-T	GAA	Sv	GA	Sho	
0	0	2006	2-0	0-0-0	0.00	1	0	0.0	
		2008	5-0	0-0-0	0.00	2	0	0.0	
0	0	2009	6-0	1-0-0	0.48	4	1	0.0	Á
		Total	13-0	1-0-0	0.25	7	1	0.0	뻥
	CIAL		1071	1:6	1	4			짓
P	GW	Libby (Gianeski	5			71.1		- 33
2	1	Year	GP-GS	W-L-T	GAA	Sv	GA	Sho	
1	0	2006	1-0	0-0-0	0.00		0	0.0	
5	0 0	Total	1-0	0-0-0	0.00	1	0	0.0	7
16	1				7	3	Ab	16	
24	2	Jamie	Gurtov			Wa .			
		Year	GP-GS	W-L-T	GAA	Sv	GA	Sho	
		1996	4-0	0-0-0	1.83	3	3	0.5	
P	GW	1997	7-0	0-0-0	1.30	14	4	2.0	
6	0	1998	20-20	6-11-3	2.01	108	42	1.5	
4	0.7	1999	13-10	5-5-0	1.94	51	50	5.0	
11	15	Total	44-30	11-16-3	2.20	176	69	9.0	
0	0	The state of the s			Sall				
8	1	Carolin	ne Jeffer		A	M	30		
	1 1/1	Year	GP-GS	W-L-T	GAA	Sv		Sho	
	A	2018	9-7	7-0-1	0.52	12	4	5	
P	GW	2019	21-21	14-6-0	1.25	50	27	7	
3	00	Total	30-28	21-6-1	1.06	62	31	12.0	
4	71	1	4		W				
0	Ma .	Meliss			13				
14	161	Year	GP-GS	W-L-T	GAA	Sv		Sho	4
21	2	1995	15-15	4-11-1	3.06	155	43	1.0	\preceq
3 11	-	1996	50-50	12-7-1	1.68	76	32	7.5	
P	GW	1997	50-50	8-12-0	2.58	62	44	4.0	
		1998	2-1	1-0-0	0.67	4	_1	0.5	
0_	0	Total	57-56	25-30-2	2.10	297	120	13.0	
0	0		37						
1			la Kopal		- 4				
		Year	GP-GS	W-L-T	GAA	Sv	GA	Sho	
Р	GW	2016	2-0	0-0-0	0.00			0.0	
34	5	Total	2-0	0-0-0	0.00	0	0	0.0	
27_	5	- 44							
61	10		Kenzie			l ve			
		Year	GP-GS	W-L-T	GAA	Sv	GA	Sho	
		2001	2-0	0-0-0	0.00	5	0	0.0	
Р	GW	5005	4-0	0-1-0	2.94	4	4	0.0	
12	-1	2003	23-22	15-6-1	0.92	78	21	7.0	
16	5	2004	20-19	11-5-3	1.09	68	21	6.0	
66	5	Total	49-41	26-12-4	1.10	152	46	13.0	
94	<u></u>								



Year	GP-GS	W-L-T	GAA	Sv	GA	Sho
2014	26-26	24-1-1	0.34	44	9	19
2015	25-25	18-3-4	0.61	48	15	8
2016	22-22	14-4-4	0.40	58	9	13
2017	21-21	13-7-1	0.99	62	21	<u>8</u>
Total	94-946	9-15-10	0.57	212	54	48

Kate Milstead									
Year	GP-GS	W-L-T	GAA	Sv	GA	Sho			
2007	7-0	0-0-0	0.87	4	2	0.0			
2008	23-23	17-3-3	0.68	74	15	10.0			
Total	30-23	17-3-3	0.70	78	17	10.0			

All IVIIII	13						
Year	GP-GS	W-L-T	GAA	Sv	GA	Sho	
2001	18-10	8-5-1	1.59	62	22	1.0	
2004	3-1	1-0-0	0.00	5	0	0.0	
2005	24-24	19-4-1	0.90	79	22	8.0	
2006	26-26	18-4-4	0.65	89	17	11.0	
Total	71-61	46-13-6	0.92	235	61	20.0	

Year	GP-GS	W-L-T	GAA	Sv	GΑ	Sho
2005	3-1	1-0-0	0.00	1	0	1.0
Total	3-1	1-0-0	0.00	1	0	1.0

103

ALL-TIME CAREER PLAYER STATS

GP-GS W-L-T GAA SV GA Sho 9-3 0-3-0 3.42 42 18 0.0 9-3 0-3-0 3.42 42 18 0.0

 Becky Thompsor

 Year
 GP-GS
 W-L-T
 GAA
 Sv
 GA
 Sho

 2006
 2-0
 0-0-0
 0.00
 0
 0
 0
 0.0

 Total
 2-0
 0-0-0
 0.00
 0
 0
 0
 0.0

 Jessica Vaccaro

 Year
 GP-GS
 W-L-T
 GAA
 Sv
 GA
 Sho

 2005
 1-0
 0-0-0
 0.00
 0
 0
 0.0

 Intal
 1-0
 0-0-0
 0.00
 0
 0
 0
 0.0

 Year
 GP-GS
 W-L-T
 GAA
 Sv
 GA
 Sho

 2011
 7-3
 2-1-0
 1.33
 15
 6
 2.0

 2012
 7-1
 1-0-0
 0.00
 4
 0
 1.0
 Total 14-4 3-1-0 0.83 19 6 3.0

 Kelsey Wys

 Year
 GP-GS
 W-L-T
 GAA
 Sv
 GA Sho

 2010
 22-22
 16-5-1
 0.76
 91
 17
 12.0

 2011
 23-23
 16-6-1
 1.01
 61
 22
 8.0

 2012
 23-23
 19-4-0
 0.70
 73
 15
 10.0

 2013
 28-28
 23-2-3
 0.55
 72
 16
 15.0

 Total
 96-96
 74-17-5
 0.74
 297
 70
 45.0

 Kerry Vork

 Year
 GP-GS
 W-L-T
 GAA
 Sv
 GA
 Sho

 2001
 14-14
 7-3-0
 1.67
 54
 18
 4.0

 2002
 23-23
 13-6-3
 1.46
 98
 33
 4.0

 2003
 6-4
 2-2-0
 1.79
 12
 7
 0.0

 Total
 43-41
 22-11-3
 1.50
 164
 58
 8.0



(4-14-1, 0-7) H 2-3 · A O-8-1 · N 2-3 **HEAD COACH HEATHER KERBY-NELSON**





RANKS DATE FSU DPP W/L/T FSU DPP SO O9/02 Florida L 0 4 O9/07 West Florida W 5 1 O9/10 Maryland L 1 5 O9/13 Jacksonville W 11 O O9/16 Memphis W 3 1 O9/17 - LSU T (20t) 1 1 1 O9/24 - Duke L O 2 O9/25 Georgia Southern L 1 2 O9/29 Clemson L O 6 O9/30 - Marquette L O 1 1 O9/30 - Marquette L O 1 1 O1/07 - Iowa State W 4 1 1 O9/13 - Nebraska L O 6 O6 O1/13 - Virginia L O 6 O6 O1/13 - North Carolina L (20t) 1 3 O1/23 - NC State L O 3 O1/27 - Georgia L U U U U U U U U U					(3)		CHOCKS STORY			
09/02 Florida	8				The state of the s	27	100		1 3	3" 7
09/07 - - West Florida W 5 1 09/10 - - Maryland L 1 5 09/13 - - Jacksonville W 11 0 09/16 - - Memphis W 3 1 09/17 - - LSU T (2ot) 1 1 09/24 - - Duke L 0 2 09/25 - - Georgia Southern L 1 2 09/29 - - Clemson L 0 6 09/30 - - Marquette L 0 6 10/07 - - Iowa State W 4 1 10/08 - - Nebraska L 0 6 10/13 - - Virginia L 0 6 10/20 - - North Carolina L (2ot) 1 3 10/23 - - Georgia L 4 5 10/29 - - Auburn L 0 1			FSU	OPP		W/L	/T			SITE
09/10 - - Maryland L 1 5 09/13 - - Jacksonville W 11 0 09/16 - - Memphis W 3 1 09/17 - - LSU T (2ot) 1 1 09/24 - - Duke L 0 2 09/25 - - Georgia Southern L 1 2 09/29 - - Clemson L 0 6 09/30 - - Marquette L 0 6 10/07 - - Iowa State W 4 1 10/08 - - Nebraska L 0 6 10/13 - - Virginia L 0 6 10/20 - - North Carolina L (2ot) 1 3 10/23 - - NC State L 0 5 10/29 - - Auburn L 0		09/02		S-MELS	Florida	- day	L	0	4	F
09/13 - - Jacksonville W 11 0 09/16 - - Memphis W 3 1 09/17 - - LSU T (2ot) 1 1 09/24 - - Duke L 0 2 09/25 - - Georgia Southern L 1 2 09/29 - - Clemson L 0 6 09/30 - - Marquette L 0 1 10/07 - - Iowa State W 4 1 10/08 - - Nebraeka L 0 6 10/13 - - Virginia L 0 6 10/20 - - North Carolina L (2ot) 1 3 10/23 - - NC State L 0 3 10/29 - - Auburn L 0 1 10/30 - - Wake Forest L 1 4		09/07	-	3	West Florida	V 10.3	W	5	I	STOP T
09/16 - - Memphis W 3 1 09/17 - - LSU T (2ot) 1 1 09/24 - - Duke L 0 2 09/25 - - Georgia Southern L 1 2 09/29 - - Clemson L 0 6 09/30 - - Marquette L 0 1 10/07 - - Iowa State W 4 1 10/08 - - Nebraska L 0 6 10/13 - - Virginia L 0 6 10/20 - - North Carolina L (2ot) 1 3 10/23 - - NC State L 0 3 10/28 - - Auburn L 0 1 10/30 - - Wake Forest L 1 4		09/10	N. T.	20	Maryland	The seal	ML.	1	5	A. I
09/17 - LSU T (2ot) 1 1 09/24 - Ouke L 0 2 09/25 - Georgia Southern L 1 2 09/29 - Clemson L 0 6 09/30 - Marquette L 0 1 10/07 - Iowa State W 4 1 10/08 - Nebraska L 0 6 10/13 - Virginia L 0 6 10/20 - North Carolina L (2ot) 1 3 10/20 - NC State L 0 3 10/27 - Georgia L 4 5 10/29 - Auburn L 0 1 10/30 - Wake Forest L 1 4		09/13	300		Jacksonville	31 6	W	11	0	Philos I
09/24 - Duke L 0 2 09/25 - Georgia Southern L 1 2 09/29 - Clemson L 0 6 09/30 - Marquette L 0 1 10/07 - Iowa State W 4 1 10/08 - Nebraska L 0 6 10/13 - Virginia L 0 6 10/20 - North Carolina L (2ot) 1 3 10/23 - NC State L 0 3 10/27 - Georgie L 4 5 10/29 - Auburn L 0 1 10/30 - Wake Forest L 1 4	k	09/16		13	Memphis	A SECOL	W	3	1	
09/25 - - Georgia Southern L 1 2 09/29 - - Clemson L 0 6 09/30 - - Marquette L 0 1 10/07 - - Iowa State W 4 1 10/08 - - Nebraska L 0 6 10/13 - - Virginia L 0 6 10/20 - - North Carolina L (2ot) 1 3 10/23 - - NC State L 0 3 10/29 - - Georgia L 4 5 10/29 - - Auburn L 0 1 10/30 - - Wake Forest L 1 4	ı	09/17	AM		LSU	T (2	ot)	1	367111111	
09/29 - - Clemson L 0 6 09/30 - - Marquette L 0 1 10/07 - - Iowa State W 4 1 10/08 - - Nebraska L 0 6 10/13 - - Virginia L 0 6 10/20 - - North Carolina L (2et) 1 3 10/23 - - NC State L 0 3 10/27 - - Georgia L 4 5 10/29 - - Auburn L 0 1 10/30 - - Wake Forest L 1 4	Ν	09/24	4	-0	Duke	1 2	E	0	3/1/2 5	
09/30 - - Marquette L 0 1 10/07 - - Iowa State W 4 1 10/08 - - Nebraska L 0 6 10/13 - - Virginia L 0 6 10/20 - - North Carolina L (2ot) 1 3 10/23 - - NC State L 0 3 10/27 - - Georgia L 4 5 10/29 - - Auburn L 0 1 10/30 - - Wake Forest L 1 4	۲	09/25	-		Georgia Southern		L		5	
10/07 - Iowa State W 4 1 10/08 - Nebraska L 0 6 10/13 - Virginia L 0 6 10/20 - North Carolina L (2ot) 1 3 10/23 - NC State L 0 3 10/27 - Georgia L 4 5 10/29 - Auburn L 0 1 10/30 - Wake Forest L 1 4	ŧ	09/29	Tiles	- /2	Clemson		LS	0	6	P
10/08 Nebraska L 0 6 10/13 Virginia L 0 6 10/20 North Carolina L (20t) 1 3 10/23 NC State L 0 3 10/27 Georgia L 4 10/28 Auburn L 0 1 10/30 Wake Forest L 1		09/30		X	Marquette		L	0	1	
10/13 - - Virginia L 0 6 10/20 - - North Carolina L (2ot) 1 3 10/23 - - NC State L 0 3 10/27 - - Georgia L 4 5 10/29 - - Auburn L 0 1 10/30 - - Wake Forest L 1 4		10/07		-	Iowa State		W	4	1	
10/20 North Carolina L (2ot) 1 3 10/23 NC State L D 3 10/27 Georgia L 4 5 10/29 Auburn L D 1 10/30 Wake Forest L 1	3	10/08	197		Nebraska		L	0	6	P
10/23 NC State L 0 3 10/27 Georgia L 4 10/29 Auburn L 0 10/30 Wake Forest L 1		10/13	1	- 2	Virginia			0	6	P
10/23 NC State L 0 3 10/27 Georgia L 4 10/29 Auburn L 0 10/30 Wake Forest L 1		10/20	2		North Carolina	L (2)	ot)	1	3	P
10/27 Georgia L 4 5 10/29 Auburn L 0 10/30 Wake Forest L 1			2	1			/c2-			
10/29 Auburn L 0 1 10/30 Wake Forest L 1	Ē	10/27		3/1	Georgia		L	4	5	
10/30 Wake Forest L 1		10/29		-		7		0	1	N
				- 2				1	4	A
The second secon				- 0		2 1		0	9	
					695					

TEAM STATISTICS		
SHOT STATISTICS	FSU	OPP
Goals-Shot attempts	32-165	61-451
Shot pct.		.135
Shot pct	1.7	3.2
Shots/Game	8.7	23.7
Assists	17	43
GOAL BREAKDOWN		
Total Goals		
Penalty	O	2
Unassisted		
Overtime		
CORNER KICKS	61	102
PENALTIES		
Fouls	194	204
Yellow Cards		8
Red Cards	O	O

(12-7-1, 2-5) 1996 .. H 6-4 · A 6-2 · N 0-1-1

HEAD COACH HEATHER KERBY-NELSON





	RANI	KS	A LAS		13.43	13	2 1 2
DATE	FSU	OPP	1 41611	W/L/T	FSU	OPP	SITE
08/31			West Florida	W	4	1	A
09/06	1 - 15 F		Appalachian State	W	4	0	H
09/08		6	Virginia	TO BE		3	H
09/13	-	AN BE	South Alabama	W	3	04	Α
09/15	-1	-	Jacksonville	W	11	0	A
09/17			North Florida	W	4	1	A
09/20	-14-3	1- 7	East Carolina	W	1		A
09/22	- 37	15	Duke	900	w in O	3	A
09/26	1	1	North Carolina		0	9	H
09/29	- 10	- 30	Furman	W	4	Man Oh	H
10/01		- 18	Tennessee	W	5	0	A H
10/04		- 3	Mississippi	T (2ot)	2	2	N
10/05	1		Georgia State	W	2	1	A
10/13	-18-	4	Maryland	L (2ot)	0		A
10/18	AE		Jacksonville State	W	4	0 \	
10/20	-	10	Clemson	W	1	0	H
10/23	-	9	Florida		0	3	See H
10/27		18	NC State	W	4	2	H
11/03			Wake Forest	4	0		Н
11/07		2	North Carolina*	L	1	7	N

TEAM STATISTICS		
SHOT STATISTICS	FSU	OPP
Goals-Shot attempts Shot pct Goals/Game	51-292	35-201
Shot pct	219	
Goals/Game	2.6	1.8
Shots/Game	14.6	10.1
Assists	27	19
GOAL BREAKDOWN		
Total Goals		
Penalty Unassisted	2	O
Unassisted	22	19
Overtime	0	2
CORNER KICKS	69	76
PENALTIES		
Fouls		
Yellow Cards	10	4

ACC

SEASON RECAPS

1997.....(E H 4-2 • A 4-9 • N 0-1 HEAD COACH HEATHER KERBY-NELSON





	36	RAN	KS	1 3 1 1	1 1		N-00	
	DATE		OPP	1 TW	W/L/T	FSU	OPP	SIT
	08/29		20	Wake Forest	2-1	White I'm	2	
	08/31	- 3		Appalachian State.	W	2	0	
	09/05		- 4	Wofford	W	5	1 1 1	46
	09/07		1	North Carolina		0	9	N.
	09/11	1		South Alabama	W	2	EVALUATION OF	
	09/14			NC State		2	4	44
	09/21	1	14	Maryland	A Maria	0	4	J
	09/26		14	Clemson	AL AND W	11	2	1
	09/28			Furman	LYSEL	1	2 2	
	10/03	100		UNC Greensboro	The last	2	3	
	10/05	L	-2	Elon College	W	3	3	1 16
	10/10	1	- 10	Stetson	W	3	0	
	10/12	_		LSU	W	3	0	6 6
	10/15	- Alors	14	Florida		AND O	6	
	10/18	-	5	Virginia			2	
	10/22			South Florida	W	1	0	
-	10/26		4	Duke	L (ot)	2	3	
	10/31	- "		Alabama-Birmingham	W	1	0	-
	11/02		-	Tennessee	L	1	4	
	11/06		1	North Carolina*	L	0	- 5	

BOLD = ACC Regular Season Opponent; *ACC Tournament, Winston-Salem, NC

TEAM STATISTICS		
SHOT STATISTICS	FSU	OPP
Goals-Shot attempts	30-219	48-259
Shot pct		
Goals-Shot attempts Shot pct. Goals/Game	1.5	2.4
Shots/Game	11.0	13.0
Assists	23	
GOAL BREAKDOWN		
Total Goals	30	48
Penalty Unassisted	1	3
Unassisted	9	11
Overtime	O	1
CORNER KICKS	85	92
PENALTIES		
Fouls	178	241
Yellow Cards	10	9
Red Cards		

.(8-12-0, 0-7) 1998(7-11-3, 1-5-1) H 3-6-2 • A 3-4-1 • N 1-1 HEAD COACH HEATHER KERBY-NELSON



	1	RANI	KS		W. J. B.		. 00	1
123	DATE	FSU	OPP		W/L/T	FSU	OPP	SITE
3)	09/01	-7	美	Furman	W	11 4 70	2	H
	09/05			Syracuse	W	3	2	N
	09/07	\$1T4		Georgia	THE PARTY	0	2	A
	09/11	1	6	Virginia Virginia	L (ot)	13	4	H
	09/14	-		Mercer	W	4	3	A
	09/18	F 30	1-1	Wake Forest	Life	193 10	3 3	H
	09/20	-118	1	North Carolina	- L 11	0	7	H
П	09/23	- 1	4	Central Florida	L SP	0	1	A
	09/27		12	Clemson		0	2	BI
4	09/28		1	Georgia State	T (2ot)	1	1 7	H
	10/02	169	1	Miami		2	4	A
	10/06	100		Florida International	W (2ot)	1	_ 0	HA
	10/09		-	South Florida	T (2ot)	7	1	HW
	10/10	- 10		Jacksonville	TO LE	1	2	H
	10/13		5	Florida	M. M.	0	2	H
4	10/15	1	100	Stetson	W	4	0	Α
3	10/18	-	15	Maryland	W (ot)	3	2	A
4	10/23		-	Duke	T (2ot)	0	0	Α
	10/25			NC State	L	1	2	Α
	11/01			Auburn	W	6	1	Н
	11/05		13	Virginia*	S. Jack	0	2	N

BOLD = ACC Regular Season Opponent: *ACC Tournament, Orlando, FL

BOLD MOD Hogalar Coason Opponent, 7	ioo roarriament, erianae, r E	
TEAM STATISTICS		
SHOT STATISTICS	FSU	OPP
Goals-Shot attempts Shot pct Goals/Game	35-273	43-226
Shot pct		
Goals/Game	1.7	2.0
Shots/Game	13.0	10.8
Assists	23	32
GOAL BREAKDOWN		
Total Goals	35	43
Penalty Unassisted	1	1
Unassisted	11	20
Overtime	2	1
CORNER KICKS	129	98
PENALTIES		
Fouls	323	232
Yellow Cards	10	6
Red Cards	O	O

SEASON RECAPS

1999(9-10-1, 0-6-1) H 4-3-1 • A 5-6 • N 0-1 HEAD COACH PATRICK BAKER





	RANI	KS	A DELLA	1.100		1 2	W 3-
DATE	FSU	OPP		W/L/T	FSU	OPP	SITE
08/27		4	Florida	(L)	1	5	A
08/29	-	3-13	Miami	IN LILL	0	3	H
09/03		= 0	Mercer	W	4	1	H
09/07	900		South Florida	W	1	0	A
09/09			Stetson	W W	4	0	A
09/11	HIL	- 41	Florida International	W	3		A
09/17	4	2	North Carolina	ONE	0	9/1	A
09/19	7		Wake Forest	1	113	2	A
09/24	-	- 12	Clemson	LS	0	4	A
10/01		X.	Georgia	W	2	0	H
10/03		7	South Alabama	W	5	1	H
10/06	BY.		Jacksonville	W	4	1	A
10/10		-2	Wright State	W	3	0	H
10/15	-	8	Virginia				A
10/17		21	Texas A&M	VE-		2	A
10/22	-	3/1	NC State	T (2ot)	2	2	H
10/24	-	21	Duke	L	1	3	H
10/28		- 1	Auburn	W	4	0	A
10/31		-11	Maryland		0	1	H
11/04		3	North Carolina*		0	4	N

BOLD = ACC Regular Season Opponent; *ACC Tournament, Chapel Hill, NC

A STATE OF THE PARTY OF THE PAR		
TEAM STATISTICS		
SHOT STATISTICS	FSU	OPI
Goals-Shot attempts		39-264
Shot pct	.142	1.48
Goals-Shot attempts Shot pct Goals/Game	1.8	1.5
Shots/Game		13.
Assists	28	3!
GOAL BREAKDOWN		
Total Goals	36	39
Penalty	1	
Unassisted	7	
Overtime	η	AND THE RESERVE
CORNER KICKS	99	89
PENALTIES		
Fouls	204	179
Yellow Cards	9	
Red Cards	O	

2000 (14-8-2, 2-4-1) H 9-2 • A 5-4-1 • N 0-2-1 HEAD COACH PATRICK BAKER FINAL RANKING: NSCAA-14; SB-12





0	RAN	KS		Man a			SAM
DATE	FSU	OPP		W/L/T	FSU	OPP	SITE
08/25	y	10	Florida	S W	3	2	HELLE
08/27	4	A TOTAL	South Florida	W (2ot)	2		H
08/30		TAN A	Jacksonville	W	3		H
09/01	-		Missouri	A IN	1	2	A
09/03	-	4	Ohio State	THE CONTRACT OF THE CONTRACT O	i w	2	N
09/08	- 73	7	Texas A&M	W	4		H
09/10	7	5	Clemson		2 2 2	3	H
09/13	21	- 16	South Alabama	W	2	Marian On	Α
09/17	21	7	Duke	19 13		3	A
09/22	18	-	UCF	W	3		J/H
09/24	18		Florida International	W	4	1	H
09/29	21	- 140	Oregon State	W	2	I	N
10/01	21		Oregon	W W	nh 1	0	A
10/05	55	50	Wake Forest	W	2	0	H
10/14	19		NC State	T (2ot)	0	0	(A
10/17	23	2	North Carolina	W (2ot)	3	2	Н
10/20	23		Maryland		YAK O	2	A
10/25	17		Miami	W	3	1	А
10/28	17	16	Virginia		0	- 1	Н
11/02	16	55	Wake Forest*	T (2ot)	1	1	N
-		- 13				on pks, 5-4	
11/03	16	6	North Carolina*	L	0	3	N
11/08	50		Jacksonville#	W	4	1	H
11/12	50	11	Florida@	W	5	1	А
11/17	50	5	Clemson [^]	L	0	5	A

BOLD = ACC Regular Season Opponent; *ACC Tournament, Durham, NC; #NCAA Tournament, Tallahassee, FL; @NCAA Tournament, Gainesville, FL; ^NCAA Tournament, Clemson, SC

TEAM STATISTICS		
SHOT STATISTICS		
Goals-Shot attempts	45-336	31-345
Goals scored average	1.78	1.23
Shot pct		
Shots on goal-attempts	176-336	151-345
SOG pct	524	438
SOG pct Goals/Game	1.9	1.3
Shots/Game	14.0	14.4
Assists	49	24
GOAL BREAKDOWN		
Total Goals	45	31
Penalty	2	0
Unassisted	10	8
Overtime		
CORNER KICKS	123	91
PENALTY KICKS	2-5	0-0
OFFSIDES	57	17
PENALTIES		
Fouls	254	256
Yellow Cards	7	8
Red Cards	0	

(15-8-1, 4-3) 2002 H8-0 · A 5-5-0 · N 2-3-1 **HEAD COACH PATRICK BAKER** FINAL RANKING: NSCAA-20; SB-17; ST-18; SA-18



				E UNIVERBITY	at the same of the	SCHOOL SCHOOLS	AUSTRALIA SI	
					750		1	
	· OF	RAN	KS		1	JAN.	The same of	
	DATE		OPP	1- 30 5	W/L/T	FSU	OPP	SIT
	08/31	16		George Mason	W	3	2	
	09/02	16	38	Loyola College	W	5	ō	10
		13	5	Portland			3	1
	09/09	13	7	Santa Clara	9 1	1	4	7
	09/17	_	9	Clemson	w			1
	09/21	<u> </u>	_	Kansas	W	3 4	1	
	09/23			NC State	W (ot)	2	4 2 1 1 2 2 0	1100
		12	20	Florida		0	2	A
	09/30	12		Louisville	W	3	2	11/2
	10/02	20		South Florida	w	Ti '	0	TE.
	10/05	20	-	UCF	W	5	0	
	10/07	20	-	Duke	W (ot)	3	2	3
	10/12	16	1	North Carolina	THE R. P. LEWIS CO., LANSING, MICH.	1	4	315
	10/16	19	- 78	Florida International	W	4	I Iron	
	10/20	19	- 68	Wake Forest		2	1 4	
	10/25		-	Miami	W	3		
i	10/28		13	Virginia		2	3	
	11/02			Maryland	W	2	0	
	11/04			Jacksonville	W	5	1	
	11/08	19		Maryland*	W	7	2	
	11/09	19	14	Virginia*	T (4ot)	0	0	
					(a	dvanced on	pks, 3-2)	
	11/12	16	1	North Carolina*	L	0	4	
	11/16	16		Auburn [^]	W	1	0	
	11/10	10	10	01 ^		0	-	

BOLD = ACC Regular Season Opponent; *ACC Tournament, Winston-Salem, NC; ^NCAA

TEAM STATISTICS		TATE
SHOT STATISTICS		
Goals-Shot attempts	55-329	40-324
Goals scored average	2.20	1.60
Shot pct		123
Shots on goal-attempts	178-329	168-324
SOG pct	541	519
Shots/Game	13.7	13.5
Assists	58	43
GOAL BREAKDOWN		
Total Goals	55	40
Penalty	2	1
Unassisted		
Overtime	2	0
CORNER KICKS	150	100
PENALTY KICKS	2-3	1-3
OFFSIDES	67	11
PENALTIES		
Fouls	273	296
Yellow Cards	6	4
Red Cards		1

(13-7-3, 3-3-1)

H8-5-2 • A4-1-1 • N1-1-0 **HEAD COACH PATRICK BAKER** FINAL RANKING: NSCAA-19; SB-14




4	100	RAN	KS	NEW N	W. A.	N. Tak		at M
ĥ	DATE	FSU	OPP		W/L/T	FSU	OPP	SITE
	08/30	17		Oregon State	T (2ot)	0	0	HI
	09/01	17	-1	Oregon	W	2	1	71 H
	09/06	17	-	Missouri	T (2ot)	2 1 2	2	H
	09/08	17	1-1	LSU	ST A L	10 1	2	H
6)	09/11	- 0	-	Miami	W	2	1	A
	09/13	- 1	7 3	Virginia Tech	W	1	0	N N
	09/15		7 2	Charlotte	7 - 7L	3	4	N
	09/20		1	Clemson	W (ot)	4	3	H
	09/22	110	- 号	South Florida	W	3	2	H
1	09/27	25		Florida	W	2	1	H
	10/04	21	- 1	UCF	W	3	1	H
	10/08	19	7	Duke	T (2ot)	1	1	A
	10/12	19		Wake Forest	L (2ot)	2	3	H
	10/15	1	2	North Carolina			5	131-
ï	10/18	-	20	NC State	W	5	1	/ A
J	10/22	1-	-	Jacksonville	W	3	1	H
	10/25		22	Maryland	W	1	0	Α
	10/27			George Mason	W	3	1	Α
	11/02	15		Virginia	L	1	2	н
	11/07	19	16	Maryland*		2	4	Н
	11/15	55		Ole Miss#	W	5	0	Н
	11/17	55		Auburn#	W	2	1	H
	11/24	22	7	Connecticut@	L	0	1	Α

BOLD = ACC Regular Season Opponent; *ACC Tournament, Tallahassee, FL; #NCAA Tournament, Tallahassee, FL; @NCAA Tournament, Storrs, CT

TEAM STATISTICS		
SHOT STATISTICS		
Goals-Shot attempts	46-352	37-277
Goals scored average	1.92	1.55
Shot pct		
Shots on goal-attempts	178-352	143-277
SOG pct		516
Shots/Game	15.3	12.0
Assists	42	31
GOAL BREAKDOWN		
Total Goals	46	37
Penalty		
Unassisted	12	10
Overtime		
CORNER KICKS		
PENALTY KICKS		
OFFSIDES	43	10
PENALTIES		
Fouls	295	344
Yellow Cards		
Red Cards		

SEASON RECAPS

(17-8-1, 4-2-1) 2003 H8-2 · A6-4-1 · N3-2 **HEAD COACH PATRICK BAKER** FINAL RANKING: NSCAA-4; SB-5; ST-5; SA-6





	RANI	KS					721
DATE	FSU	OPP	1	W/L/T	FSU	OPP	SITE
	15	19	Southern Cal			2	Н
08/31	15	7	Penn State	1	ATA	2	H
09/05	15	21	Florida	L	0	2 2	A
09/07	15		Jacksonville	W	0 3		A A
09/12	-	- 11-	Kansas	Moh	3 11 1	3	A
09/14	7	-16	San Diego State	W	6	1	N
09/19	7/44	- /3	Miami	W	7	1	H
09/21		- Com	Ole Miss	W (ot)	2	1 1 1	H
09/26		-	Maryland	W	2 a 3 a 3		H
10/01	7		USF	W	3	0	A
10/04	1	5	Virginia	T (2	3	Α
10/07	2		UCF	W		0	A
	7	15	Duke	W_	3	0	
10/14		Vi	Clemson	W	1	0	A
10/18		13	Wake Forest	T (2ot)	0	0	A
10/24		- 2	NC State	W	1		Н
	18	- 6	Florida Atlantic	W	7	0	Н
	18	1	North Carolina	AL		1	A
	19	-	Wake Forest*	W	2	1	N
	19	25	Maryland*	W	1	0	N
	19	1	North Carolina*		2 5	3	N
	12		Dartmouth#	W		0	Н
11/16	12	- 40	Auburn#	W (2ot)	2	1	Н
	12	10	West Virginia [^]	W (2ot)	3	5	Α
	12	8	Florida@	W	2	1 2 1 2	Α
12/05	12	18	Connecticut%		0	5	N

BOLD = ACC Regular Season Opponent; *ACC Tournament, Cary, NC; #NCAA Tournament, Tallahassee, FL; ^NCAA Tournament, Morgantown, WV; @NCAA Tournament, Gainesville, FL; %College Cup, Cary, NC

	z, 2000.10g0 0ap, 0a. 3, 110		
	EAM STATISTICS		
5	SHOT STATISTICS	FSU	OPP
	Goals-Shot attempts	60-446	28-294
	Goals scored average	2.25	1.05
	Shot pctShots on goal-Atts	135	
	Shots on goal-Atts	194-446	121-294
	SOG pct		412
	Shots/Game	17.2	11.3
	Assists	62	26
(GOAL BREAKDOWN		
	Total Goals	60	28
	Penalty	1	
	Unassisted		
	Overtime		
C	CORNER KICKS	149	107
	PENALTY KICKS		
	OFFSIDES	67	22
F	PENALTIES		
	Fouls		
	Yellow cards		
	Red cards	O	O

(12-5-3, 5-3-1)2004 ... H 10-4 • A 2-1-1 • N 0-0-2 **HEAD COACH PATRICK BAKER** FINAL RANKING: NSCAA-24; SB-18; SA-24





	RAN	KS	STATE OF	KA !			N
DATE	FSU	OPP		W/L/T	FSU	OPP	SITE
08/27	7	-1	Arizona State	5 W	3	2	H
08/29	7	A TOP	Southern Cal	W	2	1.	H
09/03	7	TANK.	Georgia	W	1	0	H
09/10	6	11	Florida		1	2	H
09/12	6		Stetson	W (ot)	1	0	H
09/14	18	" dila	Jacksonville	W	5	(C)	Н
09/17	18	10	Clemson	W	2		TO THE
09/19	18	- 6	Florida International	W	1	100	H
09/24	12	4	Virginia		0	THE I	THE
10/01	14	55	Duke	Late Late		2	A
10/05	17	- Alter	USF	W	2	0	H
10/08	17	100	Wake Forest	W			
10/10	17		Virginia Tech	W		0	HB
10/13	14		Maryland	T (2ot)	111	1	A
10/17	14		NC State	W	3	2	A
10/19	14		Miami	W	l l	0	Α
10/22	14	2	North Carolina	1 1	S/ KO	4_	H
10/28	16		UCF	AL.	2	3	Н
11/03	20		Clemson*	T (2ot)	2	2	N
				(los	st on pks, 4	-3)	
11/12	24	25	Boston College@	T (2ot)	0	0	N
Digital Control				(lo	st on pks, 3	l-1)	

BOLD = ACC Regular Season Opponent; *ACC Tournament, Cary, NC; @NCAA Tournament,

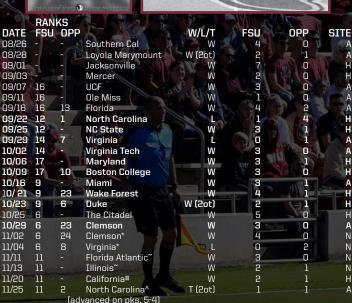
TEAM STATISTICS		
SHOT STATISTICS		
Goals-Shot attempts	29-274	21-219
Goals scored average	1.40	1.02
Shot pct		
Shots on goal-Attempts		
SOG pct		
Shots/Game	13.7	10.9
Assists	32	18
GOAL BREAKDOWN		
Total Goals		
Penalty	1	0
Unassisted	6	6
Overtime	1	0
CORNER KICKS	129	73
Goals off corners		
PENALTY KICKS	1-1	0-0
OFFSIDES	61	13
PENALTIES		
Fouls	154	227
Yellow cards		
Red cards	O	1

H 9-1-0 • A 8-1-1 • N 3-2-0 **HEAD COACH MARK KRIKORIAN** FINAL RANKING: NSCAA-4; ST-4; SB-5; SA-7



4 UCLA%





BOLD = ACC Regular Season Opponent; *ACC Tournament, Cary, NC; ~NCAA Tournament, Gainesville, FL; #NCAA Tournament, Tallahassee, FL; ^NCAA Tournament, Chapel Hill, NC;

TEAM STATISTICS		
SHOT STATISTICS	FSU	OPF
Goals-Shot attempts	65-407	22-225
Goals scored average	2.54	0.86
Shot pct	160	
Shots on goal-Attempts	179-407	109-225
SOG pct		
Shots/Game	16.3	9.0
Assists	58	1
GOAL BREAKDOWN		
Total Goals	65	22
Penalty	1	í
Unassisted	15	
Overtime		
CORNER KICKS		
Goals off corners	5	
PENALTY KICKS	1-1	2-8
OFFSIDES	86	34
PENALTIES		
Yellow cards	8	1
Red cards	O	(

(20-4-1, 8-2-0) 2006

H 11-0-2 • A 5-2-1 • N 2-2-1 **HEAD COACH MARK KRIKORIAN**

FINAL RANKING: NSCAA-4; ST-5; SB-4; SA-7





(18-4-4, 5-2-3)

B)		RAN		7 301	A TOP	1	A SA	L VIL
1	DATE	FSU	OPP		W/L/T	FSU	OPP N	SITE
	08/27	6	1	Portland	W	2	1	· H
	09/01	6	.72	Arizona State	W (ot)		0	A A
	09/03	6	-	Loyola (MD)	AW W	3	1	AND N
	09/08	2	1-1	Florida	W X	10	0 8	H
	09/13	2	-	UCF	W	2	0	H
H	09/17	5	13	Florida Atlantic	W	2	1	A
3	09/21	2	4	North Carolina	Y F /L	1	2	A
3	09/24	2	T WE	NC State	W	2	0	A
1,0	09/28	4	14	Virginia	T (2ot)	O	0	H
	10/01	4	1 3	Virginia Tech	W	2	1	H
	10/05	5	- 1	Maryland	W		0	A
	10/08	5	-	Boston College	T (2ot)	0		A
	10/11	6		Stetson	W	2	11/1/1	THE RESERVE
	10/15	6	- 4	Miami	W		0	-
Ľ.	10/19	5	18	Wake Forest	W	3	2	Α
	10/22	5	-	Duke		1	3	Α
	10/24	7		Jacksonville	W	3	0	Н
	10/27	7		Clemson	T (2ot)	0	0	Н
	11/01	6		Duke [^]	W	2	0	N
	11/03	6	18	Wake Forest [^]	T (2ot)	0	0	N
						anced on p	pks, 4-2)	
	11/05	6	1	North Carolina^	L (ot)	1	2	N
	11/10	5		Jacksonville*	W	6	0	Н
	11/12	5	24	California*	W	3	1	H
	11/19	5	15	Illinois*	W	1	0	Н
	11/24	5	21	Clemson*	W	2	1	Н
	12/01	5	1	Notre Dame%		1	2	N

BOLD = ACC Regular Season; ^ACC Tournament, Cary, NC; *NCAA Tournament, Tallahassee, FL; % College Cup, Cary, NC

SHOT STATISTICS	FSU	OPF
Goals-Shot attempts	44-468	18-274
Goals scored average	1.63	U B.
Shot pctShots on goal-Attempts	094	
Shots on goal-Attempts	175-468	113-274
SOG pctShots/Game	374	418
Shots/Game	18.0	10.
Assists	40	1!
GOAL BREAKDOWN		
Total Goals	44	18
Penalty	1	(
Unassisted	11	
Overtime	1	
CORNER KICKS Goals off corners	115	8
Goals off corners	O	(
PENALTY KICKS		
DFFSIDES	85	1!
PENALTIES		
Yellow cards	20	19
Red cards	O	

SEASON RECAPS

(18-6-3, 6-2-2) H 12-1-0 • A 2-3-3 • N 4-2-0 **HEAD COACH MARK KRIKORIAN** FINAL RANKING: NSCAA - 2; ST - 2; SB - 3; SA - 14





A TO	161	RANI		THE VALUE OF	10	A MAR	33 V 30	120
	ATE	FSU	OPP	7 7 7 1	W/L/T	FSU	OPP	SITE
	3/01	6	4	Portland	L (ot)		2	A
	3/03	6	- 4	Cal State Northridge#	W	6		N
	3/07	9	A	Francis Marion	W	10	0	DE - HE
	9/09	9	14	Florida	A Tarible	1 141	2	A
	3/12	13		Troy	W	8	3 - 110,0	H
	9/15	13	1	Auburn	W	3	0	Ha
	9/18	11		North Florida	W	7	0	H
	3/22	11	- from	UCF	T (2ot)	3	3	A
	3/27	14	7	North Carolina	L (ot)		2	H
	3/30	14		NC State	W	4	1	H
	0/04	17	4	Virginia	T (2ot)	1	1	A
	0/07	17		Virginia Tech	W		0	A
)/11	15		Maryland	7W	2	0	23 H
	0/14	15	7	Boston College	W		0	H
)/21	12	S. E.	Miami	W	4	1	H
)/25	10	55	Wake Forest	PAR L	5	3	A
)/27	10	- 6	Duke 📆	T (2ot)	1	1	A
	/01	15	- 1	Clemson	W	2	0	A
	/07	14	17	Boston College [^]	W	1	0	N
	/09	14	18	Wake Forest^	W	5	5	N
	/11	14	4	North Carolina [^]	L	0	1	N
	/16	14		Kennesaw State*	W	3	0	Н
	/18	14	- 40	LSU*	W	4	0	Н
	/23	14	10	Texas*	W	4	0	Н
	/30	14		Connecticut*	W (2ot)	3	2	Н
	/07	14	-	Notre Dame%	W	3	5	N
12	!/09	14		Southern Cal%		0	5	N

at Portland, OR; BOLD = ACC Regular Season; ^ACC Tournament, Lake Buena Vista, FL;

TEAM STATISTICS		
SHOT STATISTICS		
Goals-Shot attempts	81-440	26-308
Goals scored average	2.90	0.93
Shot pct	184	
Shots on goal-Attempts	202-440	121-308
SOG pct	459	393
Shots/Game	16.3	11.4
Assists		
GOAL BREAKDOWN		
Total Goals	81	26
Penalty	2	0
Unassisted	20	10
Overtime	1	2
CORNER KICKS	148	110
Goals off corners		
PENALTY KICKS	2-2	0-0
OFFSIDES		
PENALTIES		
Yellow cards	4	10
Red cards	2	0

(17-3-3, 8-1-1) 2008. H 8-2-0 • A 7-1-1 • N 2-0-2 **HEAD COACH MARK KRIKORIAN** FINAL RANKING: NSCAA - 6; ST - 6; SB - 6; SA - 6





1	RAN	KS	ALS THE WAY THE FOLK	200	51111		
DATE	FSU	OPP		W/L/T	FSU	OPP	SITE
08/25	4-	9	UCF	W	5	0	H
08/29	5	12	Penn State	W	4	1	A
08/31	5	TAL	Connecticut#	W	3	0	N
09/05	4		Florida International	W	5	0	H
09/07	4	23	Florida	C	- M 0	1	H
09/12	4	P Hala	Auburn	W	3		A
09/14	4		South Carolina~	T (2ot)	3	3	N.
09/21	9	- 1	Florida Gulf Coast	W	4		H
09/25	8	13	Virginia	N	0	1 1 1	H
09/28	8	-	Virginia Tech	W	3		J/H
10/02		100	Maryland	W (ot)	1	0	A
10/05	11	14	Boston College	W			A
10/12	9	-	Miami Miami	W	2	0	A
10/16	8	16	Wake Forest	W	5		H
10/19	8	9	Duke	W	5	2	H
10/23	6		Clemson	W	4		H
10/30	6	2	North Carolina	T (2ot)	2	_ 2	Α
11/02	6		NC State	W	5	5	Α
11/05	5		Virginia Tech^	T (2ot)	0	0	N
		(los	t on pks, 4-2)				
11/14	6		Mississippi Valley State*	W	7	0	N
11/16	6		Auburn*	W	1	0	Α
11/22	6	10	Boston College**	W	1	0	Н
11/28	6	1 -	Notre Dame%	L	0	2	Α

at State College, PA; ~ at Auburn, AL; BOLD = ACC Regular Season; ^ACC Tournament, Cary, NC; *NCAA Tournament, Auburn, Ala.; **NCAA Tournament, Tallahassee, FL; %NCAA Tournament, South Bend, IN

TEAM STATISTICS		
SHOT STATISTICS	FSU	OPP
Goals-Shot attempts Goals scored average Shot pct	64-471	15-230
Goals scored average	2.78	0.65
Shot pct	136	
Shots on goal-Attempts	228-471	96-230
SOG pct	484	417
Shots/Game	20.5	10.0
Assists	66	12
GOAL BREAKDOWN		
Total Goals	64	15
Penalty Unassisted	3	1
Unassisted	9	3
Overtime		
CORNER KICKS	150	83
Goals off corners	5	3
PENALTY KICKS	3-4	1-1
OFFSIDES	74	11
PENALTIES		
Yellow cards	9	23
Red cards	П	n

111

H 13-1-0 • A 4-3-1 • N 2-1-0 **HEAD COACH MARK KRIKORIAN** FINAL RANKING: NSCAA - 6; ST - 6; SA - 6



. OB	RAN	KS	The state of the s		AL WE	1	
DATE		OPP	1500	W/L/T	FSU	OPP	SITE
08/21	6	- 1	Jacksonville	W	7	0	H
08/28	5	- 65	South Alabama	W	8	0	H
08/30	5		Stetson	W	3	0	A
09/04	5	13	Penn State	W	2		W H
09/06	5		Washington State	W	4		H
09/10	4		UCF	L (2ot)	0	1	A A
09/13	4		UAB	W	8	0	W. A.H
09/18	5	7	Florida	W (ot)	1	0	A
09/24	5	18	Maryland	W	2	1 2	A. A.
09/27	5	6	Boston College	w	3	2	H
10/04	5	-	Miami	W	4		H
10/08	5	11	Wake Forest		0 3	3	Α
10/11	5	4	Duke	T (2ot)	0	0	Α
10/15	9		Clemson	W	5	I Book	A
10/22	7	2	North Carolina	W (2ot)	3	l 2	
10/25	7 /	-	NC State	W	2		
10/30	4	_	Virginia		0	The same	А
11/01	4	17	Virginia Tech	W	2	1	Α
11/04	6		Duke^	W	2	0	N
11/06	6	19	Virginia Tech [^]	W	2	0	N
11/08	6	5	North Carolina^		0	3	N
11/13	6		Southeastern Louisi	ana* W	4	1	Н
11/15	6		California*	W	3	0	H
11/20	6	22	Texas A&M*	W (2ot)	2	111	Н
11/27	6	5	Notre Dame*	MANAGEMENT OF THE PARTY OF THE	0	2	Н

ISTICS		
TISTICS	FSU	OPP
Goals-Shot attempts	67-425	22-233
Goals scored average	2.68	0.88
Shot pct	158	
Shots on goal-Attempts	210-425	85-233
SOG pct	494	365
Shots/Game	17.0	9.3
Assists	70	19
AKDOWN		
Total Goals	67	22
Penalty	1	1
Unassisted	10	8
Overtime	3	1
(ICKS	175	89
Goals off corners	5	1
KICKS	1-1	1-1
	54	25
S		
Yellow cards	4	12
	TISTICS	TISTICS

. (19-5-1, 7-2-1) 2010 ..

H 10-1-1 • A 5-4-0 • N 1-1-0 HEAD COACH MARK KRIKORIAN FINAL RANKING: NSCAA - 7; ST - 8; SA - 15





(16-6-1, 7-2-1)

13 1 1/12	RANI	KS	7 7	De The		To Day	
DATE	FSU	OPP		W/L/T	FSU	OPP	SITE
08/20	6	21	Washington State#	W	1	0	A
08/22	6		Gonzaga#	W	2	0	71 N
08/29	6		Stetson	A W	6	0 0	A H
09/03	5	1 - 1	Auburn	L (2ot)	2	3	A
09/05	5	-	Mercer	W	3		A
09/10	5	7	Florida	L (ot)	1	2	H
09/12	5	7 2	UCF	W	3	1	H
09/19	14	1	Arkansas	W (ot)	1	0	H
09/26	13		Miami	W	2	-0	A
09/30	14	53	Wake Forest	W (ot)	1	0	H
10/03	14	19	Duke	W	3	1	H
10/07	12		Clemson	W	3		H
10/14	10	3	North Carolina	Sept 1	0	11/1/	A
10/17	10	-0.0	NC State	W	4		Α.
10/21	10	8	Virginia	T (2ot)	0	0	/ H
10/24	10	-	Virginia Tech	W	5	0	Н
10/28	9	5	Maryland	L C	1	2	Α
10/31	9	14	Boston College	W	1	0	Α
11/03	9	21	Wake Forest^	L	1	3	N
11/12			Middle Tennessee St		3	0	Н
11/14	-		South Florida*	W	5	1	Н
11/20	11	12	Marquette*	W	3	0	H
11/26	11	1	Stanford%		0	5	Α

at Pullman, WA; BOLD = ACC Regular Season; ^ACC Tournament, Cary, NC; *NCAA Tournament, Tallahassee, FL; %NCAA Tournament, Palo Alto, California

TEAM STATISTICS		
SHOT STATISTICS	FSU	OPP
Goals-Shot attempts	45-300	20-220
Goals scored average	1.96	0.87
Shot pct	150	
Shots on goal-Attempts	147-300	117-220
SOG pct	490	532
Shots/Game	13.0	9.6
Assists	40	19
GOAL BREAKDOWN		
Total Goals	45	20
Penalty	4	O
Unassisted	10	3
Overtime	5	2
CORNER KICKSGoals off corners	109	80
Goals off corners	3	0
PENALTY KICKS	4-4	0-1
OFFSIDES	33	19
PENALTIES		
Yellow cards	6	18
Red cards	0	0

SEASON RECAPS

(18-7-1, 5-5-0) H 9-2-0 • A 6-4-0 • N 3-1-1 **HEAD COACH MARK KRIKORIAN** FINAL RANKING: NSCAA - 3; SA - 6; ST - 7





123	•						Section 1
DATI	RAN E FSU		1) 1,3/6	W/L/T	FSU	OPP	SITE
08/19		19	Oregon State	W/L/I	130	UFF	A
08/2		7	Portland		T offilm	2	A
08/2			New Mexico	w	一一	6	A FI
08/2			North Florida	W	1 1 5 3	0	
09/0		11	Marquette	W-	Q		H
09/0		1	UAB	W	4		A
09/0		9	Florida	W		2	A
09/11		a from	Mercer	W	3 4		H
09/1		13	Wake Forest		No In	2	A
09/1		5	Duke		i	0 2 2	A
09/2	ARCH LINE	1	Clemson	W	6		A
09/2		9	North Carolina	10	0	5 5 0	V H
10/0	2 10		NC State	7W	2	0	St. Contract
10/0		8	Virginia	L (ot)	3	4	A
10/13	3 11	10	Maryland		0	3	Н
10/16		9	Boston College	W	1		H
10/23	3 15		Miami	W	4	2	H
10/27		25	Virginia Tech	W	2	0	A
10/30	12	8	North Carolina [^]	W (2ot)	1	0	Α
11/04	9	5	Virginia^^	W	2	1	N
11/08	3 14	9	Wake Forest^^	T (2ot)	(- 10 kg	1	N
				(v	von ACC tit	le on pks 3-1	[]
11/11	6		Samford**	W	2	0	Н
11/18			Portland***	W	3	1	N
11/20			Louisville***	W	2	0	N
11/25		8	Virginia**	W	3	0	Н
12/08	9	1	Stanford%	L	0	3	N


BOLD = ACC Regular Season; ^ACC Tournament - First Round; ^^ACC Tournament, Cary, NC; **NCAA Tournament, Tallahassee, FL; ***NCAA Tournament, Memphis, TN; %College Cup,

TEAM STATISTICS		
SHOT STATISTICS	FSU	OPP
Goals-Shot attempts Goals scored average	2.12	1.08
Shot pct	147	111
Shots on goal-Attempts	174-373	109-253
SOG pct	466	
SOG pctShots/Game	14.3	9.7
Assists	62	24
GOAL BREAKDOWN		
Total Goals		
Penalty	1	3
Unassisted	8	11
Overtime		
CORNER KICKS	128	93
Goals off corners	2	2
PENALTY KICKS		
OFFSIDES	48	24
PENALTIES		
Yellow cards		
Red cards		0

* denotes ACC Champions

(20-4-0, 8-2-0) 2012 .. H 14-0 • A 6-2 • N 0-2 **HEAD COACH MARK KRIKORIAN** FINAL RANKING: NSCAA - 4; SA - 4; ST - 6





RAN	(S		in a		LI S	N
FSU	OPP	V	V/L/T	FSU	OPP	SITE
4	-1	Minnesota	W	3	2	A
3	9	UCF	W		0.1	Α
3	TAN.	Florida	W	1	0	H
3		College of Charleston	W	4	0	H
1		Cal State Fullerton	W	2	1	H
1	- 100	Arkansas	W	110	Ten O	A
I	2			1	0	H
1	14	Wake Forest	W	1	O.	H
1	- 12	Jackson State	W	5	0	H
1	13	North Carolina	W			A
1	-	NC State	W	2	0	A
110	-140	Clemson	W	7		H
133	19	Virginia Tech	W		0	H
33	13	VirginiaV	N (ot)	I I		H
1	24	Boston College		2	3	A
1	7	Maryland	W	Service Land	0	Α
3		Miami	L	3/4/20	- Jan	A
3	21	Boston College^	W	4	0	Н
5	7	Virginia^^	L	2	4	N
7		Miss. Valley State*	W	6	0	Н
7		Texas Tech*W	(2ot)	3	2	Н
7	15	Texas A&M*	W	4	0	H
7		Notre Dame*	W	1	0	Н
7		Penn State%	L (ot)	1	2	N
	FSU 4 3 3 1 1 1 1 1 1 1 1 1 1 1 1 1 1 1 1 1	4 - 3 9 3 - 1 - 1 - 1 14 1 13 1 - 1 13 1 24 1 7 3 21 5 7 7 7 - 7 - 7	FSU OPP	FSU OPP W/L/T 4 - Minnesota W 3 9 UCF W 3 - Florida W 3 - College of Charleston W 1 - Cal State Fullerton W 1 - Arkansas W 1 2 Duke W 1 1 Wake Forest W 1 1 Jackson State W 1 2 North Carolina W 1 - NC State W 1 - NC State W 1 - Clemson W 1 - Virginia Tech W 1 24 Boston College L 1 7 Maryland W 3 - Mias W 5 7 Virginia** L 7 - Miss. Valley State* W	FSU OPP W/L/T FSU 4 - Minnesota W 3 3 9 UCF W 1 3 - Florida W 1 3 - College of Charleston W 4 1 - Cal State Fullerton W 2 1 - Arkansas W 1 1 2 Duke W 1 1 1 Wake Forest W 1 1 1 Jackson State W 5 1 13 North Carolina W 1 1 - NC State W 2 1 - Vicginia W 2 1 - Virginia Tech W 1 1 12 Virginia W (ot) 1 1 24 Boston College L 2 1 7 Maryland W 4 3 - Miami L 0 3 - Boston College W 4 5	FSU OPP W/L/T FSU OPP 4 - Minnesota W 3 2 3 9 UCF W 1 0 3 - Florida W 1 0 3 - College of Charleston W 4 0 1 - Cal State Fullerton W 4 0 1 - Cal State Fullerton W 2 1 1 - Cal State Fullerton W 2 1 1 - Cal State Fullerton W 2 1 1 - Cal State Fullerton W 1 0 1 2 Duke W 1 0 1 2 Duke W 1 0 1 14 Wake Forest W 1 0 1 14 Wake Forest W 1 0 1

BOLD = ACC Regular Season; ^ACC Tournament - First Round; ^^ACC Tournament, Cary, NC; *NCAA Tournament, Tallahassee, FL; %College Cup, San Diego, CA

TEAM STATISTICS		
SHOT STATISTICS	FSU	OPP
Goals-Shot attempts	55-394	15-197
Goals scored average	2.29	0.62
Shot pct	140	076
Shots on goal-Attempts	168-394	93-197
SOG not	426	472
Shots/Game	16.4	8.2
Assists	63	13
GOAL BREAKDOWN		
Total Goals	55	15
Penalty	1	0
Unassisted	6	3
Overtime	2	1
CORNER KICKS	139	78
Goals off corners	4	0
PENALTY KICKS	1-1	0-0
OFFSIDES	42	64
PENALTIES		
Yellow cards	5	4
Red cards	O	0

.(14-4-4, 6-2-2)

SEASON RECAPS

(23-2-3, 10-1-2) 2014*~..... 2013* .. H 16-0-1 • A 4-1-2 • N 3-1-0 **HEAD COACH MARK KRIKORIAN** FINAL RANKING: NSCAA - 2; SA - 1; ST - 2







	P	RAN	KS	THE SET	1 1	NVI TE	T	
	DATE	FSU	OPP	1 10 3	W/L/T	FSU	OPP	SITE
	08/23	3	- 1	Oregon State		i	O	H
	08/25	3	-60	Auburn		4	1	H
	08/30	3	8	Florida	W	3	0	Α
	09/01	3	17	UCF	W (ot)			1 3
	09/06	2		Oklahoma State	T (2ot)	1	1	H
	09/08	2		Oklahoma	W	1	0	H
	09/12	4	7	Wake Forest	T (2ot)	0	0	A
	09/15	4	15	Duke	W	2		A
	09/18	3	5	North Carolina	W	11		H
	09/22	3	-	NC State	W		0	H
	09/26	3	-	Miami	W	4		H
	09/29	3	-\	Clemson	T (2ot)	1 31	910	Α
	10/03	5	4	Boston College		4	3	H
	10/10	3		Syracuse	W (ot)	2		A
	10/13	3	-	Pittsburgh	W	4	0 2	
ė	10/20	3		Maryland	W	2		/ H
ă	10/24	3	4	Virginia Tech	W	2	E/G	Α
	10/27	3	1	Virginia	L (ot)	0	1	Α
	10/31	3	19	Notre Dame	W (2ot)	2	1	H
	11/03	3		Duke^		2	0	H
	11/08	3	4	North Carolina^^		2	1	N
	11/10	3	6	Virginia Tech^^		1	0	N
	11/15	3		South Alabama**	W	5	0	H
	11/21	3	22	Ole Miss**		3	1	Н
ě	11/23	3	-	Colorado**		4	0	Н
	11/29	3		Boston College**	W	4	0	Н
	12/06	3	4	Virginia Tech%		3	2	N
	12/08	3		UCLA%	L (ot)	0	1	N


BOLD = ACC Regular Season; ^ACC Tournament - First Round; ^^ACC Tournament, Cary, NC; **NCAA Tournament, Tallahassee, FL; %College Cup, Cary, NC

TEAM STATISTICS		
SHOT STATISTICS	FSU	OPP
Goals-Shot attempts. Goals scored average Shot pct	59-418	16-199
Goals scored average	2.11	0.57
Shot pct	141	080
Shots on goal-Attempts	174-418	91-199
SOG pct	416	
SOG pct	14.9	7.1
Assists	59	15
GOAL BREAKDOWN		
Total Goals	59	16
Penalty	5	0
Unassisted	16	5
Overtime		
CORNER KICKS	142	80
Goals off corners	2	0
PENALTY KICKS		
OFFSIDES	45	52
PENALTIES		
Yellow cards		
Red cards		0

* denotes ACC Champions

(24-1-1, 9-0-1)

H 13-1-0 • A 7-0-1 • N 4-0-0 HEAD COACH MARK KRIKORIAN FINAL RANKING: NSCAA - 1; SA - 2; TDS - 1





ŧ.		RANI	KS	7 30	A TOP		6,00	
	DATE	FSU	OPP		W/L/T	FSU	OPP	SITE
	08/22	2	11	Portland	W/W/	1	0	H
	08/24	2	1	Minnesota	W	4	1	71. H
	08/29	2		Oklahoma State		2	1	A
	08/31	2		Oklahoma	W	10	0 3	A
k	09/05	2	6	Florida		I	2	H
	09/08	2	-	St. John's	W	4	0	H
	09/14	5	× 2	Stetson	W	7	0	H
	09/18	5	1	Connecticut		3	2	A-
	09/21	5	- 1	Boston College		2	-0	Α
	09/25	5	- 3	Louisville	W	6		H
	09/28	5	3	Virginia	W	101		H
	10/04	2	- 0	Miami		3		A
	10/09	2	- 1	Syracuse		2	THE O	H
	10/12	2 >	9	Virginia Tech		2		
ï	10/18	2		Pittsburgh	W	3	0	A
L	10/23	2	6	North Carolina	T (2ot)	1	1	Α
	10/26	2		NC State		4	0	Α
	10/31	2		Duke		2	0	Н
	11/07	2	10	Notre Dame^^	W	3	There 1	N
	11/09	2	4	Virginia^^		1	0	N
	11/14	2		South Alabama**		5	0	Н
	11/21	2		Northeastern**	W	3	0	Н
	11/23	2	21	UCF**		1	0	H
	11/28	2	18	South Carolina**		5	0	Н
	12/05	2	3	Stanford%	W	5	0	N
	12/07	2	4	Virginia%	W	1	0	N

BOLD = ACC Regular Season; ^^ACC Tournament, Greensboro, NC; **NCAA Tournament,

TEAM STATISTICS		
SHOT STATISTICS	FSU	OPP
Goals-Shot attempts	70-487	9-147
Goals scored average	2.69	0.35
Shot not	144	061
Shots on goal-Attempts	229-487	55-147
SOG pct	470	374
Shots/Game	18.7	5.7
Assists	90	10
GOAL BREAKDOWN		
Total Goals	70	9
Penalty	2	O
Unassisted	7	1
Overtime	1	O
CORNER KICKS	169	73
Goals off corners	4	1
PENALTY KICKS	2-5	0-1
OFFSIDES	34	33
PENALTIES		
Yellow cards	7	17
Red cards	O	0

* denotes ACC Champions; ~ denotes National Champions

SUC SEASON RECAPS 2015*

H 12-0-1 • A 4-2-2 • N 2-1-1 **HEAD COACH MARK KRIKORIAN** FINAL RANKING: NSCAA - 3; SA - 3; TDS - 3





DATE	RANI ESII	OPP	W/L/T	FSU	OPP	SITE
18/21	i		New MexicoW	3	1852 IV	A
18/23	1	4 4	Southern CaliforniaW	A SWILL	00	N N
18/28	1	3	Southeastern LouisianaW	3	n	
18/30	Just .	14	FloridaL	2	3	A
19/04	5	3	Texas A&MW	3		H
9/10	3	A.	UCFW	4	0	H
19/13	3		Grand CanyonW	3	0	3 3 H
9/17	2	- from	UNC GreensboroW	6	0	A
19/20	2	22	DukeT (2ot)	0	1 -0	A
19/24	3	7	ClemsonW	3		Y A
19/27	3	16	Notre DameW			A
0/03	2		Pitt W	6	0	H
0/08	2		NC StateW	4	0	20
0/11	2	N RE	North CarolinaW	1	0	H
0/17	1	200	LouisvilleW	3	1	Α
0/22	1	7	Virginia TechT (2ot)	0		A
0/25	1	2	VirginiaL	0 7	1	A
1/01	3	- 5	Boston CollegeT (2ot)	2	2	H
1/06	4	8	North Carolina^^W	2	1	N
1/08	4	1	Virginia^^T (2ot - FSU 7-6 on PKs)	2	2	N
1/13	2		Evansville**W	3	0	Н
1/20	2		South Alabama**W	5	0	Н
1/22	2	19	Auburn**W	2	0	Н
1/27	2	21	Texas A&M**W	5	0	Н
2/04	2	20	Duke%	0	2	N

TEAM STATISTIC	S		
SHOT STATIST		FSU	OPP
Goals	-Shot attemptsscored average	64-455	15-198
Goals	scored average	2.56	0.60
Shot i	nct	141	
Shots	on goal-Attempts	199-455	66-198
SOG p	ct /Game	437	333
Shots	/Game	18.2	7.9
Assist	S	69	7
GOAL BREAKDO			
Total	Goals	64	15
Penal	tv	4	3
Unass	sisted	15	10
Overt	me	O	O
CORNER KICKS		157	70
Goals	off corners	4	
PENALTY KICKS		4-7	3-5
OFFSIDES		50	39
PENALTIES			
	/ cards		
	ards		

* denotes ACC Champions

KEY: NSCAA = National Soccer Coaches Association of America; ST = Soccer Times; SA = Soccer America; TDS = TopDrawerSoccer

(18-3-4, 6-1-3) 2016*... H8-0-1 · A5-3-2 · N1-1-1 **HEAD COACH MARK KRIKORIAN** FINAL RANKING: NSCAA - 14; TDS - 19





	RANI	(S					
DATE	FSU	OPP		W/L/T	FSU	OPP	SITE
08/19	1-	8	Texas A&M	W	1	0	A
08/25	1	A COLOR	Vanderbilt	W	3	0.1	Α
08/28	1	TANK.	Middle Tennessee	W	3	0	A
09/05	1 200		South Alabama	L	0	1	A
09/08	1	17	UConn	W	3	0	H
09/11	1	- 100	Troy	W (ot)	110	0 100	H
09/15	3	-	Mercer	W	2	0	H
09/18	3	- 6	Miami	W	1	O.	H
09/22	3	- 12	Wake Forest	W	3	0	H
09/25	3	2	Virginia	T (ot)	1	1	H
10/01	2	-	Pitt		2	0	A
10/06	2	-140	Boston College			2	A
10/09	2	-	Syracuse NC State	Т		1	A
10/15	9	_					Α
10/20	9	4	Duke	W (ot)	1	0	— Н
10/23	9		Louisville	W	1		H
10/27	8	16	North Carolina				A
10/30	8	6	Duke^	T (2ot)	1	1	Α
			(FSU 3-2 on PKs)				
11/04	13	9	Clemson^^		1	0	N
11/6	13	10	North Carolina^^	T (20t)	0	0	N
			(FSU 4-3 on PKs)				
11/12	10		Samford*	W	4	0	Н
11/18	10	23	Utah**	L	1	2	N

BOLD = ACC Regular Season; ^ACC Tournament, Durham, NC; ^^ACC Tournament, Cary, NC; **NCAA Tournament, Tallahassee, FL; **NCAA Tournament, Tallahassee, FL; **NCAA Tournament, Los Angeles, CA

TEAM STATISTICS		
SHOT STATISTICS	FSU	OPP
Goals-Shot attempts	32-320	9-165
Goals scored average	1.45	0.41
Shot pct	100	055
Shots on goal-Attempts	147-320	69-165
SOG pct	459	418
SOG pctShots/Game	14.5	7.5
Assists	38	7
GOAL BREAKDOWN		
Total Goals	32	9
Penalty	O	
Unassisted	4	4
Overtime	2	0
CORNER KICKS	128	61
PENALTY KICKS	0-0	0-1
PENALTIES		
Yellow cards	6	10
Red cards		0

* denotes ACC Champions

2017. H 7-2-0 • A 5-4-1 • N 1-1-0

HEAD COACH MARK KRIKORIAN

FINAL RANKING: UNITED SOCCER COACHES - 15; TDS - 24





3.00			T.
# 13 13 13 13 13 13 13 13 13 13 13 13 13	7 3 3 3 3 3 3 3	115113 115113	
		424	
W/L/T boroW	FSU 3	OPP 0	SIT

	A COPY	RAN	KS		N. STORY	SW' R	W.	
	DATE	FSU	OPP	1 100	W/L/T	FSU	OPP	SITE
	08/18	15	- 1	UNC Greensboro	W	3	0	1
	08/20	15	- 60	South Alabama	W	2	1	
	08/24	6		Samford		4	2	1
	08/27	6	10	Alabama		0		M F
	09/03	15		KentuckyTroy	W	4	0	
	09/13	16		Troy	W	4	1	F
	09/17	16	10	North Carolina	L	0	7 1	4
	09/21	23	+ /4	Louisville		2	1	
	09/24	23		Virginia Tech	W	2		
	09/29	21		NC State	W	1	0	
	10/05	16	-	Boston College	W	3		
	10/08	16	4	Duke	L	1317 D	2	
	10/12	16	10	Florida	W	2	0	1
	10/15	16	22	Wake Forest	L		211	S F
	10/19	18		Notre Dame	L	3	4	
d	10/22	18		Pitt		2	(5)	
į	10/26	23	-	Clemson	T (2ot)	2	2	, F
	10/29	23	4	North Carolina^^	L	1	2	1
	11/10			Ole Miss*		5	0	H
	11/17			Arizona**		2	0	1
	11/19			Stanford**	L	0		

BOLD = ACC Regular Season; ^^ACC Tournament, Cary, NC; *NCAA Tournament, Tallahassee, FL; **NCAA Tournament, Palo Alto, CA

TEAM STATISTICS		
SHOT STATISTICS	FSU	OPP
Goals-Shot attempts	43-297	21-194
Goals stored average	2.05	1.00
Shot pct	145	108
anots on qual-Attempts	139-297	80-194
SOG pct. Shots/Game Assists	468	443
Shots/Game	14.1	9.2
Assists	39	17
GOAL BREAKDOWN		
Total Goals	43	21
Penalty	5	
Unassisted Overtime	8	6
Overtime		0
CORNER KICKS	111	68
PENALTY KICKS	5-6	1-2
PENALTIES		
Yellow cards	8	27
Red cards		1

<u>KEY</u>; NSCAA = National Soccer Coaches Association of America; ST = Soccer Times; SA = Soccer America; TDS = TopDrawerSoccer

(13-7-1, 5-4-1) 2018*~......

H 11-2-3 · A 5-2 · N 4-0 **HEAD COACH MARK KRIKORIAN**

FINAL RANKING: NSCAA - 1; TDS - 1; ST - 1; SA - 1





(20-4-3, 5-4-1)

	RANI	KS	A COLOR	The real		La Din	
DATE	FSU	OPP		W/L/T	FSU	OPP	SITE
08/16	10	RV 🧬	Vanderbilt	W_\	1	0	H
08/19	10	7	Troy	W	5	0	71 H
08/23	6		Wisconsin		3	0	A
08/26	6	- 12	Middle Tennessee		3	0	3-5 H
08/31	4	7	USC	T (2ot)	0	0	Н
09/02	4	2	UCLA	W	4	1	H
09/07	3	F 2	Florida	W	1	0	H.
09/09	3	T-ME	South Alabama		2	0	H
09/14	2 10	6	North Carolina	V (2)			H
09/20	7	1 3	Virginia Tech		3	0	H
09/23	7	RV	Boston College			2	A
09/27	10	- 0	Notre Dame		4	O	A
10/04	10		Clemson		0	11/1/1	H
10/07	10	RV	Wake Forest		2		
10/12	13	RV	NC State		1	1 21	/ H
10/18	14	-	Pitt	W	4	0	Α
10/21	24	6	Virginia		2	0	Α
10/25	9		Miami		0	1	Α
10/28	9	5	Duke^^		1	0	Α
11/02	7	11	Virginia^^		3	1	N
11/04	7	3	North Carolina^^		3	2	N
11/09	5		Loyola Chicago*		1	0	Н.
11/16	5	20	USF*		3	1	Н
11/18	5	6	USC*		1(5)	1(4)	Н
11/23	5	14	Penn State*		1	0	Н
11/30	5	1	Stanford**		2	0	N
12/02	5	3	North Carolina**	W	1	0	N

BOLD = ACC Regular Season; ^^ACC Tournament, Cary, NC; *NCAA Tournament, Tallahassee,

TEAM STATISTICS SHOT STATISTICS	FOLL	ODD
SHUI SIAIISIICS	F3U	UPP
Goals-Snot attempts	52-456	13-162
Goals scored average	1.93	0.48
Shot pct	114	080
Goals-Shot attempts	207-456	63-162
SOG pct	454	389
Shots/Game	16.9	6.0
SOG pct. Shots/GameAssists	35	8
GOAL BREAKDOWN		
Total Goals	52	13
Penalty	3	1
Unassisted	17	5
Overtime		1
CORNER KICKS	162	72
PENALTY KICKS	3-4	1-1
PENALTIES		
Yellow cards	11	25
Red cards	0	1

KEY: NSCAA = National Soccer Coaches Association of America; ST = Soccer Times; SA = Soccer America; TDS = TopDrawerSoccer

* denotes ACC Champions; ~ denotes National Champions

SUCH SEASON RECAPS

(18-6-0, 8-2-0) H 13-2-0 • A 5-2-0 • N 0-2-0

FINAL RANKING: UNITED SOCCER COACHES - 7; TDS - 5

HEAD COACH MARK KRIKORIAN





40	RAN		THE VOLEN		VOI PO		THE STATE OF THE S
DATE	FSU	OPP		W/L/T	FSU	OPP	SITE
8/22	1	RV	TCU		2	0	
8/25	+	16	Wisconsin			0	TO H
8/29	1	4	UCLA			2	N
9/1	1	5	USC	47	2	3	A STATE OF
9/6	6	10	Florida		2	May The	
9/8	6		Samford		6	0	
9/12	6	24	Colorado		3	5	
9/15	6	1	Villanova		5	0	P
9/19	6		Boston College		5	4	
9/26	6	9	Clemson	W	2	1	1
9/29	6	-3.	Syracuse	W	E II		9 P
10/5	6		Pitt	W	1	0	N F
10/10	5	20	Virginia TechV	/ (2ot)	3	2	
10/13	5	185	Virginia	L (2ot)	0	1	
10/18	5	200	Miami	W	3	0	H
10/24	5	3	North Carolina	L	0	2	E A
10/27	5	- 5	Wake Forest	W	2	1	N 4
10/31	5	9	Duke	W	sankoar 10	0	-
11/3	5	22	Clemson*	W	2	1	H
11/8	5	1	Virginia^^	L (ot)	1	2	N
11/16	5		South Alabama*		2	0	
11/22	5	16	Brown*	W	2	ō	-
11/24	5	17	USF*	W	2	1	- +
11/29	5	7	UCLA*		ñ	$\Lambda \sim \bar{\mu}$	i

BOLD = ACC Regular Season; ^ACC Tournament, Tallahassee, Fla.; ^^ACC Tournament, Cary, NC; *NCAA Tournament, Tallahassee, FL

TEAM STATISTICS		
SHOT STATISTICS	FSU	OPF
Goals-Shot attempts. Goals scored average	49-390	27-14 ⁻
Goals scored average	2.04	1.13
Shot pct	126	188
Shots on goal-Attempts	1/1-390	82-148
SOG pctShots/Game	438	554
Shots/Game	16.3	6.6
Assists	44	51
GOAL BREAKDOWN		
Total Goals	49	5.
Penalty	6	
Penalty Unassisted	12	£
Overtime	3	
CORNER KICKS	128	69
PENALTY KICKS	6-6	1-6
PENALTIES		
Yellow cards	14	26
Red cards	1	

KEY: TDS = TopDrawerSoccer

2020. (13-1-2, 8-0-0)H 4-0 • A 4-0-0 • N 5-1-2

HEAD COACH MARK KRIKORIAN FINAL RANKING: UNITED SOCCER COACHES - 2



9	RANI	KS	A AND THE		St. Line	AND DE
DATE	FSU	OPP	W/L/T	FSU	OPP	SITE
/17	y <u> </u>	-1	Notre DameW	5	O	H
/20	-	MILE	LouisvilleW			H
0/1	2	TANA	Virginia TechW	4	0	Α
0/4	2	1	Wake ForestW	4		A
0/15	2	4	PittsburghW	4	1	A
0/18	2	11	VirginiaW	4	3	Α
0/29	2	5	DukeW	1	0	H
1/1	2	3	ClemsonW	2	D.	H
1/10	2	12	Notre Dame^W	2	0	N
1/13	2	6	Duke^W	4	0	N
1/15	2	1	North Carolina^W	3	2	N
/1	1	- 140	Milwaukee*W	3		N
/5	133	11	Penn State*W	3	1	N
/9	133	9	Duke*T	0 (4)	0 (1)	N
/13	1	8	Virginia**T	0 (3)	0 (0)	N
/17	1	11	Santa Clara**L	1(1)	1 (4)	N
			A MANAGEMENT OF A			

BOLD = ACC Regular Season; ^ACC Tournament, Cary, NC; *NCAA Tournament, Cary, N.C.; **College Cup, Cary, N.C.

TEAM STATISTICS		
SHOT STATISTICS		
Goals-Shot attempts	41-273	8-67
Goals scored average	2.56	0.50
Shot act		119
Shots on goal-Attempts	118-273	38-67
SOG pct	432	567
SOG pctShots/Game	17.1	4.2
Assists	30	5
GOAL BREAKDOWN		
Total Goals	41	8
Penalty	2	2
Overtime		0
CORNER KICKS	98	37
PENALTY KICKS	2-2	2-2
PENALTIES		
Yellow cards	8	12
Red cards		0

117

2000 (2-1-0) JACKSONVILLE #14 FLORIDA STATE ... Nov. 8, 2000, Tallahassee, FL ATTENDANCE: 867 Goals by period Florida State SCORING SUMMARY Emma Breland) Emma Breland (Rachael Watkin) 82:29 FSU Saves: Jacksonville 9 (Melissa Cancio 9), Florida State 5 NOTES: Florida State records first-ever NCAA Tournamer #14 FLORIDA STATE #11 FLORIDA. Nov. 12, 2000, Gainesville, FL

ATTENDANCE: 1,763 4:55 FSU Rachael Watkin (Cindy Schofield;

Shots: Florida State 8, Florida 16

NOTES: Florida State advance to first ever Sweet 16 with

			N VIII	
#14 FLORIDA STAT	E			. 0
#5 CLEMSON				2
Nov. 17, 2000, Clems ATTENDANCE: 1,361				_
Goals by period		1	2 .	Tot
Florida State		Ō	0	0
Clemson		1	1	2
SCORING SUMMARY				
1 39:11 CU Ta		ownev (Julie	Augustynia	k)
2 63:48 CU AII		itchell (Heat		
Shots: Florida State 2	Clems	on 21		
Saves: Florida State ((Katie Carson 2)	9 (Sara	h Crawford	9), Clemso	n 2

NOTES: Season ends in Sweet 16 in Florida State's first-ever NCAA Tournament appearance.

d	2001 (1-1-0)
	#16 FLORIDA STATE 1
ľ	AUBURN O
	Nov. 16, 2001, Clemson, SC
	ATTENDANCE: 720
	Goals by period 1 2 Tot Florida State 0 1
	Florida State 0 1 1 1 Auburn 0 0 0

58:01 FSU Camie Bybee (10) (Jez Ratliff; Maren Vik Edvardsen) Shots: Auburn 9, Florida State 13 Saves: Auburn 5 (Megan Rivera 4; TEAM 1), Florida State 2 (Kerry York 2)

SCORING SUMMARY

NOTES: Florida State wins opening round NCAA Tournament game for second straight yea

Nov. 17, 2002, Tallahassee, FL second win of the year against UF ATTENDANCE: 685 Goals by period Florida State FLORIDA STATE SEMINOLES 18:14 FSU 63:34 AUB CORNER NICKS Saves: Auburn 6 (Rivera, Megan 5; TEAM 1), Florida NOTES: Florida State advances to second Sweet #21 FLORIDA STATE. #4 CONNECTICUT Nov. 24, 2002, Storrs, CT ATTENDANCE: 1,199 l:10 UConn Brittany Barakat (11) (Jennifer Saves: Florida State 2 (Kerry York 1; Team 1), Connecticut 6 (Maria Yatrakis 5; TEAM 1) NOTES: Seminoles held without a goal for the first time in 22 matches.

FSU DEFEATS JACKSONVILLE FOR THE SCHOOL'S FIRST VICTORY IN THE NCAA TOURNAMENT IN 2000.

#16 FLORIDA STATE. #18 CLEMSON . Nov. 18, 2001, Clemson, SC ATTENDANCE: 986 Goals by period SCORING SUMMARY 75:24 CU Paige Ledford (10) (Lindsay Bro Shots: Florida State 11, Clemson 8 Saves: Florida State 3 (Kerry York 3), Clemson 4 Carson 2; TEAM 2) NOTES: Clemson ends Florida State's NCAA Tourn 2002 (2-1-0) #21 FLORIDA STATE ... Nov. 15, 2002, Tallahassee, FL

ATTENDANCE: 972

Goals by period

AUBURN

#21 FLORIDA STATE.

Shots: Ole Miss 16, Florida State 12

Saves: Ole Miss 4 (Brittany Gillespie 4), Florida S

Camie Bybee (5) (Cindy Schol Christina Culver (9) (9

Cindy Schofield (15) (Jenny G

wne)				
Katie			A	雄
ment	The same	地	1	1
	20			
O			h	
2	Y			1
	10			
Tot 0	B	1 4		
5	1	al v	N	
	3	18		
The same		17		
ate 5		4		
ment	M			
1	T.			
2				
Tot 1 2				
2				
eld) arah				
rcia;				
State				
16 in				
0 1				
I				
Tot O 1				
1				

	DARTMOUTH							
١	#6 FLORIDA S ⁻ Nov. 14, 2003, To ATTENDANCE: 1,	allahasse			- -		5	
	Goals by period Dartmouth Florida State		1 0 1		2 0 4		Tot 0 5	- 61
THE RESERVE THE PERSON NAMED IN	SCORING SUMM 1 9:36 FSU 2 63:19 FSU 3 71:05 FSU 4 74:32 FSU 5 76:53 FSU	IARY Julia Sc Leah Ga Camie E India Tr Camie E Rachel I Amber 1	llegos) Bybee (otter (2 Bybee (McDow	7) (un 7) (Le 2) (Le 8) (Je vell (1)	assist ah Gal z Ratl	ted) llegos iff)		
1 10 100 100	Shots: Dartmout Saves: Dartmout 4 (Joy McKenzie 4 NOTES: The five Florida State in an	n 9, Florida h 4 (Marba)	State irger, A	18 nne ^z			27 1	
	#16 AUBURN #6 FLORIDA S' Nov. 16, 2003, T ATTENDANCE: 1,	TATE allahasse					1 2	Saves Goodw NOTES school
	Goals by period Auburn Florida State		1 1 0	2 0 1	0 0 0	02	Tot 1 2	#18 C #6 FL Dec. 5
	SCORING SUMM 1 29:08 AUB	Sarah Ste Lindsay G	iblin)			8	1	Goals
THE PARTY OF THE P	2 45:34 FSU 3 101:04 FSU Shots: Auburn 12 Saves: Auburn 5 McKenzie 3] NOTES: Gallegos' ç State in the NCA Cindy Schofield fo	(Megan Riv golden goa A Tournam	egos (1 ate 18 vera 5) I is the ent an	7) (Am , Flori first d ties	nber T da Sta ever f s Galla	ollefsi ate 3 for Flo	on) (Joy rida	SCOR 1 66 2 81 Shots Saves
	#6 FLORIDA S #9 WEST VIRG Nov. 23, 2003, N ATTENDANCE: 84	INIA Norganto						2 (Joy NOTES second to bea
	Goals by period Florida State West Virginia		1 2 0	5	OT 0 0	02 1 0	Tot 3 2	200
	SCORING SUMM 1 13:48 FSU	Kelly Row Jez Ratliff]			cDow	ell;	BOST Nov. 1 ATTEN
	2 21:30 FSU 3 46:32 WVU 4 87:21 WVU 5 109:39 Ratliff)	Katie Bea Lisa Zanti Leslie Bar FSU Leah	(5) (Lis den (6	sa Sto) (Ash	oia) Iey Wo			Goals Florida Bostor
	Shots: Florida Sta Saves: Florida Sta (Lana Bannerman NOTES: Gallegos' to its first ever Eli	ate 4 (Joy N 8) second str	AcKenz	zie 4),	West			Shots Saves 5 (Joy NOTES
	#6 FLORIDA ST #7 FLORIDA Nov. 28, 2003, 0 ATTENDANCE: 3,	Gainesville						200 #7 FL FLOR Nov. 1 ATTEN
	Goals by period Florida State Florida		1 0 0		2 2 1		Tot 2 1	Goals Florida Florida
	SCORING SUMM 1 56:11 FSU 2 68:18 FSU 3 87:09 UF Shots: Florida Sta	Kelly Row Jez Ratliff Megan M	(5) (Ar cMillan	nher '	Tollefo	annl	th)	SCOR: 1 43 2 85

2003 [4-1-0]



Goals by period

SCORING SUMMARY

India Trotter (13) (unassisted)

Atlantic

India Trotter (Katrin Schmidt;

Holly Peltzer (Melissa Samokishyn)

Tarpley; Heather O'Reilly)
Shots: Florida State 7, North Carolina 31
Saves: Florida State 18 (Ali Mims 13; Team 5), North Carolina 2 (Anna Rodenbough 2)
NOTES: NCAA Tournament Quarterfinals. FSU advances to College Cup on penalty kicks 5-4
7 FLORIDA STATE 0

#4 UCLA			
Dec. 2. 2005, Colle ATTENDANCE: 6,70	ege Stati		
Goals by period	1	2	Tot

buais by period			IUL
Florida State	0	0	0
UCLA	2	2	4
SCORING SUMMA	ARY		The filter
1 38:08 LICLA	Chris	stina DiA	Martino (

- (ur	nassiste	d)	
2	42:49	UCLA	Danesha Adams (21) (Iris Mora)
3	58:35	UCLA	Christina DiMartino (5)
		d	(McCall Zerboni)
4	77:44	UCLA	Kara Lang (17) (Stephanie Kron)

Shots: Florida State 9, UCLA 20
Saves: Florida State 3 (Ali Mims 3), UCLA 2 (Valerie Henderson

NOTES: NCAA Division I Women's Soccer Championships
Semifinal. FSU's second College Cup appearance in last
three seasons

2006 (4-1-0)	
JACKSONVILLE)
#5 FLORIDA STATE£	j
Nov. 10, 2006, Tallahassee, FL	
ATTENDANCE: 1,076	

ATTENDANCE: 1,07		30/6	
Goals by period Jacksonville Florida State	1 0 4	5 0 5	To (

SCI	ORING	SUMMARY	
1	3:09	FSU	Kelly Rowland (4)
			(Selin Kuralay; Becky Edwards)
2	22:40	FSU	Katrin Schmidt (3) (Kelly Rowland
3	36:38	FSU	Katrin Schmidt (4) (Iraia Iturregi)
4	43:02	FSU	Katrin Schmidt (5) (Kirsten van de
Ven]		
E .	/17 /10	ECH	Dutation Mountain (1) (

5	47:42	FSU	Brittney Marriott (1) (unassisted)
6	66:28	FSU	Annie Stalzer (1) (Victoria Damren)
Sho	ots: Jac	ksonville 5	, Florida State 36
Cav	100, 100	Iroonville O	(Michalla Kmietak (1) Florida Ctata

	O; Kimmy Diaz O; Becky Thompson O)
	FSU improves to 7-0 all-time at home in NCAA $$
Tourney	

#21 CALIFORNIA
#5 FLORIDA STATE
Nov. 12, 2006, Tallahassee, FL
ATTENDANCE, 825

Goals by period	1	2	Tot
California	0	1	
Florida State	3	0	3
COORTNO CUNANA	A DV		

#5 FLORIDA STATE.... #1 NOTRE DAME...

ATTENDANCE: 8,412

Goals by period Florida State

Dec. 1, 2006, Cary, NC (College Cup)

Shots: Florida State 10, Notre Dame 15

Shots: Kennesaw State 6, Florida State 26

Saves: Kennesaw State 10 (Katie Piotrowski 8; Team 2), Florida State 3 (Erin McNulty 0; Kate Milstead 3)

Saves: LSU 6 (Valerie Vogler 6; Jackie Moseley 0), Florida State 1 (Erin McNulty 1) NOTES: Florida State advances to the third round of the NCAA Tournament and will face Texas

Notre Dame 1 (Lauren Karas 1)

2007 (5-1-0) KENNESAW STATE. #14 FLORIDA STATE. Nov. 16, 2007, Tallahassee, FL

ATTENDANCE: 963 Goals by period

#14 FLORIDA STATE.. Nov. 18, 2007, Tallahassee, FL

ATTENDANCE: 861 Goals by period Florida State

SCORING SUMMARY

Shots: LSU 10, Florida State 30

#14 FLORIDA STATE. Nov. 23, 2007, Tallahassee, FL

ATTENDANCE: 1,091 Goals by period Texas Florida State

SCORING SUMMARY

69:53 FSU

Saves: Florida State 8 (Ali Mims 7; Libby Gianeskis 1),

NOTES: NCAA Division I Women's Soccer Championship Semifinal; FSU's third College Cup appearance in four

Jill Krivacek (5) (Brittany Bock; India Trotter (8) (Kelly Rowland)

Sanna Talonen (11) (Mami Sanna Talonen (12) (Mami

Holly Peltzer (3) (Marissa Kazbour) Kirsten van de Ven (6) (unassisted) Kirsten van de Ven (7) (Mami

Mami Yamaguchi (22) (Katrin

Mami Yamaguchi (23) (Holly Peltzer) Marissa Kazbour (3) (Mami

Rachel Lim (4) (Mami Yamaguchi; Lauren Switzer)

Sanna Talonen (13) (Mami Yamaguchi; Marissa Kazbour)

SC	ORING	SUMN	MARY			
1	6:52	FSU	Selin Kuralay (12)(unassisted)			
2	10:55	FSU	India Trotter (7) (Selin Kuralay)			
3	26:27	FSU	Mami Yamaguchi (6) (Toby Ranck)			
4	48:14	CAL	Katie Ratican (6)(unassisted)			
Shots: California 12, Florida State 16						
C 0.115 : 0.015 : 1 : 1 : 0. 5 : 0.015						

Saves: California 2 (Nicole Jarbo 2), Florida State 2 (Ali
Mims 2)
NOTES: FSU moves to round of 16 for third time in four
years

#15 ILLINOIS #5 FLORIDA STATE	
	1
Nov. 19, 2006, Tallahassee, FL	D
ATTENDANCE: 1,206	

Goals by period	1371	2	To
Illinois	0	0	
Florida State	1	0	

1 19:08 FSU Kelly Rowland (5) (Katrin
Schmidt)
Shots: Illinois 6, Florida State 9
Saves: Illinois 4 (Lindsey Carstens 4), Florida State 1 (Ali
Mims 0; Team 1)
NOTES: FSU moves to quarterfinals for 3rd time in four
years; Seminoles improve to 9-0 all-time at home in
NCAA's

	#23 CLEMSON]
	#5 FLORIDA STATE		2
F	Nov. 19, 2006, Tallahassee, FL		
Ц	ATTENDANCE: 1,754	B	
	The state of the s	100	1

Clemson Florida State	Î 0	5	
SCORING SUMMARY 1 30:27 CU 2 49:17 FSU	/ Molly Franklir Selin Kuralay (sted)

Wagenfuhr)	
3 62:43 FSU	Becky Edwards (1) (unassisted)
Shots: Clemson 11,	Florida State 25
Saves: Clemson 5	(Ashley Phillips 5), Florida State 3

(VII IVIIIII)	رں						
NOTES:	FSU	goes	to	back-	to-back	College	Cups:
Seminole							



2005 SEMINOLES AT THE COLLEGE CUP IN COLLEGE STATION. TEXAS

NCAA TOURNAMENT HISTORY



2007 SEMINOLES AT THE COLLEGE	
Saves: Texas 7 (Dianna Pfenninger 4), Florida State 2 (Erin McNulty 2) NOTES: Florida State advances to NCAA Quarterfinals for third straight year #24 CONNECTICUT	
Nov. 30, 2007, Tallahassee, FL ATTENDANCE: 1,703	
Goals by period	
SCORING SUMMARY 1 3:51 UConn Brittany Tegeler (3) (Meghan Schnur)	
2 17:41 FSU Sanna Talonen (15) (Mami Yamaguchi) 3 57:47 UConn Annie Yi (7) (unassisted) 4 81:38 FSU Sanna Talonen (16) (Katrin	

1	3:51	UConn	Brittany Tegeler (3) (Meghan	g
Schn	ur)		The second second	
2	17:41	FSU	Sanna Talonen (15) (Mami	
Yama	guchi)			
3	57:47	UConn	Annie Yi (7) (unassisted)	
4	81:38	FSU	Sanna Talonen (16) (Katrin	
Schm				
5	103:56	FSU	Sanna Talonen (17) (Katrin	
Schm	idt)			
Shot	s: Conne	ecticut 1	2, Florida State 23	
			10 (Stephanie Labbe 10), Floric	la
			3; Team 1)	
NOTE	ES: Floria	da State	advances to third straight Collec	jе
Cup a	and fourt	th in last	five years.	
#11	NOTRE	DAME		2
				_ 3
				O
Dec.	7, 2007	', Colleg	e Station, TX (College Cup)	

ATTENDANCE: 7,507			
Goals by period Notre Dame Florida State	1 1 2	2 1 1	Tot
SCORING SUMMARY		chi (24) (Amanda	

1	n:Tp	F5U	iviami Yamaguchi (24) (Amanda
DaCos	ta)		
2	14:16	ND	Carrie Dew (2) (Kerri Hanks)
3	32:22	FSU	Sanna Talonen (18) (Mami
Yamad	quchi)		
4	55:32	ND	Elise Weber (3) (unassisted)
5	71:30	FSU	Amanda DaCosta (6) (Sanna
Talone	en)		
Shot	s: Notr	re Dame 16	, Florida State 7
Save	s: Notr	e Dame 2 (L	auren Karas 2), Florida State 5
MaNler	(+, E)		

McNulty 5) NOTES: FSU wins first College Cup game in school histor
#14 FLORIDA STATEC

#14 FLORIDA STATE	0
#9 SOUTHERN CAL	2
Dec. 9, 2007, College Station, TX (College Cup)	
ATTENDANCE: 8,255	

Goals by period	20/10	2	Tot
Florida State	0		0
Southern Cal		1	2

SCORING SUMN	MARY
1 24:45 USC	
2 75:02 USC	Janessa Currier (5) (unassisted)
Shots: Florida St	ate 11, USC 8
Saves: Florida S	tate 4 (Erin McNulty 4), USC 2 (Kristin

OTES: NCAA Division I Women's Soccer Championship

2008 (3-1-0)	
MISSISSIPPI VALLEY STATE	0
#6 ELODIDA STATE	(7

ATTENDANCE: 390	A TIPME	10 Sec. 10	-
Goals by period	1	2	То
Mississippi Valley State	0	0	
Florida State	3	4	

SCI	URING	SUMMAR	Y
1	6:55	FSU	Tiffany McCarty (11) (Amanda
			DaCosta; Sanna Talonen)
2	10:56	FSU	Sanna Talonen (15) (Rachel Lim;
			Katrin Schmidt)
3	25:51	FSU	Sanna Talonen (16) (Julie Lancos)
4	49:25	FSU	Julie Lancos (1) (Lauren Switzer)
5	61:00	FSU	Lauren Switzer (5) (Jessica Price)
6	62:12	FSU	Toni Pressley (4) (unassisted)
7	64:01	FSU	Marissa Kazbour (4) (Toni Pressley;
			Jessica Price)
Shr	nts: Mis	eiceinni Va	lley State O. Florida State 28

Shots: Mississippi Valley State O, Florida State 28	
Saves: Mississippi Valley State 12 (Kristin Swansor	ո 11
Team 1), Florida State O (Kate Milstead O; Kimmy Dia	z 0
NOTES: NCAA Tournament Opening Round; FSU sch record for goals in an NCAA Tournament game	noo

#6 FLORIDA STATE. AUBURN Nov. 16, 2008, Auburr ATTENDANCE: 345			1 0	() ()
Goals by period Florida State	1 1 0	2	Tot 1 N	

SCORING SUMMARY
1 38:46 FSU Jessica Price (3) (Amanda DaCosta)
Shots: Florida State 26, Auburn 10
Saves: Florida State 6 (Kate Milstead 6), Auburn 12 (Allison Whitworth 12)
NOTES: FSU advances to third round of NCAA Tournament for fourth consecutive year and for seventh time since 2000

#10 BOSTON COLLEGE	
#6 FLORIDA STATE	
Nov. 22, 2008, Tallahassee, FL	
ATTENDANCE: 1140	

	2011		
als by period		2	Tot
ton College	0	0	0
ida State	0	1	1

SCORING SUMMARY					
1 6	4:32	FSU	Tori Huster (4) (Sarah Wagenfuhr)		

Saves: Boston College 10 (Jillian Mastroianni 9; Team 1), Florida State 3 (Kate Milstead 3)
NOTES: FSU remains undefeated all-time at home in postseason play running record to 15-0-0; advances to
quarterfinals for fourth consecutive year and for fifth time in school history

#6 FLORIDA STATE	0
#1 NOTRE DAME	2
Nov. 28, 2008, South Bend, IN	93 6
ATTENDANCE: 2332	
	100

Goals by period	1	2	Tot
Florida State Boston College	0	0	0
Boston doinego	-	M T	できる

SC	CORING	SUM	MARY
	18:10 76:06		Jessica Schuveiller (1) (Kerri Hanks) Taylor Knaack (5) (Kerri Hanks)
Sh	ints: Flo	rida St	ate 11 Notre Dame 12

S	hots: Florida State 11, Notre Dame 12
S	aves: Florida State 3 (Kate Milstead 3), Notre Dame 3
(k	(elsey Lysander 2, Team 1)
N	OTES: NCAA Quarterfinals

2009 (3-1-0)	
SOUTHEASTERN LOUISIANA	.1
#6 FLORIDA STATE	4
Nov. 13, 2009, Tallahassee, FL	
ATTENDANCE, 907	

Goals by period 1	1 0	Tot
Southeastern Louisiana 1	1 0	1
Florida State	1 5	4

SC	ORING	SUMN	IARY
1	0:57	FSU	Jessica Price (13) (Lauren Switzer
2	13:39	FSU	Jessica Price (14) (Lauren Switzer
3	19:16	SLU	Maiya Cooper (14) (unassisted)
4	27:46	FSU	Ella Stephan (3) (Becky Edwards)
5	43:21	FSU	Breezy Hupp (2) (Alex Crown)
Sh	ots: SE	Louisia	na 5, Florida State 22
	ves: SE l ate 1 (Eri		na 4 (Lacey Bockhaus 2; Team 2), Florida ılty 1)

CALIFORNIA	0
#6 FLORIDA STATE	3
Nov. 15, 2009, Tallahassee, FL	
ATTENDANCE: 962	

Goals by period California Florida State	1 0 2		2 0 1	Tot 0 3
SCORING SUMMAR		D.:	(15)	[]

ԾՆ	OKTING	DUIVIIVI	ARY
1	33:03	FSU	Jessica Price (15) (Amand
Dat	Costa)		
2	40:18	FSU	Tiffany McCarty (17) (A. DaCosta
3	73:12	FSU	Toni Pressley (2) (Becky Edwards
			Lauren Switzer)
Sh	ots: Cal	ifornia 8	, Florida State 8
Co	VOC: Co	lifornia '	O (Gina Dallagrini 2) Elerida Stata

#22 TEXAS A&M]
#6 FLORIDA STATE
Nov. 20, 2009, Tallahassee, FL

121

(Erin McNulty 5

ATTENDANCE: 1659					
Goals by period Texas A&M	1 0	2	OT O	02	3
Florida State		2	0	5	

SCORING SUMMARY 1 54:49 TAMU F Shots: Texas A&M 8, Florida State 21

Saves: Texas ASM 8 (Kristin Arnold 7; Team 1), Florida State 1 (Erin McNulty 1)

NOTES: Advances to quarterfinals for fifth consecutive year and for sixth time in school history. #5 NOTRE DAME.. #6 FLORIDA STATE.. Nov. 27, 2009, Tallahassee, FL

THE THE	1		
Goals by period	100	2	To
Notre Dame	2 4	0	
Florida State	0	10	
1		17	

Melissa Henderson (18) Haley Ford (3) (Rose Augustin)

Shots: Notre Dame 14, Florida State 14 Saves: Notre Dame 5 (Nikki Weiss 5), Florida State NOTES: FSU falls for the first time at home in postsear play ending a streak of 18 consecutive victories.

2010 (3-1-0)

MIDDLE TENNESSEE STATE. #15 FLORIDA STATE... Nov. 12, 2010, Tallahassee, Fl ATTENDANCE: 834

SCORING SUMMARY

Saves: Middle Tenenssee State 4 (Rebecca Cushing 4),

#25 SOUTH FLORIDA1
#15 FLORIDA STATE2
Nov. 12, 2010, Tallahassee, FL
ATTENDANCE: 785

Florida State Kassey Kallman (3) (Tiana Saves: USF 4 (Nicole McClure 4), Florida State 1 (Kelsey

#12 MARQUETTEC
#11 FLORIDA STATE3
Nov. 20, 2010, Tallahassee, FL
ATTENDANCE: 981

ATTENDANCE: 301			
Goals by period	1	5	Tot
Marquette	0	0	0
Florida State	1	5	3

Rachel Lim (3) (Kassey Kallman)

		FSU	Ella Stephan (1) (Pressley, Huster)			
3	83:18	F5U	Breezy Hupp (5) (Ines Jaurena)			
Sh	Shots: Marquette 16, Florida State 12					
			e 4 (Natalie Kulla 4), Florida State 1			
(Ka	Jeey Wy	- 5 Tos	m 2)			

#11 FLORIDA STATE	o
#1 STANFORD	5
Nov. 26, 2010, Palo Alto, CA	3
ATTENDANCE: 2135	

		orida Sta anford	te	0 1	0 4
	SC	ORING	SUMMA	ARY	2 22
h	1	30:44	STAN	Mariah Nogueria Alina Garciame	a (5) (Chrsten Press ndez)
	20 0	55:35			(10) (Camille Levin

Goals by period

	3 59:25 STAN	Christen Press (26) (Annie Case)
	4 77:34 STAN	Teresa Noyola (10) (Kristy
Ŋ	Zurmuhlen)	
	5 85:14 STAN Redman)	Marjani Hing-Glover (4) (Morgar
	Shots: Stanford 2	2, Florida State 6
	Calling Of C 10	(C: - 0 : 0)

	2011 (4-1-0)		
	SAMFORD		b
	#9 FLORIDA STATE		2
1	Nov. 11, 2011, Tallahassee, FL	20 31	
	ATTENDANCE: 1035	1	

Samford	- d	S C	101
Florida State	- C 0 F	2	2
SCORING SUMMA	RY		
1 57:34 FSU	Janice Cayma		McCarty;

2 64:58 FSU	Tiana Brockway (2) (unassisted)
Shots: Samford 1, F	lorida State 28
Saves: Samford 11 (State O (Kelsev Wys	Alyssa Whitehead 10, Team 1), Florida ราก
Julie o (Keisey Wys	0)

PORTLAND	1
#9 FLORIDA STATE	3
Nov. 18, 2011, Memphis, TN	
ATTENDANCE: 1637	

Goals by period	
Portland	
Florida State	

rtland rida Stat	te	5		3
ORING	SUMMAR	Υ		
8:30	FSU	Janice Cayma Tori Huster)	n (7) (Tiffany N	ИсСarty;
15:01 /man)	FSU	Dagny Brynja	ersdottir (4)	(Janice
58:44	FSU	Kristin Grubk Tiana Brockw		Riley;
84:25	POR	Taylor Brooke	e (1) (unassis	ted)
oto, D-	Hond O FL	oxide Ctete 1/1		

		13/
	LOUISVILLE	0
ì	#9 FLORIDA STATE	2
á	Nov. 20, 2011, Memphis, TN	
	ATTENDANCE: 101	

Saves: Portland 4 (Hailee DeYoung 4), Florida State 4 (Kelsey

	1-41		
Goals by period	1	2	Tot
Louisville	0	0	0
Florida State	1		2

SC	ORING	SUMM.	ARY
1	23:56	FSU	Kassey Kallman (3) (Jessica Price)
2	76:48	FSU	Tiffany McCarty (17) (Janice
Ca	yman)		

Saves: Louisville 4 (Chloe Kiefer 4), Florida State 2 (Kelsey

#8 VIRGINIA
#9 FLORIDA STATE
Nov. 25, 2011, Tallahassee, FL

7111211211132112			
Goals by period	1	2	Tot
Virginia	0	0	0
Florida State	THE RESERVE AND DESCRIPTION OF THE PERSON NAMED IN	2	3

SCORING	SUMMA	ARY
1 34:45	FSU	Ines Jaurena (4) (penalty kick)
2 70:56	FSU	Dagny Brynjarsdottir (5) (Kassey
Kallman)		
3 75:14	FSU	Tiffany McCarty (18) (unassisted)
Shots: Virg	ginia 15, I	Florida State 13



2011 SEMINOLES AT THE COLLEGE CUP IN KENNESAW, GA.

SAN DIEGO 2012 NCAA

2012 SEMINOLES AT THE COLLEGE CUP IN SAN DIEGO, CALIF.

Wys 6) NOTE: FSU advances to	its fifth Colleg	e Cup	
#9 FLORIDA STATE #1 STANFORD Dec. 2, 2011, Kennes	The state of the s	ge Cup)	3
ATTENDANCE: 9243 Goals by period Florida State Stanford	1 0 2	2 0 1	Tot 0 3
SCORING SUMMARY			A STATE OF

SAN DIEGO

SCORING	SUMMAR	Y
1 21:13 Novola)	STAN	Chioma Ubogagu (10) (Teresa
2 23:44	STAN	Kristy Zurmuhlen (6) (Chioma Ubogagu; Lindsay Taylor)
3 63:45	STAN	Alina Garciamendez (1) (Madeleine Thompson)
Chata Di	11 01 1	10.01-6-10

Saves: Florida State O (Kelsey Wys O, Taylor Vancil O), Stanford 6 (Emily Oliver 6)

2012 (4-1-0) MISS. VALLEY STATE.

#4 FLORIDA STATE.

Nov. 9, 2012, Tallah ATTENDANCE: 520	lassee, FL		
Goals by period Miss. Valley State Florida State	1 0 3	2 0 3	Tot 0 6
SCORING SUMMAR 1 9:05 FSU	Dagny Brynjars (Kristin Grubka		ice)

SCO	ORING S	SUMMAR'	Y
1	9:05	FSU	Dagny Brynjarsdottir (8)
			(Kristin Grubka, Jessica Price)
2	13:04	FSU	Ines Jaurena (4) (Casey Short)
3	22:11	FSU	Tiffany McCarty (11) (Jamia Fields)
4	59:27	FSU	Jamia Fields (2) (unassisted)
5	69:01	FSU	Tiffany McCarty (12) (unassisted)
6	79:25	FSU	Marta Bakowska-Mathews (1)
			(Carson Pickett)

s: Miss. Valley State 1, Florida State 39 Saves: Miss. Valley State 15 (Shelby Willcocks 12, Team 3), Florida State O (Kelsey Wys O, Taylor Vancil O)

TEXAS TECH	2
#4 FLORIDA STATE	3
Nov. 16, 2012, Tallahassee, FL	

ATTENDANCE: 839

Goals by period Texas Tech Florida State		2 1 1	OT O	02 0 1	Tot 2 3
SCORING SUMMAF 1 14:45 TTU 2 39:15 FSU	RY Janine Beck Marta Bako (unassiste	owsk			

CALIFORNIA

NCAA TOURNAMENT HISTORY

2	14:45 39:15		Janine Beckie (13) (Jessica Fust Marta Bakowska-Mathews (2) (unassisted)
3	65:05	FSU	Tiffany McCarty (13) (Dagny Brynjarsdottir)
4	87:51	TTU	Janine Beckie (14) (Alli Murphy
5	103:57	FSU	Tiffany McCarty (14) (Casey Sho

Saves: Texas Tech 5 (Victoria Esson 4, Team 1), Florida Stat

#15 TEXAS A&M
#4 FLORIDA STATE
Nov. 18, 2012, Tallahassee, FL
ATTENDANCE: 752

Goals by period	1
Texas A&M	0
Florida State	2

סמדאם	DUIVIIVIAR	
16:15	FSU	Isabella Schmid (1) (Jessica Price)
21:45	FSU	Dagny Brynjarsdottir (9)
		(Tiffany McCarty, Ines Jaurena)
70:49	FSU	Tiffany McCarty (15)
		(Dagny Brynjarsdottir)
	16:15 21:45	16:15 FSU 21:45 FSU 70:49 FSU

Shots: Texas A&M 9, Florida State 13 Saves: Texas ASM 1 (Team 1), Florida State 3 (Kelsey Wys 3, Taylor Vancil 0)

#23 NOTRE DAME		0
#4 FLORIDA STATE		1
Nov. 23, 2012, Tallahassee, FL	1	357
ATTENDANCE: 2019	-AS	
	The same of the sa	

Goals by period		2	To
Notre Dame	0		
Florida State	0	1	
		E N	

t	SC	ORING	SUMMA	.RY	7	Val
2	1	52:03	FSU		McCarty (16) Brynjarsdoti	tir, Jessi
	Pri	ce)	100			-

Shots: Notre Dame 14, Florida State 15 Saves: Notre Dame 4 (Elyse Hight 4), Florida State 6 (Kelsey Wys 6) NOTE: FSU advances to its sixth College Cup

#5 PENN STATE	2
#4 FLORIDA STATE]
Nov. 30, 2012, San Diego, CA (College Cup)	
ATTENDANCE: 7289	
	#4 FLORIDA STATE Nov. 30, 2012, San Diego, CA (College Cup)

Goals by period	ALIEN ME	2	UI	lot
Penn State	0	1	1	2
Florida State	0	1	0	1





2013 SEMINOLES AT THE COLLEGE CUP IN CARY, N.C.

		LJAA	
	Grubka) 3 91:12 PSU Shots: Penn State 10 Saves: Penn State 3 (El Wys 4)	12 1 1 1 1 1 1 1 1 1 1 1 1 1 1 1 1 1 1	
	2013 (5-1-0) SOUTH ALABAMA #3 FLORIDA STAT Nov. 15, 2013, Tallal ATTENDANCE: 813	E	
	Goals by period South Alabama Florida State	1 0 3	0
S. S	SCORING SUMMAR 1 8:27 FSU 2 15:39 FSU Campbell 3 20:11 FSU 4 46:09 FSU 5 89:17 FSU	Y Carson Pickett (3) (E Thorvaldsdottir) Kasey Kallman I Megan Campbell (1) Carson Pickett (4) (u Nora Kervroedan (3) Campbell, Marta	(1) (Megan (unassisted) (nassisted) (Megan
130	Mathews) Shots: South Alabam Saves: South Alabama	a 3, Florida State 20	
	(Kelsey Wys 2) #22 OLE MISS #3 FLORIDA STAT Nov. 21, 2013, Talla! ATTENDANCE: 852		
	Goals by period Ole Miss Florida State	1 2 1 1 2 1 1 1 1 1 1 1 1 1 1 1 1 1 1 1	? Tot 1 3
	SCORING SUMMAR 1 26:03 FSU Fields) 2 40:55 FSU 3 69:58 UM 4 77:40 FSU	Y Dagny Brynjarsdott Isabella Schmid (2) (Gretchen Harknett (1 Dagny Brynjarsdottin	Jamia Fields)) (unassisted)

Field	dsJ		
2	40:55	FSU	Isabella Schmid (2) (Jamia Fields)
3	69:58	UM	Gretchen Harknett (1) (unassisted)
4	77:40	FSU	Dagny Brynjarsdottir (12) (Megan
		A STATE OF THE PARTY	Campbell)
Sho	ots: Ole	Miss 3, Flo	orida State 16
Sav	es: Ne	Miss 5 (k	(elly McCormick 5), Florida State 1
	sev Wvs		iony modernion of the radio 1
	00,,0		
cn	LORAC	nn	0
#3	FLOKI	DA STAT	Ł4
Nov	1 53 St	113 Talla	hassee. FL
			1100000, 1 2
AH	ENDAN	ICE: 813	

ATTENDAN		anassee,	FL		
Goals by p Colorado Florida Stat		1 0 3		2 0 1	Tot 0 4
SCORING 1 1:19 (Michaela	SUMMAF FSU		Brynjar Hahnl		(13)
2 6:59	FSU		rynjarsdot sabella Scl	tir (14) (Ja	amia
3 14:16 Campbell)	FSU		Grubka		egan
4 69:29	FSU	Michaela	Hahn (2) (k	Kassey Ka	llman)
Shots: Col	orado 4, F	lorida Stat	te 24		
Saves: Cold Wys 1)	rado 3 (Ar	nnie Brunne	er 3), Florida	a State 1 (Kelsey
BOSTON	COLLEG	E			0
#1 FLORI	DA STAT	ΓΕ			4
Nov 29 2	nia Talla	phacean	FI		

FSU	IN THE NC
Appearances	20
First Appearance	2000
Last Appearance	2019
Consecutive Appearances	20 (2000-19)
All-Time Record	65-17-2
All-Time Home Record	48-2-0
All-Time Away Record	4-6-1
All-Time Neutral Record	13-9-1
FSU AS NATIONAL S	EED
No. 1 Seed (7) - 2009, 20	11- 15, 2018 - 19
N- 0 C- 10 (II) 2005 200	00 0000 0010

A TOURNAMENT		
FSU IN THE CO	LLEGE CUP	
College Cup Appearances	10	
First College Cup Appeara	ince 2003	
Last College Cup Appeara	nce 2018	
onsecutive Appearances 5 (2011-		
Top Finish	First (2014 & 2018)	
College Cup Record	6-8-0	
FSU'S PROGRES	SION CHART	
First Round Record	19-0-1 (.975)	
Second Round Record	17-2-0 (.895)	
Third Round Record	14-3-0 (.824)	
Quarterfinal Record	9-4-1 (.679)	
Semifinal Record	4-6-0 (.400)	
Finals Record	2-2-0 (.500)	

POSTSEASON ALL-TIME RECORD vs. OPPONENTS

TEAM	POSTSEASON RECORDS	COLLEGE	TEAM	POSTEASON RECORDS	COLLEGE CUP
Arizona	1-0-0	7 3	Mississippi	3-0-0	
Auburn	5-0-0		Mississippi Valley State	2-0-0	
Boston College	2-0-1	1	North Carolina	1-0-1	1-0-0
Brown	1-0-0		Northeastern	1-0-0	
California	3-0-0		Notre Dame	2-3-0	1-1-0
UCLA	0-3-0	0-2-0	Penn State	1-1-0	0-1-0
UCF	1-0-0	1	Portland	1-0-0	2 2 3 9 1
Clemson	1-2-0	3	Samford	2-0-0	100
Colorado	1-0-0		South Alabama	4-0-0	Jan
Connecticut	1-2-0	0-1-0	USC	0-01	
Dartmouth	1-0-0	The same of the last	USF	3-0-0	
Duke	0-1-0	0-1-0	South Carolina	1-0-0	THE RESERVE OF
Evansville	1-0-0	The state of the s	Southeastern Louisian	a 1-0-0	S. Print
Florida	2-0-0		Southern California	0-1-0	0-1-0
Florida Atlantic	1-0-0		Stanford	2-3-0	2-1-0
Illinois	2-0-0		Texas	1-0-0	
Jacksonville	2-0-0		Texas A&M	3-0-0	
Kennesaw State	1-0-0		Texas Tech	1-0-0	
LSU	1-0-0		Utah	0-1-0	
Louisville	1-0-0	RIT BASIS	Virginia	2-0-0	1-0-0
Loyola Chicago	1-0-0		Virginia Tech	1-0-0	1-0-0
Marquette	1-0-0		West Virginia	1-0-0	
Middle Tenn State	1-0-0	STREET, CANADA	TOTAL	65-17-2	6-8-0

4 S S W	ampbell) 69:29 FS hots: Colorad aves: Colorad ys 1)	U do 4, FI o 3 (An	Kristin G Michaela Ha orida State 2 nie Brunner 3		Kallman)	Saves: Bo	S FSU FSU s: Boston iston Colle	Michaela Hahn I Marta Bakov Brynjarsdottir Marta Bakow College 4, Florida ge 6 (Alex Johnsor elsey Wys 2)	vska-Math , Nickolette vska-Mathe a State 21	Driesse) ws (8) -	4 78:36 VT Manning, 5 82:32 FSU Shots: Virginia Tech Saves: Virginia Tech (Kelsey Wys 2)		Meie Tay ds (5) tate 9	r (9) (Ior Antoli (unassist	Ashley no) ed)
	BOSTON CO	LLEGI	=		U										
#	1 FLORIDA	STAT	E		4	#4 VIRG	INIA TE	CH		2	#2 UCLA				1
	lov. 29, 2012 TTENDANCE		hassee, FL			Dec. 6, 2		\TE y, NC (College (3	#3 FLORIDA STA Dec. 8, 2013, Cary ATTENDANCE: 880	, NC (Colle			
G	oals by peri	od	1	5	Tot	ATTENDA	NINGE: 1U,.	100			ATTENDANCE: 000	10			
B Fl	loston Ćoʻllege Iorida State	9	0	0 3	0 4	Goals by Boston Co Florida St	ollege	1 1	2 1 2	Tot 2 3	Goals by period UCLA Florida State	1 0 0	5	OT 1 0	Tot 1 0
1	CORING SUI 35:32 FS Marta		Y Kassey	K a I I m a Bakowska-M		SCORING 1 31:16	S SUMMA	NRY Ashley Man			SCORING SUMMAI 1 96:41 UCLA		ısky (7		

AM	POSTEASON RECORDS	COLLEGE
ississippi (19	3-0-0	
ssissippi Valley State	2-0-0	181
rth Carolina	1-0-1	1-0-0
ortheastern	1-0-0	Mary Street
otre Dame	2-3-0	1-1-0
enn State	1-1-0	0-1-0
ortland	1-0-0	
mford	2-0-0	1-10
outh Alabama	4-0-0	harmon and it
3C	0-01	T. Accessor
SF.	3-0-0	BY HOTELS
outh Carolina	1-0-0	CHARLES OF STREET
outheastern Louisiana	1-0-0	E. P. S.
outhern California	0-1-0	0-1-0
anford	2-3-0	2-1-0
xas	1-0-0	
xas A&M	3-0-0	A F. T. Comment
xas Tech	1-0-0	
ah	0-1-0	
rginia	2-0-0	1-0-0
rginia Tech	1-0-0	1-0-0
est Virginia	1-0-0	
ITAL	65-17-2	6-8-0
oupee)		
41:41 FSU k	ristin Grubka (4	
	Bakowska-Math	
56:08 FSU J	amia Fields (4) l Brynjarsdottir, M	Dagny Jegan Campbell
78:36 VT <i>A</i>	shley Meie	r (9) (Ashlo
anning,	Tayl	or Antolino)
	amia Fields (5) l	[unassisted]
hots: Virginia Tech 8,		
aves: Virginia Tech 2 elsey Wys 2)	Dayle Colpitts a	2), Florida State
Clocy-Wyo L)		
2 UCLA		
3 FLORIDA STATE		
O LLOKIDA QIATE		
ec. 8, 2013, Cary, N	C (C-II C	. F:

			2), Florida	State 2
Goals by period UCLA Florida State	1 0 0	0 0	OT 1 0	Tot 1 0
	Saves: Virginia Tech 2 (Day (Kelsey Wys 2) #2 UCLA #3 FLORIDA STATE Dec. 8, 2013, Cary, NC (CATTENDANCE: 8806 Goals by period UCLA	#2 UCLA#3 FLORIDA STATE Dec. 8, 2013, Cary, NC (Colleg ATTENDANCE: 8806 Goals by period 1 UCLA	#2 UCLA #3 FLORIDA STATE Dec. 8, 2013, Cary, NC (College Cur ATTENDANCE: 8806 Goals by period 1 2 UCLA 0 0	#2 UCLA#3 FLORIDA STATE

NCAA TOURNAMENT HISTORY

		mile and a			
	Shots: UCLA 18, Florid Saves: UCLA 2 (Katelyl Wys 7, Team 2) NOTES: Florida State s	n Rowland 2), Fl			Koivi 5 (Picke Sho
	in school history. 2014 (6-0-0) NATIONAL CHA SOUTH ALABAMA #2 FLORIDA STAT			0	Save (Case NOTE in a r
	Nov. 14, 2014 Tallah ATTENDANCE: 743				#2 F
1	Goals by period South Alabama Florida State	1 0 1	2 0 4	Tot 0 5	Dec. ATTI Goa
	SCORING SUMMAR 1 44:22 FSU Campbell) 2 52:02 FSU 3 62:31 FSU 4 72:03 FSU 5 78:30 FSU Shots: South Alabama 1 (Cassie Miller 1)	Dagny Brynjai Cheyna Williai (Emma Koivisi Carson Picket Dagny Brynjai B. Thorvaldsd (Emma Koivisi Nickolette Dries a 2, Florida Sta	ms (9) to; Megan C t (2) (Emma rsdottir) ottir (11) to; Megan C sse (1) (Micha ate 23	ampbell) Koivisto; ampbell) aela Hahn)	SCO 1 2 Short Save (Jane NOTE for th
1	NORTHEASTERN #2 FLORIDA STAT Nov. 21, 2014 Tallah ATTENDANCE: 1009	E assee, FL		3	#2 F Dec ATTI Goa
	Goals by period Northeastern Florida State	1 0 1	500	Tot 0 3	Virgi Flori
	SCORING SUMMAR 1 17:09 FSU 2 53:09 FSU 3 54:30 FSU Shots: Northeastern Saves: Northeastern (Cassie Miller 3)	Cheyna William Kirsten Crowley Dagny Brynjai (Isabella Schi 4, Florida Stat	/ (1) (Megan (rsdottir (16) mid; Jamia F e 16	Campbell) Fields)	Short Save
	#21 UCF #2 FLORIDA STAT Nov. 23, 2014 Tallah ATTENDANCE: 688	E			
	Goals by period UCF Florida State	1 0 0	2 0 1	Tot 0 1	
	SCORING SUMMAR 1 59:06 FSU	Kristin Grubka Michaela Hah		a Schmid;	
	Shots: UCF 7, Florida Saves: UCF 2 (Connie Miller 2)		rida State 2	? (Cassie	
	#18 SOUTH CARO #2 FLORIDA STAT Nov. 28, 2014 Tallah ATTENDANCE: 1758	E			
	Goals by period South Carolina Florida State	1 0 2	2 0 3	Tot 0 5	

:00 FSU Cheyna Williams (12) (Dagny Brynjarsdottir; Carson t)	
s: South Carolina 8, Florida State 17 : South Carolina 2 (Abbey Crider 2), Florida State 2 e Miller, 2) : FSU advances to its eighth College Cup and fourth v.	NATIONAL CHAMPION
ORIDA STATE	
by period 1 2 Tot State 1 1 2 ord 0 0 0	
ING SUMMARY :27 FSU Cheyna Williams (13) (Emma Koivisto; Michaela Hahn) 5:56 FSU Cheyna Williams (14) (Jamia Fields) : Florida State 11, Stanford 7 : Florida State 3 (Cassie Miller 2, Team 1), Stanford 2 Jampbell 1, Team 1) : FSU advances to the national championship game third time in school history and second year in a row.	
RGINIAO ORIDA STATE1 7, 2014 Boca Raton, FL NDANCE: 4137	22
by period Tot	

KIRSTEN CROWLEY HOLDING THE 2014 NATIONAL CHAMPIONSHIP TROPHY AFTER A 1-0 VICTORY OVER VIRGINIA IN

125



2014 SEMINOLES AT THE COLLEGE CUP IN BOCA RATON, FLA.

s: Virginia 7, Florida State 8

Virginia 1 (Morgan Stearns 1), Florida State O (Cassie



2015 SEMINOLES AT THE COLLEGE CUP IN CARY, N.C.

EVANSVI #2 FLOR: Nov. 13, 2	LLEIDA STAT O15 Tallah	nassee, FL		0 3
Evansville		1 0 2	2 0 1	Tot 0 3
1 30:33 2 42:05 Jensen) 3 89:55 Jensen) Shots: Eva Saves: Eva State 1 (Ca SOUTH A #2 FLOR. Nov. 20, 2	FSU FSU ansville 3, F ansville 10 assie Miller LABAMA IDA STAT 2015 Tallal	Megan Conno Berglind Thor Berglind Thor Ilorida State 34 (Whitney Biggs 1) E	valdsdotti valdsdottii l s 10, Team	r (8) (Elin
South Alab	ama	1 0 5	0 0 2	Tot 0 5
1 1:56 2 4:44	FSU FSU	Megan Conno Cheyna Williar Schmid, Micha	ns (9) (Isa aela Hahn)	bella
	EVANSVI #2 FLOR: Nov. 13, 2 ATTENDAI Goals by Evansville Florida Sta SCORING 1 30:33 2 42:05 Jensen] Shots: Evansville Saves: Evansville South Alaberta Scorida Sta Goals by South Alaberta Scorida Sta SCORING 1 1:56	Nov. 13, 2015 Tallah ATTENDANCE: 1240 Goals by period Evansville Florida State SCORING SUMMAR 1 30:33 FSU 2 42:05 FSU Jensen) 3 89:55 FSU Jensen) Shots: Evansville 10 State 1 (Cassie Miller SOUTH ALABAMA #2 FLORIDA STAT Nov. 20, 2015 Tallal ATTENDANCE: 1487 Goals by period South Alabama Florida State SCORING SUMMAR 1 1:56 FSU 2 4:44 FSU	EVANSVILLE	EVANSVILLE

	Williams,			
	4 10:20 Williams)	FSU	Megan Campbell) Isabella Schmid (5) (Cheyn	18
	5 35:29	FSU	Michaela Hahn (4) (Elin Jensen)	
	Shots: Sou	ıth Alabam	a 3, Florida State 25	
	Saves: Sou	uth Alaban	na 6 (Sarah Hay 6), Florida State	

Shots: South Alabama 3, Florida State 25
Saves: South Alabama 6 (Sarah Hay 6), Florida State (Caroline Brockmeier 1)
#10 AUDUDN

#19 AUBURN	j
#2 FLORIDA STATE	9
Nov. 22, 2015 Tallahassee, FL	
ATTENDANCE: 1327	

Goals by period	1	2	Tot
Auburn	0	0	0
Florida State	2	0	2

	24:06 27:44		Kaycie Tillman (4) (Natalia Kuikka Own Goal
--	----------------	--	--

Shots: Auburn 9, Florida State 22

Saves: Auburn 8 (Sarah La Beau 8), Florida State 1 (Cassie Miller 1)

Ŋ	#2	1 TEXA	S A&M	
	#2	FLOR	DA STA	ATE
	Nc	v. 27, 21	D15 Tall	ahassee, FL
	ΑT	TENDAN	NCE: 193	34
		als by p	period	1 2 To
		xas A&M Irida Sta	te	1 2 To
	SC	ORING	SUMMA	ARY
	I	18:15	FSU	Megan Connolly (9) (Cheyna Williams, Natalia Kuikka)
	2	34:59	FSU	Michaela Hahn (5)
	3	51:31	FSU	(Kaycie Tillman, Emma Koivisto) Cheyna Williams (10)
		-011/2	100	(Kaycie Tillman, Isabella Schmid)
	_4	68:50	FSU	Elin Jensen (6) (Berglind Thorvalsdottir)

(Raycle Hillian, Megan Campbell)
Shots: Texas A&M 3, Florida State 21
Saves: Texas A&M 3 (Danielle Rice 3), Florida State O
NOTES: FSU advances to its ninth College Cup and fifth in a row.
#2 FLORIDA STATE0
#20 DUKE2
Dec. 4, 2015 Cary, NC
ATTENDANCE: 11676

Dune	
SCORING SUMMA	RY
1 31:47 DU	Kayla McCoy (8) (Toni Payne)
2 89:59 DU	Toni Payne (4) (unassisted)
01	

2 89:59 DU	Toni Payne (4) (unassisted)
Shots: Florida State	e 16, Duke 8
Saves: Florida State 4, Team 1)	1 (Cassie Miller 1), Duke 5 (EJ Proctor

2016 ([1-1-0]
0444505	_

#10 FLORIDA STAT Nov. 12, 2016 Tallah ATTENDANCE: 1377	ΓΕ		
Goals by period	1	5	То
Samford	0	0	
Florida State	2	5	

SC	ORING	SUMMAR	Υ
1	2:41	FSU	Malia Berkely (1) (Natalia Kuikka)
2	27:32	FSU	Megan Connolly (7) (Natalia Kuikka)
3	54:32	FSU	Deyna Castellanos (7) (unassisted)
4	84:35	FSU	Heidi Kollanen (1) (Natalia Kuikka.

Olivia Delgau)
Shots: Samford 4, Florida State 18
Saves: Samford 5 (Katie Peters 4, Anna Maddox 1), Florida State 1 (Cassie Miller 1)

#23 UTAH2
#10 FLORIDA STATE1
Nov. 18, 2016 Los Angeles, CA
ATTENDANCE: 387

ORING	SUMMA	ARY
13:30	Utah	Natalie Vukic (2) (Natalee Wells,
17:40	EGII	Katie Rogers) Macayla Edwards (2) (unassisted)
87:16	Utah	Haylee Cacciacarne (1) (unassisted)
	13:30 17:40	

2017 (2-1-0)

4	OLE MISS	0
	FLORIDA STATE	
	Nov. 10, 2017 Tallahassee, FL	1 3
	ATTENDANCE: 851	0
		AL AL MAS

Goals by period	1	2	Tot
Ole Miss	0 1	0	A W DW
Florida State	2	3	5
			1

	ԵՆԼ	TKTMP:	SUIVIIVIAR	Y
	1	3:45	FSU	Deyna Castellanos (16) (Clara,
			T	Robbins)
	2	27:49	FSU	Deyna Castellanos (17) (unassisted)
	3	69:20	FSU	Dallas Dorosy (8) (Adrienne
			100	Richardson; Kaycie Tillman)
	4	75:05	FSU	Kaycie Tillman (3) (Megan Connolly;
		MINE.		Adrienne Richardson)
1/2	5	85.20	FSII	Gabby Carle [1] (Anna Patten)

Shots:	Ole Miss 7	, Florida St	ate 19			
	Ole Miss Miller 2)	7 (Marnie	Merritt	7),	Florida	State

Nov. 17, 2017 Palo Alto, CA ATTENDANCE: 379				
Goals by period	1	2	Tot	
Arizona	0	0	0	
Florida State	1	1	2	

SCORING	SUMMAF	RY
1 43:35	FSU	Deyna Castellanos (18) (Kaycie
Tillman)		
2 78:01	FSU	Deyna Castellanos (19) (unassisted)
Shots: Ariz	ona 10, Fl	orida State 12
Saves: Ari	zona 5 (l	_ainey Burdett 5), Florida State 2

#1 STANFORD			1
FLORIDA STATE			0
Nov. 19, 2017 Palo Alt ATTENDANCE: 1485	o, CA		
Goals by period	1	5	Tot

Florida Stat	ie .	0	0	C
SCORING !	SUMMAF	RY		
1 78:24	STAN	Jordan Dibias	i (Tierna Dav	/idson)
01				

NCAA TOURNAMENT HISTORY

2018 SEMINOLES AT	THE COLLEGE CUP IN CARY, N
2018 (5-1-0) NATIONAL CHAMPIONS LOYOLA CHICAGO #5 FLORIDA STATE Nov. 09, 2018 Tallahassee, FL	Jeffers 3) #14 PENN STATE #5 FLORIDA STATE Nov. 23, 2018 Tallahasser ATTENDANCE: 2,209
ATTENDANCE: 760	Goals by period Penn Stae
Goals by period 1 2 Loyola Chicago 0 0 Florida State 0 1	Tot Florida State 0 1 SCORING SUMMARY 1 52:21 FSU Deyna
SCORING SUMMARY 1 51:56 FSU Anna Patten (4)	Tillman & Yujie Zhao)
Shots: Loyola Chicago 2, Florida State 26 Saves: Loyola Chicago 9 (Kate Moran 8, Team 1), Flo State 1 (Caroline Jeffers 1)	Shots: Penn State 8, Florida Saves: Penn State 4(Amano rida (Caroline Jeffers 2)
IIGE	1 #5 FLORIDA STATE

Saves: USF 5 (MARTINEZ, Sydney 5), Florida State (Caroline Jeffers 1)

Saves: USC 9 (Kaylie Collins 9), Florida State 3 (Caroline

#6 USC 1 #5 FLORIDA STATE.. Nov. 18, 2018 Tallahassee, FL ATTENDANCE: 1,479

Florida State

Shots: USC 12, Florida State 21

I (Caroline Jenera .	.,	The second		The state of the s			
LORIDA STATE LORIDA STATE 16, 2018 Tallahas NDANCE: 1,368			1 3	#5 FLORIDA STATE #1 STANFORD Nov. 30, 2018 Cary, N.C. ATTENDANCE: 10,811			
s by nerind	1	2	Tot	Goals by period	1	2	To

rida State	1	2	3	Stalliold 0 0
ie & WAGNER, Sabrir 40:09 FSU [62:59 FSU \	MEGRATH, Aub na) Dallas Dorosy (Yujie Zhao (7) Gloriana Villalo	5) (Gabby Car	le)	SCORING SUMMARY 1 28:04 FSU Gabby Carle (1) 2 41:43 FSU Malia Berkely (1) (Dey Castellanos) Shots: Florida State 11, Stanford 12 Saves: Florida State 1 (Caroline Jeffers 1), Stanfor (Alison Jahansouz 4)

1	#5 FLORIDA STATE			1
	#3 NORTH CAROLII	٧A		0
	Dec. 02, 2018 Cary, N	I.C.		
	ATTENDANCE: 12,512			
L				
	Goals by period	1	2	Tot
	Florida State	Ō	1	1
	North Carolina	0	0	0

State 28

a Dennis 4), Florida State

ĩ	SCORING SUMMARY
ī	1 59:53 FSU Dallas Dorosy (7) (Deyna
	Castellanos)
	Shots: Florida State 8, North Carolina 8
	Saves: Florida State 2 (Caroline Jeffers 2), North Carolina

A TRADITION OF EXCELLENCE: 2014 & 2018 National Champions • 11 College Cups (2003, '05, '06, '07, '11, '12, 13, '14, '15, '18, '20)

:OTA (2-T-O)
SOUTH ALABAMA
5 FLORIDA STATE
lov. 16, 2019 Tallahassee, FL

als by period		2	To
uth Alabama	0	0	
orida State	1	<u>a</u> 1 .	-
			416.40

סמודאחסכ	DUIVIIVIARY		
	Kristen McFarland (6)	(Jaelin Howell, Yujie	WHI I
Zhao) 2 58:48 Newton)	Kristen McFarland (7)	(Yujie Zhao, Abbey	M.

NEWCOTI
Shots: South Alabama 2, Florida State 20
Saves: South Alabama 7 (Justice Stanford 6, Team 1),
Florida State 1 (Caroline Jeffers 1)

#16 BROWN	0
#5 FLORIDA STATE	
Nov. 22, 2019 Tallahassee, FL	
ATTENDANCE: 1,231	

Goals by period	- WIN	2	Tot
Brown	0	0	
Florida State	1	1	2

	SCORING	SUMMARY	
1	1 28:40	Kristen McFarland (8) (Abbey New	ton, Deyna
	Castellano	s)	
	2 87:14	Kristen McFarland (9)	1 1 1 1 1 1 1 1 1 1 1 1 1 1 1 1 1 1 1

T	Shots: Brown 12, Florida State 21	ANC
1	Saves: Brown 7 (Kayla Thompson 7), Floric (Caroline Jeffers 1)	la State

	#17 USF	⊥
е	#5 FLORIDA STATE	2
	Nov. 24, 2019 Tallahassee, FL	
9	ATTENDANCE: 1,032	
2		

USF Florida State

٦	SC	ORING	SUMM	IARY —
	1	4:49	USF	Aubrey Megrath (5) Katie Kitching
	2	44:07	FSU	Jaelin Howell (5) Heather Payne
	3	52:22	FSU	Deyna Castellanos (12)
t	Sh	ots: USI	4, Flor	ida State 16

#7 UCLA	4
#5 FLORIDA STATE	0
Nov. 29, 2019 Tallahassee, FL	
ATTENDANCE: 2,079	

4	ATTENDANCE, E,OTO			
1	Goals by period UCLA Florida State	1 3 0	2 1 0	Tot 4 0
,	SCORING SUMMARY			

SC	DRING	SUMMA	\RY		
1	7:03	UCLA	Chloe Castaned		MiaFishe
	17:08	UCLA	Chloe Casta	neda	(5)Anika
	Iriguez				
3	31:11	UCLA	Mia Fishel (13)		
4	53:43	UCLA	Mia Fishel (14)	Vivian	a Villacorta
Sho	ots: Flo	ida Stat	e 7, Stanford 12		
Sav	ves: Fl	orida St	ate 2 (Caroline Je	effers	2), UCLA 2

2020 (4-1-0) NATIONAL RUNNER-UPS

MILWAUKEE	
#1 FLORIDA STATE	THE PERSON
May 1, 2021 Cary, N.C.	
ATTENDANCE: 114	

Goals by period	1	2	Tot
Milwaukee	0	0	0
Florida State	0	3	0

1	49:13	FSU	Kristen McFarland (1), Clara Robbins
2	76:03	FSU	Gabby Carle (1)
Q	70./12	EGII	Jaclin Howell (5)

Shots: Milwaukee 2, Florida State 20 Saves: Milwaukee 6, Florida State 0

#11 PENN STATE	1
#1 FLORIDA STATE	3
May 5, 2021 Cary, N.C.	
ATTENDANCE: 185	建

		200	10 All 17
Goals by period	1	2	Tot
Penn State	1	0	1
Florida State	1	2	3

Frankie Tagliaferri (10), Sam

Kristina Lynch (4), Yujie Zhao Clara Robbins (6), Gabby Carle

Shots: Penn State 2, Florida State 32 Saves: Penn State 8, Florida State 1

#9 DUKE	0
#1 FLORIDA STATE	
May 9, 2021 Cary, N.C.	
ATTENDANCE: 164	

Goals by period	ereles I	2	10T	20T	Tot
Duke	0	0	0	0	C
Florida State	0	0	0	0	C

Shots: Duke 2, Florida State 14 Saves: Duke 8, Florida State 0

#8 VIRGINIA	
#1 FLORIDA STATE	0
May 13, 2021 Carv. N.C.	

Goals by period	1	2	10T	20T	Tot
Virginia	0	0	0	0	0
Florida State	0	0	0	0	0

Shots: Virginia 9, Florida State 10 Saves: Virginia 2, Florida State 5

#11 SANTA CLARA	
#1 FLORIDA STATE	
May 13, 2021 Cary, N.C.	
ATTENDANCE: 5,000	

Goals by period 1 Santa Clara 0 Florida State 0	2 1 1	0	20T 0 0	101
---	-------------	---	---------------	-----

SCORING SUMMARY

Jenna Nighswonger (5), Yujie Zhao Kelsey Turnbow (10)

Shots: Santa Clara 6. Florida State 8 Saves: Santa Clara 1, Florida State 1



2020 SEMINOLES AT THE COLLEGE CUP IN CARY, N.C.

SEINIE OF SUMEDIA INFORMATION

A NOTE TO THE MEDIA, FANS AND OPPONENTS

Assistant Sports Information Director Bret Clein of the Florida State Sports Information Office is ready to assist you with any questions or requests you may have regarding the 2021 Women's Soccer program, almanac, coaches and student-athletes. Please do not hesitate to phone - (850) 644-5656, cell - (954) 802-4770 fax - (850) 644-3820, email - bclein@fsu.edu or write a letter to the Sports Information Office at PO Drawer 2195. Tallahassee, FL 32316. All package shipments should be sent to Florida State Sports Information, 403 Stadium Drive West, Room D0107, Tallahassee, Fla., 32306.

PLAYERS AND COACHES INTERVIEWS

All player and coach interviews must be arranged through the Florida State Sports Information Office by contacting Bret Clein at (850) 644-5656 or via cell at (954) 802-4770. Player's home phone numbers and cell phone numbers will not be given to members of the media. Players and coaches should not be called directly under any circumstances including contact through Facebook, Twitter or any other social media outlet.

HOW TO COVER THE SEMINOLES

Members of the media will be provided with weekly releases and games notes, while the alamanac will be available online at www. seminoles.com. Updated individual and team stats will be available immediately following every match. Game stories with a box score will be emailed and posted to the official athletic department website at www.seminoles.com following each match. If you would like to be included on an email list, please contact Bret Clein. Media wishing to cover the game from the press box or the stands do not need to request credentials for regular season home matches but seating will be provided for any media covering FSU women's soccer games on a first come basis. Credentials are required for all photographers wishing to gain field access during the game. Credentials are also required if Florida State hosts any NCAA Tournament matches. All home matches are played at the Seminole Soccer Complex (2,000). The complex is located just north of the Al Dunlap Athletic Training Facility off of Spirit Way. Guests may park in the Spirit Way parking lot located to the northeast of the Softball Complex or the parking garage located to the north of the Seminole Soccer Complex.

FSU ON THE WEB

All game stories, updated stats, weekly releases, photo galleries, live stat links and Seminole soccer news you could ever ask for is available 24 hours a day, seven days a week at www. seminoles.com, the official athletic website for Florida State University. Be sure to make Seminoles.com your first stop for all Florida State women's soccer information.

SPORTS INFORMATION DIRECTORY



Bret Clein Assistant SID/Soccer



Elliott Finebloom Asst. AD/SID & Digital Media



Chuck Walsh Deputy SID



Derek Satterfield Sr. Assoc. Communications Director



Steven McCartney **Assistant SID**



Christa Salerno Assistant SID

Contact Us At: Phone: 850-644-1403 / Fax: 850-644-

Address Inquiries To: Florida State Sports Information PO Drawer 2195 Tallahassee, FL 32316

Ship Overnight Packages To: Florida State Sports Information 403 Stadium Drive West, Room D0107 Tallahassee, FL 32306



Steve Stone

DIGITAL MEDIA DIRECTORY



Layne Herdt

UNIVERSITY & ATHLETIC ADMINISTRATION

Edward E. "Ed"

Burr, Chair



RICHARD MCCULLOUGH UNIVERSITY PRESIDENT

CINDY HARTMANN

DEPUTY DIRECTOR OF ATHLETICS FOR

ADMINISTRATION

VANESSA FUCHS

SENIOR ASSOCIATE

ATHLETICS DIRECTOR/SWA





ROSS COBB SENIOR ASSOCIATE ATHLETICS DIRECTOR/CFO





JIM CURRY SENIOR ASSOCIATE ATHLETICS DIRECTOR



FACULTY ATHLETICS REPRESENTATIVE



Jim W. Jorge Gonzalez



2021-22 FLORIDA STATE BOARD OF TRUSTEES

Maximo

Alvarez

Henderson



Vivian de las

Cuevas-Diaz

Kathryn

Ballard

Nastassia "Tazzy" Janvier



MICHELLE OSBORNE SENIOR ASSOCIATE ATHLETICS DIRECTOR FOR GOVERNANCE & COMPLIANCE



DR. MIKE BRADY



Deborah Sargeant



Bob Sasser



CATHY BADGER ASSISTANT ATHLETICS DIRECTOR



Craig

Mateer

John Thiel