



TABLE OF CONTENTS



FLORIDA STATE SOCCER: A TRADITION OF EXCELLENCE 2015 COLLEGE CUP - CARY, N.C.

Table of Contents1
FSU SOCCER
This Is FSU Soccer2
2014 National Champions
2014 National Champions
Seminoles in the Pros
Seminole Soccer Complex
Mary Ann Stiles & Barry Smith Team Bldg8
University & Athletic Administration9
Soccer Quick Facts
2015 Roster11
PLAYERS
Kirsten Crowley12
Cassie Miller14
Emma Koivisto16
Haylie Grant
Ari Hudson19
Olivia Bergau20
Megan Connolly21
Dallas Dorosy22
Macayla Edwards23
Holly Fritz24
Elin Jensen
Natalia Kuikka26
Kaycie Tillman27
Newcomers
COACHING STAFF
Head Coach Mark Krikorian32
Assistant Coach Mike Bristol36
Assistant Coach Morinao Imaizumi37

Director of Soccer Ops. Nathan Minion38
Director of Sports Medicine Robin Gibson38
Volunteer Assistant Armand Dikranian39
Support Staff40
2016 Photo Roster41
2015 REVIEW
2015 Season In Review42
2015 Final Stats
2015 Game Results
2015 ACC Season In Review47
2015 ACC Stat Leaders
2013 1100 3tat Beaders
OPPONENTS
All-Time Opponent Series Records49
THE RECORD BOOK
THE RECORD BOOK Florida State Record Book53 National Award Winners59
Florida State Record Book
Florida State Record Book53
Florida State Record Book
Florida State Record Book
Florida State Record Book
Florida State Record Book .53 National Award Winners .59 Honors & Awards .60 First Team All-Americans .65 Seminole Streaks .68 Scoring Records & Rankings .69 Endowed Scholarships .72
Florida State Record Book. 53 National Award Winners. 59 Honors & Awards. 60 First Team All-Americans. 65 Seminole Streaks. 68 Scoring Records & Rankings 69 Endowed Scholarships. 72 All-Time Letterwinners. 73
Florida State Record Book .53 National Award Winners .59 Honors & Awards .60 First Team All-Americans .65 Seminole Streaks .68 Scoring Records & Rankings .69 Endowed Scholarships .72 All-Time Letterwinners .73 All-Time Career Player Stats .74
Florida State Record Book. 53 National Award Winners. 59 Honors & Awards. 60 First Team All-Americans. 65 Seminole Streaks. 68 Scoring Records & Rankings 69 Endowed Scholarships. 72 All-Time Letterwinners. 73
Florida State Record Book .53 National Award Winners .59 Honors & Awards .60 First Team All-Americans .65 Seminole Streaks .68 Scoring Records & Rankings .69 Endowed Scholarships .72 All-Time Letterwinners .73 All-Time Career Player Stats .74 Season Recaps (1995-2015) .78

ALMANAC CREDITS

The 2016 Seminole Almanac is a publication of the Florida State University Sports Information Office. Written and edited by Scott Moriak, editing and research assistance by Elliott Finebloom, Steven McCartney, covers by Ty Osborne and page template designed by Grant Hawkins. Page layout designed by Scott Moriak. Featured Photographers: Jeff Romance, Perrone Ford, Phil Kelly, Ryals Lee, Maury Neipris, Larry Novey, Ross Obley and Shane Lardinois. Contributing Photographers: Don Feria - isiphotos, isiphotos, U.S. Soccer, Mark Novak-Western NY Flash, Chris Colvin-Washington Spirit, Wilf Thorne-Houston Dash, Mike Gridley-Boston Breakers, Robyn McNeil and Dennis Schneidler-Sky Blue FC, and the ACC. Printing by the FSU UPS Store.

MARK KRIKORIAN SOCCER ACADEMY

The Mark Krikorian Soccer Academy is driven by the desire to help young soccer players increase their confidence with the ball and love of the game. This is acomplished through a three part approach:

- 1. Providing an environment that challenges.
- 2. Striving daily to improve comfort on the ball.
- 3. Application of skill in game-like tactical situations.

The camp is under the direction of FSU Head Coach Mark Krikorian; a man whose experience and dedication to a beautiful game is reflected in his success as a Youth National Team Head Coach, a Professional WUSA Champion Head Coach, a collegiate Champion Head Coach, and the Director of the Academy.

The Mike Bristol Goalkeeper Academy runs sessions at all Mark Krikorian Soccer Academies. FSU Assistant Coach Mike Bristol's experience in developing six U.S. Youth National Team Goalkeepers is shared with the Goalkeeping Academy.

An emphasis is placed on creating a challenging and complete training environment. The Academy is designed to equip goalkeepers with the technique and tactics necessary for the position and to provide opportunities to apply the skills in a game situations. Coach Bristol uses a three-step process with goalkeepers: learning proper technique in a controlled environment (morning sessions), introducing tactical decision making principles in small groups (afternoon session), and playing in full-field matches (evening sessions).

It is Florida State's goal that every player leaves camp with a feeling of accomplishment, a better understanding of the game and an intensified passion for soccer.

To learn more information about the Mark Krikorian Soccer Academy and the dates and times of when the camps are offered, please call 850-645-3200 or go to the website at www. SeminoleSoccerCamps.com.





THIS IS FLORIDA STATE SOCCER



FLORIDA STATE ADVANCED TO THE 2015 COLLEGE CUP IN CARY, N.C.

ONE OF THE NATION'S BEST PROGRAMS

- Florida State soccer has come a long way since the program played its first game in 1995 blossoming into one of the top collegiate powers in the nation.
- Entering its 22nd season as a varsity sport, Florida State has become one of the premier destinations for many of the best women's soccer players in the United States and throughout the world.
- With nine all-time College Cup appearances (2003, 2005, 2006, 2007, 2011, 2012, 2013, 2014 & 2015), FSU is the only school in the nation to play in soccer's version of the 'Final Four' nine times in the last 13 seasons.
- FSU's nine College Cup appearances are tied for the fourth most in NCAA Tournament history and the most of any school in the ACC since 2003.
- Since 2000, the Seminoles have made 16 straight NCAA Tournament appearances, played in 14 'Sweet 16's' and advanced to the quarterfinal round 11 years in a row

 the longest active streak in the nation.

- In the program's 21-year existence, FSU has earned one national championship (2014), appeared in two other national championship games (2007 & 2013), captured four ACC Championships (2011, 2013, 2014 and 2015) and finished as the ACC regular season champions three times (2009, 2012 and 2014).
- FSU boasts an all-time postseason record of 53-14-2, good for a .783 winning percentage, the second highest winning percentage and the fourth most wins all-time in NCAA Tournament history.
- Over the last 13 years, Florida State has turned out 21 first team All-Americans from 17 different student-athletes, five Honda Award finalists, four Capital One Academic All-Americans, three National Freshmen of the Year and a MAC Hermann Trophy winner.
- Sixteen former Seminoles are currently playing in the National Women's Soccer League which began its inaugural season in April of 2013. Three were selected in the 2016 draft held in January including Carson Pickett (4th overall, Seattle Reign), Cheyna Williams (7th overall, Washington Spirit) and Michaela Hahn (9th overall, Western NY Flash).

ACC POWERHOUSE

- Florida State captured its first ACC Championship in 2011 defeating Wake Forest 3-1 in a penalty kick shootout. Seminole goalkeeper Kelsey Wys was named the Tournament MVP after stopping three of four Wake Forest penalty kicks.
- The Seminoles captured their second league title over a three-year span with a 1-0 victory over Virginia Tech in the 2013 ACC Championship. Dagny Brynjarsdottir scored the game-winner in the 36th minute, while Kassey Kallman claimed MVP honors after leading a backline that gave up just one goal in over 270 minutes.
- FSU earned its second-straight ACC Championship in 2014 with a 1-0 victory over Virginia. Carson Pickett scored the game's only goal in the 17th minute as the Noles earned their third conference tournament title.
- The Noles needed a 7-6 shootout victory to earn their fourth league title in 2015. After finishing 110 minutes against Virginia tied at 2-2, a PK save from Cassie Miller allowed Berglind Thorvaldsdottir to win it with a penalty kick.
- Florida State, Duke, North Carolina, Notre Dame and Virginia are the only teams in the ACC to play in multiple College Cups since 1992. The Seminoles lead the league with the most College Cup appearances (9) since 2003.
- Over the last 16 seasons only two schools in the ACC have more overall wins and wins against conference foes than Florida State.
- FSU has registered 14 top four finishes in the ACC since 2000 and has finished in the top four of the league standings 14 times over the last 15 seasons.
- Florida State is one of just five ACC schools to claim a league championship and following the Seminoles victory over Virginia Tech in 2013 became only the third school to win multiple ACC titles joining UNC and Virginia. FSU has played for the conference championship nine times in school history - second most all-time.



All-time College Cup appearances - most nationally since 2003.



FSU has produced 21 first team All-Americans over the last 13 years.



.785

The Seminoles' all-time NCAA Tournament winning percentage - 2nd highest all-time.



Consecutive weeks ranked in the NSCAA top 25 entering the 2016 season.





Consecutive Elite Eight appearances - the longest active streak in the nation.

FSU has registered 14 top four finishes in the ACC since 2000.



The average number of wins for Florida State dating back to 2000.



The Seminoles have finished the season ranked in the top 10 of the final NSCAA poll 11 years in a row.

- In 2009, Florida State captured its first ACC regular season title finishing league play with a record of 7-2-1 en route to earning the No. 1 seed in the conference tournament. The Seminoles registered their first outright regular season league title in 2012 after closing out the year with 24 points and an 8-2-0 record.
- · Among the other schools in the ACC, Florida State is second all-time for College Cup appearances (9), has the second highest all-time postseason winning percentage (.783) and is tied for the second most appearances (14) in the NCAA Round of 16 since 2000 including a string of 11 consecutive trips.

PLAYING ON THE BIGGEST STAGE

- At the 2007 College Cup in College Station, Texas, FSU and Southern California squared off in the national championship game in front of a sold out crowd of 8,225 fans.
- A crowd of 10,168 was on hand to witness Florida State's thrilling 3-2 victory over Virginia Tech in the semifinals of the 2013 College Cup in Cary, N.C. - the largest crowd to watch the Seminoles play in school history.
- The Tallahassee community continually fills the Seminole Soccer Complex with energy un-

- like any in the nation as single-game attendance has surpassed stadium capacity on 22 different occasions since 2000 including a school-record crowd of 4,582 on September 8, 2006 to watch Florida State defeat intra-state rival Florida.
- The Seminoles have ranked among the nation's attendance leaders for 15 consecutive years drawing more than 10,000 fans to the Seminole Soccer Complex 10 times in the last 14 years including a school record 18,971 fans in 13 games in 2015. FSU ranked in the top 25 nationally in both total home and average attendance following the 2015 campaign.

ONCE IN A LIFETIME OPPORTUNITIES

- In the summer of 2004, the Seminole soccer team spent two weeks traveling through Australia playing three games against the Australian Olympic team while visiting the Sydney Opera House, surfing the waters of the Gold Coast, hanging out with the koala bears and kangaroos and exploring the waterfalls of Springbrook National Park.
- During the summer months, many Seminoles continue to hone their skills in leagues across the country playing for a variety of teams in the W-League and Women's Premier Soccer League.

ALL-ACC FIRST TEAM SELECTIONS (since 2000)

North Carolina	42
Florida State	33
Virginia	31
Duke	19
Clemson	14
Wake Forest	13
Boston College	12
Maryland	
,	

ALL-ACC FRESHMEN TEAM SELECTIONS (since 2000)

North Carolina	30
Florida State	. 27
Duke	26
Virginia	24
Boston College	15
Wake Forest	
Clemson	13
Virginia Tech	12

NCAA TOURNAMENT ROUND OF 16 (since 2000)

North Carolina	16
UCLA	14
Florida State	14
Virginia	13
Notre Dame	
Texas A&M	12
Stanford	11
Penn State	11
Doubland	10

CONSECUTIVE ELITE 8 APPEARANCES (active streak)

Florida State1	1
Penn State	2
Texas A&M	2
Auburn	1
Mississippi	1
West Virginia	
Ohio State	
Loyola Marymount	1

TOP FOUR FINISHES IN THE ACC (since 2000)

III IIIE AGG (SINCE 2000)	
North Carolina	16
Florida State	14
Virginia Clemson	13
Clemson	6
Duke	5
Wake Forest	5
Duke Wake Forest Boston College	4





THIS IS FLORIDA STATE SOCCER

- Many Seminoles have gone on to represent their country at the international level including 2007 MAC Hermann Trophy winner and consensus All-American Mami Yamaguchi (Japan), Erin McNulty playing in goal for Team Canada as they captured the gold medal at the 2008 CON-CACAF qualifier, Dagny Byrnjarsdottir (Iceland) and current Seminoles Megan Connolly (Republic of Ireland), Emma Koivisto and Natalia Kuikka (Finland) playing with their respective Full National Teams.
- Tiffany McCarty, Toni Pressley and Casey Short won gold for the U.S. U-20 team at the 2010 CONCACAF championship followed by a gold medal winning performance by Kassey Kallman and the U.S. U-20 team at the 2012 CONCA-CAF qualifier.
- Former Noles played in the 2013 Women's Euro Championship - Dagny Brynjarsdottir (Iceland), Kirsten van de Ven (Netherlands) and Sanna Talonen (Finland).
- Playing soccer at Florida State also means making memories on the field that will last a lifetime...
 - -- Remembering what it felt like as you counted off the last five seconds at Percy Beard Stadium, knowing you just defeated the Gators on their home turf to advance to the school's first ever College Cup in 2003...
 - -- Remembering the game-winner scored on a diving header at home in double overtime to defeat Connecticut in 2007 sending FSU to its third consecutive College Cup...
 - -- Tiffany McCarty scoring the equalizer against Wake Forest in the 85th minute of the 2011 ACC Championship game to force overtime and then Kelsey Wys making three stops in penalty kicks to give the Seminoles their first league title in school history...
 - $\mbox{--}$ Rushing the pitch at FAU Stadium as the clock expired on a 1-0 victory against Virginia in 2014 as the Seminoles earned their first NCAA National Championship.

ACC WINS SINCE 2000	ACC FINALS SINCE 2000	COLLEGE CUP APPEARANCES	SWEET 16'S SINCE 2000	OVERALL WINS SINCE 2000
UNC123	UNC 10	UNC26	UNC16	UNC326
UVA101	FSU 9	FSU9	FSU14	ND299
FSU 97	UVA 5	ND6	UVA13	FSU 282
DUKE69	MD 2	UVA3	ND12	UVA254
WF66	VT 2	DUKE3	BC8	BC209
BC56	WF 2	NCSU2	DUKE8	DUKE195
VT51	CLEM 1	BC/VT/WF1	VT5	WF187
MD47	DUKE 1			VT176


NATION'S BEST FACILITIES

- The Mary Ann Stiles & Barry Smith team building is the home of the Florida State Soccer and Softball teams. The newly renovated building (completed in July of 2015) houses coaches' offices, locker rooms for both players and coaches, visiting team locker rooms, and training and equipment rooms, as well as a 'Tradition Room', video edit suite and a 598 square-foot classroom complete with the latest electronic equipment.
- The Moore Athletics Center is home to the Florida State Athletic Department housing all of FSU's support services under one roof from Academic Support to Student Services, allowing Seminole student-athletes a central location where they can get the help they need to thrive in all aspects of life.

- The Roger Holler Champions Training Center is a 15,000 square-foot training room with custom-built equipment, platforms and weights.
- Student-Athlete Academic Support focuses on all phases of academic and professional development, culminating with graduation and job placement or graduate school. SAAS personnel strive to provide programs that develop meaningful standards of scholarship, leadership, integrity and self-responsibility.
- The Don Fauls Athletic Training Room is used by all 20 Seminole varsity teams and features a 4,000 square-foot rehabilitation room, an 8' x 40' in-ground workout pool, a 9' x 16' in-ground warm and cold whirlpool and nine extremity whirlpools.



FSU CAPTURED THE 2015 ACC TITLE - ITS FOURTH LEAGUE CROWN IN THE LAST FIVE YEARS.





2014 NATIONAL CHAMPIONS

By: Jason Leturmy - FSU Sports Information

The quest is complete.

The Florida State women's soccer team are national champions! Senior Jamia Fields broke a scoreless tie in the 83rd minute and the second-ranked Seminoles (24-1-1) survived a late fury from the fourth-ranked Cavaliers (23-3-0) as Florida State captured its first national championship in program history with a 1-0 victory over Virginia on December 7 in the finals of the 2014 Women's College Cup inside FAU Stadium.

Cheyna Williams found Fields, who dribbled across the 18-yard box before sending a low-lining left-footed shot from just outside the box past a diving Morgan Stearns and inside the right post for the game's only goal. Williams, who was credited with an assist on the play, was named the College Cup's Most Outstanding Player on Offense. The junior forward finished FSU's postseason run with 13 points on six goals and one assist.

The goal for Fields was her third of the 2014 NCAA Tournament, while seven of her 14 career goals as a Seminole came in the postseason.

The Cavaliers did not go away quietly as they pushed for the equalizer in the final seven minutes. Following their last corner kick of the match, Danielle Colaprico sent a ball into the box that was played out to Morgan Reuther, who blasted a shot from 25 yards that sailed just high. Then with a minute and four seconds left, the final UVa chance came off the head of Veronica Latsko that went high and out of play.





For the sixth time in as many games in the NCAA Tournament, the Seminoles did not allow a goal. On Sunday, Florida State's defense was even better as they didn't even allow the Cavaliers to register a shot on frame. FSU joined the 2003 North Carolina Tar Heels as the only two schools to go through six games of the NCAA Tournament without allowing a goal.

And for the third time on the season, Florida State was able to hold the nation's best scoring team without a goal. All three of Virginia's losses on the year came at the hands of the Seminoles and all three times by identical 1-0 scores. Over the last 87 games UVa has played, the Cavaliers have been shut out five times with all five shutouts coming at the hands of Florida State.

The win for Florida State gives the Seminoles their first national championship in their third trip to the finals. The Garnet and Gold are the 10th different team to capture a women's national title as three of the last four women's champions have been first time winners. Florida State is the second team from the Atlantic Coast Conference to claim a national title.

Krikorian also made history on Sunday becoming just the second coach to win a national title at two different divisions as the 10-year head coach previously won back-to-back Division II championships with Franklin Pierce in 1994 and 1995. He joins Brian McManus who led UC San Diego to national titles at both the Division II and Division III levels. Krikorian becomes the first coach to perform the feat at two different schools.

Florida State outshot Virginia 8-7 for the match, while also holding the edge in corners at 7-6. Fields led all players on the afternoon with three shots, while Makenzy Doniak paced the Cavaliers with two shots in 69 minutes of action.

Six Seminoles landed on the College Cup All-Tournament Team as Fields and Williams were joined by Dagny Brynjarsdottir, Kristin Grubka, Cassie Miller and Isabella Schmid.

With the win, Florida State ended the 2014 season with 10 straight wins and a school-record 21-game (20-0-1) unbeaten streak.





NOLES IN THE PROS









AMANDA **DA COSTA**



CASEY



TIFFANY MCCARTY



BECKY **EDWARDS**



JAMIA **Fields**



TONI **Pressley**

FLORIDA STATE BORN



CARSON PICKETT



DAGNY **Brynjarsdottir**



KRISTIN GRUBKA



CHEYNA WILLIAMS



KELSEY WYS



TORI HUSTER



MICHAELA **HAHN**



JANICE CAYMAN

Below is a list of past Seminole student-athletes who have gone on to play professionally either in the United States or Internationally dating back to 2005 - the first year under head coach Mark Krikorian.

Tiana Brockway Dagny Brynjarsdottir Janice Cayman Megan Campbell Amanda Da Costa Becky Edwards Jamia Fields Katya Gokhman Kristin Grubka Michaela Hahn Tori Huster Iraia Iturregi Ines Jaurena Kassey Kallman Selin Kuralay Tiffany McCarty UMF Selfoss (Iceland)
Portland Thoms (U.S.)
Western NY Flash (U.S.)
Manchester City (England)
Chicago Red Stars (U.S.)
Orlando Pride (U.S.)
Orlando Pride (U.S.)
Ryazan VDV (Russia)
Syk Blue FC (U.S.)
Western NY Flash (U.S.)
Washington Spirit (U.S.)
Athletic Bilbao (Spain)
FCF Juvisy (France)
Boston Breakers (U.S.)
Melbourne Victory (Australia)
FC Kansas City (U.S.)
Vfi Wolfsburg (Germany)

2016 - NWSL Draft Carson Pickett..... Cheyna Williams..... Michaela Hahn.... Seattle Reign (U.S.)

Orlando Pride (U.S.)

FC Rosengard (Sweden)
Chicago Red Stars (U.S.)
Glasgow City (England)
Boston Breakers (U.S.)
KIF Orebro DFF (Sweden)
Fylkir (Iceland)
Carolina Elite Cobras (U.S.)
Chicago Red Stars (U.S.)
FC Rosengard (Sweden)
St. Louis Athletica (U.S.)
Washington Spirit (U.S.)
Ukayama Yunogo (Japan)

SEMINOLES IN THE DRAFT

Seattle Reign (1st Rd, 4) Washington Spirit (1st Rd, 7) Western NY Flash (1st Rd, 9) 2015 - NWSL Draft
Kristin Grubka. Sky Blue FC (2nd Rd, 10)
Jamia Fields. Boston Breakers (2nd Rd, 14)
2014 - NWSL Draft
Kassey Kallman FC Kansas City (1st Rd, 5)
Kelsey Wys. Western NY Flash (2nd Rd, 18)
2013 - NWSL Draft
Iiffany McCarty. Washington Spirit (1st Rd, 2)
Casey Short. Boston Breakers (1st Rd, 5)
Taylor Vancil. Chicago Red Stars (3rd Rd, 17)
2012 - WPS Draft
Tori Huster. Western NY Flash (2nd Rd, 8)
Toni Pressley. Philadelphia Independence (2nd Rd, 13)
2011 - WPS Draft
Amanda Da Costa. Washington Freedom (3rd Rd, 17)
2010 - WPS Draft
Becky Edwards. FC Gold Pride (2nd Rd, 12)
(denotes round, overall pick)

2016 SOCCER | PAGE 6



SEMINOLE SOCCER COMPLEX



- The 2016 Florida State soccer program enters its 18th season of playing within the friendly confines of the Seminole Soccer Complex, which is regarded as one of the best playing surfaces in the nation.
- Florida State owns a record of 175-25-8 (.861) at the Seminole Soccer Complex over the past 17 seasons. Since the arrival of head coach Mark Krikorian in 2005, the Seminoles are 127-9-5 (.918) when playing at home.
- The 2001 Seminoles posted the first undefeated season at home going a perfect 8-0-0, while the 2006 squad did not suffer a loss in 13 games but registered two ties. The 2012 team finished with a perfect 14-0-0 record at home setting the school record for the most home victories, while the Seminoles posted an unbeaten home record in 2013 (16-0-1) and 2015 (12-0-1).
- The Seminole Soccer Complex is home to the two longest home unbeaten streaks in school history. From 2005 to 2007, FSU recorded a 24-game unbeaten streak as the Garnet and Gold went 22-0-2, outscoring the opposition 76-10. Florida State enters the 2016 season with a 24-game unbeaten streak, with the last loss coming on September 5, 2014. The Seminoles posted a school-record unbeaten streak of 37 games (36-0-1) from 2011 to 2014, which sits ninth in NCAA history.
- Florida State has protected its home turf when it comes to hosting NCAA Tournament games posting an amazing 39-1-0 record all-time. FSU won its first 18 postseason matches inside the Seminole Complex and have won 21 consecutive postseason games at home. In front of two of the top 15 largest crowds in FSU history, the Seminoles clinched a spot in the College Cup in 2015 against Texas A&M (1,937) and also against Notre Dame in 2012 as the Seminoles advanced to their sixth College Cup in front of the largest home crowd to watch an NCAA Tournament match (2,019).
- A school record crowd of 4,582 was on hand in a 1-0 victory over the Florida Gators back on September 8, 2006.
- Over the last seven seasons, FSU has played in front of a sold out stadium crowd of 2,000 10 times. Capacity crowds were on hand to witness a trio of 1-0 victories over Duke (2,300), Florida (2,243) and Notre Dame (2,019) in 2012. Fans witnessed a nail biter against North Carolina back in 2009 as Ella Stephan recorded the golden goal with just 12 seconds remaining in double overtime to give FSU a 3-2 win over the Tar Heels.
- The Seminole Soccer Complex unveiled a brand new video scoreboard in 2006 displaying video clips, live video, animation, player headshots, graphics and statistics in 4.3 trillion colors.
- Adjacent to JoAnne Graf Field, the Seminole Soccer Complex is located between Dick Howser Stadium and Mike Long Track on Spirit Way. The facility can be accessed from both Spirit Way and Stadium Drive.

HOME ATT	ENDANCE YEAR	R-BY-YEAR	
Year	Dates	Total	Average
1995	5	2,922	584
1996	10	5,106	511
1997	6	3,064	511
1998	11	4,598	418
1999	9	3,170	352
2000	11	8,799	800
2001	8	4,515	564
2002	15	12,422	828
2003	10	8,651	865
2004	14	11,171	798
2005	10	9,345	934
2006	13	17,399	1,338
2007	13	13,180	1,013
2008	10	8,441	844
2009	14	15,418	1,101
2010	12	10,824	902
2011	11	10,550	959
2012	14	17,088	1,221
		17,087	
		18,054	
2015	13	18,971	1,459

ALL-TI	ME RECO	RDS				
Year	Home	Away	Neutral	ACC(h)	NCAA(h)	Overall
1995	2-3-0	0-8-1	2-3-0	0-2-0		4-14-1
1996	6-4-0	6-2-0	0-1-1	2-2-0		12-7-1
1997	4-2-0	3-9-0	1-1-0	0-2-0		8-12-0
1998	3-6-2	3-4-1	1-1-0	0-3-0		7-11-3
1999	5-3-1	4-6-0	0-1-0	0-2-1		9-10-1
2000	9-2-0	5-4-1	0-2-1	2-2-0	1-0-0	14-8-2
2001	8-0-0	5-5-0	2-3-1	3-0-0		15-8-1
2002	8-5-2	4-1-1	1-1-0	1-3-0	2-0-0	13-7-3
2003	8-2-0	6-4-1	3-2-0	3-0-0	2-0-0	17-8-1
2004	10-4-0	2-1-1	0-0-2	4-2-0		12-5-3
2005	9-1-0	8-1-1	3-2-0	5-1-0	1-0-0	20-4-1
2006	11-0-2	5-2-1	2-2-1	2-0-2	4-0-0	18-4-4
2007	12-1-0	2-3-3	4-2-0	4-1-0	4-0-0	18-6-3
2008	8-2-0	7-1-1	2-0-2	4-1-0	1-0-0	17-3-3
2009	13-1-0	4-3-1	2-1-0	5-0-0	3-1-0	19-5-1
2010	10-1-1	5-4-0	1-1-0	4-0-1	3-0-0	16-6-1
2011	9-2-0	6-4-0	3-1-1	3-2-0	2-0-0	18-7-1
2012	14-0-0	6-2-0	0-2-0	5-0-0	4-0-0	20-4-0
2013	16-0-1	4-1-2	3-1-0	7-0-0	4-0-0	23-2-3
2014	13-1-0	7-0-1	4-0-0	5-0-0	4-0-0	24-1-1
2015	12-0-1	4-2-2	2-1-1	4-0-1	4-0-0	18-3-4

Totals ... 190-40-10 96-67-18 36-28-10 **TOP 15 HOME ATTENDANCES**

Date	Team	Result	Attendance
9/8/2006	Florida	W, 1-0	4,582
9/5/2014	Florida	L, 1-2	3,569
9/13/2012	Duke	W, 1-0	2,300
8/31/2012	Florida	W, 1-0	2,243
8/28/2015	Southeastern Louis	iana W, 3-0	2,194
9/4/2015	Texas A&M	W, 3-1	2,090
10/11/2015	North Carolina	W, 1-0	*2,034
11/23/2012	Notre Dame	W, 1-0	^2,019
9/10/2010	Florida	L, 1-2 (OT)	2,000
11/27/2009	Notre Dame	L, 0-2	~2,000
10/22/2009	North Carolina	W, 3-2 (2OT)	2,000
11/27/2015	Texas A&M	W, 5-0	~1,937
9/27/2007	North Carolina	L, 1-2 (OT)	1,925
9/22/2005	North Carolina	L, 1-4	1,912
10/1/2006	Virginia Tech	W, 2-1	1,895

63-23-5

39-1-0 304-132-34

^{*} Largest daytime crowd in FSU soccer history; ~ NCAA Tournament match ^ Largest NCAA Tournament crowd in FSU history



STILES & SMITH TEAM BUILDING





- The Mary Ann Stiles & Barry Smith team building is the home of the Florida State Soccer and Softball teams housing the coaches' offices, which overlook both the soccer and softball fields, reception area, large team and coaches locker rooms, visiting team locker rooms and training and equipment rooms. Renovations and expansion of the second floor were completed in July of 2009, while ground floor renovations to the soccer and softball locker rooms, as well as the athletic training room were completed in August of 2015.
 One of ESU's most celebrated and renowned alumni couples. Mary Ann Stiles and Barry.
- One of FSU's most celebrated and renowned alumni couples, Mary Ann Stiles and Barry Smith epitomize the ultimate in professional and athletic achievement. A pioneer in fundraising for women's athletics, Mary Ann Stiles was among the first Golden Chiefs to financially support the women's programs at Florida State. Barry Smith was instrumental in building the Varsity Club and was one of the first inductees into FSU's Hall of Fame. This splendid central edifice of the Seminole Soccer/Softball Complex proudly bears their names



- The expanded second floor includes additional office space, meeting rooms, tradition
 space, a video edit suite, a 598 square foot classroom furnished with transferable desks
 and chairs, dry erase boards, projection screen and the latest in electronic equipment
 complete with HD capabilities and surround sound. The building also includes team
 lounges for both the Seminole soccer and softball teams equipped with HD-television
 screens, computer monitors with wireless capabilities and surround sound.
- The 'Tradition Room', located at the forefront of the team building on the second floor, covers more than 840 square feet showcasing the successful history of both the Florida State soccer and softball programs. Fans from all over will be greeted to the stories of great players, award winners and tremendous teams of the past. Trophies and plaques depicting the success of both programs are on display throughout the room.
- A satellite athletic training room is located on the first floor in close proximity to both soccer and softball locker rooms equipped with state-of-the-art modalities including four treatment tables and stainless steel whirlpools.







UNIVERSITY & ATHLETIC ADMINISTRATION



JOHN THRASHER UNIVERSITY PRESIDENT



STAN WILCOX
VICE PRESIDENT/
DIRECTOR OF ATHLETICS



Edward E. "Ed" Lesl Burr, Chair



2016-17 FLORIDA STATE BOARD OF TRUSTEES

Leslie 'Les"Pantin, Vice Chair



Maximo Alvarez



Kathryn Ballard



CINDY HARTMANN
DEPUTY DIRECTOR OF ATHLETICS
FOR ADMINISTRATION



KARL HICKS
DEPUTY DIRECTOR OF ATHLETICS
FOR EXTERNAL OPERATIONS



illiam "Billy" Buzzett



Emily Fleming "June" Duda



Susan Fiorito



Joseph "Joe" Gruters



MATT BEHNKE SENIOR ASSOCIATE ATHLETICS DIRECTOR FOR BUSINESS/CFO



MONK BONASORTE
SENIOR ASSOCIATE
ATHLETICS DIRECTOR



Mark Hillis



Craig Mateer



Molina



Bob Sasser



Sembler



JIM CURRY
SENIOR ASSOCIATE ATHLETICS
DIRECTOR FOR GOVERNANCE &
COMPLIANCE



VANESSA FUCHS SENIOR ASSOCIATE ATHLETICS DIRECTOR/SWA



DR. GREG BEAUMONT SENIOR ASSOCIATE ATHLETICS DIRECTOR/ ASSOCIATE DEAN



PAMELA L. PERREWE'
FACULTY ATHLETICS
REPRESENTATIVE



SOCCER QUICK FACTS

SID INFORMATION			2016 SCHEDULE
Soccer SIDScott Moriak	Fri	Aug. 19	at Texas A&M8:30 p.m.
Phone Number(850) 644-2016	Thurs	Aug. 25	at Vanderbilt8:30 p.m.
Fax Number	Sun	Aug. 28	at Middle Tennessee State3:00 p.m.
Cell Phone			
Email Address	Fri	Sept. 2	Florida7:00 p.m.
Mailing Address	Mon	Sept. 5	at South Alabama6:00 p.m.
403 Stadium Drive West Room D0107	Thurs	Sept. 8	UConn7:00 p.m.
Tallahassee, FL 32306	Sun	Sept. 11	Troy4:00 p.m.
Athletic Websitewww.seminoles.com	Thurs	Sept. 15	Mercer7:00 p.m.
Soccer Twitter@FSU_Soccer	Sun	Sept. 18	Miami*1:00 p.m.
InstagramNoleSoccer	Thurs	Sept. 22	Wake Forest*7:00 p.m.
Facebookwww.facebook.com/FSUSoccer	Sun	Sept. 25	Virginia*1:00 p.m.
Conference Soccer SID		•	
Email Address	Sat	Oct. 1	at Pitt*7:00 p.m.
Conference Websitewww.theacc.com	Thurs	Oct. 6	at Boston College*7:00 p.m.
UNIVERSITY INFORMATION	Sun	Oct. 9	at Syracuse*1:00 p.m.
LocationTallahassee, Fla.	Sat	Oct. 15	at NC State*3:00 p.m.
Symbol	Thurs	Oct. 20	Duke*
Colors	Sun	Oct. 23	Louisville*1:00 p.m.
Enrollment	Thurs	Oct. 27	at North Carolina*7:00 p.m.
PresidentJohn Thrasher	illuis	Oct. 27	at North Caronna
Athletics DirectorStan Wilcox			ACC Tournament
Senior Associate Athletic Director/Soccer Oversight Monk Bonasorte	Sun	Oct. 30	Quarterfinals
ConferenceAtlantic Coast Conference	Fri-Sun	Nov. 4-6	Semifinals/FinalsTBA
National Affiliation (Division) Division I	TTI-Suii	1101. 4-0	(WakeMed Soccer Park - Cary, N.C.)
SOCCER INFORMATION	* denotes	ACC match	All Match Times EST; (bold denotes home match)
Home Field/CapacitySeminole Soccer Complex/2,000	denotes	ACC IIIatcii, I	An Materi Times Est, (bold denotes nome materi)
Head Coach		20	015 FINAL ACC TEAM STATS
Alma Mater	Goals		
Record at Florida State211-45-22 (12th Season)	Assists		
Career Coaching Record	Shots		455 (2nd)
National Championships2014 (FSU), 1994-95 (Franklin Pierce)	Points		197 (2nd)
Assistant Coach Mike Bristol (Eighth Season)	Saves		51 (11th)
Assistant Coach Morinao Imaizumi (Fourth Season)	Goals A	gainst Averag	ge
Volunteer Assistant Coach:Armand Dikranian (Fourth Season)	Goals A	llowed	
Director of Soccer OperationsNathan Minion (Fifth Season)	Shutouts	s	
Soccer Office Phone Number(850) 645-7205	Corner l	Kicks	157 (2nd)
TEAM INFORMATION			
2015 Overall Record			RETURNING STAT LEADERS
2015 Conference Record/Finish6-1-3/2nd			
2015 ACC TournamentChampions			Megan Connolly (10)
Defeated North Carolina 2-1			
Tied Virginia 2-2 (won 7-6 on penalty kicks)			Megan Connolly (67)
2015 NCAA Tournament Semifinalist	Game-V	Vinning Goal	lsMegan Connolly (4)
Defeated Evansville 3-0			AAAC TAR RETURNEEC
Defeated South Alabama 5-0	77:	0 1	2016 TOP RETURNEES
Defeated Auburn 2-0 Defeated Texas A&M 5-0			R-SeniorDefenderGoalkeeper
Lost to Duke 2-0			-
LOSE to Duke 2-0			Junior Defender
Letterwinners Returning/Lost			Sophomore Midfielder
Starters Returning/Lost			Sophomore Midfielder
All-Time School Record (Yrs)322-135-38/.689 (21)			Sophomore Midfielder
All-Time ACC Record (Yrs)100-65-20/.595 (21)			SophomoreForward/MidfielderSophomoreMidfielder
All-Time NCAA Record (Yrs)53-14-2/.783 (16)	Dallas D	,0108y	



16 ROS

No.	Name	Pos.	Ht.	Yr.	Hometown/Last School
1	Amanda Kopale	GK	5-7	GR	
2	Haylie Grant	MF	5-6	JR	Brentwood, Calif./Heritage HS
3					Cork, Ireland/Christ King Girls Secondary School
4					
5	Elin Jensen	F/MF	5-7	SO	Reykjavik, Iceland/Menntaskólinn í Reykjavík
					Nisshin, Japan/Tomioka HS
7					Fort Lauderdale, Fla./St. Thomas Aguinas HS
8	Heidi Kollanen	F/MF	5-4	FR	Tampere, Finland/Sammon Keskuslukio
9	Ari Hudson	D/MF	5-4	IR	Portland, Ore /Jesuit HS

8	Heidi Kollanen	F/MF	5-4	FR	Tampere, Finland/Sammon Keskuslukio
9					Portland, Ore./Jesuit HS
10	Deyna Castellanos	F	5-7	FR	Maracay, Venezuela/U.E.P. Moral y Luces
11					Ashburn, Va./Stone Bridge HS
12	Kaycie Tillman	MF	5-6	SO	Rowlett, Texas/Bishop Lynch HS
13	Taylor Hallmon	D	5-9	FR	Panama City, Fla./A. Crawford Mosley HS
14	Natalia Kuikka	D/MF	5-6	SO	Kemi, Finland/Kemin Lyseon Lukio
15	Olivia Bergau	D/MF	5-6	SO	Merritt Island, Fla./Merritt Island HS
16	Briana Alston	D	5-10	FR	Ashburn, Va./Stone Bridge HS
17					Liberty Township, Ohio/Stephen T. Badin HS
18	Macayla Edwards	D/MF	5-7	SO	Palm Beach Gardens, Fla./William T. Dwyer HS
19					San Diego, Calif./Del Norte HS
20	Kristen McFarland	F	5-10	FR	Powell, Ohio/Oletangy Liberty HS
22	Kirsten Crowley	D	5-5	R-SR	Panama City Beach, Fla./J.R. Arnold HS
23					Helsinki, Finland/Mäkelänrinne Sport HS
26	Clara Dahkina	D	F 7	ED	Stafford Va /Colonial Force LIC

COACHING STAFF

Head Coach: Mark Krikorian (12th Season)...... St. Anselm College (1983) Director of Operations: Nathan Minion (5th Season)......LSU (2010)

ALPHABETICAL ROSTER

NUMERICAL ROSTER

No.	Name	Pos.	Ht.	Yr.	Hometown/Last School
16	Briana Alston	D	5-10	FR	Ashburn, Va./Stone Bridge HS
15	Olivia Bergau	D/MF	5-6	SO	Merritt Island, Fla./Merritt Island HS
17	Malia Berkely	D/MF	5-8	FR	Liberty Township, Ohio/Stephen T. Badin HS
10	Deyna Castellanos	F	5-7	FR	Maracay, Venezuela/U.Ê.P. Moral y Luces
3	Megan Connolly	MF	5-8	SO	Cork, Ireland/Christ King Girls Secondary School
22	Kirsten Crowley	D	5-5	R-SR	Panama City Beach, Fla./J.R. Arnold HS
7	Dallas Dorosy	MF	5-7	SO	Fort Lauderdale, Fla./St. Thomas Aquinas
18	Macayla Edwards	D/MF	5-7	SO	Fort Lauderdale, Fla./St. Thomas Aquinas Palm Beach Gardens, Fla./William T. Dwyer HS
4	Holly Fritz	MF	5-5	SO	
2	Haylie Grant	MF	5-6	JR	Brentwood, Calif./Heritage HS
13	Taylor Hallmon	D	5-9	FR	
9	Ari Hudson	D/MF	5-4	JR	Portland, Ore./Jesuit HS
5	Elin Jensen	F/MF	5-7	SO	Reykjavik, Iceland/Menntaskólinn í Řeykjavík
23	Emma Koivisto	D	5-6	JR	Helsinki, Finland/Mäkelänrinne Sport HS
8	Heidi Kollanen	F/MF	5-4	FR	Tampere, Finland/Sammon Keskuslukio
1	Amanda Kopale	GK	5-7	GR	Ĉape Coral, Fla./ Nova Southeastern
14	Natalia Kuikka	D/MF	5-6	SO	Kemi, Finland/Kemin Lyseon Lukio
20	Kristen McFarland	F	5-10	FR	Powell, Ohio/Oletangy Liberty HS
38	Cassie Miller	GK	5-11	R-JR	Cave Creek, Ariz./Cactus Shadows HS
19	Doriana Moul	D/MF	5-2	FR	San Diego, Calif./Del Norte HS
11	Julia Phillips	MF	5-6	FR	Ashburn, Va./Stone Bridge HS
26	Clara Robbins	D	5-7	FR	Stafford, Va./Colonial Forge HS
6					Nisshin, Japan/Tomioka HS
12	Kaycie Tillman	MF	5-6	SO	Rowlett, Texas/Bishop Lynch HS

PRONUNCIATION GUIDE

1	Amanda Kopale	Co-Pell
7	Dallas Dorosy	Door-see
		Day-nuh Cast-eh-yawn-os
		Burg-OW
		Door-ee-anna Mawl
23	Emma Koivisto	COY-vis-toe
HC	Mark Krikorian	kruh-CORE-ee-an

5	Elin Jensen	Eh-leen Yensen
8	Heidi Kollanen	Hay-dee Coal-an-en
14	Natalia Kuikka	Qweek-uh
16	Briana Alston	Bree-awh-nuh
22	Kirsten Crowley	Kear-stin
		MORE-ee-now ee-MY-zoo-mee

22 • KIRSTEN GROWLEY

DEFENDER/MIDFIELDER • 5-5 • R-SENIOR • PANAMA CITY, FLORIDA • J.R. ARNOLD HS





2015 HIGHLIGHTS:

- * Started 24 games as the team captain for the Seminoles during her redshirt junior season as FSU advanced to the College Cup for the fifth consecutive season.
- * Set career highs in both points (11), goals (3) and assists (5) as Florida State won the ACC Championship for the third year in a row.
- * Named ACC Defensive Player of the Week on August 25 after the Noles opened the season with two victories at the Lobo Invitational in Albuquerque, N.M., and again on September 29 after FSU defeated No. 7 Clemson (3-1) and No. 16 Notre Dame (1-0).
- * Recorded the second multi-point game of her career on August 28 against Southeastern Louisiana, assisting on Kaycie Tillman's goal in the second minute and scoring one of her own in the 56th minute off of a corner kick from Megan Connolly.
- * Combined with Connolly again on August 30 as the duo scored on a corner kick at Florida in the 75th minute.
- * Assisted on the game-tying goal by Natalia Kuikka in the 67th minute against No.
- 3 Texas A&M as the Noles would go on to defeat the Aggies, 3-1, on September 4.
- * Passed to Michaela Hahn who scored from 30 yards for the game-winner at UNC Greensboro on September 17.
- * Recorded two assists for the first time in her career on October 3 in a 6-0 win over Pitt. She was part of Dallas Dorosy's scoring chance in the 38th minute and along with Dorosy, found Berglind Thorvalsdottir for FSU's final goal of the game at 89:52.
- * Scored an unassisted goal in the 67th minute against No. 1 Virginia on Nov. 8 in the ACC Championship game, putting home a loose ball in front of the net after a corner kick was unable to be secured or cleared by the Cavaliers.
- * Later that game, she converted the fifth penalty kick for FSU, enabling the Noles to defeat No. 1 Virginia, 7-6 in PKs, to earn the school's third consecutive ACC

Championship and fourth title overall.

- * Helped the Noles set two NCAA Tournament records with 10 consecutive shutouts and a consecutive scoreless streak of 931:47 in postseason play.
- * The most accurate shooter on the team as over 57% of her shots were on goal this season (12-of-21).
- * Leader on the FSU defense that allowed only 15 goals on the season, finishing No. 10 in the NCAA in shutout percentage (0.60) and No. 12 in goals against average (0.58).

2014 HIGHLIGHTS:

- * Started all 26 games, playing every single minute of the season, on the defensive backline as the Seminoles earned their first NCAA National Championship in program history.
- * An anchor on a defense that led the ACC and finished second in the NCAA with a 0.34 goals-against average.
- * Florida State surrendered only nine goals on the season, setting a program record.
- * The Seminoles did not allow a goal in all six games of the 2014 NCAA Tournament, becoming just the second team to win a national championship (2003 North Carolina) by posting six shutouts in the NCAA postseason.
- * The Noles recorded a program-record 19 shutouts on the season, including the final seven games of the season.
- * Helped Florida State to a 9-0-1 record in conference play, its first undefeated conference season in program history, as the Noles allowed just two goals in ten conference games a 2-1 victory over No. 9 Virginia Tech and a 1-1 tie at No. 5 North Carolina.
- * Had the first multi-point game of her career on November 21 as she scored a goal and posted her first career assist against Northeastern in the second round of the NCAA Tournament.
- * She assisted on Cheyna Williams' goal in the first half against the Huskies, and added a goal of her own in the 54th minute as the Noles earned a 3-0 win.

2013 HIGHLIGHTS:

- * Appeared in 26 matches making 19 starts, all in the backline, in her first collegiate season at Florida State.
- * Recorded 2,052 minutes on the pitch the eighth most minutes played on the team in 2013...one of eight Seminoles to finish the season with over 2,000 minutes on the pitch.
- * Made her collegiate debut in the season opener against Oregon State playing 50 minutes...earned her first collegiate start in the second game of the season at home against Auburn.
- * Part of the Seminole backline that finished the season ranked in the top 25 nationally in goals against average (11th .551) and shutout percentage (23rd 0.536).

OVERALI	L CAREER						,
	MP/MS	SH	G	A	PTS	GWG	GWA
2013	26/19	5	1	0	2	1	0
2014	26/26	11	1	1	3	0	1
2015	24/24	21	3	5	11	0	1
TOTAL	76/69	37	5	6	16	1	2
ACC GAN	IES ONLY						
	MP/MS	SH	G	A	PTS	GWG	GWA
2013	13/13	1	0	0	0	0	0
2014	10/10	2	0	0	0	0	0
2015	9/9	6	0	2	2	0	0
TOTAL	32/32	9	0	2	2	0	0
NCAA TO	URNAMEN	IT					
	MP/MS	SH	G	A	PTS	GWG	GWA
2013	6/0	2	0	0	0	0	0
2014	6/6	4	1	1	3	0	1
2015	5/5	2	0	0	0	0	0
TOTAL	17/11	8	1	1	3	0	1



22 • KIRSTEN CROWLEY

DEFENDER/MIDFIELDER • 5-5 • R-SENIOR • PANAMA CITY, FLORIDA • J.R. ARNOLD HS

CROWLEY'S CAREER-HIGHS

Points	3 (Twice - last SE Louisiana, 8/28/15)
Goals	1 (Five times - last vs. Virginia, 11/8/15)
Assists	2 (Pitt, 10/3/15)
Shots	5 (SE Louisiana, 8/28/15)
SOG:	2 (Three times - last vs. Virginia, 11/8/15)

- * Helped lead FSU to 15 shutouts including five during the postseason when combining both ACC Tournament (2 games) and NCAA Tournament (3 games) matches.
- * The Seminoles closed out the 2013 season allowing just 16 goals, the third fewest allowed in school history, while establishing the school record for goals against average at 0.55.
- * Finished the season with five shots as four went on goal for a team-best .800 shots on goal percentage.
- * Registered her first career goal against UCF scoring the game-winner in overtime to defeat the Knights 1-0...one of four golden goals scored by the Seminoles in 2013.
- * Garnered ACC Player of the Week honors for her game-winning heroics against UCF and for helping the Seminoles post back-to-back shutouts against two intrastate rivals (UF and UCF).
- * Played in all six NCAA Tournament games as the Seminoles advanced to the national finals for the second time in school history.

2012 HIGHLIGHTS:

* Redshirted the 2012 season.

HIGH SCHOOL:

- * Led J.R. Arnold to the state playoffs in her final three years including a berth in the Regional Semifinals as a sophomore (2009-10) and a junior (2010-11).
- * Tallied 116 career goals...named team MVP as a sophomore and junior, earned Best Offensive Player accolades as a freshman.
- * Named All-State as a senior and All-County all four years.
- * Served as team captain as a senior.
- * Also competed in track and field for two years running a leg on the 4x400 relay team that set a school record.
- * Four-year member of the National Honor Society earning the Academic Achievement Award for accumulating a GPA of 3.5 or higher for three years...two-year member of the Anchor Club.

U.S. NATIONAL TEAM:

 * Participated with the U-23 WNT at a camp in May of 2016.

CLUB/ODP:

- * Member of the Florida ODP state team 94
- * Played club soccer with Bay United Soccer Club and Creeks Clash Soccer Club.
- * Served several years as captain, named MVP and earned the Sportsmanship Award with Bay United.

PERSONAL:

- * Daughter of Steve and Kathy Crowley
- * Father Steve holds the school record in track as a member of the 4x100 relay team at Rochester Institute of Technology.
- * Majoring in Business Marketing.

HONORS & AWARDS

- * Team Captain (2015, 2016)
- * All-ACC Second Team (2015)
- * ACC All-Tournament Team (2015)
- * NSCAA All-Southeast Region Second Team (2015)
- * NSCAA Scholar All-South Region Second Team (2015)
- * CoSIDA Academic All-District IV First Team (2015)
- * ACC Academic Honor Roll (2012-13, 2013-14, 2014-15)
- * ACC Player of the Week (9/3/13)
- * ACC Defensive Player of the Week (8/25/15, 9/29/15)
- * Sunshine Soccer News Player of the Week (9/3/13)
- * TopDrawerSoccer Team of the Week (9/3/13, 12/1/15)





38 • CASSIE MILLER

GOALKEEPER • 5-11 • R-JUNIOR • CAVE CREEK, ARIZONA • CACTUS SHADOWS HS





2015 HIGHLIGHTS:

- * Started all 25 matches of the season in goal for Florida State as the Noles advanced to the College Cup for the fifth consecutive season.
- * Anchored an FSU defense that tied for first in the ACC with 15 shutouts, good for 10th best in the NCAA on the season.
- * Recorded eight solo shutouts to increase her career total to 27, second-most in FSU history in just her first two seasons as a Seminole.
- * Helped the Noles record three separate streaks of over 400 minutes without allowing opponents to score a goal 503:39 from September 24 to October 17, 472:40 from September 4 to September 24 and 415:45 from November 8 to December 4.
- * Set a pair of NCAA Tournament records as the Seminoles registered 10 consecutive shutouts in the postseason, as well as held opponents without a goal for 931:47 of play during the NCAA Tournament. Those records surpassed the 2003-04 North Carolina team that had eight straight shutouts and 829:31 without a goal over two seasons.
- * Earned her first ACC weekly honor on October 13 as she helped lead the Noles to a 1-0 victory over No. 1 North Carolina on October 11. Miller assisted on the game's only goal in the 79th minute the first assist of her career as her dropkick found Berglind Thorvaldsdottir behind the UNC backline and the forward put it in the back of the net on her first touch. It marked the second time in school history that FSU has defeated the No. 1 team in the country.
- * Posted six shutouts in ACC play No. 22 Duke, No. 16 Notre Dame, Pitt, NC State, No. 1 North Carolina and No. 7 Virginia Tech and had seven shutouts against teams ranked, or receiving votes, in the NSCAA poll.
- * Made a season-high seven saves at No. 2 Virginia on October 25, holding the Cavaliers without a goal in the run of play despite the Seminoles playing with 10 members for over 60 minutes after a red card and subsequent PK conversion led to a 1-0 win for UVA.
- * Stopped a penalty kick from UVA's Meghan Cox in the seventh round of the shootout in the ACC Championship, setting the stage for Berglind Thorvaldsdottir to

OVERALL CAREER									
	MP/MS	MIN	SV	GA	GAA	SO	W-L-T		
2014	26/26	2375:24	44	9	0.34	19	24-1-1		
2015	25/25	2219:02	48	15	0.61	8	18-3-4		
TOTAL	51/51	4594:26	92	24	0.44	27	42-4-5		
400.04	MEC ON	v							
ACC GA	MES ONL	Y							
	MP/MS	MIN	SV	GA	GAA	SO	W-L-T		
2014	10/10	920:00	14	2	0.20	8	9-0-1		
2015	10/10	928:00	27	5	0.48	4	6-1-3		
TOTAL	20/20	1848:00	41	7	0.34	12	15-1-4		
NCAA T	DURNAMI	ENT							
	MP/MS	MIN	SV	GA	GAA	SO	W-L-T		
2014	6/6	540:00	10	0	0.00	6	6-0-0		
2015	5/5	420:46	3	2	0.43	2	4-1-0		
TOTAL	11/11	960:46	13	2	0.19	8	10-1-0		

score in the bottom of the round to secure FSU's 7-6 victory in PKs over No. 1 Virginia for the Seminoles' third ACC Championship in a row and fourth title overall.

- * There were 13 games where the opponents were limited to two shots on goal or fewer, including four matches where the opponent finished with zero shots on frame
- Southern Cal (Aug. 23), Southeastern Louisiana (Aug. 28), Grand Canyon (Sept. 13) and No. 21 Texas A&M (Nov. 27).
- * Finished No. 17 in the NCAA with a .608 goals-against average, good for No. 4 in the ACC.

2014 HIGHLIGHTS:

- * Played every minute of the season in goal for the Seminoles as Florida State posted a 24-1-1 record and earned its first NCAA National Championship in program history.
- * Directed an FSU defense that led the ACC and finished second in the NCAA with a 0.34 goals-against average. The 0.34 goals against average is an FSU record.
- * Surrendered only nine goals on the season, easily setting a program record. The previous season low was 15 in 2008 and 2012.
- * Helped Florida State to a 9-0-1 record in conference play, its first undefeated conference season in program history, as the Noles allowed just two goals in ten conference games a 2-1 victory over No. 9 Virginia Tech and a 1-1 tie at No. 5 North Carolina.
- * The Seminoles did not allow a goal in all six games of the 2014 NCAA Tournament, becoming just the second team to win a national championship (2003 North Carolina) by posting six shutouts in the NCAA postseason.
- * Recorded a program-record 19 shutouts on the season, including the final seven games of the season.
- * Posted two shutout streaks of over 500 minutes on the season ending the season on a 630:03 streak, with the last goal allowed coming against Notre Dame in the ACC semifinal on November 7 and registering a 589:00 streak over the span of seven games from September 18 to October 12.
- * Set an FSU overall and freshman record with 24 wins in goal.
- * FSU's defense limited opponents to only 147 shots on the entire season, with 55 shots on goal.
- * There were six games in which the opponent recorded two or less shots for the entire game Stetson (2), Syracuse (2), South Alabama (2), St. John's (1), Louisville (1) and Pitt (0).
- * Allowed only five goals in 10 games against ranked opponents on the season.

MILLI	ER'S CAREER-HIGHS
Minutes	110:00 (Five times - last vs. Virginia, 11/8/15)
Saves	7 (at Virginia, 10/25/15)
Fewest Goals Allowed:	0 (34 times - last Texas A&M, 11/27/15)
Goals Allowed	3 (at Florida, 8/30/15)
Shutout Streak	630:03 (11/7/14 to 8/21/15)



33 • CASSIE MILLER

GOALKEEPER • 5-11 • R-JUNIOR • CAVE CREEK, ARIZONA • CACTUS SHADOWS HS

HONORS & AWARDS

- * All-ACC Second Team (2015)
- * NSCAA All-Southeast Region Second Team (2015)
- * ACC Co-Defensive Player of the Week (10/13/15)
- * Soccer America All-Freshman Second Team (2014)
- * TopDrawerSoccer.com Best XI Third Team (2014)
- * College Cup All-Tournament Team (2014)
- * NSCAA Southeast All-Region Third Team (2014)
- * All-ACC Second Team (2014)
- * Recorded six shutouts against ranked teams, including each of the final five ranked opponents.

2013 HIGHLIGHTS:

* Redshirted the 2013 season.

HIGH SCHOOL:

- * Two-time NSCAA Youth All-American (2011 & 2012).
- * Earned Arizona Division II First Team honors in 2011-12.
- * 2011-12 AIA Division II Section 1: All-Section First Team & Section Player of the Year.
- * Member of the All-Arizona Girls Soccer Team (2012-13).
- * Named to the 2010 ECNL PDA All-Event Team...member of the 2011 ECNL International Tour Team...honored on the 2012 ECNL New Jersey All-Event Team and 2012 ECNL Phoenix All-Event Team.
- * Named to the ECNL/id2 National camps in 2011, 2012, 2013.

U.S. NATIONAL TEAM:


- * 2010 U-15 National Team, 2010, 2011, 2012 U-17 National Team & 2013 U-20 National Team pool member.
- * Member of the U-15 (2010), U-17 (201, 2011 & 2012) and U-20 (2013) camps.
- * Participated in the 2010 Nordic Cup and 2012 La Manga, Spain U-19 Tournament both with the U-17 U.S. Women's National Team.
- * Member of the U-17 WNT that captured the gold medal at the 2012 CONCACAF Qualifier...also participated at the 2012 U-17 World Cup.

ODP/CLUB:

- * 2007 NSA EuroTour Dana Cup (Norway) & Gothia Cup Finalist (Sweden).
- * 2008 Arizona ODP Donasti Cup Finalist (Spain).
- * Member of the 2008, 2009, 2010 & 2012 Region IV ODP.
- * Five-time state champs with the Sereno Soccer Club (2006-10)...served as captain from 2006-12.
- * Played three seasons with Gilbert Soccer Club, one season with Tempe Pros Soccer Club and a half a season with SC del Sol.
- * Coached younger keepers at Arizona Soccer Academy-Renegades.

PERSONAL

* Daughter of Kim Von Dran...has one brother Andrew...born on April 28, 1995.







23 • EMMA KOIVISTO

DEFENDER/MIDFIELDER • 5-6 • JUNIOR • HELSINKI, FINLAND • MÄKELÄNRINNE SPORT HS





2015 HIGHLIGHTS:

- * Played in 20 games, with 19 starts, during her sophomore season as the Seminoles earned their third ACC Championship in a row and the fourth title in school history.
- * Missed five matches due to international call-ups to the Finland National Team.
- * Tallied two assists on the season from the right back position on the defensive back line.
- * Aided on Berglind Thorvaldsdottir's game-winner on September 4 against No. 3 Texas A&M in the 75th minute as the Noles defeated the Aggies, 3-1.
- * Her second assist also came against the Aggies, however this time was on November 27 in the quarterfinal round of the NCAA Tournament. She found Michaela Hahn in the 35th as her strike gave the Noles a 2-0 lead on their way to a 5-0 victory and an appearance in the College Cup for the fifth straight season.
- * Solid outside defender that helped FSU set NCAA Tournament records with 10 consecutive shutouts and a consecutive scoreless streak of 931:47 during postseason play.
- * Helped the FSU defense allow only 15 goals on the season, finishing No. 10 in the NCAA in shutout percentage (0.60) and No. 12 in goals against average (0.58).
- * The Seminoles recorded 15 shutouts on the season tied for the most in the ACC
- with six in ACC play, including No. 22 Duke, No. 16 Notre Dame, No. 1 North Carolina and No. 7 Virginia Tech.
- * Played every minute of 16 games, including 110-minute overtime matches against Boston College and No. 1 Virginia.

OVERAL	L CAREER					1		
	MP/MS	SH	G	A	PTS GWG	GWA		
2014	23/23	15	2	6	10 1	2		
2015	20/19	8	0	2	2 0	0		
TOTAL	43/42	23	2	8	12 1	2		
ACC GAN	MES ONLY							
	MP/MS	SH	G	A	PTS GWG	GWA		
2014	10/10	5	1	1	3 0	1		
2015	7/7	3	0	0	0 0	0		
TOTAL	17/17	8	1	1	3 0	1		
NCAA TOURNAMENT								
	MP/MS	SH	G	A	PTS GWG	GWA		
2014	6/6	5	0	5	5 0	1		
2015	4/4	2	0	1	1 0	0		
TOTAL	10/10	7	0	6	6 0	1		

2014 HIGHLIGHTS:

- * Appeared in 23 games as a freshman, making 23 starts on the backline, as the Seminoles earned their first NCAA National Championship in program history.
- * Aided an FSU defense that led the ACC and finished second in the NCAA with a 0.34 goals-against average.
- * Florida State surrendered only nine goals on the season, setting a program record.
- * The Seminoles did not allow a goal in all six games of the 2014 NCAA Tournament, becoming just the second team to win a national championship (2003 North Carolina) by posting six shutouts in the NCAA postseason.
- * The Noles recorded a program-record 19 shutouts on the season, including the final seven games of the season.
- * Helped Florida State to a 9-0-1 record in conference play, its first undefeated conference season in program history, as the Noles allowed just two goals in ten conference games a 2-1 victory over No. 9 Virginia Tech and a 1-1 tie at No. 5 North Carolina.
- * Tallied 10 points on the season two goals and six assists in her first year of collegiate soccer.
- * Scored her first career goal on a golden goal in the 106th minute at Oklahoma State on August 29. She one-timed a shot off a long throw from Megan Campbell to give the Noles a 2-1 victory over the Cowgirls.
- * Registered the first assist of her career against Louisville on September 25, sending in a corner kick to Campbell who put it away to give the Noles a 1-0 lead in the 17th minute. FSU went on to defeat the Cardinals, 6-0.
- * Posted her second goal of the season at NC State on October 26, scoring the second goal of the game off a long throw and pass from Campbell and Kristin Grubka.
- * Set a career high and tied an FSU record with three assists in a game against South Alabama on November 14. She aided in the first three goals of the second half one each by Cheyna Williams, Carson Pickett and Berglind Thorvaldsdottir becoming the sixth person to record three assists in a game in FSU history.
- * Assisted on Williams' second-half goal in FSU's 5-0 victory over No. 18 South Carolina on November 28.
- * Helped give FSU an early 1-0 lead in the College Cup semifinal against No. 3 Stanford, assisting on a goal by Williams in the 16th minute.

KOIVISTO'S CAREER-HIGHS					
Points	3 (South Alabama, 11/14/14)				
Goals	1 (Twice - last at NC State, 10/26/14)				
Assists:	3 (South Alabama, 11/14/14)				
Shots	2 (Twice - last Virginia Tech, 10/12/14)				
SOG					



23 • EMMA KOIVISTO

DEFENDER/MIDFIELDER • 5-6 • JUNIOR • HELSINKI, FINLAND • MÄKELÄNRINNE SPORT HS



FINNISH NATIONAL TEAM:

- * Earned 20 caps as a member of the Full National Team including six caps during the qualifying stages for the 2015 Women's World Cup and six caps during the qualifying stages for the 2013 and 2017 UEFA European Championship.
- * Played all 90 minutes during these qualifying matches against France (2), Spain, Estonia, Austria, Kazakstan, Ukraine, Ireland and Montenegro.
- * Named to Finland's roster for the 2014 FIFA WU20 World Cup in Canada and played in all three matches 90 minutes against North Korea, Canada and Ghana.
- * Member of the Finnish WU16, WU17, WU19 and WU20 teams.
- * 38 caps in Youth National Teams.
- * Participated on the UEFA WU19 European Championship team that finished third in 2013. Played full minutes in all four matches against Sweden, Norway, Germany and England.
- * Named to "All Stars" in final tournament for UEFA WU19 European Championship.

CLUB:

- * Played for SAPA/boys (2000-06), HJK (2006-12) and FC Honka (2012-2014 and summers of 2015-16).
- * Claimed Women's Finnish Cup with HJK in 2010 & FC Honka in 2014 and 2015.
- * Named to "All Stars" in the biggest youth Region's Tournament (Piirijoukkue Cup) in Finland 2008 and 2009.
- * Named by Finnish Soccer Association (Suomen Palloliitto) "Most promising young female player" in 2011.
- * MVP in the Sport High School Tournament in 2012.

PERSONAL:

- * Daughter of Jukka Koivisto and Marja Soini
- * Majoring in business.

HONORS & AWARDS


- * All-ACC Third Team (2015)
- * CoSIDA Academic All-American Third Team (2015)
- * CoSIDA Academic All-District IV First Team (2015)
- * Soccer America All-Freshman Second Team (2014)
- * All ACC Academic Team (2014)
- * TopDrawerSoccer.com Freshman Best XI First Team (2014)
- * ACC All-Freshman Team (2014)
- * ACC Academic Honor Roll (2014-15)



2 • HAYLIE GRANT

MIDFIELDER • 5-6 • JUNIOR • BRENTWOOD, CALIFORNIA • HERITAGE HS





2015 HIGHLIGHTS:

- * Played in 11 matches, including a start against Southeastern Louisiana, during the 2015 season.
- * Saw action in four ACC contests at Duke, at Virginia, vs. Pitt and vs. NC State.
- * Competed in a career-high 93 minutes off the bench in FSU's 0-0 (2 OT) tie at No. 22 Duke on September 20.
- * Posted three shots in FSU's 3-0 victory over Southeastern Louisiana on August 28.
- * Played 36 minutes against South Alabama and nine minutes against No. 21 Texas A&M in the NCAA Tournament.

2014 HIGHLIGHTS:

- * Appeared in eight games during the 2014 season.
- * Played in three ACC games vs. Louisville, at Pitt and at NC State.
- * Competed in two games of the NCAA Tournment home matches against South Alabama on November 14 and South Carolina and November 28.
- * Registered her first career assist against Louisville on September 25, aiding on a goal in the 89th minute by Ari Hudson.
- * Played a season-high 27 minutes versus Stetson on September 14.
- * Averaged nearly 11 minutes per game on the season.

HIGH SCHOOL:

- * Three-year letterwinner on the varsity soccer team at Heritage HS.
- * Served as team captain in each of those three seasons.
- * Garnered Best Defensive Player accolades as a sophomore and was awarded the Lady Patriot award presented to the best all-around player on the team.
- * Received first team All-League honors all three years, while earning BVAL League MVP and first team all-East Bay accolades as a junior and senior.
- * Earned the Patriot Honor Roll (4.0 GPA or higher) all four years.

ODP/CLUB:

- * Played club soccer for EDYSL Hurricanes (2002-04), Livermore Crew (2004-08) and Mustang Fury (2008-14).
- * Participated in the ODP Nike Friendship Idaho (2008-09).
- * State Cup champions and regional finalists in 2010 with the Mustang Fury.
- * ECNL top 16 finish in 2011 and then back-to-back elite 8 finishes in 2012 and 2013.
- * Served as team captain on the Mustang Fury 2013-14.

- * Daughter of Lisa Grant
- * Majoring in Exercise Science.

OVERAL	L CAREER					
	MP/MS	SH	G	A	PTS GWG	GWA
2014	8/0	0	0	1	1 0	0
2015	11/1	4	0	0	0 0	0
TOTAL	19/1	0	0	1	1 0	0
ACC GAN	MES ONLY					
ACC CAL	MP/MS	SH	G	A	PTS GWG	GWA
2014	3/0	0	0	1	1 0	0
2015	4/0	0	0	0	0 0	0
TOTAL	7/0	0	0	1	1 0	0
NCAA TO	URNAMEN	т				
NOAA 10	MP/MS	SH	G	Α	PTS GWG	GWA
2014	2/0	0	0	0	0 0	0
2015	2/0	0	0	0	0 0	ő
TOTAL	4/0	0	0	0	0 0	ő
TOTAL					<u> </u>	

GRANT'S CAREER-HIGHS						
Points	1 (Louisville, 9/25/14)					
Goals	0					
Assists:	1 (Louisville, 9/25/14)					
Shots	3 (SE Louisiana, 8/28/15)					
SOG	0					



9 • ARI HUDSON

DEFENDER/MIDFIELDER • 5-4 • JUNIOR • PORTLAND, OREGON • JESUIT HS





2015 HIGHLIGHTS:

- * Played in 11 matches as a midfielder in her sophomore campaign at Florida State as the Seminoles advanced to the College Cup for the fifth consecutive season.
- * Earned a start against Southeastern Louisiana on August 28 and played a seasonhigh 54 minutes.
- * Scored her only goal of the season on September 17 at UNC Greensboro, putting home a shot from the top of the box off a nice pass from Elin Jensen in the 73rd minute.
- * Came off the bench and played 32 minutes in the season opener at New Mexico on August 21.
- * Played 15 minutes against NC State and registered a shot on goal.
- * Competed in two home NCAA Tournament matches against South Alabama and No. 21 Texas A&M.

2014 HIGHLIGHTS:

- * Appeared in 10 games as a freshman midfielder.
- * Tallied three points on the season with one goal and one assist.
- * Assisted on the final goal of the Seminoles' 7-0 victory against Stetson, as Berglind Thorvaldsdottir knocked in a header off a cross in the 80th minute.
- * Scored the first goal of her career on September 25 against Louisville, striking home a shot from 16 yards into the upper corner in the 89th minute of FSU's win over the Cardinals.
- * Played 10 minutes in the season-opening game against Portland, registering a shot on goal
- * Recorded a season-high 27 minutes played against Stetson on September 14.
- * Saw action in two NCAA Tournament games home matches against South Alabama and South Carolina.
- * Averaged 13 minutes of playing time per game and totaled three shots on the season.

OVERAL	L CAREER						
	MP/MS	SH	G	A	PTS	GWG	GWA
2014	10/0	3	1	1	3	0	0
2015	11/1	3	1	0	2	0	0
TOTAL	21/1	6	2	1	5	0	0
ACC GAN	IES ONLY						
	MP/MS	SH	G	A	PTS	GWG	GWA
2014	3/0	1	1	0	2	0	0
2015	3/0	1	0	0	0	0	0
TOTAL	6/0	2	1	0	2	0	0
NCAA TO	URNAMEN	IT					
	MP/MS	SH	G	A	PTS	GWG	GWA
2014	2/0	0	0	0	0	0	0
2015	2/0	0	0	0	0	0	0
TOTAL	4/0	0	0	0	0	0	0

HIGH SCHOOL:

- * Four-year letterwinner on the varsity soccer team at Jesuit HS.
- * Guided Jesuit to the 6A state title as a freshman.
- * Named an NSCAA High School All-American in 2013.
- * Garnered Oregon All-State first team (2013), All-Metro Soccer first team (2013) and second team (2012) accolades.
- * Four-year member of the National Honor Society at Jesuit.
- * Earned the Metro League All-Star Academic Award in 2012 & 2013.

ODP/CLUB:

- * Participated with FC Portland Soccer Academy, Oregon ODP and Crossfire Premier Soccer teams
- * Region IV pool player (2009-2013).
- * Member of the Region IV ODP team (2009-2012) and played in the Region IV ODP championship in 2009.
- * Member of the Oregon OPD team (2009, 2011 and 2012).
- * ODP Thanksgiving Interregional Tournament invitee (2010-2013).
- * Named ODP State of Oregon Player of the Year in 2012.
- * Garnered All-Tournament second team honors at the 2010 US Youth Region IV ODP Championship.
- * Participated at the Region IV Youth ODP Championship in Phoenix and ODP National Development camp in Las Vegas in 2011 and the 2010 Region IV Costa Rica Tournament.
- * Champions of the ODF Nike Friendship Cup in 2009.

U.S. NATIONAL TEAM:

 * Participated at the U.S. U-15 National Team training camp in Portland, Oregon in 2009.

- * Daughter of George Hudson and Arsinoe Speliotopoulos.
- * Full name is Arianna Hudson.
- * Majoring in exercise science.

Н	UDSON'S CAREER-HIGHS
Points	2 (Twice - last at UNC Greensboro, 9/17/15)
Goals	1 (Twice - last at UNC Greensboro, 9/17/15)
Assists:	1 (Stetson, 9/14/14)
Shots	1 (Six times - last NC State, 10/8/15)
SOG	1 (Three times - last at UNC Greensboro, 9/17/15)



15 • OLIVIA BERGAU

DEFENDER/MIDFIELDER • 5-6 • SOPHOMORE • MERRITT ISLAND, FLORIDA • MERRITT ISLAND HS





2015 HIGHLIGHTS:

- * Played in 11 games as a defender in her freshman season at Florida State.
- * Earned three starts vs. Grand Canyon (Sept. 13), at UNC Greensboro (Sept. 17) and at No. 22 Duke (Sept. 20).
- * Competed for the full match time in all three of those starts and finished with over 425 minutes on the pitch.
- * Tallied an assist at UNC Greensboro, finding fellow freshman Dallas Dorosy for a score in the 69th minute as the Seminoles defeated the Spartans, 6-0.
- * Was a member of the best freshman team in the nation, as the eight FSU freshmen combined for 89 points on 29 goals and 31 assists, which was 35 points more than the second-place team Texas A&M (54).
- * Took the first shot of her career on October 8 against NC State.
- * Played 12 minutes in the season opener at New Mexico on August 21.
- * Saw action in two NCAA Tournament games vs. South Alabama (Nov. 20) and No. 21 Texas A&M (Nov. 27) as the Seminoles advanced to the College Cup for the fifth consecutive season.
- * Helped FSU set NCAA Tournament records with 10 consecutive postseason shutouts and a consecutive scoreless streak of 931:47 minutes during NCAA play.

HIGH SCHOOL:

- * Three-year captain at Merritt Island High School and two-time MVP
- * Named an All-American Strength and Conditioning Athlete of the Year in 2012-
- * 2014 NSCAA High School Girls Soccer All-American
- * Member of the 2014 FHSAA Girls All-State Soccer Team
- * Participated in the 2015 Girls High School All-Star Classic
- * Earned 2014 All-America Second Team honors from TopDrawerSoccer.com

ODP/CLUB:

- * Captain on the U-18 Brevard Soccer Alliance
- * Participated in the Florida ODP in 2011, 2013 and 2014
- * Invited to the Region III ODP Thanks giving Interregional in 2013 and 2014
- * Invited to the Region III International Trip in 2013 and 2014
- * Named to the Regional All-Star Team in 2014

- * Daughter of Frank and Diane Bergau
- * Named to the Dean's List each semester and already earned an Associate's degree as part of the school's collegiate program
- * A member of the National Honor Society and Phi Theta Kappa and has completed over 180 hours of community service
- * Majoring in Exercise Science

OVERAL	L CAREER					1		
	MP/MS	SH	G	A	PTS GWG	GWA		
2015	11/3	1	0	1	1 0	0		
TOTAL	11/3	1	0	1	1 0	0		
ACC GAN	MES ONLY							
	MP/MS	SH	G	A	PTS GWG	GWA		
2015	4/1	1	0	0	0 0	0		
TOTAL	4/1	1	0	0	0 0	0		
NCAA TOURNAMENT								
	MP/MS	SH	G	A	PTS GWG	GWA		
2015	2/0	0	0	0	0 0	0		
TOTAL	2/0	0	0	0	0 0	0		

BERGAU'S CAREER-HIGHS					
Points	1 (at UNC Greensboro, 9/17/15)				
Goals	0				
Assists:	1 (at UNC Greensboro, 9/17/15)				
Shots	1 (NC State, 10/8/15)				
SOG	0				



3 • MEGAN CONNOLLY

MIDFIELDER • 5-8 • SOPHOMORE • CORK, IRELAND • CHRIST KING GIRLS SECONDARY SCHOOL





2015 HIGHLIGHTS:

- * Completed one of the best freshman seasons in FSU history as she became the first Seminole freshman to earn NSCAA All-American First Team honors. She also finished as the TopDrawerSoccer National Freshman of the Year, ACC Freshman of the Year, ACC Midfielder of the Year, among many other accolades.
- * Played in 22 games, with 21 starts, in the midfield during her first season at Florida State.
- * Led the team with 28 points on nine goals and 10 assists, despite missing three games due to international call-ups to the U-19 Ireland National Team.
- * Her 10 assists matched an FSU freshman record, ranked No. 2 in the ACC and No. 15 overall in the NCAA.
- * Finished in the top 10 in the ACC of six different categories assists (10 2nd), assists per game (0.45 2nd), shots (67 T-6th), points (28 6th), points per game (1.27 9th) and goals (9 T-10th).
- * Was a member of the best freshman team in the nation, as the eight FSU freshmen combined for 89 points on 29 goals and 31 assists, which was 35 points more than the second-place team Texas A&M (54).
- * Scored at least one point in 14 of 22 games, including nine of the first 10 matches of her career.
- * Opened the season with an assist Cheyna Williams' goal in the 54th minute at New Mexico on August 21.
- * Her accurate corner kicks led to goals in back-to-back games by Kirsten Crowley against Southeastern Louisiana (Aug. 28) and at Florida (Aug. 30).
- * Scored her first career goal, and had the first of four multi-point performances on the season, against No. 3 Texas A&M on September 4. She assisted on Natalia Kuikka's gametying goal in the 67th minute and added a goal of her own at 76:07 as the Noles defeated the Aggies, 3-1.
- * Posted a season-high two goals against UCF on September 10 in a 4-0 victory over the Knights.
- * Earned TopDrawerSoccer National Player of the Week honors on September 29 after leading the Noles to victories over No. 7 Clemson and No. 16 Notre Dame. Against the Tigers, Connolly was involved in all three goals in the 3-1 victory, assisting on scores from Kaycie Tillman (1:52) and Cheyna Williams (46:42) before scoring a goal of her own at 67:39 on a penalty kick.
- * At Notre Dame on September 27, Connolly helped the Noles shutout the Irish in a 1-0 victory and assisted on Elin Jensen's game-winner in the 35th minute.
- * Registered an assist in back-to-back games against Pitt (Oct. 3) and NC State (Oct. 8).
- * Combined with fellow Irishwoman Megan Campbell on a pair of goals in FSU's 3-1 win over Louisville on October 17. Connolly scored the first goal of the match at 7:21 with assists from Campbell and Carson Pickett. Connolly's corner kick at 12:07 found Campbell on the near side of the box for the third FSU goal of the game.

OVERAL	L CAREER								
	MP/MS	SH	G	A	PTS	GWG	GWA		
2015	22/21	67	9	10	28	4	2		
TOTAL	22/21	67	9	10	28	4	2		
ACC GAN	ACC GAMES ONLY								
	MP/MS	SH	G	A	PTS	GWG	GWA		
2015	9/9	30	3	6	12	0	2		
TOTAL	9/9	30	3	6	12	0	2		
NCAA TO	NCAA TOURNAMENT								
	MP/MS	SH	G	A	PTS	GWG	GWA		
2015	5/5	22	3	0	6	3	0		
TOTAL	5/5	22	3	0	6	3	0		

HONORS & AWARDS

- * NSCAA All-American First Team (2015)
- * TopDrawerSoccer National Freshman of the Year (2015)
- * MAC Hermann Trophy Semifinalist (2015)
- * ACC Freshman of the Year (2015)
- * ACC Midfielder of the Year (2015)
- * All-ACC First Team (2015)
- * ACC All-Tournament Team (2015)
- * NSCAA All-Southeast Region First Team (2015)
- * College Cup All-Tournament Team (2015)
- * TopDrawerSoccer Best XI Third Team (2015)
- * TopDrawerSoccer National Player of the Week (9/29/15)
- * ACC Offensive Player of the Week (9/8/15, 9/29/15)
- * TopDrawerSoccer Team of the Week (9/8/15, 9/29/15, 10/20/15, 12/1/15)
- * Scored a goal in the regular season finale against Boston College on November 1.
- * Converted the second penalty kick for FSU, enabling the Noles to defeat No. 1 Virginia, 7-6 in PKs, to earn the school's third consecutive ACC Championship and fourth title overall.
- * Became just the second Seminole to be named ACC Freshman of the Year, joining Tiffany McCarty in 2008.
- * Scored the game-winner in three of Florida State's NCAA Tournament games an unassisted goal at 30:33 against Evansville in the first round, a penalty kick at 1:56 against South Alabama in the second round and a score at 18:15 against No. 21 Texas A&M in the NCAA Quarterfinals.
- * Was the first freshman since Virginia's Morgan Brian in 2011 to be an NSCAA First Team All-American as well as a semifinalist for the MAC Hermann Trophy.

HIGH SCHOOL:

- * Won the Senior All-Ireland Championship in 2010 and 2012
- * Nominated for High School Student of the Year in 2015
- * Also played Gaelic Football

IRELAND NATIONAL TEAM:

- * Competed in the Istria Cup in Croatia with the senior national team
- * Scored 11 goals in 22 caps for the U-19 team with two MVP awards
- * Played in the European semifinal in 2014 for the U-19 squad, winning U-19 International Player of the Year honors
- * 18 caps with the U-17 Team with 16 goals, named MVP in five games

- * Daughter of Michael and Freda Connolly
- * Majoring in Sport Management

CONNOLLY'S CAREER-HIGHS						
Points	4 (Twice - last Clemson, 9/24/15)					
Goals	2 (UCF, 9/10/15)					
Assists:	2 (Clemson, 9/24/15)					
Shots	5 (Four times - last Texas A&M, 11/27/15)					
SOG	4 (vs. North Carolina, 11/6/15)					



7 • DALLAS DOROSY

MIDFIELDER • 5-7 • SOPHOMORE • FORT LAUDERDALE, FLORIDA • St. THOMAS AQUINAS HS





2015 HIGHLIGHTS:

- * Played in 21 games during her freshman season as the Seminoles advanced to the College Cup for the fifth season in a row.
- * Earned five starts, including on the road at No. 7 Virginia Tech and No. 2 Virginia.
- * Finished with 830 minutes on the pitch, including a season-high 99 minutes at Virginia Tech on October 22.
- * Recorded seven points on three goals and an assist.
- * Was a member of the best freshman team in the nation, as the eight FSU freshmen combined for 89 points on 29 goals and 31 assists, which was 35 points more than the second-place team Texas A&M (54).
- * Scored her first career goal at UNC Greensboro, giving the Noles a 3-0 lead with a goal in the 69th minute.
- * Had her first multi-point game against Pitt on October 3, scoring a goal in the 38th minute and assisting on the final goal of the game from Berglind Thorvaldsdottir in the 90th minute.
- * Posted a goal against NC State on October 8, finishing a passing combination from Megan Campbell and Carson Pickett.
- * Played in all four home NCAA Tournament games, averaging over 30 minutes per match.
- * Registered the second-highest shot on goal percentage on the team as five of her nine shots on the season were on frame (.556).

HIGH SCHOOL:

- * Played four years at St. Thomas Aquinas High School
- * Earned a spot on the All-Broward County Team her sophomore, junior and senior seasons
- * 2014 Broward County Player of the Year
- * 2015 FHSAA 5A Player of the Year
- * Three-time FHSAA State Champions 2012, 2014 and 2015
- * Named to the Honor Roll all four years of high school
- * Earned 2014 All-America Second Team honors from TopDrawerSoccer.com

ODP/CLUB:

- * Played for the Sunrise Sting
- * Two-time winner of the Region 3 Championship
- * Three-time state champion

- * Daughter of Ted and Larissa Dorosy
- * Majoring in Political Science
- * Aspires to become a lawyer

OVERAL	L CAREER						1
	MP/MS	SH	G	A	PTS (GWG	GWA
2015	21/5	9	3	1	7	0	0
TOTAL	21/5	9	3	1	7	0	0
ACC GAN	MES ONLY						
	MP/MS	SH	G	A	PTS (GWG	GWA
2015	9/3	2	2	1	5	0	0
TOTAL	9/3	2	2	1	5	0	0
NCAA TO	URNAMEN	IT					
	MP/MS	SH	G	A	PTS (GWG	GWA
2015	4/0	0	0	0	0	0	0
TOTAL	4/0	0	0	0	0	0	0

DOROSY'S CAREER-HIGHS					
Points					
Goals	1 (Three times - last NC State, 10/8/15)				
Assists:					
Shots	2 (Twice - last at UNC Greensboro, 9/17/15)				
SOG	2 (at UNC Greensboro, 9/17/15)				



18 • MACAYALA EDWARDS

DEFENDER/MIDFIELDER • 5-7 • SOPHOMORE • PALM BEACH GARDENS, FLORIDA • WILLIAM T. DWYER HS





2015 HIGHLIGHTS:

- * Played in 17 games as a defender for Florida State as a freshman as the Noles earned the ACC Championship for the third year in a row and fourth time overall.
- * Earned 11 starts, including each of the first nine games of the season, and played over 1,200 minutes this season.
- * Tallied one assist on the season, finding Cheyna Williams with a pass to quickly get on the board in the second half against UCF on September 10. Her score in the 47th minute gave the Noles a 2-0 lead and FSU went on to win by a score of 4-0.
- * Was a member of the best freshman team in the nation, as the eight FSU freshmen combined for 89 points on 29 goals and 31 assists, which was 35 points more than the second-place team Texas A&M (54).
- * Played every minute of 10 games, including three 110-minute overtime matches against No. 22 Duke (Sept. 20), No. 7 Virginia Tech (Oct. 22) and Boston College (Nov. 1).
- * Saw action in two NCAA Tournament games vs. South Alabama (Nov. 20) and No. 21 Texas A&M (Nov. 27) as the Seminoles advanced to the College Cup for the fifth consecutive season.

ODP/CLUB:

- * Played club for the Sunrise Sting.
- * Co-Captain for FC Florida 95G Premier (2010-2014).
- * Represented the state of Florida at the Region III camp in Alabama (2010-11).
- * Member of Southeast Region III ODP Championship team in 2011.
- * Played in the ODP National Championship in Frisco, Texas (2012).
- * ODP Thanksgiving Interregional Tournament invitee (2012).
- * Selected to ODP All-Star Team in 2012 based on outstanding performance (only 11 out of 300 national players selected to participate).
- * Member of the Sunrise U-18 squad that captured the Region III Premier League Championship (2014).

US NATIONAL TEAM:

- * Participated in U18 National Team Training Camp at the Olympic Training Center in Chula Vista, Ca. in 2012 & 2013.
- * Member of the U-18 Nation Team player pool (2013).

- * Daughter of Brig and Heidi Edwards. Her father is a competitive CrossFit athlete, placing in the top three of his age group at the CrossFit Games World Championships from 2012-14.
- * Attended William T. Dwyer High School and was a member of the academic honor roll (2011-2015).
- * Majoring in exercise science.

OVERAL	L CAREER					1			
	MP/MS	SH	G	A	PTS GWG	GWA			
2015	17/12	0	0	1	1 0	0			
TOTAL	17/12	0	0	1	1 0	0			
ACC GAI	MES ONLY								
	MP/MS	SH	G	A	PTS GWG	GWA			
2015	7/4	0	0	0	0 0	0			
TOTAL	7/4	0	0	0	0 0	0			
NCAA TO	NCAA TOURNAMENT								
	MP/MS	SH	G	A	PTS GWG	GWA			
2015	2/0	0	0	0	0 0	0			
TOTAL	2/0	0	0	0	0 0	0			

EDWARDS	' CAREER-HIGHS
Points	1 (UCF, 9/10/15)
Goals	0
Assists:	1 (UCF, 9/10/15)
Shots	0
SOG	0

4 • HOLLY FRITZ

MIDFIELDER • 5-5 • SOPHOMORE • CAPE CORAL, FLORIDA • MARINER HS





2015 HIGHLIGHTS:

- * Appeared in 15 games and played over 470 minutes for the Seminoles in her first season at Florida State.
- * Earned a spot in the starting lineup at New Mexico (August 21) and at UNC Greensboro (September 17).
- * Was a member of the best freshman team in the nation, as the eight FSU freshmen combined for 89 points on 29 goals and 31 assists, which was 35 points more than the second-place team Texas A&M (54).
- * Played a season-high 81 minutes at UNCG, taking a shot that was saved in the 21st minute.
- * Took 10 shots on the season, including a season-high two each against Southeastern Louisiana (August 28) and Grand Canyon (September 13).
- * Saw action in six ACC matches at Duke, at Louisville, at Virginia Tech and vs. Clemson, Pitt and NC State.
- * Aided the Noles in two NCAA postseason matches against South Alabama and No. 21 Texas A&M as FSU set NCAA Tournament records with 10 consecutive shutouts and a postseason consecutive scoreless streak of 931:47.

HIGH SCHOOL:

- * Played four seasons at Mariner High School.
- * Earned All-County and All-State honors as freshman, sophomore and junior
- * Named Team MVP all three years.
- * Set the county and school records for most goals scored in a season (66) and in a career (185).
- * Tallied the school record for the most hat tricks (13), fastest goal scored in a game (5 seconds), and most goals in postseason play (10) and tied the school record for assists in one game with four.
- * Also played tennis at Mariner HS.
- * Member of the National Honor Society...achieved the highest GPA all four years...recipient of the Superintendents award all four years.
- * Graduated as Valedictorian with a GPA of 5.41.

ODP/CLUB:

- * Played club for the Sunrise Sting, earning State Cup Championships in 2013 and 2015
- * Region III Premier League East Champion in 2013 with Sunrise
- * Region III Premier League Champion in 2014 with Sunrise
- * Member of ODP Regional team (2010-2013) and state team (2009-2013)
- * Two-time national champion with Florida ODP (2011 & 2012)

- * Daughter of Michael and Beth Fritz
- * Sister Megan also plays Division I soccer for Wagner College
- * Majoring in Exercise Science

OVERAL	L CAREER								
	MP/MS	SH	G	A	PTS	GWG	GWA		
2015	15/2	10	0	0	0	0	0		
TOTAL	15/2	10	0	0	0	0	0		
ACC GAN	ACC GAMES ONLY								
	MP/MS	SH	G	A	PTS	GWG	GWA		
2015	6/0	3	0	0	0	0	0		
TOTAL	6/0	3	0	0	0	0	0		
NCAA TO	NCAA TOURNAMENT								
	MP/MS	SH	G	A	PTS	GWG	GWA		
2015	2/0	0	0	0	0	0	0		
TOTAL	2/0	0	0	0	0	0	0		

FRITZ'S CAREER-HIGHS				
Points0				
Goals0				
Assists:0				
Shots2 (Twice - last Grand Canyon, 9/13/15)				
SOG 1 (Three times - last at UNC Greensboro, 9/17/15)				



5 • ELIN JENSEN

FORWARD/MIDFIELDER • 5-7 • SOPHOMORE • REYKJAVÍK, ICELAND • MENNTASKÓLINN Í REYKJAVÍK





2015 HIGHLIGHTS:

- * Played in all 25 games for Florida State during her freshman season.
- * Earned 11 starts, including seven against ACC opponents, and played over 1,300 minutes.
- * Finished the season with 19 points third on the team with seven goals and five assists.
- * Was a member of the best freshman team in the nation, as the eight FSU freshmen combined for 89 points on 29 goals and 31 assists, which was 35 points more than the second-place team Texas A&M (54).
- * Played all 90 minutes in road matches at UNC Greensboro and Virginia and notched a season-high 97 minutes in a 2-2 draw against Boston College.
- * Registered her first assist on Berglind Thorvaldsdottir's second half goal at Florida on August 30.
- * Had a career day at UNC Greensboro on September 17. In the span of 15 minutes during the second half (73rd to 88th minute), Jensen scored two goals and added an assist on a score by Ari Hudson as the Noles went on to defeat the Spartans 6-0.
- * Matched her career-high with two goals against No. 21 Texas A&M in the NCAA Quarterfinals on November 17 as the Seminoles advanced to the College Cup for the fifth consecutive season.
- * Scored the match's only goal in a 1-0 win at Notre Dame on September 27, finishing a passing combination from Megan Connolly and Berglind Thorvaldsdottir.
- * Recorded three goals overall in conference play at Notre Dame, vs. NC State and vs. Boston College.
- * Assisted on both goals by fellow Icelandic native Berglind Thorvaldsdottir in FSU's 3-0 win over Evansville in the first round of the NCAA Tournament.
- * Found Michaela Hahn in the 36th minute against South Alabama as she scored the fifth goal of the game for the Noles in the NCAA second round match.
- * Tied with Cheyna Williams for the team lead in points during the NCAA Tournament with seven on two goals and three assists.

OVERAL	L CAREER]
	MP/MS	SH	G	A	PTS GW	G GWA
2015	25/11	32	7	5	19	1 0
TOTAL	25/11	32	7	5	19	1 0
ACC GAN	MES ONLY					
	MP/MS	SH	G	A	PTS GW	G GWA
2015	10/7	11	3	0	6	1 0
TOTAL	10/7	11	3	0	6	1 0
NCAA TO	URNAMEN	IT				
	MP/MS	SH	G	A	PTS GW	G GWA
2015	5/0	4	2	3	7	0 0
TOTAL	5/0	4	2	3	7	0 0

* Helped the Seminoles set two NCAA Tournament records as FSU posted 10 consecutive shutouts and held opponents scoreless for 931:47 consecutive minutes during NCAA postseason play.

ODP/CLUB:

- * Played for Valur from 2010-2015
- * Scored in her first game at 15 years old
- * Won the Icelandic Women's Cup in 2011
- * In 2012, became the youngest player ever to earn the Golden Boot for scoring the most goals in the league. Elin was named to the 2012 Icelandic Top League Team of the Year.
- * Scored second-most goals in the league in 2013 and earned Valur's Golden Boot award
- * Named the Most Promising player at Valur and won her second-straight Golden Boot

ICELAND NATIONAL TEAM:

- * Competed in 20 matches for the Full National Team, scoring four goals
- * Played two games on the U23 team, scoring two goals in two games
- * Part of the final group at UEFA Women's EURO 2012 with the Full National Team. She totaled 31 games and 11 goals as part of the U-19 team.
- * Scored 17 goals in 14 games on the U-17 team

- * Daughter of Markús Einar Jensen and Magdalena Kjartansdóttir
- * Also played handball and basketball
- * Earned academic accolades in Math, English, Danish and Natural Science
- * Majoring in Exercise Science

JENSEN'S CAREER-HIGHS				
Points	5 (at UNC Greensboro, 9/17/15)			
Goals	2 (Twice - last Texas A&M, 11/27/15)			
Assists:	2 (Evansville, 11/13/15)			
Shots	8 (at UNC Greensboro, 9/17/15)			
SOG	3 (at UNC Greensboro, 9/17/15)			



14 • NATALIA KUIKKA

DEFENDER/MIDFIELDER • 5-6 • SOPHOMORE • KEMI, FINLAND • KEMIN LYSEON LUKIO





2015 HIGHLIGHTS:

- * Appeared in 19 games at midfielder, including 18 starts, during her freshman season at Florida State.
- * Tallied 17 points on six goals and five assists, finishing fifth on the team in scoring despite missing five games due to international call-ups for the Finland National Team.
- * Was a member of the best freshman team in the nation, as the eight FSU freshmen combined for 89 points on 29 goals and 31 assists, which was 35 points more than the second-place team Texas A&M (54).
- * Scored on the first shot of her career in the season opener at New Mexico on August 21.
- * Came off the bench and scored an unassisted goal against Southeastern Louisiana, securing possession of a loose ball outside SLU's box and quickly firing it into the back of the net.
- * Scored FSU's first goal against No. 3 Texas A&M in the 67th minute as the Noles came from behind to defeat the Aggies, 3-1.
- * Recorded her first multi-goal game on October 3 against Pitt, securing scores in the 34th and 51st minute as FSU earned a 6-0 victory.
- * Tallied her first assist against Boston College on November 1, sending a throw-in to the feet of Cheyna Williams who passed it out Megan Connolly for FSU's final goal of the game.
- * Earned 2015 ACC Tournament MVP honors after recording an assist on both of Cheyna Williams' goals in FSU's 2-0 win over No. 8 UNC in the semifinals and scoring the match's first goal against No. 1 Virginia as the Noles defeated the Cavaliers 7-6 in PKs to earn the ACC Championship.
- * Assisted on Kaycie Tillman's game-winner against No. 19 Auburn in the NCAA Tournament on November 22.
- * Was involved in the scoring play by Megan Connolly in the 19th minute against No. 21 Texas A&M on November 27 in the NCAA quarterfinals. The Noles defeated

OVERALI	CAREER					
	MP/MS	SH	G	A	PTS GWG	GWA
2015	19/18	40	6	5	17 0	3
TOTAL	19/18	40	6	5	17 0	3
ACC GAM	ES ONLY					
	MP/MS	SH	G	A	PTS GWG	GWA
2015	7/7	18	2	1	5 0	0
TOTAL	7/7	18	2	1	5 0	0
NCAA TO	URNAMEN	IT				
	MP/MS	SH	G	A	PTS GWG	GWA
2015	5/5	9	0	2	2 0	2
TOTAL	5/5	9	0	2	2 0	2

HONORS & AWARDS

- * ACC All-Freshman Team (2015)
- * ACC Tournament MVP (2015)
- * ACC All-Tournament Team (2015)
- * TopDrawerSoccer Freshman Best XI Second Team (2015)
- * TopDrawerSoccer Team of the Week (11/10/15, 11/24/15)

the Aggies, 5-0, to advance to the College Cup for the fifth consecutive season.

- * An aggressive attacker as she registered at least one shot in 18 of the 19 games she played, and had a shot on goal in 14 different matches.
- * Played every minute of seven different games, including a season-high 110 minutes against Boston College and No. 1 Virginia.

ODP/CLUB:

- * Played for the Merilappi United since 2012
- * Scored 24 goals with 45 appearances for the United

FINNISH NATIONAL TEAM:

- * Competed for the Finnish U-16, U-17, U-18, U-19 and U-20 teams
- * Named the best player of the Women's Division 1 in 2012
- * Earned second place in the B-Girls Finnish Championship tournament in 2012
- * Participated in the 2013 UEFA Women's Championship, playing in all three matches of the Group Stage
- * Played in the U-20 Women's World Cup in 2014

- * Daughter of Heli Kuikka and Hannu Suhonen
- * Majoring in Criminology

KUIKKA'S CAREER-HIGHS				
Points	4 (Pitt, 10/3/15)			
Goals	2 (Pitt, 10/3/15)			
Assists:	2 (vs. North Carolina, 11/6/15)			
Shots	7 (Boston College, 11/1/15)			
SOG	3 (Boston College, 11/1/15)			



12 • KAYCIE TILLMAN

MIDFIELDER • 5-6 • SOPHOMORE • ROWLETT, TEXAS • BISHOP LYNCH HS





2015 HIGHLIGHTS:

- * Started all 25 games as a midfielder during her freshman season as the Seminoles earned their third consecutive ACC Championship and fourth overall in program history.
- * Finished with 16 points on four goals and eight assists on the season.
- * Her eight assists finished in a tie for fourth in the ACC and No. 40 overall in the NCAA.
- * Was a member of the best freshman team in the nation, as the eight FSU freshmen combined for 89 points on 29 goals and 31 assists, which was 35 points more than the second-place team Texas A&M (54).
- * Scored on the first shot of her career, opening the scoring in the second minute against Southeastern Louisiana on August 28.
- * Matched a school-record with three assists all in the first half against Pitt on October 3. She was the eighth Seminole to register three assists in a single game, and the second to do it all in the first half (Mami Yamaguchi, 2007).
- * Became the first FSU player to record three assists in two different games in a career, let alone a season, with a trio of assists against No. 21 Texas A&M in the NCAA Quarterfinals as the Seminoles advanced to the College Cup for the fifth consecutive season.
- * Scored the game's first goal in three matches Southeastern Louisiana (Aug. 28), No. 7 Clemson (Sept. 24) and No. 19 Auburn (Nov. 22).
- * An efficient shooter as four of her seven shots on goal found the back of the net.
- * Assisted on Cheyna Williams' game-winner against Grand Canyon on September 13.
- * Found Elin Jensen for the game's first goal against Boston College on November 1.
- * Played the entire match in six games, including the full 110 minutes at Duke (Sept. 20) and versus Boston College (Nov. 1).

OVERALL CAREER PTS GWG GWA MP/MS 2015 25/25 TOTAL 25/25 20 ACC GAMES ONLY SH PTS GWG **GWA** MP/MS 10/10 TOTAL 10/10 NCAA TOURNAMENT SH PTS GWG **GWA** MP/MS 2015 TOTAL 5/5

HONORS & AWARDS

- * ACC All-Freshman Team (2015)
- * TopDrawerSoccer Freshman Best XI First Team (2015)
- * TopDrawerSoccer Team of the Week (10/6/15, 12/1/15)

HIGH SCHOOL:

- * Four-time All-State selection in both soccer and basketball
- * Named Newcomer of the Year as a freshman
- * Earned Most Valuable Player honors her senior season
- * Named to the Honor Roll during her sophomore, junior and senior years
- * Member of the Student Council, Tech Club and Multicultural Club

ODP/CLUB:

- * Member of the Sting Soccer Club
- * Two-time National Champions 2012 USAYAS and 2014 ECNL

U.S. NATIONAL TEAM:

- * Played on the U-17 National Team
- * Called into camp with the U-20 National Team

- * Daughter of Andrew and Yolanda Tillman
- * Majoring in Risk Management and Insurance

TILLMAN'S CAREER-HIGHS			
Points	3 (Twice - last Texas A&M, 11/27/15)		
Goals	1 (Four times - last Auburn, 11/22/15)		
Assists:	3 (Twice - last Texas A&M, 11/27/15)		
Shots	3 (Evansville, 11/13/15)		
SOG	2 (Auburn, 11/22/15)		

16 • BRIANA ALSTON

Defender • 5-10 • Freshman • Ashburn, Va. • Stone Bridge HS



HIGH SCHOOL:

- * Named the top defender in the state in 2014 as she earned First Team All-State 5A and All-Met accolades from the Washington Post.
- * Also selected to the All-North Region 5A First Team and the All-Potomac Conference First Team in 2014.
- * Chosen as an honorable mention in 2013 by the Washington Post.
- * Invited to the 2014 Nike National ID2 Training Camp

ODP/CLUB:

- * Competed with FC Virginia in the ECNL as a member of the U17 Champions League team in 2015.
- * Played in the 2013 U23 ECNL Nationals
- * A member of the Mid-Atlantic ECNL PDP team in 2014.
- * Competed with the Washington Spirit Reserves in the WPSL during the summer of 2016.

PERSONAL:

- * Daughter of Hakim and Jody Alston.
- * Named to the Honor Roll all four years of high school.
- * Majoring in biology.
- * Her father is a World Champion kickboxer and competed for the United States in Karate for seven years. He was also in several movies, including Mortal Kombat.

17 • MALIA BERKELY

Defender/Midfielder • 5-8 • Freshman • Liberty Township, Ohio • Stephen T. Badin HS



HIGH SCHOOL:

- * Attended Stephen T. Badin High School and helped the Rams win state championships in 2013 and 2014.
- * Named All-State in 2012, 2013, 2014 and 2015.
- * Selected as the Ohio Gatorade Player of the Year and an NSCAA All-American in 2014 and 2015
- * Three-time Greater Catholic League and D3 Player of the Year (2013-15).

ODP/CLUB:

- * Competed with the Michigan Hawks.
- * Chosen as the Greater Cincinnati and Northern Kentucky Women's Sports Association Soccer Player of the Year in 2014 and 2015, while being named the overall Athlete of the Year in 2014.

U.S. NATIONAL TEAM:

* Has participated in many camps and competitions at the U-15, U-17, U-18 and U-19 levels for the U.S. WNT.

PERSONAL:

- * Daughter of Todd and Nicole Berkely.
- * Elected as high school vice president her junior and senior year, while also participating in the M&M mentor program in 2014-15 and 2015-16.

10 • DEYNA CASTELLANOS

FORWARD • 5-7 • FRESHMAN • MARACAY, VENEZUELA • U.E.P. MORAL Y LUCES HS



ODP/CLUB:

* Competed for EFA Juan Arango.

VENEZUELA NATIONAL TEAM:

- * Placed fourth at the 2014 U-17 Women's World Cup and scored seven goals during the tournament to earn the Golden Boot.
- * Highest goal scorer (7) at the 2014 Summer Youth Olympics as Venezuela earned a silver medal.

* Helped Venezuela win the 2016 South American U-17 Women's Football Championship, scoring 12 goals over the course of the tournament to earn Golden Boot and MVP accolades. She registered at least one goal in every match, including hat tricks against Peru on March 3 and Paraguay on March 17.

PERSONAL.

* Daughter of Yrene Naujenis and Richard Castellanos

2014 NATIONAL CHAMPIONS • NINE COLLEGE CUPS (2003, '05, '06, '07, '11, '12, '13, 14, '15)

13 • TAYLOR HALLMON

Defender • 5-9 • Freshman • Panama City, Fla. • A. Crawford Mosley HS



HIGH SCHOOL:

- * Totaled 98 points on 37 goals and 24 assists in 41 games played at A. Crawford Mosley High School.
- * District Champions in 2012, 2013 and 2014.
- * Advanced to the FHSAA Regional Semifinals in 2012 and the Regional Finals in 2013 and 2014.
- * Earned the highest GPA on the team in each season as well as being named the team's most valuable player.

ODP/CLUB:

- * Competed for the Concorde Fire.
- * Participated in the ODP National Team Camp and ODP National Championship in 2013.
- * Member of the Region 3 Player Pool in 2013 and 2014.
- * Played for the Region 3 Interregional and International Team in 2014.
- * Named to the Interregional All-Star Team in 2014.

U.S NATIONAL TEAM:

* Participated in five camps during 2015 for the U-18 U.S. National Team.

PERSONAL:

- * Daughter of Darrell and Kathy Hallmon.
- * Earned her school's Academic Letter for carrying a 4.0 GPA throughout high school.
- * Member of the Pep Club, Spanish Club, Fellowship of Christian Athletes and Fellowship of Christian Students.
- * Was a volunteer athletic trainer for Mowat Middle School Volleyball in Lynn Haven, Fla.
- * Her aunt, Denise Hallmon Rowan, captained the Florida State Cheerleading team to the NCA All-Girl National Championship in 1997.
- * Majoring in biology.

3 • HEIDI KOLLANEN

FORWARD/MIDFIELDER • 5-4 • FRESHMAN • TAMPERE, FINLAND • SAMMON KESKUSLUKIO



CLUB:

- * Played for FC Ilves and was the top scorer of the Finnish Women's League in 2015, scoring 24 goals in 23 games.
- * The team placed second in the league in both 2014 and 2015, while she was named the league's best player in 2014.
- * Placed third in the B-girls Finnish Championship Tournament in 2012.

FINLAND NATIONAL TEAM:

* Competed for Finland with the U-16, U-17, U-18 and U-19 teams.

- * Daughter of Petri and Päivi Kollanen.
- * Majoring in Sport Management.

1 • AMANDA KOPALE

GOALKEEPER • 5-7 • GRADUATE STUDENT • CAPE CORAL, FLA. • NOVA SOUTHEASTERN/IDA S. BAKER HS



NOVA SOUTHEASTERN HIGHLIGHTS: REDSHIRT JUNIOR SEASON (2015):

- * Selected for the second time as an All-SSC member, to the Second Team, and finished the year with the third-highest save percentage (.825) and fourth-best goals-against average (1.12) among all conference goalkeepers.
- * Started nine of 12 matches, with 883 minutes in the net, and was part of three shutout victories.
- * Helped the team to an 8-1 record in her first nine games, including victories over SSC rivals Tampa, Lynn, Florida Tech and Rollins.
- * Twice faced a season high of 18 shots, both victories, against UT and LU, while her season

best in saves was 11 against Tampa, and had nine in the win over FIT.

REDSHIRT SOPHOMORE SEASON (2014):

- * Returned from injury to appear and start in all 14 matches, with 1,194 minutes in goal (second-highest on the team).
- * Totaled 52 saves, and posted eight wins with four shutouts.
- * Season high of nine saves came against Tampa (10/18).
- * Recorded five or more saves in four games, including in a win over Lynn (10/22).

SOPHOMORE SEASON (2013):

Did not compete due to injury.

FRESHMAN SEASON (2012):

- * Played in 14 games in goal, racking up 1,210 minutes and earned All-SSC Second Team honors.
- * Finished with a 0.96 goals against average, .824 save percentage with a total of 61 saves.
- * Had an impressive 10 saves against Barry (10/13) and stopped all five shots on goals at Georgia College (9/7).

HIGH SCHOOL:

- * Played soccer for coach Dave Trepkowski at Ida S. Baker High School
- * Recorded 154 saves and 22 shutouts, while giving up just nine goals in 31 games and was named Player of the Year as well as All-state and All-conference
- * Also played softball for two years.

PERSONAL:

- * Daughter of Brad Kopale and Holly and Nelly Ramos
- * Has three siblings, Bradley, Jeter and Taylyn.

20 • KRISTEN Mefarland

FORWARD • 5-10 • FRESHMAN • POWELL, OHIO • OLETANGY LIBERTY HS



ODP/CLUB:

- * Competed for Ohio Premier.
- * Named the club's Player of the Year in 2015.
- * Member of a PDP camp in 2015 and 2016.

U.S. NATIONAL TEAM:

* Participated in a camp in 2014.

PERSONAL:

- * Daughter of Dan and Kathy McFarland. Both parents were on the swim team during college her mom at NC State and her dad at Bowling Green.
- * Named to the honor roll as a sophomore and a junior.
- * A member of the Student Council in grades 8-10.
- * Has also played basketball and participated in swimming on a competitive level.
- * Majoring in communications.

19 • DORIANA MOUL

Defender/Midfielder • 5-2 • Freshman • San Diego, Calif. • Del Norte HS



HIGH SCHOOL:

- * Attended Del Notre High School
- * Earned team MVP honors and led the Nighthawks in goals and points. Named All-San Diego D1 by the CIF and was also the league MVP.

ODP/CLUB:

- * Played on the San Diego Surf and Cal South teams.
- * Participated in the U-13 and U-14 divisions.

- * Daughter of Stuart Moul.
- * Placed on the All-Academic Team in 2014 and 2016.
- * Member of the Black Culture Club at Del Notre High School.
- * First member of her immediate family to graduate high school and attend college.

2014 NATIONAL CHAMPIONS • NINE COLLEGE CUPS (2003, '05, '06, '07, '11, '12, '13, 14, '15)

11 • JULIA PHILLIPS

MIDFIELDER • 5-6 • FRESHMAN • ASHBURN, Va. • STONE BRIDGE HS



HIGH SCHOOL:

- * Attended Bishop O'Connell and Stone Bridge High School.
- * Varsity starter during freshman and sophomore seasons.
- * Named Second Team All-Conference as a freshman.
- * Earned All-Met honorable mention and First Team All-Conference honors as a sophomore, as well as being named a finalist for Virginia Player of the Year.
- * Also played basketball in high school.

ODP/CLUB:

- * Competed for FC Virginia ENCL and was ranked in the top ten for the final three seasons.
- * Invited to the Atlantic ECNL PDP team in 2013, 2014 and 2015.
- * Played in a friendly match against the U-17 Italian National Team at Centro Technico Coverciano.
- * Traveled to Germany with the Virginia State ODP team in 2011 and was a team captain.
- * Competed with the Washington Spirit Reserves in the WPSL during the summer of 2016.

PERSONAL:

- * Daughter of Brad and Tina Phillips.
- * Named to the Honor Roll with over a 4.0 GPA all four years.
- * Member of the National Honor Society and the French Honor Society.
- * Majoring in exercise science.

26 • CLARA ROBBINS

Defender • 5-7 • Freshman • Stafford, Va. • Colonial Forge HS



HIGH SCHOOL:

* Attended Colonial Forge High School.

ODP/CLUB:

- * Played for the Fredericksburg FC '98 Gold and the Virginia and Region 1 ODP
- * Captain of FFC and she won 41 of her final 43 matches with the team, dating back to January 2014.
- * Named an Interregional ODP Tournament All-Star in 2014

PERSONAL:

- * Daughter of Don and Katie Robbins
- * Graduated with Distinguished Honors with a GPA of over 4.0.
- * A member of the Spanish Honor Society.
- * Majoring in Exercise Physiology.

6 • YO TACHIBANA

Midfielder • 5-2 • Freshman • Nisshin, Japan • Tomioka HS



CLUB

- * Participated with JFA Academy Fukushima under current FSU assistant coach Morinao Imaizumi.
- * Played in 12 games of the Japan Women's Soccer League Division 2 in 2013, making 11 starts and scoring five goals.
- * In 2013, started 19 matches in Division 2 and scored six goals.
- * Competed at the Division 3 level of the Japan's Women's League in 2015, starting 13 of her 14 games plated and scored one goal.

JAPAN NATIONAL TEAM:

- * Competed with the U-16 and U-17 national teams at numerous training camps.
- * Played in three matches at the AFC U-16 Women's Championship in China in 2013

- * Daughter of Akito Tachibana.
- * Was selected as a National Sports Festival Representative in 2014 and 2015, earning fourth place in the Fukushima Prefecture in 2014.
- * Majoring in exercise science.



HEAD COACH • 12TH SEASON AT FSU • St. Anselm College (1983)



FSU Record (11 Years): 211-45-22 (.799) Collegiate Record (21 Years): 379-94-28 (.784) Career Record (24 Years): 406-113-47 (.759)

Florida State head coach Mark Krikorian took over the Seminole women's soccer program in 2005 and has proven to the nation that FSU soccer will be a national title contender on an annual basis. Through his first 11 seasons in Tallahassee, Krikorian has led FSU to a National Championship in 2014, eight College Cup appearances, three appearances in the national title game (2007, 2013 and 2014), three ACC regular season titles (2009, 2012 and 2014) and four league championships (2011, 2013, 2014 and 2015).

To further prove the model of consistency that Krikorian continues to provide, Florida State is the only school in the country that has finished each season ranked in the top 10 of the final NSCAA poll over the last 11 years. In fact, the Seminoles have been ranked in the top 25 of the NSCAA poll for 146 straight weeks – a streak spanning back to September 6, 2005. That streak hit an all-time high in 2012 when Florida State took over the top spot in the NSCAA top 25 poll on August 28. The Seminoles would maintain that No. 1 ranking for a school record eight consecutive weeks posting a record of 7-1-0 against ranked opponents during that run including three wins over teams ranked in the top 10. FSU's climb to the top spot marked a first for the Seminoles in the NSCAA poll and a first since 2006 when Soccer America had the Noles at No. 1 for four consecutive weeks. The Seminoles regained the No. 1 spot in the polls following their 1-0 victory over Virginia to secure the 2014 National Championship. FSU remained the No. 1 team in the country for four weeks during the 2015 season.

Krikorian has registered at least 16 wins in all 11 seasons at Florida State while finishing no lower than second place a total of 10 times in the Atlantic Coast Conference, the nation's premier soccer conference. Krikorian led the Seminoles to a share of the ACC regular season title and the No. 1 seed in the ACC Tournament for the first time in school history in 2009. Two years later he guided the Seminoles to their first ACC Championship as Florida State defeated Wake Forest 3-1 in penalty kicks. The Seminoles reigned supreme in the ACC once again in 2012 winning the outright regular season title with an 8-2-0 record. In 2013, FSU went on to capture its second league championship with a 1-0 victory over Virginia Tech becoming just the third school in ACC history to win multiple league titles. In 2014, Florida State earned both the ACC regular season and tournament championships for the first time in school history, allowing just three total goals against league opponents in 13 total games. During 2015, the Noles finished 6-1-3 in conference play in the regular season and defeated No. 1 Virginia, 7-6 on PKs, to secure their third consecutive ACC Tournament title

The 2015 season saw Florida State reach the College Cup for the fifth consecutive season, setting two NCAA Tournament records in the process. Building off of the success in 2014, the Seminoles own NCAA marks of 10 consecutive shutouts and a consecutive scoreless streak of 931:47 during postseason play. Overall, the Noles finished with an 18-3-4 record and a No. 3 ranking by the NSCAA. Freshman Megan Connolly led the Noles with 28 points on nine goals and 10 assists and was named the ACC Freshman and Midfielder of the Year. Connolly became the first FSU freshman to be named a First Team All-American by the NSCAA and she was also a semifinalist for the MAC Hermann Trophy.

In 2014, the Seminoles earned their first national championship in an impressive season that saw Florida State control its opponents all season long. FSU posted 19 shutouts over 26 games, allowing only nine goals on the season. Florida State closed out the season with seven shutouts and became just the second team in history to win a national championship without allowing a goal in all six games of the NCAA Tournament (North Carolina, 2003).

HONORS & AWARDS				
* 2005, 2009, 2012, 2014ACC Coach of the Year				
* 2014 NSCAA National Coach of the Year				
* 2012, 2014NSCAA Southeast Region Coach of the Year				
* 2005, 2014Soccer America National Coach of the Year				
* 2005 Soccer Buzz National Coach of the Year				
* 2005NSCAA South Region Coach of the Year				
* 2002 WUSA Coach of the Year				
* 1997NSCAA Northeast Coach of the Year				
* 1995NSCAA D-II National Coach of the Year				
* 1995Northeast Region Coach of the Year				
* 1995 NECC Coach of the Year				
* 1994 NECC Coach of the Year				
* 1993NSCAA D-II New England Coach of the Year				
* 1992NSCAA D-II National Coach of the Year				
* 1992Northeast Region Coach of the Year				
* 1990NSCAA D-II New England Coach of the Year				

The 2013 season marked the 13th straight year Krikorian led a team to the NCAA Women's Soccer Tournament and the 9th time he guided a Division I squad into the quarterfinals. He took Hartford to the NCAA Tournament from 1997-2000 including trips to the quarterfinals and two appearances in the round of 16. He has guided FSU to a berth in the quarterfinals in all 10 seasons, good for the longest active streak in the nation. Krikorian has a lifetime winning percentage of .771 (45-13-1) in the NCAA Division I Women's Soccer Tournament, while he has captured two Division II National Championships with Franklin Pierce. Krikorian's national championship in 2014 makes him the second head coach to win a title at two different NCAA divisions and the only one to do it at two different schools.

Since Krikorian's arrival in 2005, Florida State has produced 26 All-ACC first team selections, 25 NSCAA All-Americans, 14 Soccer America Freshman All-Americans, 13 players that have earned NSCAA Scholar All-America honors or Capital One/CoSIDA Academic All-America accolades, 13 MAC Hermann Trophy Semifinalists and five Honda Award finalists.

During Florida State's run to the national championship game in 2007, three athletes were honored at the national level for their outstanding season. Mami Yamaguchi became the most decorated soccer player to come out of Tallahassee claiming the MAC Hermann Trophy, presented to the top female player in NCAA Division I soccer. After rewriting the Seminole single-season record books and finishing the season as the national leader in points (66), Yamaguchi added NSCAA Player of the Year and ACC Offensive Player of the Year to her list of accolades while becoming FSU's first consensus first team All-American. Amanda DaCosta and Sanna Talonen were named National Freshman of the Year by Soccer Buzz and Soccer America, respectively, the first recipients of such an award in the history of the program.

Four student-athletes received All-America accolades from the NSCAA in 2008 for the first time in school history. Tiffany McCarty became the first Seminole to earn ACC Freshman of the Year honors, while a school record seven student-athletes earned All-ACC recognition including three first team All-ACC honorees which tied a school mark.

In 2011, the Seminoles completed a series of firsts en route to their first ACC Championship in school history. As the sixth-seed in the tournament, Florida State became the lowest seeded team to win the league title as FSU defeated Wake Forest 3-1 in penalty kicks. FSU added to its series of firsts in the quarterfinals by going on the road and handing North Carolina its first-ever loss in the ACC Tournament and then defeating Virginia (semifinals) for the first time in school history.

The Seminoles have flourished both offensively and defensively under Krikorian's guidance. In 2005, Florida State finished with a +43 goal differential, 11 points better than the previous school record, en route to establishing single-season records for goals (65) and points (188). Those records were shattered two years later as the 2007 squad became the highest scoring team in school history. The Seminoles tallied 233 points on 81 goals and 71 assists, good for a +55 goal differential. FSU went on to set school records for points per game (8.63), goals per game (3.00), assists per game (2.63) and shots on goal (202). The offensive production also made ACC



HEAD COACH • 12th Season at FSU • St. Anselm College (1983)


history marking the first time that a school other than North Carolina led the league in every major offensive category. In 2009, scoring was once again at a premium as the Seminoles reached the 200-point plateau for just the second time in school history finishing the season with 204 points on 67 goals and 70 assists. Florida State led the ACC in points, goals, goals per game (2.68) and assists per game (2.80) that year, while ranking eighth nationally in scoring offense. To show just how potent the Seminole offense has been under Krikorian, the five highest scoring seasons at Florida State have all come under his watch and eight of the top 10.

Defensively, Krikorian's teams have been just as good registering sub-1.00 goals against average in nine of his first 10 years. Since 2005, the Seminole defense has posted a 0.78 GAA yielding just over 20 goals a season. Goals have certainly been hard to come by for opponents since Krikorian's arrival as the Seminoles have posted a shutout in over half of the total games he has coached - 137 shutouts in 253 games (54.1%). In 2014, FSU set the school record for the fewest goals allowed (9) and the lowest goals against average in a season (0.34), while setting a school record for shutouts with 19. The Seminoles allowed just two goals to ACC opponents in the regular season and recorded two separate streaks of over 500 minutes without surrendering a goal. With 19 shutouts in 2014, FSU extended the school's streak of reaching double-digit shutouts to 10 consecutive years. In the postseason, Florida State has posted 31 shutouts since 2005 including a school-record six shutouts in 2014.

His first year on the job was nothing short of magnificent leading the Seminoles to their first 20-win season and second College Cup in 2005. In his second year at the helm, the Seminoles continued their dominance reaching the College Cup for the third time in the program's 12th year. The 2008 season was no different as he directed the Seminoles to an 8-1-1 record in the ACC, their highest winning percentage (.850) in league play in school history. In 2012, the Seminoles tied the school record for victories (20) while winning their first outright regular season ACC title with an 8-2-0 record. A year later Krikorian led the Seminoles to a school record 23 victories, including 10 wins in a 13-game ACC schedule, and to just two losses all season, the fewest recorded in school history. The 2014 season saw Krikorian decrease that loss category to one, as the Seminoles earned their first national championship and first undefeated season in conference play (9-0-1).

In all 11 seasons at FSU, Krikorian has earned at least three NCAA Tournament wins and reached the tournament quarterfinals, a feat that had only occurred once prior in program history. It should not be surprising when examining Krikorian's past. He won two National Championships following undefeated seasons at Franklin Pierce. He then built Hartford into a national power before coming to FSU. Krikorian has never posted a winning percentage below .700 at any of his collegiate head coaching positions. With that kind of success it is easy to see why he is one of the most successful coaches of all-time. Krikorian currently ranks 18th on the all-time list for winningest coaches across all divisions and has the second winningest percentage among active head coaches in Division I.

After what Krikorian has done at Florida State, it would be hard not to argue that he is one of the best coaches in Division I. In 2012, he led FSU to its best start in school history as the Seminoles won its first 14 matches outscoring the opposition 31-3. The 14-game win streak was five better than the previous win streak set in 2005 and one better than the 13-game unbeaten streak orchestrated by the 2008 squad. The 10 longest win streaks in school history have all come under Krikorian's guidance.



Eleven seasons ago, Krikorian became just the second coach in ACC history to lead his team to seven consecutive wins in conference play. He tied the mark in 2008 with a string of seven straight wins against league opponents. Both marks fell after the Seminoles won 10 straight ACC games over two seasons from 2011 to 2012, including eight consecutive league wins to open 2012. The Seminole boss also led FSU to a school record 37-game home unbeaten streak (36-0-1) from 2011 to 2014. The home unbeaten streak stands as the ninth longest streak in NCAA history.

Krikorian's impact at FSU was immediate. In his first 30 games, Krikorian posted a .850 winning percentage, 300 percentage points higher than any previous coach in FSU history. With a 2-1 victory over Stetson in 2006, he became the fastest FSU coach to earn 30 wins, reaching it in just

KRIKORIAN YEAR-BY-YEAR				
1990	Franklin Pierce	10-6-2		
1991	Franklin Pierce	8-9-1		
1992	Franklin Pierce	20-1-0		
1993	Franklin Pierce	16-3-0		
1994	Franklin Pierce*	19-0-0		
1995	Franklin Pierce*	20-0-0		
		93-19-3 (.809)		
1996	Hartford	4-14-0		
1997	Hartford	19-2-1		
1998	Hartford	17-5-0		
1999	Hartford	18-5-2		
2000	Hartford	17-4-0		
		75-30-3 (.708)		
2001	Philadelphia Charge	11-5-6		
2002	Philadelphia Charge	11-3-8		
2003	Philadelphia Charge	5-11- <u>5</u>		
		27-19-19 (.546)		
2005	Florida State	20-4-1		
2006	Florida State	18-4-4		
2007	Florida State	18-6-3		
2008	Florida State	17-3-3		
2009	Florida State	19-5-1		
2010	Florida State	16-6-1		
2011	Florida State	18-7-1		
2012	Florida State	20-4-0		
2013	Florida State	23-2-3		
2014	Florida State*	24-1-1		
2015	Florida State	18-3-4		
		211-45-22 (.799)		
CARE	ER RECORD	406-113-47 (.759)		
CAREER COLLEGIATE RECORD 379-94-28 (.784)				
* = Na	tional Champions			

38 matches. He also established a new record when his 2006 squad had just one loss after 15 matches (a feat matched in 2012 and then surpassed in 2013 and 2014). No previous FSU team had ever played more than 10 games without suffering multiple losses. In 2010, Krikorian reached yet another milestone at Florida State, claiming victory number 100 with a dramatic 1-0 overtime victory over Wake Forest in Tallahassee. And in 2012, Krikorian recorded career college win No. 300 with a 1-0 victory at Arkansas to become the 25th coach across all divisions to reach the historic milestone.

Krikorian hasn't just produced wins; he has secured big wins as well. In the first 10 years and 206 games of FSU soccer history, the Seminoles recorded seven wins over top 10 teams. In 278 games under Krikorian, Florida State has recorded 40 top 10 victories including four in 2015. In addition to the win streaks, wins over top teams and trips to the College Cup, Krikorian led FSU to its highest ranking ever in all four college soccer polls including the first No. 1 ranking in school history. After downing No. 1 Portland 2-1 to kick-off the 2006 season, the Seminoles jumped to the top spot in the nation in the Soccer America top 25 poll, a spot they held for four consecutive weeks. Following their national championship in 2014, the Seminoles finished the season ranked No. 1 by the NSCAA. FSU spent a total of four weeks of 2015 as the No. 1 team in the country, including two weeks after defeating No. 1 North Carolina.

In Krikorian's first year at the helm of the Seminole program, FSU established new records for overall wins, winning percentage, fewest losses, most ACC wins, the best ACC winning percentage and longest win streak both in and out of the conference. Krikorian's 2005 squad was the first in school history to reach 20 wins and they matched the highest finish ever by an FSU team in ACC play as they tied for second. He led Florida State to a school-record seven wins over NSCAA top 25 teams and for the first time in program history, FSU spent a month ranked among the nation's top 10 teams in every soccer poll.

Krikorian took a Seminole team that was eliminated in the first round of the NCAA Tournament in 2004 and led them to the College Cup the very next season. He was just the sixth coach in the history of DI women's soccer to lead his team to the national semifinals in his first season at a school. At the time, FSU was one of six schools who had gone to the College Cup under the direction of two different coaches.



HEAD COACH • 12TH SEASON AT FSU • St. Anselm College (1983)

For his efforts, Krikorian was honored both regionally and nationally in his first season. He was named the first ACC Coach of the Year in Seminole soccer history, the 2005 Soccer America National Coach of the Year, the 2005 Soccer Buzz National Coach of the Year, Soccer Buzz's Southeast Region Coach of the Year and the NSCAA's South Region Coach of the Year.

On top of his impressive resume in coaching the top talent at the collegiate level, Krikorian has worked with the world's best players during his stops as the head coach of the U.S. U-19 National Team and his three years with the Philadelphia Charge. Florida State's head coach has worked with soccer greats from all over the world including U.S. National Team stars Brandi Chastain, Kristine Lilly, Tiffeny Milbrett, Heather Mitts and Lorie Fair, English National Team player Kelly Smith, French National Marinette Pichon and Brazilian National Team players Sissi and Katia.

Florida State players haven't only been recognized for their success on the field, but in the classroom as well. Over the last 20 years, Florida State has earned regional/district academic awards 52 times. Katrin Schmidt and Kirsten van de Ven were named first team Scholar All-Americans by the NSCAA in 2007 and Becky Edwards followed suit in 2008. In 2009, Edwards was named a third team Academic All-American by CoSIDA/ESPN the Magazine. Kassey Kallman became the program's first two-time Academic All-American earning second team honors in 2012 and 2013. Emma Koivisto was named a Third Team Academic All-American in 2015. Additionally, FSU soccer players have been named to the ACC All-Academic Team 57 times including 34 times over the last five years with a school record eight named to the team in 2011. Tori Huster led the pack in 2011 becoming the first Seminole soccer player to earn ACC Scholar-Athlete of the Year honors, while Kallman won the award in 2013 and Dagny Brynjarsdottir in 2014.

A four-time ACC Coach of the Year (2005, 2009, 2012 and 2014), Krikorian has been at the helm of a college team for a total of 22 seasons now and has recorded 18+ wins 14 times during that span. The 2005 season bettered his first year coaching at Franklin Pierce and Hartford for wins, fewest losses and highest winning percentage.

U.S. U-19 NATIONAL TEAM

Prior to taking over the Seminole soccer program, Krikorian came to Florida State fresh off leading the United States U-19 National Team to the bronze medal, while winning the FIFA Fair Play Award at the 2004 U-19 Women's World Cup. As the head coach for the U.S. U-19 National Team, Krikorian was responsible for all technical aspects of the program as the team prepared for the second-ever U-19 FIFA World Championship.

His U-19 squad cruised through group play with an undefeated record beating South Korea, Russia and European Champion Spain. They were the only team to win all three group matches in the tournament, as the U.S. outscored its opponents 8-1. Krikorian then led the U.S. past Australia in the quarterfinals before falling

	KRIKORIAI	n's Winni	NG PERCEN	TAGE
YEAR	SCHOOL	RECORD	WINNING %	NCAA
1990	Franklin Pierce	10-6-2	.611	
1991	Franklin Pierce	8-9-1	.472	
1992	Franklin Pierce	20-1-0	.952	Semifinals
1993	Franklin Pierce	16-3-0	.842	Semifinals
1994	Franklin Pierce	19-0-0	1.000	Nat'l Champ
1995	Franklin Pierce	20-0-0	1.000	Nat'l Champ
1996	Hartford	4-14-0	.222	
1997	Hartford	19-2-1	.886	Sweet 16
1998	Hartford	17-5-0	.773	Sweet 16
1999	Hartford	18-5-2	.760	Elite 8
2000	Hartford	17-4-0	.809	1st Round
2005	Florida State	20-4-1	.820	Semifinals
2006	Florida State	18-4-4	.769	Semifinals
2007	Florida State	18-6-3	.722	Finals
2008	Florida State	17-3-3	.804	Elite 8
2009	Florida State	19-5-1	.780	Elite 8
2010	Florida State	16-6-1	.717	Elite 8
2011	Florida State	18-7-1	.712	Semifinals
2012	Florida State	20-4-0	.833	Semifinals
2013	Florida State	23-2-3	.875	Finals
2014	Florida State	24-1-1	.942	Nat'l Champ
2015	Florida State	18-3-4	.800	Semifinals

to eventual World Champion Germany in the tournament semifinals. The team responded by beating Brazil 3-0 to secure the bronze medal.

The team not only left Thailand with the bronze medal but they also were awarded the FIFA Fair Play Trophy. Individually, U.S. midfielder Angie Woznuk received the Silver Ball as the tournament's second Most Outstanding Player and the Bronze Shoe as the tournament's third-leading scorer. Overall, Krikorian's squad outscored the competition 13-4 during the World Championships.



Krikorian's work with the national program continued at the 2011 FIFA World Cup serving as an advanced scout for the United States Women's National Team. He was one of four scouts that provided expert analysis for Team USA and head coach Pia Sundhage. Krikorian scouted eight teams, in eight games covering six different cities in Germany. He was on hand in Berlin for the opening game featuring Germany and Canada and in the stands for the U.S.'s amazing comeback in the quarterfinals against Brazil.

WUSA

As head coach of the Philadelphia Charge from 2000-2003, Krikorian had another opportunity to coach the top players in the world and he once again proved he could develop talent and guide players to great heights. Not only did he coach 2002 WUSA MVP and Offensive MVP Pichon, but he also tutored the league's top keeper in Melissa Moore, who led the league with a 1.00 GAA. He coached the Charge to two playoff berths in his three seasons and was named the league's coach of the year in 2002. Krikorian drafted and coached 10 WUSA All-Stars in just three years on the Charge bench.

In his first season with Philadelphia, Krikorian posted 11 wins in leading the Charge into the playoffs. The team finished the season ranked third in the regular season standings. The next year the Charge once again won 11 games and finished second in the standings, which was an amazing accomplishment considering Krikorian's top player was lost for the season when Kelly Smith went down with an injury. His squad still finished the regular season 11-4-6.

UNIVERSITY OF HARTFORD

Krikorian had achieved an equal measure of success on the college level before jumping to the WUSA. He coached the University of Hartford for five seasons from 1996-2000 leading the squad to an Elite Eight and two 'Sweet 16' appearances during his four consecutive trips to the NCAA Tournament. He recruited five NSCAA All-Americans, three academic All-Americans and his squads received the NSCAA Team Academic Award on four occasions. Overall, Krikorian's teams averaged 15 wins per season as he posted a 75-30-3 overall record while winning three conference championships. Three of his squads finished the year ranked in the NSCAA's top 15.

Krikorian wasted little time in turning Hartford into a national power. After going 4-14 in his first season, Krikorian's Hawks won at least 17 and never lost more than five games, while advancing to the NCAA Tournament in each of his next four seasons.

Hartford immediately improved to 19-2-1 in just the second season under Krikorian including a win over national power Connecticut. Hartford also won just the second NCAA Tournament game in school history that year. In 1998, the success continued as the Hawks posted a 17-5 record while advancing to the 'Sweet 16'. That year Krikorian led Hartford to wins over Texas A&M and Harvard in the opening round of the NCAA Tournament.

In 1999, only his third year at the helm of the Hawks program, Krikorian put together the best soccer season in school history. Hartford finished the regular season 15-4-2 and as conference champions for the third straight year. That regular season success was tame compared to the team's magical run through the NCAA



HEAD COACH • 12th Season at FSU • St. Anselm College (1983)

Tournament. After opening with a home win over Princeton, Krikorian traveled to Gainesville to take on the defending National Champions. His Hawks dethroned the Gators on the road and then did the same thing a week later to Virginia in a 3-2 triple overtime win. The victory moved the Hawks into the Elite Eight for the first time in school history.

In his final season at Hartford, Krikorian put together his most impressive regular season as his Hawks went 17-2. They defeated both Virginia and Florida again. The win over Florida was a decisive 3-0 victory. Krikorian also led the Hawks to the school's first-ever victory over Dartmouth in the seventh meeting between the programs.

FRANKLIN PIERCE COLLEGE

Krikorian came to Hartford after spending six years as head coach at Franklin Pierce College in Rindge, N.H., (1990-1995) where he built one of the most dominant soccer programs in the college game. His teams won two National Championships, both during undefeated seasons, and appeared in two other final fours. His squad had a remarkable 39-game winning streak and his 1995 National Championship team finished 20-0-0. Krikorian's teams compiled a 93-19-3 record in six seasons. He recruited three National Players of the Year, eight All-Americans, five Academic All-Americans and four national scoring champions. His team at Franklin Pierce also garnered the NSCAA Team Academic Award.

In 1990, his first year in New Hampshire, Krikorian went 10-6-2. The school's 10 victories were just four shy of tying the program's total from its first five years of existence. Two seasons later the Ravens went 20-1-0 with a berth in the NCAA semifinals. After a 16-3-0 season in 1993 and another NCAA semifinal appearance, Krikorian completed his reclamation of Franklin Pierce by going a perfect 19-0-0 and winning the school's first-ever NCAA women's soccer championship. What did Krikorian do for an encore? In 1995 he repeated as National Champions, this time with a record of 20-0-0.

After departing for Hartford following the 1995 season, the Ravens went on to capture three more National Championships. Franklin Pierce and North Carolina are still the only two schools in the history of NCAA soccer to win four consecutive NCAA Championships across all divisions.

Before Krikorian arrived at Franklin Pierce, the school had an all-time record of 21-36-4 in five seasons winning just under 38% of their games. Upon his arrival in 1990, the Ravens have had just two losing seasons in 24 years and have won five National Championships. Krikorian helped build the foundation for the Franklin Pierce dynasty in just six years on the job. And for his efforts was recognized as one of Franklin Pierce's top 10 most influential people during the school's 50th Anniversary celebration in 2012-13.

HONORS & AWARDS

Krikorian's two national coach of the year awards in 2005 continued an impressive trend in which the Seminole boss has been honored at every stop of his career. He was named WUSA Coach of the Year in 2002 and received numerous honors and awards throughout his coaching career prior to moving to the professional ranks. He was named the NSCAA's Northeast Division I Coach of the Year in 1997, the NSCAA Division II National Coach of the Year in 1992 and 1995, the NSCAA Division II Northeast Region Coach of the Year in 1992 and 1995 and was a two-time



New England Collegiate Conference Coach of the Year in 1994 and 1995. In 1990 and 1993 he was named the Division II New England Coach of the Year as well. He added his fourth ACC Coach of the Year award in 2014 after leading the Seminoles to the ACC regular season and tournament titles. The Seminole field general led the Garnet and Gold to its first national championship and a 24-1-1 record. FSU finished the season 9-1-1 against ranked opponents including a 6-1-1 mark versus teams in the top 10. For his efforts, Krikorian was also recognized as the NSCAA Southeast Coach of the Year for the fourth time in his career (2005, 2009, 2012 and 2014).

Krikorian was a standout player at St. Anselm College in Manchester, N.H. from 1981-1983. He was a two-time captain and team MVP. In 1983, he was a New England Indoor Soccer League (NEISL) All-Star and a first team All-New England selection.

PERSONAL

Krikorian graduated with a degree in history from St. Anselm College and he earned his master's degree in education from Keene (N.H.) State College in 1994. Krikorian also served as an assistant men's coach at the University of Maine at Farmington and was a Social Studies teacher at Mt. Abram High School in Maine and Raymond High School in New Hampshire. Krikorian was born in Malden, Mass., on March 28, 1960. He is married to the former Linda Mastrogiovanni. They have two children, Alexandra (15) and Michael (13).

KRIKORIAN ALL-TIME **VERSUS D-I OPPONENTS OVERALL NCAA OVERALL** NCAA Alabama-Birmingham....2-0 Massachusetts.. 0-1 .3-0 Arizona State.. ..1-0 Mercer... Arkansas .. .2-0Miami Auburn.. .5-1 2-0 Middle Tennessee State....1-0 1-0 Boston College 15-1-2 2-0 Minnesota. Boston University 5-2 Mississippi 3-0 Mississippi Valley State. Cal-Berkeley 3-0 New Hampshire .3-1New Mexico. Cal State Northridge1-0 North Carolina. UNC Greensboro Central Connecticut NC State.. North Florida The Citadel ...1-0 Northeastern. Clemson... 10-0-2 .5-3 Notre Dame. Oklahoma.. 2-0 Colgate .. College of Charleston ..1-0 Oklahoma State 1-0-1 Colorado.. ..1-0 Oregon State.. .2-0 Connecticut .4-3Penn State. .2-20-2Cornell. Pittsburgh 4-0 Dartmouth 1-3-1 Portland. 3-2 1-0 Delaware Princeton 6-1 Richmond .0-0-1 Drexel 4-0 .0-1 Duke. Evansville St. John's ...1-0 Samford Florida. Santa Clara Florida Atlantic Siena. South Alabama Florida Gulf Coast. ..1-0 .4-0 Florida International.1-0 South Carolina 1-0-1 1-0 Francis Marion. .1-0 .1-0 1-0George Mason .1-0 SE Louisiana .2-0 1-0 Gonzaga.. .1-0Southern Cal .2-10 - 1Harvard. 4-2-1 Stanford.. 1-2Hofstra. ..6-0 Stetson. 4-0 Syracuse Holy Cross 1-0 1-0 Illinois. 2-0 Texas.. Jackson State .1-0 5-1 4-0 Texas Tech Kennesaw State Towson... Louisville. Troy .. Loyola (MD). .1-0 Vermont. ..1-0 Lovola Marymount Virginia. LSŲ.... Virginia Tech 13-0-2 Maine Wake Forest. 4-1 .2-0. Washington State Marquette2-0 Maryland 7-3 Yale 4-0 Maryland-BC 283-74-25 (.774) 49-14-1 (.773)



MIKE BRISTOL

Assistant Coach • 8th Season at FSU • Western Illinois (1999)





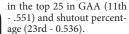
Mike Bristol enters his eighth season at Florida State where his primary responsibilities with the Seminoles include the training of the goalkeepers and team defense. He took over as the program's recruiting coordinator in 2012. Bristol joined the Seminole coaching staff after spending five seasons as an assistant coach with the Eclipse Select Soccer Club in Libertyville, Ill.

Since his arrival in Tallahassee, Bristol has helped guide the Seminoles to seven consecutive trips to the Elite Eight, including five straight appearances in the College Cup, a three ACC regular season titles (2009, 2012 and 2014), four league championships (2011, 2013, 2014 and 2015), a national runner-up finish in 2013 and the program's first NCAA National Championship in 2014.

In his first seven years, the Seminoles have compiled an overall record of 138-28-11. Bristol has coached 16 All-Americans, eight Freshman All-Americans, nine former Seminoles playing in the National Women's Soccer League, the 2011, 2013, 2014 and 2015 ACC Tournament Most Valuable Players and a handful of student-athletes who have competed internationally.

In overseeing the team defending, Bristol has led the Seminoles to a goals against average of 0.69 in his first seven years. The Seminole backline has averaged over 14 shutouts a season under Bristol reaching double-digits all seven years. During the 2015 season, FSU recorded 15 shutouts and allowed just five goals during ACC play. The Noles also set two NCAA tournament records with 10 consecutive postseason shutouts and a consecutive scoreless streak of 931:47. In 2014, Florida State set school records with 19 shutouts (also an NCAA record), a GAA of 0.34, the fewest goals allowed in ACC play (2), wins (24) and the fewest goals allowed in a single season (9).

In 2013, the Seminoles posted 15 shutouts in 28 games. FSU went on to secure 23 wins while earning a spot in the national championship game for the second time in school history. FSU finished the year ranked second in GAA (0.55) and tied for second in goals allowed (16) and shutouts. Nationally, the Florida State defense ranked





FSU's run of four ACC titles in the last five years can be attributed to great defense and goalkeeping. In 2011, Kelsey Wys finished the championship with a 0.59 GAA and 10 saves allowing just two goals in over 300 minutes of action. Wys was outstanding in net in the finals against Wake Forest making four saves and then three more in penalty kicks to help FSU secure its first ACC title. Two years later another impressive defensive effort led by senior captain Kassey Kallman paved the way for another league crown. Against three ranked opponents, Kallman and the Seminoles allowed just one goal in over 270 minutes. In 2014, the Noles allowed just one goal in the tournament, defeating Notre Dame (3-1) and Virginia to secure the title. In 2015, goalkeeper Cassie Miller helped FSU earn its third straight ACC Championship as her save in the seventh round of penalty kicks against No. 1 Virginia allowed the Noles to take the title. Wys (2011), Kallman (2013), Dagny Brynjarsdottir (2014) and Natalia Kuikka (2015) were recognized as the ACC Tournament MVP for their efforts.

Wys concluded her playing career at Florida State holding 17 goalkeeping records including minutes played (8,518), wins (74), shutouts (45.0) and starts (96). Her transition as one of the top goalkeepers in the nation began to take shape during her freshman season in 2010. The Coral Springs, Fla., native started 22 matches between the posts tallying 2,004 minutes while registering a 16-5-1 record, 91 saves and 12 shutouts. She allowed just 17 goals including five during the ACC regular season en route to a GAA of 0.76. Wys finished the season leading the ACC in saves, shutouts, shutouts per game and save percentage (.843). She would go on to earn a spot on the All-ACC Second Team, All-ACC Freshman Team and garner second team Freshman All-America honors from Soccer America. Wys would later make school history becoming the first goalkeeper in program history to earn All-America accolades following her junior year in 2012.

In Bristol's first season at Florida State in 2009, the Seminole defense turned in a GAA of 0.85 allowing 22 goals in over 2,300 minutes of action. FSU closed out the year ranked among the best in the ACC finishing fourth in GAA, tied for fourth in goals allowed and fifth in shutouts. Bristol's work with a very young defensive squad, comprised of two sophomores and two freshmen, was on full display right from the very beginning as the defensive unit opened the season posting three consecutive shutouts. The Seminoles allowed just seven shots through the first three games including three shots on goal. The three shutouts to open the season marked the first time the feat occurred in school history. The stifling defense was at it again in the ACC Championship in Cary, N.C., with the Noles recording shutouts in the first two matches of the tournament for just the second time in the program's existence.

Florida State continues to receive national recognition for their defensive efforts under Bristol as four Seminole defenders have been honored as semifinalists for the MAC Hermann Trophy. Kristin Grubka (2014) is the most recent member, joining Kassey Kallman (2013) Ines Jaurena (2011) and Becky Edwards (2009) as the only defenders in Florida State history to be recognized as Hermann Trophy semifinalists. Jaurena was back on the list as a semifinalist in 2012 for the second year in a row. Wys' announcement as a 2013 watch list candidate was the first of its kind by a Seminole goalkeeper.

During his time with the Eclipse, Bristol led the club team to four national championships; had five goalkeepers selected as pool members of national teams and eight goalkeepers named to regional teams. In 2008, Bristol tutored Alexa Gaul (University of Texas) and Taylor Vancil, a two-year member of the Seminole soccer team (2011-12), who both served as goalkeepers on the United States U-17 National Team that finished second at the 2008 FIFA Youth World Cup in New Zealand. Four of his goalkeepers received the Golden Glove Award at the USYSA National Championships, presented to the tournament's most outstanding goalkeeper. Vancil was one of the Golden Glove Award recipients as she was recognized as the best goalkeeper at the 2008 World Cup.

Before joining the staff at Florida State, Bristol served an assistant coach at Illinois State University from 2002-04 where he was in charge of the goalkeepers and the backs. During his time at Illinois State his goalkeepers ranked in the top 12 nationally in goals against average. Following his time at Illinois State, Bristol served as the goalkeeper coach for the women's program at the University of Maryland.

His coaching background also includes stints with the Region II ODP and Illinois ODP programs. Bristol also traveled to Germany as the goalkeeper coach with the 1992 Regional ODP team. During the 2009-10 season, he was named the Region III ODP Goalkeeping Director. Bristol has earned a level 3 goalkeeping diploma as well as a premier diploma, both from the NSCAA. The Granite City, Ill., native is also on the NSCAA goalkeeping instructional staff for state and regional diplomas. Bristol earned his national goalkeeping license from the United States Soccer Federation (USSF).

As a player, Bristol was a four-year starting goalkeeper at Western Illinois University (1995-99). During his freshman season, he was voted team most valuable player and earned first team All Mid-Continent Conference honors. Bristol served as team captain for three years and was selected to numerous all-tournament teams. Following his collegiate career, Bristol played for the PDL Cocoa Expos soccer team in Cocoa Beach, Fla., during the summer of 1999.

Bristol graduated with a degree in Secondary Education and a master's degree in Sports Management from Western Illinois University.



MORINAO IMAIZUMI

Assistant Coach • 4th Season at FSU • University of Tsukuba (1983)





Morinao Imaizumi enters his fourth season at Florida State, returning from Japan in 2015 after being a volunteer assistant in 2011 and an assistant coach in 2012. Imaizumi will help with player development and will have a large role in planning the offensive attack.

In 2015, the Seminoles reached the College Cup for the fifth consecutive season and won their third straight ACC Championship. Florida State led the nation with 69 assists and finished in the top five of four other statistical categories – goals, points, assists per game and points per game. Freshman Megan Connolly led the team with 28 points on her way to becoming FSU's first freshman to be named an NSCAA First Team All-American and the ACC Freshman and Midfielder of the Year. Overall, the Noles posted an 18-3-4 record and finished the year with a 24-game home unbeaten streak. For his work with the team, Imaizumi was named the Southeast Region Glenn "Mooch" Myernick Women's Assistant Coach of the Year.

Imaizumi moved back to Japan following the 2012 season, continuing to grow the game with the youth. In 2013, he worked with the Japan Football Association as the Chief Coach of the girls division. In 2014, he became the assistant director of coaching education at the JFA and also was a head coach of a team with the JFA Academy in Fukushima. The U-15 team at the Academy finished as runner-up in both the 2014 and 2015 All-Japan Tournament. There were also some graduates of the Academy selected to play in the 2015 FIFA Women's World Cup for Japan.

In his second year at Florida State in 2012, the Seminoles reached the College Cup for the second-straight season and the sixth time overall. FSU opened the season with a school-record 14 consecutive victories and ended the year with 20 wins – tying the program-best mark from 2005. The Noles earned their second ACC regular season championship and placed a league-best eight players on the 2012 All-ACC teams. Senior defender Ines Juarena was named a NSCAA First Team All-American and a MAC Hermann Trophy semifinalist. Forward Tiffany McCarty led the team with 17 goals and 39 points in 2012, ending her career with 63 goals and 150 points – FSU records in both categories.

As a volunteer assistant in 2011, Imaizumi helped the Seminoles secure an 18-win season, their first ACC Championship and a berth in the College Cup. He was able to apply his unique teaching style from his experience as a head coach with the Japan Football Association (JFA) and implement it into the day-to-day workings of the Seminole offense. The new style was a success as Florida State finished the year ranked in the top four in the ACC in points per game (3rd - 6.58), goals per game (3rd - 2.12) and assists per game (4th - 2.35). The offensive production in 2011 of 172 points on 55 goals and 62 assists was an immediate upgrade from the previous season which the team tallied 130 points on 45 goals and 40 assists. Three players including first team All-American Tiffany McCarty, turned out season career-highs in total points and goals.

Imaizumi began his coaching career in Japan where he served as head coach of the Funabashi Futawa High School football club for six years from 1983 to 1988. His next two coaching stints would keep him in the high school circuit as he landed the head job at Yachiyo High School (1988-2000) and then at Makuhari Sogo High School (2000-2003). He led Yachiyo to the inter-high school championship in 1999 and to the final 16 in 1994. His 1997 squad reached the final eight of the All Japan High School Soccer Tournament. Imaizumi brought his winning ways to Makuhari

Sogo High School leading the football club to the inter-high school championship in 2002.

Imaizumi took his coaching skills to the national level in 2002 where he served as head coach of the Japanese Women's Universiade National Team for two years. He led the Japanese to a runner-up finish at the 2003 Universiade in Daegu. From 2004 to 2005, Imaizumi worked as an assistant coach with Japan's Full National Team, while serving as the head coach of the U-17 team. He led the U-17's to a gold medal at the 2005 Asian Football Confederation Championship as the Japanese defeated China PR in the title game. From 2004 to 2006, Imaizumi worked as head coach of Japan's U-20 National Team. He would later serve for two years (2006-07) as Japan's Olympic Committee Development coach.

With the JFA, Imaizumi worked as an instructor for A-License, B-License and C-License coaching certification. In 2003, he served as the boy's Youth Development coach in the Kanto Region. Two years later, Imaizumi took over as the Youth Development chief coach for the girls and in 2006 became the head coach of the JFA Academy Fukushima girl's squad.

A native of Fukushima Prefecture, Japan, Imaizumi earned a bachelor's degree in health and physical education from the University of Tsukuba in Tsukuba Ibaraki, Japan in 1983. Imaizumi was a member of the football club at Tsukuba and was a candidate on the U-20 Japanese National Team. He is married to Nami Imaizumi.





NATHAN MINION

DIRECTOR OF SOCCER OPERATIONS • 5th Season at FSU • LSU (2010)





Nathan Minion enters his fifth season at Florida State serving as the Director of Soccer Operations with the Seminoles. Minion is responsible for the day-to-day operations of the Seminole soccer program including team travel, game day operations, soccer camps, Project 4.0 and community involvement. He also oversees all aspects of the Seminole Soccer budget. In addition, Minion communicates with the Garnet and Goal Club and the Seminole Boosters on a regular basis.

Prior to his arrival in Tallahassee, Minion spent five seasons as a member of the LSU soccer support staff serving as head manager and Director of Soccer Operations. Minion began his tenure with the Tigers as the team's head manager from 2006-

10 during which he graduated with a bachelor's degree in business management in May 2010. He was promoted to Director of Soccer Operations by head coach Brian Lee on July 22, 2010, a position he held for one year before leaving for Florida State. Minion also received his master's degree in sport management from LSU in May 2012.

With the Tigers, Minion spearheaded the day-to-day operations of the LSU soccer program which included scheduling of team travel and game day operations. His administrative duties also included the scheduling of team meetings and meals, organizing equipment and equipment distribution and coordinating video exchange.

A native of Houston, Texas, Minion was also instrumental in the growth and success of LSU's summer camps serving as assistant director of the Tiger Soccer Camp.

ROBIN GIBSON

Director of Sports Medicine • 29th Season at FSU • San Diego State (1985)





Director of Sports Medicine Robin Gibson is in her 29th year at Florida State and in her ninth season handling the athletic training duties for the women's soccer team. In her eight previous seasons with the soccer team, Florida State has made eight straight appearances in the NCAA Tournament Elite Eight including five consecutive trips to the College Cup in 2011, 2012, 2013, 2014 and 2015. The Seminoles earned its first NCAA National Championship in 2014, claimed ACC regular season titles in 2009, 2012 and 2014 and captured four ACC Championships in 2011, 2013, 2014 and 2015.

She joined the soccer program following a successful tenure with the Seminole softball team which covered 20 seasons. During her time with the softball team, Florida State captured 10 ACC Championships including six straight from 1995 to 2000. The Seminole softball team also made 18 NCAA Regional appearances and six trips to the Women's College World Series in Oklahoma City, Okla.

Gibson began her career at Florida State as a graduate assistant and worked her way to her current position of Director of Sports Medicine. Along with maintaining an active role as an athletic trainer for the women's soccer team, Gibson is responsible for the supervision of the athletic training program which involves the evaluation, identification, treatment, care and rehabilitation of the clinical oversight of 12 full-time staff, nine graduate assistant athletic trainers and 50 athletic training students.

She also has had the opportunity to collaborate with several athletes at Florida State who have gone on to play professionally as well as in the Olympics and internationally including Carson Pickett, Seattle Reign (2016); Cheyna Williams, Washington Spirit (2016); Michaela Hahn, Western NY Flash (2016); Dagny Brynjarsdottir, Portland Thorns (2016); Kristin Grubka, Sky Blue FC (2015); Jamia Fields, Western NY Flash (2015); Kassey Kallman, FC Kansas City (2014); Kelsey Wys, Western NY Flash (2014); Tiffany McCarty, Houston Dash (2014), Washington Spirit (2013); Toni Pressley, Washington Spirit (2013); Taylor Vancil, Chicago Red Stars (2013); Becky Edwards, Houston Dash (2014), Portland Thorns (2013), NY Western Flash (2011), FC Gold Pride (2010), United States (2008); Amanda DaCosta, Liverpool Ladies (2012); magicJack (2011); Erika Sutton, Boston Breakers (2009); Yuruby Alicart, Venezuela (2008); Tiffany McDonald, Great Britain (2006); Veronica Wootson, Akron Racers (2007); Jessica van der Linden, Arizona Heat (2004) and Leslie Malerich, Connecticut Brackettes (2005-06).

Gibson is a 1985 graduate of San Diego State University where she received a Bachelor of Science degree in athletic training. While at San Diego State, she served as an athletic training student for two years.

A native of Buffalo, N.Y., Gibson is a certified member of the National Athletic Trainers Association and a Florida licensed athletic trainer. She also completed her first Ironman competition in Lake Placid, N.Y. in July 2011.

2016 SOCCER | PAGE 38



ARMAND DIKRANIAN

Volunteer Assistant Coach • 4th Season at FSU • Fairfield (2006)





Armand Dikranian is in his fourth year as the volunteer assistant coach at Florida State. His primary responsibilities consist of overseeing the technical development of the players, while assisting with all aspects of strength and conditioning. He will also help in analyzing practice and game video on a daily basis.

Dikranian came to Tallahassee from USF where he spent one season as an assistant coach with the Bulls. USF finished the 2012 season with a 10-5-4 record and came within one win from playing in its second BIG EAST Conference championship in the last three years. The Bulls closed out conference play winning six of their last eight matches to finish second in the American Division with a 6-2-2 record.

Prior to arriving at USF, Dikranian served as the top assistant for one season at Southern Connecticut State working under head coach Adam Cohen. With SCSU, Dikranian was responsible for on-field and technological instruction, scouting, recruiting and student-athlete academic monitoring.

Before joining the staff at SCSU, Dikranian spent four seasons as an assistant men's soccer coach at the University of Bridgeport, where the program accumulated a 43-22-11 overall record. The Purple Knights recorded at least 10 wins in each of his four seasons, advancing to the conference tournament playoffs every year, and the NCAA Tournament once.

A native of Baldwin, N.Y., Dikranian played collegiately at Fairfield University in 2005, a year that saw the Stags post a 13-4-3 overall record. He went on to help the Stags claim the MAAC regular season championship in 2005, while Fairfield ranked in the top-25 a majority of the season.

Dikranian comes from a soccer family as his uncle Bob Dikranian, a two-time National Coach of the Year, is the former men's soccer coach at Southern Connecticut State, where he led the Owls to six NCAA Division II National Championships. Armand's brother Fred enters his 10th season as an assistant coach with the men's program at USF.

Dikranian earned a bachelor's degree in biology with a minor in mathematics from Fairfield in 2006. He then earned a master's degree in secondary education at the University of Bridgeport in 2009.

Additionally, Dikranian taught at Trinity Catholic Middle School in Stamford, Conn. He also served as a coach and instructor for the Connecticut Junior Soccer Association Olympic Development Program and South Central Premier. Dikranian was the director at Victory Soccer School and a former girls' varsity soccer coach at Shepaug Valley High School in Connecticut. He was a member of the Connecticut Junior Soccer Association (CJSA) Coaching Education staff and was named CJSA's Young Coach of the Year in 2011. Dikranian holds a National Youth License and a USSF C License.





SOCCER SUPPORT STAFF



Alora Sullivan
Athletic Trainer



Robin Ahrberg Head Soccer Equipment Manager



Cathy BadgerAssistant Director of SAAS/
Director of Advising



Craig CampanozziVideo Coordinator



Kelly Borges Graduate Assistant Strength & Conditioning



Brandon Kendrick
Assistant Director
of Facilities



Stuart Pearce Assistant AD/ Event Management



Jerry Latimer Associate Director of Sports Medicine



Scott Moriak
Soccer Sports
Information Director




Kara Feeney Sports Nutrition RD Intern

NOT PICTURED

Kyle Slaton Field Supervisor

Matt Henely Graduate Assistant

Ty OsborneGraduate Assistant





2016 PHOTO ROSTER



Amanda Kopale GR • 5-7 • GK Cape Coral, Fla.



Haylie Grant SO • 5-6 • MF Brentwood, Calif.



Megan Connolly SO • 5-8 • MF Cork, Ireland



Holly Fritz SO • 5-5 • MF Cape Coral, Fla.



Elin Jensen SO • 5-7 • F/MF Lakeland, Fla.



Yo Tachibana FR • 5-2 • MF Louth, Ireland



Dallas Dorosy SO • 5-7 • MF Fort Lauderdale, Fla.



Heidi Kollanen FR • 5-4 • F/MF Tampere, Finland



Ari Hudson JR • 5-4 • D/MF Portland, Ore.



Deyna Castellanos FR • 5-7 • F Maracay, Venezuela



Julia Phillips FR • 5-6 • MF Ashburn, Va.



Kaycie Tillman SO • 5-6 • MF Rowlett, Texas



Taylor Hallmon FR • 5-9 • D Panama City, Fla.



Natalia Kuikka SO • 5-6 • D/MF Kemi, Finland



Olivia Bergau SO • 5-6 • D/MF Merritt Island, Fla.



Briana Alston FR • 5-10 • D Ashburn, Va.



Malia Berkely FR • 5-8 • D/MF Liberty Township, Ohio



Macayla Edwards SO • 5-7 • D/MF Palm Beach Gardens, Fla.



Doriana Moul FR • 5-2 • D/MF San Diego, Calif.



Kristen McFarland FR • 5-10 • F Powell, Ohio



Kirsten Crowley R-SR • 5-5 • D/MF Panama City Beach, Fla.



Emma Koivisto JR • 5-6 • MF/D Helsinki, Finland



Clara Robbins FR • 5-7 • D Stafford, Va.



Cassie Miller R-JR • 5-11 • GK Cave Creek, Ariz.



Mark Krikorian Head Coach 12th Season



Mike Bristol Assistant Coach Eighth Season



Morinao Imaizumi Assistant Coach Fourth Season




Armand Dikranian Volunteer Assistant Coach Fourth Season



Nathan Minion
Director of Soccer Ops.
Fifth Season



2015 SEASON IN REVIEW



2015 SEMINOLE SOCCER TEAM

SEMINOLE QUICK HITS

- * Florida State advanced to the College Cup for the fifth consecutive season in 2015, becoming the only school with nine appearances on the final weekend of collegiate soccer since 2003. The nine overall College Cup appearances are tied with UCLA for the fourth-most in NCAA history, trailing North Carolina (26), Notre Dame (12) and Santa Clara (10).
- * The five straight College Cup appearances are tied for the third-highest in NCAA history, behind North Carolina's 22 straight from 1982-2003, UCLA's seven consecutive from 2003-09 and matching Stanford (2008-12), Notre Dame (2006-10) and Massachusetts (1983-87).
- * The Seminoles set two NCAA tournament records, registering 10 straight shutouts and a consecutive scoreless streak of 931:47, dating back to the 2014 season. Both marks surpassed the records set by North Carolina over the 2003-04 seasons of eight consecutive postseason shutouts and 829:31 of match time without surrendering a goal.
- * FSU earned the ACC's automatic bid to the NCAA Tournament after claiming its third consecutive conference championship on November 8. It marked the 16th consecutive appearance in the NCAA postseason for the Seminoles and their 11th straight time as a national seed in the NCAA Tournament.
- * The Noles have reached the NCAA Quarterfinals and have been among the final eight teams of the postseason in each of the last 11 seasons the longest active streak in the nation.
- * FSU has been ranked in the Top 5 of the NSCAA poll for 43 consecutive weeks dating back to the final poll of the 2012 season (December 4).
- * Florida State is 25-2-5 in its last 32 games against teams in the ACC, including ACC Tournament and NCAA Tournament matches.
- * The 2015 Seminoles finished with 197 points on 64 goals and 69 assists. The 69 assists led the nation as FSU topped the country in assists for the second consecutive season. Freshman Megan Connolly led the team with 28 points on nine goals and 10 assists, followed closely behind by senior Cheyna Williams with 27 points on 10 goals and seven assists. There were seven different players that scored at least five goals on the season and nine different student-athletes that recorded at least five assists during the 2015 season.

HONORS & AWARDS

MAC Herm	ann Trophy
Megan Connolly	
Isabella Schmid	
Cheyna Williams	Watch List
All-Americans Megan ConnollyNSCAA First Team	
NSCAA Southoost	All Dogion Honors

Megan Connolly	First Team
Cassie Miller	
Kirsten Crowley	
Michaela Hahn	
Wilchacia Haiiii	Illiid Icaiii

TopDrawerSoccer Best XI

gan Connolly	Inira	ream
TopDrawe	rSoccer Freshmen Best XI	
gan Ćonnolly	rFirst	Team

Second Team

TopDrawerSoccer Freshman of the Year

Natalia Kuikka....

	7
	All-ACC Accolades
	Megan Connolly Midfielder of the Year,
	Freshman of the Year, First Team,
	All-Tournament Team
	Cheyna Williams First Team,
	All-Tournament Team
	Kirsten CrowleySecond Team,
	All-Tournament Team
	Megan CampbellSecond Team
	Cassie MillerSecond Team
	Emma KoivistoThird Team
	Carson PickettThird Team
	Michaela HahnThird Team
1	Natalia KuikkaFreshman Team,
1	All-Tournament Team, Tournament MVP

Kaycie TillmanFreshman Team All-ACC Academic Team Megan Campbell

Megan Campbell Kirsten Crowley Michaela Hahn Emma Koivisto Natalia Kuikka Carson Pickett Isabella Schmid Kaycie Tillman Cheyna Williams

Capital One Academic All-American mma Koivisto......Third Team

Capital Olic Acadellife All-D	ISTITUTE I V
Kirsten Crowley	First Team
Michaela Hahn'	
Emma Koivisto	First Team
Isabella Schmid	First Team
Cheyna Williams	First Team

NSCAA Scholar All-South Region Kirsten Crowley......Second Team Michaela Hahn......Third Team

College Cup All-Tournament Team Megan Connolly Cheyna Williams

ACC Player of the Week Kirsten Crowley......Aug. 25, Sept. 29

	Sept. 8, Sept.	
Cassie ivilliei		LJ

SA - Soccer America; TDS - TopDrawerSoccer; NSCAA - Nat'l Soccer Coaches Assoc. of America



5 SEASON IN REV

BACK-TO-BACK-TO-BACK ACC CHAMPS

- The 2015 ACC Championship at WakeMed Soccer Park in Cary, N.C. between Florida State and Virginia ended 90 minutes and 110 minutes tied at 2-2 after FSU goals by Natalia Kuikka (12') and Kirsten Crowley (55') and a pair of scores by UVA's Makenzy Doniak (32' and 67').
- During penalty kicks, both schools converted their first six shots, before FSU goalkeeper Cassie Miller stopped Meghan Cox's attempt from the penalty spot.
- Redshirt junior Berglind Thorvaldsdottir beat UVA's Morgan Stearns as her shot found the back of the net to give FSU its third straight ACC Championship and fourth in the last five years.
- Four Seminoles were recognized on the ACC All-Tournament team, with Natalia Kuikka taking home ACC Tournament MVP honors.
- · She was joined on the team with Megan Connolly, Cheyna Williams and Kirsten Crowley. Kuikka scored a goal and recorded two assists on the weekend as the Seminoles secured their fourth conference championship in program history.



MEGAN CONNOLLY

ALL-ACC HONORS

- Ten Seminoles earned a spot on the 2015 All-ACC teams, including Megan Connolly who was selected as the ACC Midfielder of the Year and ACC Freshman of the Year.
- Connolly and Cheyna Williams were named to the All-ACC First Team, while Kirsten Crowley, Cassie Miller and Megan Campbell were chosen to the All-ACC Second Team.
- Michaela Hahn, Emma Koivisto and Carson Pickett were selected to the All-ACC Third Team as Kaycie Tillman and Natalia Kuikka were named to the All-ACC Freshman Team.
- The 10 student-athletes on the All-ACC teams set a school record and is the most allowed by the league as teams can only nominate 10 players each season.

FABULOUS FRESHMEN

- Megan Connolly highlighted an impressive FSU freshman class on her way to being named TopDrawerSoccer National Freshman of the Year, ACC Freshman of the Year and an NSCAA First Team All-American. She is the first FSU freshman to earn First Team All-America honors in program history.
- It is the second time in program history that a Seminole was named ACC Freshman of the Year as Connolly joined Tiffany McCarty in 2008 as the best first-year player in the conference.
- Connolly also received the first ACC Midfielder of the Year accolade from the conference as the league added the individual award to the ACC Offensive and Defensive Player of the Year awards.
- Connolly was part of an eight-member freshman class including Elin Jensen, Natalia Kuikka, Kaycie Tillman, Dallas Dorosy, Olivia Bergau, Macayla Edwards and Holly Fritz.
- That group tallied 89 of Florida State's 197 points in 2015, including four of the top six point producers on the team.
- Among true freshman on teams in the top 25, Florida State was far and away the nation's leader in production from freshmen as the second closest squad was Texas A&M with 54 points.

2015 NCAA STAT LEADERS

individual italiangs
<u>Total Assists</u>
Megan Connolly15th (10)
Carson Pickett27th (9)
Kaycie Tillman40th (8)
Assists Per Game
Megan Connolly 29th (0.45)
Game-winning Goals
Cheyna Williams 31st (5)
Goalkeeper Minutes
Cassie Miller3rd (2219)
Goals Against Average
Cassie Miller
Shutouts
Cassie Miller
Toom Donkings

Ieam Kankings		
<u>A</u>	ssists Per Game	ě.
	Florida State	3rd (2.76)
G	oals Against Average	
	Florida State	12th (0.579)
P	oints Per Game	
	Florida State	4th (7.88)
S	coring Offense	
	Florida State	6th (2.56)
Sl	hutout Percentage	
	Florida State	10th (0.600)
T	otal Assists	
	Florida State	1st (69
T	otal Goals	
	Florida State	4th (64
T	otal Points	
	Florida State	3rd (197

2015 ACC STAT LEADERS

Individual Rankings

<u>Snots</u>
Cheyna Williams5th (70)
Megan ConnollyT-6th (67)
Points
Megan Connolly6th (28)
Cheyna Williams7th (27)
Points Per Game
Megan Connolly9th (1.27)
Goals
Cheyna Williams9th (10)
Megan ConnollyT-10th (9)
Assists
Megan Connolly2nd (10)
Carson Pickett3rd (9)
Kaycie TillmanT-4th (8)
Cheyna WilliamsT-7th (7)
Assists Per Game
Megan Connolly2nd (0.45)
Megan Campbell4th (0.43)
Carson Pickett7th (0.36)
Game-winning Goals
Cheyna WilliamsT-3rd (5)
Goals Against Average
Cassie Miller
Shutouts
Cassie Miller3rd (8)

Team Rankings

Shots	
Florida State	2nd (455)
Points	
Florida State	2nd (197)
Goals	
Florida State	2nd (64)
Assists	
Florida State	1st (69)
Goals Allowed	
Florida State	4th (15)
Shutouts	
Florida State	T-1st (15)
Corners	
Florida State	2nd (157)



2015 SEASON IN REVIEW

2015 FINAL NSCAA RANKINGS

Rank	Team Last Week
1	Penn State
-	
2	Duke
3	Florida State 2
4	Rutgers9
5	Virginia1
6	Stanford
7	West Virginia 4
8	Florida 5
9	Texas A&M21
10	Connecticut
11	Southern Cal11
12	Auburn19
13	Clemson
14	North Carolina8
15	Notre Dame10
16	Mississippi24
17	BYU13
18	Virginia Tech14
19	ArizonaRV
20	Santa Clara12
21	Texas Tech
22	Ohio StateNR
23	Loyola MarymountNR
24	California17
25	South AlabamaNR

2015 FINAL TOPDRAWERSOCCER RANKINGS

Rank	Team Last Week
1.	Penn State4
2.	Duke
3.	Florida State 1
4.	Rutgers11
5.	Virginia2
6.	Stanford
7.	West Virginia6
8.	Texas A&M
9.	Florida5
10.	Connecticut8
11.	Virginia Tech
12.	BYU10
13.	Notre Dame12
14.	Clemson
15.	Santa Clara14
16.	Auburn16
17.	MississippiRV
18.	Texas Tech
19.	Southern Cal21
20.	North Carolina7
21.	Princeton
22.	South Alabama24
23.	Florida Gulf CoastRV
24.	California15
25.	Ohio StateRV

HOME SWEET HOME

- The Seminole Soccer Complex has provided quite the home field advantage for the Florida State soccer program with an all-time record of 175-25-8 (.861) in 17 seasons.
- With head coach Mark Krikorian at the helm, Florida State is 127-9-5 (.918) at home.
- FSU has compiled five home unbeaten seasons in program history - 2001 (8-0-0), 2006 (11-0-2), 2012 (14-0-0), 2013 (16-0-1) and 2015 (12-0-1).
- FSU has compiled home winning streaks of 21 (2011-13), 18 (2008-09) and 15 (2013-14) straight home victories the three longest home winning streaks in school history.
- The Seminoles enter the 2016 season with a 24-match unbeaten streak at the Seminole Soccer Complex, dating back to September 8, 2014.



SEMINOLE SOCCER COMPLEX

FLORIDA STATE'S WINS OVER NORTH CAROLINA

- Florida State earned its second all-time victory over the No. 1 team in the country on October 11 with a 1-0 win against North Carolina. The Seminoles had also defeated No. 1 Portland, 2-1, at home in 2006. FSU also took down UNC in the semifinals of the 2015 ACC Tournament, 2-1, on November 6.
- The Noles are unbeaten in their last seven matches against North Carolina (6-0-1) and have not lost to the Tar Heels since a 2-0 defeat on September 29, 2011 in Tallahassee.
- FSU is a combined 8-24-3 against North Carolina all-time and the eight victories are the most of
 any school against UNC in the country. Notre Dame is second on the list with six all-time wins
 over North Carolina.
- Florida State's defeat of UNC on October 11 was just the sixth time since 1983 that the Tar Heels have lost back-to-back games. UNC also lost to Duke on October 16 to mark the seventh time that it has happened since 1983.
- The Seminoles have been involved in six of those seven back-to-back losses for the Tar Heels 2015 (FSU and Duke), 2015 (Louisville and FSU), 2013 (Notre Dame and FSU), 2011 (Maryland and FSU), 2009 (Miami and FSU) and 2000 (FSU and Wake Forest).

TILLMAN SETS RECORDS

- Against Pitt on October 3, freshman Kaycie Tillman had a record-setting performance, tallying three assists all in the first half in a 6-0 win over the Panthers.
- Working down the right side, Tillman made excellent passes into the box for goals in the ninth minute (Cheyna Williams), 38th minute (Dallas Dorosy) and 39th minute (Berglind Thorvaldsdottir).
- Tillman equaled that performance on November 27 in the NCAA quarterfinal match against No. 21 Texas A&M. She was part of goals by Michaela Hahn (35th minute), Cheyna Williams (52nd minute) and Elin Jensen (75th minute).
- It was the ninth time an FSU player had recorded three assists in a game and the first time that a player had done it twice in her career, let alone in the same season.
- Tillman's three assists against Pitt marked just the second time all three assists came in the first half, matching Mami Yamaguchi's performance against Kennesaw State in 2007.



2015 FINAL STATS

FINAL INDIVIDUAL STATS

Overall: 18-3-4; ACC: 6-1-3; Home: 12-0-1; Away: 4-2-2; Neutral: 2-1-1

##	Name	GP-GS	Min	G	A	Pts	Sh	Shot%	SOG	SOG%	GW	PK-	ATT
3	Megan Connolly	22-21	1919	9	10	28	67	.134	28	.418	4		2-2
19	Cheyna Williams	25-25	1432	10	7	27	70	.143	38	.543	5		0-0
5	Elin Jensen	25-11	1301	7	5	19	32	.219	13	.406	1		0-0
10	Berglind Thorvaldsdottir	22-0	916	8	2	18	36	.222	17	.472	3		0-0
14	Natalia Kuikka	19-18	1444	6	5	17	40	.150	19	.475	0		0-0
12	Kaycie Tillman	25-25	1813	4	8	16	20	.200	7	.350	2		0-0
11	Isabella Schmid	20-19	1353	5	5	15	40	.125	19	.475	1		1-2
8	Michaela Hahn	25-25	2215	5	1	11	41	.122	15	.366	2		0-0
22	Kirsten Crowley	24-24	2159	3	5	11	21	.143	12	.571	0		0-0
16	Carson Pickett	25-25	2285	1	9	11	40	.025	14	.350	0		1-2
6	Megan Campbell	14-14	1173	1	6	8	13	.077	4	.308	0		0-1
7	Dallas Dorosy	21-5	830	3	1	7	9	.333	5	.556	0		0-0
9	Ari Hudson	11-1	212	1	0	2	3	.333	1	.333	0		0-0
23	Emma Koivisto	20-19	1735	0	2	2	8	.000	3	.375	0		0-0
15	Olivia Bergau	11-3	425	0	1	1	1	.000	0	.000	0		0-0
38	Cassie Miller	25-1	2220	0	1	1	0	.000	0	.000	0		0-0
18	Macayla Edwards	17-12	1222	0	1	1	0	.000	0	.000	0		0-0
4	Holly Fritz	15-2	470	0	0	0	10	.000	3	.300	0		0-0
2	Haylie Grant	11-1	332	0	0	0	4	.000	0	.000	0		0-0
1	Caroline Brockmeier	7-0	110	0	0	0	0	.000	0	.000	0		0-0
	Total	25	25582	64	69	197	455	.141	199	.437	18		4-7
	Opponents	25	-	15	7	37	198	.076	66	.333	3		3-5
##	Name	GP-C	GS	Minutes	GA	Avg	Saves	Pct	W	L	T		Sho
1	Caroline Brockmeier	7	'-0	110:58	0	0.00	3	1.000	0	0	0		0/7
38	Cassie Miller	25-2	25	2219:02	15	0.61	48	.762	18	3	4		8/7
	Total	2	25	2330:00	15	0.58	51	.773	18	3	4		15
	Opponents	:	25	2330:00	64	2.47	135	.678	3	18	4		4
FINAL TEAM STATS													
FSU OPP GOALS BY PERIOD 1st 2nd OT OT2										Total			
SHOT ST	TATISTICS						Florida State	2	34	30	0	0	64
Goals-S	hot attempts	64-4	455		15-19	8	Opponents		8	7	0	0	15
	cored per game	2	2.56		0.6	0	• •						
Shot pct		.]	141		.07	6	SHOTS BY	PERIOD	1st	2nd	OT	OT2	Total
	n goal-Attempts	199-4	455		66-19	8	Florida State	2	219	219	8	9	455
SOG pc	t.	.4	437		.33	3	Opponents		77	106	8	7	198
Shots/G		1	8.2		7.								
Assists			69			7	SAVES BY	PERIOD	1st	2nd	OT	OT2	Total
CORNE	R KICKS]	157		7	0	Florida State	2	18	29	3	1	51
	Y KICKS		4-7		3-	5	Opponents		61	70	2	2	135
PENALT	TIES												
Yellow c			7		1	6	CORNER K	ICKS BY PRD	1st	2nd	OT	OT2	Total
Red cards			1			0	Florida State	2	79	74	3	1	157
ATTENI							Opponents		25	40	0	5	70
Total		18,9	971		15,44	1							
	vg Per Date	13/1,4			8/1,93		FOULS BY	PERIOD	1st	2nd	OT	OT2	Total
	Site #/Avg	4/5,1					Florida State	2	74	96	5	4	179
	-						Opponents		80	118	3	6	207

2011, '13, '14, '15 ACC CHAMPIONS • 2009, '12, '14 ACC REGULAR SEASON CHAMPIONS

2015 GAME RESULTS

Date	Opponent	W/L/T	Score	Overall	Conf	Attend	Goals scored (assists)
Aug 21, 2015	at New Mexico	W	3-1	1-0-0	0-0-0	2589	Natalia Kuikka (Cheyna Williams)
							B. Thorvaldsdottir (Carson Pickett)
A~ 22 2015	vs USC	W	1-0	2-0-0	0-0-0	57	Cheyna Williams (Megan Connolly)
Aug 23, 2015 Aug 28, 2015	SOUTHEASTERN LA.	W	3-0	3-0-0	0-0-0	57 2194	Isabella Schmid (Cheyna Williams) Kaycie Tillman (Carson Pickett;Kirsten Crowley)
11ug 20, 2013	SOCIIIE/ISIERIVE/II.	**	3 0	300	0 0 0	2171	Natalia Kuikka (unassisted)
							Kirsten Crowley (Megan Connolly)
Aug 30, 2015	at #14 Florida	L	2-3	3-1-0	0-0-0	3253	Kirsten Crowley (Megan Connolly)
							B. Thorvaldsdottir (Carson Pickett;Elin Jensen)
Sep 04, 2015	#3 TEXAS A&M	W	3-1	4-1-0	0-0-0	2090	Natalia Kuikka (Kirsten Crowley;Megan Connolly)
							B. Thorvaldsdottir (Isabella Schmid;Emma Koivisto)
Sep 10, 2015	UCF	W	4-0	5-1-0	0-0-0	1213	Megan Connolly (Carson Pickett) Megan Connolly (Carson Pickett)
ocp 10, 2013	CCI	**	10	310	0 0 0	1213	Cheyna Williams (Macayla Edwards)
							Megan Connolly (unassisted)
							Isabella Schmid (penalty kick)
Sep 13, 2015	GRAND CANYON	W	3-0	6-1-0	0-0-0	871	Cheyna Williams (Kaycie Tillman;Megan Campbell)
							Michaela Hahn (unassisted)
C 17, 2015	AUNICC	347	<i>c</i> 0	7.1.0	0.0.0	2065	Carson Pickett (penalty kick)
Sep 17, 2015	at UNCG	W	6-0	7-1-0	0-0-0	2065	Michaela Hahn (Kirsten Crowley) Kaycie Tillman (Cheyna Williams)
							Dallas Dorosy (Olivia Bergau)
							Ari Hudson (Elin Jensen)
							Elin Jensen (Carson Pickett)
							Elin Jensen (unassisted)
Sep 20, 2015	at #22 Duke	T O2	0-0	7-1-1	0-0-1	712	-
Sep 24, 2015	#7 CLEMSON	W	3-1	8-1-1	1-0-1	1250	Kaycie Tillman (Megan Connolly)
							Cheyna Williams (Megan Connolly;Megan Campbell) Megan Connolly (penalty kick)
Sep 27, 2015	at #16 Notre Dame	W	1-0	9-1-1	2-0-1	1296	Elin Jensen (Megan Connolly;B. Thorvaldsdottir)
Oct 03, 2015	PITT	w	6-0	10-1-1	3-0-1	759	Cheyna Williams (Kaycie Tillman)
							Natalia Kuikka (unassisted)
							Dallas Dorosy (Kaycie Tillman;Kirsten Crowley)
							B. Thorvaldsdottir (Kaycie Tillman)
							Natalia Kuikka (Megan Connolly)
0 + 00 2015	NO CTATE	T A7	4.0	11 1 1	4.0.1	1257	B. Thorvaldsdottir (Dallas Dorosy; Kirsten Crowley)
Oct 08, 2015	NC STATE	W	4-0	11-1-1	4-0-1	1257	Michaela Hahn (Isabella Schmid;Carson Pickett) Elin Jensen (unassisted)
							Dallas Dorosy (Carson Pickett;Megan Campbell)
							Isabella Schmid (Megan Connolly)
Oct 11, 2015	#1 NORTH CAROLINA	\mathbf{W}	1-0	12-1-1	5-0-1	2034	B. Thorvaldsdottir (Cassie Miller)
Oct 17, 2015	at Louisville	W	3-1	13-1-1	6-0-1	1795	Megan Connolly (Megan Campbell;Carson Pickett)
							Cheyna Williams (unassisted)
O++ 22, 2015	at #7 Winginia Took	т Оз	0.0	12 1 2	602	1272	Megan Campbell (Megan Connolly)
Oct 22, 2015 Oct 25, 2015	at #7 Virginia Tech at #2 Virginia	T O2 L	0-0 0-1	13-1-2 13-2-2	6-0-2 6-1-2	1273 2458	
Nov 01, 2015	BOSTON COLLEGE	T O2	2-2	13-2-2	6-1-3	1312	Elin Jensen (Kaycie Tillman)
, , , ,							Megan Connolly (Natalia Kuikka;Cheyna Williams)
Nov 06, 2015	vs #8 North Carolina^	W	2-1	14-2-3	6-1-3	5158	Cheyna Williams (Isabella Schmid;Natalia Kuikka)
							Cheyna Williams (Natalia Kuikka)
Nov 8, 2015	vs #1 Virginia^	T O3	2-2	14-2-4	6-1-3	3519	Natalia Kuikka (unassisted)
Nov 13, 2015	EVANSVILLE*	W	3-0	15 2 4	612	1240	Kirsten Crowley (unassisted) Megan Connolly (unassisted)
1107 13, 2013	EVANSVILLE	VV	3-0	15-2-4	6-1-3	1240	B. Thorvaldsdottir (Elin Jensen)
							B. Thorvaldsdottir (Elin Jensen)
Nov 20, 2015	SOUTH ALABAMA*	W	5-0	16-2-4	6-1-3	1487	Megan Connolly (penalty kick)
							Cheyna Williams (Isabella Schmid;Michaela Hahn)
							Isabella Schmid (Cheyna Williams;Megan Campbell)
							Isabella Schmid (Cheyna Williams)
Nov 22 2015	#10 ATTRITON'*	W	2-0	17 2 4	612	1327	Michaela Hahn (Elin Jensen) Kaycie Tillman (Natalia Kuikka)
Nov 22, 2015	#19 AUBURN*	VV	∠-0	17-2-4	6-1-3	1327	TEAM (unassisted)
Nov 27, 2015	#21 TEXAS A&M*	W	5-0	18-2-4	6-1-3	1937	Megan Connolly (Cheyna Williams;Natalia Kuikka)
,=	·						Michaela Hahn (Kaycie Tillman;Emma Koivisto)
							Cheyna Williams (Kaycie Tillman;Isabella Schmid)
							Elin Jensen (B. Thorvaldsdottir)
D - 04 2017	#20 D. 1. 44	т	0.2	10.2.4	(12	11/7/	Elin Jensen (Kaycie Tillman;Megan Campbell)
Dec 04, 2015	vs #20 Duke**	L	0-2	18-3-4	6-1-3	11676	-

Bold denotes ACC regular season match; ^ denotes ACC Tournament at Cary, N.C.; * denotes NCAA Tournament match at Tallahassee, Fla.; ** denotes College Cup at Cary, N.C.



2015 ACC SEASON IN

2015 FINAL STANDINGS																											
		Con	feren	ice						О	verall																
	W	L	T	Pts	Pct.	For	Opp	Hm	Rd	W	L	T	Pct	For	Opp	Hm	Rd	Neu	Streak								
Virginia	9	1	0	27	.900	29	5	4-1-0	5-0-0	19	1	3	.909	73	12	12-1-1	6-0-1	1-0-1	T1								
*Florida State	6	1	3	21	.750	20	5	4-0-1	2-1-2	18	3	4	.826	64	15	13-0-1	4-2-1	2-1-1	L1								
North Carolina	7	3	0	21	.700	14	7	4-1-0	3-2-0	15	5	1	.738	44	13	8-1-0	5-2-0	2-2-1	L1								
Clemson	7	3	0	21	.700	16	10	4-1-0	3-2-0	14	4	2	.750	34	20	8-1-2	6-2-0	0-1-0	T1								
Virginia Tech	6	3	1	19	.650	23	14	3-1-1	3-2-0	15	4	2	.762	47	23	8-1-2	6-2-0	1-1-0	L1								
Notre Dame	6	4	0	18	.600	11	6	4-1-0	2-3-0	14	5	1	.725	37	11	11-1-0	3-3-1	0-1-0	L1								
Boston College	5	3	2	17	.600	17	17	3-1-1	2-2-1	11	7	2	.600	38	32	6-3-1	5-4-1	0-0-0	L1								
Duke	4	3	3	15	.550	13	8	2-2-1	2-1-2	14	6	5	.682	46	14	6-3-1	3-2-3	5-1-1	L1								
Louisville	4	5	1	13	.450	7	10	2-2-1	2-3-0	8	8	2	.500	17	18	5-3-1	3-5-1	0-0-0	L1								
Pittsburgh	4	6	0	12	.400	10	24	3-2-0	1-4-0	10	7	1	.583	28	28	6-2-0	3-5-0	1-0-1	L4								
Syracuse	3	7	0	9	.300	8	16	3-2-0	0-5-0	7	11	1	.395	21	24	6-3-1	1-8-0	0-0-0	L1								
Wake Forest	2	8	0	6	.200	8	14	2-3-0	0-5-0	5	12	2	.316	19	23	4-5-0	0-6-1	1-1-1	W1								
Miami	2	8	0	6	.200	10	21	2-3-0	0-5-0	5	12	0	.294	24	34	3-5-0	2-6-0	0-1-0	L4								
NC State	0	10	0		.000	4	33	0-4-0	0-6-0	4	15	0	.222	14	44	2-7-0	2-7-0	0-1-0	L11								
* denotes ACC Tourr	nament	Cham	pion;	Record	vs. Non-	Confer	ence Op	ponents: 9	91-32-14,	722									* denotes ACC Tournament Champion; Record vs. Non-Conference Opponents: 91-32-14, .722								

2015	NCAA	TOURNAMENT	RESULTS

Championship - Sunday, December 6 Penn State d. Duke1-0
Semifinal Round - Friday, December 4 Duke d. Florida State
Quarterfinals - Friday, November 27 (2ot) 1-1 Duke t. Stanford
Third Round - Sunday, November 22 2-1 Duke d. Florida 2-1 Florida State d. Auburn 2-0 Virginia d. USC 2-0
Second Round - Friday, November 20 Duke d. FGCU 2-0 Florida State d. South Alabama 5-0 Virginia d. UNC Wilmington 2-0 Mississippi t. Clemson (20t) 1-1 (Mississippi advances on penalty kicks, 5-4) Texas A&M d. North Carolina 1-0 Connecticut d. Notre Dame 2-0 Ohio State d. Virginia Tech 1-0
First Round - Friday-Saturday, November 13-14 Clemson d. Furman 3-0 Duke d. James Madison 5-0 Florida State d. Evansville 3-0 North Carolina d. Liberty 3-0 Notre Dame d. Oakland 5-0 Virginia d. Howard 7-1 Virginia Tech d. Cincinnati 4-0 Princeton d. Boston College 4-2
NCAA COLLEGE CUP TEAM Toni PayneDuke

NCAA COLLEGE CU	P TEAM
Toni Payne	Duke
Raquel Rodriguez	Penn State
Frannie Crouse	Penn State
Kayla McCoy	Duke
EJ Proctor	Duke
Christina Gibbons	Duke
Kaleigh Riehl	Penn State
Cheyna Williams	Florida State
Mallory Weber	
Emily Ogle	Penn State
Megan Connolly	Florida State
Raquel Rodriguez, FMost Outsta	nding Player, Offense
EJ Proctor, GK Most Outsta	nding Player, Defense

2015 ACC TOURNAMENT RESULTS

WakeMed Soccer Park Cary, N.C.

Championship Final - Sunday, November 8

(FSU earned ACC title, 7-6 on penalty kicks)	2-2
Semifinals - Friday, November 6	
#2 Florida State d. #3 North Carolina	2-1
#1 Virginia d. #4 Clemson	5-0

ALL-ACC ACADEMIC TEAM				
Haley Dowd				
McKenzie Meehan	Boston College			
Catrina Atanda	Clemson			
Samantha Staab	Clemson			
Emily Byorth	Clemson			
Claire Wagner	Clemson			
Abby Jones	Clemson			
Jenna Weston				
Christina Gibbons	Duke			
Taylor Racioppi	Duke			
Ashton Miller				
Kayla McCoy				
EJ Proctor				
Lizzy Raben	Duke			
Rebecca Quinn	Duke			
Megan Campbell	Florida State			
Carson Pickett				
Kirsten Crowley	Florida State			
Isabella Schmid	Florida State			
Michaela Hahn				
Kaycie Tillman	Florida State			
Emma Koivisto				
Cheyna Williams	Florida State			
Natalia Kuikka				
Taylor Bucklin	Louisville			
Gracie Lachowecki	Miami			
Joanna Boyles	North Carolina			
Alexa Newfield	North Carolina			
Paige Nielsen	North Carolina			
Dorian Bailey	North Carolina			
Cari Roccaro	Notre Dame			
Anna Marie Gilbertson	Notre Dame			
Katie Naughton	Notre Dame			
Makenzy Doniak	Virginia			
Kristen McNabb	Virginia			
Brittany Ratcliffe	Virginia			
Morgan Stearns	Virginia			
Betsy Brandon	Virginia			
Jordan Coburn				
Murielle Tiernan				
Ashley Meier	Virginia Tech			
Katie Dry				
Maddie Huster	Wake Forest			

ALL-ACC FIRST TEAM

F McKenzie Meehan	Boston College
GK Kailen Sheridan	Clemson
MF Megan Connolly	Florida State
F Cheyna Williams	Florida State
D Christina Gibbons	Duke
D Katie Bowen	North Carolina
F Jessie Scarpa	North Carolina
F Makenzy Doniak	Virginia
D Emily Sonnett	Virginia
MF Ashley Meier	Virginia Tech
F Murielle Tiernan	Virginia Tech

ALL-ACC SECOND TEAM

r Haley Dowd	Boston College
MF Catrina Atanda	Clemson
D Megan Campbell	Florida State
D Kirsten Crowley	Florida State
GK Cassie Miller	Florida State
F Gracie Lachowecki	Miami
MF Joanna Boyles	North Carolina
F Anna Maria Gilbertson	
D Katie Naughton	Notre Dame
D Cari Roccaro	Notre Dame
MF Alexis Shaffer	Virginia

ALL-ACC THIRD TEAM MF Abby Iones

MF Abby Jones	Clemson
D Claire Wagner	Clemson
MF Michaela Hahn	
D Emma Koivisto	Florida State
D Carson Pickett	Florida State
MF Ashton Miller	Duke
D Rebecca Quinn	Duke
GK Taylor Bucklin	Louisville
F Alexa Newfield	
MF Brittany Ratcliffe	Virginia
D Jordan Coburn	
,	

ALL-ACC FRESHMEN TEAM

D Samantha Staab	Clemson
F Kayla McCoy	Duke
MF Taylor Racioppi	Duke
MF Megan Connolly	Florida State
	Florida State
MF Natalia Kuikka	Florida State
D Julia Ashley	North Carolina
MF Dorian Bailey	North Carolina
F Natalie Jacobs	Notre Dame
MF Betsy Brandon	Virginia
	Virginia
*	0

OFFENSIVE PLAYER OF THE YEAR Makenzy Doniak.......Virginia

MIDFIELDER OF THE YEAR Megan Connolly......Florida State

DEFENSIVE PLAYER OF THE YEAR

FRESHMAN OF THE YEAR

Megan Connolly......Florida State

COACH OF THE YEAR

Steve Swanson Virginia

SCHOLAR-ATHLETE OF THE YEAR Makenzy Doniak.



2015 ACC STAT LEADERS

 \mathbf{GP}

23 25

18

20

20

19

18

19

GP

20 23

21

25

25

20 21

19

19

18

20

17

19

16

13

20

18

23

24

GP

20

19

18

19

25

19

18

17

20

25

21

23

20

25

20

21

20

18

18

20

21

19

19

17

GP Shutouts 23

23 12

20 11

25 25 15

19 19 23

18 28

20 32 No.

69

44

42

35 27

28

30

29

25

22

18

15

14

No. 11

12

13

15

16

23

23 24

28 32

34

44

GA Minutes GaAvg

2143:44

1860:42

2330:00

2370:00

1919:51

1876:31

1669.51

1930:00

1785:34

1767:57

1667:31

1875:21

1605:50

1755:05

No.

113

100

89

88

84

82 76

72

51

47

44

35

15

15

12

4

Avg/G 2.78 **2.76**

2.10

1.68

1.67 1.59

1.56

1.50

1.45

1.25

1.16

0.95

0.83

0.74

Avg/G 0.55

0.52

0.62

0.60

0.64

1.00

1.10

1.21

1.26

1.56

1.60 2.00

2.32

0.50

0.53

0.58

0.61

0.61

0.96

0.97

1.07

1.16

1.22

1.51

1.54

1.91

2.26

Avg/G

5.65

5 26

4.94

4.63

3.36

4.32

4.22

3.52

4.24

3.15

2.04

2.24

1.91

1.75

Avg/G 0.65

0.60

0.56

0.60

0.48

0.40

0.39

0.39

0.30

0.29

0.26

0.21

0.18

	IVIDUAL STATISTIC TS PER GAME Player-Team		ALL GP	GAMI No.	ES Avg/G	8. 9.	Courtney Brosnan-SU Cassie Miller-FS Alexis Bryant-BC	19 25 15	81 24 48 15 80 25	.771 . 762 .762	## 1.	ISTS PER GAME Team Virginia	(
1.	Anna Gilbertson-ND		3P 20	110	5.50				23	., 02	2.	Florida State	
2.	McKenzie Meehan-BC		20	84	4.20	SAV	ES PER GAME				3.	North Carolina	
3.	Hayley Dowd-BC		20	77	3.85	##	Player-Team	GP	No.	Avg/G	4.	Duke	
4.	Murielle Tiernan-VT		19	66	3.47	1.	Taylor Bucklin-UL	13	74	5.69	5.	Virginia Tech	
5.	Taylor Racioppi-DU		25	86	3.44	2. 3.	Alexis Bryant-BC Catalina Perez-UM	15 10	80 46	5.33 4.60	6. 7.	Miami Pittsburgh	
6. 7.	Roosa Arvas-UP Makenzy Doniak-VA		18 20	58 64	3.22 3.20	4.	Courtney Brosnan-SU	19	81	4.26	8.	Notre Dame	
8.	Jessie Scarpa-NC		21	67	3.19	5.	Sydney Wootten-ST	14	59	4.21	9.	Clemson	
9.	Taylor Pryce-UP		18	56	3.11	6.	Taylor Francis-UP	18	74	4.11	10.	Boston College	
10.	Alexa Newfield-NC		19	59	3.11	7.	Kaylyn Smith-VT	21	72	3.43	11.	Wake Forest	
						8.	Mackenzie Stelljes-ST	12	39	3.25	12.	Syracuse	
	NTS PER GAME	CD.		4 17	110	9. 10.	EJ Proctor-DU Kailen Sheridan-CU	25 18	80 57	3.20 3.17	13. 14.	Louisville NC State	
## 1.	Player-Team Makenzy Doniak-VA	GP 20	G 14	A P		10.	Kanen Sheridan-Co	10	37	3.17	14.	14C State	
2.	McKenzie Meehan-BC	20	17	4 38		SHU	TOUTS PER GAME				GOA	ALS ALLOWED	
3.	Gracie Lachowecki-UM		12	1 25		##	Player-Team	GP S	Shutouts	Sho/G	##	Team	(
4.	Murielle Tiernan-VT	19	14	3 31	1.63	1.	EJ Proctor-DU	25	11	0.44	1.	Notre Dame	
5.	Alexis Shaffer-VA	23	14	8 36		2.	Kaela Little-ND	16	7	0.44	2.	Virginia	
6.	Anna Gilbertson-ND	20	13	3 29		3. 4.	Morgan Stearns-VA Taylor Francis-UP	23 18	9 7	0.39	3. 4.	North Carolina Florida State	
7. 8.	Alexa Newfield-NC Hayley Dowd-BC	19 20	11 12	3 25 2 26		4.	Kailen Sheridan-CU	18	7	0.39	5.	Duke	
9.	Megan Connolly-FS	22	9	10 28		6.	Taylor Bucklin-UL	13	5	0.38	6.	Louisville	
10.	Jessie Scarpa-NC	21	8	8 24		7.	Cassie Miller-FS	25	8	0.32	7.	Clemson	
	, 1					8.	Kaylyn Smith-VT	21	6	0.29	8.	Virginia Tech	
	LS PER GAME					9.	Phallon Tullis-Joyce-Ul		2	0.22	1.0	Wake Forest	
##	Player-Team		3P	No.	Avg/G	10.	Courtney Brosnan-SU	19	4	0.21	10.	Syracuse Pittsburgh	
1.	McKenzie Meehan-BC		20	17	0.85	TΕΔ	M STATISTICS - A	II GAN	IFS		11. 12.	Boston College	
2. 3.	Gracie Lachowecki-UM Murielle Tiernan-VT		15 19	12 14	0.80 0.74	SHO					13.	Miami	
4.	Makenzy Doniak-VA		20	14	0.74	##	Team	GP	No.	Avg/G	14.	NC State	
5.	Anna Gilbertson-ND		20	13	0.65	1.	Virginia	23	466	20.26			
6.	Alexis Shaffer-VA		23	14	0.61	2.	Florida State	25	455	18.20		ALS AGAINST AVE	
7.	Hayley Dowd-BC		20	12	0.60	3.	Duke	25	431	17.24	##	Team	GP
8.	Alexa Newfield-NC		19	11	0.58	4. 5.	North Carolina Notre Dame	21 20	411 366	19.57 18.30	1. 2.	Virginia Notre Dame	23 20
9. 10.	Morgan Reuther-VA Alani Johnson-VT		19 21	9 9	0.47 0.43	6.	Virginia Tech	21	330	15.71	3.	Florida State	25
10.	Alam Johnson- v 1		21	,	0.43	7.	Clemson	20	302	15.10	4.	Duke	25
ASSI	STS PER GAME					8.	Pittsburgh	18	294	16.33	5.	North Carolina	21
##	Player-Team	(3P	No.	Avg/G	9.	Boston College	20	261	13.05	6.	Clemson	20
1.	Makenzy Doniak-VA		20	11	0.55	10.	Miami	17	225	13.24	7.	Louisville	18
2.	Megan Connolly-FS		22	10	0.45	11. 12.	Wake Forest Syracuse	19 19	224 205	11.79 10.79	8. 9.	Virginia Tech Wake Forest	21 19
3. 4.	Natalie Moik-UM		16 14	7 6	0.44 0.43	13.	Louisville	18	203	11.33	10.	Syracuse	19
5.	Megan Campbell-FS Jessie Scarpa-NC		21	8	0.43	14.	NC State	19	159	8.37	11.	Pittsburgh	18
6.	Jordan Coburn-VT		19	7	0.37						12.	Boston College	20
7.	Carson Pickett-FS		25	9	0.36	POI					13.	Miami	17
8.	Amy Schmidt-UM		17	6	0.35	##	Team	GP	No.	Avg/G	14.	NC State	19
9.	Brittany Von Rueden-NI		20	7	0.35	1. 2.	Virginia Florida State	23 25	210 197	9.13 7.88	SAV	EC	
	Sabrina Flores-ND Samantha Staab-CU		20 20	7 7	0.35 0.35	3.	Duke	25	134	5.36	##	Team	
	Samantna Staab-CC		20	,	0.55	4.	North Carolina	21	132	6.29	1.	Boston College	
GAM	IE-WINNING GOALS					5.	Virginia Tech	21	129	6.14	2.	NC State	
##	Player-Team	(3P	No.	Avg/G	6.	Notre Dame	20	104	5.20	3.	Louisville	
1.	Murielle Tiernan-VT		19	8	0.42	7.	Boston College	20	101	5.05	4.	Wake Forest	
2.	Anna Gilbertson-ND		20	6	0.30	8. 9.	Clemson Pittsburgh	20 18	97 84	4.85 4.67	5. 6.	Duke Syracuse	
3.	Makenzy Doniak-VA McKenzie Meehan-BC		20 20	5 5	0.25 0.25	10.	Miami	17	75	4.41	7.	Pittsburgh	
	Alexis Shaffer-VA		23	5	0.23	11.	Wake Forest	19	60	3.16	8.	Virginia Tech	
	Cheyna Williams-FS		25	5	0.20		Syracuse	19	60	3.16	9.	Miami	
	·					13.	Louisville	18	49	2.72	10.	Clemson	
	LS AGAINST AVG					14.	NC State	19	42	2.21	11.	Florida State	
##		GP			GaAvg	GOA	LS PER GAME				12. 13.	North Carolina Virginia	
1. 2.		23 21	9 6	1679:1 990:00		##	Team	GP	No.	Avg/G	14.	Notre Dame	
3.	Kaela Little-ND	16	8	1319:4		1.	Virginia	23	73	3.17	111	Trotte Dame	
4.	Cassie Miller-FS	25	15	2219:0		2.	Florida State	25	64	2.56	SHU	TOUTS	
5.	EJ Proctor-DU	25	16	2243:4	0.64	3.	Virginia Tech	21	47	2.24	##	Team	•
6.	Lindsey Harris-NC	20	7	915:19		4.	North Carolina	21	44	2.10	1.	Virginia	
7.	Nonie Frishette-WF	14	7	753:08		5.	Boston College	20	38	1.90	1 2	Florida State	
8.	Taylor Bucklin-UL	13	13 21	1199:5		6. 7.	Notre Dame Duke	20 25	37 46	1.85 1.84	3. 4.	Duke Notre Dame	
9. 10.	Kaylyn Smith-VT Kailen Sheridan-CU	21 18	21 19	1885:0 1661:1		8.	Clemson	20	34	1.70	5.	North Carolina	
10.	Tanen oneridali-CO	10	.,	1001.1	1.03	9.	Pittsburgh	18	28	1.56	6.	Clemson	
SAVI	E PERCENTAGE					10.	Miami	17	24	1.41	7.	Louisville	
##	Player-Team	GP	Saves		SavePct	11.	Syracuse	19	21	1.11		Pittsburgh	
1.		13	74		.851	12.	Wake Forest	19	19	1.00	9.	Boston College	
2.	Nonie Frishette-WF	14	39		.848	13. 14.	Louisville NC State	18 19	17 14	0.94 0.74	11.	Virginia Tech Wake Forest	
3. 4.	EJ Proctor-DU Morgan Stearns-VA	25 23	80 40		.833 .816	14.	110 otate	19	1.4	0.74	12.	Syracuse	
5.		21	25		.806						13.	Miami	
6.	Kaela Little-ND	16	32		.800							NC State	
7.	Kaylyn Smith-VT	21	72	21	.774	1					ı		



ALL-TIME OPPONENT RECORDS

ALABAMA-BIRMINGHAM3-0	CAL STATE NORTHRIDGE1-0	DARTMOUTH1-0
Home 1-0 • Away 2-0 • Neutral 0-0	Home 0-0 • Away 0-0 • Neutral 1-0	Home 1-0 • Away 0-0 • Neutral 0-0
1997 - Florida St. 1, UAB 0	2007 - Florida St. 6, Cal St. Northridge 1(at Portland, Ore.)	2003 - FLORIDA ST. 5, Dartmouth 0 (NCAA)
2009 - FLORIDA ST. 8, UAB 0	2007 Tiorida on o, our on northinage r(at Fortuna, ore.)	2003 TEORIEM OF S, Burtinoutil ((NOM)
2011 - Florida St. 4, UAB 0	UCF12-3-1	DUKE11-9-5, 8-8-5
2011 11011441 011 1, 0112 0	Home 8-1 • Away 4-2-1 • Neutral 0-0	Home 8-3 • Away 1-5-5 • Neutral 2-1
APPALACHIAN STATE2-0	1998 - UCF 1, Florida St. 0	1995 - Duke 2, FLORIDA ST. 0
Home 1-0 • Away 1-0 • Neutral 0-0	2000 - FLORIDA ST. 3, UCF 1	1996 - DUKE 3, Florida St. 0
1996 - FLORIDA ST. 4, App. St. 0	2001 - Florida St. 5, UCF 0	1997 - Duke 3, FLORIDA ST. 2 (ot)
1997 - Florida St. 2, APP. St. 0	2002 - FLORIDA ST. 3, UCF 1	1998 - DUKE 0, Florida St. 0 (2 ot)
,	2003 - Florida St. 3, UCF 0	1999 - Duke 3, FLORIDA ST. 1
ARIZONA STATE2-0	2004 - UCF 3, FLORIDA ST. 2	2000 - DUKE 3, Florida St. 2
Home 1-0 • Away 1-0 • Neutral 0-0	2005 - Florida St. 3, UCF 0	2001 - FLORIDA ST. 3, Duke 2 (ot)
2004 - FLORIDA ST. 3, Arizona State 2	2006 - FLORIDA ST. 2, UCF 0	2002 - DUKE 1, Florida St. 1 (2 ot)
2006 - Florida St. 1, ARIZONA STATE 0 (ot)	2007 - Florida St. 3, UCF 3 (20t)	2003 - FLORIDA ST. 3, Duke 0
	2008 - FLORIDA ST. 5, UCF 0	2004 - DUKE 2, Florida St. 0
ARKANSAS2-0	2009 - UCF 1, Florida St. 0 (20t)	2005 - FLORIDA ST. 2, Duke 1 (20t)
Home 1-0 • Away 1-0 • Neutral 0-0	2010 - FLORIDA ST. 3, UCF 1	2006 - DUKE 3, Florida St. 1
2010 - FLORIDA ST. 1, Arkansas 0 (ot)	2012 - Florida St. 1, UCF 0	2006 - Florida St. 2, Duke 0 (ACC - Cary, N.C.)
2012 - Florida St. 1, ARKANSAS 0	2013 - FLORIDA ST. 1, UCF 0 (ot)	2007 - Florida St. 1, DUKE 1 (20t)
	2014 - FLORIDA ST. 1, UCF 0 (NCAA)	2008 - FLORIDA ST. 5, Duke 2
AUBURN10-2	2015 - FLORIDA ST. 4, UCF 0	2009 - Florida St. 0, DUKE 0 (20t)
Home 6-0 • Away 3-1 • Neutral 1-1		2009 - Florida St. 2, Duke 0 (ACC - Cary, N.C.)
1995 - Auburn 1, Florida St. 0 (at Athens, Ga.)	THE CITADEL1-0	2010 - FLORIDA ST. 3, Duke 1
1998 - FLORIDA ST. 6, Auburn 1	Home 1-0 • Away 0-0 • Neutral 0-0	2011 - DUKE 2, Florida St. 1
1999 - Florida St. 4, AUBURN 0	2005 - FLORIDA ST. 5, Citadel 0	2012 - FLORIDA ST. 1, Duke 0
2001 - Florida St. 1, Auburn 0 (NCAA - Clemson, S.C.)		2013 - Florida St. 2, DUKE 1
2002 - FLORIDA ST. 2, Auburn 1 (NCAA)	CLEMSON 15-7-3, 13-5-2	2013 - FLORIDA ST. 2, Duke 0 (ACC 1st Rd)
2003 - FLORIDA ST. 2, Auburn 1 (NCAA)	Home 8-2-1 • Away 6-5-1 • Neutral 1-0-1	2014 - FLORIDA ST. 2, DUKE 0
2007 - FLORIDA ST. 3, Auburn 0	1995 - CLEMSON 6, Florida St. 0	2015 - Florida St. 0, DUKE 0 (2 ot)
2008 - Florida St. 3, AUBURN 0	1996 - FLORIDA ST. 1, Clemson 0	2015 - Duke 2, Florida St. 0 (NCAA - Cary N.C)
2008 - Florida St. 1, AUBURN 0 (NCAA)	1997 - CLEMSON 2, Florida St. 1	
2010 - AUBURN 3, Florida St. 2 (20t)	1998 - Clemson 2, FLORIDA ST. 0	EAST CAROLINA1-0
2013 - FLORIDA ST. 4, Auburn 1	1999 - CLEMSON 4, Florida St. 0	Home 0-0 • Away 1-0 • Neutral 0-0
2015 - FLORIDA ST. 2, Auburn 0 (NCAA)	2000 - Clemson 3, FLORIDA ST. 2	1996 - Florida St. 1, EAST CAROLINA 0
	2000 - CLEMSON 2, Florida St. 0 (NCAA)	
BOSTON COLLEGE 12-1-3, 8-1-2	2001 - Florida St. 3, CLEMSON 2	ELON COLLEGE1-0
Home 8-0-1 • Away 3-1-1 • Neutral 1-0-1	2001 - CLEMSON 1, Florida St. 0 (NCAA)	Home 1-0 • Away 0-0 • Neutral 0-0
2004 - Florida State 0, Boston College 0 (20t, NCAA -	2002 - FLORIDA ST. 4, Clemson 3 (ot)	1997 - FLORIDA ST. 3, Elon 0
Gainesville, Fla.)	2003 - Florida St. 1, CLEMSON 0	
2005 - FLORIDA ST. 3, Boston College 0	2004 - FLORIDA ST. 2, Clemson 1	EVANSVILLE1-0
2006 - Florida St. 0, BOSTON COLLEGE 0 (20t)	2004 - Clemson 2, Florida St. 2 (2ot ACC - Cary, N.C.)	Home 1-0 • Away 0-0 • Neutral 0-0
2007 - FLORIDA ST. 1, Boston College 0	2005 - Florida St. 3, CLEMSON 0	2015 - FLORIDA ST. 3, Evansville 0 (NCAA)
2007 - Florida St. 1, Boston College 0 (ACC - Lake Buena Vista, Fla.)	2005 - Florida St. 4, Clemson 0 (ACC - Cary, N.C.)	
2008 - Florida St. 1, BOSTON COLLEGE 0	2006 - FLORIDA ST. 0, Clemson 0 (20t)	FLORIDA10-13
2008 - FLORIDA ST. 1, Boston College 0 (NCAA)	2006 - FLORIDA ST. 2, Clemson 1 (NCAA)	Home 4-6 • Away 6-7 • Neutral 0-0
2009 - FLORIDA ST. 3, Boston College 2	2007 - Florida St. 2, CLEMSON 0	1995 - FLORIDA 4, Florida St. 0
2010 - Florida St. 1, BOSTON COLLEGE 0	2008 - FLORIDA ST. 4, Clemson 0	1996 - Florida 3, FLORIDA ST. 0
2011 - FLORIDA ST. 1, Boston College 0	2009 - Florida St. 5, CLEMSON 1	1997 - FLORIDA 6, Florida St. 0
2012 - BOSTON COLLEGE 3, Florida St. 2	2010 - FLORIDA ST. 3, Clemson 0	1998 - Florida 2, FLORIDA ST. 0
2012 - FLORIDA ST. 4, Boston College 0 (ACC 1st Rd)	2011 - Florida St. 6, CLEMSON 2	1999 - FLORIDA 5, Florida St. 1
2013 - FLORIDA ST. 4, Boston College 3	2012 - FLORIDA ST. 7, Clemson 0	2000 - FLORIDA ST. 3, Florida 2
2013 - FLORIDA ST. 4, Boston College 0 (NCAA)	2013 - Florida St. 1, CLEMSON 1 (20t)	2000 - Florida St. 2, FLORIDA 1 (NCAA)
2014 - Florida St. 2, BOSTON COLLEGE 0	2015 - FLORIDA ST. 3, Clemson 1	2001 - FLORIDA 2, Florida St. 0
2015 - FLORIDA ST. 2, Boston College 2 (20t)		2002 - FLORIDA ST. 2, Florida 1
	COLLEGE OF CHARLESTON1-0	2003 - FLORIDA 2, Florida St. 0
CALIFORNIA3-0	Home 1-0 • Away 0-0 • Neutral 0-0	2003 - Florida St. 2, FLORIDA 1 (NCAA)
Home 3-0 • Away 0-0 • Neutral 0-0	2012 - FLORIDA ST. 4, College of Charleston 0	2004 - Florida 2, FLORIDA ST. 1
2005 - FLORIDA ST. 2, California 1 (NCAA)	COLORIDO	2005 - Florida St. 4, FLORIDA 2
2006 - FLORIDA ST. 3, California 1 (NCAA)	COLORADO1-0	2006 - FLORIDA ST. 1, Florida 0
2009 - FLORIDA ST. 3, California 0 (NCAA)	Home 1-0 • Away 0-0 • Neutral 0-0	2007 - FLORIDA 2, Florida St. 1
HOLA	2013 - FLORIDA ST. 4, Colorado 0 (NCAA)	2008 - Florida 1, FLORIDA ST. 0
UCLA	CONNECTICUT	2009 - Florida St. 1, FLORIDA 0 (ot)
Home 0-0 • Away 0-0 • Neutral 0-2	CONNECTICUT	2010 - Florida 2, FLORIDA ST. 1 (ot)
2005 - UCLA 4, Florida St. 0 (NCAA - College Station, Texas)	Home 1-0 • Away 1-1 • Neutral 1-1	2011 - Florida St. 3, FLORIDA 2
2013 - UCLA 1, Florida St. 0 (ot, NCAA - Cary, N.C.)	2002 - CONNECTICUT 1, Florida St. 0 (NCAA) 2003 - Connecticut 2, Florida St. 0 (NCAA - at Cary, N.C.)	2012 - FLORIDA ST. 1, Florida 0 2013 - Florida St. 3, FLORIDA 0
CAL STATE FULLERTON1-0	2007 - FLORIDA ST. 3, Connecticut 2 (20t) (NCAA)	2014 - Florida 2, FLORIDA 0
Home 1-0 a Away 0-0 a Neutral 0-0	2008 - Florida St. 3. Connecticut 0 (at University Park Pa.)	2015 - FLORIDA 3 Florida St. 2

2014 - Florida St. 3, CONNECTICUT 2

2012 - FLORIDA ST. 2, Cal State Fullerton 1



2011, '13, '14, '15 ACC CHAMPIONS • 2009, '12, '14 ACC REGULAR SEASON CHAMPIONS

ALL-TIME OPPONENT RECORDS

FLORIDA ATLANTIC3-0
Home 1-0 • Away 1-0 • Neutral 1-0
2003 - FLORIDA ST. 7, Florida Atlantic 0
2005 - Florida St. 3, Florida Atlantic 0 (NCAA - Gainesville, Fla.)
2006 - Florida St. 2, FLORIDA ATLANTIC 1
2000 110144 00 2,12014211112111101
FLORIDA GULF COAST1-0
Home 1-0 • Away 0-0 • Neutral 0-0
2008 - FLORIDA ST. 4, Florida Gulf Coast 0
2000 - I LOIGIDA GI. 4, Horida Guir Coast o
FLORIDA INTERNATIONAL6-0
Home 4-0 • Away 2-0 • Neutral 0-0
1998 - FLORIDA ST. 1, Florida International 0 (20t)
1999 - Florida St. 3, FLORIDA INTERNATIONAL 0
2000 - FLORIDA ST. 4, Florida International 1
2001 - Florida St. 4, FLORIDA INTERNATIONAL 1
2004 - FLORIDA ST. 1, Florida International 0
2008 - FLORIDA ST. 5, Florida International 0
2000 12011D110110,11011dii International
FRANCIS MARION1-0
Home 1-0 • Away 0-0 • Neutral 0-0
2007 - FLORIDA ST. 10, Francis Marion 0
FURMAN2-1
Home 2-0 • Away 0-1 • Neutral 0-0
1996 - FLORIDA ST. 4, Furman 0
1997 - FURMAN 2, Florida St. 1
1998 - FLORIDA ST. 4, Furman 2
GEORGE MASON2-0
Home 1-0 • Away 1-0 • Neutral 0-0
2001 - FLORIDA ST. 3, George Mason 2
2002 - Florida St. 3, GEORGE MASON 1
,
GEORGIA2-2
Home 2-0 • Away 0-2 • Neutral 0-0
1995 - GEORGIA 5, Florida St. 4
1998 - GEORGIA 2, Florida St. 0
1999 - FLORIDA ST. 2, Georgia 0
2004 - FLORIDA ST. 1, Georgia 0
,
GEORGIA SOUTHERN0-1
Home 0-1 • Away 0-0 • Neutral 0-0
1995 - Georgia Southern 2, FLORIDA ST. 1
, , , , , , , , , , , , , , , , , , , ,
GEORGIA STATE1-0-1
Home 0-0-1 • Away 0-0 • Neutral 1-0
1996 - Florida St. 2, Georgia State 1 (at Atlanta, Ga.)
1998 - FLORIDA ST. 1, Georgia State 1 (20t)
GONZAGA1-0
Home 0-0 • Away 0-0 • Neutral 1-0
2010 - Florida St. 2, Gonzaga 0 (Pulman, Wash.)
GRAND CANYON1-0
Home 1-0 • Away 0-0 • Neutral 0-0
2015- FLORIDA STATE 3, Grand Canyon 0
•
ILLINOIS2-0
Home 1-0 • Away 0-0 • Neutral 1-0
2005 - Florida St. 2, Illinois 1 (NCAA - Gainesville, Fla.)
2006 - FLORIDA ST. 1, Illinois 0 (NCAA)
IOWA STATE1-0
Home 0-0 • Away 0-0 • Neutral 1-0
1995 - Florida St. 4, Iowa St. 1 (at Lincoln, Neb.)
JACKSON STATE1-0
Home 1-0 • Away 0-0 • Neutral 0-0

JACKSONVILLE13-1
Home 9-1 • Away 4-0 • Neutral 0-0
1995 - FLORIDA ST. 11, Jacksonville 0
1996 - Florida St. 11, JACKSONVILLE 0
1998 - Jacksonville 2, FLORIDA ST. 1
1999 - Florida St. 4, JACKSONVILLE 1
2000 - FLORIDA ST. 3 , Jacksonville 0
2000 - FLORIDA ST. 4, Jacksonville 1 (NCAA)
2001 - Florida St. 5, JACKSONVILLE 1
2002 - FLORIDA ST. 3, Jacksonville 1
2003 - Florida St. 3, JACKSONVILLE 1
2004 - FLORIDA ST. 5, Jacksonville 0
2005 - FLORIDA ST. 7, Jacksonville 0
2006 - FLORIDA ST. 3, Jacksonville 0
2006 - FLORIDA ST. 6, Jacksonville 0 (NCAA)
2009 - FLORIDA ST. 7, Jacksonville 0
ALOWOOD WATER OF A PROPERTY OF A PARTY OF A
JACKSONVILLE STATE1-0
Home 1-0 • Away 0-0 • Neutral 0-0
1996 - FLORIDA ST. 4, Jacksonville St. 0
MANICAC
KANSAS1-1
Home 1-0 • Away 0-1 • Neutral 0-0
2001 - FLORIDA ST. 4, Kansas 1
2003 - KANSAS 3, Florida St. 0
KENNESAW STATE1-0
Home 1-0 • Away 0-0 • Neutral 0-0 2007 - FLORIDA ST. 3, Kennesaw St. 0 (NCAA)
2007 - FLORIDA 31. 3, Reilliesaw St. 0 (NCAA)
LSU2-1-1
Home 2-1 • Away 0-0-1 • Neutral 0-0
1995 - Florida St. 1, Louisiana St. 1 (called in second ot)
1997 - FLORIDA ST. 3, Louisiana St. 0
2002 - Louisiana St. 2, FLORIDA ST. 1
2007 - FLORIDA ST. 4, Louisiana St. 0 (NCAA)
TOTHSWILLE 40.20
LOUISVILLE4-0, 2-0
Home 2-0 • Away 1-0 • Neutral 1-0
2001 - FLORIDA ST. 3, Louisville 2
2011 - Florida St. 2, Louisville 0 (NCAA - Memphis, Tenn.)
2014 - FLORIDA ST. 6, Louisville 0
2015 - Florida St. 3, LOUISVILLE 0
TOWALL COLLEGE (MP)
LOYOLA COLLEGE (MD)2-0
Home 1-0 • Away 0-0 • Neutral 1-0
2001 - FLORIDA ST. 2, Loyola 0
2006 - Florida St. 3, Loyola 1 (at Tempe, Ariz.)
LOVOLA MARVACOURIE
LOYOLA MARYMOUNT1-0
Home 0-0 • Away 1-0 • Neutral 0-0
2005 - Florida St. 2, Loyola Marymount 1 (20t)
MARQUETTE2-1
Hama 2.0 Array 0.0 Northal 0.1

MARYLAND 13-8-1, 11-7-1	MADVI AND 12 0 1 11 7 1
1995 - Maryland 5, FLORIDA ST. 1 1996 - MARYLAND 2, Florida St. 0 1997 - Maryland 4, FLORIDA ST. 0 1998 - Florida St. 3, MARYLAND 2 (ot) 1999 - Maryland 1, FLORIDA ST. 0 2000 - MARYLAND 2, Florida St. 0 2001 - FLORIDA ST. 2, Maryland 0 2001 - FLORIDA ST. 2, Maryland 0 2001 - FLORIDA ST. 2, Maryland 2 (ACC - Winston-Salem, N.C.) 2002 - Maryland 4, FLORIDA ST. 2 (ACC) 2003 - FLORIDA ST. 2, Maryland 1 2003 - FLORIDA ST. 2, Maryland 1 2003 - FLORIDA ST. 2, Maryland 1 2004 - Florida St. 1, MaryLAND 1 (2ot) 2005 - FLORIDA ST. 3, Maryland 1 2006 - Florida St. 1, MARYLAND 0 2007 - FLORIDA ST. 2, Maryland 0 2008 - FLORIDA ST. 2, Maryland 0 2008 - FLORIDA ST. 2, Maryland 1 2010 - MARYLAND 2, Florida St. 1 2011 - Maryland 3, FLORIDA ST. 0 2012 - FLORIDA ST. 2, Maryland 0 2013 - FLORIDA ST. 2, Maryland 0 2014 - FLORIDA ST. 2, Maryland 0 2015 - FLORIDA ST. 3, Maryland 1 2016 - MARYLAND 2, Florida St. 1 2011 - Maryland 3, FLORIDA ST. 0 2012 - FLORIDA ST. 2, Maryland 1 2015 - FLORIDA ST. 2, Maryland 1 2016 - FLORIDA ST. 3, Maryland 1 2017 - Florida St. 3, Memphis 1 (at Baton Rouge, La.) MEMPHIS	
1996 - MARYLAND 2, Florida St. 0 1997 - Maryland 4, FLORIDA ST. 0 1998 - Florida St. 3, MARYLAND 2 (ot) 1999 - Maryland 1, FLORIDA ST. 0 2000 - MARYLAND 2, Florida St. 0 2001 - Florida St. 7, Maryland 0 2001 - Florida St. 7, Maryland 2 (ACC - Winston-Salem, N.C.) 2002 - Florida St. 1, MARYLAND 0 2002 - Maryland 4, FLORIDA ST. 2 (ACC) 2003 - FLORIDA ST. 2, Maryland 1 2003 - Florida St. 1, MARYLAND 0 2004 - Florida St. 1, MARYLAND 1 (2ot) 2005 - FLORIDA ST. 3, Maryland 1 2006 - Florida St. 1, MARYLAND 1 (2ot) 2005 - FLORIDA ST. 3, Maryland 1 2006 - Florida St. 1, MARYLAND 0 2007 - FLORIDA ST. 2, Maryland 0 2008 - Florida St. 1, MARYLAND 0 (ot) 2009 - FLORIDA ST. 2, Maryland 1 2010 - MARYLAND 2, Florida St. 1 2011 - Maryland 3, FLORIDA ST. 0 2012 - FLORIDA ST. 2, Maryland 1 2013 - FLORIDA ST. 2, Maryland 1 2014 - MARYLAND 2, Florida St. 1 2014 - MARYLAND 3, FLORIDA ST. 0 2015 - FLORIDA ST. 1, Maryland 0 2013 - FLORIDA ST. 2, Maryland 1 2014 - FLORIDA ST. 3, Maryland 1 2015 - FLORIDA ST. 4, Maryland 0 2016 - FLORIDA ST. 4, Mercer 1 2017 - FLORIDA ST. 4, MERCER 3 2019 - FLORIDA ST. 4, MERCER 3 2019 - FLORIDA ST. 4, Mercer 0 2010 - FLORIDA ST. 4, Mercer 0 2011 - FLORIDA ST. 4, Mercer 0 2011 - FLORIDA ST. 4, Mercer 0 2011 - FLORIDA ST. 4, Mercer 0 2010 - FLORIDA ST. 4, Mercer 0 2011 - FLORIDA ST. 4, Mercer 0 2010 - FLORIDA ST. 4, Mercer 0 2011 - FLORIDA ST. 4, Mercer 0 2011 - FLORIDA ST. 4, Mercer 0 2010 - FLORIDA ST. 4, Miami 1 2002 - Florida St. 2, MIAMI 1 2003 - FLORIDA ST. 4, Miami 1 2004 - FLORIDA ST. 4, Miami 1 2005 - FLORIDA ST. 4, Miami 1 2006 - FLORIDA ST. 4, Miami 1 2007 - FLORIDA ST. 4, Miami 1 2008 - FLORIDA ST. 4, Miami 1 2009 - FLORIDA ST. 4, Miami 1 2010 - FLORIDA ST. 4, Miami 1 2011 - FLORIDA ST. 4, Miami 1 2012 - Florida St. 2, MIAMI 0 2013 - FLORIDA ST. 4, Miami 1 2014 - Florida St. 3, MIAMI 0 2015 - Florida St. 3, MIAMI 0 2016 - FLORIDA ST. 4, Miami 1 2017 - Florida St. 3, MIAMI 0 2018 - Florida St. 3, MIAMI 0 2019 - FLORIDA ST. 4, Miami 1 2010 - Florida St. 3, MIAMI 0 2011 - FLORIDA ST. 4, Miami 1	•
1997 - Maryland 4, FLORIDA ST. 0 1998 - Florida St. 3, MARYLAND 2 (ot) 1999 - Maryland 1, FLORIDA ST. 0 2000 - MARYLAND 2, Florida St. 0 2001 - FLORIDA ST. 2, Maryland 0 2001 - Florida St. 1, Maryland 0 2001 - Florida St. 1, Maryland 2 (ACC - Winston-Salem, N.C.) 2002 - Maryland 4, FLORIDA ST. 2 (ACC) 2003 - FLORIDA ST. 2, Maryland 1 2003 - FLORIDA ST. 2, Maryland 1 2003 - FLORIDA ST. 3, Maryland 1 2004 - Florida St. 1, MARYLAND 1 (2ot) 2005 - FLORIDA ST. 3, Maryland 1 2006 - Florida St. 1, MARYLAND 0 2007 - FLORIDA ST. 2, Maryland 0 2007 - FLORIDA ST. 2, Maryland 0 2008 - Florida St. 1, MARYLAND 0 (ot) 2009 - FLORIDA ST. 2, Maryland 1 2010 - MARYLAND 2, Florida St. 1 2011 - Maryland 3, FLORIDA ST. 0 2012 - FLORIDA ST. 1, Maryland 0 2013 - FLORIDA ST. 2, Maryland 1 2010 - MARYLAND 2, Florida St. 1 2011 - Maryland 3, FLORIDA ST. 0 2012 - FLORIDA ST. 2, Maryland 0 2013 - FLORIDA ST. 2, Maryland 1 MEMPHIS	·
1998 - Florida St. 3, MARYLAND 2 (ot) 1999 - Maryland 1, FLORIDA ST. 0 2001 - MARYLAND 2, Florida St. 0 2001 - FLORIDA ST. 2, Maryland 0 2001 - FLORIDA ST. 2, Maryland 2 (ACC - Winston-Salem, N.C.) 2002 - Maryland 4, FLORIDA ST. 2 (ACC) 2003 - FLORIDA ST. 2, Maryland 1 2003 - FLORIDA ST. 2, Maryland 1 2003 - FLORIDA ST. 2, Maryland 1 2003 - FLORIDA ST. 3, Maryland 1 2004 - Florida St. 1, MaryLAND 1 (2ot) 2005 - FLORIDA ST. 3, Maryland 1 2006 - Florida St. 1, MARYLAND 0 2007 - FLORIDA ST. 3, Maryland 0 2008 - FLORIDA ST. 2, Maryland 0 2008 - FLORIDA ST. 2, Maryland 0 2009 - FLORIDA ST. 2, Maryland 1 2010 - MARYLAND 2, Florida St. 1 2011 - Maryland 3, FLORIDA ST. 0 2012 - FLORIDA ST. 2, Maryland 1 2010 - MARYLAND 2, Florida St. 1 2011 - Maryland 3, FLORIDA ST. 0 2012 - FLORIDA ST. 2, Maryland 0 2013 - FLORIDA ST. 2, Maryland 0 2013 - FLORIDA ST. 3, Maryland 0 2013 - FLORIDA ST. 4, Maryland 0 2014 - Florida St. 3, Memphis 1 (at Baton Rouge, La.) MERCER	
1999 - Maryland 1, FLORIDA ST. 0 2000 - MARYLAND 2, Florida St. 0 2001 - FLORIDA ST. 2, Maryland 0 2001 - Florida St. 7, Maryland 2 (ACC - Winston-Salem, N.C.) 2002 - Florida St. 1, MARYLAND 0 2002 - Maryland 4, FLORIDA ST. 2 (ACC) 2003 - FLORIDA ST. 2, Maryland 1 2003 - Florida St. 1, Maryland 0 (ACC - Cary, N.C.) 2004 - Florida St. 1, Maryland 1 (2ot) 2005 - FLORIDA ST. 3, Maryland 1 2006 - Florida St. 1, MARYLAND 0 2007 - FLORIDA ST. 3, Maryland 0 2008 - Florida St. 1, MARYLAND 0 2009 - FLORIDA ST. 2, Maryland 0 2009 - FLORIDA ST. 2, Maryland 1 2010 - MARYLAND 2, Florida St. 1 2011 - Maryland 3, FLORIDA ST. 0 2012 - FLORIDA ST. 2, Maryland 0 2013 - FLORIDA ST. 2, Maryland 1 2014 - Maryland 3, FLORIDA ST. 0 2012 - FLORIDA ST. 1, Maryland 0 2013 - FLORIDA ST. 2, Maryland 1 MEMPHIS	
2000 - MARYLAND 2, Florida St. 0 2001 - FLORIDA ST. 2, Maryland 0 2001 - Florida St. 1, MARYLAND 0 2002 - Horida St. 1, MARYLAND 0 2002 - Maryland 4, FLORIDA ST. 2 (ACC) 2003 - Florida St. 1, MARYLAND 0 2004 - Florida St. 1, Maryland 1 2005 - Florida St. 1, Maryland 0 (ACC - Cary, N.C.) 2004 - Florida St. 1, Maryland 1 (2006 - Florida St. 1, MARYLAND 1 (2001) 2005 - FLORIDA ST. 3, Maryland 1 2006 - Florida St. 1, MARYLAND 0 2007 - FLORIDA ST. 2, Maryland 0 2008 - Florida St. 1, MARYLAND 0 (0t) 2009 - FLORIDA ST. 2, Maryland 1 2010 - MARYLAND 2, Florida St. 1 2011 - Maryland 3, FLORIDA ST. 0 2012 - FLORIDA ST. 1, Maryland 0 2013 - FLORIDA ST. 2, Maryland 1 2010 - MARYLAND 2, Florida St. 1 2011 - Maryland 3, FLORIDA ST. 0 2013 - FLORIDA ST. 2, Maryland 1 2016 - MARYLAND 6 2017 - FLORIDA ST. 1, Maryland 0 2018 - Florida St. 3, Memphis 1 (at Baton Rouge, La.) MEMCHER MEMCHER 1-0 MERCER 5-0 MERCER 5-0 MERCER 5-0 MIAMI A, Horida St. 3, Mercer 0 2010 - Florida St. 3, MERCER 0 2011 - FLORIDA ST. 4, Mercer 0 2010 - Florida St. 3, MERCER 0 2011 - FLORIDA ST. 4, Mercer 0 MIAMI A, Florida St. 2 1999 - Miami 3, FLORIDA ST. 0 2000 - Florida St. 3, MIAMI 1 2001 - FLORIDA ST. 3, Miami 1 2002 - Florida St. 3, MIAMI 1 2001 - FLORIDA ST. 3, Miami 1 2004 - Florida St. 2, MIAMI 0 2005 - FLORIDA ST. 4, Miami 1 2006 - FLORIDA ST. 4, Miami 1 2007 - FLORIDA ST. 4, Miami 1 2008 - FLORIDA ST. 4, Miami 1 2009 - FLORIDA ST. 4, Miami 1 2001 - FLORIDA ST. 4, Miami 1 2001 - FLORIDA ST. 4, Miami 1 2002 - FLORIDA ST. 4, Miami 1 2003 - FLORIDA ST. 4, Miami 1 2004 - FLORIDA ST. 4, Miami 1 2005 - FLORIDA ST. 4, Miami 1 2006 - FLORIDA ST. 4, Miami 1 2007 - FLORIDA ST. 4, Miami 1 2008 - FLORIDA ST. 4, Miami 1 2019 - FLORIDA ST. 4, Miami 1 2010 - FLORIDA ST. 4, Miami 1 2011 - FLORIDA ST. 4, Miami 1 2012 - Florida St. 3, MIAMI 0 2013 - FLORIDA ST. 4, Miami 1 2014 - Florida St. 3, MIAMI 0 2015 - FLORIDA ST. 4, Miami 1 2016 - FLORIDA ST. 4, Miami 1 2017 - FLORIDA ST. 4, Miami 1 2018 - FLORIDA ST. 4, Miami 1 2019 - FLORIDA ST. 4, Miami 1 2010	
2001 - FLORIDA ST. 2, Maryland 0 2001 - Florida St. 1, Maryland 2 (ACC - Winston-Salem, N.C.) 2002 - Maryland 4, FLORIDA ST. 2 (ACC) 2003 - FLORIDA ST. 2, Maryland 1 2003 - FLORIDA ST. 2, Maryland 1 2004 - Florida St. 1, Maryland 0 (ACC - Cary, N.C.) 2004 - Florida St. 1, Maryland 0 (ACC - Cary, N.C.) 2005 - FLORIDA ST. 3, Maryland 1 2006 - Florida St. 1, MARYLAND 0 2007 - FLORIDA ST. 2, Maryland 0 2008 - Florida St. 1, MARYLAND 0 (ot) 2009 - FLORIDA ST. 2, Maryland 1 2010 - MARYLAND 2, Florida St. 1 2011 - Maryland 3, FLORIDA ST. 0 2012 - FLORIDA ST. 1, Maryland 0 2013 - FLORIDA ST. 2, Maryland 0 2013 - FLORIDA ST. 2, Maryland 0 2013 - FLORIDA ST. 2, Maryland 0 2013 - FLORIDA ST. 3, Maryland 1 MEMPHIS	·
2001 - Florida St. 7, Maryland 2 (ACC - Winston-Salem, N.C.) 2002 - Florida St. 1, MARYLAND 0 2002 - Maryland 4, FLORIDA ST. 2 (ACC) 2003 - FLORIDA ST. 2, Maryland 1 2003 - Florida St. 1, Maryland 0 (ACC - Cary, N.C.) 2004 - Florida St. 1, Maryland 0 (ACC - Cary, N.C.) 2005 - FLORIDA ST. 3, Maryland 1 2006 - Florida St. 1, MARYLAND 0 2007 - FLORIDA ST. 2, Maryland 0 2008 - Florida St. 1, MARYLAND 0 (ot) 2009 - FLORIDA ST. 2, Maryland 0 2008 - Florida St. 1, MARYLAND 0 (ot) 2009 - FLORIDA ST. 2, Maryland 1 2010 - MARYLAND 2, Florida St. 1 2011 - Maryland 3, FLORIDA ST. 0 2012 - FLORIDA ST. 1, Maryland 0 2013 - FLORIDA ST. 2, Maryland 1 MEMPHIS	
2002 - Florida St. 1, MARYLAND 0 2002 - Maryland 4, FLORIDA ST. 2 (ACC) 2003 - FLORIDA ST. 2, Maryland 1 2003 - Florida St. 1, Maryland 0 (ACC - Cary, N.C.) 2004 - Florida St. 1, MARYLAND 1 (20t) 2005 - FLORIDA ST. 3, Maryland 1 2006 - Florida St. 1, MARYLAND 0 2007 - FLORIDA ST. 2, Maryland 0 2008 - Florida St. 1, MARYLAND 0 (ot) 2009 - FLORIDA ST. 2, Maryland 1 2010 - MARYLAND 2, Florida St. 1 2011 - Maryland 3, FLORIDA ST. 0 2012 - FLORIDA ST. 1, Maryland 0 2013 - FLORIDA ST. 2, Maryland 1 2014 - Maryland 3, FLORIDA ST. 0 2015 - Florida St. 1, Maryland 0 2013 - FLORIDA ST. 2, Maryland 1 MEMPHIS	•
2002 - Maryland 4, FLORIDA ST. 2 (ACC) 2003 - FLORIDA ST. 2, Maryland 1 2003 - Florida St. 1, Maryland 0 (ACC - Cary, N.C.) 2004 - Florida St. 1, Maryland 1 2006 - Florida St. 1, MARYLAND 0 2007 - FLORIDA ST. 3, Maryland 0 2007 - FLORIDA ST. 2, Maryland 0 2008 - Florida St. 1, MARYLAND 0 (ot) 2009 - FLORIDA ST. 2, Maryland 1 2010 - MARYLAND 2, Florida St. 1 2011 - Maryland 3, FLORIDA ST. 0 2012 - FLORIDA ST. 1, Maryland 0 2013 - FLORIDA ST. 1, Maryland 0 2013 - FLORIDA ST. 2, Maryland 1 MEMPHIS	·
2003 - FLORIDA ST. 2, Maryland 1 2003 - Florida St. 1, Maryland 0 (ACC - Cary, N.C.) 2004 - Florida St. 1, Maryland 1 (20t) 2005 - FLORIDA ST. 3, Maryland 1 2006 - Florida St. 1, MARYLAND 0 2007 - FLORIDA ST. 2, Maryland 0 2008 - Florida St. 1, MARYLAND 0 (ot) 2009 - FLORIDA ST. 2, Maryland 1 2010 - MARYLAND 2, Florida St. 1 2011 - Maryland 3, FLORIDA ST. 0 2012 - FLORIDA ST. 1, Maryland 0 2013 - FLORIDA ST. 2, Maryland 1 2014 - Maryland 3, FLORIDA ST. 0 2015 - FLORIDA ST. 2, Maryland 1 2016 - Maryland 3, FLORIDA ST. 0 2017 - Florida St. 3, Memphis 1 (at Baton Rouge, La.) MEMPHIS	
2003 - Florida St. 1, Maryland 0 (ACC - Cary, N.C.) 2004 - Florida St. 1, MARYLAND 1 (20t) 2005 - FLORIDA ST. 3, Maryland 1 2006 - Florida St. 1, MARYLAND 0 2007 - FLORIDA ST. 2, Maryland 0 2008 - Florida St. 1, MARYLAND 0 (0t) 2009 - FLORIDA ST. 2, Maryland 1 2010 - MARYLAND 2, Florida St. 1 2011 - Maryland 3, FLORIDA ST. 0 2012 - FLORIDA ST. 1, Maryland 0 2013 - FLORIDA ST. 2, Maryland 1 2013 - FLORIDA ST. 1, Maryland 0 2013 - FLORIDA ST. 2, Maryland 1 MEMPHIS	·
2004 - Florida St. 1, MARYLAND 1 (20t) 2005 - FLORIDA ST. 3, Maryland 1 2006 - Florida St. 1, MARYLAND 0 2007 - FLORIDA ST. 2, Maryland 0 2008 - Florida St. 1, MARYLAND 0 (ot) 2009 - FLORIDA ST. 2, Maryland 1 2010 - MARYLAND 2, Florida St. 1 2011 - Maryland 3, FLORIDA ST. 0 2012 - FLORIDA ST. 1, Maryland 0 2013 - FLORIDA ST. 1, Maryland 0 2013 - FLORIDA ST. 2, Maryland 1 MEMPHIS	•
2005 - FLORIDA ST. 3, Maryland 1 2006 - Florida St. 1, MARYLAND 0 2007 - FLORIDA ST. 2, Maryland 0 2008 - Florida St. 1, MARYLAND 0 (ot) 2009 - FLORIDA ST. 2, Maryland 1 2010 - MARYLAND 2, Florida St. 1 2011 - Maryland 3, FLORIDA ST. 0 2012 - FLORIDA ST. 1, Maryland 0 2013 - FLORIDA ST. 2, Maryland 1 MEMPHIS	· · · · · · · · · · · · · · · · · · ·
2006 - Florida St. 1, MARYLAND 0 2007 - FLORIDA ST. 2, Maryland 0 2008 - Florida St. 1, MARYLAND 0 (ot) 2009 - FLORIDA ST. 2, Maryland 1 2010 - MARYLAND 2, Florida St. 1 2011 - Maryland 3, FLORIDA ST. 0 2012 - FLORIDA ST. 1, Maryland 0 2013 - FLORIDA ST. 2, Maryland 1 MEMPHIS	
2007 - FLORIDA ST. 2, Maryland 0 2008 - Florida St. 1, MARYLAND 0 (ot) 2009 - FLORIDA ST. 2, Maryland 1 2010 - MARYLAND 2, Florida St. 1 2011 - Maryland 3, FLORIDA ST. 0 2012 - FLORIDA ST. 1, Maryland 0 2013 - FLORIDA ST. 2, Maryland 1 MEMPHIS	•
2008 - Florida St. 1, MARYLAND 0 (ot) 2009 - FLORIDA ST. 2, Maryland 1 2010 - MARYLAND 2, Florida St. 1 2011 - Maryland 3, FLORIDA ST. 0 2012 - FLORIDA ST. 1, Maryland 0 2013 - FLORIDA ST. 2, Maryland 1 MEMPHIS	
2010 - MARYLAND 2, Florida St. 1 2011 - Maryland 3, FLORIDA ST. 0 2012 - FLORIDA ST. 1, Maryland 0 2013 - FLORIDA ST. 2, Maryland 1 MEMPHIS	·
2010 - MARYLAND 2, Florida St. 1 2011 - Maryland 3, FLORIDA ST. 0 2012 - FLORIDA ST. 1, Maryland 0 2013 - FLORIDA ST. 2, Maryland 1 MEMPHIS	2009 - FLORIDA ST. 2, Maryland 1
2012 - FLORIDA ST. 1, Maryland 0 2013 - FLORIDA ST. 2, Maryland 1 MEMPHIS	•
2012 - FLORIDA ST. 1, Maryland 0 2013 - FLORIDA ST. 2, Maryland 1 MEMPHIS	2011 - Maryland 3, FLORIDA ST. 0
MEMPHIS	
MEMPHIS	2013 - FLORIDA ST. 2, Maryland 1
Home 0-0 • Away 0-0 • Neutral 1-0 1995 - Florida St. 3, Memphis 1 (at Baton Rouge, La.) MERCER	,
MERCER	MEMPHIS1-0
MERCER	
Home 3-0 • Away 2-0 • Neutral 0-0 1998 - Florida St. 4, MERCER 3 1999 - FLORIDA ST. 4, Mercer 1 2005 - FLORIDA ST. 2, Mercer 0 2010 - Florida St. 3, MERCER 0 2011 - FLORIDA ST. 4, Mercer 0 MIAMI	1995 - Florida St. 3, Memphis 1 (at Baton Rouge, La.)
Home 3-0 • Away 2-0 • Neutral 0-0 1998 - Florida St. 4, MERCER 3 1999 - FLORIDA ST. 4, Mercer 1 2005 - FLORIDA ST. 2, Mercer 0 2010 - Florida St. 3, MERCER 0 2011 - FLORIDA ST. 4, Mercer 0 MIAMI	
1998 - Florida St. 4, MERCER 3 1999 - FLORIDA ST. 2, Mercer 0 2010 - Florida St. 3, MERCER 0 2011 - FLORIDA ST. 4, Mercer 0 2011 - FLORIDA ST. 4, Mercer 0 MIAMI	MERCER5-0
1999 - FLORIDA ST. 4, Mercer 1 2005 - FLORIDA ST. 2, Mercer 0 2010 - Florida St. 3, MERCER 0 2011 - FLORIDA ST. 4, Mercer 0 MIAMI	Home 3-0 • Away 2-0 • Neutral 0-0
2005 - FLORIDA ST. 2, Mercer 0 2010 - Florida St. 3, MERCER 0 2011 - FLORIDA ST. 4, Mercer 0 MIAMI	1998 - Florida St. 4, MERCER 3
2010 - Florida St. 3, MERCER 0 2011 - FLORIDA ST. 4, Mercer 0 MIAMI	1999 - FLORIDA ST. 4, Mercer 1
2011 - FLORIDA ST. 4, Mercer 0 MIAMI	2005 - FLORIDA ST. 2, Mercer 0
MIAMI	2010 - Florida St. 3, MERCER 0
Home 7-1 • Away 7-2 • Neutral 0-0 1998 - MIAMI 4, Florida St. 2 1999 - Miami 3, FLORIDA ST. 0 2000 - Florida St. 3, MIAMI 1 2001 - FLORIDA ST. 3, Miami 1 2002 - Florida St. 2, MIAMI 1 2003 - FLORIDA ST 7, Miami 1 2004 - Florida St. 1, MIAMI 0 2005 - Florida St. 3, MIAMI 1 2006 - FLORIDA ST. 2, Miami 0 2007 - FLORIDA ST. 4, Miami 1 2008 - Florida St. 2, MIAMI 0 2009 - FLORIDA ST. 4, Miami 1 2010 - Florida St. 2, MIAMI 0 2011 - FLORIDA ST. 4, Miami 1 2012 - MIAMI 1, Florida St. 0 2013 - FLORIDA ST. 4, Miami 0 2014 - Florida St. 3, MIAMI 0 MIDDLE TENNESSEE STATE	2011 FLORIDA CELARA
Home 7-1 • Away 7-2 • Neutral 0-0 1998 - MIAMI 4, Florida St. 2 1999 - Miami 3, FLORIDA ST. 0 2000 - Florida St. 3, MIAMI 1 2001 - FLORIDA ST. 3, Miami 1 2002 - Florida St. 2, MIAMI 1 2003 - FLORIDA ST 7, Miami 1 2004 - Florida St. 1, MIAMI 0 2005 - Florida St. 3, MIAMI 1 2006 - FLORIDA ST. 2, Miami 0 2007 - FLORIDA ST. 4, Miami 1 2008 - Florida St. 2, MIAMI 0 2009 - FLORIDA ST. 4, Miami 1 2010 - Florida St. 2, MIAMI 0 2011 - FLORIDA ST. 4, Miami 1 2012 - MIAMI 1, Florida St. 0 2013 - FLORIDA ST. 4, Miami 0 2014 - Florida St. 3, MIAMI 0 MIDDLE TENNESSEE STATE	2011 - FLORIDA S1. 4, Mercer 0
1998 - MIAMI 4, Florida St. 2 1999 - Miami 3, FLORIDA ST. 0 2000 - Florida St. 3, MIAMI 1 2001 - FLORIDA ST. 3, Miami 1 2002 - Florida St. 2, MIAMI 1 2003 - FLORIDA ST 7, Miami 1 2004 - Florida St. 1, MIAMI 0 2005 - Florida St. 3, MIAMI 1 2006 - FLORIDA ST. 2, Miami 0 2007 - FLORIDA ST. 4, Miami 1 2008 - Florida St. 2, MIAMI 0 2009 - FLORIDA ST. 4, Miami 1 2010 - Florida St. 2, MIAMI 0 2011 - FLORIDA ST. 4, Miami 1 2010 - Florida St. 2, MIAMI 0 2011 - FLORIDA ST. 4, Miami 0 2011 - FLORIDA ST. 4, Miami 0 2012 - MIAMI 1, Florida St. 0 2013 - FLORIDA ST. 4, Miami 0 2014 - Florida St. 3, MIAMI 0 MIDDLE TENNESSEE STATE	2011 - FLORIDA S1. 4, Mercer 0
1999 - Miami 3, FLORIDA ST. 0 2000 - Florida St. 3, MIAMI 1 2001 - FLORIDA ST. 3, Miami 1 2002 - Florida St. 2, MIAMI 1 2003 - FLORIDA ST 7, Miami 1 2004 - Florida St. 1, MIAMI 0 2005 - Florida St. 3, MIAMI 1 2006 - FLORIDA ST. 2, Miami 0 2007 - FLORIDA ST. 2, Miami 0 2007 - FLORIDA ST. 4, Miami 1 2008 - Florida St. 2, MIAMI 0 2009 - FLORIDA ST. 4, Miami 1 2010 - Florida St. 2, MIAMI 0 2011 - FLORIDA ST. 4, Miami 2 2012 - MIAMI 1, Florida St. 0 2013 - FLORIDA ST. 4, Miami 0 2014 - Florida St. 3, MIAMI 0 MIDDLE TENNESSEE STATE	
2000 - Florida St. 3, MIAMI 1 2001 - FLORIDA ST. 3, Miami 1 2002 - Florida St. 2, MIAMI 1 2003 - FLORIDA ST 7, Miami 1 2004 - Florida St. 1, MIAMI 0 2005 - Florida St. 3, MIAMI 1 2006 - FLORIDA ST. 2, Miami 0 2007 - FLORIDA ST. 4, Miami 1 2008 - Florida St. 2, MIAMI 0 2009 - FLORIDA ST. 4, Miami 1 2010 - Florida St. 2, MIAMI 0 2011 - Florida St. 2, MIAMI 0 2011 - FLORIDA ST. 4, Miami 2 2012 - MIAMI 1, Florida St. 0 2013 - FLORIDA ST. 4, Miami 0 2014 - Florida St. 3, MIAMI 0 MIDDLE TENNESSEE STATE	MIAMI14-3, 10-1
2001 - FLORIDA ST. 3, Miami 1 2002 - Florida St. 2, MIAMI 1 2003 - FLORIDA ST 7, Miami 1 2004 - Florida St. 1, MIAMI 0 2005 - Florida St. 3, MIAMI 1 2006 - FLORIDA ST. 2, Miami 0 2007 - FLORIDA ST. 4, Miami 1 2008 - Florida St. 2, MIAMI 0 2009 - FLORIDA ST. 4, Miami 1 2010 - Florida St. 2, MIAMI 0 2011 - Florida St. 2, MIAMI 0 2011 - FLORIDA ST. 4, Miami 2 2012 - MIAMI 1, Florida St. 0 2013 - FLORIDA ST. 4, Miami 0 2014 - Florida St. 3, MIAMI 0 MIDDLE TENNESSEE STATE	MIAMI
2002 - Florida St. 2, MAMI 1 2003 - FLORIDA ST 7, Miami 1 2004 - Florida St. 1, MIAMI 0 2005 - Florida St. 3, MIAMI 1 2006 - FLORIDA ST. 2, Miami 0 2007 - FLORIDA ST. 4, Miami 1 2008 - Florida St. 2, MIAMI 0 2009 - FLORIDA ST. 4, Miami 1 2010 - Florida St. 2, MIAMI 0 2011 - Florida St. 2, MIAMI 0 2011 - FLORIDA ST. 4, Miami 2 2012 - MIAMI 1, Florida St. 0 2013 - FLORIDA ST. 4, Miami 0 2014 - Florida St. 3, MIAMI 0 MIDDLE TENNESSEE STATE	MIAMI
2003 - FLORIDA ST 7, Miami 1 2004 - Florida St.1, MIAMI 0 2005 - Florida St. 3, MIAMI 1 2006 - FLORIDA ST. 2, Miami 0 2007 - FLORIDA ST. 4, Miami 1 2008 - Florida St. 2, MIAMI 0 2009 - FLORIDA ST. 4, Miami 1 2010 - FLORIDA ST. 4, Miami 1 2010 - FLORIDA ST. 4, Miami 1 2011 - FLORIDA ST. 4, Miami 2 2012 - MIAMI 1, Florida St. 0 2013 - FLORIDA ST. 4, Miami 0 2014 - Florida St. 3, MIAMI 0 MIDDLE TENNESSEE STATE	MIAMI
2004 - Florida St. 1, MIAMI 0 2005 - Florida St. 3, MIAMI 1 2006 - FLORIDA ST. 2, Miami 0 2007 - FLORIDA ST. 4, Miami 1 2008 - Florida St. 2, MIAMI 0 2009 - FLORIDA ST. 4, Miami 1 2010 - Florida St. 2, MIAMI 0 2011 - Florida St. 2, MIAMI 0 2011 - FLORIDA ST. 4, Miami 2 2012 - MIAMI 1, Florida St. 0 2013 - FLORIDA ST. 4, Miami 0 2014 - Florida St. 3, MIAMI 0 MIDDLE TENNESSEE STATE	MIAMI
2005 - Florida St. 3, MIAMI 1 2006 - FLORIDA ST. 2, Miami 0 2007 - FLORIDA ST. 4, Miami 1 2008 - Florida St. 2, MIAMI 0 2009 - FLORIDA ST. 4, Miami 1 2010 - Florida St. 2, MIAMI 0 2011 - Florida St. 2, MIAMI 0 2011 - FLORIDA ST. 4, Miami 2 2012 - MIAMI 1, Florida St. 0 2013 - FLORIDA ST. 4, Miami 0 2014 - Florida St. 3, MIAMI 0 MIDDLE TENNESSEE STATE	MIAMI
2006 - FLORIDA ST. 2, Miami 0 2007 - FLORIDA ST. 4, Miami 1 2008 - Florida St. 2, MIAMI 0 2009 - FLORIDA ST. 4, Miami 1 2010 - Florida St. 2, MIAMI 0 2011 - FLORIDA ST. 4, Miami 1 2010 - Florida St. 2, MIAMI 0 2011 - FLORIDA ST. 4, Miami 2 2012 - MIAMI 1, Florida St. 0 2013 - FLORIDA ST. 4, Miami 0 2014 - Florida St. 3, MIAMI 0 MIDDLE TENNESSEE STATE	MIAMI
2007 - FLORIDA ST. 4, Miami 1 2008 - Florida St. 2, MIAMI 0 2009 - FLORIDA ST. 4, Miami 1 2010 - Florida St. 2, MIAMI 0 2011 - FLORIDA ST. 4, Miami 2 2012 - MIAMI 1, Florida St. 0 2013 - FLORIDA ST. 4, Miami 0 2014 - Florida St. 3, MIAMI 0 MIDDLE TENNESSEE STATE	MIAMI
2008 - Florida St. 2, MIAMI 0 2009 - FLORIDA ST. 4, Miami 1 2010 - Florida St. 2, MIAMI 0 2011 - FLORIDA ST. 4, Miami 2 2012 - MIAMI 1, Florida St. 0 2013 - FLORIDA ST. 4, Miami 0 2014 - Florida St. 3, MIAMI 0 MIDDLE TENNESSEE STATE	MIAMI
2009 - FLORIDA ST. 4, Miami 1 2010 - Florida St. 2, MIAMI 0 2011 - FLORIDA ST. 4, Miami 2 2012 - MIAMI 1, Florida St. 0 2013 - FLORIDA ST. 4, Miami 0 2014 - Florida St. 3, MIAMI 0 MIDDLE TENNESSEE STATE	MIAMI
2010 - Florida St. 2, MIAMI 0 2011 - FLORIDA ST. 4, Miami 2 2012 - MIAMI 1, Florida St. 0 2013 - FLORIDA ST. 4, Miami 0 2014 - Florida St. 3, MIAMI 0 MIDDLE TENNESSEE STATE	MIAMI
2011 - FLORIDA ST. 4, Miami 2 2012 - MIAMI 1, Florida St. 0 2013 - FLORIDA ST. 4, Miami 0 2014 - Florida St. 3, MIAMI 0 MIDDLE TENNESSEE STATE	MIAMI
2012 - MIAMI 1, Florida St. 0 2013 - FLORIDA ST. 4, Miami 0 2014 - Florida St. 3, MIAMI 0 MIDDLE TENNESSEE STATE	MIAMI
2013 - FLORIDA ST. 4, Miami 0 2014 - Florida St. 3, MIAMI 0 MIDDLE TENNESSEE STATE	MIAMI
2014 - Florida St. 3, MIAMI 0 MIDDLE TENNESSEE STATE	MIAMI
MIDDLE TENNESSEE STATE	MIAMI
Home 1-0 • Away 0-0 • Neutral 0-0 2010 - FLORIDA ST. 3, Middle Tennessee St. 0 (NCAA) MINNESOTA	MIAMI
Home 1-0 • Away 0-0 • Neutral 0-0 2010 - FLORIDA ST. 3, Middle Tennessee St. 0 (NCAA) MINNESOTA	MIAMI
2010 - FLORIDA ST. 3, Middle Tennessee St. 0 (NCAA) MINNESOTA	MIAMI
MINNESOTA	MIAMI
Home 1-0 • Away 1-0 • Neutral 0-0 2012 - Florida St. 3, MINNESOTA 2 2014 - FLORIDA ST. 4, Minnesota 1 MISSISSIPPI	MIAMI
Home 1-0 • Away 1-0 • Neutral 0-0 2012 - Florida St. 3, MINNESOTA 2 2014 - FLORIDA ST. 4, Minnesota 1 MISSISSIPPI	MIAMI
2012 - Florida St. 3, MINNESOTA 2 2014 - FLORIDA ST. 4, Minnesota 1 MISSISSIPPI	MIAMI
2014 - FLORIDA ST. 4, Minnesota 1 MISSISSIPPI3-0-1	MIAMI
MISSISSIPPI3-0-1	MIAMI
	MIAMI
	MIAMI
Home 3-0 • Away 0-0 • Neutral 0-0-1	MIAMI
	MIAMI
	MIAMI
ZUUZ - FLOKIDA SI, Z, MISSISSIDDI U (NCAA)	MIAMI
ZUUZ - FLOKIDA SI. Z, MISSISSIDDI U (NCAA)	MIAMI

2013 - FLORIDA ST. 3, Mississippi 1 (NCAA)

2012 - FLORIDA ST. 5, Jackson St. 0

1995 - Marquette 1, Florida St. 0 (at Clemson, S.C.)

2010 - FLORIDA ST. 3, Marquette 0 (NCAA) 2011 - FLORIDA ST. 3, Marquette 1



ALL-TIME OPPONENT RECORDS

MISSISSIPPI VALLEY STATE2-0	NC STATE 16-3-2, 16-3-2	PENN STATE
Home 1-0 • Away 0-0 • Neutral 1-0	Home 9-0-1 • Away 7-3-1 • Neutral 0-0	Home 1-1 • Away 1-0 • Neutral
2008 - Florida St. 7, Mississippi Valley St. 0 (NCAA - Auburn, Ala.)	1995 - NC STATE 3, Florida St. 0	2003 - Penn St. 2, FLORIDA ST.
2012 - FLORIDA ST. 6, Mississippi Valley St. 0 (NCAA)	1996 - FLORIDA ST. 4, NC State 2	2008 - Florida St. 4, PENN ST. 1
***	1997 - NC STATE 4, Florida St. 1	2009 - FLORIDA ST. 2, Penn St.
MISSOURI0-1-1	1998 - NC STATE 2, Florida St. 1	2012 - Penn St. 2, Florida St. 1 (e
Home 0-0-1 • Away 0-1 • Neutral 0-0	1999 - FLORIDA ST. 2, NC State 2 (20t)	
2000 - MISSOURI 2, Florida St. 1	2000 - NC STATE 0, Florida St. 0 (20t)	PITTSBURGH
2002 - FLORIDA ST. 2, Missouri 2 (20t)	2001 - FLORIDA ST. 2, NC State 1 (ot)	Home 2-0 • Away 1-0 • Neutral
	2002 - Florida St. 5, NC STATE 1	2013 - FLORIDA ST. 4, Pittsburg
NEBRASKA0-1	2003 - FLORIDA ST. 1, NC State 0	2014 - Florida St. 3, PITTSBURG
Home 0-0 • Away 0-1 • Neutral 0-0	2004 - Florida St. 3, NC STATE 2	2015 - FLORIDA ST. 6, Pittsburg
1995 - NEBRASKA 6, Florida St. 0	2005 - FLORIDA ST. 3, NC State 1	
	2006 - Florida St. 2, NC STATE 0	PORTLAND
NEW MEXICO2-0	2007 - FLORIDA ST. 4, NC State 1	Home 2-0 • Away 0-2 • Neutral
Home 1-0 • Away 1-0 • Neutral 0-0	2008 - Florida St. 5, NC STATE 2	2001 - Portland 3, Florida St. 1 (
2011 - FLORIDA ST. 1, New Mexico 0	2009 - FLORIDA ST. 2, NC State 0	2006 - FLORIDA ST. 2, Portland
2015- Florida St. 3, NEW MEXICO 1	2010 - Florida St. 4, NC STATE 1	2007 - PORTLAND 2, Florida S
NODTH CAROLINA 9 24 2 5 14 2	2011 - FLORIDA ST. 2, NC State 0	2011 - PORTLAND 2, Florida S
NORTH CAROLINA 8-24-3, 5-14-2 Home 4-7 • Away 2-7-3 • Neutral 2-10	2012 - Florida St. 2, NC STATE 0 2013 - FLORIDA ST. 1, NC State 0	2011 - Florida St. 3, Portland 1 (2014 - FLORIDA ST. 1, Portland
1995 - NORTH CAROLINA 3, Florida St. 1 (ot)	2014 - Florida St. 4, NC STATE 0	2014 - TEORIDA 31. 1, Fortiano
1995 - North Carolina 9, Florida St. 0 (ACC - College Park, Md.)	2015 - FLORIDA ST. 4, NC State 0	SAMFORD
1996 - North Carolina 9, FLORIDA ST. 0	2013 TEORIDITOT. 1, TVO state V	Home 1-0 • Away 0-0 • Neutral
1996 - North Carolina 7, Florida St. 1 (ACC - Clemson, S.C.)	NORTH FLORIDA3-0	2011 - FLORIDA ST. 2, Samford
1997 - NORTH CAROLINA 9, Florida St. 0	Home 2-0 • Away 1-0 • Neutral 0-0	2011 1201021101.2,00011010
1997 - North Carolina 5, Florida St. 0 (ACC - Winston-Salem, N.C.)	1996 - Florida St. 4, NORTH FLORIDA 1	SAN DIEGO STATE
1998 - North Carolina 7, FLORIDA ST. 0	2007 - FLORIDA ST. 7, North Florida 0	Home 0-0 • Away 0-0 • Neutral
1999 - North Carolina 9, Florida St. 0 (Winston-Salem, N.C.)	2011 - FLORIDA ST. 5, North Florida 0	2003 - Florida St. 6, San Diego S
1999 - NORTH CAROLINA 4, Florida St. 0 (ACC)		
2000 - FLORIDA ST. 3, North Carolina 2 (20t)	NORTHEASTERN1-0	SANTA CLARA
2000 - North Carolina 3, Florida St. 0 (ACC - Durham, N.C.)	Home 1-0 • Away 0-0 • Neutral 0-0	Home 0-0 • Away 0-0 • Neutral
2001 - NORTH CAROLINA 4, Florida St. 1	2014 - FLORIDA ST. 3, Northeastern 0 (NCAA)	2001 - Santa Clara 4, Florida St.
2001 - North Carolina 4, Florida St. 0 (ACC - Winston-Salem, N.C.)		
2002 - North Carolina 5, FLORIDA ST. 1	NOTRE DAME5-3, 2-0	SOUTH ALABAMA
2003 - NORTH CAROLINA 1, Florida St. 0	Home 2-1 • Away 1-1 • Neutral 2-1	Home 6-0 • Away 2-0 • Neutral
2003 - North Carolina 3, Florida St. 2 (ACC - Cary, N.C.)	2006 - Notre Dame 2, Florida St. 1 (NCAA - Cary, N.C.)	1996 - Florida St. 3, SOUTH AL
2004 - North Carolina 4, FLORIDA ST. 0	2007 - Florida St. 3, Notre Dame 2 (NCAA - College Station, Texas)	1997 - FLORIDA ST. 2, South A
2005 - North Carolina 4, FLORIDA ST. 1	2008 - NOTRE DAME, 2, Florida St. 0 (NCAA)	1999 - FLORIDA ST. 5, South A
2005 - Florida St. 1, NORTH CAROLINA 1 (20t, NCAA)	2009 - Notre Dame 2, FLORIDA ST. 0 (NCAA)	2000 - Florida St. 2, SOUTH AL
2006 - NORTH CAROLINA 2, Florida St. 1	2012 - FLORIDA ST. 1, Notre Dame 0 (NCAA)	2009 - FLORIDA ST. 8, South A
2006 - North Carolina 2, Florida St. 1 (ot, ACC - Cary, N.C.)	2013 - FLORIDA ST. 2, Notre Dame 1 (20t)	2013 - FLORIDA ST. 5, South A
2007 - North Carolina 2, FLORIDA ST. 1 (ot)	2014 - Florida St. 3, Notre Dame 1 (ACC - Greensboro, N.C.)	2014 - FLORIDA ST. 5, South A
2007 - North Carolina 1, Florida St. 0 (ACC - Lake Buena Vista, Fla.)	2015 - Florida St. 1, NOTRE DAME 0	2015 - FLORIDA ST. 5, South A
2008 - Florida St. 2, NORTH CAROLINA 2 (20t) 2009 - FLORIDA ST. 3, North Carolina 2 (20t)	OHIO STATE0-1	SOUTH CAROLINA
2009 - North Carolina 3, Florida St. 0 (ACC - Cary, N.C.)	Home 0-0 • Away 0-0 • Neutral 0-1	Home 1-0 • Away 0-0 • Neutral
2010 - NORTH CAROLINA 1, Florida St. 0	2000 - Ohio St. 2, Florida St. 1 (at Columbia, Mo.)	2008 - Florida St. 3, South Carol
2011 - North Carolina 2, FLORIDA ST. 0	2000 - Olilo St. 2, Horida St. 1 (at Coldinbia, Wo.)	2014 - FLORIDA ST. 5, South Carol
2011 - Florida St. 1, NORTH CAROLINA 0 (20t, ACC 1st Rd)	OKLAHOMA2-0	2011 1201dD7101. 3, 30dd1 0
2012 - Florida St. 1, NORTH CAROLINA 0	Home 1-0 • Away 1-0 • Neutral 0-0	USF
2013 - FLORIDA ST. 1, North Carolina 0	2013 - FLORIDA ST. 1, Oklahoma 0	Home 4-0-1 • Away 4-0 • Neutr
2013 - Florida St. 2, North Carolina 1 (ot, ACC - Cary, N.C.)	2014 - Florida St. 1, OKLAHOMA 0	1997 - Florida St. 1, USF 0
2014 - Florida St. 1, NORTH CAROLINA 1 (20t)		1998 - FLORIDA ST. 1, USF 1 (2
2015 - FLORIDA ST. 1, North Carolina 0	OKLAHOMA STATE1-0-1	1999 - Florida St. 1, USF 0
2015 - Florida St. 2, North Carolina 1 (ACC - Cary N.C.)	Home 0-0-1 • Away 1-0 • Neutral 0-0	2000 - FLORIDA ST. 2, USF 1 (2
·	2013 - FLORIDA ST. 1, Oklahoma St. 1 (20t)	2001 - Florida St. 1, USF 0
UNC CHARLOTTE0-1	2014 - Florida St. 2, OKLAHOMA ST. 1 (20t)	2002 - FLORIDA ST. 3, USF 2
Home 0-0 • Away 0-0 • Neutral 0-1		2003 - Florida St. 3, USF 0
2002 - Charlotte 4, Florida St. 3 (at Miami, Fla.)	OREGON2-0	2004 - FLORIDA ST. 2, USF 0
	Home 1-0 • Away 1-0 • Neutral 0-0	2010 - FLORIDA ST. 2, USF 1 (1
UNC GREENSBORO1-1	2000 - Florida St. 1, OREGON 0	
Home 0-0 • Away 1-1 • Neutral 0-0	2002 - FLORIDA ST. 2, Oregon 1	SOUTHEASTERN LOUISIAN.
1997 - UNC GREENSBORO 3, Florida St. 2		Home 2-0 • Away 0-0 • Neutral
2015 - Florida St. 6, UNC GREENSBORO 0	OREGON STATE3-0-1	2009 - FLORIDA ST. 4, SE Louis
	Home 1-0-1 • Away 2-0 • Neutral 0-0	2015 - FLORIDA STATE 3, SE I

PENN STATE2-2
Home 1-1 • Away 1-0 • Neutral 0-1
2003 - Penn St. 2, FLORIDA ST. 1
2008 - Florida St. 4, PENN ST. 1
2009 - FLORIDA ST. 2, Penn St. 1
2012 - Penn St. 2, Florida St. 1 (ot, NCAA - San Diego, Calif.)
DITTERLIBCIA
PITTSBURGH3-0, 3-0
Home 2-0 • Away 1-0 • Neutral 0-0
2013 - FLORIDA ST. 4, Pittsburgh 0
2014 - Florida St. 3, PITTSBURGH 0
2015 - FLORIDA ST. 6, Pittsburgh 0
PORTLAND3-3
Home 2-0 • Away 0-2 • Neutral 1-1
2001 - Portland 3, Florida St. 1 (at Winston-Salem, N.C.)
2006 - FLORIDA ST. 2, Portland 1
2007 - PORTLAND 2, Florida St. 1 (ot)
2011 - PORTLAND 2, Florida St. 1
2011 - Florida St. 3, Portland 1 (NCAA - Memphis, Tenn.)
2014 - FLORIDA ST. 1, Portland 0
SAMEORD
SAMFORD1-0
Home 1-0 • Away 0-0 • Neutral 0-0
2011 - FLORIDA ST. 2, Samford 0 (NCAA)
CAN DIECO STATE
SAN DIEGO STATE1-0
Home 0-0 • Away 0-0 • Neutral 1-0
2003 - Florida St. 6, San Diego St. 1 (at Lawrence, Kan.)
CANITA CI ADA
SANTA CLARA0-1
Home 0-0 • Away 0-0 • Neutral 0-1
2001 - Santa Clara 4, Florida St. 1 (at Winston-Salem, N.C.)
SOUTH ALABAMA8-0
SOUTH ALABAMA8-0
SOUTH ALABAMA8-0 Home 6-0 • Away 2-0 • Neutral 0-0
SOUTH ALABAMA8-0 Home 6-0 • Away 2-0 • Neutral 0-0 1996 - Florida St. 3, SOUTH ALABAMA 0 1997 - FLORIDA ST. 2, South Alabama 1
SOUTH ALABAMA

2000 - Florida St. 2, OREGON ST. 1 2002 - FLORIDA ST. 0, Oregon St. 0 (20t) 2011 - Florida St. 1, OREGON ST. 0 2013 - FLORIDA ST. 1, Oregon St. 0



2011, '13, '14, '15 ACC CHAMPIONS • 2009, '12, '14 ACC REGULAR SEASON CHAMPIONS

ALL-TIME OPPONENT RECORDS

SOUTHERN CALIFORNIA3-2	VIRGINIA6-19-5, 2-16-3	WAKE FOREST 9-11-5, 7-10-2
Home 1-1 • Away 1-0 • Neutral 1-1	Home 3-6-2 • Away 0-9-1 • Neutral 3-3-2	Home 5-3 • Away 1-7-2 • Neutral 2-1-3
2003 - Southern California 2, FLORIDA ST. 1	1995 - VIRGINIA 6, Florida St. 0	1995 - WAKE FOREST 4, Florida St. 1
2004 - FLORIDA ST. 2, Southern California 1	1996 - Virginia 3, FLORIDA ST. 1	1996 - Wake Forest 1, FLORIDA ST. 0
2005 - Florida St. 4, SOUTHERN CALIFORNIA 0	1997 - VIRGINIA 2, Florida St. 1	1997 - WAKE FOREST 2, Florida St. 1
2007 - Southern California 2, Florida St. 0 (NCAA - College Station, Texas)	1998 - Virginia 4, FLORIDA ST. 3 (ot)	1998 - Wake Forest 3, FLORIDA ST. 1
2015 - Florida St. 1, Southern California 0 (Albuquerque, N.M)	1998 - Virginia 2, Florida St. 0 (ACC - Orlando, Fla.)	1999 - WAKE FOREST 2, Florida St. 1
	1999 - VIRGINIA 1, Florida St. 0	2000 - FLORIDA ST. 2, Wake Forest 0
ST. JOHN'S1-0	2000 - Virginia 1, FLORIDA ST. 0	2000 - Florida St. 1, Wake Forest 1 (20t, ACC - Durham, N.C.)
Home 1-0 • Away 0-0 • Neutral 0-0	2001 - VIRGINIA 3, Florida St. 2	2001 - WAKE FOREST 4, Florida St. 2
2014 - FLORIDA ST. 4, St John's 0	2001 - Florida St. 0, Virginia 0 (4ot, ACC - Winston-Salem, N.C.)	2002 - Wake Forest 3, FLORIDA ST. 2 (20t)
	2002 - Virginia 2, FLORIDA ST. 1	2003 - WAKE FOREST 0, Florida St. 0 (20t)
STANFORD1-2	2003 - VIRGINIA 3, Florida St. 2	2003 - Florida St. 2, Wake Forest 1 (ACC - Cary, N.C.)
Home 0-0 • Away 0-1 • Neutral 1-1	2004 - Virginia 1, FLORIDA ST. 0	2004 - FLORIDA ST. 1, Wake Forest 0
2010 - STANFORD 5, Florida St. 0 (NCAA)	2005 - VIRGINIA 1, Florida St. 0	2005 - FLORIDA ST. 4, Wake Forest 1
2011 - Stanford 3, Florida St. 0 (NCAA - Kennesaw, Ga.)	2005 - Virginia 2, Florida St. 0 (ACC - Cary, N.C.)	2006 - Florida St. 3, WAKE FOREST 2
2014 - Florida St. 2, Stanford 0 (NCAA - Boca Raton, Fla.)	2006 - FLORIDA ST. 0, Virginia 0 (20t)	2006 - Florida St. 0, Wake Forest 0 (20t, ACC - Cary, N.C.)
	2007 - Florida St. 1, VIRGINIA 1 (20t)	2007 - WAKE FOREST 3, Florida St. 2
STETSON8-0	2008 - Virginia 1, FLORIDA ST. 0	2007 - Florida St. 5, Wake Forest 2 (ACC - Lake Buena Vista, Fla.)
Home 5-0 • Away 3-0 • Neutral 0-0	2009 - VIRGINIA 1, Florida St. 0	2008 - FLORIDA ST. 5, Wake Forest 0
1997 - FLORIDA ST. 3, Stetson 0	2010 - FLORIDA ST. 0, Virginia 0 (20t)	2009 - WAKE FOREST 3, Florida St. 0
1998 - Florida St. 4, STETSON 0	2011 - VIRGINIA 4, Florida St. 3 (ot)	2010 - FLORIDA ST. 1, Wake Forest 0 (ot)
1999 - Florida St. 4, STETSON 0	2011 - Florida St. 2, Virginia 1 (ACC - Cary, N.C.)	2010 - Wake Forest 3, Florida St. 1 (ACC - Cary, N.C.)
2004 - FLORIDA ST. 1, Stetson 0 (ot)	2011 - FLORIDA ST. 3, Virginia 0 (NCAA)	2011 - WAKE FOREST 2, Florida St. 0
2006 - FLORIDA ST. 2, Stetson 1	2012 - FLORIDA ST. 1, Virginia 0 (ot)	2011 - Florida St. 1, Wake Forest 1 (20t, ACC - Cary, N.C.)
2009 - Florida St. 3, STETSON 0	2012 - Virginia 4, Florida St. 2 (ACC - Cary, N.C.)	2012 - FLORIDA ST. 1, Wake Forest 0
2010 - FLORIDA ST. 6, Stetson 0	2013 - VIRGINIA 1, Florida St. 0 (ot)	2013 - Florida St. 0, WAKE FOREST 0 (20t)
2014 - FLORIDA ST. 7, Stetson 0	2014 - FLORIDA ST. 1, Virginia 0	
	2014 - Florida St. 1, Virginia 0 (ACC - Greensboro, N.C.)	WEST FLORIDA2-0
SYRACUSE3-0, 2-0	2014 - Florida St. 1, Virginia 0 (NCAA - Boca Raton, Fla.)	Home 1-0 • Away 1-0 • Neutral 0-0
Home 1-0 • Away 1-0 • Neutral 1-0	2015- VIRGINIA 1, Florida St. 0	1995 - FLORIDA ST. 5, West Florida 1
1998 - Florida St. 3, Syracuse 2 (at Athens, Ga.)	2015 - Florida St. 2, Virginia 2 (20t) (ACC- Cary, N.C.)	1996 - Florida St. 4, WEST FLORIDA 1
2013 - Florida St. 1, SYRACUSE 0 (ot)		
2014 - FLORIDA ST. 2, Syracuse 0	VIRGINIA TECH 15-0-2, 11-0-1	WEST VIRGINIA1-0
	Home 6-0 • Away 5-0-1 • Neutral 4-0-1	Home 0-0 • Away 1-0 • Neutral 0-0
TENNESSEE1-1	2002 - Florida St. 1, Virginia Tech 0 (at Miami, Fla.)	2003 - Florida St. 3, WEST VIRGINIA 2 (NCAA)
Home 1-0 • Away 0-1 • Neutral 0-0	2004 - FLORIDA ST. 1 Virginia Tech 0	
1996 - FLORIDA ST. 5, Tennessee 0	2005 - Florida St. 3, VIRGINIA TECH 0	WOFFORD1-0
1997 - TENNESSEE 4, Florida St. 1	2006 - FLORIDA ST. 2 Virginia Tech 1	Home 1-0 • Away 0-0 • Neutral 0-0
	2007 - Florida St. 1, VIRGINIA TECH 0	1997 - FLORIDA ST. 5, Wofford 1
TEXAS1-0	2008 - FLORIDA ST. 3, Virginia Tech 1	
Home 1-0 • Away 0-0 • Neutral 0-0	2008 - Florida St. 0, Virginia Tech 0 (2ot, ACC - Cary, N.C.)	WRIGHT STATE1-0
2007 - FLORIDA ST. 4, Texas 0 (NCAA)	2009 - Florida St. 2, VIRGINIA TECH 1	Home 1-0 • Away 0-0 • Neutral 0-0
	2009 - Florida St. 2, Virginia Tech 0 (ACC - Cary, N.C.)	1999 - FLORIDA ST. 3, Wright St. 0
TEXAS A&M5-1	2010 - FLORIDA ST. 2, Virginia Tech 0	
Home 5-0 • Away 0-1 • Neutral 0-0	2011 - Florida St. 2, VIRGINIA TECH 0	All CAPS denotes home team
1999 - TEXAS A&M 2, Florida St. 1	2012 - FLORIDA ST. 1, Virginia Tech 0	First record indicates all-time record vs. opponent
2000 - FLORIDA ST. 4, Texas A&M 1	2013 - Florida St. 2, VIRGINIA TECH 1	Second record indicates ACC regular season record vs. opponent
2009 - FLORIDA ST. 2, Texas A&M 1 (2ot, NCAA)	2013 - Florida St. 1, Virginia Tech 0 (ACC - Cary, N.C.)	
2012 - FLORIDA ST. 4, Texas A&M 0 (NCAA)	2013 - Florida St. 3, Virginia Tech 2 (NCAA - Cary, N.C.)	
2015 - FLORIDA ST. 3, Texas A&M 1	2014 - FLORIDA ST. 2, Virginia Tech 1	
2015 - FLORIDA ST. 5, Texas A&M 0 (NCAA)	2015 - Florida St. 0, VIRGINIA TECH 0 (20t)	
TEXAS TECH1-0	WASHINGTON STATE2-0	
Home 1-0 • Away 0-0 • Neutral 0-0	Home 1-0 • Away 1-0 • Neutral 0-0	
2012 - FLORIDA ST. 3, Texas Tech 2 (2ot, NCAA)	2009 - FLORIDA ST. 4, Washington St. 1	
	2010 - Florida St. 1, WASHINGTON ST. 0	
TROY1-0	***************************************	
Home 1-0 • Away 0-0 • Neutral 0-0		
2007 - FLORIDA ST. 8, Troy 0		



SEMINOLE RECORDS

-	ER RECORDS APPEARANCES		
104	Kristin Grubka	11 1	1
104	Michaela Hahn		
103	Carson Pickett		
103	Jamia Fields		
100	Katrin Schmidt		
98	Tiffany McCarty 08-09,		
97	India Trotter		
96	Kelsey Wys		
96	Ines Jaurena	09-1	2
96	Toni Pressley		
96	Amanda DaCosta		
96	Kelly Rowland	03-0	6
GAME	STARTS		
100	Katrin Schmidt		
96	Kelsey Wys		
96	Kelly Rowland		
95	Ines Jaurena		
95	Tiffany McCarty 08-09,		
95 94	India Trotter		
94 94	Kassey Kallman Tiana Brockway		
94 94	Amanda DaCosta	09-1 07-1	Δ
91	Tori Huster		
71	1011 1143(c1	00 1	•
POINTS			
150	Tiffany McCarty (63g, 24a) 08-09,		
111	Dagny Brynjarsdottir (44g, 23a)	11-1	4
102	Cindy Schofield (40g, 22a)	99-0	2
94	Mami Yamaguchi (32g, 30a)		
85	Jessica Price (25g, 35a) 08-09,		
78	Sanna Talonen (34g, 10a)	07-0	8
75	Maren Vik Edvardsen (28g, 19a)	98-0	1
70	Selin Kuralay (29g, 12a)	05-0	6
70	Leah Gallegos (28g, 14a)		
69	Camie Bybee (24g, 21a)	01-0	4
GOALS			
63	Tiffany McCarty 08-09,	11-1	2
44	Dagny Brynjarsdottir	11 - 1	4
40	Cindy Schofield	99-0	2
34	Sanna Talonen	07-0	8
32	Mami Yamaguchi		
29	Selin Kuralay	05-0	6
28	Leah Gallegos	02-0	4
28	Maren Vik Edvardsen	98-0	1
27	Berglind Thorvaldsdottir		
25	Jessica Price 08-09,	11-1	2
ASSIST	S		
35	Jessica Price	11-1	2
31	Megan Campbell		
31	Carson Pickett		
30	Jamia Fields		
30	Mami Yamaguchi	05-0	7
25	Amber Tollefson	00-0	3
24	Tiffany McCarty 08-09,	11-1	2
24	Amanda DaCosta		
23	Dagny Brynjarsdottir	11-1	4
22	Cindy Schofield	99-0	2
GAME-	WINNING GOALS		
19	Dagny Brynjarsdottir	11-1	4
14	Tiffany McCarty 08-09,	11-1	2
12	Sanna Talonen	07-0	8
11	Jessica Price 08-09,		
11	Selin Kuralay	05-0	16
11	Leah Gallegos	02-0	4
11	Cindy Schofield	99-0	2
10	Cheyna Williams	14-1	5

	WINNING ASSISTS
12	Megan Campbell
12	Jessica Price
10 10	Amanda DaCosta
10	Amber Tollefson 00-03
10	Timber Tonerson
MULTI-	GOAL GAMES
13	Tiffany McCarty 08-09, 11-12
9	Sanna Talonen
6	Dagny Brynjarsdottir
6 6	Selin Kuralay 05-06 Leah Gallegos 02-03
6	Cindy Schofield
	•
SHOTS	
283	Tiffany McCarty (63 goals) 08-09, 11-12
232 218	Dagny Brynjarsdottir (44 goals) 11-14
207	Mami Yamaguchi (32 goals)
202	Selin Kuralay (29 goals)
197	Leah Gallegos (28 goals)
194	India Trotter (24 goals)
183	Camie Bybee (24 goals) 01-04
161	Tori Huster (20 goals) 08-11
154	Kelly Rowland (17 goals)03-06
COAL	KEEDING (OADEED)
MINUT	KEEPING (CAREER)
8518	Kelsey Wys
5926	Ali Mims
4647	Melissa Juhl
4595	Cassie Miller 14-15
4449	Erin McNulty07-09
3923	Joy McKenzie
WINS	
74	Kelsey Wys
46	Ali Mims
42	Cassie Miller
36	Erin McNulty
26	Joy McKenzie01-04
26	Melissa Juhl
SAVES	
297	Melissa Juhl (120 GA)95-98
297	Kelsey Wys (70 GA)
235	Ali Mims (61 GA)01, 04-06
204	Sarah Crawford (50 GA)
176	Jamie Gurtov (69 GA)96-99
CULITO	UTC
45.0	Kelsey Wys
27.0	Cassie Miller2014-15
21.5	Ali Mims
13.5	Joy McKenzie01-04
13.0	Erin McNulty
13.0	Melissa Juhl
COVIC	AGAINST AVERAGE (min 2000 minutes)
0.44	Cassie Miller (24 GA, 4594 min)2014-15
0.70	Kate Milstead (17 GA, 2199 min) 07-08
0.74	Kelsey Wys (70 GA, 8518 min)10-13
0.91	Erin McNulty (45 GA, 4449 min) 07-09
0.93	Ali Mims (61 GA, 5926 min) 01, 04-06
START	s
96	Kelsey Wys 10-13
61	Ali Mims
57	Melissa Juhl
52	Erin McNulty
41	Joy McKenzie01-04
41	Kerry York 01-04

INDIV POINTS		
66	Mami Yamaguchi (24g, 18a)	2007
42	Tiffany McCarty (18g, 10a)	2011
42	Jessica Price (16g, 10a)	2009
42	Sanna Talonen (18g, 6a)	2007
42	Cindy Schofield (17g, 8a)	2001
41	Tiffany McCarty (17g, 7a)	2009
41	Selin Kuralay (16g, 9a)	2005
39	Tiffany McCarty (17g, 5a)	2012
39	Leah Gallegos (18g, 3a)	2003
38	Dagny Brynjarsdottir (16g, 6a)	2014
GOALS		
24	Mami Yamaguchi	
18	Tiffany McCarty	2011
18	Sanna Talonen	
18	Leah Gallegos	2003
17	Tiffany McCarty2009 8	& 2012
17	Cindy Schofield	2001
16	Dagny Brynjarsdottir	
16	Jessica Price	2009
16	Sanna Talonen	
16	Selin Kuralay	2005
ASSIST		
18	Mami Yamaguchi	
13	Carson Pickett	2014
13	Megan Campbell	
12	Megan Campbell	2014
11	Amber Tollefson	2003
10	Megan Connolly	2015
10	Jessica Price2009 8	£ 2012
10	Katrin Schmidt	2007
10	Julia Schnugg	2003
10	Maren Vik Edvardsen	2001
SHOTS	ATTEMPTED	
109	Leah Gallegos (18 goals)	2003
108	Mami Yamaguchi (24 goals)	2007
108	Selin Kuralay (13 goals)	2006
94	Selin Kuralay (16 goals)	2005
87	Dagny Brynjarsdottir (16 goals)	2014
80	Tiffany McCarty (18 goals)	2011
76	Cheyna Williams (14 goals)	2014
75	Cindy Schofield (15 goals)	2002
74	Dagny Brynjarsdottir (14 goals)	2013
73	Tiffany McCarty (11 goals)	2008
73	Camie Bybee (8 goals)	2003
SHOTS	ON GOAL	
60	Leah Gallegos (18 goals)	2003
50	Dagny Brynjarsdottir (16 goals)	2014
50	Mami Yamaguchi (24 goals)	2007
49	Tiffany McCarty (18 goals)	2011
48	Tiffany McCarty (17 goals)	2009
47	Cindy Schofield (15 goals)	2002
42	Cindy Schofield (17 goals)	2001
39	Tiffany McCarty (11 goals)	2008
39	Selin Kuralay (16 goals)	2005
38	Cheyna Williams (10 goals)	2015
38	Selin Kuralay (13 goals)	2006
	WINNING GOALS	2000
8	Jessica Price	
7	Dagny Brynjarsdottir	
7	Leah Gallegos	
6	Sanna Talonen 2007 8	
6		70015
6	Selin Kuralay Cindy Schofield	





GAME	-WIN	INING ASSISTS
7	Jessi	ica Price2012
6	Meg	gan Campbell2014 ky Edwards2006
5	Becl	ky Edwards2006
5 4		ber Tollefson2002
4		son Pickett2015 yna Williams2014
4		gan Campbell2013
4		haela Hahn2013
4	Jam	ia Fields2012
4	,	ica Price2011
4		ren Switzer2009
4		anda DaCosta
4	Wall	ni Yamaguchi2005 y Rowland2004
4	Mar	ren Vik Edvardsen 2000 & 2001
_		AL GAMES
5		na Talonen2007
5 5		mi Yamaguchi2007
5 5	Leal	n Kuralay2005 h Gallegos2003
3	Lear	11 Gailegos2003
GOAL MINU		EPING (SEASON)
	4:01	Kelsey Wys2013
237	5:24	Cassie Miller2014
235	5:28	Ali Mims2006
	9:43	Erin McNulty2007
	3:02 9:02	Sarah Crawford2000
221	9:02	Cassie Miller2015
SAVES		
155		issa Juhl1995
139		h Crawford2000
108		ie Gurtov1998
98		ry York2002
98 91		ry York
	Kels	sey Wys2010
91	Kels OUTS Cass	sie Miller2010
91 SHUTO 19.0 15.0	Kels OUTS Cass Kels	sie Miller
91 SHUT(19.0 15.0 12.0	Kels OUTS Cass Kels Kels	sie Miller
91 SHUTO 19.0 15.0 12.0 11.0	Kels OUTS Cass Kels Kels Ali I	sey Wys
91 SHUT(19.0 15.0 12.0	Kels Cass Kels Kels Ali I	sey Wys
91 SHUTO 19.0 15.0 12.0 11.0 10.0 10.0	Kels Cass Kels Kels Ali I Kate Kels	sey Wys
91 SHUTC 19.0 15.0 12.0 11.0 10.0 10.0 CONSI	Kels Case Kels Kels Ali I Kate Kels	sey Wys
91 SHUTC 19.0 15.0 12.0 11.0 10.0 10.0 CONSI 788:	Kels Case Kels Kels Ali I Kate Kels Kels	sey Wys
91 SHUTC 19.0 15.0 12.0 11.0 10.0 10.0 CONSI 7888 7399	Kels Cass Kels Kels Ali l Kate Kels ECUT	sey Wys
91 SHUT(19.0 15.0 12.0 11.0 10.0 CONS 788: 739: 683:	Kels Cass Kels Kels Ali I Kate Kels ECUT 48 222	sie Wys
91 SHUTC 19.0 15.0 12.0 11.0 10.0 10.0 CONSI 7888 7399	Kels Cass Kels Kels Ali I Kate Kels ECUT	sey Wys
91 SHUTC 19.0 15.0 12.0 11.0 10.0 10.0 CONSI 788: 739: 683: 589:	Kels Cass Kels Kels Ali I Kate Kels 48 22 07 00 07	see Wys 2010 sie Miller 2014 sey Wys 2013 sey Wys 2010 Mims 2006 e Milstead 2008 sey Wys 2012 rive Shutout Minutes Kelsey Wys 2012 Joy McKenzie 2003 Cassie Miller 2014-15 Cassie Miller 2014 Kate Milstead 2008
91 SHUTC 19.0 15.0 11.0 10.0 10.0 CONSI 788: 739: 683: 589: 469:	Kels Cass Kels Kels Ali I Kate Kels ECUT 48 22 607 600 607	sie Willer
91 SHUTC 19.0 15.0 11.0 10.0 10.0 CONSI 788: 739: 683: 589: 469: GOALS	Kels Cass Kels Kels Kels Ali I Kate Kels ECUT 448 222 07 000 607	sey Wys
91 SHUTC 19.0 15.0 12.0 10.0 10.0 CONSI 788: 739: 683: 589: 469: GOALS (minimin 0.34	Kels Case Kels Kels Kels Kels Kate Kels Kels Kate Kels Kels Kate Kels Kels Kels Kels Kels Kels Kels Kel	sie Miller
91 SHUTC 19.0 15.0 12.0 10.0 10.0 CONSI 788: 739: 683: 589: 469: GOALS (minimm 0.34 0.55	Kels Cass Kels Kels Ali I Kate Kels 222 07 000 007 S AGA um 100 Cass Kels	sie Miller
91 SHUTC 19.0 15.0 12.0 10.0 10.0 CONSI 788: 739: 683: 589: 469: GOALS (minimin 0.34	Kels Cass Kels Kels Kels Kels Kels 607 607 607 607 607 607 608 608 608 608 608 608 608 608 608 608	sie Miller
91 SHUTC 19.0 15.0 11.0 10.0 10.0 CONSI 788: 739: 683: 589: 469: GOALS (minimum 0.34 0.55 0.61 0.65 0.68	Kels Cas: Kels Kels Kels Kels Kels Ali 1 Kate Kels Cor Cor Cor Cor Cor Kels Kels Kels Kels Kels Kels Kels Kels	sie Miller
91 SHUTC 19.0 15.0 15.0 11.0 10.0 10.0 CONSI 788: 739: 683: 589: 469: GOALS (minimm 0.34 0.55 0.61 0.65	Kels Cas: Kels Kels Kels Kels Kels Ali 1 Kate Kels Cor Cor Cor Cor Cor Kels Kels Kels Kels Kels Kels Kels Kels	sie Miller
91 SHUTC 19.0 15.0 11.0 10.0 10.0 CONSI 788: 739: 683: 589: 469: GOALS (minimum 0.34 0.55 0.61 0.65 0.68	Kels Cass: Kels Kels Ali I Kate Kels Ali I Kate Kels Cass: Kels Cass Kels Kels Kels Kels Kels Kels Kels Ke	sey Wys
91 SHUTC 19.0 15.0 12.0 11.0 10.0 10.0 CONSI 788: 739: 683: 589: 469: 0.34 0.55 0.61 0.65 0.68 0.70 MOST 24	Kels Casa Kels Kels Ali I Kate Kels Ali I Kate Kels Ali I Kate Kels Ali I Kate Kels Casa Ali I Kate Kels WIN:	sie Miller
91 SHUTC 19.0 15.0 15.0 11.0 10.0 10.0 CONSI 788: 739: 683: 589: 469: GOALS (minimum 0.34 0.55 0.61 0.65 0.68 0.70 MOST 24 23	Kels Case Kels Kels Ali I Kate Kels Ali I Kate Kels Case Kels Case Kels Kels Kels Kels Kels Kels Kels Ke	sie Willer
91 SHUTC 19.0 15.0 11.0 10.0 10.0 CONSI 788: 739: 683: 589: 469: GOALS (minimum 0.34 0.55 0.61 0.65 0.68 0.70 MOST 24 23 19	Kels Case Kels Kels Kels Kels Ali I Kate Kels Case Kels Case Kels Kels Kels Kels Kels Kels Kels Ke	sey Wys
91 SHUTC 19.0 15.0 11.0 10.0 10.0 CONSI 788: 739: 683: 589: 469: GOALS (minimum 0.34 0.55 0.61 0.65 0.68 0.70 MOST 24 23 19 19	Kels Casa Ali 1 Kate Kels Ali 1 Kate Kels Casa Kels Kels Casa Kels Casa Kels Kels Casa Kels Kate Kels Kate Kels Kate Kels Kate Kels Kate Kels Kels Ali 1 Kate Kels Ali 1 K	sie Miller
91 SHUTC 19.0 15.0 12.0 10.0 10.0 CONSI 7888: 7399: 683: 5899: 4699: GOALS (minimm 0.34 0.555 0.61 0.655 0.68 0.70 MOST 24 23 19 19 18	Kels Casa Kels Kels Ali 1 Kate Kels Ali 2 Kate Kels Ali 1 Kate Kels Casa Kels Kels Casa Kels Kels Casa Kels Kels Casa	sey Wys
91 SHUTC 19.0 15.0 11.0 10.0 10.0 CONSI 788: 739: 683: 589: 469: GOALS (minimum 0.34 0.55 0.61 0.65 0.68 0.70 MOST 24 23 19 19	Kels Casa Kels Kels Ali I Kate Kels Ali O Kate Kels Ali I Kate Kels Casa Ali I Kate Kels WIN Casa Kels Kels Kels Kels Kels Kels Kels Kels	sie Miller

MOST	LOSSES
12	Melissa Juhl
11	Jamie Gurtov
10	Melissa Juhl
8	Sarah Crawford
7	Melissa Juhl1996
	=1=0
MOST	
4	Cassie Miller2015
4	Ali Mims2006
3	Kelsey Wys2013
3	Kate Milstead2008
3	Erin McNulty2007
3	Joy McKenzie2004
3	Kerry York2002
3	Jamie Gurtov1998
	HMAN RECORDS
SHOTS	
73	Tiffany McCarty2008
68	Sanna Talonen
67	Megan Connolly2015
64	Leah Gallegos2002
62	Emma Breland2000
53	Julia Schnugg2003
POINT	S
42	Sanna Talonen
31	Emma Breland2000
28	Megan Connolly2015
28	Tiffany McCarty2008
27	Camie Bybee2001
24	Kasey McCall1996
	,
GOALS	•
18	Sanna Talonen2007
12	Emma Breland2000
11	Tiffany McCarty2008
10	Camie Bybee2001
9	Megan Connolly2015
9	Kasey McCall
	1400) 1400411111111111111111111111111111
ASSIS.	TS
10	Megan Connolly2015
10	Julia Schnugg
9	Amanda DaCosta
8	Kaycie Tillman2015
8	Becky Edwards
8	Mami Yamaguchi 2006
7	Nickolette Driesse 2013
7	Leah Gallegos
7	Camie Bybee
7	Emma Breland
,	Elillia Dicialid2000
CAME.	-WINNING GOALS
6	Sanna Talonen2007
5	Emma Breland
3 4	
	Megan Connolly
3	Amanda DaCosta
3	Leah Gallegos
3	Camie Bybee
CARAE	WINNING ACCICTO
	-WINNING ASSISTS
5	Becky Edwards 2006
4	Mami Yamaguchi2005
3	Natalia Kuikka2015
3	Nickolette Driesse
3	Casey Short
3	Sanna Talonen
3	Leah Gallegos
3	Jez Ratliff2001

GOAL WINS	KEEPING	
24	Cassie Miller	2014
18	Erin McNulty	
16	Kelsey Wys	2010
8	Ali Mims	
7	Kerry York	
/	Kerry fork	200
GOALS	AGAINST AVERAGE	
0.34	Cassie Miller	2014
0.76	Kelsey Wys	2010
0.94	Erin McNulty	2007
1.59	Ali Mims	
1.67	Kerry York	200
SHUTO		
19.0	Cassie Miller	2014
12.0	Kelsey Wys	2010
8.0	Erin McNulty	2007
3.0	Kerry York	
2.5	Ali Mims	200
SAVES		100/
155	Melissa Juhl	
91	Kelsey Wys	2010
84	Erin McNulty	
62	Ali Mims	
54	Kerry York	200
CARE	ER RECORDS (ACC GAMES)	
55	Tiffany McCarty (22g, 11a) 08-09,	11-13
44	Dagny Brynjarsdottir (18g, 8a)	11-1/
30	Berglind Thorvaldsdottir (13g, 4a)	13_14
26	Sanna Talonen (12g, 2a)	07.09
26	Cindy Schofold (11 a. 4a)	00-00
	Cindy Schofield (11g, 4a)	
24	Marta Bakowska-Mathews (10g, 4a)	00.1
24	Tori Huster (9g, 6a)	05-1
24	Mami Yamaguchi (9g, 6a)	. 05-0
GOALS		
22	Tiffany McCarty 08-09,	11-12
18	Dagny Brynjarsdottir	11-14
13	Berglind Thorvaldsdottir	13-15
12	Sanna Talonen	07-08
11	Cindy Schofield	99-03
10	Berglind Thorvaldsdottir	13-14
10	Marta Bakowska-Mathews	11-14
10	Selin Kuralay	05-06
ASSIST		
14	Jamia Fields	
14	Megan Campbell	13-15
12	Carson Pickett	12-15
11	Tiffany McCarty	
11	Casey Short	
9	Jessica Price 08-09,	11-12
GAME-	-WINNING GOALS	
9	Dagny Brynjarsdottir	11-14
6	Mami Yamaguchi	05-07
5	Cheyna Williams	14-15
5	Ines Jaurena	
5	Tiffany McCarty 08-09,	11-12
4	Marta Bakowska-Mathews	11-14
4	Sanna Talonen	
4	Selin Kuralay	05-06
MULTI	-GOAL GAMES	
4	Tiffany McCarty08-09,	11-12
3	Berglind Thorvaldsdottir	13-1
2	Dagny Brynjarsdottir	
2	Janice Cayman	10-1
2	Sanna Talonen	07-08
2	Selin Kuralay	
2	Amber Tollefson	00-03
2	Look Collogos	02.03



SEMINOLE RECORDS

SHOTS	
108	Tiffany McCarty 08-09, 11-12
90	Dagny Brynjarsdottir 11-14
85	Selin Kuralay 05-06
68	Mami Yamaguchi05-07
66	Amanda DaCosta07-10
00	Timana Dacota IIII
GOAL	KEEPING (ACC CAREER)
29	Kelsey Wys
15	Cassie Miller 14-15
15	Ali Mims
13	Erin McNulty
9	Joy McKenzie
CHIT	OUTC
SHUTO	
20	Kelsey Wys
12	Cassie Miller 14-15
7	Ali Mims01, 04-06
7	Joy McKenzie01-04
5	Erin McNulty07-09
5	Kate Milstead07-08
SAVES	3
132	Kelsey Wys10-13
95	Melissa Juhl
81	Ali Mims
73	Sarah Crawford
66	Jamie Gurtov
00	Junie dartov
CONS	ECUTIVE SHUTOUT MINUTES
621:1	
532:2	
531:5	
	7 Vata Milatand 2000
469:0	
431:3	9 Cassie Miller2015
	9 Cassie Miller2015
431: 3 376:2	9 Cassie Miller 2015 24 Erin McNulty 2007
431:3 376:2 SING	9 Cassie Miller
431:3 376:2 SING (ACC (9 Cassie Miller
431:3 376:2 SING (ACC (POINT	9 Cassie Miller
431:3 376:2 SING (ACC (POINT 20	9 Cassie Miller
431:3 376:2 SING (ACC (POINT 20 19	19 Cassie Miller 2015 12 Erin McNulty 2007 LE SEASON RECORDS 3 GAMES) 3 Tiffany McCarty (8g, 4a) 2009 Sanna Talonen (9g, 1a) 2008
431:3 376:2 SING (ACC (POINT 20 19 17	19 Cassie Miller 2015 124 Erin McNulty 2007 LE SEASON RECORDS 3 GAMES) 3 Tiffany McCarty (8g, 4a) 2009 Sanna Talonen (9g, 1a) 2008 Dagny Brynjarsdottir (7g, 3a) 2014
431:3 376:2 SING (ACC (POINT 20 19 17 17	19 Cassie Miller 2015 24 Erin McNulty 2007 LE SEASON RECORDS 3 GAMES) 3 Tiffany McCarty (8g, 4a) 2009 Sanna Talonen (9g, 1a) 2008 Dagny Brynjarsdottir (7g, 3a) 2014 Tiffany McCarty (7g, 3a) 2011
431:3 376:2 SING (ACC (POINT 20 19 17 17 15	19 Cassie Miller 2015 24 Erin McNulty 2007 LE SEASON RECORDS 3008 GAMES) 3009 Tiffany McCarty (8g, 4a) 2009 Sanna Talonen (9g, 1a) 2008 Dagny Brynjarsdottir (7g, 3a) 2014 Tiffany McCarty (7g, 3a) 2011 Janice Cayman (6g, 3a) 2010
431:3 376:2 SING (ACC (POINT 20 19 17 17	19 Cassie Miller 2015 24 Erin McNulty 2007 LE SEASON RECORDS 3 GAMES) 3 Tiffany McCarty (8g, 4a) 2009 Sanna Talonen (9g, 1a) 2008 Dagny Brynjarsdottir (7g, 3a) 2014 Tiffany McCarty (7g, 3a) 2011
431:3 376:2 SING (ACC (POINT 20 19 17 17 15 15	19 Cassie Miller 2015 14 Erin McNulty 2007 LE SEASON RECORDS 3 GAMES) 3 Tiffany McCarty (8g, 4a) 2009 Sanna Talonen (9g, 1a) 2008 Dagny Brynjarsdottir (7g, 3a) 2014 Tiffany McCarty (7g, 3a) 2011 Janice Cayman (6g, 3a) 2010 Mami Yamaguchi (6g, 3a) 2007
431:3 376:2 SING (ACC C POINT 20 19 17 17 15 15	19 Cassie Miller 2015 24 Erin McNulty 2007 LE SEASON RECORDS 32007 GAMES) 32007 Tiffany McCarty (8g, 4a) 2009 Sanna Talonen (9g, 1a) 2008 Dagny Brynjarsdottir (7g, 3a) 2014 Tiffany McCarty (7g, 3a) 2011 Janice Cayman (6g, 3a) 2010 Mami Yamaguchi (6g, 3a) 2007
431:3 376:2 SING (ACC (POINT 20 19 17 17 15 15	Cassie Miller
431:3 376:2 SING (ACC (POINT 20 19 17 17 15 15 (GOALS	Cassie Miller 2015
431:3 376:2 SING (ACC C) POINT 20 19 17 17 15 15 15 GOALS	Cassie Miller 2015
431:3 376:2 SING (ACC (POINT 20 19 17 17 15 15 (GOALS	Cassie Miller
431:3 376:2 SING (ACC C) POINT 20 19 17 17 15 15 15 GOALS	Cassie Miller 2015
431:3 376:2 SING (ACC C) POINT 20 19 17 17 15 15 15 GOALS 8 7	Cassie Miller
431:3 376:2 SING (ACC 0 POINT 20 19 17 17 15 15 15 9 8 7 7	Cassie Miller
431:3 376:2 SING (ACC C POINT 20 19 17 15 15 15 GOALS 9 8 7 7 7 6 6	Cassie Miller
431:3 376:2 SING (ACC 0 POINT 20 19 17 17 15 15 GOALS 9 8 7 7 6 6	Cassie Miller 2015
431:3 376:2 SING (ACC C POINT 20 19 17 15 15 60ALS 9 8 7 7 6 6 6 6	Cassie Miller
431:3 376:2 SING (ACC C) POINT 20 19 17 17 15 15 15 6 6 6 6 6	Cassie Miller
431:3 376:2 SING (ACC C) POINT 20 19 17 17 15 15 15 6 6 6 6 6	Cassie Miller 2015
431:3 376:2 SING (ACC O POINT 20 19 17 15 15 15 GOALS 9 8 8 7 7 6 6 6 6 6 6 6 6 6	Cassie Miller 2015
431:3 376:2 SING (ACC O POINT 20 19 17 15 15 6 6 6 6 6 6 6 6 6 6 6 6 6 6 6 6	Cassie Miller 2015
431:3 376:2 SING (ACC C) POINT 20 19 17 17 15 15 15 66 66 66 66 66 66 66 66 66 66 66 66 66	Cassie Miller
431:3 376:2 SING (ACC C) POINT 20 19 17 17 15 15 5 GOALS 8 7 7 6 6 6 6 6 GAME 4 3 3 3 3	Cassie Miller
431:3 376:2 SING (ACC C) POINT 20 19 17 17 15 15 5 6 6 6 6 6 6 6 GAME 4 3 3 3 3 3	Cassie Miller
431:3 376:2 SING (ACC O POINT 20 19 17 17 15 15 6 6 6 6 6 6 6 6 6 6 6 6 6 6 6 6 6	Cassie Miller
431:3 376:2 SING (ACC C) POINT 20 19 17 17 15 15 5 6 6 6 6 6 6 6 GAME 4 3 3 3 3 3	Cassie Miller

ASSIS ⁻	Te	
6	Megan Connolly201	
6 5	Megan Campbell	13
	Megan Campbell201	
5 5	Casey Short	
3 4	Sarah Wagenfuhr	10
4	Marta Bakowska-Mathews	
4	Jamia Fields2011, 2012 & 201	
4	Michaela Hahn2011, 2012 & 201	
4	Carson Pickett 201	
4	Tiffany McCarty	
4	Teresa Rivera	
4	India Trotter	
4	Amber Tollefson	
-	Timber Tollerson	, 1
SHUTC	DUTS	
8	Cassie Miller201	4
6	Kelsey Wys2010, 2012 & 201	
5	Kate Milstead200	
5	Ali Mims200	
4	Cassie Miller201	5
4	Erin McNulty200)7
4	Joy McKenzie200)3
	ER RECORDS	
	TOURNAMENT GAMES)	
POINT		
28	Dagny Brynjarsdottir (10g, 8a)11-1	4
26	Tiffany McCarty (11g, 4a) 08-09, 11-1	12
22	Sanna Talonen (10g, 2a)	18
20	Cheyna Williams (8g, 4a) 14-1	15
20	Jamia Fields (7g, 6a)	
17	Jessica Price (5g, 7a)	. 2
17	India Trotter (8g, 1a) 03-0	16
GOALS	•	
11	Tiffany McCarty08-09, 11-1	12
10	Dagny Brynjarsdottir	
10	Sanna Talonen	
8	Cheyna Williams	
8	India Trotter	
7	Jamia Fields	
	,	
ASSIS'	TS	
12	Megan Campbell13-1	5
8	Dagny Brynjarsdottir 11-1	4
8	Mami Yamaguchi05-0)7
7	Jessica Price 08-09, 11-1	
7	Katrin Schmidt05-0)8
	-WINNING GOALS	
4	Dagny Brynjarsdottir 11-1	
4	Jessica Price	
4	India Trotter03-0	
3	Megan Connolly201	15
3	Tiffany McCarty	
3	Sanna Talonen 07-0)8
CAME	-WINNING ASSISTS	
5	Jessica Price	12
4	Katrin Schmidt	
3	Michaela Hahn	
3	Amanda DaCosta	
3	Selin Kuralay	
,	05-0	
OVERT	TIME GOALS	
2	Leah Gallegos02-0)4
1	Tiffany McCarty 08-09, 11-1	12
1	Jessica Price	

	I-GOAL GAMES	
3	Sanna Talonen	
2	Dagny Brynjarsdottir	11-14
2	Jamia Fields	11-14
2	Cheyna Williams	2014
2	Tiffany McCarty	. 11-12
	, ,	
MULT	I-ASSIST GAMES	
2	Megan Campbell	. 13-14
2	Mami Yamaguchi	05-07
2	Jez Ratliff	01-04
1	Elin Jensen	2015
1	Kaycie Tillman	
1	Cheyna Williams	
1	Dagny Brynjarsdottir	
1	Nickolette Driesse	
1	Jamia Fields	
1	Emma Koivisto	
1	Carson Pickett	
1	Jessica Price	
1	Amanda DaCosta	07 10
1		
	Lauren Switzer	
1	Katrin Schmidt	
1	Leah Gallegos	
1	Emma Breland	2000
SHOTS		
68	Dagny Brynjarsdottir	11 1
59		
	Tiffany McCarty	
37	Mami Yamaguchi	
37	India Trotter	
36	Sanna Talonen	07-08
CARE	EER GOALKEEPING	
_	TOURNAMENT GAMES)	
WINS		
16	Kelsey Wys	. 10-13
10	Cassie Miller	
8	Erin McNulty	
8	Ali Mims01	04-06
4	Joy McKenzie	
-	Joy Wertenzie	01 0
SHUT	DUTS	
10	Cassie Miller	. 14-15
9	Kelsey Wys	
3	Erin McNulty	
2	Kate Milstead	
2	Ali Mims01	
2	Joy McKenzie	
2	Kerry York	
2	Kerry Tork	01-0.
SAVES	6	
63	Kelsey Wys	10-13
39	Ali Mims01	
25	Joy McKenzie	
23	Erin McNulty	
20	Sarah Crawford	
	Returning Player	>> 00
Doiu -	Tecurining Liayer	

Sanna Talonen......07-08



2011, '13, '14, '15 ACC CHAMPIONS • 2009, '12, '14 ACC REGULAR SEASON CHAMPIONS

SEMINOLE RECORDS

YEAR	RLY LEADERS	POINT	
SHOTS		1995	Alex Osorio
1995	Lauren Lynch	1996	Kelley Poole
1996	Kelley Poole	1997 1998	Alex Osorio Maren Vik Edvardsen
1997 1998	Jill Ford 31 Jill Ford 44	1998	Maren Vik Edvardsen
1999	Marte Vik Edvardsen	2000	Emma Breland
2000	Emma Breland	2001	Cindy Schofield
2001	Cindy Schofield 69	2002	Cindy Schofield
2002	Cindy Schofield	2003	Leah Gallegos
2003	Leah Gallegos 109	2004	Julia Schnugg
2004	Julia Schnugg53	2005	Selin Kuralay
2005	Selin Kuralay94	2006	Selin Kuralay
2006	Selin Kuralay108	2007	Mami Yamaguchi
2007	Mami Yamaguchi	2008	Sanna Talonen
2008	Tiffany McCarty	2009 2010	Jessica Price Janice Cayman
2009 2010	Tiffany McCarty	2010	Tiffany McCarty
2010	Tiffany McCarty	2011	Tiffany McCarty
2011	Tiffany McCarty	2012	Dagny Brynjarsdottir
2012	Dagny Brynjarsdottir	2014	Dagny Brynjarsdottir
2014	Dagny Brynjarsdottir	2015	Megan Connolly
2015	Cheyna Williams70		0 7
	_	_	-WINNING GOALS
OALS		1995	Alex Osorio/ Kelly McGrath
1995	Alex Osorio/Lauren Lynch	1996	Lizzie Easton/ Kelly Huff
1996	Kelley Poole	1996	Kelley Poole Janna Walkup
1997 1998	Janna Walkup/Jill Ford	1997	Sally Shelgren/Alex Osorio
1999	Maren Vik Edvardsen	1770	Lauren Lynch/April Murphy
2000	Emma Breland		Rachael Watkin/Maren Vik
2001	Cindy Schofield		Heather Dyche
2002	Cindy Schofield15	1999	Maren Vik Edvardsen
2003	Leah Gallegos18	2000	Emma Breland
2004	Julia Schnugg7	2001	Cindy Schofield
2005	Selin Kuralay16	2002	Cindy Schofield
2006	Selin Kuralay13	2003	Leah Gallegos
2007	Mami Yamaguchi24	2004	Jez Ratliff
8002	Sanna Talonen	2005	Selin Kuralay
2009	Tiffany McCarty	2006 2007	Selin Kuralay Sanna Talonen
2010 2011	Janice Cayman 9 Tiffany McCarty 18	2007	Sanna Talonen
2011	Tiffany McCarty	2009	Jessica Price
2013	Dagny Brynjarsdottir	2010	Amanda DaCosta
2013	Dagny Brynjarsdottir		Tori Huster/Toni Pressley
2015	Cheyna Williams	2011	Tiffany McCarty
	•	2012	Dagny Brynjarsdottir/Tiffar
SSIS	TS	2013	Dagny Brynjarsdottir
995	Alex Osorio3	2014	Dagny Brynjarsdottir/Chey
1996	Kasey McCall6	2015	Cheyna Williams
1997	Alex Osorio6	CABAE	-WINNING ASSISTS
1998	Sally Shelgren	1995	
1999	April Murphy/Angela Bonnafino	1995	Alex Osorio
2000 2001	Emma Breland/Cindy Schofield	1996	Kasey McCall
2001	Leah Gallegos	1770	Lauren Lynch
2002	Amber Tollefson		Alex Osorio
2003	Kelly Rowland	1997	Alex Osorio
2005	Selin Kuralay/India Trotter9	1998	Alex Osorio
2006	Becky Edwards	1999	April Murphy
2007	Mami Yamaguchi18		Angela Bonnafino
2008	Lauren Switzer9	2000	Maren Vik Edvardsen
2009	Jessica Price10	2001	Maren Vik Edvardsen
2010	Tori Huster7	2002	Amber Tollefson
2011	Jessica Price9	2003	Kelly Rowland
2012	Jessica Price	2004	Kelly Rowland
2013	Megan Campbell	2005	Mami Yamaguchi
2014	Carson Pickett 13	2006 2007	Becky Edwards Katrin Schmidt
2017			
2015	Megan Connolly10	2007	
2015	Megan Connolly10	2007	Mami Yamaguchi
2015	Megan Connolly10	2008	

/	
DINT	S
995	Alex Osorio15
996	Kelley Poole29
997	Alex Osorio
998	Maren Vik Edvardsen18
999	Maren Vik Edvardsen21
000	Emma Breland
001	Cindy Schofield 42
002 003	Cindy Schofield
003	Julia Schnugg
005	Selin Kuralay41
006	Selin Kuralay
007	Mami Yamaguchi
800	Sanna Talonen36
009	Jessica Price
010	Janice Cayman23
011	Tiffany McCarty42
012	Tiffany McCarty39
013	Dagny Brynjarsdottir
014 015	Dagny Brynjarsdottir
015	Megan Connony28
ΔMF.	WINNING GOALS
995	Alex Osorio/ Kelly McGrath
	Lizzie Easton/ Kelly Huff1
996	Kelley Poole6
997	Janna Walkup3
998	Sally Shelgren/Alex Osorio
	Lauren Lynch/April Murphy
	Rachael Watkin/Maren Vik Edvardsen
000	Heather Dyche
999	Maren Vik Edvardsen
000 001	Cindy Schofield
001	Cindy Schofield 4
002	Leah Gallegos
003	Jez Ratliff
005	Selin Kuralay
006	Selin Kuralay5
007	Sanna Talonen6
800	Sanna Talonen6
009	Jessica Price 8
010	Amanda DaCosta
011	Tori Huster/Toni Pressley
011	Tiffany McCarty
012 013	Dagny Brynjarsdottir/Tiffany McCarty 5
013	Dagny Brynjarsdottir
015	Cheyna Williams
	,
AME-	WINNING ASSISTS
995	Alex Osorio1
	Erica Shuler
996	Kasey McCall
	Lauren Lynch
007	Alex Osorio
997 998	Alex Osorio
999 999	April Murphy
,,,	Angela Bonnafino 3
000	Maren Vik Edvardsen
001	Maren Vik Edvardsen
002	Amber Tollefson
003	Kelly Rowland
004	Kelly Rowland4
005	Mami Yamaguchi4
006	Becky Edwards
007	Katrin Schmidt3
	Mami Yamaguchi
000	Sanna Talonen
800	Amanda DaCosta4

2009	Lauren Switzer4
2010	Janice Cayman
	Kassey Kallman
2011	Rachel Lim
2011	Jessica Price
2012	Megan Campbell
2010	Michaela Hahn
2014	Megan Campbell 6
2015	Carson Pickett4
Italics =	Single-Season Record
ECII II	NDIVIDUAL CAME DECODDS
	NDIVIDUAL GAME RECORDS
	oints8 Iaren Vik Edvardsen vs Furman 9/1/98;
	ah Gallegos vs FAU 10/27/03)
	t Half Points6
	amie Bybee vs Miami 9/19/03; Katrin Schmid
	Jacksonville 11/10/06; Mami Yamaguchi vs.
	oy 9/12/07; Sanna Talonen vs. Kennesaw St.
	/16/07)
	d Half Points6
(C	indy Schofield vs Miami 10/25/01)
	oals4 Jaren Vik Edvardsen vs Furman 9/1/98;
	ah Gallegos vs FAU 10/27/03)
	t Half Goals3
	atrin Schmidt vs Jacksonville 11/10/06; Mami
	amaguchi vs. Troy 9/12/07; Sanna Talonen vs.
	nnesaw State 11/16/07)
Most 2n	d Half Goals3
	indy Schofield vs Miami 10/25/01)
Latest G	ame-Tying Goal89:24
(To	ori Huster at Virginia, 3-3, 10/8/11)
Latest G	fame-Winning Goal89:32
(J1)	ll Ford vs. USF, 1-0, 10/22/97) Game-Winning Goal in OT109:48
Latest G (F)	lla Stephan vs. UNC, 3-2, 10/22/09)
Most As	ssists
	rin Grimsley at Jacksonville, 9/15/96;
	ami Yamaguchi vs. Kennesaw State, 11/16/07;
Jes	sica Price vs. South Alabama, 8/28/10;
	arta Bakowska-Mathews vs. Jackson St., 9/21/12
	arson Pickett at Connecticut, 9/18/14;
	egan Campbell vs. South Alabama, 11/14/14;
	nma Koivisto vs. South Alabama, 11/14/14;
	ycie Tillman vs. Pitt, 10/3/15; Kaycie Tillman Texas A&M, 11/27/15)
	t Half Assists3
	Iami Yamaguchi vs. Kennesaw State, 11/16/07
	ycie Tillman vs. Pitt, 10/3/15)
Most 2n	id Half Assists3
(E	rin Grimsley at Jacksonville, 9/15/96;
	nma Koivisto vs. South Alabama, 11/14/14)
	tots
	ll Ford vs Stetson 9/10/97; Leah Gallegos vs
	ksonville 9/7/03; Mami Yamaguchi vs ksonville 10/24/07; Nickolette Driesse vs
,	C State 9/22/13)
	Saves21
	Ielissa Juhl vs Duke 9/24/95)
	et Goal, 1st Half::15
(M	Iami Yamaguchi vs. Notre Dame 12/7/07)
Quickes	st Goal Allowed,1st Half:30
	obin Confer, North Carolina 9/26/96)
	st Goal, 2nd Half45:10
	elin Kuralay vs Duke 10/23/05)
	st Goal Allowed, 2nd Half46:04 ayAnne Gummersall vs Duke 10/19/08)
	ayAnne Gummersali vs Duke 10/19/08) st Goal Scored, Overtime90:17
	ori Huster vs Arkansas 9/19/10)
(10	



SEMINOLE RECORDS

Most Consecutive Staris	Quickest Goal Allowed, Overtime90:15 (Mckenzie Barney for Florida 9/10/10)
### FSU TEAM GAME RECORDS Most Goals Scored	Most Consecutive Starts89
Most Goals Scored	
Most Goals Scored, Defeat	Most Goals Scored11
Most Goals Allowed	
(vs North Carolina, ACC Tourney 11/2/96; vs North Carolina 9/7/97; at North Carolina 9/7/99) Most Goals Allowed, Victory	, ,
vs North Carolina 9/26/96; vs North Carolina 9/7/97; at North Carolina 9/17/99) Most Goals Allowed, Victory	
Most Goals Allowed, Victory	
(vs Clemson 9/20/02; vs Boston College 10/3/13) Most Goals Scored, Both Teams	
Most Goals Scored, Both Teams	
Most 1st Half Goals	Most Goals Scored, Both Teams11
(vs. Troy 9/12/07) Most 2nd Half Goals	
Most 2nd Half Goals	
Latest Game-Tying Goal in Program History89:24 (Tori Huster - FSU 3, Virginia 4 (ot) - 10/8/11) Largest Margin of Victory	Most 2nd Half Goals
(Tori Huster - FSU 3, Virginia 4 (ot) - 10/8/11) Largest Margin of Victory	
Largest Margin of Victory	(Tori Huster - FSU 3, Virginia 4 (ot) - 10/8/11)
Largest Margin of Victory, Shutout	Largest Margin of Victory11
(vs Jacksonville 9/13/95; vs Jacksonville 9/15/96) Largest Margin of Victory, Home	(vs Jacksonville 9/13/95; vs Jacksonville 9/15/96)
Largest Margin of Victory, Home	(vs Jacksonville 9/13/95; vs Jacksonville 9/15/96)
Largest Margin of Victory, Away	Largest Margin of Victory, Home11
(vs Mississippi Valley St, NCAA 11/14/08) Largest Margin of Defeat	
Largest Margin of Defeat	(vs Mississippi Valley St. NCAA 11/14/08)
North Carolina 9/26/96; vs North Carolina 9/7/97; at North Carolina 9/17/99) Largest Margin of Defeat, Home	Largest Margin of Defeat9
9/7/97; at North Carolina 9/17/99) Largest Margin of Defeat, Home	
Largest Margin of Defeat, Home	
Largest Margin of Defeat, Away	Largest Margin of Defeat, Home9
(vs North Carolina 9/7/97; at North Carolina 9/17/99) Largest Margin Of Defeat, Shutout	
(vs North Carolina, ACC Tourney 1995; vs North Carolina 9/26/96; vs North Carolina 9/7/97; at North Carolina 9/17/99) Most Shots	(vs North Carolina 9/7/97; at North Carolina 9/17/99)
Carolina 9/26/96; vs North Carolina 9/7/97; at North Carolina 9/17/99) Most Shots	
North Carolina 9/17/99) Most Shots	
(vs Jacksonville 10/24/06) Most First Half Shots	
Most First Half Shots	
(vs Mercer 9/3/99) Most Second Half Shots	
(vs Loyola 9/2/01) Most Shots (ACC games)	(vs Mercer 9/3/99)
Most Shots (ACC games)	
(vs NC State 9/25/05; vs Clemson 10/28/06; vs Virginia Tech 9/28/08) Most SOG (ACC games)	Most Shots (ACC games)
Most SOG (ACC games)	(vs NC State 9/25/05; vs Clemson 10/28/06;
(at Pittsburgh 10/18/14) Most Shots Allowed	
Most Shots Allowed	(at Pittsburgh 10/18/14)
Fewest Shots	Most Shots Allowed45
(at Clemson 9/29/95; at Virginia 10/13/95) Fewest Shots Allowed	
Fewest Shots Allowed	
NCAA 11/14/08; vs Stetson 8/29/10; vs. Jackson St. 9/21/12; vs Pitt 10/13/13; at Pitt 10/18/14) Shortest Span Between Goals Allowed:18 (vs Florida 10/15/97) Shortest Span Answering An Opponents' Goal:15 (vs Stetson 10/11/06) Shortest Span Between FSU Goals:23 (vs Miami 9/19/03) Largest FSU Shot Advantage	Fewest Shots Allowed0
vs. Jackson St. 9/21/12; vs Pitt 10/13/13; at Pitt 10/18/14) Shortest Span Between Goals Allowed:18 (vs Florida 10/15/97) Shortest Span Answering An Opponents' Goal:15 (vs Stetson 10/11/06) Shortest Span Between FSU Goals:23 (vs Miami 9/19/03) Largest FSU Shot Advantage	
Shortest Span Between Goals Allowed:18 (vs Florida 10/15/97) Shortest Span Answering An Opponents' Goal:15 (vs Stetson 10/11/06) Shortest Span Between FSU Goals:23 (vs Miami 9/19/03) Largest FSU Shot Advantage	vs. Jackson St. 9/21/12; vs Pitt 10/13/13;
Shortest Span Answering An Opponents' Goal:15 (vs Stetson 10/11/06) Shortest Span Between FSU Goals:23 (vs Miami 9/19/03) Largest FSU Shot Advantage	Shortest Span Between Goals Allowed:18
Shortest Span Between FSU Goals23 (vs Miami 9/19/03) Largest FSU Shot Advantage41	Shortest Span Answering An Opponents' Goal:15
(vs Miami 9/19/03) Largest FSU Shot Advantage41	
Largest FSU Shot Advantage41	
	Largest FSU Shot Advantage41

Most FSU Corner Kicks In A Game18
(vs Jacksonville 11/4/01)
Most Corner Kicks For FSU In The 1st Half10
(vs South Carolina, NCAA 11/28/14; at New
Mexico, 8/21/15)
Most Corner Kicks For FSU In The 2nd Half10
(vs FIU 10/6/98; vs Ohio State 9/3/00;
vs Loyola, Md. 9/2/01; vs Pitt 10/13/13) Corner Kicks Allowed18
(North Carolina 9/7/97)
Fewest Corner Kicks Allowed
(50 times most recent vs. Texas A&M, 11/27/15)
FSU Fouls
(Maryland 10/18/98)
Opponent Fouls
(Boston College 10/8/06)
FSU Yellow Cards
(Duke 10/8/02) Opponent Yellow Cards4
(Duke 10/26/97)
(Duke 10/20/97)
FSU INDIVIDUAL GAME RECORDS FOR
NCAA TOURNAMENT PLAY
Most Points6
(Katrin Schmidt vs Jacksonville 11/10/06; Sanna
Talonen vs Kennesaw State 11/16/07 and
Connecticut 11/30/07)
Most Goals
(Katrin Schmidt vs Jacksonville 11/10/06; Sanna
Talonen vs Kennesaw State 11/16/07 and Connecticut 11/30/07)
Most 1st Half Goals3
(Katrin Schmidt vs Jacksonville 11/10/06; Sanna
Talonen vs Kennesaw State 11/16/07)
Most 2nd Half Goals2
(Camie Bybee vs Dartmouth11/14/03;
Kirsten van de Ven vs LSU 11/18/07;
Casey Short vs Middle Tennessee 11/12/10;
Marta Bakowska-Mathews vs BC 11/29/13;
Jamia Fields vs Virginia Tech 12/6/13;
Cheyna Williams vs South Carolina 11/28/14) Most OT Goals
(Leah Gallegos vs Auburn 11/16/03 and vs
West Virginia 11/23/03;
Sanna Talonen vs Connecticut 11/30/07;
Jessica Price vs Texas A&M, 11/20/09;
Tiffany McCarty vs Texas Tech, 11/16/12)
Most Assists
(Mami Yamaguchi vs Kennesaw State 11/16/07;
Megan Campbell vs South Alabama 11/14/14;
Emma Koivisto vs South Alabama 11/14/14; Kaycie Tillman vs Texas A&M, 11/27/15)
Most 1st Half Assist
(Mami Yamaguchi vs Kennesaw State 11/16/07)
Most 2nd Half Assists
(Emma Koivisto vs South Alabama 11/14/14)
Most Shots9
(Sanna Talonen vs Connecticut 11/30/07;
Dagny Brynjarsdottir vs Miss Valley St. 11/09/12)
Goalie Saves 10
(Kelsey Wys at Stanford 11/26/10)
FSU TEAM GAME RECORDS FOR
NCAA TOURNAMENT
Most Goals Scored7
(vs Mississippi Valley St. 11/14/08)
Most Goals Scored, Defeat

(, C, (111/0//10)
(at Stanford 11/26/10)
Most Goals Scored, Both Teams
(FSU 7, Mississippi Valley St. 0 - 11/14/08) Largest Margin Of Victory
(FSU 7, Mississippi Valley St. 0 - 11/14/08)
Largest Margin Of Defeat
(Stanford 5, FSU 0 - 11/26/10)
Largest Margin Of Defeat, Shutout
Largest Margin Of Defeat, Away
(Stanford 5, FSU 0 - 11/26/10)
Most Shots39
(vs Mississippi Valley State 11/09/12)
Most Shots Allowed
(at North Carolina 11/25/05) Fewest Shots
(at Clemson 11/17/00)
Fewest Shots Allowed
(vs Mississippi Valley St. 11/14/08)
(**************************************
FSU TEAM SEASON RECORDS
Most Victories24 (2014)
Most Defeats14 (1995)
Most Ties4 (2006, 15)
Most Consecutive Wins To Start A Season14 (2012)
Highest Winning Percentage
Highest ACC Winning Percentage
Most ACC Victories
Most Consecutive ACC Wins
Fewest Victories 4 (1995)
Fewest Defeats
Fewest Ties
Fewest Games Played
Longest Winning Streak14 (2012)
Longest Unbeaten Streak
Longest Unbeaten Streak To Start A Season.17 (2013)
Longest Losing Streak8 (1995)
Longest Non-Winning Streak8 (1995)
Most Home Field Victories16 (2013)
Fewest Home Field Defeats 0 (2001, 06, 12, 13, 15)
Most Away Victories11 (2014)
Most Consecutive Road Wins
To Start A Season
Longest Unbeaten Streak
In Road Games13 (2014-15)
In Road Games
In Road Games 13 (2014-15) Fewest Away Defeats 0 (2014) Most Neutral-Site Victories 4 (2007, 14)
In Road Games 13 (2014-15) Fewest Away Defeats 0 (2014) Most Neutral-Site Victories 4 (2007, 14) Most Neutral Site Defeats 3 (2001)
In Road Games 13 (2014-15) Fewest Away Defeats 0 (2014) Most Neutral-Site Victories 4 (2007, 14) Most Neutral Site Defeats 3 (2001) Most Goals Scored 81 (2007)
In Road Games 13 (2014-15) Fewest Away Defeats 0 (2014) Most Neutral-Site Victories 4 (2007, 14) Most Neutral Site Defeats 3 (2001) Most Goals Scored 81 (2007) Goals Per Game 3.00 (2007)
In Road Games 13 (2014-15) Fewest Away Defeats 0 (2014) Most Neutral-Site Victories 4 (2007, 14) Most Neutral Site Defeats 3 (2001) Most Goals Scored 81 (2007)
In Road Games 13 (2014-15) Fewest Away Defeats 0 (2014) Most Neutral-Site Victories 4 (2007, 14) Most Neutral Site Defeats 3 (2001) Most Goals Scored 81 (2007) Goals Per Game 3.00 (2007) Fewest Goals Scored 29 (2004) Most Assists 90 (2014)
In Road Games 13 (2014-15) Fewest Away Defeats 0 (2014) Most Neutral-Site Victories 4 (2007, 14) Most Neutral Site Defeats 3 (2001) Most Goals Scored 81 (2007) Goals Per Game 3.00 (2007) Fewest Goals Scored 29 (2004)
In Road Games 13 (2014-15) Fewest Away Defeats 0 (2014) Most Neutral-Site Victories 4 (2007, 14) Most Neutral Site Defeats 3 (2001) Most Goals Scored 81 (2007) Goals Per Game 3.00 (2007) Fewest Goals Scored 29 (2004) Most Assists 90 (2014) Assists Per Game 3.46 (2014)
In Road Games 13 (2014-15) Fewest Away Defeats 0 (2014) Most Neutral-Site Victories 4 (2007, 14) Most Neutral Site Defeats 3 (2001) Most Goals Scored 81 (2007) Goals Per Game 3.00 (2007) Fewest Goals Scored 29 (2004) Most Assists 90 (2014) Assists Per Game 3.46 (2014) Fewest Assists 17 (1995) Most Points 233 (2007) Points Per Game 8.85 (2014)
In Road Games 13 (2014-15) Fewest Away Defeats 0 (2014) Most Neutral-Site Victories 4 (2007, 14) Most Neutral Site Defeats 3 (2001) Most Goals Scored 81 (2007) Goals Per Game 3.00 (2007) Fewest Goals Scored 29 (2004) Most Assists 90 (2014) Assists Per Game 3.46 (2014) Fewest Assists 17 (1995) Most Points 233 (2007) Points Per Game 8.85 (2014) Fewest Points 81 (1995)
In Road Games 13 (2014-15) Fewest Away Defeats 0 (2014) Most Neutral-Site Victories 4 (2007, 14) Most Neutral Site Defeats 3 (2001) Most Goals Scored 81 (2007) Goals Per Game 3.00 (2007) Fewest Goals Scored 29 (2004) Most Assists 90 (2014) Assists Per Game 3.46 (2014) Fewest Assists 17 (1995) Most Points 233 (2007) Points Per Game 8.85 (2014) Fewest Points 81 (1995) Most Goals Allowed 61 (1995)
In Road Games 13 (2014-15) Fewest Away Defeats 0 (2014) Most Neutral-Site Victories 4 (2007, 14) Most Neutral Site Defeats 3 (2001) Most Goals Scored 81 (2007) Goals Per Game 3.00 (2007) Fewest Goals Scored 29 (2004) Most Assists 90 (2014) Assists Per Game 3.46 (2014) Fewest Assists 17 (1995) Most Points 233 (2007) Points Per Game 8.85 (2014) Fewest Points 81 (1995) Most Goals Allowed 61 (1995) Fewest Goals Allowed 9 (2014)
In Road Games 13 (2014-15) Fewest Away Defeats 0 (2014) Most Neutral-Site Victories 4 (2007, 14) Most Neutral Site Defeats 3 (2001) Most Goals Scored 81 (2007) Fewest Goals Per Game 3.00 (2007) Fewest Goals Scored 29 (2004) Most Assists 90 (2014) Assists Per Game 3.46 (2014) Fewest Assists 17 (1995) Most Points 233 (2007) Points Per Game 8.85 (2014) Fewest Points 81 (1995) Most Goals Allowed 61 (1995) Fewest Goals Allowed 9 (2014) Most Shutouts 19 (2014)
In Road Games 13 (2014-15) Fewest Away Defeats 0 (2014) Most Neutral-Site Victories 4 (2007, 14) Most Neutral Site Defeats 3 (2001) Most Goals Scored 81 (2007) Fewest Goals Scored 29 (2004) Most Assists 90 (2014) Assists Per Game 3.46 (2014) Fewest Assists 17 (1995) Most Points 233 (2007) Points Per Game 8.85 (2014) Fewest Points 81 (1995) Most Goals Allowed 61 (1995) Fewest Goals Allowed 9 (2014) Most Shutouts 19 (2014) Most Consecutive Shutouts 9 (2012)
In Road Games 13 (2014-15) Fewest Away Defeats 0 (2014) Most Neutral-Site Victories 4 (2007, 14) Most Neutral Site Defeats 3 (2001) Most Goals Scored 81 (2007) Goals Per Game 3.00 (2007) Fewest Goals Scored 29 (2004) Most Assists 90 (2014) Assists Per Game 3.46 (2014) Fewest Assists 17 (1995) Most Points 233 (2007) Points Per Game 8.85 (2014) Fewest Points 81 (1995) Most Goals Allowed 61 (1995) Fewest Goals Allowed 9 (2014) Most Shutouts 19 (2014) Most Consecutive Shutouts 9 (2012) Most Shots 487 (2014)
In Road Games 13 (2014-15) Fewest Away Defeats 0 (2014) Most Neutral-Site Victories 4 (2007, 14) Most Neutral Site Defeats 3 (2001) Most Goals Scored 81 (2007) Goals Per Game 3.00 (2007) Fewest Goals Scored 29 (2004) Most Assists 90 (2014) Assists Per Game 3.46 (2014) Fewest Assists 17 (1995) Most Points 233 (2007) Points Per Game 8.85 (2014) Fewest Points 81 (1995) Most Goals Allowed 61 (1995) Fewest Goals Allowed 9 (2014) Most Shutouts 19 (2014) Most Consecutive Shutouts 9 (2012) Most Shots 487 (2014) Shots Per Game 20.5 (2008)
In Road Games 13 (2014-15) Fewest Away Defeats 0 (2014) Most Neutral-Site Victories 4 (2007, 14) Most Neutral Site Defeats 3 (2001) Most Goals Scored 81 (2007) Goals Per Game 3.00 (2007) Fewest Goals Scored 29 (2004) Most Assists 90 (2014) Assists Per Game 3.46 (2014) Fewest Assists 17 (1995) Most Points 233 (2007) Points Per Game 8.85 (2014) Fewest Points 81 (1995) Most Goals Allowed 61 (1995) Fewest Goals Allowed 9 (2014) Most Shutouts 19 (2014) Most Consecutive Shutouts 9 (2012) Most Shots 487 (2014) Shots Per Game 20.5 (2008) Most Shots On Goal 229 (2014)
In Road Games 13 (2014-15) Fewest Away Defeats 0 (2014) Most Neutral-Site Victories 4 (2007, 14) Most Neutral Site Defeats 3 (2001) Most Goals Scored 81 (2007) Goals Per Game 3.00 (2007) Fewest Goals Scored 29 (2004) Most Assists 90 (2014) Assists Per Game 3.46 (2014) Fewest Assists 17 (1995) Most Points 233 (2007) Points Per Game 8.85 (2014) Fewest Points 81 (1995) Most Goals Allowed 61 (1995) Fewest Goals Allowed 9 (2014) Most Shutouts 19 (2014) Most Consecutive Shutouts 9 (2012) Most Shots 487 (2014) Shots Per Game 20.5 (2008) Most Shots On Goal 229 (2014) Fewest Shots Allowed 147 (2014)
In Road Games 13 (2014-15) Fewest Away Defeats 0 (2014) Most Neutral-Site Victories 4 (2007, 14) Most Neutral Site Defeats 3 (2001) Most Goals Scored 81 (2007) Goals Per Game 3.00 (2007) Fewest Goals Scored 29 (2004) Most Assists 90 (2014) Assists Per Game 3.46 (2014) Fewest Assists 17 (1995) Most Points 233 (2007) Points Per Game 8.85 (2014) Fewest Points 81 (1995) Most Goals Allowed 61 (1995) Fewest Goals Allowed 9 (2014) Most Shutouts 19 (2014) Most Consecutive Shutouts 9 (2012) Most Shots 487 (2014) Shots Per Game 20.5 (2008) Most Shots On Goal 229 (2014)

vs Texas Tech 11/16/12; Virginia Tech 12/6/13)

Most Goals Allowed......5

Most Corner Kicks175 (2009)

Fewest Corner Kicks Allowed......70 (2015)



SEMINOLE RECORDS

	I A SEASON	SHOTS
POINTS		487
233	(81g 71a)2007	47
230	(70g 90a)2014	
204	(67g 70a)2009	455
197	(64g, 69a)2015	440
194	(64g 66a)2008	440
188	(65g 58a)2005	42.
182	(60g 62a)2003	413
177	(59g, 59a)2013	40
173	(55g 63a)2012	39
172	(55g 62a)2011	SHOTS
POINTS P	ER GAME	20.48
8.85	(26 games)2014	
8.63	(27 games)2007	18.20
8.43	(23 games)2008	18.00
8.16	(25 games)2009	17.15
7.88	(25 games)2015	17.00
7.52	(25 games)2005	16.4
7.21	(24 games)2012	16.30
7.00	(26 games)2003	16.2
7.00	(24 games)2001	15.30
6.62	(26 games)2011	14.93
GOALS		SHOTS
81	2007	229
70	2014	I
67	2009	210
65	2005	202
	2015	199
	2008	194
	2013	SOG P
E E		
	2001	
55	2011	8.8
55		8.81 8.40
55 55		8.83 8.40 7.90
55 55 GOALS PE	2011 2012 ER GAME	8.83 8.40 7.90 7.74
55 55 GOALS PE 3.00		8.83 8.40 7.90 7.74
55 55 GOALS PE 3.00 2.78		8.8 8.40 7.90 7.74
55 55 GOALS PE 3.00 2.78 2.68		8.8 8.4 7.9 7.7 7.4 GOALS
55 55 GOALS PE 3.00 2.78 2.68 2.69		8.8. 8.40 7.90 7.74 7.48
55 55 GOALS PE 3.00 2.78 2.68 2.69 2.60	2011 2012 ER GAME (27 games) 2007 (23 games) 2008 (25 games) 2009 (26 games) 2014 (25 games) 2005	8.8 8.44 7.90 7.74 7.44 GOALS
55 55 GOALS PE 3.00 2.78 2.68 2.69 2.60 2.56	2011 2012 ER GAME (27 games) 2007 (23 games) 2008 (25 games) 2009 (26 games) 2014 (25 games) 2005 (25 games) 2015	8.8 8.44 7.90 7.74 GOALS 2011 2014
55 55 GOALS PE 3.00 2.78 2.68 2.69 2.60 2.56 2.55		8.8 8.44 7.99 7.74 GOALS 2011 2011
55 55 GOALS PE 3.00 2.78 2.68 2.69 2.60 2.56 2.55 2.31		8.8 8.44 7.90 7.77 7.44 GOALS 2011 2012 2012
55 55 GOALS PE 3.00 2.78 2.68 2.69 2.60 2.56 2.55 2.31 2.29		8.81 8.44 7.96 7.74 7.48 GOALS 2011 2012 2012 2011
55 55 GOALS PE 3.00 2.78 2.68 2.69 2.60 2.56 2.55 2.31		8.8 8.44 7.90 7.7-7 7.44 GOALS 201: 201: 201: 201: 201:
55 55 GOALS PE 3.00 2.78 2.68 2.69 2.60 2.56 2.55 2.31 2.29 2.29		8.8 8.44 7.90 7.7-7 7.44 GOALS 201: 201: 201: 201: 201: 201:
55 55 GOALS PE 3.00 2.78 2.68 2.69 2.60 2.56 2.55 2.31 2.29 2.29 ASSISTS	2011 2012 ER GAME (27 games) 2007 (23 games) 2008 (25 games) 2019 (26 games) 2015 (25 games) 2015 (20 games) 1996 (26 games) 2003 (24 games) 2003 (24 games) 2001 (24 games) 2001	8.8 8.44 7.99 7.74 7.44 GOALS 2011 2011 2011 2011 2011 2010 2000 200
55 55 GOALS PE 3.00 2.78 2.68 2.69 2.60 2.56 2.55 2.31 2.29 2.29 ASSISTS 90	2011 2012 ER GAME (27 games) 2007 (23 games) 2008 (25 games) 2019 (26 games) 2014 (25 games) 2015 (20 games) 2015 (20 games) 2003 (24 games) 2003 (24 games) 2001 (24 games) 2012	8.8 8.44 7.99 7.7- 7.44 GOALS 201: 201: 201: 201: 201: 201: 201: 201:
55 55 GOALS PE 3.00 2.78 2.68 2.69 2.60 2.56 2.55 2.31 2.29 2.29 ASSISTS 90 71	2011 2012 ER GAME (27 games) 2007 (23 games) 2008 (25 games) 2019 (26 games) 2015 (25 games) 2015 (20 games) 2015 (20 games) 2003 (24 games) 2001 (24 games) 2001 (24 games) 2011	8.8 8.44 7.99 7.7- 7.44 GOALS 2011 2011 2011 2011 2010 2000 2000 200
55 55 GOALS PE 3.00 2.78 2.68 2.69 2.60 2.56 2.55 2.31 2.29 2.29 ASSISTS 90 71 70	2011 2012 ER GAME (27 games) 2007 (23 games) 2008 (25 games) 2019 (26 games) 2015 (25 games) 2015 (20 games) 2015 (20 games) 2003 (24 games) 2003 (24 games) 2001 (24 games) 2001 (24 games) 2012	8.8 8.44 7.99 7.7-7.44 GOALS 2011 2011 2011 2011 2010 2000 2000 200
55 55 GOALS PE 3.00 2.78 2.68 2.69 2.56 2.55 2.31 2.29 2.29 ASSISTS 90 71 70 69	2011 2012 2012 2012 2012 2012 2012 2012 2012 2015 2008 2008 2008 2008 2008 2008 2009 2008 2005 2009 2005 2009	8.8 8.44 7.99 7.7-7.44 GOALS 2011 2011 2011 2011 2010 2000 2000 200
55 55 GOALS PE 3.00 2.78 2.68 2.69 2.60 2.56 2.55 2.31 2.29 2.29 ASSISTS 90 71 70 69 66	2011 2012 2012 2012 2012 2012 2012 2012 2012 2015 2008 2008 2008 2008 2008 2008 2008 2008 2009 2009 2009 2009 2009 2009 2009 2009 2009 2009 2009 2009 2009 2009 2008 2009 2008	8.8 8.44 7.90 7.77 7.44 GOALS 2011 2011 2011 2010 2000 2000 2000 200
55 55 GOALS PE 3.00 2.78 2.68 2.69 2.60 2.56 2.55 2.31 2.29 2.29 ASSISTS 90 71 70 69 63	2011 2012 2012 2012 2012 2012 2012 2012 2012 2012 2012 2012 2012 2012 2012 2015 2008 2015 2008 2015 2008 2015 2008 2012 2015	8.8 8.44 7.90 7.77 7.44 GOALS 2011 2011 2012 2003 2000 2000 2000 2000
55 55 GOALS PE 3.00 2.78 2.68 2.69 2.60 2.56 2.55 2.31 2.29 2.29 ASSISTS 90 71 69 66 63 62	2011 2012 2012 ER GAME (27 games) 2007 (23 games) 2008 (25 games) 2014 (25 games) 2015 (20 games) 2015 (20 games) 2003 (24 games) 2003 (24 games) 2001 (24 games) 2001 (24 games) 2001 (25 games) 2001 (26 games) 2001 (27 games) 2001 (28 games) 2001 (29 games) 2001 (29 games) 2001 (20 games) 2001	8.8 8.44 7.99 7.74 7.44 GOALS 2011 2011 2011 2011 2010 2000 2000 200
55 55 GOALS PE 3.00 2.78 2.68 2.69 2.60 2.56 2.55 2.31 2.29 2.29 ASSISTS 90 70 66 66 62	2011 2012 ER GAME (27 games) 2007 (23 games) 2008 (25 games) 2014 (25 games) 2015 (20 games) 2015 (20 games) 2003 (24 games) 2003 (24 games) 2001 (24 games) 2001 (25 games) 2001 (26 games) 2003 (27 games) 2003 (28 games) 2001 (29 games) 2001 (29 games) 2001 (20 games) 2001	8.8 8.44 7.99 7.77 7.44 GOALS 201: 201: 201: 201: 201: 201: 200: 200:
55 55 GOALS PE 3.00 2.78 2.68 2.69 2.60 2.56 2.55 2.31 2.29 2.29 ASSISTS 90 70 66 66 62	2011 2012 2012 ER GAME (27 games) 2007 (23 games) 2008 (25 games) 2014 (25 games) 2015 (20 games) 2015 (20 games) 2003 (24 games) 2003 (24 games) 2001 (24 games) 2001 (24 games) 2001 (25 games) 2001 (26 games) 2001 (27 games) 2001 (28 games) 2001 (29 games) 2001 (29 games) 2001 (20 games) 2001	8.8 8.44 7.99 7.7- 7.44 GOALS 2011 2011 2011 2011 2010 2000 2000 200
55 55 GOALS PE 3.00 2.78 2.68 2.69 2.60 2.56 2.55 2.31 2.29 2.29 ASSISTS 90 71 69 62 62 59	2011 2012 ER GAME (27 games) 2007 (23 games) 2008 (25 games) 2019 (26 games) 2015 (20 games) 2015 (20 games) 2015 (20 games) 2003 (24 games) 2001 (24 games) 2001 (24 games) 2011 (25 games) 2001 (26 games) 2001 (27 games) 2001 (28 games) 2001 (29 games) 2001 (29 games) 2001 (20 games) 2003	8.8i 8.4i 7.99 7.77 7.4i GOALS 2011 2012 2011 2011 2010 2000 2000 200
55 55 GOALS PE 3.00 2.78 2.68 2.69 2.60 2.56 2.55 2.31 2.29 2.29 ASSISTS 90 70 69 62 59 ASSISTS	2011 2012 ER GAME (27 games) 2007 (23 games) 2008 (25 games) 2019 (26 games) 2015 (20 games) 2015 (20 games) 2015 (20 games) 2003 (24 games) 2001 (24 games) 2001 (24 games) 2011 (25 games) 2011 (26 games) 2011 (27 games) 2011 (28 games) 2011 (29 games) 2011 (20 games) 2011	8.83 8.44 7.96 7.77 7.48 GOALS 2011 2011 2011 2010 2000 2000 2000 200
55 55 GOALS PE 3.00 2.78 2.68 2.69 2.56 2.55 2.31 2.29 2.29 ASSISTS 90 71 69 62 59 ASSISTS I	2011 2012 ER GAME (27 games) 2007 (23 games) 2008 (25 games) 2019 (26 games) 2015 (25 games) 2015 (20 games) 2015 (20 games) 2003 (24 games) 2003 (24 games) 2001 (24 games) 2012 2014 2007 2009 2015 2008 2012 2018 2019 2019 2019 2010 2010 2011 2013 PER GAME (26 games) 2014	8.83 8.44 7.96 7.77 7.48 GOALS 2011 2011 2011 2011 2010 2000 2000 200
55 55 55 GOALS PE 3.00 2.78 2.68 2.69 2.60 2.56 2.55 2.31 2.29 2.29 ASSISTS 90 71 70 69 62 59 ASSISTS 3.46 2.87	2011 2012 ER GAME (27 games) 2007 (23 games) 2008 (25 games) 2014 (25 games) 2015 (26 games) 2015 (20 games) 2016 (26 games) 2016 (26 games) 2003 (24 games) 2001 (24 games) 2011 (24 games) 2011 (25 games) 2011 (26 games) 2011 (27 games) 2011 (28 games) 2011 (29 games) 2011 (29 games) 2011 (20 games) 2013 PER GAME (26 games) 2014 (23 games) 2008	8.83 8.44 7.96 7.77 7.48 GOALS 2012 2013 2014 2015 2016 2009 2009 2009 2000
55 55 GOALS PE 3.00 2.78 2.68 2.69 2.60 2.56 2.55 2.31 2.29 2.29 ASSISTS 90 70 69 62 59 ASSISTS 3.46 2.87 2.80	2011 2012 2012 2018 2018 2019 2019 2019 2019 2019 2019 2019 2019	8.83 8.44 7.94 7.74 7.44 GOALS 2011 2011 2011 2011 2011 2010 2000 200
55 55 GOALS PE 3.00 2.78 2.68 2.69 2.60 2.56 2.55 2.31 2.29 2.29 ASSISTS 90 71 66 62 59 ASSISTS 3.46 2.87 2.80 2.76	2011 2012 2012 2012 2012 2012 2012 2012	8.8 8.44 7.99 7.77 7.44 GOALS 201: 201: 201: 201: 201: 200: 200: 200:
55 55 GOALS PE 3.00 2.78 2.68 2.69 2.60 2.56 2.55 2.31 2.29 2.29 ASSISTS 90 70 63 62 59 ASSISTS 3.46 2.87 2.80 2.76 2.63	2011 2012 2012 2012 2012 2012 2012 2012	8.83 8.44 7.99 7.74 7.44 GOALS 2011 2011 2011 2011 2011 2010 2003 2004 2003 2004 2003 2004 2005 2006 2006 2006 2006 2006 2006 2007 2006 2008 2007 2008 2008 2009 2009 2009 2009 2009 2009
55 55 55 GOALS PE 3.00 2.78 2.68 2.69 2.60 2.56 2.55 2.31 2.29 2.29 ASSISTS 90 70 69 62 59 ASSISTS 3.46 2.87 2.80 2.76 2.63 2.63	2011 2012 2012 2012 2012 2012 2012 2012	8.8i 8.4i 7.9i 7.77 7.4i GOALS 2011 2011 2012 2011 2011 2010 2000
55 55 55 GOALS PE 3.00 2.78 2.68 2.69 2.60 2.56 2.55 2.31 2.29 2.29 ASSISTS 90 70 69 62 59 ASSISTS 3.46 2.87 2.80 2.76 2.63 2.63 2.42	2011 2012 2012 2012 2012 2012 2012 2018 2019 2019 2019 2019 2019 2019 2019 2019	8.8i 8.4i 7.9i 7.77 7.4i GOALS 2011 2011 2011 2011 2010 2000 2000 20
55 55 GOALS PE 3.00 2.78 2.68 2.69 2.60 2.56 2.55 2.31 2.29 2.29 ASSISTS 90 71 69 62 62 59 ASSISTS 3.46 2.87 2.80 2.76 2.63 2.42 2.38	### 2011 ### 2012 ### 2012 ### 2012 ### 2012 ### 2013 ### 2007 ### 2008 ### 2009 ### 2008 ###	8.81 8.40 7.96 7.77 7.48 GOALS 2015 2014 2013 2011 2010 2006 2006 2006 2006 2006 2006
55 55 GOALS PE 3.00 2.78 2.68 2.69 2.60 2.56 2.55 2.31 2.29 2.29 ASSISTS 90 70 69 62 59 ASSISTS 3.46 2.87 2.80 2.76 2.63 2.63 2.42	2011 2012 2012 2012 2012 2012 2012 2018 2019 2019 2019 2019 2019 2019 2019 2019	2015 2014 2013 2011 2011 2011 2011 2011 2016 2006 2006

SHOTS	ATTEMPTED
487	(70 goals)2014
471	(64 goals)2008
468	(44 goals)2006
455	(64 goals)2015
446	(60 goals)2003
440	(81 goals)2007
425	(67 goals)2009
418	(59 goals)2013
407	(65 goals)2005
394	(55 goals)2012
SHOTS	PER GAME
20.48	(23 games)2008
18.73	(26 games)2014
18.20	(25 games)2015
18.00	(26 games)2006
17.15	(26 games)2003
17.13	(25 games)2009
16.42	(24 games)2012
16.30	(27 games)2007
16.28	(25 games)2005
15.30	(23 games)2002
14.93	(28 games)
14.55	(20 garies)2013
SHOTS	ON GOAL
229	(70 goals)2014
228	(64 goals)2008
210	(67 goals)2009
202	(81 goals)2007
199	(64 goals)2015
194	(60 goals)2003
600 PE	DOAME
	R GAME
9.91	(23 games)2008
8.81	(26 games)2014
8.40	(25 games)2009
7.96	(25 games)2015
7.96 7.74	(25 games)
7.96	(25 games)2015
7.96 7.74 7.48	(25 games)
7.96 7.74 7.48 GOALS	(25 games) 2015 (23 games) 2002 (27 games) 2007 ALLOWED Season ACC
7.96 7.74 7.48 GOALS	(25 games) .2015 (23 games) .2002 (27 games) .2007 ALLOWED Season ACC
7.96 7.74 7.48 GOALS 2 2015 2014	(25 games) .2015 (23 games) .2002 (27 games) .2007 ALLOWED Season ACC
7.96 7.74 7.48 GOALS 4 2015 2014 2013	(25 games) 2015 (23 games) 2002 (27 games) 2007 ALLOWED Season ACC 15 5 9 2 16 9
7.96 7.74 7.48 GOALS 2015 2014 2013 2012	(25 games) .2015 (23 games) .2002 (27 games) .2007 ALLOWED Season ACC
7.96 7.74 7.48 GOALS 2015 2014 2013 2012 2011	(25 games) .2015 (23 games) .2002 (27 games) .2007 ALLOWED Season ACC
7.96 7.74 7.48 GOALS 2015 2014 2013 2012 2011 2010	(25 games) .2015 (23 games) .2002 (27 games) .2007 ALLOWED Season ACC
7.96 7.74 7.48 GOALS 2015 2014 2013 2012 2011 2010 2009	(25 games) .2015 (23 games) .2002 (27 games) .2007 ALLOWED Season ACC
7.96 7.74 7.48 GOALS . 2015 2014 2013 2012 2011 2010 2009 2008	(25 games) .2015 (23 games) .2002 (27 games) .2007 ALLOWED Season ACC
7.96 7.74 7.48 GOALS . 2015 2014 2013 2012 2011 2010 2009 2008 2007	(25 games) 2015 (23 games) 2002 (27 games) 2007 ALLOWED Season ACC 15 5 9 2 16 9 15 4 28 17 20 5 22 12 15 8 26 19
7.96 7.74 7.48 GOALS 2015 2014 2013 2012 2011 2010 2009 2008 2007 2006	(25 games) 2015 (23 games) 2002 (27 games) 2007 ALLOWED Season ACC 15 5 9 2 16 9 15 4 28 17 20 5 22 12 15 8 26 19 18 8
7.96 7.74 7.48 GOALS 2015 2014 2013 2012 2011 2010 2009 2008 2007 2006 2005	(25 games) 2015 (23 games) 2002 (27 games) 2007 ALLOWED Season ACC 15 5 9 2 16 9 15 4 28 17 20 5 22 12 15 8 26 19 18 8 22 10
7.96 7.74 7.48 GOALS 2015 2014 2013 2012 2011 2010 2009 2008 2007 2006 2005 2004	(25 games) 2015 (23 games) 2002 (27 games) 2007 ALLOWED Season ACC 15 5 9 2 16 9 15 4 28 17 20 5 22 12 15 8 26 19 18 8 22 10 21 11
7.96 7.74 7.48 GOALS 2015 2014 2013 2012 2011 2010 2009 2008 2007 2006 2005 2004 2003	(25 games) 2015 (23 games) 2002 (27 games) 2007 ALLOWED Season ACC 15 5 9 2 16 9 15 4 28 17 20 5 22 12 15 8 26 19 18 8 22 10 21 11 28 5
7.96 7.74 7.48 GOALS 2015 2014 2013 2012 2011 2010 2009 2008 2007 2006 2005 2004 2003 2002	(25 games) .2015 (23 games) .2002 (27 games) .2007 ALLOWED Season ACC
7.96 7.74 7.48 GOALS 2015 2014 2013 2012 2011 2010 2009 2008 2007 2006 2005 2004 2003 2002 2001	(25 games) 2015 (23 games) 2002 (27 games) 2007 ALLOWED Season ACC 15 5 9 2 16 9 15 4 28 17 20 5 22 12 15 8 26 19 18 8 22 10 21 11 28 5 31 15 33 16
7.96 7.74 7.48 GOALS . 2015 2014 2013 2012 2011 2010 2009 2008 2007 2006 2005 2004 2003 2002 2001 2000	(25 games) 2015 (23 games) 2002 (27 games) 2007 ALLOWED Season ACC 15 5 9 2 16 9 15 4 28 17 20 5 22 12 15 8 26 19 18 8 22 10 21 11 28 5 31 15 33 16 31 11
7.96 7.74 7.48 GOALS 2015 2014 2013 2012 2011 2010 2009 2008 2007 2006 2005 2004 2003 2002 2001 2000 1999	(25 games) 2015 (23 games) 2002 (27 games) 2007 ALLOWED Season ACC
7.96 7.74 7.48 GOALS 2015 2014 2013 2012 2011 2010 2009 2008 2007 2006 2005 2004 2003 2002 2001 2000 1999	(25 games) 2015 (23 games) 2002 (27 games) 2007 ALLOWED Season ACC 15 5 9 2 16 9 15 4 28 17 20 5 22 12 15 8 26 19 18 8 22 10 21 11 28 5 31 15 33 16 31 11 35 22 41 20
7.96 7.74 7.48 GOALS 2015 2014 2013 2012 2011 2010 2009 2008 2007 2006 2005 2004 2003 2002 2001 2000 1999 1998 1997	(25 games) 2015 (23 games) 2002 (27 games) 2007 ALLOWED Season ACC 15 5 9 2 16 9 15 4 28 17 20 5 22 12 15 8 26 19 18 8 22 10 21 11 28 5 31 15 33 16 31 11 35 22 41 20 43 26
7.96 7.74 7.48 GOALS 2015 2014 2013 2012 2011 2010 2009 2008 2007 2006 2005 2004 2003 2002 2001 2000 1999 1998 1997	(25 games) 2015 (23 games) 2002 (27 games) 2007 ALLOWED Season ACC 15 5 9 2 16 9 15 4 28 17 20 5 22 12 15 8 26 19 18 8 22 10 21 11 28 5 31 15 33 16 31 11 35 22 41 20
7.96 7.74 7.48 GOALS 2015 2014 2013 2012 2011 2010 2009 2008 2007 2006 2005 2004 2003 2002 2001 2000 1999 1998 1997 1996	(25 games) 2015 (23 games) 2002 (27 games) 2007 ALLOWED Season ACC 15 5 9 2 16 9 15 4 28 17 20 5 22 12 15 8 26 19 18 8 22 10 21 11 28 5 31 15 33 16 31 11 35 22 41 20 43 26 37 20 61 29
7.96 7.74 7.48 GOALS 2015 2014 2013 2012 2011 2010 2009 2008 2007 2006 2005 2004 2003 2002 2001 2000 1999 1998 1997 1996 1995	(25 games) 2015 (23 games) 2002 (27 games) 2007 ALLOWED Season ACC 15 5 9 2 16 9 15 4 28 17 20 5 22 12 15 8 26 19 18 8 22 10 21 11 28 5 31 15 33 16 31 11 35 22 41 20 43 26 37 20
7.96 7.74 7.48 GOALS 2015 2014 2013 2012 2011 2010 2009 2008 2007 2006 2005 2004 2003 2002 2001 2000 1999 1998 1997 1996 1995 GOALK SAVES	(25 games)
7.96 7.74 7.48 GOALS 2015 2014 2013 2012 2011 2010 2009 2008 2007 2006 2005 2004 2003 2002 2001 2000 1999 1998 1997 1996 1995 GOALK SAVES	(25 games)
7.96 7.74 7.48 GOALS 2015 2014 2013 2012 2011 2010 2009 2008 2007 2006 2005 2004 2003 2002 2001 2000 1999 1998 1997 1996 1995 GOALK SAVES 197 145	(25 games) 2015 (23 games) 2002 (27 games) 2007 ALLOWED Season ACC 15 5 9 2 16 9 15 4 28 17 20 5 22 12 15 8 26 19 18 8 22 10 21 11 28 5 31 15 33 16 31 11 35 22 41 20 43 26 37 20 61 29 (EEPING (SEASON) (61 GA) 1995 (31 GA) 2000
7.96 7.74 7.48 GOALS 2015 2014 2013 2012 2011 2010 2009 2008 2007 2006 2005 2004 2003 2002 2001 2000 1999 1998 1997 1996 1995 GOALK SAVES 197 145 128	(25 games) 2015 (23 games) 2002 (27 games) 2007 ALLOWED Season ACC 15 5 9 2 16 9 15 4 28 17 20 5 22 12 15 8 26 19 18 8 22 10 21 11 28 5 31 15 33 16 31 11 35 22 41 20 43 26 37 20 61 29 (40 GA) 2000 (40 GA) 2001
7.96 7.74 7.48 GOALS 2015 2014 2013 2012 2011 2010 2009 2008 2007 2006 2005 2004 2003 2002 2001 2000 1999 1998 1997 1996 1995 GOALK SAVES 197 145	(25 games) 2015 (23 games) 2002 (27 games) 2007 ALLOWED Season ACC 15 5 9 2 16 9 15 4 28 17 20 5 22 12 15 8 26 19 18 8 22 10 21 11 28 5 31 15 33 16 31 11 35 22 41 20 43 26 37 20 61 29 (EEPING (SEASON) (61 GA) 1995 (31 GA) 2000

106	(27.64)
106 97	(37 GA)2002 (23 GA)2010
97 95	(18 GA)
93	(26 GA)
93	(28 GA)
,,,	(20 G/1)2003
SAVES P	ER GAME
10.37	(19 games)1995
6.04	(24 games)2000
5.80	(20 games)1999
5.33	(21 games)1998
5.33	(24 games)2001
4.61	(23 games)2002
4.22	(23 games)2010
3.95	(20 games)
3.80	(20 games)
3.65	(20 games)2004
SHUTOUT	rs
	2014
	2012
15	2015
15	2013
14	2008
	2006
	2010
	2011
10	2007
GOALS A	GAINST AVERAGE
0.34	(9 GA, 2375 min)2014
0.55	(16 GA, 2614 min)2013
0.58	(15 GA, 2330 min)2015
0.62	(15 GA, 2180 min)2012
0.63	(15 GA, 2137 min)2008
0.67	(18 GA, 2430 min)2006
0.85 0.85	(22 GA, 2325 min)2009 (20 GA, 2113 min)2010
0.86	(20 GA, 2113 lilli)
0.93	(26 GA, 2516 min)2003
	,
MOST WI	
24	(24-1-1)2014
23	(23-2-3)2013
20	(20-4-1)
20	(20-4-0)
19 18	(19-5-1)
18	(18-4-4)
18	(18-6-3)
18	(18-7-1)
	, ,
MOST LO	
14	(4-14-1)1995
12	(8-12-0)1997
11	(7-11-3)
10	(9-10-1)
8 8	(14-8-2)
8	(17-8-1)
U	(1, 5 1)2003
MOST TIE	
4	(18-3-4)2015
4	(18-4-4)
3	(7-11-3)
3	(13-7-3)
3	(12-5-3)
3	(17-3-3)
3	(23-2-3)



NATIONAL AWARD WINNERS



MEGAN CONNOLLY 2015 NATIONAL FRESHMAN OF THE YEAR

- TopDrawerSoccer National Freshman of the Year
- NSCAA First Team All-American
- ACC Midfielder of the Year
- ACC Freshman of the Year
- ACC All-Tournament Team
- College Cup All-Tournament Team
- Led the team with 28 points on nine goals and 10 assists
- Became the first Seminole freshman to be named a First Team All-American by the National Soccer Coaches Association of America.
- Four multi-point games in 2015, including a goal and an assist vs. No. 3 Texas A&M and a goal and two assists against No. 7 Clemson.



DAGNY BRYNJARSDOTTIR 2014 SOCCER AMERICA PLAYER OF THE YEAR 2014 NSCAA SCHOLAR PLAYER OF THE YEAR

- Earned 2014 Soccer America Player of the Year honors and was a finalist for the 2014 MAC Hermann Trophy and Honda Award as she led the Seminoles to their first NCAA National Championship.
- Named the 2014 NSCAA Scholar Player of the Year.
- Led the team in goals (16) and points (38) as she was named a First Team All-American and First Team All-ACC member.
- Selected as the 2014 ACC Offensive Player of the Year, ACC Tournament MVP and ACC Scholar-Athlete of the Year.
- Four-time member of the All-ACC team and ACC Academic Honor Roll.



MAMI YAMAGUCHI 2007 NATIONAL PLAYER OF THE YEAR

- MAC Hermann Trophy Winner
- NSCAA National Player of the Year
- ACC Offensive Player of the Year
- First Team All-ACC
- Consensus First Team All-American
- National leader in points (66)
- Second in nation in goals (24) and assists (18)
- Finished 2007 as only player in nation to rank in top 10 in points/game, goals/game, assists/game
- Set FSU individual season records for points, goals, assists and multi-goal games
- All-time career assists leader at FSU with 30
- First Seminole in school history to record doubledigit goals and assists in a single-season
- Recorded five multiple goal games including three hat tricks during her junior season



AMANDA DACOSTA 2007 NATIONAL FRESHMAN OF THE YEAR

- Soccer Buzz National Freshman of the Year
- Soccer Buzz Second Team All-American
- Soccer Buzz & Soccer America First Team
- Freshman All-American
- Second Team All-ACC & ACC All-Freshman Team
- Became only the second freshman at FSU to garner a spot on both league teams in the same year
- Member of NCAA & ACC All-Tournament teams
- 💽 Started all 27 games as a freshman
- Third on team with 21 points on 6 goals and 9 assists
- Nine assists second most all-time among Seminole freshman; tied for seventh in ACC in assists/game
- Recorded three GWGs including the decisive goal against Notre Dame in the College Cup semifinals



SANNA TALONEN 2007 NATIONAL FRESHMAN OF THE YEAR

- Soccer America National Freshman of the Year
- Soccer America & Soccer Buzz First Team
- Freshman All-American
- Soccer Buzz Freshman of the Year Finalist
- Member of NCAA & ACC All-Tournament teams
- Set FSU freshman single-season records for shots (68), points (42), goals (18) and GWG (6)
- Led the ACC with six game-winning goals
- Tied FSU all-time record for postseason points (17) and goals (8) in just one season
- Finished in the top 10 in the ACC in points/game, goals/game and shots/game
- Tallied six multiple point performances & five multi-goal games including two hat tricks in NCAA Tournament



NATIONAL HONORS

Leah GallegosWatch List, 2004 Kelly RowlandWatch List, 2005 Selin KuralayWatch List & Semifinalist, 2006
Kelly Rowland Watch List, 2005
Solin Vuraley Watch List & Samifinalist 2006
Sellii Kuraiay watcii List & Sellillillalist, 2000
India Trotter Watch List & Semifinalist, 2006
Mami YamaguchiWinner, 2007
Semifinalist, Finalist, 2007
Sarah WagenfuhrWatch List, 2007
Amanda DaCostaWatch List, 2008
Becky EdwardsWatch List, 2008
Sanna TalonenSemifinalist, 2008
Amanda DaCostaWatch List, 2009
Becky Edwards Watch List & Semifinalist, 2009
Tiffany McCartySemifinalist, 2009
Toni PressleyWatch List, 2010
Tiffany McCartyWatch List, 2010
Ines JaurenaSemifinalist, 2011
Tiffany McCarty Watch List & Semifinalist, 2011
Toni Pressley
Ines Jaurena Watch List & Semifinalist, 2012
Tiffany McCartyWatch List, 2012
Kassey KallmanSemifinalist, 2013
Dagny Brynjarsdottir Watch List, 2013
Kelsey WysWatch List, 2013
Dagny BrynjarsdottirRunner-Up, 2014
Watch List & Semifinalist, 2014
Kristin GrubkaSemifinalist, 2014
Isabella SchmidWatch List, 2015
Cheyna WilliamsWatch List, 2015
Megan ConnollySemifinalist, 2015

HONDA AWARD

Finalist, 2006
Finalist, 2007
Finalist, 2012
Finalist, 2013
Finalist, 2014



KASSEY KALLMAN BECAME THE SCHOOL'S FIRST TWO-TIME ACADEMIC ALL-AMERICAN (2012 & 2013).

CoSIDA/CAPITAL ONE ACADEMIC ALL-AMERICAN
Becky EdwardsThird Team, 2009
Kassey KallmanSecond Team, 2012 & 2013
Emma Koivisto
Emma Koivisto Imru Team, 2015
NCOAA
NSCAA
PLAYER OF THE YEAR
Mami Yamaguchi
•
COACH OF THE YEAR
Mark Krikorian
Wark Krikorian
ACCICTANT COACILOE THE VEAD
ASSISTANT COACH OF THE YEAR
Mike Bristol
<u>ALL-AMERICANS</u>
Leah Gallegos Third Team, 2003
India Trotter Second Team, 2005
Kelly RowlandFirst Team, 2006
India TrotterFirst Team, 2006
Selin Kuralay
Mami Yamaguchi First Team, 2007
Amanda DaCosta
Becky EdwardsFirst Team, 2008
Sanna TalonenSecond Team, 2008
Sarah WagenfuhrSecond Team, 2008
Becky EdwardsFirst Team, 2009
Tiffany McCartyFirst Team, 2009
Amanda DaCosta Third Team, 2010
Toni PressleyFourth Team, 2010
Ines Jaurena Second Team, 2011
Tiffany McCarty Second Team, 2011
Tori Huster Third Team, 2011
Ines JaurenaFirst Team, 2012
Tiffany McCartyThird Team, 2012
Tiffany McCartyThird Team, 2012 Kelsey WysThird Team, 2012
Kassey KallmanFirst Team, 2013
Dagny BrynjarsdottirSecond Team, 2013
Dagny BrynjarsdottirFirst Team, 2014
Kristin GrubkaFirst Team, 2014
Cheyna Williams Third Team, 2014
Magan Conneller First Toom 2015
Megan ConnollyFirst Team, 2015
SCHOLAR PLAYER OF THE YEAR
Dagny Brynjarsdottir
8777
SCHOLAR ALL-AMERICANS
India Trotter
Katrin Schmidt
Kirsten van de Ven
Team Academic AwardTeam GPA - 3.03, 2007
Becky EdwardsFirst Team, 2008
Becky EdwardsFirst Team, 2009
Tori HusterFirst Team, 2011
Kassey KallmanSecond Team, 2012
Casey ShortSecond Team, 2012
Kassey KallmanFirst Team, 2013
Dagny Brynjarsdottir First Team, 2014
Kirsten Crowley Second Team, 2015
Mister Crowley
Michaela HahnThird Team, 2015
WEEKLY HONORS
WEEKLI HONOKS
Sanna Talonen
Sanna TalonenPlayer of the Week (11/3/08)
Jessica Price
Tiffany McCartyPlayer of the Week (9/30/09)
Ella StephanPlayer of the Week (10/28/09)
Kristin GrubkaPlayer of the Week (9/3/12)
M. Bakowska-MathewsPlayer of the Week (9/15/14)
notal reactions aget of the freek (7/15/11)
SOCCER AMERICA
PLAYER OF THE YEAR
Dagny Brynjarsdottir
6 / -/
FRESHMAN OF THE YEAR
Sanna Talonen 2007
Juiiiu 1011CII

COACH OF THE YEAR
Patrick Baker
Wark Kirkorian2003, 2014
MVP HONORS
Selin Kuralay Team MVP, 2005 India Trotter Team MVP, 2006
Mami Yamaguchi First Team MVP, 2007
Sanna TalonenFirst Team MVP, 2008
Amanda DaCosta Second Team MVP, 2008 Tiffany McCarty First Team MVP, 2009
Becky Edwards Second Team MVP, 2009
Toni Pressley First Team MVP, 2010
Tiffany McCartyFirst Team MVP, 2011 Ines JaurenaFirst Team MVP, 2012
Tiffany McCarty Second Team MVP, 2012
Dagny Brynjarsdottir First Team MVP, 2013
Kassey Kallman
Kristin GrubkaFirst Team MVP, 2014
Cheyna Williams First Team MVP, 2014
FRESHMAN ALL-AMERICANS
Emma Breland All-Freshman Team, 2000
India Trotter Freshman All-American, 2003 Kelly Rowland Freshman All-American, 2003
Becky EdwardsSecond Team, 2006
Amanda DaCostaFirst Team, 2007
Sanna TalonenFirst Team, 2007 Erin McNultySecond Team, 2007
Tiffany McCartyFirst Team, 2008
Casey ShortSecond Team, 2008
Ines Jaurena
Kelsey WysSecond Team, 2010
Dagny BrynjarsdottirFirst Team, 2011
Isabella Schmid First Team, 2012 Nickolette Driesse First Team, 2013
Emma Koivisto Second Team, 2014
Cassie MillerSecond Team, 2014
WEEKLY HONORS
Melissa Juhl Team of the Week (10/21/96) Kelly Poole Team of the Week (10/28/96)
Kelly Poole Team of the Week (10/28/96)
April Murphy Team of the Week (8/31/00)
Heather Dyche Team of the Week (8/31/00) April Murphy Team of the Week (8/31/00) Emma Breland Team of the Week (9/14/00) Camie Bybee Team of the Week (9/26/01) Amber Tollefson Team of the Week (9/26/01)
Camie Bybee Team of the Week (9/26/01)
Amber Tolletson Team of the Week (9/26/01) Leah Gallegos
Cindy Schofield Team of the Week (10/30/02)
Katie Beal Team of the Week (9/15/03)
Kelly Rowland Team of the Week (9/30/03) Leah Gallegos Team of the Week (10/15/03)
Kelly Rowland Team of the Week (10/29/03) Team of the Week (11/12/03)
Team of the Week (11/12/03)
Camie Bybee Team of the Week (9/01/04) Kelly Rowland Team of the Week (9/21/04)
Team of the Week (10/12/04)
Mami YamaguchiPlayer/Team of the Week (8/30/06) Kelly RowlandTeam of the Week (9/5/06)
Tiffany McCarty Team of the Week (8/25/08)
Sarah WagenfuhrTeam of the Week (9/29/08)
Sanna TalonenPlayer/Team of the Week (11/3/08) Becky EdwardsTeam of the Week (8/24/09)
Jessica Price Team of the Week (9/8/09)
Toni PressleyTeam of the Week (9/22/09)
Tiffany McCarty Team of the Week (9/29/09) Ella Stephan Team of the Week (10/26/09
Jessica PriceTeam of the Week (9/7/11)
Tiffany McCartyTeam of the Week (9/13/11)
Dagny Brynjarsdottir Team of the Week (10/20/11) Tiana Brockway Team of the Week (11/1/11)
Kelsey WysTeam of the Week (8/28/12)
Team of the Week (9/19/12)
Kristin GrubkaPlayer/Team of the Week (9/3/12) Dagny BrynjarsdottirPlayer/Team of the Week (10/2/12)
Hikaru MurakamiTeam of the Week (10/18/12)
· · · · · · · · · · · · · · · · · · ·



INDIVIDUAL ACCOLADES Sanna TalonenTeam of Season - Second, 2008
Becky EdwardsTeam of Season - First, 2009
Tiffany McCartyTeam of Season - First, 2009
Toni Pressley Team of Season - Third, 2010
Kassey KallmanTeam of Season - First, 2012
Ines JaurenaTeam of Season - Second, 2012
Kassey KallmanBest XI - First, 2013
Dagny Brynjarsdottir Best XI - Second, 2013
Dagny Brynjarsdottir Best XI - First, 2014
Kristin GrubkaBest XI - First, 2014
Cheyna Williams Best XI - Third, 2014
Megan Connolly Best XI - Third, 2015
Megan ConnollyFreshman of the Year, 2015
Megan ConnollyFreshman Best XI - First, 2015
Kaycie TillmanFreshman Best XI - First, 2015 Natalia Kuikka Freshman Best XI - Second, 2015
Natana Kuikka Fieshinan best Ai - Second, 2015
ALL-ROOKIE TEAM
Tiffany McCartyFirst Team, 2008
Kassey KallmanSecond Team, 2010
Kelsey WysSecond Team, 2010
Nickolette DriesseSecond Team, 2013
Emma KoivistoFirst Team, 2014
Cassie MillerFirst Team, 2014
WEEKLY HONORS
Tiffany McCartyTeam of the Week (8/31/08)
Jessica PriceTeam of the Week (9/7/09)
Tiffany McCartyTeam of the Week (9/28/09)
Team of the Week (10/19/09) Ella StephanTeam of the Week (10/26/09)
Ella StephanTeam of the Week (10/26/09)
Jessica PriceTeam of the Week (12/16/09)
Kelsey Wys Team of the Week (8/23/10)
Rachel LimTeam of the Week (10/4/10) Toni PressleyTeam of the Week (12/15/10)
Kassey KallmanTeam of the Week (12/15/10)
Kassey KalimanTeam of the Week (8/29/11)
Tiffany McCartyTeam of the Week (9/12/11)
Team of the Week (9/26/11) & (11/29/11)
Kelsey WysTeam of the Week (11/7/11)
Tiana BrockwayTeam of the Week (11/14/11)
Janice CaymanTeam of the Week (11/21/11)
Dagny Brynjarsdottir Team of the Week (11/29/11)
Ines JaurenaTeam of the Week (11/29/11)
Kristin GrubkaPlayer/Team of the Week (9/3/12)
Tiana BrockwayTeam of the Week (9/17/12)
Kassey KallmanTeam of the Week (9/17/12) Ines JaurenaTeam of the Week (9/17/12)
Ines Jaurena Team of the Week (9/17/12)
Team of the Week (10/15/12) Casey ShortTeam of the Week (9/17/12)
Kelsey WysTeam of the Week (9/1//12)
Dagny Brynjarsdottir Team of the Week (10/29/12)
Tiffany McCarty Team of the Week (11/19/12)
Kirsten CrowleyTeam of the Week (9/3/13)
Rifsten Growiey ream of the week (5/5/15)
Dagny Brynjarsdottir Team of the Week (9/3/13)
Dagny Brynjarsdottir Team of the Week (9/3/13) Plaver/Team of the Week (11/25/13)
Player/Team of the Week (11/25/13) Kristin GrubkaPlayer/Team of the Week (9/17/13)
Player/Team of the Week (11/25/13) Kristin GrubkaPlayer/Team of the Week (9/17/13)
Player/Team of the Week (11/25/13) Kristin GrubkaPlayer/Team of the Week (9/17/13) Kelsey WysTeam of the Week (9/24/13)
Player/Team of the Week (11/25/13) Kristin GrubkaPlayer/Team of the Week (9/17/13)
Player/Team of the Week (11/25/13) Kristin GrubkaPlayer/Team of the Week (9/17/13) Kelsey WysTeam of the Week (9/24/13) Megan CampbellTeam of the Week (10/14/13) Kassey KallmanTeam of the Week (11/13/13) Player/Team of the Week (12/3/13)
Player/Team of the Week (11/25/13) Kristin GrubkaPlayer/Team of the Week (9/17/13) Kelsey WysTeam of the Week (9/24/13) Megan CampbellTeam of the Week (10/14/13) Kassey KallmanTeam of the Week (11/3/13) Player/Team of the Week (12/3/13) Marta Bakowska-MathewsTeam of the Week (12/3/13)
Player/Team of the Week (11/25/13) Kristin GrubkaPlayer/Team of the Week (9/17/13) Kelsey WysTeam of the Week (9/24/13) Megan CampbellTeam of the Week (10/14/13) Kassey KallmanTeam of the Week (11/3/13) Player/Team of the Week (12/3/13) Marta Bakowska-MathewsTeam of the Week (12/3/13) Kristin GrubkaTeam of the Week (8/26/14)
Player/Team of the Week (11/25/13) Kristin GrubkaPlayer/Team of the Week (9/17/13) Kelsey WysTeam of the Week (9/24/13) Megan CampbellTeam of the Week (10/14/13) Kassey KallmanTeam of the Week (11/13/13) Player/Team of the Week (12/3/13) Marta Bakowska-MathewsTeam of the Week (12/3/13) Kristin GrubkaTeam of the Week (12/4/14) Team of the Week (11/24/14)
Player/Team of the Week (11/25/13) Kristin GrubkaPlayer/Team of the Week (9/17/13) Kelsey WysTeam of the Week (9/24/13) Megan CampbellTeam of the Week (10/14/13) Kassey KallmanTeam of the Week (11/13/13) Player/Team of the Week (12/3/13) Marta Bakowska-MathewsTeam of the Week (12/3/13) Kristin GrubkaTeam of the Week (8/26/14) Team of the Week (11/24/14) Dagny BrynjarsdottirTeam of the Week (9/2/14)
Player/Team of the Week (11/25/13) Kristin GrubkaPlayer/Team of the Week (9/17/13) Kelsey WysTeam of the Week (9/24/13) Megan CampbellTeam of the Week (10/14/13) Kassey KallmanTeam of the Week (11/13/13) Player/Team of the Week (12/3/13) Marta Bakowska-MathewsTeam of the Week (12/3/13) Kristin GrubkaTeam of the Week (8/26/14) Team of the Week (9/2/14) Dagny BrynjarsdottirTeam of the Week (9/2/14)
Player/Team of the Week (11/25/13) Kristin GrubkaPlayer/Team of the Week (9/17/13) Kelsey WysTeam of the Week (9/24/13) Megan CampbellTeam of the Week (10/14/13) Kassey KallmanTeam of the Week (11/13/13) Player/Team of the Week (12/3/13) Marta Bakowska-MathewsTeam of the Week (12/3/13) Kristin GrubkaTeam of the Week (8/26/14) Team of the Week (11/24/14) Dagny BrynjarsdottirTeam of the Week (9/2/14) Team of the Week (10/14/14) Marta Bakowska-MathewsTeam of the Week (9/15/14)
Player/Team of the Week (11/25/13) Kristin GrubkaPlayer/Team of the Week (9/17/13) Kelsey WysTeam of the Week (9/24/13) Megan CampbellTeam of the Week (10/14/13) Kassey KallmanTeam of the Week (11/13/13) Player/Team of the Week (12/3/13) Marta Bakowska-MathewsTeam of the Week (12/3/13) Kristin GrubkaTeam of the Week (8/26/14) Team of the Week (8/26/14) Dagny BrynjarsdottirTeam of the Week (9/21/4) Team of the Week (9/14/14) Marta Bakowska-MathewsTeam of the Week (9/15/14) Cheyna WilliamsTeam of the Week (9/30/14)
Player/Team of the Week (11/25/13) Kristin GrubkaPlayer/Team of the Week (9/17/13) Kelsey WysTeam of the Week (9/24/13) Megan CampbellTeam of the Week (10/14/13) Kassey KallmanTeam of the Week (11/13/13) Player/Team of the Week (12/3/13) Marta Bakowska-MathewsTeam of the Week (12/3/13) Kristin GrubkaTeam of the Week (8/26/14) Team of the Week (11/24/14) Dagny BrynjarsdottirTeam of the Week (9/2/14) Team of the Week (9/15/14) Cheyna WilliamsTeam of the Week (9/30/14) Team of the Week (9/30/14)
Player/Team of the Week (11/25/13) Kristin GrubkaPlayer/Team of the Week (9/17/13) Kelsey Wys
Player/Team of the Week (11/25/13) Kristin GrubkaPlayer/Team of the Week (9/17/13) Kelsey WysTeam of the Week (9/24/13) Megan CampbellTeam of the Week (10/14/13) Kassey KallmanTeam of the Week (11/13/13) Player/Team of the Week (11/13/13) Marta Bakowska-MathewsTeam of the Week (12/3/13) Kristin GrubkaTeam of the Week (8/26/14) Team of the Week (9/26/14) Team of the Week (10/14/14) Marta Bakowska-MathewsTeam of the Week (9/15/14) Cheyna WilliamsTeam of the Week (9/30/14) Team of the Week (12/1/14) Carson PickettTeam of the Week (11/10/14) Imama FieldsTeam of the Week (12/1/14)
Player/Team of the Week (11/25/13) Kristin GrubkaPlayer/Team of the Week (9/17/13) Kelsey WysTeam of the Week (9/24/13) Megan CampbellTeam of the Week (10/14/13) Kassey KallmanTeam of the Week (11/13/13) Player/Team of the Week (12/3/13) Marta Bakowska-MathewsTeam of the Week (12/3/13) Kristin GrubkaTeam of the Week (8/26/14) Team of the Week (9/12/14) Dagny BrynjarsdottirTeam of the Week (9/12/14) Team of the Week (10/14/14) Marta Bakowska-MathewsTeam of the Week (9/15/14) Cheyna WilliamsTeam of the Week (9/30/14) Team of the Week (12/1/14) Carson PickettTeam of the Week (11/10/14) Iamia FieldsTeam of the Week (12/1/14)
Player/Team of the Week (11/25/13) Kristin GrubkaPlayer/Team of the Week (9/17/13) Kelsey WysTeam of the Week (9/24/13) Megan CampbellTeam of the Week (10/14/13) Kassey KallmanTeam of the Week (11/13/13) Player/Team of the Week (12/3/13) Marta Bakowska-MathewsTeam of the Week (12/3/13) Kristin GrubkaTeam of the Week (8/26/14) Team of the Week (9/24/14) Dagny BrynjarsdottirTeam of the Week (9/2/14) Team of the Week (10/14/14) Marta Bakowska-MathewsTeam of the Week (9/30/14) Cheyna WilliamsTeam of the Week (9/30/14) Team of the Week (12/1/14) Carson PickettTeam of the Week (12/1/14) Jamia FieldsTeam of the Week (12/1/14) Kirsten CrowleyTeam of the Week (9/29/15)
Player/Team of the Week (11/25/13) Kristin GrubkaPlayer/Team of the Week (9/17/13) Kelsey WysTeam of the Week (9/24/13) Megan CampbellTeam of the Week (10/14/13) Kassey KallmanTeam of the Week (11/13/13) Player/Team of the Week (11/13/13) Marta Bakowska-MathewsTeam of the Week (12/3/13) Kristin GrubkaTeam of the Week (8/26/14) Team of the Week (9/26/14) Team of the Week (10/14/14) Marta Bakowska-MathewsTeam of the Week (9/15/14) Cheyna WilliamsTeam of the Week (9/30/14) Team of the Week (12/1/14) Carson PickettTeam of the Week (11/10/14) Imama FieldsTeam of the Week (12/1/14)

TOPDRAWERSOCCER.COM

Team of the Week (10/20/15)
Team of the Week (12/1/15)
Kaycie TillmanTeam of the Week (10/6/15)
Team of the Week (12/1/15)
Natalia KuikkaTeam of the Week (11/10/15)
Team of the Week (11/24/15) Michaela HahnTeam of the Week (12/1/15)
Michaela HahnTeam of the Week (12/1/15)
SOCCER BUZZ
INDIVIDUAL ACCOLADES
Selin Kuralay Player of the Year Finalist, 2005
Viola Odebrecht Player of the Year Finalist, 2005
Selin KuralayPlayer of the Year Finalist, 2006
Katrin SchmidtPlayer of the Year Finalist, 2006
Mami YamaguchiPlayer of the Year Finalist, 2007
Sanna Talonen
Amanda DaCostaFrayer of the Tear Finansi, 2008 Amanda DaCostaFreshman of the Year, 2007
Emma Breland Freshman of the Year Finalist, 2000
Katrin Schmidt Freshman of the Year Finalist, 2005
Sanna Talonen Freshman of the Year Finalist, 2007
Tiffany McCarty Freshman of the Year Finalist, 2008
Mark Krikorian Coach of the Year, 2005
Patrick Baker Runner-Up Coach of the Year, 2000
Patrick Baker Runner-Up Coach of the Year, 2003
ALL-AMERICANS
Emma BrelandThird Team, 2000
Cindy SchofieldHonorable Mention, 2001
Amber Tollefson
Cindy SchofieldThird Team, 2002
Leah GallegosFirst Team, 2003
Katie Beal Third Team, 2003
Kelly Rowland
Viola OdebrechtFirst Team, 2005 India TrotterSecond Team, 2005
Selin Kuralay
Selin KuralayFirst Team, 2006
Katrin SchmidtSecond Team, 2006
India Trotter Second Team, 2006
Mami YamaguchiFirst Team, 2007
Amanda DaCosta Second Team, 2007
Becky Edwards
Amanda DaCosta
Sarah Wagenfuhr
Sarah WagemuniSecond Team, 2000
FRESHMAN ALL-AMERICANS
Emma BrelandFirst Team, 2000
Katie BealFirst Team, 2001
Camie Bybee
India Trotter
Kelly Rowland Honorable Mention, 2003
Sarah WagenfuhrFirst Team, 2005
Katrin Schmidt Second Team, 2005
Mami YamaguchiHonorable Mention, 2005
Amanda DaCostaFirst Team, 2007
Sanna TalonenFirst Team, 2007
Marissa KazbourFourth Team, 2007
Erin McNulty
Tiffany McCartyFirst Team, 2008 Tori HusterThird Team, 2008
Torr riuster Tilliu Tealii, 2008
WEEKLY HONORS
Marte Vik Edvardsen Team of the Week (9/05/01)
Camie BybeeTeam of the Week (9/26/01)
Cindy SchofieldTeam of the Week (10/10/01)
Leah GallegosTeam of the Week (9/25/02)
Cindy SchofieldTeam of the Week (10/30/02)
Julia Schnugg Team of the Week (9/24/03) Leah Gallegos Team of the Week (10/15/03)
Dean Ganegos realif of the vicek (10/13/03)



JAMIA FIELDS WAS NAMED THE MOST OUTSTANDING PLAYER ON OFFENSE AT THE 2013 COLLEGE CUP.

Ali Mims	Team of the Week (11/7/06)
Becky Edwards	Team of the Week (10/1/07)
Katrin Schmidt	Team of the Week (10/8/07)
Mami Yamaguchi	Team of the Week (10/29/07)
Amanda DaCosta	Team of the Week (11/5/07)
Tiffany McCarty	Team of the Week (8/25/08)
	Team of the Week (10/13/08)
Sarah Wagenfuhr	Team of the Week (9/29/08)
Sanna Talonen	Team of the Week (10/27/08)

NCAA - COLLEGE CUP

NCAA - ELITE 89 AWARD

Kacy Scarpa......2014

REGIONAL HONORS

NSCAA SOUTH ALL-REGION

Melissa Juhl	Second Team, 1996
Emma Breland	Second Team, 2000
Sarah Crawford	Third Team, 2000
Rachael Watkin	Third Team, 2000
Cindy Schofield	Second Team, 2001
Amber Tollefson	Second Team, 2001
Cindy Schofield	Second Team, 2002



NSCAA SOUTHEAST ALL-REGION	
Leah Gallegos I	First Team 2003
Katie Beal Sec	and Team, 2003
Katte Deal Sec	Ond Team, 2005
Kristin Boyce T	nird Ieam, 2003
Joy McKeńzie T	
Kelly Rowland Sec	ond Team, 2004
Julia Schnugg T Joy McKenzie T India Trotter T	hird Team, 2004
Joy McKenzie T	hird Team, 2004
India Trotter T	hird Team, 2004
Viola Odebrecht	First Team, 2005
Selin KuralayI	
India TrotterI	First Team, 2005
Kelly RowlandSec	and Team, 2005
Kelly RowlandSec	ond Team, 2005
Sarah WagenfuhrSec	ond Team, 2005
Selin Kuralayl	First Team, 2006
Kelly RowlandI	
India Trotter	First Team, 2006
Katrin SchmidtSec	ond Team, 2006
Sarah WagenfuhrSec	ond Team, 2006
Mami YamaguchiI	First Team, 2007
Becky EdwardsI	First Team, 2007
Amanda DaCostaSec	and Tages 2007
Amanda DaCosta	
Becky Edwards	
Sanna TalonenI	First Team, 2008
Sarah WagenfuhrI	First Team, 2008
Tiffany McCartySec	ond Team, 2008
Becky Edwards	First Team, 2009
Tiffany McCartyI	
Amanda DaCostaSec	and Team, 2009
Toni Pressley Sec	and Team, 2000
10111 F16881ey	1: 1 T 2009
Jessica PriceT	
Amanda DaCosta	
Toni PressleyI	
Tori HusterT	hird Team, 2010
Tori Husterl	First Team, 2011
Ines Jaurena	First Team, 2011
Tiffany McCartyl	First Team, 2011
Dagny BrynjarsdottirI	First Team, 2012
Ines Jaurena	First Team, 2012
Kassey KallmanSec	and Team, 2012
Tiffany McCartySec	and Team 2012
Tiliany McCartysec	ond Team, 2012
Casey ShortSec	ond Team, 2012
Kelsey WysSec	ond Team, 2012
Dagny BrynjarsdottirI	First Team, 2013
Kristin GrubkaI	First Team, 2013
Kassey KallmanI	First Team, 2013
Megan CampbellSec	ond Team, 2013
Kelsey WysSec	ond Team, 2013
Dagny BrynjarsdottirI	First Team 2014
Kristin GrubkaI	First Team, 2014
Cheyna Williams	Sinct Team, 2014
Cresis Miller	First Team, 2014
Cassie MillerT	nira Team, 2014
Megan Connolly	irst Team, 2015
Cassie MillerSec	
Kirsten CrowleyT	hird Team, 2015
Michaela HahnT	hird Team, 2015
	•
INDIVIDUAL ACCOLADES	
Mark Krikorian SE Coach	of the Year 2005
Mick StathamSE Asst Coach	
Mark KrikorianSE Coach	or the rear, 2009
Mark KrikorianSE Coach	of the Year, 2012
Mark Krikorian SF Coach	of the Year 2014

INDIVIDUAL ACCO	<u>JLADES</u>
Mark Krikorian	SE Coach of the Year, 2005
Mick Statham	SE Asst Coach of the Year, 2005
Mark Krikorian	SE Coach of the Year, 2009
Mark Krikorian	SE Coach of the Year, 2012
Mark Krikorian	SE Coach of the Year, 2014
Mike Bristol	SE Asst Coach of the Year, 2014
Morinao Imaizumi	SE Asst Coach of the Year, 2015

ACADEMIC ALL-REGION	<u>1</u>
India Trotter	First Team, 2005
Katrin Schmidt	First Team, 2007
Kirsten van de Ven	First Team, 2007
Becky Edwards	First Team, 2008
Katrin Schmidt	Third Team, 2008
Becky Edwards	First Team, 2009
Marissa Kazbour	Honorable Mention, 2009
Casey Short	First Team, 2010
Janice Cayman	Second Team, 2010
Tori Huster	Second Team, 2010

Ella Stephan Tori Huster Ella Stephan Janice Cayman Tiana Brockway Kassey Kallman Casey Short Tiana Brockway	First Team, 2011 Second Team, 2011 Second Team, 2011 Third Team, 2011 First Team, 2012 First Team, 2012 Third Team, 2012
Casey Short Tiana Brockway Kassey Kallman Dagny Brynjarsdottir Michaela Hahn	First Team, 2012Third Team, 2012First Team, 2013First Team, 2014Third Team, 2014
Isabella Schmid	Third Team, 2014

SOCCER BUZZ SOUTHEAST ALL-REGION

INDIVIDUAL ACC	COLADES
Patrick Baker	Coach of the Year, 2000
Emma Breland	Freshman of the Year, 2000
Patrick Baker R	tunner-Up Coach of the Year, 2003
Mark Krikorian	Coach of the Year, 2005
Mami Yamaguchi	Player of the Year, 2007
Amanda DaCosta	Freshman of the Year, 2007
Tiffany McCarty	Freshman of the Year, 2008
• •	

SOUTHEAST ALL-REGION
Emma Breland First-Team, 2000
Sarah Crawford Second Team, 2000
Marte Vik Edvardsen Second Team, 2000
Rachael Watkin Second Team, 2000
Cindy Schofield First Team, 2001
Amber Tollefson First Team, 2001
Katie Beal Third Team, 2001 Kristin Boyce Third Team, 2001
Kristin Boyce Third Team, 2001
Cindy Schofield First Team, 2002
Kristin Boyce
Amber Tollefson Third Team, 2002
Leah Gallegos First Team, 2003
Katie Beal First Team, 2003
Joy McKenzie Second Team, 2003
India Trotter Second Team, 2003
Kelly Rowland First Team, 2004
Joy McKenzie Second Team, 2004
India Trotter Second Team, 2004
Julia Schnugg Second Team, 2004
Sara Wagenfuhr Second Team, 2005
Kelly Rowland Third Team, 2005
Katrin Schmidt Third Team, 2005
Selin KuralayFirst Team, 2006
Katrin SchmidtFirst Team, 2006
India TrotterFirst Team, 2006
Ali MimsSecond Team, 2006
Kelly Rowland Second Team, 2006
Mami YamaguchiThird Team, 2006
Mami YamaguchiFirst Team, 2007
Amanda DaCostaFirst Team, 2007
Becky EdwardsFirst Team, 2007
Katrin SchmidtSecond Team, 2007
Sanna TalonenSecond Team, 2007
Amanda DaCostaFirst Team, 2008
Becky EdwardsFirst Team, 2008
Sanna TalonenFirst Team, 2008
Sarah WagenfuhrFirst Team, 2008

ALL EDECLIMANT	
<u>ALL-FRESHMAN</u>	
Danielle Foard	All-Freshman Team, 1997
Emma Breland	All-Freshman Team, 2000
Katie Beal	All-Freshman Team, 2001
Camie Bybee	All-Freshman Team, 2001
Leah Gallegos	All-Freshman Team, 2002
Kelly Rowland	All-Freshman Team, 2003
India Trotter	
Julia Schnugg	All-Freshman Team, 2003
Becky Edwards	All-Freshman Team, 2006
Amanda DaCosta	All-Freshman Team, 2007
Sanna Talonen	All-Freshman Team, 2007
Marissa Kazbour	All-Freshman Team, 2007
Erin McNulty	All-Freshman Team, 2007
Tori Huster	All-Freshman Team, 2008
Tiffany McCarty	

Casey Short	All-Freshman Team, 2008
Ella Stephan	All-Freshman Team, 2008

CoSIDA/CAPITAL ONE ACADEMIC ALL-DISTRICT

ACADEMIC ALL-DISTRICT	
India Trotter	First Team, 2005
Kelly Rowland	Third Team, 2005
Holly Peltzer	Third Team, 2005
Katrin Schmidt	Third Team, 2006
Mami Yamaguchi	Third Team, 2006
Becky Edwards	First Team, 2007
Katrin Schmidt	Second Team, 2007
Kirsten van de Ven	Second Team, 2007
Becky Edwards	Second Team, 2008
Sanna Talonen	
Marissa Kazbour	Third Team, 2008
Katrin Schmidt	Third Team, 2008
Lauren Switzer	Third Team, 2008
Becky Edwards	
Tori Huster	Second Team, 2009
Marissa Kazbour	Third Team, 2009
Erin McNulty	Third Team, 2009
Tori Huster	
Tori Huster	First Team, 2011
Kassey Kallman	
Janice Cayman	Second Team, 2011
Kassey Kallman	First Team, 2012
Casey Short	First Team, 2012
Kassey Kallman	First Team, 2013
Dagny Brynjarsdottir	First Team, 2014
Kirsten Crowley	FirstTeam, 2015
Michaela Hahn	First Team, 2015
Emma Koivisto	First Team, 2015
Isabella Schmid	
Cheyna Williams	First Team, 2015

SOCCERFLA.COM

India Trotter .. Florida Player of the Year - 2005, 2006

WEEKLY HONORS

Tiffany McCarty.....Player of the Week (8/31/08)



TIFFANY MCCARTY IS ONE OF JUST SIX PLAYERS IN ACC HISTORY TO EARN BOTH PLAYER & FRESHMAN OF THE YEAR ACCOLADES.



COLLEGE SPORTS TELEVISION Leah Gallegos Second Team All-American, 2003
SOCCER TIMES ALL-AMERICANS Leah Gallegos
Katie BealHonorable Mention, 2003 India TrotterHonorable Mention, 2003
ACC HONORS
ACC OFFENSIVE PLAYER OF THE YEAR
Mami Yamaguchi 2007 Tiffany McCarty 2009 Dagny Brynjarsdottir 2014
ACC DEFENSIVE PLAYER OF THE YEAR
Kassey Kallman 2013 Kristin Grubka 2014
ACC FRESHMAN OF THE YEAR
Tiffany McCarty2008
Megan Connolly
ACC COACH OF THE YEAR Mark Krikorian2005, 2009, 2012, 2014
ACC TOURNAMENT MVP
Kelsey Wys 2011 Kassey Kallman 2013
Dagny Brynjarsdottir
Natalia Kuikka
ACC SCHOLAR-ATHLETE OF THE YEAR
Tori Huster 2011 Kassey Kallman 2013
Dagny Brynjarsdottir 2014
ALL-ACC
Melissa Juhl, Second1996
Emma Breland, First
Cindy Schofield, First
Cindy Schofield, First2001Amber Tollefson, Second2001Cindy Schofield, First2002
Cindy Schofield, First 2001 Amber Tollefson, Second 2001 Cindy Schofield, First 2002 Kristin Boyce, First 2003 Leah Gallegos, First 2003
Cindy Schofield, First 2001 Amber Tollefson, Second 2001 Cindy Schofield, First 2002 Kristin Boyce, First 2003 Leah Gallegos, First 2003 Joy McKenzie, First 2004
Cindy Schofield, First 2001 Amber Tollefson, Second 2001 Cindy Schofield, First 2002 Kristin Boyce, First 2003 Leah Gallegos, First 2003 Joy McKenzie, First 2004 India Trotter, First 2004 Kelly Rowland, Second 2004
Cindy Schofield, First 2001 Amber Tollefson, Second 2001 Cindy Schofield, First 2002 Kristin Boyce, First 2003 Leah Gallegos, First 2003 Joy McKenzie, First 2004 India Trotter, First 2004 Kelly Rowland, Second 2004 Julia Schnugg, Second 2004
Cindy Schofield, First 2001 Amber Tollefson, Second 2001 Cindy Schofield, First 2002 Kristin Boyce, First 2003 Leah Gallegos, First 2003 Joy McKenzie, First 2004 India Trotter, First 2004 Kelly Rowland, Second 2004 Julia Schnugg, Second 2004 Selin Kuralay, First 2005 Viola Odebrecht, First 2005
Cindy Schofield, First. 2001 Amber Tollefson, Second 2001 Cindy Schofield, First. 2002 Kristin Boyce, First. 2003 Leah Gallegos, First. 2003 Joy McKenzie, First. 2004 India Trotter, First. 2004 Kelly Rowland, Second. 2004 Julia Schnugg, Second. 2004 Selin Kuralay, First. 2005
Cindy Schofield, First 2001 Amber Tollefson, Second 2001 Cindy Schofield, First 2002 Kristin Boyce, First 2003 Leah Gallegos, First 2003 Joy McKenzie, First 2004 India Trotter, First 2004 Kelly Rowland, Second 2004 Julia Schnugg, Second 2004 Selin Kuralay, First 2005 Viola Odebrecht, First 2005 India Trotter, First 2005 Selin Kuralay, First 2006 Katrin Schmidt, First 2006
Cindy Schofield, First 2001 Amber Tollefson, Second 2001 Cindy Schofield, First 2002 Kristin Boyce, First 2003 Leah Gallegos, First 2003 Joy McKenzie, First 2004 India Trotter, First 2004 Kelly Rowland, Second 2004 Julia Schnugg, Second 2004 Selin Kuralay, First 2005 Viola Odebrecht, First 2005 India Trotter, First 2006 Katrin Schmidt, First 2006 Katrin Schmidt, First 2006 Kelly Rowland, Second 2006
Cindy Schofield, First 2001 Amber Tollefson, Second 2001 Cindy Schofield, First 2002 Kristin Boyce, First 2003 Leah Gallegos, First 2003 Joy McKenzie, First 2004 India Trotter, First 2004 Kelly Rowland, Second 2004 Julia Schnugg, Second 2004 Selin Kuralay, First 2005 India Trotter, First 2005 Selin Kuralay, First 2006 Katrin Schmidt, First 2006 Katrin Schmidt, First 2006 India Trotter, First 2006 Kelly Rowland, Second 2006 Mami Yamaguchi, First 2007
Cindy Schofield, First 2001 Amber Tollefson, Second 2001 Cindy Schofield, First 2002 Kristin Boyce, First 2003 Leah Gallegos, First 2003 Joy McKenzie, First 2004 India Trotter, First 2004 Kelly Rowland, Second 2004 Selin Kuralay, First 2005 Viola Odebrecht, First 2005 Selin Kuralay, First 2005 Selin Kuralay, First 2006 Katrin Schmidt, First 2006 Katrin Schmidt, First 2006 Kelly Rowland, Second 2006 Mami Yamaguchi, First 2007 Amanda DaCosta, Second 2007 Amanda DaCosta, First 2008
Cindy Schofield, First 2001 Amber Tollefson, Second 2001 Cindy Schofield, First 2002 Kristin Boyce, First 2003 Leah Gallegos, First 2003 Joy McKenzie, First 2004 India Trotter, First 2004 Kelly Rowland, Second 2004 Julia Schnugg, Second 2004 Selin Kuralay, First 2005 Viola Odebrecht, First 2005 India Trotter, First 2005 Selin Kuralay, First 2006 Katrin Schmidt, First 2006 Katrin Schmidt, First 2006 Kelly Rowland, Second 2006 Kelly Rowland, Second 2006 Mami Yamaguchi, First 2007 Amanda DaCosta, Second 2007 Amanda DaCosta, First 2008 Sanna Talonen, First 2008
Cindy Schofield, First 2001 Amber Tollefson, Second 2001 Cindy Schofield, First 2002 Kristin Boyce, First 2003 Leah Gallegos, First 2003 Joy McKenzie, First 2004 India Trotter, First 2004 Kelly Rowland, Second 2004 Julia Schnugg, Second 2004 Selin Kuralay, First 2005 India Trotter, First 2005 Selin Kuralay, First 2005 Selin Kuralay, First 2006 Katrin Schmidt, First 2006 Katrin Schmidt, First 2006 Kelly Rowland, Second 2006 Mami Yamaguchi, First 2007 Amanda DaCosta, Second 2007 Amanda DaCosta, First 2008 Sanah Talonen, First 2008 Sarah Wagenfuhr, First 2008 Becky Edwards, Second 2008
Cindy Schofield, First 2001 Amber Tollefson, Second 2001 Cindy Schofield, First 2002 Kristin Boyce, First 2003 Leah Gallegos, First 2004 Joy McKenzie, First 2004 India Trotter, First 2004 Kelly Rowland, Second 2004 Selin Kuralay, First 2005 Viola Odebrecht, First 2005 India Trotter, First 2005 Selin Kuralay, First 2006 Katrin Schmidt, First 2006 Katrin Schmidt, First 2006 India Trotter, First 2006 Mami Yamaguchi, First 2007 Amanda DaCosta, Second 2007 Amanda DaCosta, First 2008 Sanah Wagenfuhr, First 2008 Becky Edwards, Second 2008 Becky Edwards, First 2009
Cindy Schofield, First 2001 Amber Tollefson, Second 2001 Cindy Schofield, First 2002 Kristin Boyce, First 2003 Leah Gallegos, First 2003 Joy McKenzie, First 2004 India Trotter, First 2004 Kelly Rowland, Second 2004 Julia Schnugg, Second 2004 Selin Kuralay, First 2005 Viola Odebrecht, First 2005 India Trotter, First 2005 Selin Kuralay, First 2006 Katrin Schmidt, First 2006 Katrin Schmidt, First 2006 Kelly Rowland, Second 2006 Kelly Rowland, Second 2006 Mami Yamaguchi, First 2007 Amanda DaCosta, First 2008 Sarah Wagenfuhr, First 2008 Sarah Wagenfuhr, First 2008 Becky Edwards, First 2009 Amanda DaCosta, Second 2008 Becky Edwards, First 2009 Amanda DaCosta, Second 2009
Cindy Schofield, First 2001 Amber Tollefson, Second 2001 Cindy Schofield, First 2002 Kristin Boyce, First 2003 Leah Gallegos, First 2003 Joy McKenzie, First 2004 India Trotter, First 2004 Kelly Rowland, Second 2004 Julia Schnugg, Second 2004 Selin Kuralay, First 2005 Viola Odebrecht, First 2005 India Trotter, First 2005 Selin Kuralay, First 2006 Katrin Schmidt, First 2006 Katrin Schmidt, First 2006 India Trotter, First 2006 Kelly Rowland, Second 2006 Mami Yamaguchi, First 2007 Amanda DaCosta, Second 2007 Amanda DaCosta, First 2008 Sarah Wagenfuhr, First 2008 Sarah Wagenfuhr, First 2008 Becky Edwards, Second 2008 Becky Edwards, First 2009 Tiffany McCarty, First 2009 Toni Pressley, Second
Cindy Schofield, First 2001 Amber Tollefson, Second 2001 Cindy Schofield, First 2002 Kristin Boyce, First 2003 Leah Gallegos, First 2004 Joy McKenzie, First 2004 India Trotter, First 2004 Kelly Rowland, Second 2004 Selin Kuralay, First 2005 Viola Odebrecht, First 2005 India Trotter, First 2005 Selin Kuralay, First 2006 Katrin Schmidt, First 2006 Katrin Schmidt, First 2006 Kelly Rowland, Second 2006 Mami Yamaguchi, First 2006 Mami Yamaguchi, First 2007 Amanda DaCosta, Second 2007 Amanda DaCosta, First 2008 Sarah Wagenfuhr, First 2008 Sarah Wagenfuhr, First 2008 Becky Edwards, First 2009 Tiffany McCarty, First 2009 Toni Pressley, Second 2009 Toni Pressley, Second 2009 Toni Pressley, First
Cindy Schofield, First 2001 Amber Tollefson, Second 2001 Cindy Schofield, First 2002 Kristin Boyce, First 2003 Leah Gallegos, First 2003 Joy McKenzie, First 2004 India Trotter, First 2004 Kelly Rowland, Second 2004 Selin Kuralay, First 2005 Viola Odebrecht, First 2005 India Trotter, First 2005 Selin Kuralay, First 2006 Katrin Schmidt, First 2006 Katrin Schmidt, First 2006 Kelly Rowland, Second 2006 Kelly Rowland, Second 2006 Mami Yamaguchi, First 2007 Amanda DaCosta, Second 2007 Amanda DaCosta, First 2008 Sarah Wagenfuhr, First 2008 Becky Edwards, Second 2008 Becky Edwards, First 2009 Tiffany McCarty, First 2009 Amanda DaCosta, Second 2009 Toni Pressley, Second 2009 Jessica Price, Second </td
Cindy Schofield, First 2001 Amber Tollefson, Second 2001 Cindy Schofield, First 2002 Kristin Boyce, First 2003 Leah Gallegos, First 2003 Joy McKenzie, First 2004 India Trotter, First 2004 Kelly Rowland, Second 2004 Julia Schnugg, Second 2004 Selin Kuralay, First 2005 Viola Odebrecht, First 2005 India Trotter, First 2005 Selin Kuralay, First 2006 Katrin Schmidt, First 2006 Katrin Schmidt, First 2006 Katrin Schmidt, First 2006 Kelly Rowland, Second 2006 Mami Yamaguchi, First 2007 Amanda DaCosta, Second 2007 Amanda DaCosta, First 2008 Sarah Wagenfuhr, First 2008 Becky Edwards, Second 2008 Becky Edwards, First 2009 Tiffany McCarty, First 2009 Toni Pressley, Second 2009 Toni Pressley, Second
Cindy Schofield, First 2001 Amber Tollefson, Second 2001 Cindy Schofield, First 2002 Kristin Boyce, First 2003 Leah Gallegos, First 2003 Joy McKenzie, First 2004 India Trotter, First 2004 Kelly Rowland, Second 2004 Selin Kuralay, First 2005 Viola Odebrecht, First 2005 India Trotter, First 2005 Selin Kuralay, First 2006 Katrin Schmidt, First 2006 Katrin Schmidt, First 2006 Kally Rowland, Second 2006 Mami Yamaguchi, First 2007 Amanda DaCosta, Second 2007 Amanda DaCosta, First 2008 Sarah Wagenfuhr, First 2008 Sarah Wagenfuhr, First 2008 Becky Edwards, Second 2008 Becky Edwards, First 2009 Toni Pressley, Second 2009 Toni Pressley, Fecond 2009 Toni Pressley, First 2010 Amanda DaCosta, First
Cindy Schofield, First 2001 Amber Tollefson, Second 2001 Cindy Schofield, First 2002 Kristin Boyce, First 2003 Leah Gallegos, First 2003 Joy McKenzie, First 2004 India Trotter, First 2004 Kelly Rowland, Second 2004 Kelly Rowland, Second 2004 Julia Schnugg, Second 2004 Selin Kuralay, First 2005 India Trotter, First 2005 Selin Kuralay, First 2005 Selin Kuralay, First 2006 Katrin Schmidt, First 2006 Katrin Schmidt, First 2006 Kelly Rowland, Second 2006 Mami Yamaguchi, First 2007 Amanda DaCosta, Second 2007 Amanda DaCosta, First 2008 Sarah Wagenfuhr, First 2008 Becky Edwards, Second 2008 Becky Edwards, First 2009 Tiffany McCarty, First 2009 Toni Pressley, Second 2009 Toni Pressley, First
Cindy Schofield, First 2001 Amber Tollefson, Second 2001 Cindy Schofield, First 2002 Kristin Boyce, First 2003 Leah Gallegos, First 2003 Joy McKenzie, First 2004 India Trotter, First 2004 Kelly Rowland, Second 2004 Selin Kuralay, First 2005 Viola Odebrecht, First 2005 India Trotter, First 2005 Selin Kuralay, First 2006 Katrin Schmidt, First 2006 Katrin Schmidt, First 2006 Kally Rowland, Second 2006 Mami Yamaguchi, First 2007 Amanda DaCosta, Second 2007 Amanda DaCosta, First 2008 Sarah Wagenfuhr, First 2008 Sarah Wagenfuhr, First 2008 Becky Edwards, Second 2008 Becky Edwards, First 2009 Toni Pressley, Second 2009 Toni Pressley, Fecond 2009 Toni Pressley, First 2010 Amanda DaCosta, First

nes Jaurena, First	.20	12
Kassey Kallman, First	.20	12
Kelsev Wys, First	.20	12
Dagny Brynjarsdottir, Second	.20	12
Гiffany McCarty, Second	.20	12
Casey Short, Second	.20	12
Dagny Brynjarsdottir, First	.20	13
Kassey Kallman, First	.20	13
Megan Campbell, Second Kristin Grubka, Second	20	13
Kelsey Wys, Second	. 20 20	13
Dagny Brynjarsdottir, First	20	14
Kristin Grubka, First	. 20	14
amia Fields, Second	.20	14
Cassie Miller, Second	.20	14
sabella Schmid, Third	.20	14
Berglind Thorvaldsdottir, Third	.20	14
Megan Connolly, First	.20	15
Cheyna Williams, First	.20	15
Kirsten Crowley, Second	.20	15
Megan Campbell, Second	.20	15
Cassie Miller, Second Emma Koivisro, Third	. 20	15
Carson Pickett, Third	20	15
Michaela Hahn, Third	. 20 20	15
viiciiaeia riaiiii, riiiru	. 20	13
ALL-ACC FRESHMAN TEAM		
Emma Breland	.20	00
Katie Beal	.20	01
Camie Bybee	.20	01
ez Ratliff	.20	01
Leah Gallegos	.20	02
ulia Schnugg	.20	03
India Trotter		
Libby Gianeskis		
Sara Wagenfuhr Katrin Schmidt	.20	05
Mami Yamaguchi	. 20 20	05 05
Becky Edwards	20 20	03 06
Amanda DaCosta	20	07
Tori Huster		
Гiffany McCarty	.20	08
Casey Short	.20	08
nes Jaurena		
Kassey Kallman	.20	10
Dagny Brynjarsdottir	.20	11
amia Fields	.20	11
Carson Pickettsabella Schmid	. 20	12
Nickolette Driesse		
Emma Koivisto		
Megan Connolly	20	15
Kaycie Tillman	.20	15
Natalia Kuikka		
ACC ALL-TOURNAMENT TEAM		
Sarah Crawford		
Rachael Watkin	.20	00
Katie Beal	.20	01
Heather Dyche	.20	01
Amber Tollefson		
Katie Bealoy McKenzie		
Kelly Rowland	.20 20	03 03
Leah Gallegos	20	03
Holly Peltzer	.20	05
Ali Mims		
Kelly Rowland	.20	06
ndia Trotter	.20	06
Mami Yamaguchi	.20	06
Amanda DaCosta	.20	07
Katrin Schmidt	.20	07
Lauren Switzer		
Mami Yamaguchi		
Amanda DaCosta		
Becky Edwards Fiffany McCarty		
essica Price		
essica Price		IJΨ

anice Cavman	2011
	2011
	2011
	2011
	2011
	2012
	2012
	2013
	2013
	2013
	2013
	2013
	2014
	2014
	2014
Carson Pickett	2014
Chevna Williams	2014
	2015
Megan Connolly	2015
	2015
Kirsten Crowley	2015
,	
ACC STATISTICAL LE	ADERS
Cindy Schofield	17 Goals, 2001
	7 GWG, 2003
	66 points, 2007
Mami Yamaguchi	2.44 points pergame, 2007
	24 goals, 2007

Mami Yamaguchi 66 points, 2007 Mami Yamaguchi 2.44 points pergame, 2007 Mami Yamaguchi 0.89 goals per game, 2007 Mami Yamaguchi 18 assists, 2007 Mami Yamaguchi 0.67 assists per game, 2007 Sanna Talonen 6 GWG, 2007 Jessica Price 42 points, 2009 Jessica Price 1.68 points per game, 2009 Tiffany McCarty 17 goals, 2009 Jessica Price 8 GWG, 2009 Kelsey Wys 91 saves, 2010 Kelsey Wys 12 shutouts, 2010 Kelsey Wys 843 save percentage, 2010 Kelsey Wys 830 save percentage, 2012 Kelsey Wys 10 shutouts, 2012 Kelsey Wys 10 shutouts, 2012 Kelsey Wys 15 shutouts, 2013 Kelsey Wys 15 shutouts, 2013 Kelsey Wys 0.54 shutouts per game, 2013 Kelsey Wys 0.54 shutouts per game, 2013

ACC PLAYER OF THE WEEK Oct. 21, 1996 Melissa Juhl Oct. 19, 1998 Jill Ford Sept. 24, 2001 Amber Tollefson Oct. 8, 2001 Cindy Schofield Nov. 5, 2001 Cindy Schofield Sept. 23, 2002 Leah Gallegos Oct. 14, 2003 Leah Gallegos Sept. 20, 2004 Julia Schnugg Oct. 11, 2004 Joy McKenzie Sept. 12, 2005 Selin Kuralay Sept. 19, 2005 Holly Peltzer Oct. 31, 2005 Selin Kuralay Aug. 28, 2006 Mami Yamaguchi Oct. 21, 2008 Sanna Talonen Nov. 4, 2008 Sanna Talonen Sept. 8, 2009 Jessica Price Sept. 29, 2009 Toni Pressley Sept. 29, 2009 Tiffany McCarty Oct. 20, 2009 Tiffany McCarty



2011, '13, '14, '15 ACC CHAMPIONS • 2009, '12, '14 ACC REGULAR SEASON CHAMPIONS

HONORS & AWARDS

Sept. 18, 2012
By Year:
2005
2006
2007
2009
2010
2011
20127
20135
2014
20159
By Name: Becky Edwards (4)
N G 1 11 (a)
Megan Campbell (3)
Tori Huster (3)
Jessica Price (3)
)costea 111cc (5)
Tiana Brockway (2)
Dagny Brynjarsdottir (2)
Janice Cayman (2)
Jamia Fields (2)
Kristin Grubka (2)
Ines Jaurena (2)
Tiffany McCarty (2)
Erin McNulty (2)
Carson Pickett (2)
Isabella Schmid (2)
Casey Short (2)
Sanna Talonen (2)
Kirsten van de Ven (2)
Cheyna Williams (2)
2010, 2011
Kirsten Crowley (1)2015
Amanda DaCosta (1)
Nickolette Driesse (1)2013
Michaela Hahn (1)
Natalia Kuikka (1)
Ali Mims (1)
Kelly Rowland (1)
Ella Stephan (1)
Ella Stephan (1)

ACC ACADEMIC HONOR ROLL	
Six-Time Honoree	
lessica Price2007, 2008, 2009, 2010,	2011, 2012
Five-Time Honoree	
Casey Short	2011, 2012
Four-Time Honoree	
Dagny Brynjarsdottir2011, 2012,	2013 2014
Kirsten Crowley2012, 2013,	2013, 2014
Kimmy Diaz2006, 2007,	2008, 2009
Heather Dyche1998, 1999,	
Jenny Garcia1999, 2000,	2001, 2002
Michaela Hahn2012, 2013,	
Ashley Halter1997, 1998,	
Tori Huster2008, 2009,	
Janine Lavoie	
Erin McNulty2007, 2008,	2009, 2010
April Murphy1997, 1998, Isabella Schmid2012, 2013,	2014 2015
Katrin Schmidt2005, 2006,	2007, 2008
Ella Stephan2008, 2009,	2010, 2011
	,
<u> Three-Time Honoree</u>	
Marta Bakowska-Mathews2012,	
Kristin Boyce2001,	2002, 2003
Tiana Brockway2010,	
Jessica Driscoll	
Becky Edwards2006, Kristin Grubka2012,	2007, 2006
Ines Jaurena2009,	
Marissa Kazbour2007,	2008, 2009
Lauren Lynch	1996, 1998
Гiffany McCarty2008,	2009, 2012
Carson Pickett2013,	2014, 2015
fez Ratliff2001,	
Amber Tollefson2001,	
Janna Walkup1995,	
Rachael Watkin1997,	1998, 2000
Two-Time Honoree	
<u>I'wo-Time Honoree</u> Katie Beal	2001, 2003
Katie Beal	2001, 2003 2002, 2003
Two-Time Honoree Katie Beallessica Belllordan Bryantlordan Bryantlordan	2002, 2003 2004, 2005
Katie Beal	2002, 2003 2004, 2005 2013, 2015
Katie Beal lessica Bell Iordan Bryant Megan Campbell CC Cobb	2002, 2003 2004, 2005 2013, 2015 2010, 2011
Katie Beal	2002, 2003 2004, 2005 2013, 2015 2010, 2011 1999, 2000
Katie Beal	2002, 2003 2004, 2005 2013, 2015 2010, 2011 1999, 2000 1999, 2000
Katie Beal	2002, 2003 2004, 2005 2013, 2015 2010, 2011 1999, 2000 1999, 2000 1999, 2001
Katie Beal	2002, 2003 2004, 2005 2013, 2015 2010, 2011 1999, 2000 1999, 2000 1999, 2001 2011, 2012
Katie Beal lessica Bell lordan Bryant Megan Campbell CC Cobb Sarah Crawford Sarah Deacon Maren Vik Edvardsen Igmia Fields Tori George	2002, 2003 2004, 2005 2013, 2015 2010, 2011 1999, 2000 1999, 2000 1999, 2001 2011, 2012 2000, 2001
Katie Beal	2002, 2003 2004, 2005 2013, 2015 2010, 2011 1999, 2000 1999, 2000 1999, 2001 2011, 2012 2000, 2001 2004, 2005
Katie Beal lessica Bell lordan Bryant Megan Campbell CC Cobb Sarah Crawford Sarah Deacon Maren Vik Edvardsen Igmia Fields Tori George	2002, 2003 2004, 2005 2013, 2015 2010, 2011 1999, 2000 1999, 2001 2011, 2012 2000, 2001 2004, 2005 2014, 2015
Katie Beal	2002, 2003 2004, 2005 2013, 2015 2010, 2011 1999, 2000 1999, 2001 2011, 2012 2000, 2001 2004, 2005 2014, 2015 1998, 1999 2014, 2015
Katie Beal lessica Bell lordan Bryant Megan Campbell CC Cobb Sarah Crawford Sarah Deacon Maren Vik Edvardsen Iamia Fields Iori George Libby Gianeskis Haylie Grant Iamie Gurtov Ari Hudson Meredith Jones	2002, 2003 2004, 2005 2013, 2015 2010, 2011 1999, 2000 1999, 2001 2011, 2012 2000, 2001 2004, 2005 2014, 2015 1998, 1999 2014, 2015 1998, 1999 2014, 2015
Katie Beal lessica Bell lordan Bryant Megan Campbell CC Cobb Sarah Crawford Sarah Deacon Maren Vik Edvardsen lamia Fields Tori George Libby Gianeskis Haylie Grant lamie Gurtov Ari Hudson Meredith Jones Kassey Kallman	2002, 2003 2004, 2005 2013, 2015 2010, 2011 1999, 2000 1999, 2001 2011, 2012 2000, 2001 2004, 2005 2014, 2015 1998, 1999 2014, 2015 1999, 2000 2010, 2010
Katie Beal lessica Bell lordan Bryant Megan Campbell CC Cobb Sarah Crawford Sarah Deacon Maren Vik Edvardsen lamia Fields Tori George Libby Gianeskis Haylie Grant lamie Gurtov Ari Hudson Meredith Jones Kassey Kallman Emma Koivisto	2002, 2003 2004, 2005 2013, 2015 2010, 2011 1999, 2000 1999, 2000 1999, 2001 2011, 2012 2000, 2001 2004, 2005 2014, 2015 1998, 1999 2014, 2015 1999, 2000 2010, 2012 2014, 2015
Katie Beal lessica Bell Jordan Bryant Megan Campbell CC Cobb Sarah Crawford Sarah Deacon Maren Vik Edvardsen Jamia Fields Tori George Libby Gianeskis Haylie Grant Jamie Gurtov Ari Hudson Meredith Jones Kassey Kallman Emma Koivisto Rachel Lim	2002, 2003 2004, 2005 2013, 2015 2010, 2011 1999, 2000 1999, 2001 2011, 2012 2000, 2001 2014, 2015 1998, 1999 2014, 2015 1999, 2000 2010, 2012 2010, 2012 2010, 2012
Katie Beal	2002, 2003 2004, 2005 2013, 2015 2010, 2011 1999, 2000 1999, 2001 2011, 2012 2000, 2001 2014, 2015 1998, 1999 2014, 2015 1999, 2000 2010, 2012 2014, 2015 1999, 2000 2010, 2012 2014, 2015
Katie Beal lessica Bell lordan Bryant Megan Campbell CC Cobb Sarah Crawford Sarah Deacon Maren Vik Edvardsen Iamia Fields Iori George Libby Gianeskis Haylie Grant Iamie Gurtov Ari Hudson Meredith Jones Kassey Kallman Emma Koivisto Rachel Lim Katie Lunn Margo McAuley	2002, 2003 2004, 2005 2013, 2015 2010, 2011 1999, 2000 1999, 2001 2011, 2012 2000, 2001 2004, 2005 2014, 2015 1998, 1999 2014, 2015 1999, 2000 2010, 2012 2014, 2015 2014, 2015 1999, 2000 2010, 2012 2014, 2015 2007, 2009 1996, 1997 2007, 2008
Katie Beal lessica Bell lordan Bryant Megan Campbell CC Cobb Sarah Crawford Sarah Deacon Maren Vik Edvardsen Iamia Fields Iori George Libby Gianeskis Haylie Grant Iamie Gurtov Ari Hudson Meredith Jones Kassey Kallman Emma Koivisto Rachel Lim Katie Lunn Margo McAuley Rachel McDowell	2002, 2003 2004, 2005 2013, 2015 2010, 2011 1999, 2000 1999, 2001 2001, 2001 2004, 2005 2014, 2015 1998, 1999 2014, 2015 1999, 2000 2010, 2012 2014, 2015 2007, 2009 1996, 1997 2007, 2008 2003, 2004
Katie Beal lessica Bell lordan Bryant Megan Campbell CC Cobb Sarah Crawford Sarah Deacon Maren Vik Edvardsen Iamia Fields Tori George Libby Gianeskis Haylie Grant Iamie Gurtov Ari Hudson Meredith Jones Kassey Kallman Emma Koivisto Rachel Lim Katie Lunn Margo McAuley Rachel McDowell Ali Mims	2002, 2003 2004, 2005 2013, 2015 2010, 2011 1999, 2000 1999, 2001 2011, 2012 2000, 2001 2004, 2005 2014, 2015 1998, 1999 2014, 2015 1999, 2000 2010, 2012 2014, 2015 2007, 2009 1996, 1997 2007, 2008 2003, 2004 2001, 2004
Katie Beal Jessica Bell Jordan Bryant Megan Campbell CC Cobb Sarah Crawford Sarah Deacon Maren Vik Edvardsen Jamia Fields Jori George Libby Gianeskis Haylie Grant Jamie Gurtov Ari Hudson Meredith Jones Kassey Kallman Emma Koivisto Rachel Lim Katie Lunn Margo McAuley Rachel McDowell Ali Mims L'Ifani Mullen Molly Nye	2002, 2003 2004, 2005 2013, 2015 2010, 2011 1999, 2000 1999, 2001 2011, 2012 2000, 2001 2014, 2015 1998, 1999 2014, 2015 1999, 2000 2010, 2012 2014, 2015 2014, 2015 2014, 2015 2014, 2015 2014, 2015 2017, 2009 1996, 1997 2007, 2008 2003, 2004 2001, 2004 2001, 2004 2009, 2010 1996, 1998
Katie Beal lessica Bell lordan Bryant Megan Campbell CC Cobb Sarah Crawford Sarah Deacon Maren Vik Edvardsen Iamia Fields Iori George Libby Gianeskis Haylie Grant Iamie Gurtov Ari Hudson Meredith Jones Kassey Kallman Emma Koivisto Rachel Lim Margo McAuley Rachel McDowell Ali Mims I'fiani Mullen Molly Nye Christy Peacock	2002, 2003 2004, 2005 2013, 2015 2010, 2011 1999, 2000 1999, 2001 2011, 2012 2000, 2001 2014, 2015 1998, 1999 2014, 2015 1999, 2000 2010, 2012 2014, 2015 2014, 2015 2014, 2015 2014, 2015 2014, 2015 2014, 2015 2014, 2015 2017, 2009 1996, 1997 2007, 2008 2003, 2004 2001, 2001 2009, 2010 1996, 1998 1999, 2001
Katie Beal lessica Bell lordan Bryant Megan Campbell CC Cobb Sarah Crawford Sarah Deacon Maren Vik Edvardsen Igamia Fields Iori George Libby Gianeskis Haylie Grant Jamie Gurtov Ari Hudson Meredith Jones Kassey Kallman Emma Koivisto Rachel Lim Katie Lunn Margo McAuley Rachel McDowell Ali Mims I'fani Mullen Molly Nye Christy Peacock Holly Peltzer	2002, 2003 2004, 2005 2013, 2015 2010, 2011 1999, 2000 1999, 2001 2001, 2001 2004, 2005 2014, 2015 1998, 1999 2014, 2015 1998, 1999 2014, 2015 2014, 2015 2007, 2009 1996, 1997 2007, 2008 2003, 2004 2009, 2010 2019, 2010 2019, 2010 2019, 2010 2019, 2010 2019, 2010 2019, 2010 2019, 2010 2019, 2010 2001, 2004 2009, 2010 2004, 2007
Katie Beal lessica Bell lordan Bryant Megan Campbell CC Cobb Sarah Crawford Sarah Deacon Maren Vik Edvardsen Iamia Fields Iori George Libby Gianeskis Haylie Grant Iamie Gurtov Ari Hudson Meredith Jones Kassey Kallman Emma Koivisto Rachel Lim Katie Lunn Margo McAuley Rachel McDowell Ali Mims I'ifani Mullen Molly Nye Christy Peacock Holly Peltzer Erin Preston	2002, 2003 2004, 2005 2013, 2015 2010, 2011 1999, 2000 1999, 2001 2001, 2001 2004, 2005 2014, 2015 1998, 1999 2014, 2015 1998, 1999 2014, 2015 2014, 2015 2007, 2009 1996, 1997 2007, 2008 2003, 2004 2001, 2004 2009, 2010 1996, 1998 2009, 2010 2009, 2010 2009, 2010 2009, 2010 2009, 2010 2004, 2007 2004, 2007 2004, 2007 2004, 2007 2004, 2007
Katie Beal lessica Bell lordan Bryant Megan Campbell CC Cobb Sarah Crawford Sarah Deacon Maren Vik Edvardsen Jamia Fields Tori George Libby Gianeskis Haylie Grant Jamie Gurtov Ari Hudson Meredith Jones Kassey Kallman Emma Koivisto Rachel Lim Katie Lunn Margo McAuley Rachel McDowell Ali Mims Tifani Mullen Molly Nye Christy Peacock Holly Peltzer Erin Preston Kelly Rowland	2002, 2003 2004, 2005 2013, 2015 2010, 2011 1999, 2000 1999, 2001 2011, 2012 2000, 2001 2014, 2015 1998, 1999 2014, 2015 1998, 2000 2010, 2012 2010, 2012 2014, 2015 2016, 2015 2017, 2009 1996, 1997 2007, 2008 2003, 2004 2009, 2010 1996, 1998 1999, 2001 2004, 2007 2004, 2007 2004, 2007 2004, 2007 2004, 2007 2004, 2007 2004, 2006
Katie Beal lessica Bell Jordan Bryant Megan Campbell CC Cobb Sarah Crawford Sarah Deacon Maren Vik Edvardsen Jamia Fields Jori George Libby Gianeskis Haylie Grant Jamie Gurtov Ari Hudson Meredith Jones Kassey Kallman Emma Koivisto Rachel Lim Katie Lunn Margo McAuley Rachel McDowell Alli Mims Tifani Mullen Molly Nye Christy Peacock Holly Peltzer Erin Preston Kelly Rowland Melissa Samokishyn	2002, 2003 2004, 2005 2013, 2015 2010, 2011 1999, 2000 1999, 2001 2011, 2012 2000, 2001 2014, 2015 1998, 1999 2014, 2015 1999, 2000 2010, 2012 2010, 2012 2010, 2012 2014, 2015 1996, 1997 2007, 2008 2003, 2004 2001, 2004 2009, 2010 1996, 1998 1999, 2010 1996, 1998 1999, 2010 2004, 2007 2002, 2003 2004, 2007 2004, 2006 2004, 2005
Katie Beal lessica Bell lordan Bryant Megan Campbell CC Cobb Sarah Crawford Sarah Deacon Maren Vik Edvardsen Iamia Fields Iori George Libby Gianeskis Haylie Grant Iamie Gurtov Ari Hudson Meredith Jones Kassey Kallman Emma Koivisto Rachel Lim Margo McAuley Rachel McDowell Ali Mims I'ffani Mullen Molly Nye Christy Peacock Holly Peltzer Erin Preston Kelly Rowland Melissa Samokishyn Kacco Compbell Michael McDowland Melissa Samokishyn Kacy Scarpa	2002, 2003 2004, 2005 2013, 2015 2010, 2011 1999, 2000 1999, 2001 2011, 2012 2000, 2001 2004, 2005 2014, 2015 1998, 1999 2014, 2015 2014, 2015 2007, 2009 2010, 2012 2014, 2015 2007, 2009 2010, 2012 2014, 2015 2007, 2008 2003, 2004 2009, 2010 2019, 2010 2011, 2011
Katie Beal lessica Bell lordan Bryant Megan Campbell CC Cobb Sarah Crawford Sarah Deacon Maren Vik Edvardsen Jamia Fields Tori George Libby Gianeskis. Haylie Grant Jamie Gurtov Ari Hudson Meredith Jones Kassey Kallman Emma Koivisto Rachel Lim Katie Lunn Margo McAuley Rachel McDowell Ali Mims I'fani Mullen Molly Nye Christy Peacock Holly Peltzer Erin Preston Kelly Rowland Melissa Samokishyn Kacy Scarpa Nicole Sedgwick	2002, 2003 2004, 2005 2013, 2015 2010, 2011 1999, 2000 1999, 2001 2001, 2001 2004, 2005 2014, 2015 1998, 1999 2014, 2015 1998, 1999 2014, 2015 2014, 2015 2007, 2009 1996, 1997 2007, 2008 2003, 2004 2009, 2010 2019, 2010 2011, 2011 2011, 2011
Katie Beal lessica Bell lordan Bryant Megan Campbell CC Cobb Sarah Crawford Sarah Deacon Maren Vik Edvardsen Jamia Fields Jori George Libby Gianeskis. Haylie Grant Jamie Gurtov Ari Hudson Meredith Jones Kassey Kallman Emma Koivisto Rachel Lim Katie Lunn Margo McAuley Rachel McDowell Ali Mims Jifani Mullen Molly Nye Christy Peacock Holly Peltzer Erin Preston Kely Rowland Melissa Samokishyn Kacy Scarpa Nicole Sedgwick Sally Shelgren	2002, 2003 2004, 2005 2013, 2015 2010, 2011 1999, 2000 1999, 2001 2001, 2001 2004, 2005 2014, 2015 1998, 1999 2014, 2015 1998, 1999 2014, 2015 2016, 2012 2017, 2009 1996, 1997 2007, 2008 2003, 2004 2001, 2001 2004, 2005 2004, 2005 2004, 2005 2007, 2008 2007, 2008 2003, 2004 2001, 2004 2004, 2007 2004, 2007 2004, 2007 2004, 2007 2004, 2007 2004, 2007 2004, 2006 2004, 2006 2004, 2005 2012, 2013 1996, 1997 1997, 1998
Katie Beal Jessica Bell Jordan Bryant Megan Campbell CC Cobb Sarah Crawford Sarah Deacon Maren Vik Edvardsen Jamia Fields Jori George Libby Gianeskis Haylie Grant Jamie Gurtov Ari Hudson Meredith Jones Kassey Kallman Emma Koivisto Rachel Lim Katie Lunn Margo McAuley Rachel McDowell Ali Mims L'Ifani Mullen Molly Nye	2002, 2003 2004, 2005 2013, 2015 2010, 2011 1999, 2000 1999, 2000 1999, 2001 2011, 2012 2000, 2001 2004, 2005 2014, 2015 1998, 1999 2014, 2015 1999, 2000 2010, 2012 2014, 2015 2007, 2009 1996, 1997 2007, 2008 2003, 2004 2001, 2004 2009, 2010 1996, 1998 1999, 2001 2004, 2007 2002, 2003 2004, 2006 2004, 2005 2012, 2013 1996, 1997 1997, 1998 1999, 1996
Katie Beal lessica Bell lordan Bryant Megan Campbell CC Cobb Sarah Crawford Sarah Deacon Maren Vik Edvardsen Jamia Fields Tori George Libby Gianeskis Haylie Grant Jamie Gurtov Ari Hudson Meredith Jones Kassey Kallman Emma Koivisto Rachel Lim Margo McAuley Rachel McDowell Ali Mims Tifani Mullen Molly Nye Christy Peacock Holly Peltzer Erin Preston Kelly Rowland Melissa Samokishyn Kacy Scarpa Nicole Sedgwick Sally Shelgren Jacki Stradtman Lauren Switzer Jessica Vaccaro	2002, 2003 2004, 2005 2013, 2015 2010, 2011 1999, 2000 1999, 2001 2011, 2012 2000, 2001 2014, 2015 1998, 1999 2014, 2015 1999, 2000 2010, 2012 2010, 2012 2014, 2015 2007, 2009 1996, 1997 2007, 2008 2003, 2004 2001, 2010 2010, 2010 2011, 2010 2012, 2013 1996, 1997 1997, 1998 1999, 1990 2007, 2009 2007, 2009 2004, 2005
Katie Beal lessica Bell lordan Bryant Megan Campbell CC Cobb Sarah Crawford Sarah Deacon Maren Vik Edvardsen Iamia Fields Tori George Libby Gianeskis Haylie Grant Iamie Gurtov Ari Hudson Meredith Jones Kassey Kallman Emma Koivisto Rachel Lim Katie Lunn Margo McAuley Rachel McDowell Ali Mims Fifani Mullen Molly Nye Christy Peacock Holly Peltzer Erin Preston Kely Rowland Melissa Samokishyn Kacy Scarpa Nicole Sedgwick Sally Shelgren Iacki Stradtman Lauren Switzer	2002, 2003 2004, 2005 2013, 2015 2010, 2011 1999, 2000 1999, 2001 2011, 2012 2000, 2001 2014, 2015 1998, 1999 2014, 2015 1999, 2000 2010, 2012 2010, 2012 2014, 2015 2007, 2009 1996, 1997 2007, 2008 2003, 2004 2001, 2010 2010, 2010 2011, 2010 2012, 2013 1996, 1997 1997, 1998 1999, 1990 2007, 2009 2007, 2009 2004, 2005

Kelsey Wys	9, 2010
Kerry York	1, 2002
Susanna Zorn	8, 2009
One-Time Honoree	
Tori Abnathy	2012
Olivia Bergau	2015
Katie Bolinsky	2008
Erin Brown	
Camie Bybee	2001
Marion Ćagle Janice Cayman	2010
Tarvn Cervi	1997
Amanda DaCosta	2009
Leslie Del Rio Stephanie Dietrich	1999
Dallas Dorosy	2015
Nickolette Driesse	2013
Marte Vik Edvardsen	2001
Macayla Edwards	2015
Danielle Foard	1997
Jill Ford	
Holly Fritz	2015
Ansley Gascoigne	1999
Katya Gokhman	2010
Janey Hallberg Kahlia Hogg	1999
Kelly Huff	2012
Iraia Iturregi	2006
Elin Jensen	2015
Jordan Johnson	2010
Kim Johnson	1998
Nora Kervroedan	2012
Selin Kuralay	2005
Julie Lancos	2008
Erica Lewis	2002
Brittany Marriott	2007
Helena Mastrogianis	2004
Helena Mastrogianis	2001
Niki Mercier	2009
Kate MilsteadViola Odebrecht	2007
Alexandra Osorio	1998
Kelley Poole	1996
Toni Pressley	2011
Natalie Punal	2011
Katie Riley	
Cindy Schofield	
Maike Seuren	2006
Katherine Spicer	
Colette Swensen	
Katie Talley	
Kaycie Tillman	
India Trotter	2004
Sarah Wagenfuhr	2007
Melissa Wheeler	2006
Mami Yamaguchi	2005
	1773
ACC WEAVER-JAMES-CORRIGAN	
POSTGRADUATE SCHOLARSHIP AWARD	
RECIPIENTS Jez Ratliff	2005
Kelly Rowland	
Tiana Brockway	
•	
FSU HALL OF FAME	00-5
Cindy Schofield	2013



FIRST TEAM ALL-AMERICANS



LEAH GALLEGOS 2003 - SOCCER BUZZ

Leah Gallegos made Florida State history in 2003 becoming the first Seminole to garner first team All-America honors. The distinction was well deserved as she played a vital role in leading Florida State to its first College Cup appearance scoring golden goals in back-to-back overtime victories over Auburn and West Virginia in the second and third rounds, respectively. Gallegos started all 26 games for the Garnet

and Gold in 2003 finishing her sophomore campaign with 39 points on 18 goals and three assists. It was a record breaking season for the Los Angeles, Calif., native as she established single-season school records for goals (18), game-winning goals (7), multi-goal games (5), shots (109) and shots on goal (60). She tied an FSU single-game record on October 27 with four goals and eight points in a win over Florida Atlantic. Following her second year at Florida State, Gallegos had scored more goals in her first two seasons (25) than any other player in school history. She went on to garner first team All-ACC accolades, while becoming the first Florida State player to receive All-America honors from the NSCAA (Third Team).



VIOLA ODEBRECHT 2005 - SOCCER BUZZ

In just one season, Viola Odebrecht made a lasting impression at Florida State joining former Seminole Leah Gallegos as the only Seminole to be named a first team All-American by any organization. Odebrecht started 24 games in 2005 finishing second on the team in gamewinning goals (5), third in goals (9), points (26) and shots (50) and tied for third in assists with eight. It did not take

long for the German junior midfielder to make herself feel at home scoring the first goal of the 2005 season, the game-winner, in a 4-0 victory over Southern California in what was her first collegiate game. Odebrecht tallied three multi-point games including her first career hat trick as Florida State defeated Virginia Tech 3-0. She led a Seminole offensive attack that established new single-season marks for goals and points. Along with Selin Kuralay and India Trotter, Odebrecht formed the first Seminole trio to tally nine or more goals in one season for the first time in program history. Odebrecht earned a spot on the All-ACC first team and was a Soccer Buzz Player of the Year finalist. She also performed in the classroom as a member of the ACC All-Academic Team and ACC Honor Roll honoree.



SELIN KURALAY 2005 - SOCCER AMERICA 2006 - SOCCER BUZZ

Selin Kuralay earned the distinction as Florida State's first two-time, first team All-American claiming such honors from Soccer America and Soccer Buzz in 2005 and 2006, respectively. Kuralay had the most productive offensive season of any first-year Seminole in team history in 2005 with 41 points on 16 goals and nine assists. The Australian

native recorded either a game-winning goal (6) or game-winning assist (3) in nine of Florida State's school record 20 wins in 2005. She tallied five multi-goal games as a sophomore, while becoming the quickest player in FSU history to reach 10 goals doing so in the ninth game of the season. Kuralay finished the season becoming just the second player at Florida State to lead the team in every offensive category including points, goals, assists, game-winning goals, shots and shots on goal. In 2006, Kuralay led FSU in goals (13), points (29), shots (108) and game-winning goals (5) in 26 games. She began the season registering either a goal or an assist in the first five games. Kuralay was a two-time, first team All-ACC honoree. In 2006, Kuralay joined teammate India Trotter as FSU's first semifinalists for the MAC Hermann Trophy presented to the nation's top collegiate player. The Seminole forward was also a two-time Soccer Buzz Player of the Year finalist.



KELLY ROWLAND 2006 - NSCAA

Kelly Rowland earned first team All-America honors from the NSCAA in her final season at Florida State. She finished her Seminole career appearing in 95 games while establishing a school record for consecutive starts with 87, a mark that stands to this day. Rowland led the Seminoles to three College Cup appearances including trips in her final two seasons. During her senior campaign, Rowland tallied

14 points on five goals and four assists in over 2,200 minutes of action. She finished second on the team with four game-winning goals including the lone tally in a 1-0 shutout victory over Illinois in the third round of the NCAA Tournament. Rowland will forever be part of Florida State history as she assisted on the first Seminole goal in College Cup play finding India Trotter for a goal against Notre Dame in 2006. The Seminole defender was a two-time, second team All-ACC honoree and was named to the 2006 ACC and NCAA All-Tournament teams. Rowland earned a spot on the 2006 ACC All-Academic Team and was a two-time ACC Academic Honor Roll honoree. The Wallingford, Pa., native was the recipient of the ACC Weaver-James-Corrigan Postgraduate Scholarship in 2006.



INDIA TROTTER 2006 - NSCAA & SOCCER AMERICA

India Trotter garnered first team All-America honors from the NSCAA and Soccer America as a senior in 2006. After receiving second team NSCAA All-America honors in 2005, Trotter became the first two-time NSCAA All-American in school history. In her final season at Florida State, Trotter registered 19 points on eight goals and three assists in 26 games. She led the Seminoles to three appearances in the

College Cup including trips in her final two seasons and was named to the NCAA All-Tournament team in 2003, 2005 and 2006. Among her eight goals during her senior year, two came against 2006 National Champion North Carolina. Trotter will forever be part of Florida State history as she scored the first Seminole goal in College Cup play finding the back of the net against Notre Dame in 2006. She finished her career as Florida State's all-time leader in games played and the leading scorer in the NCAA Tournament tallying more goals, points and game-winning goals than any Seminole in postseason play. In 2006, Trotter joined teammate Selin Kuralay as FSU's first semifinalists for the MAC Hermann Trophy presented to the nation's top collegiate player. As a member of the All-ACC first team in 2006, the Ft. Lauderdale, Fla., native became FSU's first three-time All-ACC honoree. Trotter was also named one of four finalists for the Honda Award in 2006.



MAMI YAMAGUCHI* 2007 - NATIONAL PLAYER OF THE YEAR; SOCCER BUZZ, SOCCER AMERICA, NSCAA

Mami Yamaguchi became the most decorated player in Florida State soccer history in 2007 as the winner of the MAC Hermann Trophy, presented to the top female player in NCAA Division I soccer, and the school's first consensus first team All-American. Yamaguchi claimed the top individual honor after leading the country in points (66), while finishing

second in goals (24) and assists (18). She concluded the season as the only studentathlete in the nation to rank in the top 10 in three major offensive categories including points per game, goals per game and assists per game. In the 2007 NCAA Tournament, she paced the Seminoles with three goals and eight assists as her assist total set the all-time postseason school mark. The junior forward played a vital role in leading the Seminoles to their first appearance in the national championship game that same year. Yamaguchi began the 2007 season registering a point in her first 10 games, while setting the school record by scoring at least one goal in seven consecutive contests. She finished the season registering a point in 22 of 26 games for the Seminoles. By year's end, Yamaguchi held the FSU single-season records for points, goals and assists. She also set the school record for points in ACC play with 15. During the 27-game schedule in 2007, Yamaguchi registered 12 multi-point performances to lead the ACC. She tallied three hat tricks that year to become the first Seminole to register three threegoal games in a career. In 2007, the Tokyo, Japan native was also recognized as the NSCAA Player of the Year and the ACC Offensive Player of the Year as well as earning first team All-ACC recognition.



FIRST TEAM ALL-AMERICANS



AMANDA DACOSTA 2008 - NSCAA & SOCCER BUZZ

Amanda DaCosta joined Leah Gallegos and Sanna Talonen as the only student-athletes in Florida State history to earn All-America honors as a sophomore. DaCosta finished the season fifth on the team in points with four goals and six assists. The Katonah, N.Y., native was involved in six game-winning situations in 2008 with two game-winning goals and a team-high four game-winning assists. She

notched the first multi-goal game of her career in the season opener against UCF scoring two first half goals, while tying a career-high with four points. The sophomore midfielder finished the season with three multi-point performances. She was fourth on the team in shots with 43 as she tallied at least one shot in 18 straight contests. DaCosta went on to receive first team All-ACC accolades in 2008 marking the only Seminole to repeat as an all-conference honoree from 2007. She was also named a MAC Hermann Trophy Watch List candidate and a finalist for Soccer Buzz Player of the Year, while adding second team MVP honors to her list of accolades in 2008.



SANNA TALONEN 2008 - SOCCER AMERICA & SOCCER BUZZ

Sanna Talonen joined Leah Gallegos and Amanda DaCosta as the only student-athletes in Florida State history to earn All-America honors as a sophomore. Talonen had a stellar season in 2008 finishing the year as the team leader in points (36), goals (16) and game-winning goals (6) en route to earning first team All-ACC accolades. At one point during the year, Talonen registered a goal in

six straight games, the second longest streak in school history. She wreaked havoc away from home in her two seasons at Florida State notching 32 career points on the road, while 11 of her 16 goals in 2008 came away from home. On the career charts, Talonen sits first all-time at FSU in game-winning goals (12) and multi-goal games (9). She also set the single-season school record for points and goals in ACC play with 19 and nine, respectively. With two goals and an assist against Mississippi Valley State in the first round of the NCAA Tournament, Talonen became the all-time leader at Florida State for points (22) and goals (10) in postseason play. The Finnish native was named a semifinalist for the MAC Hermann Trophy and finalist for Soccer Buzz Player of the Year in 2008, while being named a first team MVP and a second team All-American by Soccer America and the NSCAA, respectively.



BECKY EDWARDS 2008 & 2009 - NSCAA

Becky Edwards became FSU's second two-time, first team All-American by the NSCAA. The Downingtown, Pa., native had a breakout year in her final season at Florida State in 2009 starting all 25 games for the Seminoles in 2009. Edwards finished third on the team in points (18) recording career-highs in points, goals (5) and shots (46). She tied a career-high with eight assists, a mark she established as a

freshman back in 2006. The senior captain finished her Seminole career tied for fifth all-time in appearances with 95, while sitting sixth in career starts with 89. Edwards tallied 20 assists over her four year career, tied for sixth all-time at FSU, including eight game-winners. She earned first team All-ACC accolades as a senior and became the school's first CoSIDA Academic All-American earning third team honors in 2009. In 2008, Edwards appeared in 17 games while making 12 starts and tallied three points on a goal and an assist in over 1,300 minutes of action. Edwards played an integral role in the Seminole backline which gave up just 15 goals all season, the fewest allowed in school history. She was also part of the defensive unit that put together four consecutive shutout victories in league play for the first time in school history. The Seminole defense finished the 2008 season ranked ninth nationally in shutout percentage (.609) and 18th in goals against average (0.632). Edwards went on to claim a gold medal in 2008 as a member of the U.S. U-20 Women's National Team that captured the FIFA Youth World Cup in Chile.



TIFFANY McCARTY* 2009 - NSCAA, SOCCER AMERICA & TOPDRAWERSOCCER; 2011 - SOCCER AMERICA

Tiffany McCarty was named a consensus first team All-American by the NSCAA, Soccer Amercia and TopDrawerSoccer.com in 2009 following an outstanding sophomore campaign. The Laurel, Md., native finished the season with 41 points on 17 goals and seven assists. She led

the team in goals, shots (67) and a shots on goal percentage of .716, while closing out the year as the ACC leader in goals scored and second in points. She set the single-season record for points in ACC play in 2009 with 20 on eight goals and four assists. McCarty was tabbed ACC Offensive Player of the Year joining Mami Yamaguchi as the only two Seminole student-athletes to earn the honor. At the time, she became just the sixth player in conference history to earn both Freshman of the Year and Player of the Year accolades and is just the second player in the ACC to win Player of the Year honors a year after being named Freshman of the Year (Lindsay Tarpley, North Carolina, 2002-03). In 2011, McCarty set career-highs for points (42), goals (18), shots (80) and GWGs (4), while becoming the school's all-time career leader in points, goals and shots. The speedy forward finished ranked in the top 10 in the ACC in four offensive categories. She started all 26 games in 2011 and played a key role in leading FSU to its fifth College Cup appearance and its first ACC Championship.



TONI PRESSLEY 2010 - SOCCER AMERICA

Toni Pressley earned first team All-America distinction by Soccer America in 2010. The Melbourne, Fla., native finished the season with 10 points on four goals and two assists, while serving as the leader on the Seminole backline. Pressley kicked a team high three game-winning goals, including the game-winning goal against USF in the second round of the NCAA Tournament. She finished the year as

an All-ACC first team member, while garnering third team All-America honors from the NSCAA and fourth team accolades from TopDrawerSoccer.com. Pressley helped lead the Seminoles to the top ranked defense in the ACC allowing a conference low 14 goals during the regular season including five against league foes. After making it to the NCAA Quarterfinals for the third time in her career, the Seminole defense finished the season with the third lowest goals against average in school history at 0.85 allowing only 20 goals in 23 games of action.



INES JAURENA 2012 - NSCAA & SOCCER AMERICA

Ines Jaurena became the 12th Seminole to earn first team All-America accolades as she earned the honor from both the NSCAA and Soccer America in 2012. The French native started all 24 games in the backline for Florida State in leading the Seminoles to the College Cup for the second consecutive year and sixth time overall. FSU's defense ranked as one of the nation's best in 2012 finishing the

year ranked in the top 40 in shutout percentage (2nd - 0.708), goals against average (12th - .619) and save percentage (36th - .839). The Seminoles set the school-record for shutouts (17) and the lowest goals against average (0.62), while tying the record for the fewest goals allowed with 15. Offensively, Jaurena ranked sixth on the team with 11 points on four goals and three assists including a career-high three gamewinning goals. She tallied the second most minutes played on the team with 2,114. The senior defender wrapped up a stellar playing career at Florida State as a three-time all-conference honoree earning first team All-ACC accolades in 2011 and 2012. Along with her first team All-America recognition, Jaurena was named a finalist for the Honda Award and a semifinalist for the MAC Hermann Trophy in 2012.



FIRST TEAM ALL-AMERICANS



KASSEY KALLMAN* 2013 - NSCAA, SOCCER AMERICA & TOPDRAWERSOCCER

In 2013, Kassey Kallman was named a first team All-American by the NSCAA, Soccer America and TopDrawerSoccer.com becoming just the third Seminole in program history to be recognized as a consensus All-American. Kallman added ACC Defensive Player of the Year accolades and garnered Most Valuable Player honors

in leading Florida State to its second ACC Championship title in three years. She was also honored as a semifinalist for the MAC Hermann Trophy and a finalist for both the Honda Award and the Senior CLASS Award. A three-time all-conference honoree, Kallman was named to the All-ACC first team for the second straight year. She started all 28 games in leading Florida State to a berth in the national championship game for the second time in school history. The senior defender was part of the Seminole backline that finished the season ranked in the top 25 nationally in goals against average (11th - .551) and shutout percentage (23rd - 0.536). She also guided FSU to 15 shutouts as the Seminoles closed out the 2013 campaign allowing just 16 goals, the third fewest allowed in school history.



DAGNY BRYNJARSDOTTIR* 2013 - SOCCER AMERICA 2014* - NSCAA, SOCCER AMERICA & TOPDRAWERSOCCER

The fourth two-time, first team All-American in Florida State history, Dagny Brynjarsdottir earned the distinction following a spectacular senior campaign that resulted in the Seminoles' first national championship in program history. The Icelandic native finished the 2014 season leading the

Seminoles in points (38), goals (16) and shots (87), all single-season career-highs, in 23 matches en route to earning consensus first team All-America honors. Brynjarsdottir was also the runner-up for the MAC Hermann Trophy, a finalist for the Honda Sports Award and garnered ACC Offensive Player of the Year, first-team All-ACC and ACC Tournament MVP accolades. She went on to become the first Seminole to claim Soccer America Player of the Year and NSCAA Scholar Player of the Year honors. As a junior, Brynjarsdottir started 25 matches in guiding Florida State to a national runner-up finish. She led the team in points (33), goals (14), shots (74), shots on goal (37) and game-winning goals (7). In 2013, Brynjarsdottir also went on to garner first team All-ACC and ACC All-Tournament honors and was recognized as a first team All-American by Soccer America and on TopDrawerSoccer.com's Best XI second team.



KRISTIN GRUBKA* 2014 - NSCAA, SOCCER AMERICA & TOPDRAWERSOCCER

Kristin Grubka was named a consensus first team All-American by the NSCAA, Soccer America and TopDrawerSoccer.com after leading the Seminoles to their first national title in school history in 2014. Grubka anchored Florida State's defensive efforts that did not concede a goal in six NCAA Tournament matches while

finishing the year ranked in the top five nationally in goals against average (2nd - 0.341) and shutout percentage (4th - 0.731). The Seminoles allowed just nine goals in 2014 with two coming against ACC competition. Both marks set school records for the fewest goals allowed and the fewest goals allowed in league play. FSU also went on to set the school record with 19 shutouts. For her efforts, Grubka was named a semifinalist for the MAC Hermann Trophy and was recognized as the ACC Defensive Player of the Year. She also garnered first team All-ACC honors during her senior campaign. Grubka concluded her Florida State career as the school's all-time career leader in appearances with 104, while establishing a new program record with 89 consecutive starts.



CHEYNA WILLIAMS 2014 - SOCCER AMERICA

Cheyna Williams was named a first team All-American by Soccer America in 2014 as she made an immediate impact during her first season at Florida State. Williams finished the year ranked second on the team in points (34), goals (14) and shots (76) and tied for first with five game-winning goals. During FSU's postseason run that culminated in the program's first national championship, Williams was lights

out with a team-best 13 points on six goals and one assist. She scored both goals in FSU's 2-0 victory over Stanford in the national semifinals and then assisted on the game-winning goal in the 83rd minute against Virginia in the national championship game. The Hampton, Ga., native ranked in the top 35 nationally in game-winning goals (t-27th), goals (t-29th) and points (t-32nd), while ranking in the top 10 in the ACC in eight offensive categories. Williams was also recognized as a third team All-American by the NSCAA and was named the College Cup's Most Outstanding Player on Offense.



MEGAN CONNOLLY 2015 - NSCAA

Megan Connolly became the first Florida State freshman to earn First Team All-America honors in 2015 as the Ireland native burst on to the collegiate scene, leading the Seminoles with 28 points on nine goals and 10 assists. She missed three games due to international appearances with the Ireland National Team, but still placed in the Top 10 of the ACC in six different categories, including assists (2nd -

10), points (6th - 28) and goals (T-10th - 9). Connolly was named TopDrawerSoccer National Freshman of the Year, ACC Midfielder of the Year, ACC Freshman of the Year, a semifinalist for the MAC Hermann Trophy and also received several weekly accolades from the conference and TDS. She scored at least one point in 14 of 22 matches on the season, including four points on one goal and two assists against No. 7 Clemson, two goals against UCF and three points each with a goal and an assist against No. 3 Texas A&M and Louisville.

* denotes consensus first team All-American



SEMINOLE STREAKS

ALL-TIME WINNING STREAKS

14	2012	Began with 3-2 win 8/17 at Minnesota; ended with 3-2 loss 10/28 at BC.
13	2014-15	Began with 4-0 win 10/26 at NC State; ended with 3-2 loss 8/30 at UF.
10	2014	Began with 4-0 win 9/8 vs St. John's; ended with 1-1 (20t) tie 10/23 at UNC.
9	2005	Began with 3-0 win 10/2 vs Virginia Tech; ended with 2-0 loss 11/4 to Virginia.
9	2013	Began with 2-1 (ot) win 10/31 vs Notre Dame; ended with 1-0 (ot) loss 12/8 to UCLA.
7	2005	Began with 4-0 win 8/26 vs Southern Cal; ended with 4-1 loss 9/22 to UNC.
7	2008	Began with 3-1 win 9/28 vs Virginia Tech; ended with 2-2 tie 10/30 at UNC.
6	2015	Began with 3-1 win 9/24 vs Clemson; ended with 0-0 tie 10/22 at VT.
6	2006	Began with 2-1 win 8/27 vs Portland; ended with 2-1 loss 9/21 at UNC.
6	2010	Began with 3-1 win 9/12 vs UCF; ended with 1-0 loss 10/14 at UNC.

Began with 1-0 win 8/26 vs New Mexico ended; with 2-0 loss 9/15 at WF.

Began with 2-1 (ot) win 10/31 vs Notre Dame; ended with 1-0 (ot) loss 12/8 to UCLA.

ALL-TIME UNBEATEN STREAKS

		ONDEATEN OTKEANO
24	2014-15	Began with 4-0 win 9/8 vs St. John's; ended with 3-2 loss 8/30 at UF
17	2013	Began with 1-0 win 8/23 vs Oregon State; ended with 1-0 (ot) loss 10/27 at UVA.
14	2012	Began with 3-2 win 8/17 at Minnesota; ended with 3-2 loss 10/28 at BC.
13	2008	Began with 3-1 win 9/28 vs Virginia Tech; ended with a 2-0 loss 11/28 at
		Notre Dame in NCAA Quarterfinals.
12	2015	Began with 3-1 win 9/4 vs Texas A&M ended with 1-0 loss 10/25 at UVA.
10	2011	Began with 1-0 win 10/16 vs Boston College; ended with 3-0 loss 12/2 in
		College Cup semifinals vs Stanford.
9	2005	Began with 3-0 win 10/2 vs Virginia Tech; ended with 2-0 loss 11/4 to UVA.

ALL-TIME WINNING STREAKS

(START OF A SEASON)

2013

14	2012	Began with 3-2 win 8/17 at Minnesota; ended with 3-2 loss 10/28 at BC.
7	2005	Began with 4-0 win 8/26 vs Southern Cal; ended with 4-1 loss 9/22 to
		North Carolina.
6	2006	Began with 2-1 win 8/27 vs Portland; ended with 2-1 loss 9/21 at North Carolina.
5	2009	Began with 7-0 win 8/21 vs IU; ended with 1-0 (ot) loss 9/10 at UCF.

ALL-TIME UNBEATEN STREAKS

(START OF A SEASON)

17	2013	Began with 1-0 win 8/23 vs Oregon State; ended with 1-0 (ot) loss 10/27 at UVA.
14	2012	Began with 3-2 win 8/17 at Minnesota; ended with 3-2 loss 10/28 at BC.
7	2005	Began with 4-0 win 8/26 vs Southern Cal; ended with 4-1 loss 9/22 to
		North Carolina.
6	2006	Began with 2-1 win 8/27 vs Portland; ended with 2-1 loss 9/21 at North Carolina.
5	2009	Began with 7-0 win 8/21 vs JU; ended with 1-0 (ot) loss 9/10 at UCF.

CONSECUTIVE HOME VICTORIES

21	2011-13	Began with 1-0 win 10/16/11 vs BC; ended with 1-1 (20t) tie 9/6/13
		vs Oklahoma State.
19	2014-15	Began with 1-0 win 9/8 vs St. John's; ended with 2-2 (2OT) draw 11/1 vs. BC.
18	2008-09	Began with 3-1 win 9/28/08 vs Virginia Tech; ended with 2-0 loss 11/27/09
		in NCAA Quarterfinals to Notre Dame.
15	2013-14	Began with 1-0 win $9/8/13$ vs Oklahoma; ended with 2-1 loss $9/5/14$ to Florida.
11	2003-04	Began with 7-1 win 9/19 vs Miami; ended with 2-1 loss 9/14 to Florida.
10	2005-06	Began with 3-1 win 9/25 vs NC State; ended with 0-0 (20t) tie 9/28 to UVA.
10	2007-08	Began with 4-1 win 9/30 vs NC State; ended with 1-0 loss 9/7 to Florida.

HOME UNBEATEN STREAKS

57	2011-14	began with 1-0 win 10/10/11 vs bC, ended with 2-1 1088 9/3/14 to 11011da.
24	2005-07	Began with 3-1 win 9/25/05 vs NC State; ended with 2-1 (ot) 9/27/07 to
		North Carolina.
24	2014-**	Began with 1-0 win 9/8/14 vs St. John's; still active
18	2008-09	Began with 3-1 win 9/28/08 vs Virginia Tech; ended with 2-0 loss 11/27/09
		in NCAA Quarterfinals to Notre Dame.
14	2010-11	Began with 3-1 win 9/12/10 vs UCF; ended with 2-0 loss 9/29/11 to UNC.
12	2000-02	Began with 4-1 win 11/8 vs. Jacksonville in the NCAA Regional; ended with
		2-1 loss 9/8 to LSU.

CONSECUTIVE ROAD VICTORIES

6	2014-15	Began with 4-0 win 10/26/14 at NC State; ended with 3-2 loss 8/30 at UF.
6	2014	Began with 2-1 (20t) win 8/28 at Oklahoma State; ended with 1-1 (20t) tie
		10/23 at UNC.
5	2012	Began with 3-2 win 8/17 at Minnesota; ended with 3-2 loss 10/18 at BC.
5	2005	Began with 4-0 win 8/26 vs Southern Cal; ended with 1-0 loss 9/29 at UVA.
5	1996	Began with 4-1 win 8/31 at West Florida; ended with 3-0 loss 9/22 at Duke.

ROAD UNBEATEN STREAKS

13	2014-13	began with 2-1 (20t) will 6/29/14 at Ok 3t; ended with 3-2 loss 6/30 at OF.
12	2008	Began with 4-1 win 8/29 at Penn State; ended with 2-0 loss 11/28 at Notre
		Dame in NCAA Quarterfinals.
9	2004-05	Began with 3-2 win 10/17 at NC State; ended with 1-0 loss 9/29 at UVA.
6	2011	Began with 2-0 win 10/27 at Virginia Tech; ended with 3-0 loss 12/2 in
		College Cup semifinals vs. Stanford.
6	2013	Began with 3-0 win 8/30 at Florida; ended with 1-0 (ot) loss 10/27 at UVA.

ACC WIN STREAKS

10	2011-12	Began with 1-0 win 10/16/11 vs BC; ended with 3-2 loss 10/18/12 at BC.
8	2013-14	Began with 2-1 (20t) win 10/31/13 vs ND; ended with 1-1 (20t) tie 10/23/14 at UNC.
7	2008	Began with 3-1 win 9/28 vs Virginia Tech; ended with 2-2 tie 10/30 at UNC.
7	2005	Began with 3-0 win 10/2 vs Virginia Tech; ended with 2-1 loss 9/21 at UNC.
6	2015	Began with 3-1 win 9/24 vs Clemson; ended with 0-0 (2OT) tie 10/22 at VT.
5	2009-10	Began with 2-1 win 11/1 at Virginia Tech; ended with 1-0 loss 10/14 at
		North Carolina.
_		

5 2013 Began with 4-3 win 10/3 vs BC; ended with 1-0 (ot) loss 10/27 at UVA.

ACC UNBEATEN STREAKS

19	2013-15	Began with 2-1 (20t) win 10/31 vs ND; ended with 1-0 loss 10/25 at UVA
12	2008-09	Began with 3-1 win 9/28/08 vs Virginia Tech; ended with 3-0 loss 10/8/09 at WF.
11	2013	Began with 0-0 tie 9/12 at WF; ended with 1-0 (ot) loss 10/27 at UVA.
10	2011-12	Began with 1-0 win 10/16/11 vs BC; ended with 3-2 loss at BC 10/18/12.
7	2005-06	Began with 3-0 win 10/2/05 vs Virginia Tech; ended with 2-1 loss 9/21/06 at UNC.
7	2006	Began with 2-0 win 9/24 at NC State; ended with 3-0 loss 10/22 at Duke.

CONSECUTIVE SHUTOUTS (TEAM)

9	2012	Began with 1-0 win 9/9 at Arkansas; ended with 3-2 loss 10/18 at BC.
7	2014	Began with 1-0 win 11/9/14 vs. UVA; ended with 3-1 win 8/21/15 at UNM.
6	2003	Began with 3-0 win 10/7 at UCF; ended with 1-0 loss 10/31 at North Carolina.
5	2014	Began with 2-0 win 9/21 at BC; ended with 2-1 win 10/12 vs Virginia Tech.
4	2015	Began with 3-0 win 11/13 vs. Evansville; ended with 2-0 loss 12/4 vs. Duke.
4	2015	Began with 1-0 win 9/27 at ND; ended with 3-1 win 10/17 at Louisville.
4	2015	Began with 4-0 win 9/10 vs. UCF; ended with 3-1 win 9/24 vs. Clemson.

CONSECUTIVE SHUTOUTS (INDIVIDUAL)

Cassie Miller	7 2	014-15	Began with 1-0 win 11/9/14 vs. Virginia; ended with 3-1 win
			8/21/15 at New Mexico.
Kelsey Wys	6	2012	Began with 1-0 win 9/9 at Arkansas; end with 3-2 loss 10/18 at BC.
Joy McKenzie	6	2003	Began with 3-0 win 10/7 at UCF; ended with 1-0 loss 10/31 at UNC.
Cassie Miller	5	2014	Began with 2-0 win 9/21 at BC; ended with 2-1 win 10/12 vs VT.
Kate Milstead	4	2008	Began with 1-0 win $10/2$ at MD; ended with 5-2 win $10/19$ vs. Duke.
Ali Mims	4	2005	Began with 7-0 win 9/1 vs JU; ended with 4-2 win 9/16 at Florida.

CONSECUTIVE SHUTOUT MINUTES (TEAM)

934:09	2012	Began with 2-1 win 9/7 vs Cal St Fullerton; end with 3-2 loss 10/18 at BC.
799:29	2003	Began with 3-2 loss 10/4 at Virginia; ended with 1-0 loss 10/31at UNC.
683:07	2014-15	Began with 3-1 win 11/7/14 vs ND; ended with 3-1 win 8/21 at UNM.
589:00	2014	Began with 3-2 win 9/18 at UConn; ended with 2-1 win 10/12 vs VT.
503:39	2015	Began with 3-1 win 9/24 vs. Clemson; ended with 3-1 win 10/17 at UofL.
472:40	2015	Began with 3-1 win 9/4 vs. Texas A&M ended with 3-1 win 9/24 vs. Clemson.
469:07	2008	Began with 3-1 win 9/28 vs Virginia Tech; ended with 5-2 win 10/19 vs. Duke

CONSECUTIVE ACC SHUTOUTS

8	2011-12	Began with 1-0 win 10/27/11 at VT; ended with 3-2 loss 10/18 at BC.
5	2014	Began with 2-0 win 9/21 at BC: ended with 2-1 win 10/12 vs VT.
4	2015	Began with 1-0 win 9/27 at ND; ended with 3-1 win 10/17 at Louisville.
4	2003	Began with 3-0 win 10/10 vs. Duke; ended with 1-0 loss 10/31 at UNC.
4	2008	Began with 1-0 win 10/2 at Maryland; ended with 5-2 win 10/19 vs. Duke.
3	2014-15	Began with 4-0 win 10/26 at NC State; ended with 3-1 win 9/24 vs. Clemson.

CONSECUTIVE GAMES WITH A GOAL SCORED (TEAM)

34	2014-15	Began with 1-0 win 8/22/14 vs Portland; ended with 0-0 tie 9/20/15 at DU.
26	2006-07	Began with 2-1 (ot) loss 11/5/06 vs. North Carolina at ACC Tournament;
		ended with 1-0 loss 11/11/07 vs North Carolina at ACC Tournament.
21	2002	Began with 2-1 win over Oregon 9/1; ended with 1-0 loss to Connecticut 11/24.
16	2012	Began with 3-2 win 8/17 at Minnesota; ended with 1-0 loss 10/25 at Miami.
14	2000	Began with 3-2 win over Florida 8/25; ended with 0-0 tie at NC State 10/14.

CONSECUTIVE GAMES WITH A GOAL SCORED (INDIVIDUAL)

Tiffany McCarty	7	2012	Began 10/28 vs BC - ACC Tourney; ended 11/30 vs Penn State.
Mami Yamaguchi	7	2007	Began 9/3 vs Cal State Northridge; ended 9/22 at UCF.
Dagny Brynjarsdottir	6	2014	Began 10/12 vs Virginia Tech; ended 11/9 vs UVA.
Sanna Talonen	6	2008	Began 10/12 at Miami; ended 11/2 at NC State.
Dagny Brynjarsdottir	6	2014	Began 10/12 vs Virginia Tech; ended 11/9 vs UVA.



SCORING RECORDS & RANKINGS

ALL-TIME HAT TRICKS
9/14/14 vs Stetson, Marta Bakowska-Mathews (3), Sr.
9/22/11at Clemson, Tiffany McCarty (3), Jr.
8/21/09vs Jacksonville, Becky Edwards (3), Sr.
11/30/07vs Connecticut, Sanna Talonen (3), Fr.
11/16/07vs Kennesaw St., Sanna Talonen (3), Fr.
9/18/07vs North Florida, Mami Yamaguchi (3), Jr.
9/12/07vs Troy, Mami Yamaguchi (3), Jr.
9/3/07 vs Cal St. Northridge, Mami Yamaguchi (3), Jr.
11/10/06vs Jacksonville, Katrin Schmidt (3), So.
10/2/05at Virginia Tech, Viola Oderecht (3), Jr.
10/27/03vs FAU, Leah Gallegos (4), So.
9/20/02vs Clemson, Leah Gallegos (3), Fr.
10/23/01vs Miami, Cindy Schofield (3), Jr.
9/01/98vs Furman, Maren Vik Edvardsen (4), Fr.
9/15/96at Jacksonville, Kasey McCall (3), Fr.
10/27/95 at Georgia, Alex Osorio (3), Fr.
9/13/95vs Jacksonville, Kelly McGrath (3), Sr.

9/13/95vs Jacksonville, Alex Osorio (3), Fr.

ALL TIME HAT TOLOKS

ALL-TIME MULTI-GOAL GAMES
2015 Megan Connolly (UCF)
Elin Jensen (UNCG, TAMU)
Berglind Thorvaldsdottir (Pitt, Evansville)
Natalia Kuikka (Pitt)
Cheyna Williams (UNC)
Isabella Schmid (USA)
2014Marta Bakowska-Mathews (STET)
Dagny Brynjarsdottir (SJU, NCSU)
Jamia Fields (SC)
Berglind Thorvaldsdottir (STET, UConn, UM)
Cheyna Williams (UL, SC, STAN)
2013Marta Bakowska-Mathews (BC, ND)
Dagny Brynjarsdottir (CU, Ole Miss, VT, UF)
Jamia Fields (VT)
Carson Pickett (USA)
Berglind Thorvaldsdottir (UM, Auburn)
2012Tiffany McCarty (CoC, BC, MVSU, TTU)
Kristin Grubka (JSU)
2011 Tiffany McCarty (CLEM, UF)
2010 Janice Cayman (NCSU, VT)
Casey Short (NCSU, MTSU)
2009 Becky Edwards (JU)
Rachel Lim (USA, UAB)
Jessica Price (STET, WSU, CLEM, SELA)
Tiffany McCarty (WSU, UAB, CLEM VT)
Katie Bolinsky (UAB)
2008 Amanda DaCosta (UCF)
Casey Short (UCF)
Tiffany McCarty (PSU, USC, Duke)
Sanna Talonen (UConn, Auburn, UNC, MVSU)
Marissa Kazbour (WF)
Sarah Wagenfuhr (NCSU)
2007 Sanna Talonen (FMU, Troy, UM, KSU, UConn)
Mami Yamaguchi (CSNU, Troy, UNF, CLEM, WF)
Becky Edwards (Troy)
Erika Sutton (FMU)
Lauren Switzer (WF)
Kirsten van de Ven (LSU)
2006
Selin Kuralay (WF)
2005 India Trotter (JU, FAU)
Selin Kuralay (UCF, UF, CLEM)
Holly Peltzer (UF, CLEM)
mon, renzer (er, chim)

Viola Odebrecht (VT)

Alli Ferreri (Citadel)
2004Julia Schnugg (ASU)
2003Leah Gallegos (JU, USF, WF, Duke, FAU)
Katie Beal (SDSU)
Camie Bybee (UM)
Julia Schnugg (UM)
2002 Leah Gallegos (CLEM)
Cindy Schofield (WF, GMU, JU)
Erica Lewis (NCSU)
2001 Cindy Schofield (GMU, UCF, UM)
Amber Tollefson (CLEM, MD)
Jez Ratliff (NCSU)
Camie Bybee (MD)
2000Emma Breland (JU, Ore St, TX A&M)
Marte Vik Edvardsen (UM)
1999Maren Vik Edvardsen (Mercer, STET)
1998 Danielle Foard (MD)
Maren Vik Edvardsen (Furman, Syracuse)
1996Kasey McCall (App ST, JU)
Erin Grimsley (UNF)
Kelly Poole (Furman)
1995 Alex Osorio (JU)
Kelly McGrath (JU)
Jessica Driscoll (JU)
, , ,

FSU'S ALL-TIME GOLDEN GOALS

Date		Геат
Aug. 29, 2014	.Emma Koivistoat Oklahoma	State
	.Own Goal ^^vs North Car	
Oct. 31, 2013	.M. Bakowska-Mathews Notre I	Dame
Oct. 10, 2013	Dagny Brynjarsdottirat Syra	acuse
Sept. 1, 2013	Kirsten Crowley	UCF
Nov. 16, 2012	Tiffany McCarty^Texas	Tech
Oct. 14, 2012	Ines JaurenaVir	ginia
Oct. 30, 2011	Jessica Price ^^at North Car	olina
Sept. 30, 2010	Rachel LimWake F	orest
Sept. 19, 2010	Tori HusterArka	ansas
Nov. 20, 2009	Jessica Price^Texas	A&M
Oct. 22, 2009	Ella Stephan North Car	olina
Sept. 18, 2009	Toni Pressley at Flo	orida
Oct. 2, 2008	Sanna Talonenat Mary	yland
Nov. 30, 2007	Sanna Talonen^Connec	cticut
Sept. 1, 2006	Selin Kuralayat Arizona	State
	Mami Yamaguchi	
Aug. 28, 2005	Selin Kuralay at Loyola Marym	ount
	Leah GallegosSte	
Nov. 23, 2003	Leah Gallegos^at West Vir	ginia
Nov. 16, 2003	Leah Gallegos^Au	burn
Sept. 21, 2003	Julia SchnuggOle	Miss
Sept. 20, 2002	Leah GallegosCler	mson
Oct. 7, 2001	Jez Ratliff	Duke
Sept. 23, 2001	Cindy SchofieldNC	State
Oct. 17, 2000	Kristin Boyce North Car	olina
Aug. 27, 2000	Marte Vik Edvardsen	.USF
Oct. 18, 1998	Alex Osorioat Mary	yland
Oct. 6, 1998	Sally ShelgrenFlorida Internat	ional
^ denotes NCAA	A Tournament Match	
^^ denotes ACC	Tournament Match	

FSU'S ALL-TIME COMEBACK WINS

Date	Team (Rank)	Deficit	Final
Sept. 4, 2015	Texas A&M (3)	1-0	3-1
Sept. 18, 2014	Connecticut	2-0	3-2
Aug. 29, 2014	Oklahoma State	1-0	(2ot) 2-1
Dec. 6, 2013	Virginia Tech (4)	1-0	3-2
Nov. 8, 2013	North Carolina (4)	1-0	(ot) 2-1
Oct. 31, 2013	Notre Dame (19)	1-0 ((2ot) 2-1
Oct. 3, 2013	Boston College	2-0	4-3
Sept. 15, 2013	Duke (15)	1-0	2-1
Nov. 16, 2012	Texas Tech	1-0 ((2ot) 3-2
Aug. 17, 2012	Minnesota	2-0	3-2
Nov. 6, 2011	Wake Forest (9)*	1-0	(2ot) 1-1
Nov. 4, 2011	Virginia (5)	1-0	2-1
Oct. 23, 2011	Miami	2-1	4-2
Oct. 3, 2010	Duke (16)	1-0	3-1
Nov. 20, 2009	Texas A&M (23)	1-0 ((2ot) 2-1
Oct. 22, 2009	North Carolina (2)		(2ot) 3-2
Nov. 2, 2008	NC State	2-0	5-2
Nov. 30, 2007	Connecticut (24)1-	0 & 2-1 ((2ot) 3-2
Sept. 30, 2007	NC State	1-0	4-1
Nov. 24, 2006	Clemson (23)	1-0	2-1
Oct. 19, 2006		0 & 2-1	3-2
Oct. 11, 2006	Stetson	1-0	2-1
Oct. 1, 2006	Virginia Tech	1-0	2-1
Aug. 27, 2006	Portland (1)	1-0	2-1
Oct. 21, 2005	Wake Forest	1-0	4-1
Sept. 16, 2005	Florida	2-1	4-2
Aug. 28, 2005	Loyola Marymount	1-0	(2ot) 2-1
Aug. 29, 2004	Southern Cal	1-0	2-1
Aug. 27, 2004	Arizona State	1-0	3-2
Nov. 16, 2003	Auburn (16)	1-0	(ot) 2-1
Sept. 26, 2003	Maryland (14)	1-0	2-1
Sept. 27, 2002	Florida (21)	1-0	2-1
Sept. 20, 2002	Clemson (17)	3-2	(ot) 4-3
Nov. 4, 2001	Jacksonville	1-0	5-1
Oct. 7, 2001	Duke	2-0	(ot) 3-2
Sept. 30, 2001	Louisville	1-0	3-2
Sept. 21, 2001	Kansas	1-0	4-1
Sept. 17, 2001	Clemson (7)	2-1	3-2
Oct. 17, 2000	North Carolina (2)	1-0 ((2ot) 3-2
Sept. 29, 2000	Oregon State	1-0	2-1
Aug. 27, 2000	South Florida	1-0 ((2ot) 2-1
Aug. 25, 2000	Florida (6)	2-1	3-2
Oct. 18, 1998	Maryland	1-0	(ot) 3-2
Sept. 5, 1998	Syracuse	2-1	3-2
Sept. 11, 1997	South Alabama	1-0	2-1
Oct. 27, 1996	NC State	2-1	4-2
BOLD denotes			
*denotes ACC (Championship game	won in p	ks (3-1)
	•		





HIGHEST RANKING	-
NSCAA	
	/25/15; 8/28/12 - 10/16/12)
SoccerBuzz	,
SoccerTimes	
Soccer America	1 (10/13/15 - 10/20/15;
	/18/15 - 8/25/15; 11/12/13;
9/11/12 - 10	0/23/12; 8/27/06 - 9/18/06)
TopDrawerSoccer	1 (10/13/15 - 10/20/15;
12	2/8/14 - 8/25/15; 11/11/13)
CollegeSoccer.com	7 (9/03/01)
FINAL NSCAA RAN	KINGS
1995:	NR
1996:	NR
1997:	NR
1998:	NR
1999:	NR
2000:	14
2001:	20
2002:	19
2003:	
2004:	
2005:	
2006:	
2007:	
2008:	
2009:	
2010:	
2011:	
2012:	
2013:	
2014:	
2015	
2015:	
2015: ALL-TIME NSCAA R	3
	3 ANKINGS
ALL-TIME NSCAA R	ANKINGS High: 14)
ALL-TIME NSCAA R 2000 (Ranked: 10 Weeks; Sept. 11	ANKINGS High: 14) Oct. 16
ALL-TIME NSCAA R 2000 (Ranked: 10 Weeks; Sept. 11	ANKINGS High: 14) Oct. 16
ALL-TIME NSCAA R 2000 (Ranked: 10 Weeks; Sept. 1121	ANKINGS High: 14) Oct. 16
ALL-TIME NSCAA R 2000 (Ranked: 10 Weeks; Sept. 11	ANKINGS High: 14) Oct. 16
ALL-TIME NSCAA R 2000 (Ranked: 10 Weeks; Sept. 11	ANKINGS High: 14) Oct. 16
ALL-TIME NSCAA R 2000 (Ranked: 10 Weeks; Sept. 11	ANKINGS High: 14) Oct. 16
ALL-TIME NSCAA R 2000 (Ranked: 10 Weeks; Sept. 11	ANKINGS High: 14) Oct. 16
ALL-TIME NSCAA R 2000 (Ranked: 10 Weeks; Sept. 11	ANKINGS High: 14) Oct. 16
ALL-TIME NSCAA R 2000 (Ranked: 10 Weeks; Sept. 11	ANKINGS High: 14) Oct. 16
ALL-TIME NSCAA R 2000 (Ranked: 10 Weeks; Sept. 11	ANKINGS High: 14) Oct. 16
ALL-TIME NSCAA R 2000 (Ranked: 10 Weeks; Sept. 11	ANKINGS High: 14) Oct. 16
ALL-TIME NSCAA R 2000 (Ranked: 10 Weeks; Sept. 11	ANKINGS High: 14) Oct. 16
ALL-TIME NSCAA R 2000 (Ranked: 10 Weeks; Sept. 11	ANKINGS High: 14) Oct. 16
ALL-TIME NSCAA R 2000 (Ranked: 10 Weeks; Sept. 11	ANKINGS High: 14) Oct. 16
ALL-TIME NSCAA R 2000 (Ranked: 10 Weeks; Sept. 11	ANKINGS High: 14) Oct. 16
ALL-TIME NSCAA R 2000 (Ranked: 10 Weeks; Sept. 11	ANKINGS High: 14) Oct. 16
ALL-TIME NSCAA R 2000 (Ranked: 10 Weeks; Sept. 11	ANKINGS High: 14) Oct. 16
ALL-TIME NSCAA R 2000 (Ranked: 10 Weeks; Sept. 11	ANKINGS High: 14) Oct. 16
ALL-TIME NSCAA R 2000 (Ranked: 10 Weeks; Sept. 11	ANKINGS High: 14) Oct. 16
ALL-TIME NSCAA R 2000 (Ranked: 10 Weeks; Sept. 11	ANKINGS High: 14) Oct. 16
ALL-TIME NSCAA R 2000 (Ranked: 10 Weeks; Sept. 11	ANKINGS High: 14) Oct. 16
ALL-TIME NSCAA R 2000 (Ranked: 10 Weeks; Sept. 11	ANKINGS High: 14) Oct. 16
ALL-TIME NSCAA R 2000 (Ranked: 10 Weeks; Sept. 11	ANKINGS High: 14) Oct. 16
ALL-TIME NSCAA R 2000 (Ranked: 10 Weeks; Sept. 11	ANKINGS High: 14) Oct. 16
ALL-TIME NSCAA R 2000 (Ranked: 10 Weeks; Sept. 11	ANKINGS High: 14) Oct. 16

Sept. 2112	Nov. 220
Sept. 2814	Nov. 924
Oct. 517	
2005 (Ranked: 11 Weeks;	High: 4)
Sept. 6*16	Oct. 189
Sept. 1316	Oct. 256
•	
Sept. 2012	Nov. 1 t-6
Sept. 2714	Nov. 811
Oct. 417	Dec. 6 - Final4
Oct. 119	
2006 (Ranked: 12 Weeks;	<u> High: 2 - 3 Weeks)</u>
Aug. 15 - Preseason6	Oct. 106
Sept. 52	Oct. 175
Sept. 122	Oct. 247
Sept. 192	Oct. 316
Sept. 264	Nov. 75
Oct. 35	Dec. 5 - Final4
2007 (Ranked: 12 Weeks;	<u> High: 2)</u>
Aug. 14 - Preseason6	Oct. 915
Sept. 49	Oct. 1612
Sept. 1113	Oct. 2310
Sept. 1811	Oct. 3015
Sept. 2514	Nov. 614
Oct. 217	Dec. 12 - Final
Oct. 21/	Dec. 12 - Final2
2000 /P 1 1 1 4 T/7 1	TT. 1 T. T . 1 .)
2008 (Ranked: 14 Weeks;	_
Aug. 12 - Preseason4	Oct. 79
Aug. 265	Oct. 14 8
Sept. 24	Oct. 216
Sept. 97	Oct. 286
Sept. 169	Nov. 45
Sept. 238	Nov. 116
Sept. 3011	Dec. 9 - Final6
Зера 3011	Dec. 9 - 1 mai
2000 (Bankadi 14 Waska)	High, 4 2 Wasts)
2009 (Ranked: 14 Weeks;	
Aug. 11 - Preseason6	Oct. 65
Aug. 255	Oct. 139
Sept. 15	Oct. 207
Sept. 84	Oct. 27 4
Sept. 155	Nov. 36
Sept. 225	Nov. 106
Sept. 295	Dec. 8 - Final6
1	
2010 (Ranked: 14 Weeks;	High: 5)
Aug. 10 - Preseason6	Oct. 512
Aug. 246	Oct. 12 10
•	
Aug. 315	Oct. 19
Sept. 710	Oct. 269
Sept. 1414	Nov. 29
Sept. 2113	Nov. 911
Sept. 2814	Dec. 7 - Final7
2011 (Ranked: 14 Weeks;	<u> High: 3 - 2 Weeks)</u>
Aug. 9 - Preseason5	Oct. 413
Aug. 239	Oct. 1117
Aug. 307	Oct. 18
Sept. 65	Oct. 2517
-	Nov. 1
Sept. 133	
Sept. 2010	Nov. 8
Sept. 279	Dec. 6 - Final3

2012 (Ranked: 14 Weeks; High 1 - 8 Weeks)		
Aug. 7 - Preseason4	Oct. 21	
Aug. 213	Oct. 91	
Aug. 281	Oct. 161	
Sept. 41	Oct. 233	
Sept. 111	Oct. 305	
Sept. 181	Nov. 67	
Sept. 251	Dec. 4 - Final4	
2013 (Ranked: 14 Weeks; High 2 - 2 Weeks)		
Aug. 13 - Preseason3	Oct. 83	
Aug. 273	Oct. 153	
Sept. 32	Oct. 223	
Sept. 104	Oct. 293	
Sept. 173	Nov. 53	
Sept. 243	Nov. 123	
Oct. 15	Dec. 10 - Final2	
2014 (Ranked: 14 Weeks; I	High 1 - 1 Week)	
2014 (Ranked: 14 Weeks; I Aug. 6 - Preseason2	High 1 - 1 Week) Oct. 72	
Aug. 6 - Preseason2	Oct. 72	
Aug. 6 - Preseason2 Aug. 262	Oct. 7	
Aug. 6 - Preseason 2 Aug. 26 2 Sept. 2 2	Oct. 7	
Aug. 6 - Preseason 2 Aug. 26 2 Sept. 2 2 Sept. 9 5	Oct. 7	
Aug. 6 - Preseason 2 Aug. 26 2 Sept. 2 2 Sept. 9 5 Sept. 16 5	Oct. 7	
Aug. 6 - Preseason 2 Aug. 26 2 Sept. 2 2 Sept. 9 5 Sept. 16 5 Sept. 23 5	Oct. 7	
Aug. 6 - Preseason 2 Aug. 26 2 Sept. 2 2 Sept. 9 5 Sept. 16 5 Sept. 23 5	Oct. 7	
Aug. 6 - Preseason 2 Aug. 26 2 Sept. 2 2 Sept. 9 5 Sept. 16 5 Sept. 23 5 Sept. 30 2 2015 (Ranked: 14 Weeks; I Aug. 5 - Preseason 1	Oct. 7	
Aug. 6 - Preseason 2 Aug. 26 2 Sept. 2 2 Sept. 9 5 Sept. 16 5 Sept. 23 5 Sept. 30 2 2015 (Ranked: 14 Weeks; I	Oct. 7	
Aug. 6 - Preseason 2 Aug. 26 2 Sept. 2 2 Sept. 9 5 Sept. 16 5 Sept. 23 5 Sept. 30 2 2015 (Ranked: 14 Weeks; I Aug. 5 - Preseason 1	Oct. 7	
Aug. 6 - Preseason 2 Aug. 26 2 Sept. 2 2 Sept. 9 5 Sept. 16 5 Sept. 23 5 Sept. 30 2 2015 (Ranked: 14 Weeks; I Aug. 5 - Preseason 1 Aug. 25 1	Oct. 7	
Aug. 6 - Preseason 2 Aug. 26 2 Sept. 2 2 Sept. 9 5 Sept. 16 5 Sept. 23 5 Sept. 30 2 2015 (Ranked: 14 Weeks; I Aug. 5 - Preseason 1 Aug. 25 1 Sept. 1 5	Oct. 7	
Aug. 6 - Preseason 2 Aug. 26 2 Sept. 2 2 Sept. 9 5 Sept. 16 5 Sept. 23 5 Sept. 30 2 2015 (Ranked: 14 Weeks; I Aug. 5 - Preseason 1 Aug. 25 1 Sept. 1 5 Sept. 8 3	Oct. 7	
Aug. 6 - Preseason 2 Aug. 26 2 Sept. 2 2 Sept. 9 5 Sept. 16 5 Sept. 23 5 Sept. 30 2 2015 (Ranked: 14 Weeks; I 1 Aug. 5 - Preseason 1 Aug. 25 1 Sept. 1 5 Sept. 8 3 Sept. 15 2	Oct. 7	

 $^{^*\,}denotes\,start\,of\,streak\,ranked\,in\,consecutive\,polls$



NATIONAL RANKINGS

WINS OVER RANKED TEAMS

NSCA A ranking	nt time of the game
Date	Site Team, Score
Nov. 27, 2015	H^No. 21 Texas A&M, 5-0
Nov. 22, 2015	H^
Nov. 6, 2015	N^^ No. 8 North Carolina, 2-1
Oct. 11, 2015	H No. 1 North Carolina, 1-0
Sept. 27, 2015	A No. 16 Notre Dame, 1-0
Sept. 24, 2015	H
Sept., 4, 2015	H No. 3 Texas A&M, 3-1
Dec. 7, 2014	N&
Dec. 5, 2014	N^
Nov. 28, 2014	H^No. 18 South Carolina, 5-0
Nov. 23, 2014	H^No. 21 UCF, 1-0
Nov. 9, 2014	N^^No. 4 Virginia, 1-0
Nov. 7, 2014	N^^
Oct. 12, 2014	H No. 9 Virginia Tech, 2-1
Sept. 28, 2014	HNo. 3 Virginia, 1-0
Aug. 22, 2014	HNo. 11 Portland, 1-0
Dec. 6, 2013	N^ No. 4 Virginia Tech, 3-2
Nov. 21, 2013	H^No. 22 Ole Miss, 3-1
Nov. 10, 2013	N^^ No. 6 Virginia Tech, 1-0
Nov. 8, 2013	N^^ No. 4 North Carolina, 2-1 (ot)
Oct. 31, 2013	H No. 19 Notre Dame, 2-1 (20t)
Oct. 24, 2013	ANo. 4 Virginia Tech, 2-1
Sept. 18. 2013	HNo. 5 North Carolina, 1-0
Sept. 15, 2013	A No. 12 Duke, 2-1
Sept. 1, 2013	HNo. 17 UCF, 1-0 (ot)
Aug. 30, 2013	A No. 8 Florida, 3-0
Nov. 18, 2012	H^No. 15 Texas A&M, 4-0
Oct. 28, 2012	H^^No. 21 Boston College, 4-0
Oct. 21, 2012	ANo. 5 Maryland, 1-0
Oct. 14, 2012	H No. 13 Virginia, 1-0 (ot)
Oct. 11, 2012	H No. 19 Virginia Tech, 1-0
Sept. 27, 2012	ANo. 9 North Carolina, 1-0
Sept. 16, 2012	HNo. 14 Wake Forest, 1-0
Sept. 13, 2012	HNo. 2 Duke, 1-0
Aug. 31, 2012	H No. 22 Florida, 1-0
Aug. 24, 2012	A No. 9 UCF, 1-0
Nov. 8, 2011	H^No. 8 Virginia, 3-0
Nov. 4, 2011	N^^No. 5 Virginia, 2-1
Oct. 30, 2011	A^^No. 11 North Carolina, 1-0 (20t)
Oct. 16, 2011	HNo. 9 Boston College, 1-0
Sept. 9, 2011	A
Sept. 2, 2011	H
Aug. 19, 2011	A
Nov. 20, 2010	H^No. 12 Marquette, 3-0
Nov. 14, 2010	H^No. 25 South Florida, 2-1
Oct 31, 2010	ANo. 11 Boston College, 1-0
Oct 3, 2010	HNo. 16 Duke, 3-1
Sept. 30, 2010	HNo. 19 Wake Forest, 1-0
Aug. 20, 2010	ANo. 18 Washington State, 1-0
Nov. 20, 2009	H^No. 22 Texas A&M, 2-1 (20t)
Nov. 6, 2009	N^^ No. 14 Virginia Tech, 2-0
Nov. 1, 2009	A
Oct. 22, 2009 Sept. 27, 2009	
Sept. 27, 2009 Sept. 24, 2009	HNo. 3 Boston College, 3-2 HNo. 9 Maryland, 2-1
Sept. 18, 2009	ANo. 7 Florida, 1-0 (ot)
Sept. 13, 2009	HNo. 24 UAB, 8-0
Sept. 4, 2009	HNo. 10 Penn State, 2-1
Nov. 22, 2008	H^No. 10 Boston College, 1-0
Oct. 19, 2008	HNo. 9 Duke, 5-2
Oct. 16, 2008	HNo. 16 Wake Forest, 5-0
Oct. 5, 2008	ANo. 14 Boston College, 1-0
•	3.7

Aug. 31, 2008	N No. 12 Connecticut, 3-0
Aug. 29, 2008	ANo. 9 Penn State, 4-1
Dec. 7, 2007	N^ No. 11 Notre Dame, 3-2
Nov. 30, 2007	H^No. 24 Connecticut, 3-2 (2ot)
Nov. 23, 2007	H^ No. 7 Texas, 4-0
Nov. 9, 2007	N^^No. 22 Wake Forest, 5-2
Nov. 7, 2007	N^^No. 15 Boston College, 1-0
Nov. 1, 2007	A No. 25 Clemson, 2-0
Oct. 14, 2007	HNo. 7 Boston College, 1-0
Nov. 24, 2006	H^No. 21 Clemson, 2-1
Nov. 19, 2006	H^No. 15 Illinois, 1-0
Nov. 12, 2006	H^ No. 24 California, 3-1
Oct. 19, 2006	ANo. 19 Wake Forest, 3-2
Aug. 27, 2006	HNo. 1 Portland, 2-1
Nov. 20, 2005	H^No. 6 California, 2-1
Nov. 2, 2005	N^^ No. 23 Clemson, 4-0
Oct. 29, 2005	A No. 23 Clemson, 3-0
Oct. 23, 2005	HNo. 6 Duke, 2-1 (20t)
Oct. 21, 2005	HNo. 23 Wake Forest, 4-1
Oct. 9, 2005	HNo. 10 Boston College, 3-0
Sept. 16, 2005	A No. 13 Florida, 4-2
Sept. 17, 2004	H No. 10 Clemson, 2-1
Aug. 27, 2004	HNo. 16 Arizona State, 3-2
Nov. 28, 2003	A^ No. 8 Florida, 1-0
Nov. 23, 2003	A^ . No. 10 West Virginia, 3-2 (2ot)
Nov. 7, 2003	N^^No. 25 Maryland, 1-0
Oct. 10, 2003	HNo. 15 Duke, 3-0
Oct. 25, 2002	ANo. 22 Maryland, 1-0
Oct. 18, 2002	ANo. 20 NC State, 5-1
Sept. 17, 2001	A No. 9 Clemson, 3-2
Nov. 12, 2000	A^ No. 11 Florida, 2-1
Oct. 17, 2000	HNo. 3 North Carolina, 3-2 (2ot)
Oct. 7, 2000	HNo. 20 Wake Forest, 2-0
Sept. 10, 2000	H No. 7 Texas A&M, 4-1
Aug. 25, 2000	H No. 10 Florida, 3-2
Oct. 27, 1996	HNo. 18 NC State, 4-2
Oct. 20, 1996	H No. 10 Clemson, 1-0

& denotes NCAA Tournament National Championship Game ^ denotes NCAA Tournament Match

 $\land \land \ denotes \ ACC \ Tournament \ Match$



ENDOWED SCHOLARSHIPS



TALBOT "SANDY" D'ALEMBERTE SCHOLARSHIP

Former Florida State University President Talbot "Sandy" D'Alemberte appreciates the contribution that competitive sports can make to strengthen the intellect as well as the body. A classic Renaissance Man, President D'Alemberte enhanced the entire range of University initiatives through his own personal generosity. With a major gift, he propelled the Seminole Boosters Dynasty Campaign forward by establishing a fully endowed Scholarship for Seminole Women's Soccer.



BRENT SEMBLER "GOALKEEPER POSITION" SCHOLARSHIP

Vice Chairman of the Sembler Company, one of the country's most recognized shopping center development and management companies, Brent Sembler is among the most familiar names and faces in the highest echelons of Florida politics and finance. As renowned philanthropists, Brent and Debbie Sembler are relentless fundraisers for a range of charitable causes. Brent played Club Soccer for the Seminoles as a student in the late 1970s and has continued to

follow and encourage support for the sport among young people. Brent has expressed his love for the sport and for his University by endowing a Named Position Scholarship for Seminole Women's Soccer. The starting goalkeeper at FSU will now carry the Brent Sembler Scholarship.



CHARLES & DIANE MORRIS SCHOLARSHIP

A 1970 West Point graduate, Colonel Charles A. Morris, Ed.D., FSU 1994, honorably served our nation over a distinguished 27-year Army career. Diane faithfully served FSU from 1990-94 as an honored academic advisor in the Department of Psychology while Chuck commanded the Army ROTC Seminole Battalion. The Morris' returned to FSU in 1997 and Chuck began work in the Department of Athletics. Chuck and Diane

became fans of Florida State soccer and recognized the importance of providing scholarships for future generations of student-athletes. As an expression of their loyalty, commitment and admiration for FSU, they have endowed the outside right forward position.



LES & RUTH AKERS SCHOLARSHIP

Successful businessman, tireless fundraiser for Seminole Athletics and leader in all areas of FSU alumni involvement, Les Akers and his wife Ruth, holder of a graduate degree in music, have expressed their love for the University by endowing a scholarship for soccer.



HUNTER MCINTOSH

After playing professional tennis for several years, former FSU student-athlete Hunter McIntosh decided to endow an athletic scholarship for soccer to show his support for women's athletics here at Florida State. Throughout his lifetime, he never lost his love or commitment to Seminole Athletics. Hunter's feeling for FSU can be summed up in his own words of "Once a Nole, always a Nole".



LOUIS J. & MARION T. TAORMINA SCHOLARSHIP

Marion Taormina Hargett ('93) and Louis Charles Taormina ('96) have endowed this scholarship in honor of their parents, Louis Joseph Taormina and Marion Thomson Taormina who were passionate sports fans and dedicated and loving parents. Their gift is in gratitude for the endless love, support and guidance provided by their parents and for exposing them to all types of academic and athletic activities, but the sport that the entire family embraced the most was soccer with Lou coaching

both his daughter's and son's soccer teams. This scholarship reinforces their parents' core values of participation in athletics, hard work in the classroom and dedication to being an active member in the community. As parents of FSU graduates, Marion and Lou adopted FSU and this scholarship serves as a lasting memory of their love and admiration for this University.



Enthusiastic Tallahassee business leaders formed the first Seminole Boosters organization in the summer of 1951. Their purpose was to support an ambitious Seminole football program rapidly growing in popularity. A brand new stadium and increasing program costs motivated the Boosters to make fundraising their first priority, a priority that remains their primary purpose.

Today, Seminole Boosters, Inc. is one of the leading collegiate athletic fundraising organizations in America. Contributors account for more than \$13 million in annual funds, plus at least \$10 million per year in capital gifts. The Seminole Boosters Scholarship Endowment has nearly \$50 million under management, and the Boosters are involved with a wide range of enterprises including affinity programs, logos & licensing, gameday parking, concessions, the University Center Club, skybox management and the construction of athletic facilities.

Florida State Athletics provides each of our men's and women's teams with the maximum number of scholarships allowed by the NCAA. In addition to the field competitors, scholarships are also provided to student trainers, managers and graduate assistants who are vital to an athletic program.

The last 20 years have seen a threefold rise in the cost of athletic scholarships at Florida State. Today, more than \$350,000 is needed to permanently endow a Florida State athletic scholarship. Most of the top public universities with whom Florida State competes and to whom we are compared, have endowed all of their athletic scholarships.

Established in 1986 under the direction of William M. Parker of Clearwater, the Seminole Boosters Endowed Scholarship Program is the final step toward perpetual funding of all scholarships for student-athletes at Florida State. Those individuals who contribute to the endowment fund for athletic scholarships at Florida State University gain membership in the Seminole Heritage Foundation.

Thanks to the efforts of former FSU President Talbot "Sandy" D'Alemberte, Les and Ruth Akers, Charles and Diane Morris, Hunter McIntosh, Brent Sembler and Louis and Marion Taormina an effort has now begun to ensure the endowment of the Florida State soccer program.





ALL-TIME LETTERWINNERS

Courtney Asbra	1999
Marta Bakowska-Mathews	2011-14
Katie Beal	
Jessica Bell	
Olivia Bergau	
Katie Bolinsky	2000
Angela Bonaffino	1996-99
Kristin Boyce	2000-03
Emma Breland	
Caroline Brockmeier	
Tiana Brockway	
Erin Brown	
Micah Brown	2010
Rachel Brown	2007
Jordan Bryant	2005
Dagny Brynjarsdottir	2011-14
Kara Buono	
Janet Burke	2000-01
Camie Bybee	2001-04
Stephanie Byrd	1995
C Marion Cagle	2001-04
Megan Campbell	2013-15
Abby Carr	
Monterae Carter	
Janice Cayman	
Taryn Cervi	1997
Christina (CC) Cobb	
Shannon Coe	
Megan Connolly	
Summer Corum	
Sarah Crawford	
Marisha Crowe	2000
Kirsten Crowley	
Alex Crown	
D Amanda DaCosta	2007 10
Stephanie Dame	2007-10
Victoria Damren	
Sarah Deacon	
Leslie Del Rio	
Dana Denker	
Kimmy Diaz	
	6, 08-09
Stephanie Dietrich	6, 08-09 1997-00
Stephanie Dietrich	6, 08-09 1997-00 201 5 2013-14
Stephanie Dietrich	6, 08-09 1997-00 201 5 2013-14
Stephanie Dietrich	6, 08-09 1997-00 201 5 2013-14 1995-98
Stephanie Dietrich Dallas Dorosy Nickolette Driesse Essica Driscoll Kelly Duffek	06, 08-09 1997-00 201 5 2013-14 1995-98 1995-96
Stephanie Dietrich Dallas Dorosy Nickolette Driesse Jessica Driscoll	6, 08-09 1997-00 2015 2013-14 1995-98 1995-96
Stephanie Dietrich Dallas Dorosy Nickolette Driesse Jessica Driscoll Kelly Duffek Sara Dunlap Heather Dyche	06, 08-09 1997-00 2015 2013-14 1995-98 1995-96 2000 1998-01
Stephanie Dietrich Dallas Dorosy Nickolette Driesse	06, 08-09 1997-00 2015 2013-14 1995-98 1995-96 2000 1998-01
Stephanie Dietrich Dallas Dorosy Nickolette Driesse	06, 08-09 1997-00 2015 2013-14 1995-98 1995-96 2000 1998-01
Stephanie Dietrich Dallas Dorosy Nickolette Driesse Jessica Driscoll Kelly Duffek Sara Dunlap Heather Dyche E Lizzie Easton Maren Vik Edvardsen Marte Vik Edvardsen Becky Edwards	1997-00 1997-00 1997-00 1997-00 1995-98 1995-96 1998-01 1998-01 1998-01 1998-01 1998-01
Stephanie Dietrich Dallas Dorosy Nickolette Driesse	1997-00 1997-00 1997-00 1997-00 1995-98 1995-96 1998-01 1998-01 1998-01 1998-01 1998-01
Stephanie Dietrich Dallas Dorosy Nickolette Driesse Jessica Driscoll Kelly Duffek Sara Dunlap Heather Dyche E Lizzie Easton Maren Vik Edvardsen Marte Vik Edvardsen Becky Edwards Macayla Edwards Macayla Edwards	196, 08-09 1997-00 2015 2013-14 1995-98 1995-96 2000 1998-01 1998-01 1998-01 2006-09 2015
Stephanie Dietrich Dallas Dorosy Nickolette Driesse Jessica Driscoll Kelly Duffek Sara Dunlap Heather Dyche E Lizzie Easton Maren Vik Edvardsen Marte Vik Edvardsen Becky Edwards Macayla Edwards F Alli Ferreri	16, 08-09 1997-00 1997-00 1997-00 1919-191 1995-98 1995-96 1998-01 1998-01 1998-01 1998-01 2006-09 1998-01
Stephanie Dietrich Dallas Dorosy Nickolette Driesse Jessica Driscoll Kelly Duffek Sara Dunlap Heather Dyche E Lizzie Easton Maren Vik Edvardsen Marte Vik Edvardsen Becky Edwards Macayla Edwards F Alli Ferreri Jamia Fields	1998-01 1998-01 1995-98 1995-96 1998-01 1998-01 2006-09 2015
Stephanie Dietrich Dallas Dorosy Nickolette Driesse	1997-00 1997-00 1997-00 1997-00 1998-01 1998-01 1998-01 2006-09 2002-05 2001-14
Stephanie Dietrich Dallas Dorosy Nickolette Driesse Jessica Driscoll Kelly Duffek Sara Dunlap Heather Dyche E Lizzie Easton Maren Vik Edvardsen Marte Vik Edvardsen Becky Edwards Macayla Edwards F Alli Ferreri Jamia Fields Nicole Fischer Danielle Foard	1997-00 1997-00 1997-00 1997-00 1998-01 1998-01 1998-01 2006-09 2015 2002-05 2011-14 2097-00
Stephanie Dietrich Dallas Dorosy Nickolette Driesse Jessica Driscoll Kelly Duffek Sara Dunlap Heather Dyche E Lizzie Easton Maren Vik Edvardsen Marte Vik Edvardsen Becky Edwards Macayla Edwards F Alli Ferreri Jamia Fields Nicole Fischer Danielle Foard Ashlee Fontes	1997-00 1997-02 1997-00 1997-00 1998-01 1998-01 1998-01 2006-09 2002-05 2011-14 2012 1999-02
Stephanie Dietrich Dallas Dorosy Nickolette Driesse Piessica Driscoll Kelly Duffek Sara Dunlap Heather Dyche E Lizzie Easton Maren Vik Edvardsen Marte Vik Edvardsen Becky Edwards Macayla Edwards F Alli Ferreri Jamia Fields Nicole Fischer Danielle Foard Ashlee Fontes Jill Ford	1997-08 1997-09 1997-09 1997-09 1998-01 1998-01 1998-01 1998-01 2006-09 2011-14 2012 1997-02
Stephanie Dietrich Dallas Dorosy Nickolette Driesse Jessica Driscoll Kelly Duffek Sara Dunlap Heather Dyche E Lizzie Easton Maren Vik Edvardsen Marte Vik Edvardsen Becky Edwards Macayla Edwards F Alli Ferreri Jamia Fields Nicole Fischer Danielle Foard Ashlee Fontes	1995-98 1997-00 1997-00 1998-01 1998-01 1998-01 1998-01 1998-01 2006-09 2012 2001-14 2012-1997-00 1999-02
Stephanie Dietrich Dallas Dorosy Nickolette Driesse Jessica Driscoll Kelly Duffek Sara Dunlap Heather Dyche E Lizzie Easton Maren Vik Edvardsen Marte Vik Edvardsen Becky Edwards Macayla Edwards F Alli Ferreri Jamia Fields Nicole Fischer Danielle Foard Ashlee Fontes Jill Ford Holly Fritz.	1998-01 1998-01 1998-01 1998-01 1998-01 1998-01 2006-05 2015 2011-14 2012 1997-00 1999-02
Stephanie Dietrich Dallas Dorosy Nickolette Driesse Jessica Driscoll Kelly Duffek Sara Dunlap Heather Dyche E Lizzie Easton Maren Vik Edvardsen Becky Edwards Macayla Edwards F Alli Ferreri Jamia Fields Nicole Fischer Danielle Foard Ashlee Fontes Jill Ford Holly Fritz. G Leah Gallegos	1995-98 1997-00 1997-00 1998-01 1998-01 1998-01 1998-01 1998-01 2006-09 2015 2002-05 2011-14 2012 1997-00 1999-02 1997-02
Stephanie Dietrich Dallas Dorosy Nickolette Driesse Jessica Driscoll Kelly Duffek Sara Dunlap Heather Dyche E Lizzie Easton Maren Vik Edvardsen Marte Vik Edvardsen Becky Edwards Macayla Edwards F Alli Ferreri Jamia Fields Nicole Fischer Danielle Foard Ashlee Fontes Jill Ford Holly Fritz. G Leah Gallegos Shane Gallo	1997-00 1997-00 1997-00 1997-00 1998-01 1998-01 1998-01 1998-01 2006-09 2015 2002-05 2011-14 2012 1997-00 1999-02 1997-00 1997-00 2002-04 2002-05
Stephanie Dietrich Dallas Dorosy Nickolette Driesse Jessica Driscoll Kelly Duffek Sara Dunlap Heather Dyche E Lizzie Easton Maren Vik Edvardsen Maret Vik Edvardsen Becky Edwards Macayla Edwards F Alli Ferreri Jamia Fields Nicole Fischer Danielle Foard Ashlee Fontes Jill Ford Holly Fritz. G Leah Gallegos Shane Gallo Jenny Garcia	1997-00 1997-00 1997-00 1997-00 1998-01 1998-01 1998-01 2002-05 2011-14 2002-05 2011-201 1997-00 1999-02 1997-02 2012-05 20
Stephanie Dietrich Dallas Dorosy Nickolette Driesse Jessica Driscoll Kelly Duffek Sara Dunlap Heather Dyche E Lizzie Easton Maren Vik Edvardsen Maret Vik Edvardsen Becky Edwards Macayla Edwards F Alli Ferreri Jamia Fields Nicole Fischer Danielle Foard Ashlee Fontes Jill Ford Holly Fritz. G Leah Gallegos Shane Gallo Jenny Garcia Ansley Gascoigne	1995-98 1997-00 1998-01 1998-01 1998-01 1998-01 1998-01 2006-09 2015 2011-14 2012 1997-06 1999-02 1997-98 2015
Stephanie Dietrich Dallas Dorosy Nickolette Driesse Jessica Driscoll Kelly Duffek Sara Dunlap Heather Dyche E Lizzie Easton Maren Vik Edvardsen Becky Edwards Macayla Edwards F Alli Ferreri Jamia Fields Nicole Fischer Danielle Foard Ashlee Fontes Jill Ford Holly Fritz. G Leah Gallegos Shane Gallo Jenny Garcia Ansley Gascoigne Tori George 20	1997-00 1997-00 1998-01 1998-01 1998-01 1998-01 1998-01 1998-01 2006-09 2015 2011-14 2012 1997-00 1998-01 2006-09 2015
Stephanie Dietrich Dallas Dorosy Nickolette Driesse Jessica Driscoll Kelly Duffek Sara Dunlap Heather Dyche E Lizzie Easton Maren Vik Edvardsen Maret Vik Edvardsen Becky Edwards Macayla Edwards Mili Ferreri Jamia Fields Nicole Fischer Danielle Foard Ashlee Fontes Jill Ford Holly Fritz. G Leah Gallegos Shane Gallo Jenny Garcia Ansley Gascoigne Tori George 20 Libby Gianeskis	1995-98 1997-00 1998-01 1998-01 1998-01 1998-01 1998-01 2006-09 2015 2002-05 2011-14 2012 1997-00 1999-02 1997-98 2000-02 2000-02 2004-07
Stephanie Dietrich Dallas Dorosy Nickolette Driesse Jessica Driscoll Kelly Duffek Sara Dunlap Heather Dyche E Lizzie Easton Maren Vik Edvardsen Marte Vik Edvardsen Becky Edwards Macayla Edwards Macayla Edwards F Alli Ferreri Jamia Fields Nicole Fischer Danielle Foard Ashlee Fontes Jill Ford Holly Fritz. G Leah Gallegos Shane Gallo Jenny Garcia Ansley Gascoigne Tori George 20 Libby Gianeskis Katya Golkman	1997-00 1997-00 1997-00 1997-00 1998-01 1998-01 1998-01 1998-01 2002-05 2011-14 1997-00 1999-02 1997-08 1998-01 2000-02 1999-02 2010-01
Stephanie Dietrich Dallas Dorosy Nickolette Driesse Jessica Driscoll Kelly Duffek Sara Dunlap Heather Dyche E Lizzie Easton Maren Vik Edvardsen Maret Vik Edvardsen Becky Edwards Macayla Edwards F Alli Ferreri Jamia Fields Nicole Fischer Danielle Foard Ashlee Fontes Jill Ford Holly Fritz. G Leah Gallegos Shane Gallo Jenny Garcia Ansley Gascoigne Tori George Z0 Libby Gianeskis Katya Gokhman Haylie Grant	1997-06 1997-08 1997-09 1998-01 1998-01 1998-01 1998-01 1998-01 2002-05 2011-14 2012 1997-08 2012 1997-08 2012 2002-04
Stephanie Dietrich Dallas Dorosy Nickolette Driesse Jessica Driscoll Kelly Duffek Sara Dunlap Heather Dyche E Lizzie Easton Maren Vik Edvardsen Marte Vik Edvardsen Becky Edwards Macayla Edwards Macayla Edwards Micole Fischer Danielle Foard Ashlee Fontes Jilli Ford Holly Fritz G Leah Gallegos Shane Gallo Jenny Garcia Ansley Gascoigne Tori George Tori George Libby Gianeskis Katya Gokhman Haylie Grant Amanda Green Erin Griissel	1997-00 1997-00 1998-01 1998-01 1998-01 1998-01 1998-01 2002-05 2001-14 2002-05 2002-05 2002-05 2002-05 2002-05 2002-05 2004-07 2010-11 2014-15 201999-02
Stephanie Dietrich Dallas Dorosy Nickolette Driesse Jessica Driscoll Kelly Duffek Sara Dunlap Heather Dyche E Lizzie Easton Maren Vik Edvardsen Marte Vik Edvardsen Becky Edwards Macayla Edwards Mili Ferreri Jamia Fields Nicole Fischer Danielle Foard Ashlee Fontes Jill Ford Holly Fritz. G Leah Gallegos Shane Gallo Jenny Garcia Ansley Gascoigne Tori George 20 Libby Gianeskis Katya Gokhman Haylie Grant Haylie Grant Amanda Green	1997-00 1997-00 1998-01 1998-01 1998-01 1998-01 1998-01 2002-05 2001-14 2002-05 2002-05 2002-05 2002-05 2002-05 2002-05 2004-07 2010-11 2014-15 201999-02
Stephanie Dietrich Dallas Dorosy Nickolette Driesse Jessica Driscoll Kelly Duffek Sara Dunlap Heather Dyche E Lizzie Easton Maren Vik Edvardsen Marte Vik Edvardsen Becky Edwards Macayla Edwards Macayla Edwards Micole Fischer Danielle Foard Ashlee Fontes Jilli Ford Holly Fritz G Leah Gallegos Shane Gallo Jenny Garcia Ansley Gascoigne Tori George Tori George Libby Gianeskis Katya Gokhman Haylie Grant Amanda Green Erin Griissel	1997-00 1997-00 1998-01 1998-01 1998-01 1998-01 1998-01 2002-05 2002-05 2010-11 2000-02 2010-11 2014-15 2011-14

H	****
Debbie Hahn	
Michaela Hahn	
Janey Hallberg	
Ashley Halter	199/-00
Dria Hampton	2012
Rylee Hart	
Allison HoganKahlia Hogg	2012 12
Ari Hudson	2012-13
Kelly Huff	1005 06
Rreezy Hunn	2000-10
Breezy Hupp	2009-10
Tota riustei	. 2006-11
I	
Gina Iacovella	1999
Iraia Iturregi	
iraia iturregi	2000
J	
Ines Jaurena	2000 12
Elin Jensen	
Jordan Johnson	
Kim Johnson	
Meredith Jones	
Melissa Juhl	1005.08
Menssa Juni	1773-70
K	
Kassey Kallman	2010 12
Marissa Kazbour	2007 00
Morgan Kennedy	2017
Nora Kervroedan	2012 12
Eirin Kleppa	
Emma Koivisto	
Selin Kuralay	2005 06
Seiiii Kuraiay	2005-06
L	
Casey Lademann	2007
Julie Lancos	
Janine Lavoie Erica Lewis	
Rachel Lim.	
Racifet Litti	2007 10
Vulia Lanaz	
Yulie Lopez	2013
Katie Lunn	2013 1995-97
	2013 1995-97
Katie LunnLauren Lynch	2013 1995-97
Katie LunnLauren Lynch	2013 1995-97 1995-98
Katie LunnLauren Lynch	2013 1995-97 1995-98 2006
Katie Lunn Lauren Lynch M Brittney Marriott Trish Martin	2013 1995-97 1995-98 2006 1999
Katie Lunn Lauren Lynch M Brittney Marriott Trish Martin Margo McAuley	2013 1995-97 1995-98 2006 1999 . 2007-08
Katie Lunn Lauren Lynch M Brittney Marriott Trish Martin Margo McAuley Kasey McCall	2013 1995-97 1995-98 2006 1999 . 2007-08 1996-97
Katie Lunn	2013 1995-97 1995-98 2006 1999 .2007-08 1996-97 09, 11-12
Katie Lunn Lauren Lynch M Brittney Marriott Trish Martin Margo McAuley Kasey McCall Tiffany McCarty. 2008- Anna McClung	2013 1995-97 1995-98 2006 1999 . 2007-08 1996-97 09, 11-12 2013
Katie Lunn	2013 1995-97 1995-98 2006 1999 . 2007-08 1996-97 09, 11-12 2013 2003-05
Katie Lunn Lauren Lynch M Brittney Marriott Trish Martin Margo McAuley Kasey McCall Tiffany McCarty. 2008- Anna McClung. Rachel McDowell Kelly McGrath	2013 1995-97 1995-98 2006 1999 . 2007-08 1996-97 1996-97 1995-97 2003-05 1995
Katie Lunn Lauren Lynch M Brittney Marriott Trish Martin Margo McAuley Kasey McCall Tiffany McCarty	2013 1995-97 1995-98 2006 1999 . 2007-08 1996-97 09, 11-12 2013 2003-05 1995 2001-04
Katie Lunn Lauren Lynch M Brittney Marriott Trish Martin Margo McAuley Kasey McCall Tiffany McCarty. 2008- Anna McClung. Rachel McDowell Kelly McGrath	2013 1995-97 1995-98 2006 1999 .2007-08 1996-97 09, 11-12 2013 2003-05 1995 2001-04 .2007, 09
Katie Lunn Lauren Lynch M Brittney Marriott Trish Martin Margo McAuley Kasey McCall Tiffany McCarty Anna McClung Rachel McDowell Kelly McGrath Joy McKenzie Erin McNulty	2013 1995-97 1995-98 2006 1999 .2007-08 1996-97 09, 11-12 2013 2003-05 1995 2001-04 .2007, 09
Katie Lunn Lauren Lynch M Brittney Marriott Trish Martin Margo McAuley Kasey McCall Tiffany McCarty. 2008- Anna McClung Rachel McDowell Kelly McGrath Joy McKenzie Erin McNulty Nichole Mercier Cassie Miller	2013 1995-97 1995-98 2006 199 2013 2003-05 1995 2001-04 2010 2010
Katie Lunn Lauren Lynch M Brittney Marriott Trish Martin Margo McAuley Kasey McCall Tiffany McCarty. 2008- Anna McClung Rachel McDowell Kelly McGrath Joy McKenzie Erin McNulty Nichole Mercier Cassie Miller Kate Milstead	2013 1995-97 1995-98 2006 2007-08 1996-97 09, 11-12 2013 2003-05 2001-04 .2007, 09 2010 2014-15 .2007-08
Katie Lunn Lauren Lynch M Brittney Marriott Trish Martin Margo McAuley Kasey McCall Tiffany McCarty Anna McClung Rachel McDowell Kelly McGrath Joy McKenzie Erin McNulty Nichole Mercier Cassie Miller Kate Milstead Ali Mims 20	2013 1995-97 1995-9820061999 .2007-08 1996-97 09, 11-122013 2003-051995 2001-04 .2007, 092010 2014-15 .2007-08 01, 05-06
Katie Lunn Lauren Lynch M Brittney Marriott Trish Martin Margo McAuley Kasey McCall Tiffany McCarty. 2008- Anna McClung Rachel McDowell Kelly McGrath Joy McKenzie Erin McNulty Nichole Mercier Cassie Miller Kate Milstead	2013 1995-97 1995-9820061999 .2007-08 1996-97 09, 11-122013 2003-052013 2001-04 .2007,092010 .2014-15 .2007-08 01, 05-06 .2009-10
Katie Lunn Lauren Lynch M Brittney Marriott Trish Martin Margo McAuley Kasey McCall Tiffany McCarty. 2008- Anna McClung Rachel McDowell Kelly McGrath Joy McKenzie Erin McNulty Nichole Mercier Cassie Miller Kate Milstead Ali Mims 20 Tiffani Mullen Hikaru Murakami	2013 1995-97 1995-9820061999 .2007-08 1996-97 09, 11-122013 .2001-04 .2007, 092010 .2014-15 .2007-08 .2007-08 .2007-08 .2009-10 .2011-14
Katie Lunn Lauren Lynch M Brittney Marriott Trish Martin Margo McAuley Kasey McCall Tiffany McCarty Anna McClung Rachel McDowell Kelly McGrath Joy McKenzie Erin McNulty Nichole Mercier Cassie Miller Kate Milstead Ali Mims 20 Tifani Mullen	2013 1995-97 1995-982006199920172013 2003-05 2001-04 .2007, 0920102014-152014-152007-08 01, 05-06099-102011-14
Katie Lunn Lauren Lynch M Brittney Marriott Trish Martin Margo McAuley Kasey McCall Tiffany McCarty. 2008- Anna McClung Rachel McDowell Kelly McGrath Joy McKenzie Erin McNulty. Nichole Mercier Cassie Miller Kate Milstead Ali Mims 20 Tifani Mullen Hikaru Murakami April Murphy	2013 1995-97 1995-982006199920172013 2003-05 2001-04 .2007, 0920102014-152014-152007-08 01, 05-06099-102011-14
Katie Lunn Lauren Lynch M Brittney Marriott Trish Martin Margo McAuley Kasey McCall Tiffany McCarty. 2008- Anna McClung Rachel McDowell Kelly McGrath Joy McKenzie Erin McNulty Nichole Mercier Cassie Miller Kate Milstead Ali Mims 20 Tifani Mullen Hikaru Murakami April Murphy Paige Murray N	2013 1995-97 1995-98200619992013 2003-05 2003-05 2001-04 .2007, 092010 2014-15 .2007-08 01, 05-06 .2009-10 .2011-14 1997-002005
Katie Lunn Lauren Lynch M Brittney Marriott Trish Martin Margo McAuley Kasey McCall Tiffany McCarty Anna McClung Rachel McDowell Kelly McGrath Joy McKenzie Erin McNulty Nichole Mercier Cassie Miller Kate Milstead Ali Mins 20 Tifani Mullen Hikaru Murakami April Murphy Paige Murray	2013 1995-97 1995-98200619992013 2003-05 2003-05 2001-04 .2007, 092010 2014-15 .2007-08 01, 05-06 .2009-10 .2011-14 1997-002005
Katie Lunn Lauren Lynch M Brittney Marriott Trish Martin Margo McAuley Kasey McCall Tiffany McCarty. 2008- Anna McClung Rachel McDowell Kelly McGrath Joy McKenzie Erin McNulty Nichole Mercier Cassie Miller Kate Milstead Ali Mims 20 Tifani Mullen Hikaru Murakami April Murphy Paige Murray N	2013 1995-97 1995-98200619992013 2003-05 2003-05 2001-04 .2007, 092010 2014-15 .2007-08 01, 05-06 .2009-10 .2011-14 1997-002005
Katie Lunn Lauren Lynch M Brittney Marriott Trish Martin Margo McAuley Kasey McCall Tiffany McCarty. 2008- Anna McClung Rachel McDowell Kelly McGrath Joy McKenzie Erin McNulty Nichole Mercier Cassie Miller Kate Milstead Ali Mims 20 Tiffani Mullen Hikaru Murakami April Murphy Paige Murray N Molly Nye	2013 1995-97 1995-9820061999 .2007-08 1996-97 09, 11-122013 .2003-0519952010 .2014-15 .2007-08 .2007-08 .2017-08 .2017-08 .2017-08 .2017-08 .2017-08 .2017-08 .2017-08 .2017-08 .2017-08 .2017-08 .2017-09 .2017-19 .2017-19 .2017-19
Katie Lunn Lauren Lynch M Brittney Marriott Trish Martin Margo McAuley Kasey McCall Tiffany McCarty. 2008- Anna McClung. Rachel McDowell Kelly McGrath Joy McKenzie Erin McNulty. Nichole Mercier Cassie Miller Kate Milstead Ali Mims 20 Tifani Mullen Hikaru Murakami April Murphy Paige Murray N Molly Nye O Viola Odebrecht	2013 1995-97 1995-982006199920172013199519951995199519952010201020172018201720182019-102019-102019-102019-102019-102019-102015
Katie Lunn Lauren Lynch M Brittney Marriott Trish Martin Margo McAuley Kasey McCall Tiffany McCarty. 2008- Anna McClung Rachel McDowell Kelly McGrath Joy McKenzie Erin McNulty Nichole Mercier Cassie Miller Kate Milstead Ali Mims 20 Tiffani Mullen Hikaru Murakami April Murphy Paige Murray N Molly Nye	2013 1995-97 1995-982006199920172013199519951995199519952010201020172018201720182019-102019-102019-102019-102019-102019-102015
Katie Lunn Lauren Lynch M Brittney Marriott Trish Martin Margo McAuley Kasey McCall Tiffany McCarty. 2008- Anna McClung Rachel McDowell Kelly McGrath Joy McKenzie Erin McNulty Nichole Mercier Cassie Miller Kate Milstead Ali Mims 20 Tifani Mullen Hikaru Murakami April Murphy Paige Murray N Molly Nye O Viola Odebrecht Alexandra Osorio	2013 1995-97 1995-982006199920172013199519951995199519952010201020172018201720182019-102019-102019-102019-102019-102019-102015
Katie Lunn Lauren Lynch M Brittney Marriott Trish Martin Margo McAuley Kasey McCall Tiffany McCarty. 2008- Anna McClung Rachel McDowell Kelly McGrath Joy McKenzie Erin McNulty Nichole Mercier Cassie Miller Kate Milstead Ali Mims 20 Tiffani Mullen Hikaru Murakami April Murphy Paige Murray N Molly Nye O Viola Odebrecht Alexandra Osorio	2013 1995-97 1995-9820061999 .2007-08 1996-97 09, 11-122013 2003-052010 .2007-08 01, 05-06 .2007-08 01, 05-06 .2007-08 01, 05-06 .2009-10 .2011-14 1997-002015
Katie Lunn Lauren Lynch M Brittney Marriott Trish Martin Margo McAuley Kasey McCall Tiffany McCarty. 2008- Anna McClung Rachel McDowell Kelly McGrath Joy McKenzie Erin McNulty Nichole Mercier Cassie Miller Kate Milstead Ali Mims 20 Tifani Mullen Hikaru Murakami April Murphy Paige Murray N Molly Nye O Viola Odebrecht Alexandra Osorio P Christy Peacock	2013 1995-97 1995-9820061999 .2007-08 1996-97 09, 11-122013 .2003-051995201020172017201820172018201720172018201920192019201920192019201920192019201920192019
Katie Lunn Lauren Lynch M Brittney Marriott Trish Martin Margo McAuley Kasey McCall Tiffany McCarty. 2008- Anna McClung Rachel McDowell Kelly McGrath Joy McKenzie Erin McNulty Nichole Mercier Cassie Miller Kate Milstead Ali Mims 20 Tiffani Mullen Hikaru Murakami April Murphy Paige Murray N Molly Nye O Viola Odebrecht Alexandra Osorio	2013 1995-97 1995-9820061999 .2007-08 1996-97 09, 11-122013 .2003-051995201020172017201820172018201720172018201920192019201920192019201920192019201920192019
Katie Lunn Lauren Lynch M Brittney Marriott Trish Martin Margo McAuley Kasey McCall Tiffany McCarty. 2008- Anna McClung Rachel McDowell Kelly McGrath Joy McKenzie Erin McNulty Nichole Mercier Cassie Miller Kate Milstead Ali Mims 20 Tifani Mullen Hikaru Murakami April Murphy Paige Murray N Molly Nye O Viola Odebrecht Alexandra Osorio P Christy Peacock	2013 1995-97 1995-98200619992013 1996-97 09, 11-122013199519952010201020172017201720182019-102019-102019-102019-102019-102019-102019-102019-102095 1995-98
Katie Lunn Lauren Lynch M Brittney Marriott Trish Martin Margo McAuley Kasey McCall Tiffany McCarty. 2008- Anna McClung Rachel McDowell Kelly McGrath Joy McKenzie Erin McNulty Nichole Mercier Cassie Miller Kate Milstead Ali Mims 20 Tiffani Mullen Hikaru Murakami April Murphy Paige Murray N Molly Nye O Viola Odebrecht Alexandra Osorio P Christy Peacock Holly Peltzer Carson Pickett Kelley Poole	2013 1995-97 1995-9820061999 .2007-08 1996-97 09, 11-122013 2003-052010 .2014-15 .2007-08 01, 05-06 .2009-10 .2011-14 1997-002015 1995-982005 1995-98 1998-01 2004-07 .2012-151996
Katie Lunn Lauren Lynch M Brittney Marriott Trish Martin Margo McAuley Kasey McCall Tiffany McCarty. 2008- Anna McClung. Rachel McDowell Kelly McGrath Joy McKenzie Erin McNulty. Nichole Mercier Cassie Miller Kate Milstead Ali Mims 20 Tifani Mullen Hikaru Murakami April Murphy Paige Murray N Molly Nye O Viola Odebrecht Alexandra Osorio P Christy Peacock Holly Peltzer Carson Pickett Kelley Poole Jessica Poppel	2013 1995-97 1995-98200619992017199920182018199519951995199520102010201720172018201720182019-102019-102015205205
Katie Lunn Lauren Lynch M Brittney Marriott Trish Martin Margo McAuley Kasey McCall Tiffany McCarty. 2008- Anna McClung Rachel McDowell Kelly McGrath Joy McKenzie Erin McNulty Nichole Mercier Cassie Miller Kate Milstead Ali Mims 20 Tiffani Mullen Hikaru Murakami April Murphy Paige Murray N Molly Nye O Viola Odebrecht Alexandra Osorio P Christy Peacock Holly Peltzer Carson Pickett Kelley Poole	2013 1995-97 1995-98200619992017199920182018199519951995199520102010201720172018201720182019-102019-102015205205
Katie Lunn Lauren Lynch M Brittney Marriott Trish Martin Margo McAuley Kasey McCall Tiffany McCarty. 2008- Anna McClung Rachel McDowell Kelly McGrath Joy McKenzie Erin McNulty Nichole Mercier Cassie Miller Kate Milstead Ali Mims 20 Tifani Mullen Hikaru Murakami April Murphy Paige Murray N Molly Nye O Viola Odebrecht Alexandra Osorio P Christy Peacock Holly Peltzer Carson Pickett Kelley Poole Jessica Poppel Toni Pressley Jessica Price. 2008-	2013 1995-97 1995-9820061999 .2007-08 1996-97 09, 11-122013 2003-051995201020102010201020102010201020102010201020102010201020102010201020102010201020152005 1995-982005 1995-982005 1995-98 1998-01 2004-072012-151996199619992008-11
Katie Lunn Lauren Lynch M Brittney Marriott Trish Martin Margo McAuley Kasey McCall Tiffany McCarty	2013 1995-97 1995-9820061999 .2007-08 1996-97 09, 11-122013 2003-051995201020102010201020102010201020102010201020102010201020102010201020102010201020152005 1995-982005 1995-982005 1995-98 1998-01 2004-072012-151996199619992008-11
Katie Lunn Lauren Lynch M Brittney Marriott Trish Martin Margo McAuley Kasey McCall Tiffany McCarty. 2008- Anna McClung Rachel McDowell Kelly McGrath Joy McKenzie Erin McNulty Nichole Mercier Cassie Miller Kate Milstead Ali Mims 20 Tifani Mullen Hikaru Murakami April Murphy Paige Murray N Molly Nye O Viola Odebrecht Alexandra Osorio P Christy Peacock Holly Peltzer Carson Pickett Kelley Poole Jessica Poppel Toni Pressley Jessica Price. 2008-	2013 1995-97 1995-9820061999 .2007-08 1996-97 09, 11-122013 2003-0519952011 .2017-08 01, 05-06 .2007-08 01, 05-06 .2007-08 01, 05-06 .2007-08 01, 05-06 .2009-10 .2011-14 1997-002015 1995-982005 1995-982005 1995-982006 1995-98 1998-01 2004-07 .2012-15199619992011

R	
Toby Ranck	2003-06
Jez Katliff	
Armani Rice	
Lindsey Rice	
Katie Riley	2011
Teresa Rivera	2002-05
Jenni Roberts	1995
Kelly Robinson	1999
Sarah Rosseau	
Kelly Rowland	
Tony to marie	2000 00
S	
Melissa Samokishyn	2004.04
Kacy Scarpa	
Isabella Schmid	. 2012-15
Katrin Schmidt	2005-08
Julia Schnugg	2003-04
Cindy Schofield	1999-02
Erica Schuler	1995
Nicole Sedgwick	1996-97
Maike Seuren	2006
Ionni Charna	1005
Jenni Sharpe	1995
Sally Shelgren	1997-98
Ceci Shell	
Casey Short	08-10, 12
Jordan Sims	1998
Sage Sizemore	2004-06
Shannon Smith	1995
Annie Stalzer	
Ella Stephan	2000-00
Shannon Stoutamire	
Jacki Stradtman	1995
Erika Sutton	. 2007-08
Marlo Sweatman	2013
Colette Swensen	2003-06
Lauren Switzer	2007-09
Lauren Switzer	. 2007-09
Lauren Switzer	. 2007-09
Lauren Switzer	. 2007-09
Lauren Switzer	. 2007-09 1996
Lauren Switzer Autumn Swofford T Katie Talley	. 2007-09 1996 1999-02
Lauren Switzer Autumn Swofford T Katie Talley Sanna Talonen	. 2007-09 1996 1999-02 . 2007-08
Lauren Switzer Autumn Swofford T Katie Talley Sanna Talonen Becky Thompson	.2007-09 1996 1999-02 .2007-08
Lauren Switzer Autumn Swofford T Katie Talley Sanna Talonen Becky Thompson Berglind Thorvaldsdottir.	. 2007-09 1996 1999-02 . 2007-08 2006 . 2013-15
Lauren Switzer Autumn Swofford T Katie Talley Sanna Talonen Becky Thompson Berglind Thorvaldsdottir.	. 2007-09 1996 1999-02 . 2007-08 2006 . 2013-15
Lauren Switzer Autumn Swofford T Katie Talley Sanna Talonen Becky Thompson Berglind Thorvaldsdottir Kaycie Tillman.	. 2007-09 1996 1999-02 . 2007-08 2006 . 2013-15 2015
Lauren Switzer Autumn Swofford T Katie Talley	. 2007-09 1996 2007-08 2006 . 2013-15 2015
Lauren Switzer Autumn Swofford T Katie Talley Sanna Talonen Becky Thompson Berglind Thorvaldsdottir Kaycie Tillman. Amber Tollefson Justina Torres	. 2007-09 1996 1996 2007-08 2006 . 2013-15 2015 2000-03
Lauren Switzer Autumn Swofford T Katie Talley Sanna Talonen Becky Thompson Berglind Thorvaldsdottir Kaycie Tillman Amber Tollefson Justina Torres India Trotter	. 2007-09 1996 1996 2007-08 2013-15 2015 2000-03 1996-97 2003-06
Lauren Switzer Autumn Swofford T Katie Talley Sanna Talonen Becky Thompson Berglind Thorvaldsdottir Kaycie Tillman. Amber Tollefson Justina Torres	. 2007-09 1996 1996 2007-08 2013-15 2015 2000-03 1996-97 2003-06
Lauren Switzer Autumn Swofford T Katie Talley Sanna Talonen Becky Thompson Berglind Thorvaldsdottir Kaycie Tillman Amber Tollefson Justina Torres India Trotter Onnie Trusty	. 2007-09 1996 1996 2007-08 2013-15 2015 2000-03 1996-97 2003-06
Lauren Switzer Autumn Swofford T Katie Talley Sanna Talonen Becky Thompson Berglind Thorvaldsdottir. Kaycie Tillman. Amber Tollefson Justina Torres India Trotter Onnie Trusty	.2007-05 1996 1999-02 .2007-08 2006 .2013-15 2015 2000-03 1996-97 2003-06 2006
Lauren Switzer Autumn Swofford T Katie Talley Sanna Talonen Becky Thompson Berglind Thorvaldsdottir. Kaycie Tillman Amber Tollefson Justina Torres India Trotter Onnie Trusty V Jessica Vaccaro	2007-05 1996 1996 2007-08 2006 2013-15 2015-2000-03 1996-97 2003-06 2006
Lauren Switzer Autumn Swofford T Katie Talley Sanna Talonen Becky Thompson Berglind Thorvaldsdottir. Kaycie Tillman Amber Tollefson Justina Torres India Trotter Onnie Trusty V Jessica Vaccaro	2007-05 1996 1996 2007-08 2006 2013-15 2015-2000-03 1996-97 2003-06 2006
Lauren Switzer Autumn Swofford T Katie Talley Sanna Talonen Becky Thompson Berglind Thorvaldsdottir Kaycie Tillman Amber Tollefson Justina Tortes India Trotter Onnie Trusty V Jessica Vaccaro Taylor Vancil	2005 1999-02 2007-08 2006 2013-15 2015 2000-03 1996-03 2003-06 2006
Lauren Switzer Autumn Swofford T Katie Talley Sanna Talonen Becky Thompson Berglind Thorvaldsdottir Kaycie Tillman Amber Tollefson Justina Torres India Trotter Onnie Trusty V Jessica Vaccaro Taylor Vancil Kirsten van de Ven	2005-05 2007-05 1996 2007-08 2006 2015 2006 2005-07 2005-07 2005-07
Lauren Switzer Autumn Swofford T Katie Talley Sanna Talonen Becky Thompson Berglind Thorvaldsdottir Kaycie Tillman Amber Tollefson Justina Tortes India Trotter Onnie Trusty V Jessica Vaccaro Taylor Vancil	2005-05 2007-05 1996 2007-08 2006 2015 2006 2005-07 2005-07 2005-07
Lauren Switzer Autumn Swofford T Katie Talley Sanna Talonen Becky Thompson Berglind Thorvaldsdottir Kaycie Tillman Amber Tollefson Justina Torres India Trotter Onnie Trusty V Jessica Vaccaro Taylor Vancil Kirsten van de Ven Erin Vester	2005-05 2007-05 1996 2007-08 2006 2015 2006 2005-07 2005-07 2005-07
Lauren Switzer Autumn Swofford T Katie Talley Sanna Talonen Becky Thompson Berglind Thorvaldsdottir Kaycie Tillman Amber Tollefson Justina Torres India Trotter Onnie Trusty V Jessica Vaccaro Taylor Vancil Kirsten van de Ven Erin Vester	2007-05 1996 1996 2006 2006 2006 2005 2006 2005 2005 2005 2005 2005 2005 2005 2005 2005 2005
Lauren Switzer Autumn Swofford T Katie Talley Sanna Talonen Becky Thompson Berglind Thorvaldsdottir Kaycie Tillman Amber Tollefson Justina Torres India Trotter Onnie Trusty V Jessica Vaccaro Taylor Vancil Kirsten van de Ven Erin Vester W Sarah Wagenfuhr	2006 2006 2006 2015 2015 2015 2005 2005 2005 2005 2005
Lauren Switzer Autumn Swofford T Katie Talley Sanna Talonen Becky Thompson Berglind Thorvaldsdottir. Kaycie Tillman. Amber Tollefson Justina Torres India Trotter Onnie Trusty V Jessica Vaccaro Taylor Vancil Kirsten van de Ven Erin Vester W Sarah Wagenfuhr Janna Walkup	2005-08 2005-08 2005-08 2005-08 2005-08 2005-08 1995-98
Lauren Switzer Autumn Swofford T Katie Talley Sanna Talonen Becky Thompson Berglind Thorvaldsdottir Kaycie Tillman Amber Tollefson Justina Torres India Trotter Onnie Trusty V Jessica Vaccaro Taylor Vancil Kirsten van de Ven Erin Vester W Sarah Wagenfuhr	2005-08 2005-08 2005-08 2005-08 2005-08 2005-08 1995-98
Lauren Switzer Autumn Swofford T Katie Talley Sanna Talonen Becky Thompson Berglind Thorvaldsdottir. Kaycie Tillman. Amber Tollefson Justina Torres India Trotter Onnie Trusty V Jessica Vaccaro Taylor Vancil Kirsten van de Ven Erin Vester W Sarah Wagenfuhr Janna Walkup	2007-05 1996 1999-02 .2007-08 2016 2015 2015 2016 2006 2006 2005-07 1995 1995-08 1997-06
Lauren Switzer Autumn Swofford T Katie Talley Sanna Talonen Becky Thompson Berglind Thorvaldsdottir Kaycie Tillman Amber Tollefson Justina Torres India Trotter Onnie Trusty V Jessica Vaccaro Taylor Vancil Kirsten van de Ven Erin Vester W Sarah Wagenfuhr Janna Walkup Rachael Watkin Melissa Wheeler	2006-05-08 2006-07-08 2006-07-08 2006-07 2006 2006 2005-08 2005-08 1995 2005-08 2005-08 2005-08 2005-08 2005-08 2005-08 2005-08
Lauren Switzer Autumn Swofford T Katie Talley Sanna Talonen Becky Thompson Berglind Thorvaldsdottir Kaycie Tillman Amber Tollefson Justina Torres India Trotter Onnie Trusty V Jessica Vaccaro Taylor Vancil Kirsten van de Ven Erin Vester W Sarah Wagenfuhr Janna Walkup Rachael Watkin Melissa Wheeler Cheyna Williams	2006 2006 2006 2006 2006 2006 2006 2006 2005 2005 1995 2005-08 2005-08 2005-08 2005-08 2005-08 2005-08 2005-08 2005-08 2005-08
Lauren Switzer Autumn Swofford T Katie Talley Sanna Talonen Becky Thompson Berglind Thorvaldsdottir Kaycie Tillman. Amber Tollefson Justina Torres India Trotter Onnie Trusty V Jessica Vaccaro Taylor Vancil Kirsten van de Ven Erin Vester W Sarah Wagenfuhr Janna Walkup Rachael Watkin Melissa Wheeler Cheyna Williams Madison Winter	2005-08 2005-08 2006 2006 2013-15 2015-2003-06 2006 2005-07 1995 2005-08 2006 2001-12 2005-08 2006
Lauren Switzer Autumn Swofford T Katie Talley Sanna Talonen Becky Thompson Berglind Thorvaldsdottir Kaycie Tillman Amber Tollefson Justina Torres India Trotter Onnie Trusty V Jessica Vaccaro Taylor Vancil Kirsten van de Ven Erin Vester W Sarah Wagenfuhr Janna Walkup Rachael Watkin Melissa Wheeler Cheyna Williams	2005-08 2005-08 2006 2006 2013-15 2015-2003-06 2006 2005-07 1995 2005-08 2006 2001-12 2005-08 2006
Lauren Switzer Autumn Swofford T Katie Talley Sanna Talonen Becky Thompson Berglind Thorvaldsdottir. Kaycie Tillman Amber Tollefson Justina Torres India Trotter Onnie Trusty V Jessica Vaccaro Taylor Vancil Kirsten van de Ven Erin Vester W Sarah Wagenfuhr Janna Walkup Rachael Watkin Melissa Wheeler Cheyna Williams Madison Winter. Kelsey Wys.	2005-08 2005-08 2006 2006 2013-15 2015-2003-06 2006 2005-07 1995 2005-08 2006 2001-12 2005-08 2006
Lauren Switzer Autumn Swofford T Katie Talley Sanna Talonen Becky Thompson Berglind Thorvaldsdottir. Kaycie Tillman. Amber Tollefson Justina Torres India Trotter Onnie Trusty V Jessica Vaccaro Taylor Vancil Kirsten van de Ven Erin Vester W Sarah Wagenfuhr Janna Walkup Rachael Watkin Melissa Wheeler Cheyna Williams Madison Winter. Kelsey Wys.	2007-08 1996 1999-02 2007-08 2015 2015 2015 2006 2006 2005-08 1995 1995 2006 2001-13
Lauren Switzer Autumn Swofford T Katie Talley Sanna Talonen Becky Thompson Berglind Thorvaldsdottir Kaycie Tillman Amber Tollefson Justina Torres India Trotter Onnie Trusty V Jessica Vaccaro Taylor Vancil Kirsten van de Ven Erin Vester W Sarah Wagenfuhr Janna Walkup Rachael Watkin Melissa Wheeler Cheyna Williams Madison Winter Kelsey Wys Y Mami Yamaguchi	2005-08 2006 2006 2017 2016
Lauren Switzer Autumn Swofford T Katie Talley Sanna Talonen Becky Thompson Berglind Thorvaldsdottir Kaycie Tillman. Amber Tollefson Justina Torres India Trotter Onnie Trusty V Jessica Vaccaro Taylor Vancil Kirsten van de Ven Erin Vester W Sarah Wagenfuhr Janna Walkup Rachael Watkin Melissa Wheeler Cheyna Williams Madison Winter Kelsey Wys. Y Mami Yamaguchi Jennifer Yocca	2006 2007-08 2019-02 2013-15 2015-2003-06 2006 2006 2006 2005-07 1995 2005-08 1997-06 2006 2006 2006
Lauren Switzer Autumn Swofford T Katie Talley Sanna Talonen Becky Thompson Berglind Thorvaldsdottir Kaycie Tillman Amber Tollefson Justina Torres India Trotter Onnie Trusty V Jessica Vaccaro Taylor Vancil Kirsten van de Ven Erin Vester W Sarah Wagenfuhr Janna Walkup Rachael Watkin Melissa Wheeler Cheyna Williams Madison Winter Kelsey Wys Y Mami Yamaguchi	2006 2007-08 2019-02 2013-15 2015-2003-06 2006 2006 2006 2005-07 1995 2005-08 1997-06 2006 2006 2006
Lauren Switzer Autumn Swofford T Katie Talley Sanna Talonen Becky Thompson Berglind Thorvaldsdottir Kaycie Tillman. Amber Tollefson Justina Torres India Trotter Onnie Trusty V Jessica Vaccaro Taylor Vancil Kirsten van de Ven Erin Vester W Sarah Wagenfuhr Janna Walkup Rachael Watkin Melissa Wheeler Cheyna Williams Madison Winter Kelsey Wys. Y Mami Yamaguchi Jennifer Yocca	2006 2007-08 2019-02 2013-15 2015-2003-06 2006 2006 2006 2005-07 1995 2005-08 1997-06 2006 2006 2006
Lauren Switzer Autumn Swofford T Katie Talley Sanna Talonen Becky Thompson Berglind Thorvaldsdottir Kaycie Tillman. Amber Tollefson Justina Torres India Trotter Onnie Trusty V Jessica Vaccaro Taylor Vancil Kirsten van de Ven Erin Vester W Sarah Wagenfuhr Janna Walkup Rachael Watkin Melissa Wheeler Cheyna Williams Madison Winter Kelsey Wys. Y Mami Yamaguchi Jennifer Yocca	2006 2007-08 2019-02 2013-15 2015-2003-06 2006 2006 2006 2005-07 1995 2005-08 1997-06 2006 2006 2006
Lauren Switzer Autumn Swofford T Katie Talley Sanna Talonen Becky Thompson Berglind Thorvaldsdottir. Kaycie Tillman. Amber Tollefson Justina Torres India Trotter Onnie Trusty V Jessica Vaccaro Taylor Vancil Kirsten van de Ven Erin Vester W Sarah Wagenfuhr Janna Walkup Rachael Watkin Melissa Wheeler Cheyna Williams Madison Winter Kelsey Wys. Y Mami Yamaguchi Jennifer Yocca Kerry York.	
Lauren Switzer Autumn Swofford T Katie Talley Sanna Talonen Becky Thompson Berglind Thorvaldsdottir. Kaycie Tillman. Amber Tollefson Justina Torres India Trotter Onnie Trusty V Jessica Vaccaro Taylor Vancil Kirsten van de Ven Erin Vester W Sarah Wagenfuhr Janna Walkup Rachael Watkin Melissa Wheeler Cheyna Williams Madison Winter. Kelsey Wys. Y Mami Yamaguchi Jennifer Yocca Kerry York	



ALL-TIME CAREER PLAYER STATS

Courte	ney Asbra					
Year	GP-GS	Sh	G	Α	P	GW
1999	20-20	3	0	0	0	0
Total	20-20	3	0	0	0	0
	Bakowska-					
Year	GP-GS	Sh	G	A	P	GW
2011	20-4	7	0	1	1	0
2012	11-0	5	2	3	7	0
2013 2014	23-3 26-7	36 42	8 9	4	20 24	3
Total	80-14	90	19	14	52	6
Katie E	Seal					
Year	GP-GS	Sh	G	Α	P	GW
2001	23-23	5	0	1	1	0
2002	17-9	7	0	3	3	0
2003	26-25	28	6	7	19	0
2004	20-20	21	2	1	5	0
Total	86-77	61	8	12	28	0
Jessica						
Year	GP-GS	Sh	G	A	P	GW
2002 2003	9-0 7-0	2	1	0	2	0
Z003 Total	7-0 16-0	2	0 1	0 0	0 2	<u>0</u>
		-	•	Ů	-	Ū
Katie E Year	GP-GS	Sh	G	A	P	GW
2009	17-0	7	2	0	4	0
Total	17-0	7	2	0	4	0
Angela	Bonaffino	,				
Year	GP-GS	Sh	G	A	P	GW
1996	20-20	30	4	4	12	1
1997	13-6	13	2	1	5	1
1998	19-17	30	0	3	3	0
1999 Total	20-18 72-61	35 108	1	7 15	9 29	<u>1</u>
Total	72-01	100	,	13	2)	,
Kristin					_	
Year	GP-GS	Sh	G	A	P	GW
2000	22-18	9	2	1	5	1
2001 2002	24-24 23-23	30 19	5 1	1	11	1
2002	14-14	19	3	2	8	0
Total	83-78	72	11	5	27	3
Fmma	Breland					
Year	GP-GS	Sh	G	Α	P	GW
2000	24-24	62	12	7	31	5
Total	24-24	62	12	7	31	5
Tiana I	Brockway					
Year	GP-GS	Sh	G	A	P	GW
2009	25-25	4	0	2	2	0
2010	20-20	5	0	3	3	0
2011	26-26	22	2	4	8	0
2012 Total	24-23 95-94	11 42	2 4	2 11	6 19	1 1
Erin D.	own					
Erin Bı Vear		Sh	G	Δ	D	GW
Year	GP-GS		G	A		GW
Year			G 0			GW 0
Year 2003	GP-GS 6-0 6-0	1	0	0	0	0
Year 2003 Total	GP-GS 6-0 6-0	1	0	0	0	0
Year 2003 Total Micah Year	GP-GS 6-0 6-0 Brown	1 1 Sh	0 0 G	0 0 A	0 0 P	<u>0</u>
Year 2003 Total Micah Year 2010	GP-GS 6-0 6-0 Brown GP-GS	1 1 Sh	0 0 G	0 0 A	0 0 P	0 0 GW
Year 2003 Total Micah Year 2010 Total	GP-GS 6-0 6-0 Brown GP-GS 6-0	1 1 Sh 0	0 0 G 0	0 0 A 0	0 0 P 0	0 0 GW 0
Year 2003 Total Micah Year 2010 Total Rachel Year	GP-GS 6-0 6-0 Brown GP-GS 6-0 6-0 Brown GP-GS	1 1 Sh 0 0	0 0 G 0	0 0 A 0 0	0 0 P 0 0	0 0 GW 0
Year 2003 Total Micah Year 2010 Total Rachel Year 2007	GP-GS 6-0 6-0 Brown GP-GS 6-0 6-0	1 1 Sh 0	0 0 G 0	0 0 A 0	0 0 P 0	0 0 GW 0

			<u> </u>	\overline{L}		
TJ	D					
Year Year	Bryant GP-GS	Sh	G	A	P	GW
2005	2-0	Sn 0				~
	2-0		0	0	0 0	0
Total	2-0	0	0	0	U	0
D	D	. 44!				
	Brynjarsdo		_		n	CTAZ
Year	GP-GS	Sh	G	A	P	GW
2011	21-20	28	5	3	13	2
2012	18-17	43	9	9	27	5
2013	25-25	74	14	5	33	7
2014 T. 4.1	23-21	87	16 44	6	38	5
Total	87-83	232	44	23	111	19
Kara B						
Year		Sh	G		P	CM
	GP-GS			A		GW
2011 Total	3-0	0 0	0	<u>0</u>	0 0	0
Iotai	3-0	U	0	U	U	0
Janet B		01	_			OTIT
Year	GP-GS	Sh	G	A	P	GW
2000	23-0	14	0	3	3	0
2001	8-0	4	0	0	0	0
Total	31-0	18	0	3	3	0
_						
Camie	,					
Year	GP-GS	Sh	G	A	P	GW
2001	24-22	49	10	7	27	2
2002	23-23	39	5	5	15	0
2003	26-25	73	8	6	22	0
2004	15-11	22	1	2	5	0
Total	88-81	183	24	21	68	2
Stepha	nie Byrd					
Year	GP-GS	Sh	G	A	P	GW
1995	3-0	0	0	0	0	0
Total	3-0	0	0	0	0	0
Marion	Cagle					
Year	GP-GS	Sh	G	A	P	GW
2001	23-0	2	0	0	0	0
2002	18-0	1	0	0	0	0
2003	23-21	1	0	0	0	0
2004	20-20	2	0	1	1	0
Total	84-41	4	0	2	2	0
Megan	Campbell					
Year	GP-GS	Sh	G	Α	P	GW
2013	25-25	11	1	13	15	0
2014	21-18	9	2	12	16	2
2015	14-14	13	1	6	8	0
Total	60-57	33	4	21	29	2
- > + + + + + + + + + + + + + + + + + +	,	55				-
Abby C	arr					
Year	GP-GS	Sh	G	Α	P	GW
2010	6-1	0	0	0	0	0
Total		0	0	0	0	0
10141	0.1	Ů	Ů	Ů	v	·
Ianice 4	Cayman					
Year	GP-GS	Sh	G	A	P	GW
2010	22-22	40	9	A. 5	23	GW 2
2010	26-25	37	7	6	20	2
Total	48-47		16	11	43	<u>2</u>
TOTAL	40-4/	//	10	11	43	4
Torres	Corvi					
Taryn (Year	GP-GS	Sh	G	Α	P	GW
1997 Total	15-12	2 2	0	1	1	0
Total	15-12	2	0	1	1	0
CCC	. I.					
CC Col		C1			ъ.	CTIT
Year	GP-GS	Sh	G	A	P	GW
2010	18-1	5	1	0	2	0
2011	7-1	0	0		1	0
Total	25-2	5	1	1	3	0

				-	•	_
Shanne	on Coe					
Year	GP-GS	Sh	G	A	P	GW
2002	22-3	3	0	1	1	0
Total	22-3	3	0	1	1	0
Summ	er Corum					
Year	GP-GS	Sh	G	Α	P	GW
2000	24-23	16	4	5	13	1
2001	24-24	7	0	7	7	0
2002	21-16	8	3	2	8	2
Total	69-63	31	7	14	28	3
Manich	a Crowe					
	GP-GS	Sh	G	Α	р	GW
	14-0					0
Total		2	0	0	0	0
Alex C					_	
Year	GP-GS		G	A		GW
Total	21-1 21-1	13	1 1	2	4 4	0
Total	21 1	13	•	-	•	
	nie Dame					
	GP-GS		G	A		
	6-0		0			0
Total	6-0	1	0	0	0	0
Amano	da DaCosta	a				
Year	GP-GS	Sh	G	Α	P	GW
2007	27-27	34	6	9	21	3
2008	23-23	43	4	6	14	2
2009	24-22	33	3	7	13	0
2010	22-22	33	4	2	10	3
Total	96-94	143	17	24	58	8
Victori	ia Damren					
Year	GP-GS	Sh	G	A	P	GW
2006	6-0	4	0	1	1	(
	7-0	2	0	0	0	0
Total	13-0	6	0	1	1	0
	_					
Sarah	Deacon					
Sarah l Year	GP-GS	Sh	G	A	P	GW
		Sh 9	G 0	A 0	P 0	
Year	GP-GS					(
Year 1998 1999 2000	GP-GS 20-12 20-19 22-5	9	0	0	0	(
Year 1998 1999 2000	GP-GS 20-12 20-19	9 21	0 2	0 1	0 5	(
Year 1998 1999 2000 Total	GP-GS 20-12 20-19 22-5 62-36	9 21 10	0 2 0	0 1 3	0 5 3	(
Year 1998 1999 2000 Total	GP-GS 20-12 20-19 22-5 62-36	9 21 10 40	0 2 0	0 1 3	0 5 3 8	(((
Year 1998 1999 2000 Total	GP-GS 20-12 20-19 22-5 62-36	9 21 10	0 2 0 2	0 1 3 4	0 5 3 8	() () () ()
Year 1998 1999 2000 Total Leslie I	GP-GS 20-12 20-19 22-5 62-36 Del Rio GP-GS	9 21 10 40 Sh	0 2 0 2	0 1 3 4	0 5 3 8	GW
Year 1998 1999 2000 Total Leslie I Year 1996	GP-GS 20-12 20-19 22-5 62-36 Del Rio GP-GS 3-2	9 21 10 40 Sh 5	0 2 0 2 G 0 1	0 1 3 4 A 0	0 5 3 8 P 0	GW
Year 1998 1999 2000 Total Leslie I Year 1996 1997	GP-GS 20-12 20-19 22-5 62-36 Del Rio GP-GS 3-2 9-0	9 21 10 40 Sh 5 6 2 17	0 2 0 2 G 0 1 0	0 1 3 4 A 0 0	0 5 3 8 P 0 2 0 2	GW
Year 1998 1999 2000 Total Leslie 1 Year 1996 1997 1998	GP-GS 20-12 20-19 22-5 62-36 Del Rio GP-GS 3-2 9-0 3-2	9 21 10 40 Sh 5 6 2	0 2 0 2 G 0 1	0 1 3 4 A 0 0 0	0 5 3 8 P 0 2 0	GW
Year 1998 1999 2000 Total Leslie 1 Year 1996 1997 1998 1999 Total	GP-GS 20-12 20-19 22-5 62-36 Del Rio GP-GS 3-2 9-0 3-2 20-12 35-16	9 21 10 40 Sh 5 6 2 17	0 2 0 2 G 0 1 0	0 1 3 4 A 0 0 0 0	0 5 3 8 P 0 2 0 2	GW
Year 1998 1999 2000 Total Leslie 1 Year 1996 1997 1998 1999 Total	GP-GS 20-12 20-19 22-5 62-36 Del Rio GP-GS 3-2 9-0 3-2 20-12 35-16 Denker	9 21 10 40 Sh 5 6 2 17	0 2 0 2 G 0 1 0	0 1 3 4 A 0 0 0 0 0	0 5 3 8 P 0 2 0 2	GW ()
Year 1998 1999 2000 Total Leslie I Year 1996 1997 1998 1999 Total Dana I Year	GP-GS 20-12 20-19 22-5 62-36 Del Rio GP-GS 3-2 9-0 3-2 20-12 35-16	9 21 10 40 Sh 5 6 2 17 35	0 2 0 2 G 0 1 0 1	0 1 3 4 A 0 0 0 0	0 5 3 8 P 0 2 0 2 4	() () () () () () () () () () () () () (
Year 1998 1999 2000 Total Leslie I Year 1996 1997 1998 1999 Total Dana I Year	GP-GS 20-12 20-19 22-5 62-36 Del Rio GP-GS 3-2 9-0 3-2 20-12 35-16 Denker GP-GS	9 21 10 40 Sh 5 6 2 17 35	0 2 0 2 G 0 1 0 1 2	0 1 3 4 A 0 0 0 0 0 0	0 5 3 8 P 0 2 0 2 4	GW 00 00 00 00 00 00 00 00 00 00 00 00 00
Year 1998 1999 2000 Total Leslie 1 Year 1996 1997 1998 1999 Total Dana I Year 2001 Total	GP-GS 20-12 20-19 22-5 62-36 Del Rio GP-GS 3-2 9-0 3-2 20-12 35-16 Denker GP-GS 8-0	9 21 10 40 Sh 5 6 2 17 35 Sh 1	0 2 0 2 G 0 1 0 1 2	0 1 3 4 A 0 0 0 0 0 0	0 5 3 8 P 0 2 0 2 4	GW GW GW
Year 1998 1999 2000 Total Leslie 1 Year 1996 1997 1998 1999 Total Dana I Year 2001 Total Stepha	GP-GS 20-12 20-19 22-5 62-36 Del Rio GP-GS 3-2 9-0 3-2 20-12 35-16 Denker GP-GS 8-0	9 21 10 40 Sh 5 6 2 17 35 Sh 1	0 2 0 2 0 2 0 1 0 0 0 0 0 0 0 0 0 0 0 0	0 1 3 4 A 0 0 0 0 0 0	0 5 3 8 P 0 2 0 2 4	GW GW GW
Year 1998 1999 2000 Total Leslie 1 Year 1996 1997 1998 1999 Total Dana I Year 2001 Total	GP-GS 20-12 20-19 22-5 62-36 Del Rio GP-GS 3-2 9-0 3-2 20-12 35-16 Denker GP-GS 8-0	9 21 10 40 Sh 5 6 2 17 35 Sh 1	0 2 0 2 G 0 1 0 1 2	0 1 3 4 A 0 0 0 0 0 0	0 5 3 8 P 0 2 0 2 4	GW (((((((((((((((((((
Year 1998 1999 2000 Total Leslie Year 1996 1997 1998 1999 Total Dana I Year 2001 Total Stepha Year	GP-GS 20-12 20-19 22-5 62-36 Del Rio GP-GS 3-2 9-0 3-2 20-12 35-16 Denker GP-GS 8-0 8-0	9 21 10 40 Sh 5 6 2 17 35 Sh 1 1	0 2 0 2 2 G 0 1 1 2 2 G 0 0 G G	0 1 3 4 A 0 0 0 0 0 0	0 5 3 8 P 0 2 2 0 2 4 P 0 0 P	GW 00 00 00 00 00 00 00 00 00 00 00 00 00
Year 1998 1999 2000 Total Leslie I Year 1996 1997 Total Dana I Year 2001 Total Stepha Year 1997	GP-GS 20-12 20-19 22-5 62-36 Del Rio GP-GS 3-2 9-0 3-2 20-12 35-16 Denker GP-GS 8-0 8-0	9 21 10 40 Sh 5 6 2 2 17 35 Sh 1 1 1 ich Sh 6	0 2 0 2 2 G 0 1 2 2 G 0 0 G 1	0 1 3 4 0 0 0 0 0 0 0	0 5 3 8 P 0 2 2 0 2 4 P 0 0 P 3	GW ((((((((((((((((((((((((((((((((((((
Year 1998 1999 2000 Total Leslie 1 Year 1996 1997 Total Dana I Year 2001 Total Stepha Year 1997 1998	GP-GS 20-12 20-19 22-5 62-36 Del Rio GP-GS 3-2 9-0 3-2 20-12 35-16 Denker GP-GS 8-0 8-0	9 21 10 40 Sh 5 6 2 2 17 35 Sh 1 1 1 Sh 6 6 10	G G O G 1 O G 1 O G	0 1 3 4 0 0 0 0 0 0 0 0 0 0	0 5 3 8 P 0 2 0 2 4 P 0 0 P 3 0	GW ((((((((((((((((((((((((((((((((((((
Year 1998 1999 2000 Total Leslie Year 1996 1997 Total Dana I Year 2001 Total Stepha Year 1997 Total	GP-GS 20-12 20-19 22-5 62-36 Del Rio GP-GS 3-2 9-0 35-16 Denker GP-GS 8-0 8-0 8-1 11-7 18-12 16-12 45-31	9 21 10 40 Sh 5 6 6 2 17 35 Sh 1 1 cich Sh 6 10 7 23	G G O G I O G 2	0 1 3 4 A 0 0 0 0 0 0 0 0 0 0	0 5 3 8 P 0 2 0 2 4 P 0 0 P 3 0 4	GW ((((((((((((((((((((((((((((((((((((
Year 1998 1999 2000 Total Leslie Year 1996 1997 Total Dana I Year 2001 Total Stepha Year 1997 1998 1999 Total	GP-GS 20-12 20-19 22-5 62-36 Del Rio GP-GS 3-2 9-0 3-2 20-12 35-16 Denker GP-GS 8-0 8-0 sinie Diertri GP-GS 11-7 18-12 16-12 45-31 ette Driess	9 21 10 40 Sh 5 6 2 2 17 35 Sh 1 1 cich Sh 6 6 10 7 23 e	0 2 0 2 G 0 1 0 1 2 G 0 0 0 1 0 0 0 0 0 0 0 0 0 0 0 0 0 0 0	0 1 3 4 A 0 0 0 0 0 0 0 0 0 0 0 0	0 5 3 8 P 0 2 0 2 4 P 0 0 P 0 0 4	GW GW ((((((((((((((((((
Year 1998 1999 2000 Total Leslie I Year 1996 1997 Total Dana I Year 2001 Total Stepha Year 1997 1998 1999 Total Nickol Year	GP-GS 20-12 20-19 22-5 62-36 Del Rio GP-GS 3-2 20-12 35-16 Denker GP-GS 8-0 8-0 mie Diertri GP-GS 11-7 18-12 16-12 45-31 ette Driess GP-GS	9 21 10 40	0 2 0 0 2 2 G 0 1 0 0 0 G 1 0 0 2 3 G G	0 1 3 4 A 0 0 0 0 0 0 0 0 0 0 0 0 0	0 5 3 8 P 0 2 2 0 2 4 P 0 0 P 3 0 0 4 7 P	GW GW GG G
Year 1998 1999 2000 Total Leslie Year 1996 1997 Total Dana I Year 2001 Total Stepha Year 1997 1998 1999 Total	GP-GS 20-12 20-19 22-5 62-36 Del Rio GP-GS 3-2 9-0 3-2 20-12 35-16 Denker GP-GS 8-0 8-0 sinie Diertri GP-GS 11-7 18-12 16-12 45-31 ette Driess	9 21 10 40 Sh 5 6 2 2 17 35 Sh 1 1 cich Sh 6 6 10 7 23 e	0 2 0 2 G 0 1 0 1 2 G 0 0 0 1 0 0 0 0 0 0 0 0 0 0 0 0 0 0 0	0 1 3 4 A 0 0 0 0 0 0 0 0 0 0 0 0	0 5 3 8 P 0 2 0 2 4 P 0 0 P 0 0 4	GW GW GW

i I			1	1		3	
	Jessica	Driscoll					
	Year	GP-GS	Sh	G	A	P	GW
	1995	14-6	8	3	2	8	0
	1996	9-0	1	1	0	2	0
	1997	14-0	6	3	1	7	1
	1998 Total	8-1 45- 7	17	7	3	0 17	0 1
	Kelly l	Duffeck					
	Year	GP-GS	Sh	G	Α	P	GW
	1995	18-16	6	1	0	2	0
	1996	10-0	1	0	0	0	0
	Total	28-6	7	1	0	2	0
	l	unlap					
	Year 2000	GP-GS 1-0	Sh 0	G 0	A 0	P 0	GW 0
	Total	1-0	0	0	0	0	0
	Heath	er Dyche					
	Year	GP-GS	Sh	G	A	P	GW
	1998	11-3	2	1	0	2	1
	1999	1-0	0	0	0	0	0
	2000	17-5	5	1	0	2	0
	2001 Total	23-23 52-31	13 20	3	<u>5</u>	13 17	1 2
	Lizzio	Easton					
	Year	GP-GS	Sh	G	A	P	GW
	1995	17-9	8	1	2	4	0
	Total	17-9	8	1	2	4	0
	Maren	Vik Edva	rdsen				
	Year	GP-GS	Sh	G	A	P	GW
	1998	20-8	33	8	2	18	1
	1999	20-20	30	9	3	21	4
	2000 2001	23-0 24-23	24 50	5 6	4 10	14 22	1
	Total	87-51	137	28	19	75	6
	Marte	Vik Edva	rdsen				
	Year	GP-GS	Sh	G	Α	P	GW
	1998	20-2	23	3	1	7	0
	1999	20-20	35	4	3	11	0
	2000	24-24	56	5	4	14	2
	2001 Total	13-13 77-59	18 132	13	3 11	5 37	3
			132	13	•••	37	,
	Becky Year	Edwards	Sh	C	A	D	GW
	2006	GP-GS 26-25	3n 13	G 1	A. 8	P 10	GW 1
	2007	27-27	15	3	3	9	0
	2008	17-12	14	1	1	3	0
	2009	25-25	46	5	8	18	1
	Total	95-89	88	10	20	40	2
	Alli Fe						
	Year	GP-GS	Sh	G	A	P	GW
	2002 2003	23-0 21-1	8	1	1	2	1 0
	2003	16-3	7	1	0	2	0
	2005	13-1	11	3	0	6	0
	Total	73-5	29	6	1	13	1
		Fields		_		_	
	Year	GP-GS	Sh	G	A	P	GW
	2011 2012	26-13 24-21	30 48	2	6 8	10 14	0
	2012	28-27	33	5	8	18	2
	2014	25-25	37	4	8	16	1
	Total	103-86	148	14	30	58	4



ALL-TIME CAREER PLAYER STATS

Daniel	le Foard						Kristir	ı Grubk
Year	GP-GS	Sh	G	A	P	GW	Year	GP-G
1997	19-12	3	0	1	1	0	2011	26-12
1998	17-9	6	0	1	1	0	2012	24-24
1999	8-8	1	0	0	0	0	2013	28-28
2000	4-1	0	0	0	0	0	2014	26-26
Total	48-30	10	0	2	2	0	Total	104-9
Ashlee	Fontes						Debbie	e Hahn
Year	GP-GS	Sh	G	A	P	GW	Year	GP-G
1999	12-0	0	0	0	0	0	2014	11-0
2000	24-24	0	0	0	0	0	Total	11-0
2001	24-17	2	0	0	1	0		
2002	23-22	2	0	0	0	0	1	ela Hah
Total	83-63	4	0	0	1	0	Year	GP-G
T-11 T	,						2012	24-2
Jill For		CI			n	CIN	2013	28-27
Year	GP-GS	Sh	G	A	P	GW	2014	26-24
1997	20-18	31	5	1	11	1	2015 Total	25-25 103-7
1998 Total	21-20 41-38	44	5 10	0 1	10 11	0 1	Iotai	103-7
iotai	41-38	75	10	1	11	1	Ianev l	Hallber
Leah G	allegos						Year	GP-G
Year	GP-GS	Sh	G	Α	P	GW	1999	14-1
2002	23-4	64	7	7	21	3	Total	14-1
2003	26-26	109	18	3	39	7	101111	
2004	11-11	24	3	4	10	1	Ashley	Halter
Total	60-41	197	28	14	70	11	Year	GP-G
							1997	19-5
Shane	Gallo						1998	16-2
Year	GP-GS	Sh	G	Α	P	GW	1999	19-12
2001	12-0	2	0	1	1	0	2000	24-21
Total	12-0	2	0	1	1	0	Total	78-40
Jenny (CI.			ъ	CIVI	1	1 Hogai
Year	GP-GS	Sh	G	A	P	GW	Year	GP-G
2000	20-0 24-12	4	0	0	0	0	1995	11-1
2001		15 23	3		6		1996	19-5
2002 Total	23-23 67-35	42	3	2 2	<u>2</u> 8	<u>0</u>	1997 Total	4-0 34-6
Total	0, 33	12	3	-	Ü	Ū	Total	310
	Gascoigne						Kahlia	
Year	GP-GS	Sh	G	A	P	GW	Year	GP-G
1999	5-0	0	0	0	0	0	2012	10-2
Total	5-0	0	0	0	0	0	2013	8-0
Tori G	oorgo						Total	18-2
Year	GP-GS	Sh	G	Α	P	GW	Kelly I	Inff
2000	18-3	1	0	0	0	0	Year	GP-G
2002	18-11	2	1	0	2	0	1995	19-11
Total	36-4	3	1	0	2	0	1996	13-11
Total	30 1	3	•	Ü	-	Ū	Total	32-11
	Gianeskis	01				OT1.		
Year	GP-GS	Sh	G	A	P	GW	1	Hupp
2004	19-4	2	0	1	1	0	Year	GP-G
2005	19-5	6	0	1	1	0	2009	22-1
2006	24-24	3	1	0	2	1	2010	23-9
2007 Total	27-27 89-60	0 11	0 1	<u>0</u>	0 4	0 1	Total	45-10
101111	0, 00		•	-	•	-	Tori H	uster
Katya (Gokhman						Year	GP-G
Year	GP-GS	Sh	G	A	P	GW	2008	22-22
2010	12-2	6	1	1	3	0	2009	23-22
2011	7-1	0	0	0	0	0	2010	21-21
Total	19-3	6	1	1	3	0	2011 Total	26-26 92-91
Amanc	la Green						Total	74-71
Year	GP-GS	Sh	G	A	P	$\mathbf{G}\mathbf{W}$	Gina I	acovella
1999	11-0	3	1	0	2	0	Year	GP-G
Total	11-0	3	1	0	2	0	1999	18-9
	rimslev						Total	18-9
Erin C	imsicy		G	A	P	GW	Iraia I	turregi
Erin G Year	GP-GS	Sh					, armin I	
Year	GP-GS 16-12	Sh 25	4	4		2	Year	GP-G
	GP-GS 16-12 10-6	Sh 25 15			12 7		Year 2006	GP-G 23-16

_			_			
Kristin	Grubka					1
Year	GP-GS	Sh	G	A	P	GW
2011	26-12	22	3	3	9	2
2012	24-24	30	5	6	16	2
2013	28-28	30	4	0	8	1
2014	26-26	33	3	5	11	2
Total	104-90	115	15	14	44	7
D 11:	** 1					
Debbie Year	GP-GS	Sh	G	A	P	GW
2014	11-0	4	0	1	1	0 0
Total	11-0	4	0	1	1	<u>o</u>
Total	11 0	•	·	•	•	
Michae	la Hahn					
Year	GP-GS	Sh	G	Α	P	GW
2012	24-2	22	1	0	2	0
2013	28-27	39	3	7	13	0
2014	26-24	35	0	6	6	0
2015	25-25	41	5	1	11	2
Total	103-78	128	9	14	32	2
	Iallberg					
Year	GP-GS	Sh	G	A	P	GW
1999	14-1	12	1	0	2	0
Total	14-1	12	1	0	2	0
4 - l- l	TT-14					
Ashley Year	GP-GS	Sh	G	A	P	GW
1997	19-5	10	1	A. 1	3	0
1998	16-2	8	0	0	0	0
1999	19-12	9	3	2	8	2
2000	24-21	7	1	2	4	0
Total	78-40	34	5	5	15	2
Allison	Hogan					
Year	GP-GS	Sh	G	A	P	GW
1995	11-1	5	0	0	0	0
1996	19-5	13	3	1	7	1
1997	4-0	0	0	0	0	0
Total	34-6	18	3	1	7	1
Kahlia						CT1T
Year 2012	GP-GS	Sh	G	A	P	GW
	10-2	4	0	1	1	0
2013 Total	8-0 18-2	<u>1</u> 5	0 0	0 1	0 1	0 0
iotai	10-2	3	U	1	1	0
Kelly H	uff					
Year	GP-GS	Sh	G	Α	P	GW
1995	19-11	12	1	2	4	1
1996	13-0	9	2	0	4	0
Total	32-11	21	3	2	8	1
Breezy	Hupp					
Year	GP-GS	Sh	G	A	P	GW
2009	22-1	18	2	1	5	0
2010	23-9	38	5	2	12	1
Total	45-10	56	7	3	17	1
Tori Hu						
Year	GP-GS	Sh	G	Α	P	GW
2008	22-22	34	4	5	13	2
2009	23-22	31	4	3	11	0
2010	21-21	55	6	7	19	3
2011	26-26	41	6	4	16	0
Total	92-91	161	20	19	59	5
Gina Ia	covella					
Year	GP-GS	Sh	G	A	P	GW
1999	18-9	17	0	7	9	1
Total	18-9	17	0	7	9	1
T *						
Iraia Ita	-	ÇL.	G	A	P	GW
Year	GP-GS 23-16	Sh 27	1	A 4	Р 6	GW 0
2000	43-10	41	1	4	О	U

7		Ь				4
	_					
Ines Jau	rena					
Year	GP-GS	Sh	G	A	P	GW
2009	25-25	15	3	3	9	2
2010	21-20 26-26	9	1 4	4	6	0
2011 2012	26-26	27 28	4	3	11 11	3
Total	96-95	79	12	13	37	8
Jordan)						
	GP-GS	Sh	G	A	P	GW
2010 2011	19-5 3-0	4	0	1 2	1 2	0
	22-5	5	0	3	3	0
Kim Joh						
Year	GP-GS	Sh	G	Α	P	GW
1998	0-0	0	0	0	0	0
Total	0-0	0	0	0	0	0
Meredit	th Jones					
Year	GP-GS	Sh	G	A	P	GW
1999	18-6	4	1	0	2	0
2000	24-24	8	0	4	4	0
2001	24-9	10	1	2	4	0
2002 Total	23-22	19	3	1 7	3 13	<u>0</u>
Total	89-61	41	3	/	13	U
	Kallman	CI.	0		ъ	OM
Year 2010	GP-GS 22-22	Sh 13	G	A 3	P 9	GW 1
2010	26-26	11	3	3	9	2
2012	18-18	15	2	0	4	0
2013	28-28	21	2	1	5	1
Total	94-94	60	10	7	27	4
Marissa	Kazbour					
Year	GP-GS	Sh	G	A	P	GW
2007	27-19	18	3	5	11	0
2008	21-6	17	4	3	11	1
2009 Total	23-7 71-32	15 50	1 8	3 11	5 27	<u>1</u>
-	Kennedy	CI.			n	OM
Year	GP-GS	Sh	G	A	P	GW
Year		Sh 3	G 0	A 2 2	P 2 2	GW 0 0
Year 2014 Total	GP-GS 17-3 17-3	3	0	2	2	0
Year 2014 Total	GP-GS 17-3	3	0	2	2	0
Year 2014 Total Nora Ke	GP-GS 17-3 17-3 ervroedan	3	0 0	2	2	0 0
Year 2014 Total Nora Ke Year 2012	GP-GS 17-3 17-3 ervroedan GP-GS	3 3 Sh	0 0 G	2 2 A 2	2 2 P	0 0 GW
Year 2014 Total Nora Ke Year 2012	GP-GS 17-3 17-3 ervroedan GP-GS 20-4	3 3 Sh 13	0 0 G 2	2 2 A 2 1	2 2 P 6	0 0 GW
Year 2014 Total Nora Ke Year 2012 2013	GP-GS 17-3 17-3 ervroedan GP-GS 20-4 17-0 37-4	3 3 Sh 13 10	0 0 G 2 3	2 2 A 2 1	2 2 P 6 7	0 0 GW 1 2
Year 2014 Total Nora Ke Year 2012 2013 Total Eirin Ki Year	GP-GS 17-3 17-3 17-3 ervroedan GP-GS 20-4 17-0 37-4 deppa GP-GS	3 3 Sh 13 10 23	0 0 G 2 3 5	2 2 A 2 1 3	2 P 6 7 13	0 0 GW 1 2 3
Year 2014 Total Nora Ke Year 2012 2013 Total Eirin Kl Year 2010	GP-GS 17-3 17-3 ervroedan GP-GS 20-4 17-0 37-4 leppa GP-GS 19-2	3 3 Sh 13 10 23 Sh 7	0 0 2 3 5	2 2 A 2 1 3	2 2 P 6 7 13	0 0 GW 1 2 3
Year 2014 Total Nora Ke Year 2012 2013 Total Eirin Ki Year	GP-GS 17-3 17-3 17-3 ervroedan GP-GS 20-4 17-0 37-4 deppa GP-GS	3 3 Sh 13 10 23	0 0 G 2 3 5	2 2 A 2 1 3	2 P 6 7 13	0 0 GW 1 2 3
Year 2014 Total Nora Ke Year 2012 2013 Total Eirin Kl Year 2010 Total Selin Ku	GP-GS 17-3 17-3 ervroedan GP-GS 20-4 17-0 37-4 leppa GP-GS 19-2 19-2	3 3 Sh 13 10 23 Sh 7	0 0 G 2 3 5	2 A 2 1 3 A 1	2 2 P 6 7 13	0 0 GW 1 2 3 GW 0
Year 2014 Total Nora Ke Year 2012 2013 Total Eirin Kl Year 2010 Total Selin Ku Year	GP-GS 17-3 17-3 ervroedan GP-GS 20-4 17-0 37-4 leppa GP-GS 19-2 19-2	3 3 Sh 13 10 23 Sh 7 7 Sh	0 0 2 3 5 G 0 0	2 2 A 2 1 3 A 1 1	2 2 P 6 7 13	0 0 GW 1 2 3 GW 0 0
Year 2014 Total Nora Ke Year 2012 2013 Total Eirin Kl Year 2010 Total Selin Ke Year 2005	GP-GS 17-3 17-3 ervroedan GP-GS 20-4 17-0 37-4 leppa GP-GS 19-2 19-2	3 3 Sh 13 10 23 Sh 7 7 Sh 94	0 0 2 3 5 G 0 0	2 2 A 2 1 3 A 1 1	2 2 P 6 7 13 P 1 1	GW 1 2 3 GW 0 0 GW 6
Year 2014 Total Nora Ke Year 2012 2013 Total Eirin Kl Year 2010 Total Selin Ku Year 2005	GP-GS 17-3 17-3 ervroedan GP-GS 20-4 17-0 37-4 leppa GP-GS 19-2 19-2	3 3 Sh 13 10 23 Sh 7 7 Sh	0 0 2 3 5 G 0 0	2 2 3 A 2 1 3 A 1 1	2 2 P 6 7 13 P 1 1	GW 1 2 3 GW 0 0 GW 6 5
Year 2014 Total Nora Ke Year 2012 2013 Total Eirin Ki Year 2010 Total Selin Ke Year 2005 2006 Total	GP-GS 17-3 17-3 ervroedan GP-GS 20-4 17-0 37-4 leppa GP-GS 19-2 19-2 uralay GP-GS 24-23 26-24 50-47	3 3 Sh 13 10 23 Sh 7 7	0 0 3 5 6 0 0 6 16 13	2 2 A 2 1 3 A 1 1 1 A 9 3	2 2 P 6 7 13 P 1 1 P 41 29	GW 1 2 3 GW 0 0 GW 6 5
Year 2014 Total Nora Ke Year 2012 2013 Total Eirin Kl Year 2010 Total Selin Ke Year 2006 Total Casey L	GP-GS 17-3 17-3 ervroedan GP-GS 20-4 17-0 37-4 leppa GP-GS 19-2 19-2 uralay GP-GS 24-23 26-24 50-47 ademann	3 3 3 Sh 13 10 23 Sh 7 7 Sh 94 108	0 0 G 2 3 5 G 0 0 G 16 13 29	2 2 2 3 A 1 1 1 A 9 3 12	2 2 P 6 7 13 P 1 1 P 41 29 70	GW 1 2 3 GW 0 0 GW 6 5 11
Year 2014 Total Nora Ke Year 2012 2013 Total Eirin Kl Year 2010 Total Selin Ke Year 2005 2006 Total Casey L Year	GP-GS 17-3 17-3 ervroedan GP-GS 20-4 17-0 37-4 leppa GP-GS 19-2 19-2 uralay GP-GS 24-23 26-24 50-47	3 3 Sh 13 10 23 Sh 7 7 Sh 94 108 142	0 0 2 3 5 G 0 0 G 16 13 29	2 2 2 3 3 4 1 1 4 9 9 3 12	2 P 6 6 7 13 P 1 1 P 41 29 70	GW 1 2 3 GW 0 0 GW 6 5 11
Year 2014 Total Nora Ke Year 2012 2013 Total Eirin Kl Year 2010 Total Selin Ke Year 2005 2006 Total Casey L Year 2007	GP-GS 17-3 17-3 ervroedan GP-GS 20-4 17-0 37-4 leppa GP-GS 19-2 19-2 uralay GP-GS 24-23 26-24 50-47 ademann GP-GS	3 3 Sh 13 10 23 Sh 7 7 Sh 94 108 142	0 0 2 3 5 G 0 0 G 16 13 29	2 2 2 3 3 4 1 1 4 9 9 3 12	2 P 6 6 7 13 P 1 1 P 41 29 70	0 0 0 1 2 3 3 GW 0 0 6 5 11
Year 2014 Total Nora Ke Year 2012 2013 Total Eirin Kl Year 2010 Total Selin Ke Year 2005 2006 Total Casey L Year 2007 Total	GP-GS 17-3 17-3 ervroedan GP-GS 20-4 17-0 37-4 leppa GP-GS 19-2 19-2 irralay GP-GS 24-23 26-24 50-47 ademann GP-GS 10-0 10-0	3 3 Sh 13 10 23 Sh 7 7 Sh 94 108 142 Sh 3	0 0 2 3 5 G 0 0 G 16 13 29	2 2 2 3 3 A 1 1 1 A 9 3 12	2 P 6 7 13 P 1 1 P 41 29 70	0 0 0 1 1 2 3 3 GW 0 0 0 6 5 5 11
Year 2014 Total Nora Ke Year 2012 2013 Total Eirin Kl Year 2010 Total Selin Ke Year 2005 2006 Total Casey L Year 2007 Total Julie La Year	GP-GS 17-3 17-3 ervroedan GP-GS 20-4 17-0 37-4 leppa GP-GS 19-2 19-2 uralay GP-GS 24-23 26-24 50-47 ademann GP-GS 10-0 10-0 ncos GP-GS	3 3 3 Sh 13 10 23 Sh 7 7 Sh 94 108 142 Sh 3 3	G 2 3 5 5 G 0 0 G 16 13 29 G 1 1	2 2 2 A 2 1 3 3 A A 1 1 1 A 9 9 3 1 1 2 A 0 0 0	2 2 P 6 7 13 P 1 1 P 41 29 70 P 2 2	0 0 0 1 1 2 3 3 GW 0 0 0 6 5 5 11
Year 2014 Total Nora Ke Year 2012 2013 Total Eirin Kl Year 2010 Total Selin Ke Year 2005 2006 Total Casey L Year 2007 Total Julie La Year 2008	GP-GS 17-3 17-3 ervroedan GP-GS 20-4 17-0 37-4 leppa GP-GS 19-2 19-2 uralay GP-GS 24-23 26-24 50-47 ademann GP-GS 10-0 10-0 ncos	3 3 Sh 13 10 23 Sh 7 7 Sh 94 108 142 Sh 3 3	0 0 0 2 3 5 6 0 0 6 16 13 29 6 1	2 2 2 3 A 1 1 1 A 9 3 12 A 0	2 2 P 6 7 13 P 1 1 P 41 29 70 P 2 2	0 0 GW 1 2 3 3 GW 0 0 GW 6 5 11 GW 0 0 GW GW

s Ja	urena						1 1	Lavoie					
r	GP-GS	Sh	G	A	P	GW	Year	GP-GS	Sh	G	A	P	GW
9	25-25	15	3	3	9	2	1995	19-19	5	3	1	7	0
0	21-20	9	1	4	6	0	1996	20-20	15	0	1	1	0
1	26-26	27	4	3	11	3	1997	18-5	0	0	1	1	0
2	24-24	28	4	3	11	3	1998	21-19	1	0	0	0	0
al	96-95	79	12	13	37	8	Total	78-63	21	3	3	9	0
dan	Johnson						Erica I	Lewis					
r	GP-GS	Sh	G	Α	P	GW	Year	GP-GS	Sh	G	Α	P	GW
0	19-5	4	0	1	1	0	2002	21-0	27	4	0	8	0
				2			2002						
1	3-0	1	0		2	0		5-0 26-0	1	0	0	0	0
al	22-5	5	0	3	3	0	Total	26-0	28	4	0	8	0
n Jo	hnson						Rachel	Lim					
r	GP-GS	Sh	G	Α	P	GW	Year	GP-GS	Sh	G	Α	P	GW
8	0-0	0	0	0	0	0	2007	23-0	11	4	3	11	1
al	0-0	0	0	0	0	0	2008	23-10	31	3	6	12	0
aı	0-0	U	U	U	U	U	1			5	2		2
	·41 Y						2009	24-21	36			12	
	ith Jones				_		2010	19-15	12	3	4	10	2
r	GP-GS	Sh	G	A	P	GW	Total	89-46	90	15	15	45	5
9	18-6	4	1	0	2	0							
0	24-24	8	0	4	4	0	Yulie I	opez					
1	24-9	10	1	2	4	0	Year	GP-GS	Sh	G	A	P	GW
2	23-22	19	1	1	3	0	2013	15-3	7	0	2	2	0
al	89-61	41	3	7	13	0	Total	15-3	7	0	2	2	0
	. W . II						IZ-4:- I						
•	Kallman	CI.			n	CTAT	Katie I		CI			ъ	CTAT
r	GP-GS	Sh	G	A	P	GW	Year	GP-GS	Sh	G	A	P	GW
0	22-22	13	3	3	9	1	1995	19-12	38	6	2	14	0
1	26-26	11	3	3	9	2	1996	18-7	22	4	2	10	1
2	18-18	15	2	0	4	0	1997	5-1	1	0	0	0	0
3	28-28	21	2	1	5	1	Total	42-20	61	10	4	24	1
al	94-94	60	10	7	27	4							
							Laurer	Lynch					
riss	a Kazbour						Year	GP-GS	Sh	G	Α	P	GW
r	GP-GS	Sh	G	Α	P	GW	1995	19-12	38	6	2	14	0
7	27-19	18	3	5	11	0	1996	18-17	22	4	2	10	1
				3			1				4		
8	21-6	17	4		11	1	1997	20-16	13	0		4	0
9	23-7	15	1	3	5	1	1998	21-19	20	4	3	11	1
al	71-32	50	8	11	27	2	Total	78-64	93	14	11	39	2
roa	n Kennedy						Brittne	ey Marriott					
r	GP-GS	Sh	G	A	P	GW	Year	GP-GS	Sh	G	Α	P	GW
	17-3	3	0	2	2	0	2006	5-0	4	1	0	2	0
4	17-3	3	0	2	2	0	Total	5-0	4	1	0	2	0
al	17-3	3	U	2		U	Total	3-0	4	1	U	2	U
ra K	Kervroedan						Trish I	Martin					
r	GP-GS	Sh	G	Α	P	GW	Year	GP-GS	Sh	G	Α	P	GW
2	20-4	13	2	2	6	1	1999	5-0	1	0	0	0	0
3	17-0	10	3	1	7	2	Total	5-0	1	0	0	0	0
						3	Iotai	3-0	1	U	U	U	U
al	37-4	23	5	3	13	3	Var-	McCall					
7	71								C1			ъ	CTAT
	Cleppa				_		Year	GP-GS	Sh	G	A	P	GW
r	GP-GS	Sh	G	A	P	GW	1996	19-18	38	9	6	24	1
0	19-2	7	0	1	1	0	1997	12-7	16	1	0	2	0
al	19-2	7	0	1	1	0	Total	31-25	54	10	6	26	1
. T	Turalar.						т:с.	McCont					
	Curalay	61	_	,		6717	1 '	McCarty	0.1	_		-	
r	GP-GS	Sh	G	A	P	GW	Year	GP-GS	Sh	G	A	P	GW
15	24-23	94	16	9	41	6	2008	23-20	73	11	6	28	2
6	26-24	108	13	3	29	5	2009	25-25	67	17	7	41	3
al	50-47	142	29	12	70	11	2011	26-26	80	18	6	42	4
							2012	24-24	63	17	5	39	5
sev :	Lademann						Total	98-95	283	63		150	14
r	GP-GS	Sh	G	A	P	GW							
7	10-0	3	1	0	2	0	Anna	McClung					
al	10-0	3	1	0	2	0	Year	GP-GS	Sh	G	A	P	GW
al	10-0	3	1	U	2	U	1			2	A 0		
							2013 T-4-1	25-1	20			4	1
	ancos	C.	_	,	-	C***	Total	25-1	20	2	0	4	1
r	GP-GS	Sh	G	A	P	GW	1						
8	9-1	4	1	1	3	0	1	McDowell					
al	9-1	4	1	1	3	0	Year	GP-GS	Sh	G	A	P	GW
							2003	26-2	5	1	2	4	0
							2004	16-10	10	1	2	4	1
							2005	11-1	2	0	0	0	0
							1						



ALL-TIME CAREER PLAYER STATS

	GP-GS	Sh	G	A	P	GW
1995 Total	18-11 18-11	14 14	<u>5</u> 5	2 2	12 12	1 1
Total	10 11		,	-	12	•
Niki M		CI.	0		n	OT47
Year 2010	GP-GS 5-1	Sh 2	G 0	A 0	P 0	GW 0
Total	5-1	2	0	0	0	0
	ı Murakan GP-GS				n	CM
Year 2011	20-0	Sh 7	G 0	A 2	P 2	GW 0
2012	23-3	13	1	0	2	1
2013	23-4	6	0	0	0	0
2014 T-4-1	25-8	5	0	3	3	0
Total	91-15	31	1	5	7	1
April N	Murphy					
Year	GP-GS	Sh	G	A	P	GW
1997	20-13	26 28	3	6	6	0
1998 1999	21-4 20-19	28	4	2 7	10 19	1 1
2000	24-6	20	2	2	6	2
Total	85-42	102	14	11	41	3
Doigo N	Murray					
raige i Year	GP-GS	Sh	G	A	P	GW
2005	3-0	2	0	0	0	0
Total	3-0	2	0	0	0	0
Molly 1	Nve					
Year	GP-GS	Sh	G	A	P	GW
1995	17-15	0	0	0	0	0
1996	18-7 11-0	1	0	0	0	0
1997 1998	11-0	0	0	0	0	0
Total	47-23	1	0	0	0	0
I .	211 14					
viola (Year	Odebrecht GP-GS	Sh	G	A	P	GW
2005	24-24	50	9	8	26	5
Total	24-24	50	9	8	26	5
Alovon	dra Osorio					
Year	GP-GS	Sh	G	A	P	GW
1995	19-19	31	6	3	15	1
1996	20-20	31	3	3	9	1
1997 1998	17-12 21-20	23	3	6	12	1
					12	1
		23 108	16	16	48	4
Total	77-71	108	16	16	48	4
Total Christ	77-71 y Peacock	108	16	16		
Total Christy Year	77-71 y Peacock GP-GS	108 Sh	16 G	16 A	P	GW
Total Christy Year 1999	77-71 y Peacock GP-GS 7-0	108	16 G 0	16 A 0	P 0	GW 0
Total Christy Year	77-71 y Peacock GP-GS	108 Sh 0	16 G	16 A	P	
Total Christy Year 1999 2000	77-71 y Peacock GP-GS 7-0 11-1	108 Sh 0	16 G 0	16 A 0 0	P 0 0	GW 0 0
Total Christy Year 1999 2000 2001 Total	77-71 y Peacock GP-GS 7-0 11-1 18-1 36-2	108 Sh 0 0	16 G 0 0	16 A 0 0	P 0 0 0	GW 0 0 0
Christy Year 1999 2000 2001	77-71 y Peacock GP-GS 7-0 11-1 18-1 36-2	108 Sh 0 0	16 G 0 0	16 A 0 0	P 0 0 0	GW 0
Christy Year 1999 2000 2001 Total Holly I Year 2004	77-71 y Peacock GP-GS 7-0 11-1 18-1 36-2 Peltzer GP-GS 13-0	108 Sh 0 0 0 Sh 7	16 G 0 0 0 0	16 A 0 0 0 0	P 0 0 0 0 0 P 1	GW 0 0 0 0 0 0 0 0 0 0 0 0 0 0 0 0 0 0 0
Christy Year 1999 2000 2001 Total Holly I Year 2004 2005	77-71 y Peacock GP-GS 7-0 11-1 18-1 36-2 Peltzer GP-GS 13-0 23-6	\$\begin{array}{c} \text{Sh} & 0 & 0 & \\ 0 & \text{O} & \text{Sh} & \\ 7 & 26 & \end{array}\$	16 G 0 0 0 0 G 0 7	16 A 0 0 0 0 A 1 1	P 0 0 0 0 P 1 15	GW 0 0 0 0 0 0 0 0 0 0 0 0 0 0 0 0 0 0 0
Christy Year 1999 2000 2001 Total Holly I Year 2004 2005 2006	77-71 y Peacock GP-GS 7-0 11-1 18-1 36-2 Peltzer GP-GS 13-0 23-6 19-4	108 Sh 0 0 0 Sh 7 26 8	16 G 0 0 0 0 G 0 7 0	16 A 0 0 0 0 A 1 1	P 0 0 0 0 P 1 15 1	GW 0 0 0 0 0 0 0 0 0 0 0 0 0 0 0 0 0 0 0
Christy Year 1999 2000 2001 Total Holly I Year 2004 2005	77-71 y Peacock GP-GS 7-0 11-1 18-1 36-2 Peltzer GP-GS 13-0 23-6	\$\begin{array}{c} \text{Sh} & 0 & 0 & \\ 0 & \text{O} & \text{Sh} & \\ 7 & 26 & \end{array}\$	16 G 0 0 0 0 G 0 7	16 A 0 0 0 0 A 1 1	P 0 0 0 0 P 1 15	GW 0 0 0 0 0 0 0 0 0 0 0 0 0 0 0 0 0 0 0
Total Christy Year 1999 2000 2001 Total Holly I Year 2004 2005 2006 2007 Total	77-71 y Peacock GP-GS 7-0 11-1 18-1 36-2 Peltzer GP-GS 13-0 23-6 19-4 27-23 82-33	108 Sh 0 0 0 Sh 7 26 8 17	16 G 0 0 0 0 G 0 7 0 3	16 A 0 0 0 0 A 1 1 1 1	P 0 0 0 0 P 1 15 1 7	GW 0 0 0 0 0 0 0 0 0 0 0 0 0 0 0 0 0 0 0
Christy Year 1999 2000 2001 Total Holly I Year 2004 2005 2006 2007 Total	77-71 y Peacock GP-GS 7-0 11-1 18-1 36-2 Peltzer GP-GS 13-0 23-6 19-4 27-23 82-33 n Pickett	Sh 0 0 0 0 Sh 7 26 8 17 60	16 G 0 0 0 0 G 0 7 0 0 3 10	16 A 0 0 0 0 A 1 1 1 4	P 0 0 0 0 P 1 15 1 7 24	GW 0 0 0 0 0 0 0 0 0 0 0 0 0 0 0 0 0 0 0
Christy Year 1999 2000 2001 Total Holly I Year 2004 2005 2006 2007 Total	77-71 y Peacock GP-GS 7-0 11-1 18-1 36-2 Peltzer GP-GS 13-0 23-6 19-4 27-23 82-33 n Pickett GP-GS	Sh 0 0 0 0 Sh 7 26 8 17 60 Sh	G G O O O O O O O O O O O O O O O O O O	16 A 0 0 0 0 A 1 1 1 4 A	P 0 0 0 0 P 1 15 1 7 24	GW 0 0 0 0 0 0 0 0 0 0 0 0 0 0 0 0 0 0 0
Christy Year 1999 2000 2001 Total Holly I Year 2004 2005 2006 2007 Total	77-71 y Peacock GP-GS 7-0 11-1 18-1 36-2 Peltzer GP-GS 13-0 23-6 19-4 27-23 82-33 n Pickett	Sh 0 0 0 0 Sh 7 26 8 17 60	16 G 0 0 0 0 G 0 7 0 0 3 10	16 A 0 0 0 0 A 1 1 1 4	P 0 0 0 0 P 1 15 1 7 24	GW 0 0 0 0 0 0 0 0 0 0 0 0 0 0 0 0 0 0 0
Christy Year 1999 2000 2001 Total Holly I Year 2004 2005 2006 2007 Total	77-71 y Peacock GP-GS 7-0 11-1 18-1 36-2 Peltzer GP-GS 13-0 23-6 19-4 27-23 82-33 n Pickett GP-GS 24-1	\$\frac{\mathbf{Sh}}{0}\$ \$0\$ \$0\$ \$\frac{\mathbf{Sh}}{7}\$ \$26\$ \$8\$ \$17\$ \$\frac{\mathbf{GO}}{28}\$ \$\frac{\mathbf{Sh}}{28}\$	G 0 0 0 0 0 0 0 0 0 0 0 0 0 0 0 0 0 0 0	16 A 0 0 0 0 A 1 1 1 1 4 A 5	P 0 0 0 0 P 1 15 1 7 24	GW 00 00 11 1 2 GW 00 00 00 00 00 00 00 00 00 00 00 00 00

			<u>_v_</u>	\overline{X}		<u> </u>
Kelley						
Year	GP-GS	Sh	G	A	P	GW
1996	20-20	56	14	1	29	6
Total	20-20	56	14	1	29	6
Jessica	Poppel					
Year	GP-GS	Sh	G	Α	P	GW
1999	2-0	0	0	0	0	0
Total	2-0	0	0	0	0	0
Total	2 0	Ū	Ů	v	Ü	Ū
Toni P	rocelov					
Year	GP-GS	Sh	G	A	P	GW
	23-4					
2008		45	4	1	9	1
2009	25-25	31	2	6	10	1
2010	22-22	19	4	2	10	3
2011	26-25	22	1	2	4	1
Total	96-76	117	11	11	33	6
Jessica	Price					
Year	GP-GS	Sh	G	A	P	GW
2008	22-6	32	3	6	12	1
2009	25-24	59	16	10	42	8
2011	24-12	22	4	9	17	2
2012	24-24	21	2	10	14	0
Total	95-66	134	25	35	85	11
101111	,,,,,,,,,,,,,,,,,,,,,,,,,,,,,,,,,,,,,,,			00	00	
Natalie	Punal					
Year	GP-GS	Sh	G	A	P	GW
			0	A. 0	0	
2011 Total	7-0	1				0
Iotai	7-0	1	0	0	0	0
Toby R						
Year	GP-GS	Sh	G	A	P	GW
2003	22-2	5	0	0	0	0
2004	20-9	10	1	2	4	0
2005	16-3	7	1	1	3	0
2006	26-13	4	0	3	3	0
Total	64-27	26	2	6	10	0
Jez Rat	liff					
Year	GP-GS	Sh	G	Α	P	GW
2001	24-7	26	5	6	16	1
2002	23-17	32	6	5	17	1
2002	26-26	37	5	7	17	1
2004	20-20	28	6	2	14	5
Total	73-60	123	22	20	64	8
iotai	/3-00	123	22	20	04	8
	· D·					
Arman		01	_			OT17
Year	GP-GS	Sh	G	A	P	GW
2004	16-1	5	0	0	0	0
Total	16-1	5	0	0	0	0
Lindse	y Rice					
Year	GP-GS	Sh	G	A	P	GW
2010	7-2	3	1	0	2	0
Total	7-2	3	1	0	2	0
Katie F	Riley					
Year	GP-GS	Sh	G	Α	P	GW
2011	25-2		0			
Total	25-2	2	0	4	4	0
20141		-	J	-	r	
Teresa	Rivera					
Year	GP-GS	Sh	G	A	P	GW
2002	21-12		0			
		1		1	1	0
2003	24-16	6	0	3	3	0
2004	20-17	2	1	1	3	0
2005	25-25	4	0	6	6	0
Total	90-70	13	1	11	13	0
Kelly R	Robinson					
Year	GP-GS	Sh	G	A	P	GW
1999	9-0	2	1	1	3	1
Total	9-0	2	1	1	3	1

2		L		▮.		耳
	_			4	•	
Sarah F	occoon.					
Year	GP-GS	Sh	G	Α	P	GW
2003	14-0	3	0	0	0	0
2004	15-6	10	1	0	2	0
2005	13-3	1	0	2	7	0
Total	32-9	14	1	2	9	0
Kelly R	owland					
Year	GP-GS	Sh	G	A	P	GW
2003	26-26	31	6	4	16	2
2004	20-20	39	3	7	13	1
2005 2006	24-24 25-25	15 69	3 5	4	10 14	1 4
Total	95-95	154	17	19	53	8
	Samokish	•				
Year	GP-GS	Sh	G	A	P	GW
2004 2005	17-17 23-9	4	0	3	3	0
2005	6-0	0	0	0	0	0
Total	46-24	10	0	5	5	0
Kacy So	-		_		_	c
Year	GP-GS	Sh	G 0	A	P	GW
2013 2014	11-0 11-0	1 2	1	0 2	0 4	0
Total	22-0	3	1	2	4	0
	Schmid					
Year	GP-GS	Sh	G	A	P	GW
2012 2013	19-19 18-15	25 14	1 2	1 2	3 6	1 2
2013	26-22	32	2	6	10	1
2015	20-19	40	5	5	15	1
Total	83-75	111	10	14	34	4
	Schmidt	CI.	_		n	OM
Year 2005	GP-GS 24-24	Sh 11	G 1	A 3	P 5	GW 0
2006	26-26	34	5	3	13	1
2007	27-27	36	1	10	12	1
2008	23-23	19	2	2	6	0
Total	100-100	100	9	18	36	2
Julia Sc	hnugg					
Year	GP-GS	Sh	G	Α	P	GW
2003	26-25	53	6	10	22	2
2004	20-19	53	7	3	17	3
Total	46-44	106	13	13	39	5
Cinds 6	Schofield					
Year	GP-GS	Sh	G	A	P	GW
1999	18-1	19	3	1	7	1
2000	24-19	44	5	7	17	0
2001	24-18	69	17	8	42	6
2002	23-23	75	15	6	36	4
Total	79-61	207	40	22	102	11
Erica S	chuler					
Year	GP-GS	Sh	G	Α	P	GW
1995	19-9	8	1	2	4	0
Total	19-9	8	1	2	4	0
Nicola	Sedgwick					
Year	GP-GS	Sh	G	A	P	GW
1996	20-20	26	3	3	9	1
1997	15-12	11	0	1	1	0
Total	35-22	37	3	4	10	1
M-:1	· · · · · · ·					
Maike S Year	GP-GS	Sh	G	A	P	GW
2006	4-0	2	0	0	0	0
Total	4-0	2	0	0	0	0

			4		3	
I I	Ch					
Year	Sharpe GP-GS	Sh	G	A	P	GW
	14-5					0
Total	14-5	2	0	0	0	0
Sally	Shelgren					
Year	GP-GS	Sh	G	A	P	GW
1997 1998	16-4 17-14	10 15	0	0 5	0 11	0
Total		25	3	5	11	0
Ceci	Shell					
Year	GP-GS	Sh	G	A	P	GW
2005		7	1	1	3	0
Total	8-0	7	1	1	3	0
	y Short					
Year 2008	GP-GS 23-18	Sh 39	G 2	A 6	P 10	GW
2008	13-7	14	0	5	5	0
2010	22-22	38	5	3	13	1
2012	23-23	16	0	4	4	0
Total	81-70	107	7	18	32	1
1 '	ın Sims					
Year	GP-GS 8-0	Sh	G	A	P	GW
Total		3	0 0	0 0	0 0	0 0
Sage	Sizemore					
Year	GP-GS	Sh	G	A	P	GW
2004	10-0	0	0	1	0	0
2005	2-0	0	0	0	0	0
2006 Total		0 0	<u>0</u>	0 1	<u>0</u>	<u>0</u>
Total	14-0	U	U	1	U	U
Shan Year	non Smith GP-GS	Sh	G	A	P	GW
1995						0
Total		0	0	0	0	0
Anni	e Stalzer					
Year	GP-GS	Sh	G	A	P	GW
2006	11-0	5	1	0	2	0
2007 2008	18-0 6-0	19 5	2	4	8	0
Total		29	3	5	11	0
Flla 9	Stephan					
Year		Sh	G	Α	P	GW
2008	21-21	3	0	0	0	0
2009		9	3	1	7	1
2010 2011		6 13	1 0	1	3	0
Total		31		3		1
Shan	non Stouta	mire				
Year	GP-GS	Sh		A	P	GW
1995 Total		0 0	0 0	0 0	0 0	0 0
			Ū	U	Ū	Ū
1	Stradtman GP-GS	Sh	_	A	n	GW
Year 1995	GP-GS 16-5		G 1	A 2		0
Total		11		2		0
Erika	Sutton					
Year		Sh	G	A	P	GW
2007		32		3		0
1	19-19		0			
Total	46-42	49	5	4	14	0
Marl Year	o Sweatmai GP-GS	n Sh	G	A	P	GW
1	6-0					<u>0</u>
Total		1		0		0
1						



ALL-TIME CAREER PL

Year	e Swensen GP-GS	Sh	G	A	P	GW
2003	6-0	2	0	1	1	(
2004	3-1	0	0	0	0	(
2005	17-0	7	1	1	3	(
2006	10-2	8	0	1	1	(
Total	36-3	17	1	3	5	C
	. Switzer					
Year	GP-GS	Sh	G	A	P	GW
2007	24-4	11	2	1	5	(
2008	23-4	25	5	9	19	1
2009 Total	25-6 72-14	26 62	<u>2</u> 9	9 19	13 37	(
A 4	ın Swoffor					
Autun Year	GP-GS	u Sh	G	A	P	GW
1996	10-1	0	0	0	0	(
Total	10-1	0	0	0	0	(
Katie T	Tallev					
Year	GP-GS	Sh	G	A	P	GW
1999	18-4	3	1	2	4	(
2000	8-0	1	0	0	0	(
2001	24-0	2	0	0	0	(
2002	23-1	6	1	0	2	(
Total	73-5	12	2	2	6	C
	Talonen					
Year	GP-GS	Sh	G	A	P	GW
2007	25-25	68	18	6	42	ϵ
2008	21-18	50	16	4	36	- 6
Total	46-43	118	34	10	78	12
-	nd Thorval					
Year	GP-GS	Sh	G	A	P	GW
2013	26-26	51	7	3	17	1
2014 2015	24-2 22-0	44 36	12 8	4	28	3
2013	22-0					
Total	72-28	131	27	<u>2</u> 9	18 63	
		131				
	72-28	131				7
Ambei	72-28 Tollefson	131	27	9	63	GW
Ambei Year	72-28 Tollefson GP-GS	131 Sh	27 G	9 A	63 P	GW 1
Ambei Year 2000	72-28 Tollefson GP-GS 22-19	131 Sh 20	27 G 3	9 A 2	P 8	GW 1 3
Amber Year 2000 2001	72-28 Tollefson GP-GS 22-19 24-24	131 Sh 20 24	27 G 3 6	9 A 2 6	P 8 18	GW 1 3
Amber Year 2000 2001 2002	72-28 Tollefson GP-GS 22-19 24-24 23-21	131 Sh 20 24 28	27 G 3 6 0	9 A 2 6 6	P 8 18 6	GW 1 3 0
Amber Year 2000 2001 2002 2003 Total	72-28 r Tollefson GP-GS 22-19 24-24 23-21 26-26 95-90 a Torres	Sh 20 24 28 29	G 3 6 0 4	9 A 2 6 6 11	P 8 18 6 19 51	GW 1 3 0 2
Amber Year 2000 2001 2002 2003 Total	72-28 r Tollefson GP-GS 22-19 24-24 23-21 26-26 95-90	131 Sh 20 24 28 29	27 G 3 6 0 4	9 A 2 6 6 11	P 8 18 6 19	GW 1 3 0 2
Amber Year 2000 2001 2002 2003 Total Justina Year 1996	72-28 r Tollefson GP-GS 22-19 24-24 23-21 26-26 95-90 t Torres GP-GS 20-20	\$\begin{array}{c} \text{Sh} & 20 & 24 & 28 & 29 & \end{array} \text{101} \end{array}\$	27 G 3 6 0 4 13	9 A 2 6 6 11 25	63 P 8 18 6 19 51	GW 0
Amber Year 2000 2001 2002 2003 Total Justina Year 1996 1997	72-28 r Tollefson GP-GS 22-19 24-24 23-21 26-26 95-90 a Torres GP-GS 20-20 20-16	131 Sh 20 24 28 29 101 Sh 2	27 G 3 6 0 4 13 G 0 0	9 A 2 6 6 11 25 A 0 1	63 P 8 18 6 19 51	GW 1 2 2 6 6 GW ()
Amber Year 2000 2001 2002 2003 Total Justina Year 1996	72-28 r Tollefson GP-GS 22-19 24-24 23-21 26-26 95-90 t Torres GP-GS 20-20	\$\begin{array}{c} \text{Sh} & 20 & 24 & 28 & 29 & \end{array} \text{101} \end{array}\$	27 G 3 6 0 4 13	9 A 2 6 6 11 25	63 P 8 18 6 19 51	GW 1 2 2 6 6 GW ()
Amber Year 2000 2001 2002 2003 Total Justina Year 1996 1997 Total	72-28 r Tollefson GP-GS 22-19 24-24 23-21 26-26 95-90 n Torres GP-GS 20-20 20-16 40-36	Sh 20 24 28 29 101 Sh 2 1 3	G 3 6 0 4 13 G 0 0 0	9 A 2 6 6 11 25 A 0 1	P 8 18 6 19 51 P 0 1 1	GW 1 3 3 () 2 2 6 6 6 6 6 6 6 6 6 6 6 6 6 6 6 6 6
Amber Year 2000 2001 2002 2003 Total Justina Year 1996 1997 Total India T	72-28 Tollefson GP-GS 22-19 24-24 23-21 26-26 95-90 Torres GP-GS 20-20 20-16 40-36 Trotter GP-GS	Sh 20 24 28 29 101 Sh 2 1 3	27 G 3 6 0 4 13 G 0 0 G G	9 A 2 6 6 11 25 A 0 1 1	P 8 18 6 19 51 P 0 1 1 P	GW 11 22 22 22 66 6 6 6 6 6 6 6 6 6 6 6 6
Amber Year 2000 2001 2002 2003 Total Justina Year 1996 1997 Total India T	72-28 r Tollefson GP-GS 22-19 24-24 23-21 26-26 95-90 n Torres GP-GS 20-20 20-16 40-36	131 Sh 20 24 28 29 101 Sh 2 1 3	G 3 6 0 4 13 G 0 0 0	9 A 2 6 6 11 25 A 0 1	P 8 18 6 19 51 P 0 1 1 P 10	GW 11 22 22 66 6 6 6 6 6 6 6 6 6 6 6 6 6 6
Amber Year 2000 2001 2002 2003 Total Justina 1996 1997 Total India 7 Year 2003 2004	72-28 r Tollefson GP-GS 22-19 24-24 23-21 26-26 95-90 r Torres GP-GS 20-20 20-16 40-36 rrotter GP-GS 26-25 20-19	Sh 20 24 28 29 101 Sh 2 1 3 Sh 40 29	G 3 6 0 4 113 G 0 0 G 2 1	9 A 2 6 6 11 25 A 0 1 1 A 6 0	P 8 18 6 19 51 1 P 0 10 2	GW (C)
Amber Year 2000 2001 2002 2003 Total 1996 1997 Total India 1 Year 2003 2004 2005	72-28 r Tollefson GP-GS 22-19 24-24 23-21 26-26 95-90 n Torres GP-GS 20-20 20-16 40-36 Frotter GP-GS 26-25 20-19 25-25	\$\frac{\mathbf{sh}}{20}\$ 24 28 29 101 \$\frac{\mathbf{sh}}{20}\$ 3 \$\frac{\mathbf{sh}}{40}\$ 29 59	G 3 6 0 4 113 G 0 0 G 2 1 13	9 A 2 6 6 11 25 A 0 1 1 A 6 0 9	P 8 18 6 19 51 1 P 0 1 1 1 P 10 2 35	GW (C) GW (A) 44
Amber Year 2000 2001 2002 2003 Total Justina 1996 1997 Total India 7 Year 2003 2004	72-28 r Tollefson GP-GS 22-19 24-24 23-21 26-26 95-90 r Torres GP-GS 20-20 20-16 40-36 rrotter GP-GS 26-25 20-19	Sh 20 24 28 29 101 Sh 2 1 3 Sh 40 29	G 3 6 0 4 113 G 0 0 G 2 1	9 A 2 6 6 11 25 A 0 1 1 A 6 0	P 8 18 6 19 51 1 P 0 10 2	GW (C)
Amber Year 2000 2001 2002 2003 Total Justina 1996 1997 Total India 7 Year 2003 2004 2005 2006 Total	72-28 r Tollefson GP-GS 22-19 24-24 23-21 26-26 95-90 r Torres GP-GS 20-20 20-16 40-36 Frotter GP-GS 26-25 20-19 25-25 26-26	Sh 20 24 28 29 101 Sh 2 1 3 3 Sh 40 29 59 66	G 3 6 0 4 13 G 0 0 0 G 2 1 13 8	9 A 2 6 6 11 25 A 0 1 1 A 6 0 9 3	P 8 18 6 19 51 1 P 0 1 1 P 10 2 35 19	GW (C)
Amber Year 2000 2001 2002 2003 Total Justina 1996 1997 Total India 7 Year 2003 2004 2005 2006 Total	72-28 Tollefson GP-GS 22-19 24-24 23-21 26-26 95-90 Torres GP-GS 20-20 20-16 40-36 Trotter GP-GS 26-25 20-19 25-25 26-26 97-95	Sh 20 24 28 29 101 Sh 2 1 3 3 Sh 40 29 59 66	G 3 6 0 4 13 G 0 0 0 G 2 1 13 8	9 A 2 6 6 11 25 A 0 1 1 A 6 0 9 3	P 8 18 6 19 51 1 P 0 1 1 P 10 2 35 19	GW () () () () () () () () () () () () ()
Amber Year 2000 2001 2002 2003 Total Justina Year 1996 1997 Total India 7 Year 2003 2004 2005 2006 Total Onnie	72-28 r Tollefson GP-GS 22-19 24-24 23-21 26-26 95-90 r Torres GP-GS 20-20 20-16 40-36 rrotter GP-GS 26-25 20-19 25-25 26-26 97-95 Trusty	Sh 20 24 28 29 101 Sh 2 1 3 Sh 40 29 66 66 194	G 3 6 0 4 13 G 0 0 0 G 2 1 13 8 24	9 A 2 6 6 11 25 A 0 1 1 A 6 0 9 3 18	P 8 18 6 19 51 P 0 1 1 1 P 10 2 35 19 66	GW (() () () () () () () () () () () () ()
Amber Year 2000 2001 2002 2003 Total Justina 1996 1997 Total India 7 Year 2003 2004 2005 2006 Total Onnie	72-28 r Tollefson GP-GS 22-19 24-24 23-21 26-26 95-90 r Torres GP-GS 20-20 20-16 40-36 rrotter GP-GS 26-25 20-19 25-25 26-26 97-95 Trusty GP-GS	Sh 20 24 28 29 101 Sh 2 1 3 3 Sh 40 29 59 66 194 Sh	G G G G G G G G G G G G G G G G G G G	9 A 2 6 6 11 25 A 0 1 1 A 6 0 9 3 18	P 8 18 6 19 51 1 1 P 10 2 2 35 19 66 P	GW 11 3 3 6 6 6 6 6 6 6 6 6 6 6 6 6 6 6 6
Amber Year 2000 2001 2002 2003 Total Justina Year 1996 1997 Total India T Year 2003 2004 2005 Total Onnie Year 2006 Total Kirster	72-28 r Tollefson GP-GS 22-19 24-24 23-21 26-26 95-90 a Torres GP-GS 20-20 20-16 40-36 Frotter GP-GS 26-25 20-19 25-25 26-26 97-95 Trusty GP-GS 14-7 14-7	Sh 20 24 28 29 101 Sh 2 1 3 Sh 40 29 66 194 Sh 8 8	G G 0 0 0 0 G 2 1 13 8 24 G G 1 1	A 2 6 6 6 11 25 A 0 1 1 1 A 6 6 0 9 3 1 8 8 8 8 8 8 8 8 8 8 8 8 8 8 8 8 8 8	P 8 18 6 19 51 1 1 P 10 2 35 19 66 P 3 3	GW (() () () () () () () () () () () () ()
Amber Year 2000 2001 2002 2003 Total Justina Year 1996 1997 Total India T Year 2003 2004 2005 2006 Total Onnie Year 2006 Total Kirster	72-28 r Tollefson GP-GS 22-19 24-24 23-21 26-26 95-90 n Torres GP-GS 20-20 20-16 40-36 Frotter GP-GS 26-25 20-19 25-25 26-26 97-95 Trusty GP-GS 14-7 14-7 n van de W	Sh 20 24 28 29 101 Sh 2 1 3 3 Sh 40 29 59 66 194 Sh 8 8	G G 0 0 0 0 G 2 1 13 8 24 G 1 1 G G	9 A 2 6 6 11 25 A 0 1 1 A 6 0 9 3 18 A 1 1	P 8 8 18 6 19 51 1 1 P 10 2 35 19 66 P P 3 3 3	GW (() () () () () () () () () () () () ()
Amber Year 2000 2001 2002 2003 Total Justina 1996 1997 Total India 7 Year 2003 2004 2005 2006 Total Onnie Year 2006 Total Kirstet Year	72-28 r Tollefson GP-GS 22-19 24-24 23-21 26-26 95-90 r Torres GP-GS 20-20 20-16 40-36 rrotter GP-GS 26-25 20-19 25-25 26-26 97-95 Trusty GP-GS 14-7 14-7 r van de W GP-GS 18-17	Sh 20 24 28 29 101 Sh 20 101 Sh 40 29 66 194 Sh 8 8	G G 0 0 0 G 2 1 13 8 24 G 1 1 G 5	9 A 2 6 6 11 25 A 0 1 1 A 6 0 9 3 18 A 1 1	P 8 18 6 19 51 1 1 1 P 10 2 35 19 66 P 3 3 3	GW (1) 11 12 12 12 12 12 12 12 12 12 12 12 12
Amber Year 2000 2001 2002 2003 Total Justina Year 1996 1997 Total India T Year 2003 2004 2005 2006 Total Onnie Year 2006 Total Kirster	72-28 r Tollefson GP-GS 22-19 24-24 23-21 26-26 95-90 n Torres GP-GS 20-20 20-16 40-36 Frotter GP-GS 26-25 20-19 25-25 26-26 97-95 Trusty GP-GS 14-7 14-7 n van de W	Sh 20 24 28 29 101 Sh 2 1 3 3 Sh 40 29 59 66 194 Sh 8 8	G G 0 0 0 0 G 2 1 13 8 24 G 1 1 G G	9 A 2 6 6 11 25 A 0 1 1 A 6 0 9 3 18 A 1 1	P 8 8 18 6 19 51 1 1 P 10 2 35 19 66 P P 3 3 3	GW (() () () () () () () () () () () () ()

║ᄅ		7.	V	1		=		
Erin Vester								
Year	GP-GS	Sh	G	A	P	GW		
1995	19-5	0	0	0	0	0		
Total	19-5	0	0	0	0	0		
Sarah I	Vagenful							
Year	GP-GS	Sh	G	A	P	GW		
2005	25-25	12	1	0	2	1		
2006	23-23	8	0	1	1	0		
2007	10-10	3	1	3	5	0		
2008 Total	23-23 81-81	19 42	6	8 12	16 24	<u>1</u>		
Total	01-01	72	U	12	2-1	2		
Janna V	Valkup							
Year	GP-GS	Sh	G	A	P	GW		
1995	17-15	10 7	3	0	6	0		
1996 1997	17-17 17-12	23	2	0 6	4 11	0 1		
1998	21-15	5	0	0	0	0		
Total	72-58	23	2	4	8	1		
	l Watkin GP-GS	CL.			n	CW		
Year 1997	19-19	Sh 6	G 1	A. 1	P 3	GW 0		
1998	21-21	7	1	2	4	1		
1999	20-20	7	0	0	0	0		
2000	23-23	32	5	4	14	1		
Total	83-83	52	7	7	21	2		
Melicea	Wheeler							
Year	GP-GS	Sh	G	Α	P	GW		
2006	3-1	1	0	0	0	0		
Total	3-1	1	0	0	0	0		
CI.	X47*11*							
Year	William GP-GS	ıs Sh	G	Α	P	GW		
2014	26-24	76	14	6	34	5		
2015	25-25	70	10	7	27	5		
Total	51-49	146	24	13	61	10		
Mami V	Vanna a avra al	L:						
Year	Yamagucl GP-GS	Sh	G	A	P	GW		
2005	24-24	46	2	8	12	1		
2006	26-25	64	6	4	16	2		
2007	27-27	108	24	18	66	5		
Total	79-78	218	32	30	94	8		
Jennife	r Yocca							
Year	GP-GS	Sh	G	Α	P	GW		
1995	16-11	3	0	0	0	0		
	16-7							
Total	32-18	10	1	2	4	0		
Susann	a Zorn							
Year	GP-GS 5-0	Sh	G	A	P	GW		
2008	5-0	0	0	0	0	0		
	15-0							
Total	20-0	0	0	1	1	0		
GOAL	KEEPI	NG ST/	ATS					
Carolin	ne Brocki	neier						
Year	GP-GS	W-L-T	GAA	Sv	GA	Sho		
	7-0							
Iotai	7-0	0-0-0	0.00	3	0	0.0		
Monter	ae Carte	r						
Year	GP-GS	W-L-T	GAA	Sv	GA	Sho		
	2-0							
Total	2-0	0-0-0	0.00	1	0	0.0		
Sarah (Crawford							
Year			GAA	Sv	GA	Sho		
1999	11-10	W-L-T 4-5-1	1.90	65	19	1.0		
2000	24-24	14-8-2	1.23	139	31	6.0		
Iotal	35-34	18-13-3	1.40	204	50	7.0		

_		<u>/</u>	<u> </u>										L
v	ester						Kimmy	Diaz					
	GP-GS	Sh	G	Α	P	GW	Year	GP-GS	W-L-T	GAA	Sv	GA	Sho
;	19-5	0	0	0	0	0	2006	2-0	0-0-0	0.00	1	0	0.0
1	19-5	0	0	0	0	0	2008	5-0	0-0-0	0.00	2	0	0.0
							2009	6-0	1-0-0	0.48	4	1	0.0
h '	Wagenfuh	r					Total	13-0	1-0-0	0.25	7	1	0.0
	GP-GS	Sh	G	A	P	GW							
5	25-25	12	1	0	2	1		Gianeskis					
5	23-23	8	0	1	1	0	Year	GP-GS	W-L-T			GA	Sho
,	10-10	3 19	1 4	3 8	5	0	2006 T-4-1	1-0 1-0	0-0-0	0.00	1 1	<u>0</u>	0.0 0.0
.l	23-23 81-81	42	6	12	16 24	<u>1</u>	Total	1-0	0-0-0	0.00	1	U	0.0
	01-01	12	U	12	24	-	Jamie G	Surtov					
ıa '	Walkup						Year	GP-GS	W-L-T	GAA	Sv	GA	Sho
	GP-GS	Sh	G	Α	P	GW	1996	4-0	0-0-0	1.83	3	3	0.5
,	17-15	10	3	0	6	0	1997	7-0	0-0-0	1.30	14	4	2.0
5	17-17	7	2	0	4	0	1998	20-20	6-11-3	2.01	108	42	1.5
7	17-12	23	3	6	11	1	1999	13-10	5-5-0	1.94	51	20	5.0
3	21-15	5	0	0	0	0	Total	44-30	11-16-3	2.20	176	69	9.0
1	72-58	23	2	4	8	1							
							Melissa		*	o., .			0.1
nae	el Watkin GP-GS	Sh	G	A	P	CW	Year	GP-GS	W-L-T			GA 43	Sho 1.0
,						GW	1995	15-15	4-11-1	3.06	155		
2	19-19 21-21	6 7	1 1	1 2	3 4	0 1	1996 1997	20-20 20-20	12-7-1 8-12-0	1.68 2.58	76 62	32 44	7.5 4.0
)	20-20	7	0	0	0	0	1998	2-1	1-0-0	0.67	4	1	0.5
)	23-23	32	5	4	14	1	Total	57-56	25-30-2	2.10			13.0
1	83-83	52	7	7	21	2							
							Joy Mcl	Kenzie					
issa	a Wheeler						Year	GP-GS	W-L-T	GAA	Sv	GA	Sho
	GP-GS	Sh	G	A	P	GW	2001	2-0	0-0-0	0.00	2	0	0.0
<u> </u>	3-1	1	0	0	0	0	2002	4-0	0-1-0	2.94	4	4	0.0
1	3-1	1	0	0	0	0	2003	23-22	15-6-1	0.92	78	21	7.0
							2004	20-19	11-5-3	1.09	68	21	6.0
yn	a William		_		_		Total	49-41	26-12-4	1.10	152	46	13.0
	GP-GS	Sh	G	A	P	GW		N. 1.					
	26-24	76 70	14	6 7	34	5	Erin Mo Year	GP-GS	W-L-T	CAA	C.	GA	Cha
.1	25-25 51-49	70 146	10 24	13	27 61	<u>5</u>	2007	27-27	W-L-1 18-6-3	0.94	84	24	8.0
	31-47	140	2-1	13	01	10	2009	25-25	18-5-1	0.88	58	21	5.0
ni	Yamaguch	ıi					Total	52-52	36-11-4	0.91	142		13.0
	GP-GS	Sh	G	A	P	GW							
,	24-24	46	2	8	12	1	Kate M	ilstead					
5	26-25	64	6	4	16	2	Year	GP-GS	W-L-T	$\mathbf{G}\mathbf{A}\mathbf{A}$	Sv	GA	Sho
7	27-27	108	24	18	66	5	2007	7-0	0-0-0	0.87	4	2	0.0
1	79-78	218	32	30	94	8	2008	23-23	17-3-3	0.68	74		10.0
	**						Total	30-23	17-3-3	0.70	78	17	10.0
iite	er Yocca	CI.	-		ъ	CTAT	41:36:						
	GP-GS 16-11	Sh 3	G 0	A 0	P 0	GW 0	Ali Min Year		W-L-T	GAA	C _{vr}	GA	Sho
,	16-11	<i>5</i>	1	2	4	0	2001	18-10	W-L-1 8-5-1				
ıl	32-18	10	1	2	4	0	2001	3-1		0.00	5	0	0.0
-	10		-	-	•	•	2005	24-24	19-4-1		79	22	8.0
ını	na Zorn						2006		18-4-4				11.0
	GP-GS	Sh	G	A	P	$\mathbf{G}\mathbf{W}$	Total	71-61	46-13-6	0.92	235	61	20.0
3	5-0	0	0	0	0	0							
)	15-0	0	0	1	1	0	Minna						
1	20-0	0	0	1	1	0	Year		W-L-T				Sho
	WEED						2005	3-1		0.00			1.0
	.KEEPII		ATS				Total	3-1	1-0-0	0.00	1	0	1.0
oli	ne Brockn				C 1	CI.		-l					
	GP-GS				GA		Jenni R		TA7 T PT	CAA	6	CA	CI
ıl	7-0 7-0		0.00	3 3		0.0 0.0	Year 1995		W-L-T 0-3-0				Sho 0.0
.1	7-0	U-U-U	0.00	3	U	0.0	Total	9-3	0-3-0		42	18	
ite	rae Carter						10141	, ,	0-3-0	J.#4	74	10	0.0
	GP-GS		GAA	Sv	GA	Sho	Becky 7	hompso	n				
	2-0		0.00		0		Year	-	W-L-T	GAA	Sv	GA	Sho
ıl	2-0		0.00	1	0	0.0	2006	2-0			0	0	
							Total	2-0	0-0-0		0	0	0.0
h (Crawford												
	GP-GS				GA			Vaccaro			_	_	-
)	11-10	4-5-1			19	1.0	Year		W-L-T				Sho
)	24-24	14-8-2	1.23	139	31	6.0	1 2005	1-()	0-0-0	(),()()	()	()	0.0

	Y		=		3				3	
					Vancil					
GAA	Sv	GA	Sho	Year	GP-GS				GA	Sho
0.00	1 2	0	0.0	2011 2012	7-3 7-1	2-1-0	1.33	15 4	6	2.0 1.0
0.48	4	1	0.0	Total	14-4	3-1-0	0.00	19	6	3.0
0.25	7	1	0.0	10001		310	0.03	1,	Ü	5.0
0.20	,	•	0.0	Madis	on Winte	r				
				Year	GP-GS	W-L-T	GAA	Sv	GA	Sho
GAA	Sv	GA	Sho	2010	3-1	0-1-0	2.48	1	3	0.0
0.00	1	0	0.0	Total	3-1	0-1-0	2.48	1	3	0.0
0.00	1	0	0.0							
				Kelsey						
				Year	GP-GS	W-L-T			GA	Sho
GAA	Sv	GA	Sho	2010	22-22	16-5-1	0.76	91	17	12.0
1.83	3	3	0.5	2011	23-23	16-6-1	1.01	61	22	8.0
1.30	14	4	2.0	2012	23-23	19-4-0	0.70	73	15	10.0
2.01	108	42	1.5	2013 T-4-1	28-28	23-2-3	0.55	72		15.0
1.94 2.20	176	20 69	5.0 9.0	Total	96-96	74-17-5	0.74	297	70	45.0
2.20	170	09	9.0	Kerry	Vork					
				Year	GP-GS	W-L-T	GAA	Sv	GA	Sho
GAA	Sv	GA	Sho	2001	14-14	7-3-0	1.67	54	18	4.0
3.06	155	43	1.0	2002	23-23	13-6-3	1.46	98	33	4.0
1.68	76	32	7.5	2003	6-4		1.79		7	
2.58	62	44	4.0	Total	43-41	22-11-3	1.50	164	58	8.0
0.67	4	1	0.5							
2.10	297	120	13.0							
GAA	Sv	GA	Sho							
0.00	2	0	0.0							
2.94	4	4	0.0							
0.92	78	21	7.0							
1.09		21								
1.10	152	46	13.0							
GAA	Sv	GA	Sho							
0.94	84	24	8.0							
0.88	58	21	5.0							
0.91	142	45	13.0							
GAA	Sv	GA	Sho							
0.87	4	2	0.0							
0.68	74		10.0							
0.70	78	17	10.0							
GA A	C	CA	ÇL							
GAA 1.59		GA 22								
0.00	62 5	0	0.0							
0.90	79	22	8.0							
0.65	89		11.0							
0.92			20.0							
GAA	Sv	GA	Sho							
0.00	1	0	1.0							
0.00	1	0	1.0							
	_	_	0-							
GAA		GA	Sho							
3.42	42	18								
3.42	42	18	0.0							
GAA	Sv	GA	Sho							
0.00	5v 0	GA	0.0							
0.00	0	0	0.0							
	-	-								
0 4 4			01	1						

Total 1-0

<u>2005 1-0 0-0-0 0.00 0 0 0.0</u>

0-0-0 0.00 0



1995 (4-14-1, 0-7) H 2-3 • A 0-8-1 • N 2-3 HEAD COACH HEATHER KERBY-NELSON





DATE	W/L/T	FSU	OPP	SITE
09/02	FloridaL	0	4	A
09/07	West FloridaW	5	1	H
09/10	Maryland L	1	5	H
09/13	JacksonvilleW	11	0	H
09/16	MemphisW	3	1	N
09/17	LSU T (2ot)	1	1	A
09/24	Duke L	0	2	H
09/25	Georgia Southern L	1	2	H
09/29	Clemson L	0	6	A
09/30	Marquette L	0	1	N
10/07	Iowa StateW	4	1	N
10/08	Nebraska L	0	6	A
10/13	Virginia L	0	6	A
10/20	North Carolina L (2ot)	1	3	A
10/23	NC State L	0	3	A
10/27	Georgia L	4	5	A
10/29	Auburn L	0	1	N
10/30	Wake Forest L	1	4	A
11/02	North Carolina* L	0	9	N

BOLD = ACC Regular Season Opponent; *ACC Tournament, College Park, MD

TEAM STATISTICS		
SHOT STATISTICS		
Goals-Shot attempts	32-165	61-451
Goals-Shot attemptsShot pct		
Goals/Game	1.7	3.2
Shots/Game	8.7	23.7
Assists	17	43
GOAL BREAKDOWN		
Total Goals	32	61
Penalty	0	2
Unassisted	13	23
Overtime	0	2
CORNER KICKS	61	102
PENALTIES		
Fouls	194	204
Yellow Cards	14	8
Red Cards	0	0

1996.....(12-7-1, 2-5)

H 6-4 · A 6-2 · N 0-1-1 HEAD COACH HEATHER KERBY-NELSON





DATE	W/I	J/T	FSU	OPP	SITE
08/31	West Florida	.W	4	1	A
09/06	Appalachian State	.W	4	0	Н
09/08	Virginia		1	3	H
09/13	South Alabama	.W	3	0	A
09/15	Jacksonville	.W	11	0	A
09/17	North Florida	.W	4	1	A

09/20	East CarolinaW	1	0	A
09/22	Duke L	0	3	A
09/26	North Carolina L	0	9	H
09/29	FurmanW	4	0	Н
10/01	TennesseeW	5	0	Н
10/04	Mississippi T (2ot)	2	2	N
10/05	Georgia ŜtateW	2	1	A
10/13	Maryland L (20t)	0	2	A
10/18	Jacksonville StateW	4	0	Н
10/20	ClemsonW	1	0	H
10/23	Florida L	0	3	Н
10/27	NC StateW	4	2	H
11/03	Wake Forest L	0	1	H
11/07	North Carolina* L	1	7	N
BOLD = AC	CC Regular Season Opponent: *ACC Tournamen	t, Clemson, S	C	

THE A M OF A PROPERTY OF		
TEAM STATISTICS	POLI	OPP
SHOT STATISTICS		
Goals-Shot attempts		
Shot pct.		
Goals/Game		
Shots/Game	14.6	10.1
Assists	27	19
GOAL BREAKDOWN		
Total Goals	51	35
Penalty	2	0
Unassisted	22	19
Overtime	0	2
CORNER KICKS	69	76
PENALTIES		
Fouls	250	225
Yellow Cards	10	4
Red Cards	1	2

1997(8-12-0, 0-7) H 4-2 • A 4-9 • N 0-1 HEAD COACH HEATHER KERBY-NELSON





DATE	W/L/T	FSU	OPP	SITE
08/29	Wake Forest L	1	2	A
08/31	Appalachian StateW	2	0	A
09/05	WoffordW	5	1	Н
09/07	North Carolina L	0	9	A
09/11	South AlabamaW	2	1	Н
09/14	NC State L	1	4	A
09/21	Maryland L	0	4	Н
09/26	Clemson L	1	2	A
09/28	Furman L	1	2	A
10/03	UNC Greensboro L	2	3	A
10/05	Elon CollegeW	3	0	A
10/10	StetsonW	3	0	Н
10/12	LSUW	3	0	Н
10/15	Florida L	0	6	A
10/18	VirginiaL	1	2	A
10/22	South FloridaW	1	0	A
10/26	DukeL (ot)	2	3	Н
10/31	Alabama-BirminghamW	1	0	A
11/02	Tennessee L	1	4	A
11/06	North Carolina* L	0	5	N
BOLD = ACC	C Regular Season Opponent; *ACC Tournamen	nt, Winston-S	Salem, NC	



TEAM STATISTICS		
SHOT STATISTICS		
Goals-Shot attempts	30-219	48-259
Shot pct.		
Goals/Game	1.5	2.4
Shots/Game	11.0	13.0
Assists	23	44
GOAL BREAKDOWN		
Total Goals	30	48
Penalty	1	3
Unassisted	9	11
Overtime	0	1
CORNER KICKS	85	92
PENALTIES		
Fouls	178	241
Yellow Cards	10	9
Red Cards	0	0

1998 (7-11-3, 1-5-1) H 3-6-2 • A 3-4-1 • N 1-1

HEAD COACH HEATHER KERBY-NELSON





DATE	W/L/T	FSU	OPP	SITE
09/01	FurmanW	4	2	H
09/05	SyracuseW	3	2	N
09/07	Georgia L	0	2	A
09/11	Virginia L (ot)	3	4	Н
09/14	MercerW	4	3	A
09/18	Wake Forest L	1	3	H
09/20	North Carolina L	0	7	H
09/23	Central Florida L	0	1	A
09/27	Clemson L	0	2	H
09/28	Georgia State T (20t)	1	1	Н
10/02	Miami L	2	4	A
10/06	Florida InternationalW (2ot)	1	0	Н
10/09	South Florida T (2ot)	1	1	Н
10/10	Jacksonville L	1	2	Н
10/13	Florida L	0	2	Н
10/15	StetsonW	4	0	A
10/18	Maryland W (ot)	3	2	A
10/23	Duke T (2ot)	0	0	A
10/25	NC State L	1	2	A
11/01	AuburnW	6	1	Н
11/05	Virginia* L	0	2	N
DOLD 10	CR I C C C C C C C C C C C C C C C C C C	0.11.	777	

BOLD = ACC Regular Season Opponent; *ACC Tournament, Orlando, FL

TEAM STATISTICS		
SHOT STATISTICS	FSU	OPP
Goals-Shot attempts	35-273	
Shot pct		190
Goals/Game	1.7	2.0
Shots/Game	13.0	10.8
Assists	23	
GOAL BREAKDOWN		
Total Goals	35	43
Penalty	1	1
Unassisted		
Overtime	2	1
CORNER KICKS	129	98
PENALTIES		
Fouls	323	232
Yellow Cards	10	6
Red Cards		

1999 (9-10-1, 0-6-1) H 4-3-1 • A 5-6 • N 0-1 HEAD COACH PATRICK BAKER





DATE	W/L/T	FSU	OPP	SITE
08/27	Florida L	1	5	A
08/29	Miami L	0	3	Н
09/03	MercerW	4	1	Н
09/07	South FloridaW	1	0	A
09/09	StetsonW	4	0	A
09/11	Florida InternationalW	3	0	A
09/17	North Carolina L	0	9	Α
09/19	Wake Forest L	1	2	A
09/24	Clemson L	0	4	Α
10/01	GeorgiaW	2	0	H
10/03	South AlabamaW	5	1	H
10/06	JacksonvilleW	4	1	A
10/10	Wright StateW	3	0	H
10/15	VirginiaL	0	1	Α
10/17	Texas A&M L	1	2	A
10/22	NC State T (20t)	2	2	H
10/24	Duke L	1	3	H
10/28	AuburnW	4	0	A
10/31	Maryland L	0	1	H
11/04	North Carolina* L	0	4	N

BOLD = ACC Regular Season Opponent; *ACC Tournament, Chapel Hill, NC

TEAM STATISTICS		
SHOT STATISTICS	FSU	OPP
Goals-Shot attempts		39-264
Shot pct		1.48
Shot pctGoals/Game	1.8	1.9
Shots/Game		
Assists	28	
GOAL BREAKDOWN		
Total Goals	36	
Penalty	1	1
Unassisted	7	7
Overtime	0	0
CORNER KICKS	99	89
PENALTIES		
Fouls		
Yellow Cards	9	7
Red Cards	0	0



FLORIDA STATE IN SAN DIEGO, CALIF., AT 2012 COLLEGE CUP




SON RECA

2000 (14-8-2, 2-4-1)

H 9-2 • A 5-4-1 • N 0-2-1 **HEAD COACH PATRICK BAKER** FINAL RANKING: NSCAA-20; SB-12





DATE	W/L/T	FSU	OPP	SITE
08/25	FloridaW	3	2	Н
08/27	South FloridaW (20t)	2	1	Н
08/30	JacksonvilleW	3	0	H
09/01	Missouri L	1	2	A
09/03	Ohio State L	1	2	N
09/08	Texas A&MW	4	1	Н
09/10	Clemson L	2	3	H
09/13	South AlabamaW	2	0	A
09/17	Duke L	2	3	A
09/22	UCFW	3	1	Н
09/24	Florida InternationalW	4	1	H
09/29	Oregon StateW	2	1	N
10/01	OregonW	1	0	A
10/05	Wake Forest W	2	0	H
10/14	NC State T (2ot)	0	0	A
10/17	North Carolina W (2ot)	3	2	H
10/20	Maryland L	0	2	A
10/25	MiamiW	3	1	A
10/28	Virginia L	0	1	H
11/02	Wake Forest* T (2ot)	1	1	N
	(advanced on pks, 5-4)			
11/03	North Carolina* L	0	3	N
11/08	Jacksonville#W	4	1	Н
11/12	Florida@W	2	1	A
11/17	Clemson^ L	0	2	A

 $\textbf{BOLD} = \textbf{ACC Regular Season Opponent;} * ACC \textit{Tournament, Durham, NC; \# NCAA \textit{Tournament, Durham, Du$ Tallahassee, FL; @NCAA Tournament, Gainesville, FL; ^NCAA Tournament, Clemson, SC

TEAM STATISTICS SHOT STATISTICS	FSU	ОРР
Goals-Shot attempts		
Goals scored average	1.78	1.23
Shot pct		
Shots on goal-attempts	176-336	151-345
SOG pct	524	
Goals/Game		
Shots/Game	14.0	14.4
Assists	49	24
GOAL BREAKDOWN		
Total Goals	45	31
Penalty	2	0
Unassisted		
Overtime	2	0
CORNER KICKS	123	91
PENALTY KICKS		
OFFSIDES	57	17
PENALTIES		
Fouls		
Yellow Cards	7	8
Red Cards	0	0

2001(15-8-1, 4-3) H 8-0 · A 5-5-0 · N 2-3-1 **HEAD COACH PATRICK BAKER**





DATE	W/L/T	FSU	OPP	SITE
08/31	George MasonW	3	2	Н
09/02	Loyola CollegeW	2	0	Н
09/07	Portland L	1	3	N
09/09	Santa Clara L	1	4	N
09/17	ClemsonW	3	2	A
09/21	KansasW	4	1	Н
09/23	NC State W (ot)	2	1	Н
09/26	Florida L	0	2	A
09/30	LouisvilleW	3	2	Н
10/02	South FloridaW	1	0	A
10/05	UCFW	5	0	A
10/07	Duke W (ot)	3	2	Н
10/12	North Carolina L	1	4	A
10/16	Florida InternationalW	4	1	A
10/20	Wake Forest L	2	4	A
10/25	MiamiW	3	1	Н
10/28	VirginiaL	2	3	A
11/02	MarylandW	2	0	Н
11/04	JacksonvilleW	5	1	A
11/08	Maryland*W	7	2	N
11/09	Virginia* T (4ot)	0	0	N
	(advanced on pks, 3-2)			
11/12	North Carolina* L	0	4	N
11/16	Auburn^W	1	0	N
11/18	Clemson^ L	0	1	A

BOLD = ACC Regular Season Opponent; *ACC Tournament, Winston-Salem, NC; ^NCAA Tournament, Clemson, SC

TEAM STATISTICS

SHOT STATISTICS	FSU	OPP
Goals-Shot attempts	55-329	40-324
Goals scored average	2.20	1.60
Shot pct		
Shots on goal-attempts		
SOG pct		
Shots/Game		
Assists		
GOAL BREAKDOWN		
Total Goals	55	40
Penalty	2	1
Unassisted		
Overtime	2	0
CORNER KICKS	150	100
PENALTY KICKS	2-3	1-3
OFFSIDES		
PENALTIES		
Fouls	273	296
Yellow Cards	6	4
Red Cards	0	1



2002 (13-7-3, 3-3-1)

H 8-5-2 • A 4-1-1 • N 1-1-0 HEAD COACH PATRICK BAKER FINAL RANKING: NSCAA-19; SB-14





DATE	W/L/T	FSU	OPP	SITE
08/30	Oregon State T (20t)	0	0	Н
09/01	OregonW	2	1	Н
09/06	Missouri T (20t)	2	2	Н
09/08	LSU L	1	2	Н
09/11	MiamiW	2	1	A
09/13	Virginia TechW	1	0	N
09/15	Charlotte L	3	4	N
09/20	Clemson W (ot)	4	3	H
09/22	South FloridaW	3	2	Н
09/27	FloridaW	2	1	Н
10/04	UCFW	3	1	Н
10/08	Duke T (20t)	1	1	A
10/12	Wake Forest L (20t)	2	3	Н
10/15	North Carolina L	1	5	H
10/18	NC StateW	5	1	A
10/22	JacksonvilleW	3	1	Н
10/25	MarylandW	1	0	A
10/27	George MasonW	3	1	A
11/02	Virginia L	1	2	H
11/07	Maryland* L	2	4	Н
11/15	Ole Miss#W	2	0	Н
11/17	Auburn#W	2	1	Н
11/24	Connecticut@ L	0	1	A

BOLD = ACC Regular Season Opponent; *ACC Tournament, Tallahassee, FL; #NCAA Tournament, Tallahassee, FL; @NCAA Tournament, Storrs, CT

TEAM	STAT	ISTICS	

SHOT STATISTICS		
Goals-Shot attempts	46-352	37-277
Goals scored average	1.92	1.55
Shot pct.		
Shots on goal-attempts	178-352	143-277
SOG pct		
Shots/Game	15.3	12.0
Assists	42	
GOAL BREAKDOWN		
Total Goals	46	
Penalty	3	1
Unassisted		
Overtime	1	1
CORNER KICKS	164	91
PENALTY KICKS	3-3	1-1
OFFSIDES	43	10
PENALTIES		
Fouls	295	
Yellow Cards	14	16
Red Cards	1	0

2003 (17-8-1, 4-2-1)

H 8-2 · A 6-4-1 · N 3-2

HEAD COACH PATRICK BAKER

FINAL RANKING: NSCAA-4; SB-5; ST-5; SA-6





D 2 101	THOSE WESTA GOIDE	ALCOHOLD STATE OF THE PARTY OF	A District Annual Street Street	
DATE	W/L/T	FSU	OPP	SITE
08/29	Southern Cal L	1	2	Н
08/31	Penn State L	1	2	Н
09/05	Florida L	0	2	A
09/07	JacksonvilleW	3	1	A
09/12	Kansas L	1	3	A
09/14	San Diego StateW	6	1	N
09/19	MiamiW	7	1	Н
09/21	Ole MissW (ot)	2	1	Н
09/26	MarylandW	2	1	Н
10/01	USFW	3	0	A
10/04	VirginiaL	2	3	A
10/07	UCFW	3	0	A
10/10	DukeW	3	0	Н
10/14	ClemsonW	1	0	A
10/18	Wake Forest T (20t)	0	0	A
10/24	NC StateW	1	0	H
10/27	Florida AtlanticW	7	0	Н
10/31	North Carolina L	0	1	A
11/05	Wake Forest*W	2	1	N
11/07	Maryland*W	1	0	N
11/09	North Carolina* L	2	3	N
11/14	Dartmouth#W	5	0	Н
11/16	Auburn#W (2ot)	2	1	Н
11/23	West Virginia [^] W (2ot)	3	2	A
11/28	Florida@W	2	1	A
12/05	Connecticut% L	0	2	N

BOLD = ACC Regular Season Opponent; *ACC Tournament, Cary, NC; #NCAA Tournament, Tallahassee, FL; *NCAA Tournament, Morgantown, WV; @NCAA Tournament, Gainesville, FL; %College Cup, Cary, NC

TEAM STATISTICS

SHOT STATISTICS	FSU	OPP
Goals-Shot attempts	60-446	28-294
Goals scored average	2.25	1.05
Shot pct		
Shots on goal-Atts	194-446	121-294
SOG pct		
Shots/Game	17.2	11.3
Assists	62	26
GOAL BREAKDOWN		
Total Goals	60	28
Penalty	1	1
Unassisted	15	8
Overtime	3	0
CORNER KICKS	149	107
PENALTY KICKS	1-1	1-1
OFFSIDES	67	22
PENALTIES		
Fouls	309	326
Yellow cards	7	12
Red cards	0	0



SON REGA

2004 (12-5-3, 5-3-1) H 10-4 · A 2-1-1 · N 0-0-2

HEAD COACH PATRICK BAKER FINAL RANKING: NSCAA-24; SB-18; SA-24





DATE	W/L/T	FSU	OPP	SITE
08/27	Arizona StateW	3	2	Н
08/29	Southern CalW	2	1	Н
09/03	GeorgiaW	1	0	Н
09/10	Florida L	1	2	Н
09/12	Stetson W (ot)	1	0	Н
09/14	JacksonvilleW	5	0	Н
09/17	ClemsonW	2	1	H
09/19	Florida InternationalW	1	0	Н
09/24	Virginia L	0	1	Н
10/01	Duke L	0	2	A
10/05	USFW	2	0	Н
10/08	Wake Forest W	1	0	H
10/10	Virginia TechW	1	0	H
10/13	Maryland T (20t)	1	1	A
10/17	NC StateW	3	2	A
10/19	MiamiW	1	0	A
10/22	North Carolina L	0	4	H
10/28	UCF L	2	3	Н
11/03	Clemson* T (20t) (lost on pks, 4-3)	2	2	N
11/12	Boston College@ T (20t) (lost on pks, 3-1)	0	0	N

BOLD = ACC Regular Season Opponent; *ACC Tournament, Cary, NC; @NCAA Tournament, Gainesville, FL

SHOT STATISTICS	FSU .	OPP
Goals-Shot attempts	29-274	21-219
Goals scored average	1.40	1.02
Shot pct		
Shots on goal-Attempts	122-274	94-219
SOG pct		
Shots/Game	13.7	10.9
Assists	32	
GOAL BREAKDOWN		
Total Goals		
Penalty	1	0
Unassisted		
Overtime	1	0
CORNER KICKS	129	
Goals off corners	4	4
PENALTY KICKS	1-1	0-0
OFFSIDES	61	
PENALTIES		
Fouls	154	227
Yellow cards	6	12
Red cards	0	1

2005 (20-4-1, 8-2-0) H 9-1-0 · A 8-1-1 · N 3-2-0 **HEAD COACH MARK KRIKORIAN**





DATE	W/L/T	FSU	OPP	SITE
08/26	Southern CalW	4	0	A
08/28	Loyola Marymount W (20t)	2	1	A
09/01	JacksonvilleW	7	0	Н
09/03	MercerW	2	0	H
09/07	UCFW	3	0	A
09/11	Ole MissW	1	0	A
09/16	FloridaW	4	2	A
09/22	North Carolina L	1	4	H
09/25	NC StateW	3	1	H
09/29	VirginiaL	0	1	A
10/02	Virginia TechW	3	0	A
10/06	MarylandW	3	1	H
10/09	Boston CollegeW	3	0	H
10/16	MiamiW	3	1	A
10/21	Wake ForestW	4	1	H
10/23	Duke W (20t)	2	1	H
10/25	The CitadelW	5	0	H
10/29	ClemsonW	3	0	A
11/02	Clemson*W	4	0	N
11/04	Virginia* L	0	2	N
11/11	Florida Atlantic~W	3	0	N
11/13	Illinois~W	2	1	N
11/20	California#W	2	1	H
11/25	North Carolina^ T (20t)	1	1	A
12/02	(advanced on pks, 5-4)	0		3.7
12/02	UCLA% L	0	4	N

BOLD = ACC Regular Season Opponent; *ACC Tournament, Cary, NC; ~NCAA Tournament, Gainesville, FL; #NCAA Tournament, Tallahassee, FL; ^NCAA Tournament, Chapel Hill, NC; %College Cup, College Station, TX

TEAM STATISTICS

SHOT STATISTICS	FSU	OPP
Goals-Shot attempts	65-407	22-225
Goals scored average	2.54	0.86
Shot pct.		
Shots on goal-Attempts	179-407	
SOG pct		
Shots/Game	16.3	9.0
Assists	58	17
GOAL BREAKDOWN		
Total Goals	65	22
Penalty	1	2
Unassisted	15	9
Overtime	2	0
CORNER KICKS	130	76
Goals off corners	5	1
PENALTY KICKS	1-1	2-2
OFFSIDES	86	34
PENALTIES		
Yellow cards		
Red cards	0	0







DATE	W/L/T	FSU	OPP	SITE
08/27	PortlandW	2	1	Н
09/01	Arizona StateW (ot)	1	0	A
09/03	Loyola (MD)W	3	1	N
09/08	FloridaW	1	0	Н
09/13	UCFW	2	0	Н
09/17	Florida AtlanticW	2	1	A
09/21	North CarolinaL	1	2	A
09/24	NC State W	2	0	A
09/28	VirginiaT (20t)	0	0	H
10/01	Virginia TechW	2	1	Н
10/05	MarylandW	1	0	A
10/08	Boston CollegeT (2ot)	0	0	A
10/11	StetsonW	2	1	Н
10/15	MiamiW	2	0	H
10/19	Wake Forest W	3	2	A
10/22	DukeL	1	3	A
10/24	JacksonvilleW	3	0	Н
10/27	ClemsonT (2ot)	0	0	H
11/01	Duke^W	2	0	N
11/03	Wake Forest [^] T (20t) (advanced on pks, 4-2)	0	0	N
11/05	North Carolina^L (ot)	1	2	N
11/10	Jacksonville*W	6	0	Н
11/12	California*W	3	1	Н
11/19	Illinois*W	1	0	Н
11/24	Clemson*W	2	1	Н
12/01	Notre Dame%L	1	2	N

BOLD = ACC Regular Season; ^ACC Tournament, Cary, NC; *NCAA Tournament, Tallahassee, FL; % College Cup, Cary, NC

TEAM STATISTICS SHOT STATISTICS	FSU	OPP
Goals-Shot attempts		
Goals scored average	1.63	0.67
Shot pct		
Shots on goal-Attempts	175-468	113-274
SOG pct	374	412
Shots/Game	18.0	10.5
Assists	40	15
GOAL BREAKDOWN		
Total Goals		
Penalty	1	0
Unassisted	11	8
Overtime	1	1
CORNER KICKS	115	82
Goals off corners	0	0
PENALTY KICKS	1-1	0-0
OFFSIDES	85	15
PENALTIES		
Yellow cards	20	19
Red cards	0	1





The second secon	2			
DATE	W/L/T	FSU	OPP SI	TE
09/01	PortlandL (ot)	1	2	A
09/03	Cal State Northridge#W	6	1	N
09/07	Francis MarionW	10	0	Η
09/09	FloridaL	1	2	A
09/12	TroyW	8	0	Η
09/15	AuburnW	3	0	Η
09/18	North FloridaW	7	0	Η
09/22	UCF T (2ot)	3	3	A
09/27	North CarolinaL (ot)	1	2	Н
09/30	NC State W	4	1	Η
10/04	VirginiaT (2ot)	1	1	A
10/07	Virginia TechW	1	0	A
10/11	MarylandW	2	0	Η
10/14	Boston CollegeW	1	0	Η
10/21	MiamiW	4	1	Н
10/25	Wake ForestL	2	3	Α
10/27	DukeT (2ot)	1	1	A
11/01	Clemson W	2	0	Α
11/07	Boston College^W	1	0	N
11/09	Wake Forest^W	5	2	N
11/11	North Carolina^L	0	1	N
11/16	Kennesaw State*W	3	0	Η
11/18	LSU*W	4	0	Η
11/23	Texas*W	4	0	Н
11/30	Connecticut*W (2ot)	3	2	Η
12/07	Notre Dame%W	3	2	N
12/09	Southern Cal% L	0	2	N
# -+ D 1 1	OR ROLD ACC D I C AAC	C T	T -1 D	TT

at Portland, OR; BOLD = ACC Regular Season; ^ACC Tournament, Lake Buena Vista, FL; *NCAA Tournament, Tallahassee, FL; % College Cup, College Station, TX

TEAM STATISTICS		
SHOT STATISTICS	FSU	OPP
Goals-Shot attempts	81-440	26-308
Goals-Shot attempts Goals scored average	2.90	0.93
Shot pct	184	
Shots on goal-Attempts	202-440	121-308
SOG pct	459	393
Shots/Game	16.3	11.4
Assists	71	19
GOAL BREAKDOWN		
Total Goals		
Penalty	2	0
Unassisted	20	10
Overtime	1	2
CORNER KICKS		
Goals off corners	4	1
PENALTY KICKS	2-2	0-0
OFFSIDES	81	18
PENALTIES		
Yellow cards	4	10
Red cards	2	0



2008 (17-3-3, 8-1-1) H 8-2-0 • A 7-1-1 • N 2-0-2

HEAD COACH MARK KRIKORIAN
FINAL RANKING: NSCAA - 6; ST - 6; SB - 6; SA - 6






DATE	W/L/T	FSU	OPP	SITE
08/25	UCFW	5	0	Н
08/29	Penn StateW	4	1	A
08/31	Connecticut#W	3	0	N
09/05	Florida InternationalW	5	0	Н
09/07	FloridaL	0	1	Н
09/12	AuburnW	3	0	A
09/14	South Carolina~T (2ot)	3	3	N
09/21	Florida Gulf CoastW	4	0	Н
09/25	VirginiaL	0	1	Н
09/28	Virginia TechW	3	1	H
10/02	MarylandW (ot)	1	0	A
10/05	Boston CollegeW	1	0	A
10/12	MiamiW	2	0	A
10/16	Wake Forest W	5	0	Н
10/19	DukeW	5	2	Н
10/23	ClemsonW	4	0	H
10/30	North CarolinaT (20t)	2	2	A
11/02	NC State W	5	2	A
11/05	Virginia Tech^T (2ot)	0	0	N
	(lost on pks, 4-2)			
11/14	Mississippi Valley State*W	7	0	N
11/16	Auburn*W	1	0	A
11/22	Boston College**W	1	0	Н
11/28	Notre Dame%L	0	2	A

at State College, PA; ~ at Auburn, AL; BOLD = ACC Regular Season; ^ACC Tournament, Cary, NC; *NCAA Tournament, Auburn, SC; **NCAA Tournament, Tallahassee, FL; %NCAA Tournament, South Bend, IN

TEAM STATISTICS		
SHOT STATISTICS		
Goals-Shot attempts	64-471	15-230
Goals scored average	2.78	0.65
Shot pct	136	
Shots on goal-Attempts	228-471	96-230
SOG pct	484	417
Shots/Game	20.5	10.0
Assists	66	12
GOAL BREAKDOWN		
Total Goals		
Penalty	3	1
Unassisted	9	3
Overtime	1	0
CORNER KICKS	150	83
Goals off corners	5	3
PENALTY KICKS	3-4	1-1
OFFSIDES	74	11
PENALTIES		
Yellow cards	9	23
Red cards	0	0

2009(19-5-1, 7-2-1) H 13-1-0 • A 4-3-1 • N 2-1-0 HEAD COACH MARK KRIKORIAN FINAL RANKING: NSCAA – 6; ST – 6; SA – 6





DATE	W/L/T	FSU	OPP	SITE
08/21	JacksonvilleW	7	0	Н
08/28	South AlabamaW	8	0	Н
08/30	StetsonW	3	0	A
09/04	Penn StateW	2	1	Н
09/06	Washington StateW	4	1	Н
09/10	UCFL (2ot)	0	1	A
09/13	UABW	8	0	Н
09/18	Florida W (ot)	1	0	A
09/24	MarylandW	2	1	H
09/27	Boston CollegeW	3	2	H
10/04	MiamiW	4	1	H
10/08	Wake ForestL	0	3	A
10/11	DukeT (2ot)	0	0	A
10/15	Clemson W	5	1	A
10/22	North Carolina W (20t)	3	2	H
10/25	NC State W	2	0	H
10/30	VirginiaL	0	1	A
11/01	Virginia TechW	2	1	A
11/04	Duke^W	2	0	N
11/06	Virginia Tech^W	2	0	N
11/08	North Carolina^L	0	3	N
11/13	Southeastern Louisiana*W	4	1	Н
11/15	California*W	3	0	Н
11/20	Texas A&M*W (2ot)	2	1	Н
11/27	Notre Dame*L	0	2	H

 $\textbf{BOLD} = \textbf{ACC Regular Season;} \land \textbf{ACC Tournament, Cary, NC; *NCAA Tournament, Tallahassee, FL}$

TEAM STATISTICS SHOT STATISTICSFSUOPP

67-425	22-233
2.68	0.88
158	
210-425	
494	
17.0	9.3
70	19
67	22
1	1
10	
3	1
175	89
5	1
1-1	
54	25
4	12
0	0







DATE	W/L/T	FSU	OPP	SITE
08/20	Washington State#W	1	0	A
08/22	Gonzaga#W	2	0	N
08/29	StetsonW	6	0	Н
09/03	AuburnL (20t)	2	3	A
09/05	MercerW	3	0	A
09/10	FloridaL (ot)	1	2	Н
09/12	UCFW	3	1	Н
09/19	ArkansasW (ot)	1	0	Н
09/26	MiamiW	2	0	A
09/30	Wake ForestW (ot)	1	0	H
10/03	DukeW	3	1	Н
10/07	Clemson W	3	0	H
10/14	North CarolinaL	0	1	A
10/17	NC State W	4	1	A
10/21	VirginiaT (20t)	0	0	H
10/24	Virginia TechW	2	0	H
10/28	MarylandL	1	2	A
10/31	Boston CollegeW	1	0	A
11/03	Wake Forest^L	1	3	N
11/12	Middle Tennessee State*W	3	0	Н
11/14	South Florida*W	2	1	Н
11/20	Marquette*W	3	0	Н
11/26	Stanford%L	0	5	A

at Pullman, WA; BOLD = ACC Regular Season; ^ACC Tournament, Cary, NC; *NCAA Tournament, Tallahassee, FL; %NCAA Tournament, Palo Alto, California

TEAM STATISTICS		
SHOT STATISTICS	FSU	OPP
Goals-Shot attempts	45-300	20-220
Goals scored average	1.96	0.87
Shot pct	150	
Shots on goal-Attempts	147-300	117-220
SOG pct		
Shots/Game		
Assists	40	19
GOAL BREAKDOWN		
Total Goals		
Penalty	4	0
Unassisted	10	3
Overtime	2	2
CORNER KICKS	109	80
Goals off corners	3	0
PENALTY KICKS	4-4	0-1
OFFSIDES	33	19
PENALTIES		
Yellow cards	6	18
Red cards	0	0





DATE	W/L/T	FSU	OPP	SITE
08/19	Oregon StateW	1	0	A
08/21	PortlandL	1	2	A
08/26	New MexicoW	1	0	H
08/28	North FloridaW	5	0	H
09/02	MarquetteW	3	1	H
09/04	UABW	4	0	A
09/09	FloridaW	3	2	A
09/11	MercerW	4	0	H
09/15	Wake ForestL	0	2	A
09/18	DukeL	1	2	A
09/22	ClemsonW	6	2	A
09/29	North CarolinaL	0	2	H
10/02	NC State W	2	0	H
10/08	VirginiaL (ot)	3	4	A
10/13	MarylandL	0	3	H
10/16	Boston CollegeW	1	0	H
10/23	MiamiW	4	2	H
10/27	Virginia TechW	2	0	A
10/30	North Carolina^W (2ot)	1	0	A
11/04	Virginia^^W	2	1	N
11/06	Wake Forest^^ T (20t)	1	1	N
	(won ACC title on pks 3-1)			
11/11	Samford**W	2	0	Н
11/18	Portland***W	3	1	N
11/20	Louisville***W	2	0	N
11/25	Virginia**W	3	0	Н
12/02	Stanford%L	0	3	N
ROLD - AC	CC Regular Season: AACC Tournament - First Re	und AACC	Tournamen	t Cary NC.

BOLD = ACC Regular Season; ^ACC Tournament - First Round; ^^ACC Tournament, Cary, NC; **NCAA Tournament, Tallahassee, FL; ***NCAA Tournament, Memphis, TN; %College Cup, Kennesaw, GA

TEAM STATISTICS		
SHOT STATISTICS	FSU	OPP
Goals-Shot attempts	55-373	28-253
Goals scored average	2.12	1.08
Shot pct	147	111
Shots on goal-Attempts	174-373	109-253
SOG pct		
Shots/Game	14.3	9.7
Assists	62	24
GOAL BREAKDOWN		
Total Goals	55	28
Penalty	1	3
Unassisted	8	11
Overtime	1	1
CORNER KICKS	128	93
Goals off corners	2	2
PENALTY KICKS	1-2	3-3
OFFSIDES	48	24
PENALTIES		
Yellow cards	11	17
Red cards	0	0



2012 (20-4-0, 8-2-0) H 14-0 • A 6-2 • N 0-2

HEAD COACH MARK KRIKORIAN FINAL RANKING: NSCAA – 4; SA – 4; ST – 6





DATE	W/L/T	FSU	OPP	SITE
08/17	MinnesotaW	3	2	A
08/24	UCFW	1	0	A
08/31	FloridaW	1	0	H
09/02	College of CharlestonW	4	0	Н
09/07	Cal State FullertonW	2	1	Н
09/09	ArkansasW	1	0	A
09/13	DukeW	1	0	H
09/16	Wake Forest W	1	0	H
09/21	Jackson StateW	5	0	Н
09/27	North CarolinaW	1	0	A
09/30	NC State W	2	0	A
10/04	Clemson W	7	0	H
10/11	Virginia TechW	1	0	H
10/14	VirginiaW (ot)	1	0	Н
10/18	Boston CollegeL	2	3	A
10/21	MarylandW	1	0	A
10/25	MiamiL	0	1	A
10/28	Boston College^W	4	0	H
11/02	Virginia^^L	2	4	N
11/09	Miss. Valley State*W	6	0	H
11/16	Texas Tech* W (2ot)	3	2	Н
11/18	Texas A&M*W	4	0	H
11/23	Notre Dame*W	1	0	Н
11/30	Penn State%L (ot)	1	2	N

BOLD = ACC Regular Season; ^ACC Tournament - First Round; ^^ACC Tournament, Cary, NC; *NCAA Tournament, Tallahassee, FL; %College Cup, San Diego, CA

TEAM STATISTICS		
SHOT STATISTICS	FSU	OPP
Goals-Shot attempts	55-394	15-197
Goals scored average	2.29	
Shot pct	140	
Shots on goal-Attempts	168-394	93-197
SOG pct		
Shots/Game		
Assists	63	13
GOAL BREAKDOWN		
Total Goals	55	15
Penalty	1	0
Unassisted	6	3
Overtime	2	1
CORNER KICKS		
Goals off corners		
PENALTY KICKS	1-1	0-0
OFFSIDES		
PENALTIES		
Yellow cards	5	4
Red cards		

2013* (23-2-3, 10-1-2) H 16-0-1 • A 4-1-2 • N 3-1-0

HEAD COACH MARK KRIKORIAN

FINAL RANKING: NSCAA - 2; SA - 1; ST - 2





DATE	W/L/T	FSU	OPP	SITE
08/23	Oregon StateW	1	0	Н
08/25	AuburnW	4	1	Н
08/30	FloridaW	3	0	A
09/01	UCFW (ot)	1	0	Н
09/06	Oklahoma StateT (2ot)	1	1	Н
09/08	OklahomaW	1	0	Н
09/12	Wake ForestT (2ot)	0	0	A
09/15	DukeW	2	1	A
09/18	North CarolinaW	1	0	H
09/22	NC StateW	1	0	H
09/26	MiamiW	4	0	H
09/29	ClemsonT (2ot)	1	1	A
10/03	Boston CollegeW	4	3	H
10/10	Syracuse W (ot)	1	0	A
10/13	PittsburghW	4	0	H
10/20	MarylandW	2	1	H
10/24	Virginia TechW	2	1	A
10/27	VirginiaL (ot)	0	1	A
10/31	Notre Dame W (20t)	2	1	H
11/03	Duke^W	2	0	Н
11/08	North Carolina^^W (ot)	2	1	N
11/10	Virginia Tech^^W	1	0	N
11/15	South Alabama**W	5	0	Н
11/21	Ole Miss**W	3	1	Н
11/23	Colorado**W	4	0	Н
11/29	Boston College**W	4	0	Н
12/06	Virginia Tech%W	3	2	N
12/08	UCLA%L (ot)	0	1	N
BOLD = AC	C Regular Season; ^ACC Tournament - First Ro	ound; ^^ACC	Tournament	, Cary, NC;

BOLD = ACC Regular Season; ^ACC Tournament - First Round; ^^ACC Tournament, Cary, NC; **NCAA Tournament, Tallahassee, FL; %College Cup, Cary, NC

E/	N	M	S	T	4	T'	IS	T	Ί	CS	,

TEAM STATISTICS		
SHOT STATISTICS	FSU	OPP
Goals-Shot attempts	59-418	16-199
Goals scored average	2.11	
Shot pct	141	
Shots on goal-Attempts	174-418	91-199
SOG pct		
Shots/Game	14.9	7.1
Assists	59	15
GOAL BREAKDOWN		
Total Goals	59	16
Penalty	5	0
Unassisted	16	5
Overtime		
CORNER KICKS	142	80
Goals off corners		
PENALTY KICKS	5-5	0-0
OFFSIDES	45	52
PENALTIES		
Yellow cards	5	13
Red cards	0	0



2014*~.....(24-1-1, 9-0-1) H 13-1-0 · A 7-0-1 · N 4-0-0 **HEAD COACH MARK KRIKORIAN**





DATE	W/L/T	FSU	OPP	SITE
08/22	PortlandW	1	0	Н
08/24	MinnesotaW	4	1	Н
08/29	Oklahoma StateW (2ot)	2	1	A
08/31	OklahomaW	1	0	A
09/05	FloridaL	1	2	Н
09/08	St. John'sW	4	0	Н
09/14	StetsonW	7	0	Н
09/18	ConnecticutW	3	2	A
09/21	Boston CollegeW	2	0	A
09/25	LouisvilleW	6	0	H
09/28	VirginiaW	1	0	H
10/04	MiamiW	3	0	A
10/09	SyracuseW	2	0	H
10/12	Virginia TechW	2	1	H
10/18	PittsburghW	3	0	A
10/23	North CarolinaT (20t)	1	1	A
10/26	NC State W	4	0	A
10/31	Duke W	2	0	H
11/07	Notre Dame^^W	3	1	N
11/09	Virginia^^W	1	0	N
11/14	South Alabama**W	5	0	Н
11/21	Northeastern**W	3	0	Н
11/23	UCF**W	1	0	Н
11/28	South Carolina**W	5	0	Н
12/05	Stanford%W	2	0	N
12/07	Virginia%W	1	0	N

BOLD = ACC Regular Season; ^^ACC Tournament, Greensboro, NC; **NCAA Tournament, Tallahassee, FL; %College Cup, Boca Raton, FL

TEAM STATISTICS		
SHOT STATISTICS	FSU	OPP
Goals-Shot attempts	70-487	9-147
Goals scored average	2.69	
Shot pct	144	
Shots on goal-Attempts	229-487	55-147
SOG pct	470	
Shots/Game	18.7	5.7
Assists	90	10
GOAL BREAKDOWN		
Total Goals	70	9
Penalty	2	0
Unassisted		
Overtime	1	0
CORNER KICKS	169	73
Goals off corners	4	1
PENALTY KICKS	2-5	0-1
OFFSIDES	34	33
PENALTIES		
Yellow cards	7	17
Red cards	0	0

^{*} denotes ACC Champions; ~ denotes National Champions

KEY: NSCAA = National Soccer Coaches Association of America; ST = Soccer Times; $SA = Soccer\ America;\ TDS = TopDrawerSoccer$

2015*.....(18-3-4, 6-1-3) H 12-0-1 · A 4-2-2 · N 2-1-1 **HEAD COACH MARK KRIKORIAN** FINAL RANKING: NSCAA - 3; SA - 3; TDS - 3





DATE	W/L/T	FSU	OPP	SITE
08/21	New MexicoW	3	1	A
08/23	Southern CaliforniaW	1	0	N
08/28	Southeastern LouisianaW	3	0	Н
08/30	FloridaL	2	3	A
09/04	Texas A&MW	3	1	Н
09/10	UCFW	4	0	Н
09/13	Grand CanyonW	3	0	Н
09/17	UNC GreensboroW	6	0	A
09/20	DukeT (2ot)	0	0	A
09/24	Clemson W	3	1	H
09/27	Notre DameW	1	0	A
10/03	Pitt W	6	0	H
10/08	NC State W	4	0	H
10/11	North CarolinaW	1	0	H
10/17	LouisvilleW	3	1	A
10/22	Virginia TechT (2ot)	0	0	A
10/25	VirginiaL	0	1	A
11/01	Boston CollegeT (2ot)	2	2	H
11/06	North Carolina^^W	2	1	N
11/08	Virginia^^T (2ot - FSU 7-6 on PKs)	2	2	N
11/13	Evansville**W	3	0	Н
11/20	South Alabama**W	5	0	Н
11/22	Auburn**W	2	0	Н
11/27	Texas A&M**W	5	0	Н
12/4	Duke%L	0	2	N

BOLD = ACC Regular Season; ^^ACC Tournament, Cary, NC; **NCAA Tournament, Tallahassee, FL; %College Cup, Cary, NC

TEAM STATISTICS		
SHOT STATISTICS	FSU	OPP
Goals-Shot attempts	64-455	15-198
Goals scored average	2.56	0.60
Shot pct	141	
Shots on goal-Attempts	199-455	66-198
SOG pct	437	
Shots/Game	18.2	7.9
Assists	69	7
GOAL BREAKDOWN		
Total Goals	64	15
Penalty	4	3
Unassisted	15	10
Overtime	0	0
CORNER KICKS	157	70
Goals off corners	4	0
PENALTY KICKS	4-7	3-5
OFFSIDES	50	39
PENALTIES		
Yellow cards	7	16
Red cards	1	0

^{*} denotes ACC Champions

KEY: NSCAA = National Soccer Coaches Association of America; ST = Soccer Times; SA = Soccer America; TDS = TopDrawerSoccer



	LESTATEahassee, FL				
Goals by period Jacksonville Florida State	1 0 0	2 1 4	Tot 1 4		
1 49:20 FSU 2 54:33 FSU 3 71:20 FSU 4 71:42 JU 5 82:29 FSU Shots: Jacksonville Saves: Jacksonville (Sarah Crawford 5) NOTES: Florida St	Emma Breland) 2 54:33 FSU Emma Breland (Rachael Watkin) 3 71:20 FSU Kristin Boyce (unassisted) 4 71:42 JU Erika Chapman (unassisted) 5 82:29 FSU Cindy Schofield (Emma Breland) Shots: Jacksonville 7, Florida State 20 Saves: Jacksonville 9 (Melissa Cancio 9), Florida State 5 (Sarah Crawford 5) NOTES: Florida State records first-ever NCAA Tournament				
	•				
Goals by period Florida State Florida	1 1 1	2 1 0	Tot 2 1		
SCORING SUMN 1 4:55 FSU	MARY Rachael Watkin (Ci	indy Schofie	ld;		

Goals by period Florida State	1 1	2 1	Tot 2	Auburn
Florida	1	0	1	
SCORING SUMM	MARY			SCORIN 1 58:0
1 4:55 FSU	Rachael Watkin (Ci Summer Corum)	indy Schofi	eld;	Shots: A
2 6:29 UF	Robin Fulton (unas	sisted)		Saves: A
3 47:55 FSU	Summer Corum (N	Iarte Vik Ed	lvardsen)	(Kerry Yo
Shots: Florida State	8, Florida 16			NOTES
Saves: Florida State Kellgren 2; TEAM 1	6 (Sarah Crawford 6	5), Florida 2	2 (Jordan	game for

NOTES: Florida State advance to first ever Sweet 16 with second win of the year against UF.

#14 FLORIDA STATE			
Goals by period Florida State	1	2	Tot
Florida State	0	0	0
Clemson	1	1	2

SCORING	SUMM	ARY	

Tatum Clowney (Julie Augustyniak) 39:11 CU 63:48 CU Allison Mitchell (Heather Beem; Leigh Clark)

Shots: Florida State 2, Clemson 21

Saves: Florida State 9 (Sarah Crawford 9), Clemson 2 (Katie

NOTES: Season ends in Sweet 16 in Florida State's first-ever NCAA Tournament appearance.

2001 (1-1-0)	
#16 FLORIDA STATE	1
AUBURN	0
Nov. 16, 2001, Clemson, SC	
ATTENDANCE: 720	

0

SCOF	DING	CITM	MA	DV

Goals by period

58:01 FSU Camie Bybee (10) (Jez Ratliff; Maren Vik Edvardsen)

s: Auburn 9, Florida State 13

s: Auburn 5 (Megan Rivera 4; TEAM 1), Florida State 2 v York 2)

TES: Florida State wins opening round NCAA Tournament for second straight year.

#16 FLORIDA STATE				
Goals by period Florida State	1	2	Tot	
	0	0	0	
Clemson	0	1	1	

SCORING SUMMARY 1 75:24 CU Paige Ledford (10) (Lindsay Browne)

Shots: Florida State 11, Clemson 8

Saves: Florida State 3 (Kerry York 3), Clemson 4 (Katie Carson 2: TEAM 2)

NOTES: Clemson ends Florida State's NCAA Tournament run for the second year in a row.

2002 (2-1-0)	
OLE MISS 0	
#21 FLORIDA STATE 2	
Nov. 15, 2002, Tallahassee, FL	
ATTENDANCE: 972	

Goals by period	1	2	To
Ole Miss	0	0	
Florida State	1	1	

SCORING SUMMARY Cindy Schofield (Penalty kick)

41:26 FSU 71:40 FSU Jez Ratliff (6) (Cindy Schofield)

Shots: Ole Miss 16, Florida State 12

Tot

Saves: Ole Miss 4 (Brittany Gillespie 4), Florida State 5 (Kerry

NOTES: Seminoles remain undefeated in NCAA Tournament openers at 3-0.

AUBURN	1
#21 FLORIDA STATE	2
Nov. 17, 2002, Tallahassee, FL	
ATTENDANCE: 685	

Goals by period	1	2	To
Auburn	0	1	
Florida State	1	1	2

SCORING SUMMARY

1	18:14 FSU	Camie Bybee (5) (Cindy Schofield)
2	63:34 AUB	Christina Culver (9) (Sarah Steinmann)
3	86:19 FSU	Cindy Schofield (15) (Jenny Garcia;
		Leah Gallegos)

Shots: Auburn 3, Florida State 10

Saves: Auburn 6 (Rivera, Megan 5; TEAM 1), Florida State 1 (Kerry York 1)

NOTES: Florida State advances to second Sweet 16 in the last three seasons.

#21 FLORIDA STATE	0
#4 CONNECTICUT	1
Nov. 24, 2002, Storrs, CT	
ATTENDANCE: 1,199	

Goals by period Florida State	1	2	Tot
Florida State	0	0	0
Connecticut	1	0	1

SCORING SUMMARY
1 1:10 UConn Brittany Barakat (11) (Jennifer Sullivan)

Shots: Florida State 10, Connecticut 8

Saves: Florida State 2 (Kerry York 1; Team 1), Connecticut 6 (Maria Yatrakis 5; TEAM 1)

NOTES: Seminoles held without a goal for the first time in 22 matches.



FSU DEFEATS JACKSONVILLE FOR THE SCHOOL'S FIRST VICTORY IN THE NCAA TOURNAMENT IN 2000.



NCAA TOURNAMENT HISTORY

No		003, Ta	STATEallahassee, FL: 1,003	•••••	•••••	••••••	5			
	als by p	eriod	1		2		Tot			
	rida State	2	1		4		5			
SC	ORING	SUM	MARY							
1	9:36	FSU	Julia Schnugg (6) (T	eresa F	livera;				
2	63:19	FSU	Leah Gallegos) Camie Bybee (7	7) (11r	nassiste	ed)				
3	71:05		India Trotter (2	(Le	ah Gal	legos)				
4	74:32		Camie Bybee (8	3) (Je:	z Ratli	ff)				
5	76:53	r5U	Rachel McDow Amber Tollefso) (Jez l	katiiff;				
Sho	ots: Dart	mouth		-,						
Shots: Dartmouth 9, Florida State 18										
Sav	es: Dart	mouth	4 (Marbarger, Ann	Saves: Dartmouth 4 (Marbarger, Anne 4), Florida State 4 (Joy						
	'es: Dart Kenzie 4)		4 (Marbarger, Ann	e 4), l	Florida	State	4 (Joy			
Mcl NO	Kenzie 4) TES: Tl) he five :	goals were the mos				,			
Mcl NO Stat	Kenzie 4) PTES: TI e in an N) he five ; ICAA T	goals were the mos Tournament game.	t evei	score	d by F	lorida			
#10 #6 No AT	Kenzie 4) OTES: The in an N O AUB FLOR	he five gicaa i URN IDA S 1003, Ta ANCE	goals were the mos fournament game. STATE	t ever	score	d by F	lorida			
MCI NO Stat #10 #6 No AT Go Aub	Kenzie 4) DTES: TI e in an N 6 AUB FLOR v. 16, 20 TENDA als by p burn rida State	he five gicaa il URN IDA S 003, Ta ANCE	goals were the mos fournament game. STATE	2 0	OT 0	O2 0	1 2 Tot			
MCI NO Stat #10 #6 No AT Go Aub	Kenzie 4) DTES: TI e in an N 6 AUB FLOR V. 16, 20 TENDA als by pourn rida State ORING	he five gicaa il URN IDA S 003, Ta ANCE	goals were the mos fournament game. STATE	2 0 1	OT 0 0	O2 0 1	1 2 Tot			
McI NO Stat #10 #6 No AT Go Aub Flor SC(Kenzie 4) DTES: TI e in an N 6 AUB FLOR v. 16, 20 TENDA als by p burn rida State ORING 29:08	he five a ICAA To ICAA	goals were the mos fournament game. STATE	2 0 1 (12) (4) (I	OT 0 0 (Kellie	O2 0 1 Evans	Tot 1 2			
McINO Stat #10 #6 No AT Go Aub Flor \$C0 1	Kenzie 4) OTES: Tie in an N 6 AUB FLOR V. 16, 20 TENDA als by pourn cida State ORING 29:08 45:34 101:04	he five giCAA To IDA Soos Ta ANCE: ceriod G SUM AUB FSU FSU	goals were the mos fournament game. STATE	2 0 1 (12) (4) (I	OT 0 0 (Kellie	O2 0 1 Evans	Tot 1 2			

#UTLUKIDA STATE	J
#9 WEST VIRGINIA	2
Nov. 23, 2003, Morgantown, WV	
ATTENDANCE: 847	

2 OT O2

Tot

Florida State 2 0 0 1 West Virginia 0 2 0 0

SC	SCORING SUMMARY					
1	13:48	FSU	Kelly Rowland (5) (Rachel McDowell;			

- 1	13.40	100	Keny Rowland (3) (Rachel McDowell,
			Jez Ŕatliff)
2	21:30	FSU	Katie Beal Penalty kick
3	46:32	WVU	Lisa Zanti (5) (Lisa Stoia)
4	87:21	WVU	Leslie Barden (6) (Ashley Weimer)
5	109:39	FSU	Leah Gallegos (18) (Katie Beal; Jez Ratliff
S	hots: Flor	ida State	e 20, West Virginia 20

Saves: Florida State 4 (Joy McKenzie 4), West Virginia 8 (Lana

Bannerman 8)

Goals by period

NOTES: Gallegos' second straight golden goal sends FSU to its first ever Elite Eight.

SER OF PART AND			00.00	DASANI DASANI
	min			
- do		75		1
	CARY	1	Creo	

2003 SEMINOLES AT THE COLLEGE CUP IN CARY, N.C.

#/ FLORIDA						
Goals by period Florida State	1	2	Tot			
Florida State	0	2	2			
Florida	0	1	1			

#6 FLORIDA STATE 2

SCORING SUMMARY

1	56:11	FSU	Kelly Rowland (6) (Katie Beal)
2	68:18	FSU	Jez Ratliff (5) (Amber Tollefson)
3	87:09	UF	Megan McMillan (4) (Melanie Booth)
CI	anto. Fl.	.: 1. 04	. t. 14 Fl 1. 0

Shots: Florida State 14, Florida 8

Saves: Florida State 2 (Joy McKenzie 2), Florida 5 (Brittni Goodwin 5)

NOTES: Florida State wins its fourth game against UF school's first ever College Cup.

#18 CONNECTICUT	2
#6 FLORIDA STATE	0
Dec. 5, 2003, Cary, NC (College Cup)	
ATTENDANCE: 8 267	

Goals by period	1	2	Tot
Connecticut	0	2	2
Florida State	0	0	0

SCORING SUMMARY

1	62:03	UConn Kristen Graczyk (19) (Jessica Gjertsen)
2	81:53	UConn Kristen Graczyk (20) (Jessica Gjertsen;
		Kathleen Frank)

Shots: Connecticut 13, Florida State 20

Saves: Connecticut 5 (Erin Rice 4; TEAM 1), Florida State 2 (Joy McKenzie 2)

NOTES: Connecticut ends Florida State's season for the second straight year and is the first team other than UNC to beat Florida State in a month.

2004 (0-0-1)

#17 FLORIDA STATE	0
BOSTON COLLEGE	0
Nov. 12, 2004, Gainesville, FL	
ATTENDANCE: 822	

Goals by period	1	2	OT	O_2	Tot
Florida State	0	0	0	0	0
Boston College	0	0	0	0	0

Shots: Boston College 12, Florida State 10

Saves: Boston College 2 (Katie Taylor 2), Florida State 5 (Joy McKenzie 5)

NOTES: Boston College advances on pk's, 3-1

2009 (3-T-T)	
#7 FLORIDA STATE	3
FLORIDA ATLANTIC	0

Nov. 11, 2005, Gainesville, FL ATTENDANCE: 362

Goals by period	1	2	Tot
Florida State	1	2	3
Florida Atlantic	0	0	0

SCORING SUMMARY

1	43:01	FSU	India Trotter (Katrin Schmidt;
			Colette Swensen)
2	85:51	FSU	Holly Peltzer (Melissa Samokishyn)
3	89:31	FSU	India Trotter (Viola Odebrecht)

Shots: Florida Atlantic 6, Florida State 10

 ${\bf Saves}:$ Florida Atlantic 2 (Coyne, Megan 2), Florida State 0 (Ali Mims 0)

NOTES: NCAA Tournament Opening Round

ILLINOIS	1
#7 FLORIDA STATE	2
Nov. 13, 2005, Gainesville, FL	
ATTENDANCE: 248	

Goals by period	1	2	Tot
Illinois	0	1	1
Florida State	1	1	2

SCORING SUMMARY

1	29:21	FSU	Sel Kuralay (Kelly Rowland)
2	63:56	FSU	India Trotter (unassisted)
3	75:43	ILL	Ella Masar (Laura Redmond)

Shots: Illinois 8, Florida State 20

Saves: Illinois 4 (Rachel Frank 4), Florida State 5 (Ali Mims 5)

NOTES: NCAA Tournament Second Round

#6 CALIFORNIA	1
#11 FLORIDA STATE	2
Nov. 20, 2005, Tallahassee, FL	
ATTENDANCE: 802	

Goals by period	1	2	Tot
California	0	1	1
Florida State	0	2	2

SCORING SUMMARY

1	49:48	FSU	Kelly Rowland (3) (unassisted)
2	85:23	FSU	India Trotter (12) (Sel Kuralay)
3	89:23	CAL	Katie Ratican (3) (Tracy Hamm; Nkechi Kanu)

Shots: California 11, Florida State 8

Saves: California 3 (Ashley Sulprizio 3), Florida State 6 (Ali Mims 6)

NOTES: NCAA Tournament Round of 16. FSU advances to quarterfinals for second time in three years.



NCAA TOURNAMENT H

			Mims 0; Kimmy Diaz NOTES: FSU impu Tourney	, ,	
Goals by period Florida State North Carolina	1 2 C	OT O2 Tot 0 0 1 0 0 1	#21 CALIFORN #5 FLORIDA ST Nov. 12, 2006, Tall ATTENDANCE: 8	ATEahassee, FL	
SCORING SUMM 1 8:25 FSU 2 56:26 NC		(Lindsay	Goals by period California Florida State	1 0 3	2 1 0
2 (Anna Rodenbough	7, North Carolina 31 8 (Ali Mims 13; Team 5) 2) rnament Quarterfinals.	, North Carolina	SCORING SUMM 1 6:52 FSU 2 10:55 FSU 3 26:27 FSU 4 48:14 CAL	Selin Kuralay India Trotter (Mami Yamagu Katie Ratican	7) (Selin Kı ıchi (6) (To
#4 UCLA	FATEege Station, TX (Col	4	Shots: California 12, Saves: California 2 Mims 2) NOTES: FSU moves	(Nicole Jarbo 2). to round of 16 for t	third time i
Goals by period Florida State UCLA	•	Tot 0 4	#15 ILLINOIS #5 FLORIDA ST Nov. 19, 2006, Tall ATTENDANCE: 1	ATEahassee, FL	
SCORING SUMM 1 38:08 UCLA 2 42:49 UCLA 3 58:35 UCLA	Christina DiMartino Danesha Adams (21 Christina DiMartin	(Iris Mora)	Goals by period Illinois Florida State	1 0 1	2 0 0
NOTES: NCAA Div	(McCall Zerboni) Kara Lang (17) (Ste), UCLA 20 Ali Mims 3), UCLA 2 (Val ision I Women's Soccer ad College Cup appeara	erie Henderson 2) Championships	SCORING SUMM 1 19:08 FSU Shots: Illinois 6, Flor Saves: Illinois 4 (Lir Mims 0; Team 1) NOTES: FSU moves years; Seminoles impr	Kelly Rowland rida State 9 andsey Carstens 4) to quarterfinals for), Florida S or 3rd time
	E		#23 CLEMSON . #5 FLORIDA ST Nov. 19, 2006, Tall	TATE	

JACKSON VILLE	0
#5 FLORIDA STATE	6
Nov. 10, 2006, Tallahassee, FL	
ATTENDANCE: 1,076	

Goals by period	1	2	Tot
Jacksonville	0	0	0
Florida State	4	2	6

SCORING SUMMARY

1	3:09	FSU	Kelly Rowland (4)
			(Selin Kuralay; Becky Edwards)
2	22:40	FSU	Katrin Schmidt (3) (Kelly Rowland)
3	36:38	FSU	Katrin Schmidt (4) (Iraia Iturregi)
4	43:02	FSU	Katrin Schmidt (5) (Kirsten van de Ven)
5	47:42	FSU	Brittney Marriott (1) (unassisted)
6	66:28	FSU	Annie Stalzer (1) (Victoria Damren)
Shots: Jacksonville 5 Florida State 36			

Saves: Jacksonville 9 (Michelle Kmiotek 9), Florida State (Ali

NOTES: FSU improves to 7-0 all-time at home in NCAA Tourney					
#21 CALIFORNIA					
Goals by	period	1	2	Tot	
California	,	0	2 1	1	
Florida Stat	e	3	0	3	
SCORING SUMMARY 1 6:52 FSU Selin Kuralay (12)(unassisted) 2 10:55 FSU India Trotter (7) (Selin Kuralay) 3 26:27 FSU Mami Yamaguchi (6) (Toby Ranck) 4 48:14 CAL Katie Ratican (6)(unassisted) Shots: California 12, Florida State 16 Saves: California 2 (Nicole Jarbo 2), Florida State 2 (Ali Mims 2) NOTES: FSU moves to round of 16 for third time in four years					
#15 ILLINOIS					
Goals by period 1 2 Tot					

in Schmidt)

State 1 (Ali

e in four in NCAA's

#23 CLEMSON
#5 FLORIDA STATE2
Nov. 19, 2006, Tallahassee, FL
ATTENDANCE: 1,754

Goals by period	1	2	Tot
Clemson	1	0	1
Florida State	0	2	2

SCORING SUMMARY

1	30:27	CU	Molly Franklin (6) (unassisted)
2	49:17	FSU	Selin Kuralay (13) (Sarah Wagenfuhr)
3	62:43	FSU	Becky Edwards (1) (unassisted)

Shots: Clemson 11, Florida State 25

Saves: Clemson 5 (Ashley Phillips 5), Florida State 3 (Ali

 $\bf NOTES:$ FSU goes to back-to-back College Cups; Seminoles have been to three of the last four College Cups



2005 SEMINOLES AT THE COLLEGE CUP IN COLLEGE STATION, TEXAS

#5 FLORIDA STATE1
#1 NOTRE DAME2
Dec. 1, 2006, Cary, NC (College Cup)
ATTENDANCE: 8,412

Goals by period	1	2	Tot
Florida State	0	1	1
Notre Dame	2	0	2

SCORING SUMMARY

1	35:32	ND	Courtney Rosen (2)(unassisted)
2	38:21	ND	Jill Krivacek (5) (Brittany Bock;
			Kerri Hanks)
3	51:22	FSU	India Trotter (8) (Kelly Rowland)

Shots: Florida State 10, Notre Dame 15

Saves: Florida State 8 (Ali Mims 7; Libby Gianeskis 1), Notre Dame 1 (Lauren Karas 1)

NOTES: NCAA Division I Women's Soccer Championship Semifinal; FSU's third College Cup appearance in four years;

2007 (5-1-0)

KENNESAW STATE0
#14 FLORIDA STATE3
Nov. 16, 2007, Tallahassee, FL
,,,
ATTENDANCE: 963

Goals by period	1	2	Tot
Kennesaw State	0	0	0
Florida State	3	0	3

SCORING SUMMARY

1	11:03	FSU	Sanna Talonen (11) (Mami Yamaguchi)
2	14:52	FSU	Sanna Talonen (12) (Mami Yamaguchi)
3	26:43	FSU	Sanna Talonen (13) (Mami
			Yamaguchi; Marissa Kazbour)

Shots: Kennesaw State 6, Florida State 26

Saves: Kennesaw State 10 (Katie Piotrowski 8; Team 2), Florida State 3 (Erin McNulty 0; Kate Milstead 3)

LSU	0
#14 FLORIDA STATE	4
Nov. 18, 2007, Tallahassee, FL	
ATTENDANCE: 861	

Goals by period	1	2	Tot
LSU	0	0	100
Florida State	1	3	4

SCORING SUMMARY

1	20:24	FSU	Holly Peltzer (3) (Marissa Kazbour)
2	66:43	FSU	Kirsten van de Ven (6) (unassisted)
3	73:27	FSU	Kirsten van de Ven (7) (Mami
			Yamaguchi; Rachel Lim)
4	74:36	FSU	Mami Yamaguchi (22) (Katrin
Schi	midt)		_

Shots: LSU 10, Florida State 30

Saves: LSU 6 (Valerie Vogler 6; Jackie Moseley 0), Florida State 1 (Erin McNulty 1)

NOTES: Florida State advances to the third round of the NCAA Tournament and will face Texas

#10 TEXAS0 #14 FLORIDA STATE......4 Nov. 23, 2007, Tallahassee, FL ATTENDANCE: 1,091

Goals by period	1	2	Tot
Texas	0	0	0
Florida State	1	3	4

SCODING SHMMADY

300	MINO	SUMMA	.K1
1	37:54	FSU	Sanna Talonen (14) (Katrin Schmidt)
2	46:47	FSU	Mami Yamaguchi (23) (Holly Peltzer)
3	67:35	FSU	Marissa Kazbour (3) (Mami Yamaguchi)
4	69:53	FSU	Rachel Lim (4) (Mami Yamaguchi;
			Lauren Switzer)

Shots: Texas 5, Florida State 29

Saves: Texas 7 (Dianna Pfenninger 4), Florida State 2 (Erin McNulty 2) NOTES: Florida State advances to NCAA Quarterfinals for third straight year





2007 SEMINOLES AT THE COLLEGE CUP IN COLLEGE STATION, TEXAS

200	JI SEMINULE	3 AI INE	COLLE	E COP IN COLLEGE STATION, TEXAS
#24 CONNECTION #14 FLORIDA STANDANCE: 1,7	ГАТЕ hassee, FL			2008 (3-1-0) MISSISSIPPI VALLEY STATE
Goals by period	1 2	OT (O2 Tot	ATTENDANCE: 390
Connecticut Florida State	$\begin{array}{ccc} 1 & \overline{1} \\ 1 & 1 \end{array}$	0 0 0 1	. 3	Goals by period 1 2 Tot Mississippi Valley State 0 0 0
2 17:41 FSU	Brittany Tegeler Sanna Talonen (: Annie Yi (7) (w Sanna Talonen (: Sanna Talonen (: Sanna Talonen (: Sanna Talonen (: Sanna Talonen (: Sanna Talonen (: O (Stephanie Labb 1) advances to thirdears. ME	15) (Mami Ya nassisted) 16) (Katrin 17) (Katrin e 10), Flori	Schmidt) Schmidt) Schmidt) da State 4 bllege Cup	SCORING SUMMARY 1 6:55 FSU Tiffany McCarty (11) (Amanda DaCosta; Sanna Talonen) 2 10:56 FSU Sanna Talonen (15) (Rachel Lim; Katrin Schmidt) 3 25:51 FSU Sanna Talonen (16) (Julie Lancos) 4 49:25 FSU Julie Lancos (1) (Lauren Switzer) 5 61:00 FSU Lauren Switzer (5) (Jessica Price) 6 62:12 FSU Toni Pressley (4) (unassisted) 7 64:01 FSU Marissa Kazbour (4) (Toni Pressley; Jessica Price) Shots: Mississippi Valley State 0, Florida State 28 Saves: Mississippi Valley State 12 (Kristin Swanson 11; Team 1), Florida State 0 (Kate Milstead 0; Kimmy Diaz 0) NOTES: NCAA Tournament Opening Round; FSU school record for goals in an NCAA Tournament game
Goals by period Notre Dame Florida State	1 1 2	2 1 1	Tot 2 3	#6 FLORIDA STATE
SCORING SUMMA 1 0:15 FSU 2 14:16 ND 3 32:22 FSU 4 55:32 ND 5 71:30 FSU	Mami Yamaguchi Carrie Dew (2 Sanna Talonen (Elise Weber (3 Amanda DaCos) (Kerri Har 18) (Mami Y) (unassiste	nks) amaguchi) d)	ATTENDANCE: 345 Goals by period 1 2 Tot Florida State 1 0 1 Auburn 0 0 0
Shots: Notre Dame 16 Saves: Notre Dame 2 (Lau NOTES: FSU wins fir #14 FLORIDA ST #9 SOUTHERN (uren Karas 2), Florida st College Cup ga FATE CAL	me in schoo	ol history 0 2	SCORING SUMMARY 1 38:46 FSU Jessica Price (3) (Amanda DaCosta) Shots: Florida State 26, Auburn 10 Saves: Florida State 6 (Kate Milstead 6), Auburn 12 (Allison Whitworth 12) NOTES: FSU advances to third round of NCAA Tournament for fourth concentrations and for county time sizes 2000
Dec. 9, 2007, Colleg	ge Station, TX	(College C	Cup)	for fourth consecutive year and for seventh time since 2000

Saves: Boston College 10 (Jillian Mastroianni 9; Team 1), Florida State 3 (Kate Milstead 3) NOTES: FSU remains undefeated all-time at home in postseason play running record to 15-0-0; advances to quarterfinals for fourth consecutive year and for fifth time in school history #6 FLORIDA STATE......0 #1 NOTRE DAME......2 Nov. 28, 2008, South Bend, IN **ATTENDANCE: 2332** Goals by period Florida State Tot Boston College SCORING SUMMARY 1 18:10 ND 2 76:06 ND Jessica Schuveiller (1) (Kerri Hanks) Taylor Knaack (5) (Kerri Hanks) **Shots:** Florida State 11, Notre Dame 12 Saves: Florida State 3 (Kate Milstead 3), Notre Dame 3 (Kelsey Lysander 2, Team 1) NOTES: NCAA Quarterfinals 2009 (3-1-0) SOUTHEASTERN LOUISIANA1 #6 FLORIDA STATE.....4 Nov. 13, 2009, Tallahassee, FL ATTENDANCE: 807 Goals by period Tot Southeastern Louisiana Florida State SCORING SUMMARY Jessica Price (13) (Lauren Switzer) 0:57 FSU 13:39 FSU Jessica Price (14) (Lauren Switzer) Maiya Cooper (14) (unassisted) Ella Stephan (3) (Becky Edwards) 19.16 SLU 27:46 FSU 43:21 FSU Breezy Hupp (2) (Alex Crown) Shots: SE Louisiana 5, Florida State 22 Saves: SE Louisiana 4 (Lacey Bockhaus 2; Team 2), Florida State 1 (Erin McNultv 1) CALIFORNIA0 #6 FLORIDA STATE......3 Nov. 15, 2009, Tallahassee, FL ATTENDANCE: 962 Goals by period Tot 0 0 California Florida State SCORING SUMMARY Jessica Price (15) (Amanda DaCosta) Tiffany McCarty (17) (A. DaCosta) Toni Pressley (2) (Becky Edwards; 33:03 FSU 40:18 FSU Lauren Switzer) Shots: California 8, Florida State 8 Saves: California 2 (Gina Pellegrini 2), Florida State 5 (Erin #22 TEXAS A&M1

Tot

Shots: Boston College 10, Florida State 27

Tot

0

Marihelen Tomer (5) (unassisted)

Janessa Currier (5) (unassisted)

NOTES: NCAA Division I Women's Soccer Championship Final; FSU plays in first-ever national championship game

ATTENDANCE: 8,255

SCORING SUMMARY

Shots: Florida State 11, USC 8

24:45 USC

75:02 USC

Goals by period

Florida State Southern Cal

> SCORING SUMMARY Tori Huster (4) (Sarah Wagenfuhr)

#10 BOSTON COLLEGE0

#6 FLORIDA STATE.....1

1

0

2

Nov. 22, 2008, Tallahassee, FL

ATTENDANCE: 1140

Goals by period

Boston College

Florida State

OT O2 Tot

#6 FLORIDA STATE......2

0

Saves: Texas A&M 8 (Kristin Arnold 7; Team 1), Florida State

NOTES: Advances to quarterfinals for fifth consecutive year

Rachel Shipley (unassisted)

Lauren Switzer (2) (Casey Short)

Jessica Price (16) (Tiffany McCarty)

Nov. 20, 2009, Tallahassee, FL

Shots: Texas A&M 8, Florida State 21

and for sixth time in school history.

ATTENDANCE: 1659

SCORING SUMMARY 54:49 TAMU 64:48 FSU

107:59 FSU

1 (Erin McNulty 1)

Goals by period Texas A&M

Florida State



#5 NOTRE DAME				
		2	T-4	
Goals by period Notre Dame Florida State	1 2 0	2 0 0	Tot 2 0	
SCORING SUMMA 1 38:35 ND 2 39:26 ND Shots: Notre Dame 14, Saves: Notre Dame 5 (McNulty 1) NOTES: FSU falls for tl ending a streak of 18 core	Melissa Henders Haley Ford (3) (Florida State 14 (Nikki Weiss 5), the first time at hor	Rose Augus Florida Stat me in postse	etin) e 1 (Erin	
2010 (3-1-0) MIDDLE TENNE #15 FLORIDA ST Nov. 12, 2010, Tallal ATTENDANCE: 834	ATE nassee, FL			
Goals by period Middle Tennessee State Florida State	1 0 1	2 0 2	Tot 0 3	
SCORING SUMMA 1 44:58 FSU 2 50:28 FSU 3 59:32 FSU Shots: Middle Tenensse Saves: Middle Tenensse State 4 (Kelsey Wys 4)	Breezy Hupp (4) Casey Short (4) Casey Short (5) ee State 5, Florida	(unassisted) (Amanda D ı State 15) aCosta)	
#25 SOUTH FLO #15 FLORIDA ST Nov. 12, 2010, Tallal ATTENDANCE: 785	ATE nassee, FL			
Goals by period South Florida Florida State	1 1 1	2 0 1	Tot 1 2	
SCORING SUMMA 1 23:59 FSU 2 44:45 USF 3 59:47 FSU Shots: USF 5, Florida Saves: USF 4 (Nicole Mo	Kassey Kallman Sharla Passariell Toni Pressley (4) State 12	o (4) (unass) (Penalty K	isted) ick)	
#12 MARQUETT #11 FLORIDA ST Nov. 20, 2010, Tallal ATTENDANCE: 98	E ATE		0	
Goals by period Marquette Florida State	1 0 1	2 0 2	Tot 0 3	
SCORING SUMMA 1 7:51 FSU 2 54:37 FSU 3 83:18 FSU Shots: Marquette 16, FI Saves: Marquette 4 (Na Wys 5, Team 2)	Rachel Lim (3) (Ella Stephan (1) Breezy Hupp (5) lorida State 12	(Pressley, H (Ines Jaure	Iuster) na)	
#11 FLORIDA STATE				
Goals by period Florida State Stanford	1 0 1	2 0 4	Tot 0 5	

2 55:35 S 3 59:25 S 4 77:34 S	TAN Mari Alina TAN Lind TAN Chris TAN Teres TAN Marja d 22, Florida S	a Garciamo say Taylor sten Press a Noyola (1 ni Hing-Glo tate 6	(10) (Camille (26) (Annie C 10) (Kristy Zurr wer (4) (Morgan)	Levin) ase) nuhlen) Redman)
2011 (4- SAMFORD #9 FLORID Nov. 11, 2011 ATTENDAN) DA STATE. 1, Tallahasse			
Goals by per	iod	1	2	Tot
Samford Florida State		0	0 2	0 2
SCORING SUMMARY 1 57:34 FSU Janice Cayman (6) (Tiffany McCarty; Jessica Price) 2 64:58 FSU Tiana Brockway (2) (unassisted) Shots: Samford 1, Florida State 28 Saves: Samford 11 (Alyssa Whitehead 10, Team 1), Florida State 0 (Kelsey Wys 0)				
PORTLAN #9 FLORID Nov. 18, 2011 ATTENDAN	OA STATE. 1, Memphis,	•••••		
Goals by per	iod	1	2	Tot
Portland		0	1	1
Florida State		2	1	3
SCORING S 1 8:30 F	SU Janic Tori	Huster)	(7) (Tiffany M	,

		Hana Brockway)	
5	POR	Taylor Brooke (1) (unassisted)	

Dagny Brynjarsdottir (4) (Janice Cayman)

58:44 FSU Kristin Grubka (3) (Katie Riley; Shots: Portland 8, Florida State 14 Saves: Portland 4 (Hailee DeYoung 4), Florida State 4 (Kelsey Wys 4)

15:01 FSU

LOUISVILLE	0
#9 FLORIDA STATE	2
Nov. 20, 2011, Memphis, TN	
ATTENDANCE: 101	

Goals by period	1	2	Tot
Louisville	0	0	0
Florida State	1	1	2

SCORING SUMMARY

1	23:56	FSU	Kassey Kallman (3) (Jessica Price)				
2	76:48	FSU	Tiffany McCarty (17) (Janice Cayman)				
Sh	Shots: Louisville 11, Florida State 12						

Saves: Louisville 4 (Chloe Kiefer 4), Florida State	e 2 (Kelsey Wys	2)

#8 VIRGINIA0
#9 FLORIDA STATE3
Nov. 25, 2011, Tallahassee, FL
ATTENDANCE: 1378

Goals by period	1	2	Tot
Virginia *	0	0	0
Florida State	1	2	3

SCORING SUMMARY

1	34:45	FSU	Ines Jaurena (4) (penalty kick)
2	70:56	FSU	Dagny Brynjarsdottir (5) (Kassey Kallman)
3	75:14	FSU	Tiffany McCarty (18) (unassisted)

Shots: Virginia 15, Florida State 13

Saves: Virginia 5 (Chantel Jones 5), Florida State 6 (Kelsey Wys 6) **NOTE:** FSU advances to its fifth College Cup

#9 FLORIDA STATE)
#1 STANFORD3	•
Dec. 2, 2011, Kennesaw, GA (College Cup)	

Goals by period	1	2	Tot
Florida State	0	0	(
Stanford	2	1	3

SCORING SUMMARY

ATTENDANCE: 9243

1	1	21:13	STAN	Chioma Ubogagu (10) (Teresa Noyola)
2	2	23:44	STAN	Kristy Zurmuhlen (6)
				(Chioma Ubogagu; Lindsay Taylor)
3	3	63:45	STAN	Alina Garciamendez (1)
				(Madeleine Thompson)
	n	4 - 121	. 1 . 0	0, 6 10

Saves: Florida State 0 (Kelsey Wys 0, Taylor Vancil 0), Stanford 6 (Emily Oliver 6)



2011 SEMINOLES AT THE COLLEGE CUP IN KENNESAW, GA.



NCAA TOURNAMENT HISTORY



2012 SEMINOLES AT THE COLLEGE CUP IN SAN DIEGO, CALIF.

MISS. VALLEY STATE0
#4 FLORIDA STATE6
Nov. 9, 2012, Tallahassee, FL
ATTENDANCE: 520

Goals by period	1	2	Tot
Miss. Valley State	0	0	0
Florida State	3	3	6

SCORING SUMMARY

30	OKIIN	1 2 CIVILIA	IAKI
1	9:05	FSU	Dagny Brynjarsdottir (8)
			(Kristin Grubka, Jessica Price)
2	13:04	FSU	Ines Jaurena (4) (Casey Short)
3	22:11	FSU	Tiffany McCarty (11) (Jamia Fields)
4	59:27	FSU	Jamia Fields (2) (unassisted)
5	69:01	FSU	Tiffany McCarty (12) (unassisted)
6	79:25	FSU	Marta Bakowska-Mathews (1)
			(Carson Pickett)

Shots: Miss. Valley State 1, Florida State 39 Saves: Miss. Valley State 15 (Shelby Willcocks 12, Team 3), Florida State 0 (Kelsey Wys 0, Taylor Vancil 0)

TEXAS TECH	2
#4 FLORIDA STATE	3
Nov. 16, 2012, Tallahassee, FL	
ATTENDANCE: 839	

Goals by period	1	2	OT	O2	Tot
Texas Tech	1	1	0	0	2
Florida State	1	1	0	1	3

SCORING SUMMARY

1	14:45	TTU	Janine Beckie (13) (Jessica Fuston)
2	39:15	FSU	Marta Bakowska-Mathews (2)
			(unassisted)
3	65:05	FSU	Tiffany McCarty (13)
			(Dagny Brynjarsdottir)
4	87:51	TTU	Janine Beckie (14) (Alli Murphy)
5	103:57	FSU	Tiffany McCarty (14) (Casey Short)

Shots: Texas Tech 10, Florida State 20

Saves: Texas Tech 5 (Victoria Esson 4, Team 1), Florida State 4 (Kelsey Wys 4)

#15 TEXAS A&M0
#4 FLORIDA STATE4
Nov. 18, 2012, Tallahassee, FL
ATTENDANCE: 752

	Tot
0	0
2	4
	0 2

SCORING SUMMARY

1	16:15	FSU	Isabella Schmid (1) (Jessica Price)
2	21:45	FSU	Dagny Brynjarsdottir (9)
			(Tiffany McCarty, Ines Jaurena)
3	70:49	FSU	Tiffany McCarty (15)
			(Dagny Brynjarsdottir)
4	75:48	FSU	Jamia Fields (3) (Carson Pickett)

Shots: Texas A&M 9, Florida State 13

 ${\bf Saves:}$ Texas A&M 1 (Team 1), Florida State 3 (Kelsey Wys 3, Taylor Vancil 0)

#23 NOTRE DAME	0
#4 FLORIDA STATE	1
Nov. 23, 2012, Tallahassee, FL	
ATTENDANCE: 2019	

Goals by period	1	2	Tot
Notre Dame	0	0	0
Florida State	0	1	1

SCORING SUMMARY

1	52:03	FSU	Tiffany McCarty (16)
			(Dagny Brynjarsdottir, Jessica Price

Shots: Notre Dame 14, Florida State 15

Saves: Notre Dame 4 (Elyse Hight 4), Florida State 6 (Kelsey Wys 6) NOTE: FSU advances to its sixth College Cup

#5 PENN STATE2
#4 FLORIDA STATE1
Nov. 30, 2012, San Diego, CA (College Cup)
ATTENDANCE: 7289

Goals by period	1	2	OT	Tot
Penn State	0	1	1	2
Florida State	0	1	0	1

SCORING SUMMARY

1	56:21	PSU	Maya Hayes (16) (Mallory Weber)
2	89:19	FSU	Tiffany McCarty (17) (Kristin Grubka)
3	91:12	PSU	Christine Nairn (17) (Maddy Evans)

Shots: Penn State 10, Florida State 14

 $\textbf{Saves:} \ \text{Penn State 3 (Erin McNulty 3), Florida State 4 (Kelsey Wys 4)}$

2013 (5-1-0)

(
SOUTH ALABAMA	0
#3 FLORIDA STATE	5
Nov. 15, 2013, Tallahassee, FL	
ATTENDANCE: 813	

Goals by period	1	2	Tot
South Alabama	0	0	0
Florida State	3	2	5

SCORING SUMMARY

1	8:27	FSU	Carson Pickett (3) (Berglind
			Thorvaldsdottir)
2	15:39	FSU	Kasey Kallman (1) (Megan Campbell)
3	20:11	FSU	Megan Campbell (1) (unassisted)
4	46:09	FSU	Carson Pickett (4) (unassisted)
5	89:17	FSU	Nora Kervroedan (3) (Megan
			Campbell, Marta Bakowska-Mathews)

Shots: South Alabama 3, Florida State 20

Saves: South Alabama 7 (Melissa Drish 7), Florida State 2 (Kelsey Wys 2)



2013 SEMINOLES AT THE COLLEGE CUP IN CARY, N.C.



NCAA TOURNAMENT HIS

#22 OLE MISS				
Goals by period Ole Miss Florida State	1 0 2	2 1 1	Tot 1 3	
SCORING SUMMARY				
Shots: Ole Miss 3, Saves: Ole Miss 5 (Wys 1)	Florida State 16 Kelly McCormick 5),	Florida State	1 (Kelsey	
Goals by period Colorado Florida State	Colorado 0 0 0			
SCORING SUM 1 1:19 FSU	MARY Dagny Brynjarso Hahn)	dottir (13) (N	Лichaela	
2 6:59 FSU 3 14:16 FSU 4 69:29 FSU Shots: Colorado 4, Saves: Colorado 3 (A	Dagny Brynjars Fields, Isabella S Kristin Grubka (Michaela Hahn	Schmid) (3) (Megan C (2) (Kassey l	Campbell) Kallman)	
BOSTON COLLEGE				
Goals by period 1 2 Tot Boston College 0 0 0 Florida State 1 3 4				
SCORING SUM 1 35:32 FSU 2 59:22 FSU 3 69:36 FSU	Kassey Kallman Bakowska-Math Michaela Hahn (3 Marta Bakowska	ews, Megan C 3) (Nickolette a-Mathews (7	Driesse) 7) (Dagny	
Brynjarsdottir, Nickolette Driesse) 4 71:33 FSU Marta Bakowska-Mathews (8) - pk Shots: Boston College 4, Florida State 21				

Goals by 1	period	1	2	Tot	Last Appeara
Ole Miss Florida Stat		0 2	1	1 3	
Florida Stat	e	2	1	3	Consecutive
SCORING	SUMM	ARY			All-Time Red
1 26:03	FSU	Dagny Brynjarsd			All-Time Ho
2 40:55 3 69:58	FSU UM	Isabella Schmid			All-Time Aw
3 69:58 4 77:40		Gretchen Harki Dagny Brynjars			
1 //110	100	Campbell)	(12)	eguii	All-Time Ne
Shots: Ole	Miss 3, Fl	orida State 16			I
	Miss 5 (Ke	elly McCormick 5),	Florida State	1 (Kelsey	No. 1 Seed (
Wys 1)					
COLOR	ADO			0	No. 2 Seed
		TATE			No. 3 Seed
		lahassee, FL			No. 11 Seed
ATTEND	ANĆE: 8	813			
0 1 1			•	m .	
Goals by p	period	1 0	2 0	Tot 0	
Florida Stat	e	3	1	4	
SCORING					
1 1:19	FSU	Dagny Brynjars Hahn)	dottir (13) (N	1ichaela	TEAM
2 6:59	FSU	Dagny Brynjars	dottir (14) (J	lamia	Auburn
3 14:16	CCLI	Fields, Isabella		111)	Boston College
3 14:16 4 69:29	FSU FSU	Kristin Grubka Michaela Hahn			California
		lorida State 24	(2) (144000) 1		UCLA
		nie Brunner 3), Floric	la State 1 (Kels	sey Wys 1)	UCF
				, , .	Clemson
		EGE			Colorado
#1 FLOR	RIDA ST	TATE	•••••	4	Connecticut
Nov. 29, 2	012, Tall	lahassee, FL			Dartmouth
ATTEND	ANCE: 1	147			Duke
		_			Evansville
Goals by J Boston Coll		1 0	2 0	Tot 0	Florida
Florida Stat		1	3	4	Florida Atlanti
					Illinois
SCORING			(2) (3.5		Jacksonville
1 35:32	FSU	Kassey Kallmar Bakowska-Math		`amphell)	Kennesaw State
2 59:22	FSU	Michaela Hahn (LSU
3 69:36	FSU	Marta Bakowska	a-Mathews (7) (Dagny	Louisville
4 71:33	FSU	Brynjarsdottir, Marta Bakowsk			Marquette
1 ,1100		ge 4, Florida State 2		~/ PK	
_				relson 1)	Middle Tenn S
Saves: Boston College 6 (Alex Johnson 5, Jessica Mickelson 1), Florida State 2 (Kelsey Wys 2)					
		and the second s			

Tot

	FSU IN THE NCA	A TOURNAMENT
	Appearances 16	FSU IN THE
	First Appearance 2000	College Cup Appearanc
	Last Appearance 2015	First College Cup Appea
	Consecutive Appearances 16 (2000-15)	Last College Cup Appea
	All-Time Record 53-14-2	Consecutive Appearanc
	All-Time Home Record 39-1-0	Top Finish
	All-Time Away Record 4-5-1	College Cup Record
	All-Time Neutral Record 10-8-1	FSU'S PROG
	FSU AS NATIONAL SEED	First Round Record
	No. 1 Seed (6) - 2009, 2011, 2012, 2013, 2014, 2015	Second Round Record
ı	No. 2 Seed (4) - 2005, 2006, 2008, 2010	Third Round Record

(1) - 2007

(1) - 2003

FSU IN THE COLLEGE	E CUP
College Cup Appearances	9
First College Cup Appearance	2003
Last College Cup Appearance	2015
Consecutive Appearances	5 (2011-15)
Top Finish	First (2014)
College Cup Record	4-8-0
FSU'S PROGRESSION O	CHART
First Round Record	15-0-1 (.969)
Second Round Record	14-1-0 (.933)
Third Round Record	12-2-0 (.857)
Quarterfinal Record	8-3-1 (.708)
Semifinal Record	3-6-0 (.333)
Finals Record	1-2-0 (.333)

	POSTSEASON	ALL-TIME	RECORD vs. OF	PONENTS
TEAM	POSTSEASON RECORDS	COLLEGE CUP	TEAM	POSTEASON RECORDS
Auburn	5-0-0		Mississippi Valley State	2-0-0
Boston College	2-0-1		North Carolina	0-0-1
California	3-0-0		Northeastern	1-0-0
UCLA	0-2-0	0-2-0	Notre Dame	2-3-0
UCF	1-0-0		Penn State	0-1-0
Clemson	1-2-0		Portland	1-0-0
Colorado	1-0-0		Samford	1-0-0
Connecticut	1-2-0	0-1-0	South Alabama	3-0-0
Dartmouth	1-0-0		USF	1-0-0
Duke	0-1-0	0-1-0	South Carolina	1-0-0
Evansville	1-0-0		Southeastern Louisiana	1-0-0
Florida	2-0-0		Southern California	0-1-0
Florida Atlantic	1-0-0		Stanford	1-2-0
Illinois	2-0-0		Texas	1-0-0
Jacksonville	2-0-0		Texas A&M	3-0-0
Kennesaw State	1-0-0		Texas Tech	1-0-0
LSU	1-0-0		Virginia	2-0-0
Louisville	1-0-0		Virginia Tech	1-0-0
Marquette	1-0-0		West Virginia	1-0-0
Middle Tenn Sta	te 1-0-0		TOTAL	53-14-2
Mississippi	2-0-0			

TEAM	POSTEASON RECORDS	COLLEGE CUP
Mississippi Valley State	2-0-0	
North Carolina	0-0-1	
Northeastern	1-0-0	
Notre Dame	2-3-0	1-1-0
Penn State	0-1-0	0-1-0
Portland	1-0-0	
Samford	1-0-0	
South Alabama	3-0-0	
USF	1-0-0	
South Carolina	1-0-0	
Southeastern Louisiana	1-0-0	
Southern California	0-1-0	0-1-0
Stanford	1-2-0	1-1-0
Texas	1-0-0	
Texas A&M	3-0-0	
Texas Tech	1-0-0	
Virginia	2-0-0	1-0-0
Virginia Tech	1-0-0	1-0-0
West Virginia	1-0-0	
TOTAL	53-14-2	4-8-0

#2 UCLA1
#3 FLORIDA STATE0
Dec. 8, 2013, Cary, NC (College Cup - Finals)
ATTENDANCE: 8806

Goals by period	1	2	OT	Tot
UCLA	0	0	1	1
Florida State	0	0	0	0

SCORING SUMMARY

96:41 UCLA Kodi Lavrusky (7) (Megan Oyster) Shots: UCLA 18, Florida State 5

Saves: UCLA 2 (Katelyn Rowland 2), Florida State 9 (Kelsey Wys 7, Team 2)

NOTES: Florida State second national championship game in school history.

2014 (6-0-0)	
NATIONAL CHAMPIONS	

SOUTH ALABAMA	0
#2 FLORIDA STATE	5
Nov. 14, 2014 Tallahassee, FL	
ATTENDANCE: 743	

Goals by period	1	2	Tot
South Alabama	0	0	(
Florida State	1	4	5

SCORING SUMMARY

1	44:22	FSU	Dagny Brynjarsdottir (15) (Megan Campbell)
2	52:02	FSU	Cheyna Williams (9)
			(Emma Koivisto; Megan Campbell)
3	62:31	FSU	Carson Pickett (2) (Emma Koivisto;
			Dagny Brynjarsdottir)
4	72:03	FSU	B. Thorvaldsdottir (11)
			(Emma Koivisto; Megan Campbell)
5	78:30	FSU	Nickolette Driesse (1) (Michaela Hahn)
CL	ata. C.	41. A 1.1	2 Fl 1. Ct. t. 22

Shots: South Alabama 2, Florida State 23

Saves: South Alabama 5 (Sarah Hay 4, Team 1), Florida State 1 (Cassie Miller 1)

1	31:16	VT	Ashley Manning (5), (Kelsey Loupee
2	41:41	FSU	Kristin Grubka (4) (Marta
			Bakowska-Mathews)
3	56:08	FSU	Jamia Fields (4) (Dagny
			Brynjarsdottir, Megan Campbell)
4	78:36	VT	Ashley Meier (9) (Ashley Manning,
			Taylor Antolino)
5	82:32	FSU	Jamia Fields (5) (unassisted)

#4 VIRGINIA TECH.....2

#3 FLORIDA STATE......3

Dec. 6, 2013, Cary, NC (College Cup)

Shots: Virginia Tech 8, Florida State 9

ATTENDANCE: 10,168

SCORING SUMMARY

Goals by period Boston College

Florida State

Saves: Virginia Tech 2 (Dayle Colpitts 2), Florida State 2 (Kelsey Wys 2)



NCAA TOURNAMENT HIST

NORTHEASTER #2 FLORIDA ST. Nov. 21, 2014 Talla ATTENDANCE: 10	ATEhassee, FL					
Goals by period 1 2 To Northeastern 0 0 0 Florida State 1 2						
SCORING SUMMARY 1 17:09 FSU Cheyna Williams (10) (Kirsten Crowley) 2 53:09 FSU Kirsten Crowley (1) (Megan Campbell) 3 54:30 FSU Dagny Brynjarsdottir (16) (Isabella Schmid; Jamia Fields)						
Shots: Northeastern 4 Saves: Northeastern 4 Miller 3)		Florida State	3 (Cassie			
#21 UCF #2 FLORIDA ST. Nov. 23, 2014 Talla ATTENDANCE: 68	ATEhassee, FL					
Goals by period UCF Florida State	UCF 0 0 0					
SCORING SUMMA 1 59:06 FSU	Kristin Grubka Michaela Hahn		Schmid;			
Shots: UCF 7, Florida Saves: UCF 2 (Connie		State 2 (Cassie	e Miller 2)			
#18 SOUTH CAI #2 FLORIDA ST. Nov. 28, 2014 Tallai ATTENDANCE: 17	ATEhassee, FL					
Goals by period South Carolina Florida State	1 0 2	2 0 3	Tot 0 5			
SCORING SUMMARY						
(Dagny Brynjarsdottir; Carson Pickett) Shots: South Carolina 8, Florida State 17 Saves: South Carolina 2 (Abbey Crider 2), Florida State 2 (Cassie Miller 2)						

Miller, 2)		,	**	,
NOTES: FSU advances t	o its eig	ohth Colle	ge Cup and four	th in a row
1101201100 441411000	0 100 017	5 cone	ge oup una rour	

#2 FLORIDA STATE......2 #3 STANFORD......0 Dec. 5, 2014 Boca Raton, FL ATTENDANCE: 3141

Goals by period Florida State	1	2	Tot
Florida State	1	1	2
Stanford	0	0	0

SCORING SUMMARY

Sh			11, Stanford 7
2	86:56	FSU	Cheyna Williams (14) (Jamia Fields)
			(Emma Koivisto; Michaela Hahn)
1	15:27	FSU	Cheyna Williams (13)

Saves: Florida State 3 (Cassie Miller 2, Team 1), Stanford 2 (Jane

Campbell 1, Team 1) NOTES: FSU advances to the national championship game for the third time in school history and second year in a row.

#4 VIRGINIA0)
#2 FLORIDA STATE1	
Dec. 7, 2014 Boca Raton, FL	
ATTENDANCE: 4137	

Goals by period	1	2	Tot
Virginia	0	0	0
Florida State	0	1	1

SCORING SUMMARY

1	82:50	FSU	Jamia Fields (4) (Cheyna Williams)
Sh	ots: Virg	ginia 7, Fl	lorida State 8

Saves: Virginia 1 (Morgan Stearns 1), Florida State 0 (Cassie

NOTES: FSU captures its first national title in school history.



KIRSTEN CROWLEY HOLDING THE **2014 NATIONAL CHAMPIONSHIP TROPHY AFTER A 1-0 VICTORY OVER VIRGINIA IN BOCA RATON, FLA.**

2015 (4-1-0)

EVANSVILLE	0
#2 FLORIDA STATE	3
Nov. 13, 2015 Tallahassee, FL	
ATTENDANCE: 1240	

Goals by period	1	2	Tot
Evansville *	0	0	0
Florida State	2	1	3

SCORING SUMMARY

l	1	30:33	FSU	Megan Connolly (7)
l	2	42:05	FSU	Berglind Thorvaldsdottir (7) (Elin Jensen)
l	3	89:55	FSU	Berglind Thorvaldsdottir (8) (Elin Jensen)

Shots: Evansville 3, Florida State 34

Saves: Evansville 10 (Whitney Biggs 10, Team 1), Florida State 1 (Cassie Miller 1)

SOUTH ALABAMA0
FLORIDA STATE5
Nov. 20, 2015 Tallahassee, FL
ATTENDANCE: 1487

Goals by period South Alabama	1	2	Tot
South Alabama	0	0	0
Florida State	5	0	5

SCORING SUMMARY

1	1:56	FSU	Megan Connolly (8) (penalty kick)
2	4:44	FSU	Cheyna Williams (9) (Isabella
			Schmid, Michaela Hahn)
3	7:16	FSU	Isabella Schmid (4) (Cheyna Williams,
			Megan Campbell)
4	10:20	FSU	Isabella Schmid (5) (Cheyna Williams)
5	35:29	FSU	Michaela Hahn (4) (Elin Jensen)

Shots: South Alabama 3, Florida State 25

Saves: South Alabama 6 (Sarah Hay 6), Florida State 1 (Caroline Brockmeier 1)

#19 AUBURN0	
#2 FLORIDA STATE2	
Nov. 22, 2015 Tallahassee, FL	
ATTENDANCE: 1327	

Goals by period	1	2	Tot
Auburn	0	0	0
Florida State	2	0	2

SCORING SUMMARY

0	OIGHIG			
1	24:06	FSU	Kaycie Tillman (4) (Natalia Kuikka)	
2	27.44	ECII	Own Gool	

Shots: Auburn 9, Florida State 22

Saves: Auburn 8 (Sarah La Beau 8), Florida State 1 (Cassie Miller 1)

#21 TEXAS A&M0
#2 FLORIDA STATE5
Nov. 27, 2015 Tallahassee, FL
ATTENDANCE: 1934

C1-1		2	T- 4
Goals by period	1	2	Tot
Goals by period Texas A&M	0	0	0
Florida State	2	3	5

SCORING SUMMARY

00	SCORING SCIMIMIKI				
1	18:15	FSU	Megan Connolly (9)		
			(Cheyna Williams, Natalia Kuikka)		
2	34:59	FSU	Michaela Hahn (5)		
			(Kaycie Tillman, Emma Koivisto)		
3	51:31	FSU	Cheyna Williams (10)		
			(Kaycie Tillman, Isabella Schmid)		
4	68:50	FSU	Elin Jensen (6)		
			(Berglind Thorvalsdottir)		
5	74:38	FSU	Elin Jensen (7)		
			(Kaycie Tillman, Megan Campbell)		

Shots: Texas A&M 3, Florida State 21 Saves: Texas A&M 3 (Danielle Rice 3), Florida State 0 NOTES: FSU advances to its ninth College Cup and fifth in a row.

#2 FLORIDA STATE	0
#20 DUKE	2
Dec. 4, 2015 Cary, NC	

Goals by period	1	2	Tot
Florida State	0	0	0
Duke	1	1	2

SCORING SUMMARY

ATTENDANCE: 11676

1	31:47	DU	Kayla McCoy (8) (Toni Payne)
2	89:59	DU	Toni Payne (4) (unassisted)

Shots: Florida State 16, Duke 8

Saves: Florida State 1 (Cassie Miller 1), Duke 5 (EJ Proctor 4,



U MEDIA INFORMATIO

A NOTE TO THE MEDIA, FANS **AND OPPONENTS**

Assistant Sports Information Director Scott Moriak of the Florida State Sports Information Office is ready to assist you with any questions or requests you may have regarding the 2016 Women's Soccer program, almanac, coaches and student-athletes. Please do not hesitate to phone - (850) 644-2016, cell - (715) 641-0365, fax - (850) 644-3820, email - smoriak@fsu.edu or write a letter to the Sports Information Office at PO Drawer 2195, Tallahassee, FL 32316. All package shipments should be sent to Florida State Sports Information, 403 Stadium Drive West, Room D0107, Tallahassee, Fla., 32306.

PLAYERS AND COACHES INTERVIEWS

All player and coach interviews must be arranged through the Florida State Sports Information Office by contacting Scott Moriak at (850) 644-2016 or via cell at (715) 641-0365. Player's home phone numbers and cell phone numbers will not be given to members of the media. Players and coaches should not be called directly under any circumstances including contact through Facebook, Twitter or any other social media outlet.

HOW TO COVER THE SEMINOLES

Members of the media will be provided with weekly releases and games notes, while the alamanac will be available online at www.seminoles.com. Updated individual and team stats will be available immediately following every match. Game stories with a box score will be emailed and posted to the official athletic department website at www. seminoles.com following each match. If you would like to be included on an email list, please contact Scott Moriak. Media wishing to cover the game from the press box or the stands do not need to request credentials for regular season home matches but seating will be provided for any media covering FSU women's soccer games on a first come basis. Credentials are required for all photographers wishing to gain field access during the game. Credentials are also required if Florida State hosts any NCAA Tournament matches. All home matches are played at the Seminole Soccer Complex (2,000). The complex is located just north of the Al Dunlap Athletic Training Facility off of Spirit Way. Guests may park in the Spirit Way parking lot located to the northeast of the Softball Complex or the parking garage located to the north of the Seminole Soccer Complex.

FSU ON THE WEB

All game stories, updated stats, weekly releases, photo galleries, live stat links and Seminole soccer news you could ever ask for is available 24 hours a day, seven days a week at www.seminoles.com, the official athletic website for Florida State University. Be sure to make Seminoles.com your first stop for all Florida State women's soccer information.

SPORTS INFORMATION DIRECTORY



Scott Moriak Assistant SID/Soccer



Elliott Finebloom Asst. AD/SID & Digital Media



Chuck Walsh Deputy SID



Bob Thomas Associate SID



Zach Stipe Director of Football Communications



Ion Cole Assistant SID



Steve Stone Assistant SID



Christa Salerno Football Media Coordinator/ Assistant SID



Steven McCartney SID Assistant

DIGITAL MEDIA DIRECTORY



Assistant Director



Layne Herdt Jonathan Schillace Assistant Director



Tim Linafelt Senior Writer



Eric Todoroff Digital Media Specialist



Tania Henao Digital Media Assistant

Contact Us At: Phone: 850-644-1403 / Fax: 850-644-3820

Address Inquiries To: Florida State Sports Information PO Drawer 2195 Tallahassee, FL 32316

Ship Overnight Packages To: Florida State Sports Information 403 Stadium Drive West, Room D0107 Tallahassee, FL 32306

2016 SEMINOLE SOCCER































SEPTEMBER 11



ACC NETWORK EXTRA SEPTEMBER 18





ACC NETWORK EXTRA OCTOBER 1







ACC NETWORK EXTRA OCTOBER 20









