

FURIONAL CHAMPIONS FURIOR STATE



FLORIDA STATE SOCCER: A TRADITION OF EXCELLENCE 2014 COLLEGE CUP CHAMPIONSHIP OVER VIRGINIA

Table of Contents
FSU SOCCER
This Is FSU Soccer2
Seminoles in the Pros
Seminole Soccer Complex6
Mary Ann Stiles & Barry Smith Team Bldg7
University & Athletic Administration8
Soccer Quick Facts9
2015 Roster10
Roster Breakdown11
PLAYERS
Megan Campbell12
Michaela Hahn14
Carson Pickett16
Isabella Schmid18
Cheyna Williams20
Kirsten Crowley22
Berglind Thorvaldsdottir
Cassie Miller
Haylie Grant25
Ari Hudson26
Emma Koivisto27
Caroline Brockmeier28
Newcomers29
COACHING STAFF
Head Coach Mark Krikorian32
Assistant Coach Mike Bristol36
Assistant Coach Morinao Imaizumi37
Director of Soccer Ops. Nathan Minion38

Director of Sports Medicine Robin Gibson	38
Volunteer Assistant Armand Dikranian	
Support Staff	40
2015 Photo Roster	
2014 REVIEW	
2014 Season In Review	42
2014 Final Stats	45
2014 Game Results	46
2014 ACC Season In Review	47
2014 ACC Stat Leaders	48
OPPONENTS	
All-Time Opponent Series Records	49
THE RECORD BOOK	
Florida State Record Book	53
National Award Winners	59
Honors & Awards	
First Team All-Americans	65
Seminole Streaks	68
Scoring Records & Rankings	
Endowed Scholarships	72
All-Time Letterwinners	73
All-Time Career Player Stats	74
Season Recaps (1995-2014)	
NCAA Tournament History	88
MEDIA INFORMATION	
Florida State Media Information	96

ALMANAC CREDITS

and page template designed by Brandon Lane. Page layout designed by Scott Moriak. Featured Photograhers: Perrone Ford, Phil isiphotos, U.S. Soccer, Mark Novak-Western NY Flash, Chris Colvin-Washington Spirit, Wilf Thorne-Houston Dash, Mike Gridley-Boston Breakers, Robyn McNeil and Dennis Schneidler-Sky Blue FC, and the ACC. Printing by the FSU UPS Store.

PROJECT 4.0

Project 4.0 is a developmental program geared toward improving a player's technique and skill. In addition to your child improving in all of these areas, he/she will have the unique opportunity to work with the FSU Soccer Coaching Staff and Team.

In each session your child will be challenged to try new things with the ball and be encouraged to take chances and be reassured that it is okay to make

Project 4.0 is designed around four basic principles: Commitment, Education, Leadership and Excellence. The staff will encourage all players to strive for excellence in both academics and athletics. Training sessions are designed to allow the players the opportunity to develop and foster leadership skills. The program aims to have all players committed to becoming the best allaround person.

To learn more about Project 4.0, call the Seminole Soccer office at 850-645-3200 or visit the website at project4.0@seminolesoccercamps.com.

SEMINOLE SOCCER CAMPS

The primary focus of the Seminole Soccer camps will be on the technical application of the sport with dedicated training in specific areas including passing, shooting techniques, receiving, dribbling and team tactics.

A goalkeeping camp is also offered and is designed to provide a fun environment for all ages and skill levels.

It is Florida State's goal that every player leaves camp with a feeling of accomplishment, a better understanding of the game and an intensified passion for soccer.

To learn more information about Seminole Soccer Camps and the dates and times of when the camps are offered, please call 850-645-3200 or go to the website at www.SeminoleSoccerCamps.com.





THIS IS FLORIDA STATE SOCCER



FLORIDA STATE ADVANCED TO THE 2014 COLLEGE CUP IN BOCA RATON, FLA.

ONE OF THE NATION'S BEST PROGRAMS


- Florida State soccer has come a long way since the program played its first game in 1995 blossoming into one of the top collegiate powers in the nation.
- Entering its 21st season as a varsity sport, Florida State has become one of the premier destinations for many of the best women's soccer players in the United States and throughout the world.
- With eight all-time College Cup appearances (2003, 2005, 2006, 2007, 2011, 2012, 2013 & 2014), FSU is one of only two programs in the nation to play in soccer's version of the 'Final Four' eight times in the last 12 seasons.
- FSU's eight College Cup appearances are tied for the fifth most in NCAA Tournament history and the most of any school in the ACC since 2003.
- Since 2000, the Seminoles have made 15 straight NCAA Tournament appearances, played in 13 'Sweet 16's' and advanced to the quarterfinal round 10 years in a row


 the longest active streak in the nation.

- In the program's 21-year existence, FSU has earned one national championship (2014), appeared in two other national championship games (2007 & 2013), captured three ACC Championships (2011, 2013 and 2014) and finished as the ACC regular season champions three times (2009, 2012 and 2014).
- FSU boasts an all-time postseason record of 49-13-2, good for a .781 winning percentage, the fourth highest winning percentage and the seventh most wins all-time in NCAA Tournament history.
- Over the last 12 years, Florida State has turned out 20 first team All-Americans from 16 different student-athletes, five Honda Award finalists, three Capital One Academic All-Americans, two National Freshman of the Year and a MAC Hermann Trophy winner.
- Nine former Seminoles are currently playing in the National Women's Soccer League which began its inaugural season in April of 2013. Two were selected in the 2015 draft held in January including Kristin Grubka (10th overall, Sky Blue FC) and Jamia Fields (14th overall, Boston Breakers).

ACC POWERHOUSE

- Florida State captured its first ACC Championship in 2011 defeating Wake Forest 3-1 in a penalty kick shootout. Seminole goalkeeper Kelsey Wys was named the Tournament MVP after stopping three of four Wake Forest penalty kicks.
- The Seminoles captured their second league title over a three-year span with a 1-0 victory over Virginia Tech in the 2013 ACC Championship. Dagny Brynjarsdottir scored the game-winner in the 36th minute, while Kassey Kallman claimed MVP honors after leading a backline that gave up just one goal in over 270 minutes.
- FSU earned its second-straight ACC Championship in 2014 with a 1-0 victory over Virginia.
 Carson Pickett scored the game's only goal in the 17th minute as the Noles earned their third conference tournament title.
- Florida State, Duke, North Carolina, Notre Dame and Virginia are the only teams in the ACC to play in multiple College Cups since 1992. The Seminoles lead the league with the most College Cup appearances (8) since 2003.
- Over the last 15 seasons only two schools in the ACC have more overall wins and wins against conference foes than Florida State.
- FSU has registered 13 top four finishes in the ACC since 2000 and has finished in the top four of the league standings 13 times over the last 14 seasons.
- Florida State is one of just five ACC schools to claim a league championship and following the Seminoles victory over Virginia Tech in 2013 became only the third school to win multiple ACC titles joining UNC and Virginia. FSU has played for the conference championship eight times in school history - second most all-time.
- In 2009, Florida State captured its first ACC regular season title finishing league play with a record of 7-2-1 en route to earning the No. 1 seed in the conference tournament. The Seminoles registered their first outright regular sea-





son league title in 2012 after closing out the year with 24 points and an 8-2-0 record.

• Among the other schools in the ACC, Florida State is second all-time for College Cup appearances (8), has the third highest all-time postseason winning percentage (.781) and is tied for the second most appearances (13) in the NCAA Round of 16 since 2000 including a string of 10 consecutive trips.


PLAYING ON THE BIGGEST STAGE

- At the 2007 College Cup in College Station, Texas, FSU and Southern California squared off in the national championship game in front of a sold out crowd of 8,225 fans.
- A crowd of 10,168 was on hand to witness Florida State's thrilling 3-2 victory over Virginia Tech in the semifinals of the 2013 College Cup in Cary, N.C. - the largest crowd to watch the Seminoles play in school history.
- The Tallahassee community continually fills the Seminole Soccer Complex with energy unlike any in the nation as single-game attendance has surpassed stadium capacity on 19 different occasions since 2000 including a school-record crowd of 4,582 on September 8, 2006 to watch Florida State defeat intra-state rival Florida.

• The Seminoles have ranked among the nation's attendance leaders for 14 consecutive years drawing more than 10,000 fans to the Seminole Soccer Complex nine times in the last 13 years including a school record 18,054 fans in 14 games in 2014. FSU ranked in the top 25 nationally in both total home and average attendance following the 2014 campaign.

ONCE IN A LIFETIME **OPPORTUNITIES**

- In the summer of 2004, the Seminole soccer team spent two weeks traveling through Australia playing three games against the Australian Olympic team while visiting the Sydney Opera House, surfing the waters of the Gold Coast, hanging out with the koala bears and kangaroos and exploring the waterfalls of Springbrook National Park.
- During the summer months, many Seminoles continue to hone their skills in leagues across the country playing for a variety of teams in the W-League and Women's Premier Soccer League.
- Many Seminoles have gone on to represent their country at the international level including 2007 MAC Hermann Trophy winner and consensus All-American Mami Yamaguchi (Japan), Erin McNulty playing in goal for Team Canada as



ALL-ACC FRESHMEN TEAM SELECTIONS (since 2000)

North Carolina	28
Florida State	24
Duke	24
Virginia	22
Boston College	15
Wake Forest	
Clemson	12
Virginia Tech	12
0	

NCAA TOURNAMENT ROUND OF 16 (since 2000)

North Carolina	15
UCLA	14
Florida State	13
Virginia	13
Notre Dame	12
Stanford	11
Texas A&M	11
Penn State	10
Portland	10

CONSECUTIVE ELITE 8 APPEARANCES (active streak)

Florida State	10
UCLA	3
Virginia	2
Florida	1
Penn State	1
South Carolina	1
Stanford	1
Texas A&M	1

TOP FOUR FINISHES IN THE ACC (since 2000)

North Carolina	15
Florida State	13
Virginia	12
Clemson	5
Duke	5
Wake Forest	5
Boston College	4
ů	





THIS IS FLORIDA STATE SOCCER

they captured the gold medal at the 2008 CON-CACAF Qualifier, Dagny Byrnjarsdottir (Iceland) and current Seminoles Megan Campbell and Megan Connolly (Republic of Ireland) playing with their respective Full National Teams.

- Tiffany McCarty, Toni Pressley and Casey Short won gold for the U.S. U-20 team at the 2010 CONCACAF championship followed by a gold medal winning performance by Kassey Kallman and the U.S. U-20 team at the 2012 CONCA-CAF qualifier.
- Former Noles played in the 2013 Women's Euro Championship - Dagny Brynjarsdottir (Iceland), Kirsten van de Ven (Netherlands) and Sanna Talonen (Finland).
- Playing soccer at Florida State also means making memories on the field that will last a lifetime...
 - -- Remembering what it felt like as you counted off the last five seconds at Percy Beard Stadium, knowing you just defeated the Gators on their home turf to advance to the school's first ever College Cup in 2003...
 - -- Remembering the game-winner scored on a diving header at home in double overtime to defeat Connecticut in 2007 sending FSU to its third consecutive College Cup...
 - -- Tiffany McCarty scoring the equalizer against Wake Forest in the 85th minute of the 2011 ACC Championship game to force overtime and then Kelsey Wys making three stops in penalty kicks to give the Seminoles their first league title in school history...
 - -- Jamia Fields scoring in the 83rd minute to break a 2-2 tie against Virginia Tech in 2013 to send Florida State into the national championship game for the second time in school history...
 - -- Rushing the pitch at FAU Stadium as the clock expired on 1-0 victory against Virginia in 2014 as the Seminoles earned their first NCAA National Championship.

ACC WINS	ACC FINALS	COLLEGE CUP	SWEET 16'S	OVERALL WINS
SINCE 2000	SINCE 2000	APPEARANCES	SINCE 2000	
UNC114	UNC 10	UNC26	UNC15	UNC311
UVA92 FSU91	<i>FSU</i> 8 UVA 4	FSU8 ND6	FSU13 UVA13	ND285 FSU264
DUKE65	MD 2	UVA3	ND12	UVA235
WF64	VT 2	DUKE2	BC8	BC198
BC51	WF 2	NCSU2	DUKE7	WF182
MD47	CLEM 1	BC/VT/WF1	VT4	DUKE181
VT45	DUKE 1			VT161

NATION'S BEST FACILITIES

- The Mary Ann Stiles & Barry Smith team building is the home of the Florida State Soccer and Softball teams. The newly renovated building (completed in July of 2009) houses coaches' offices, locker rooms for both players and coaches, visiting team locker rooms, and training and equipment rooms, as well as a 'Tradition Room', video edit suite and a 598 square-foot classroom complete with the latest electronic equipment.
- The Moore Athletics Center is home to the Florida State Athletic Department housing all of FSU's support services under one roof from Academic Support to Student Services, allowing Seminole student-athletes a central location where they can get the help they need to thrive in all aspects of life.

- The Roger Holler Champions Training Center is a 15,000 square-foot training room with custom-built equipment, platforms and weights.
- Student-Athlete Academic Support focuses on all phases of academic and professional development, culminating with graduation and job placement or graduate school. SAAS personnel strive to provide programs that develop meaningful standards of scholarship, leadership, integrity and self-responsibility.
- The Don Fauls Athletic Training Room is used by all 20 Seminole varsity teams and features a 4,000 square-foot rehabilitation room, an 8' x 40' in-ground workout pool, a 9' x 16' in-ground warm and cold whirlpool and nine extremity whirlpools.



FSU CAPTURED THE 2014 ACC TITLE - ITS THIRD LEAGUE CROWN IN THE LAST FOUR YEARS.



Number of countries represented on the 2015 roster - Finland, Germany, Iceland, Ireland & U.S.

15

FSU has registered 15 consecutive winning seasons including 10 straight under head coach Mark Krikorian.



.854

FSU's all-time winning percentage at home inside the Seminole Soccer Complex (back to 1999).



The number of Seminoles honored on the ACC All-Academic Team since 2005 - 2nd most in the league.





IN THE PROS

Below is a list of past Seminole student-athletes who have gone on to play professionally either in the United States or Internationally dating back to 2005 - the first year under head coach Mark Krikorian.

Tiana Brockway	UMF Selfoss (Iceland)
Janice Cayman	FCF Juvisy (France)
Amanda Da Costa	Liverpool LFC (England)
Becky Edwards	Houston Dash (U.S.)
Jamia Fields	Western NY Flash (U.S.)
Katya Gokhman	Ryazan VDV (Russia)
Kristin Grubka	Sky Blue FC (U.S.)
Tori Huster	Washington Spirit (U.S.)
Iraia Iturregi	Athletic Bilbao (Spain)
Ines Jaurena	FCF Juvisy (France)

Kassey Kallman	FC Kansas City (U.S.)
Selin Kuralay	Melbourne Victory (Australia)
Tiffany McCarty	Houston Dash (U.S.)
Viola Odebrecht	Vfl Wolfsburg (Germany)
Toni Pressley	Washington Spirit (U.S.)
Katrin Schmidt	FC Rosengard (Sweden)
Casey Short	Chicago Red Stars (U.S.)
Ella Stephan	Glasgow City (England)
Erika Sutton	Boston Breakers (U.S.)
Sanna Talonen	KIF Orebro DFF (Sweden)
India Trotter	Carolina Elite Cobras (U.S.)
Taylor Vancil	Chicago Red Stars (U.S.)
Kirsten van de Ven	FC Rosengard (Sweden)
Sarah Wagenfuhr	St. Louis Athletica (U.S.)
Kelsey Wys	Western NY Flash (U.S.)
Mami Yamaguchi	Okayama Yunogo (Japan)

SEMINOLES IN THE DRAFT
2015 - NWSL Draft
Kristin GrubkaSky Blue FC (2nd Rd, 10)
Jamia FieldsBoston Breakers (2nd Rd, 14)
2014 - NWSL Draft
Kassey Kallman FC Kansas City (1st Rd, 5)
Kelsey Wys Western NY Flash (2nd Rd, 18)
2013 - NWSL Draft
Tiffany McCarty Washington Spirit (1st Rd, 2)
Casey ShortBoston Breakers (1st Rd, 5)
Taylor Vancil Chicago Red Stars (3rd Rd, 17)
2012 - WPS Draft
Tori HusterWestern NY Flash (2nd Rd, 8)
Toni Pressley Philadelphia Independence (2nd Rd, 13)
2011 - WPS Draft
Amanda Da Costa Washington Freedom (3rd Rd, 17)
2010 - WPS Draft
Becky EdwardsFC Gold Pride (2nd Rd, 12)
(denotes round, overall pick)



SEMINOLE SOCCER COMPLEX



- The 2015 Florida State soccer program enters its 17th season of playing within the friendly confines of the Seminole Soccer Complex, which is regarded as one of the best playing surfaces in the nation.
- Florida State owns a record of 163-25-7 (.854) at the Seminole Soccer Complex over the past 16 seasons. Since the arrival of head coach Mark Krikorian in 2005, the Seminoles are 115-9-4 (.914) when playing at home.
- The 2001 Seminoles posted the first undefeated season at home going a perfect 8-0-0, while the 2006 squad did not suffer a loss in 13 games but registered two ties. The 2012 team finished with a perfect 14-0-0 record at home setting the school record for the most home victories, while the Seminoles posted an unbeaten home record in 2013 going 16-0-1.
- The Seminole Soccer Complex is home to the two longest home unbeaten streaks in school history. From 2005 to 2007, FSU recorded a 24-game unbeaten streak as the Garnet and Gold went 22-0-2, outscoring the opposition 76-10. The Seminoles posted a school-record unbeaten streak of 37 games (36-0-1) from 2011 to 2014, which sits ninth in NCAA history.
- Florida State has protected its home turf when it comes to hosting NCAA Tournament games posting an amazing 35-1-0 record all-time. FSU won its first 18 postseason matches inside the Seminole Complex and have won 17 consecutive postseason games at home. In front of two of the top 15 largest crowds in FSU history, the Seminoles clinched a spot in the College Cup in 2014 against South Carolina (1,758) and also against Notre Dame in 2012 as the Seminoles advanced to their sixth College Cup in front of the largest home crowd to watch an NCAA Tournament match (2,019).
- A school record crowd of 4,582 was on hand in a 1-0 victory over the Florida Gators back on September 8, 2006.
- Over the last six seasons, FSU has played in front of a sold out stadium crowd of 2,000 seven times. Capacity crowds were on hand to witness a trio of 1-0 victories over Duke (2,300), Florida (2,243) and Notre Dame (2,019) in 2012. Fans witnessed a nail bitter against North Carolina back in 2009 as Ella Stephan recorded the golden goal with just 12 seconds remaining in double overtime to give FSU a 3-2 win over the Tar Heels.
- The Seminole Soccer Complex unveiled a brand new video scoreboard in 2006 displaying video clips, live video, animation, player headshots, graphics and statistics in 4.3 trillion colors.
- Adjacent to JoAnne Graf Field, the Seminole Soccer Complex is located between Dick Howser Stadium and Mike Long Track on Spirit Way. The facility can be accessed from both Spirit Way and Stadium Drive.

HOME ATT	ENDANCE YEAR	R-BY-YEAR	,
Year	Dates	Total	Average
1995	5	2,922	584
1996	10	5,106	511
1997	6	3,064	511
1998	11	4,598	418
1999	9	3,170	352
2000	11	8,799	800
2001	8	4,515	564
2002	15	12,422	828
2003	10	8,651	865
2004	14	11,171	798
2005	10	9,345	934
2006	13	17,399	1,338
2007	13	13,180	1,013
2008	10	8,441	844
2009	14	15,418	1,101
2010	12	10,824	902
2011	11	10,550	959
2012	14	17,088	1,221
2013	17	17,087	1,005
2014	14	18,054	1,290

Λ	п	Θī	11.	л.		7-		n	D	c
-			ш	/ I -	-	1 -	. 57	• /	1.1	 ~

Year Hom	e Away	Neutral	ACC(h)	NCAA(h)	Overall
19952-3-	0 0-8-1	2-3-0	0-2-0		4-14-1
19966-4-	0 6-2-0	0-1-1	2-2-0		12-7-1
19974-2-	0 3-9-0	1-1-0	0-2-0		8-12-0
19983-6-	2 3-4-1	1-1-0	0-3-0		7-11-3
19995-3-	1 4-6-0	0-1-0	0-2-1		9-10-1
20009-2-	0 5-4-1	0-2-1	2-2-0	1-0-0	14-8-2
20018-0-	0 5-5-0	2-3-1	3-0-0		15-8-1
20028-5-	2 4-1-1	1-1-0	1-3-0	2-0-0	13-7-3
2003 8-2-	0 6-4-1	3-2-0	3-0-0	2-0-0	17-8-1
200410-4-	0 2-1-1	0-0-2	4-2-0		12-5-3
20059-1-	0 8-1-1	3-2-0	5-1-0	1-0-0	20-4-1
200611-0-	2 5-2-1	2-2-1	2-0-2	4-0-0	18-4-4
2007 12-1-	0 2-3-3	4-2-0	4-1-0	4-0-0	18-6-3
20088-2-	0 7-1-1	2-0-2	4-1-0	1-0-0	17-3-3
200913-1-	0 4-3-1	2-1-0	5-0-0	3-1-0	19-5-1
201010-1-	1 5-4-0	1-1-0	4-0-1	3-0-0	16-6-1
20119-2-	0 6-4-0	3-1-1	3-2-0	2-0-0	18-7-1
201214-0-	0 6-2-0	0-2-0	5-0-0	4-0-0	20-4-0
201316-0-	1 4-1-2	3-1-0	7-0-0	4-0-0	23-2-3
201413-1-	0 7-0-1	4-0-0	5-0-0	4-0-0	24-1-1
Totals178-40-	9 92-65-16	34-27-9	59-23-4	35-1-0	304-132-34

TOP 15 HOME ATTENDANCES

Date	Team	Result	Attendance
9/8/2006	Florida	W, 1-0	4,582
9/5/2014	Florida	L, 1-2	3,569
9/13/2012	Duke	W, 1-0	2,300
8/31/2012	Florida	W, 1-0	2,243
11/23/2012	Notre Dame	W, 1-0	^2,019
9/10/2010	Florida	L, 1-2 (OT)	2,000
11/27/2009	Notre Dame	L, 0-2	*~2,000
10/22/2009	North Carolina	W, 3-2 (2OT)	2,000
9/27/2007	North Carolina	L, 1-2 (OT)	1,925
9/22/2005	North Carolina	L, 1-4	1,912
10/1/2006	Virginia Tech	W, 2-1	1,895
9/29/2011		L, 0-2	
9/18/2013	North Carolina	W, 1-0	1,786
10/9/2014	Syracuse	W, 2-0	1,767
11/28/2014	South Carolina	W, 5-0	-1,758

^{*} Largest daytime crowd in FSU soccer history; ~ NCAA Tournament match ^ Largest NCAA Tournament crowd in FSU history



S & SMITH TEAM BUIL







- The Mary Ann Stiles & Barry Smith team building is the home of the Florida State Soccer and Softball teams housing the coaches' offices, which overlook both the soccer and softball fields, reception area, large team and coaches locker rooms, visiting team locker rooms and training and equipment rooms. Renovations and expansion of the second floor were completed in July of 2009, while ground floor renovations to the soccer and softball locker rooms, as well as the athletic training room were completed in August of 2015.
- One of FSU's most celebrated and renowned alumni couples, Mary Ann Stiles and Barry Smith epitomize the ultimate in professional and athletic achievement. A pioneer in fundraising for women's athletics, Mary Ann Stiles was among the first Golden Chiefs to financially support the women's programs at Florida State. Barry Smith was instrumental in building the Varsity Club and was one of the first inductees into FSU's Hall of Fame. This splendid central edifice of the Seminole Soccer/Softball Complex proudly bears their names.
- The expanded second floor includes additional office space, meeting rooms, tradition space, a video edit suite, a 598 square foot classroom furnished with transferable desks and chairs, dry erase boards, projection screen and the latest in electronic equipment complete with HD capabilities and surround sound. The building also includes team lounges for both the Seminole soccer and softball teams equipped with HD-television screens, computer monitors with wireless capabilities and surround sound.
- The 'Tradition Room,' located at the forefront of the team building on the second floor, covers more than 840 square feet showcasing the successful history of both the Florida State soccer and softball programs. Fans from all over will be greeted to the stories of great players, award winners and tremendous teams of the past. Trophies and plaques depicting the success of both programs are on display throughout the room.
- A satellite athletic training room is located on the first floor in close proximity to both soccer and softball locker rooms equipped with state-of-the-art modalities including four treatment tables and stainless steel whirlpools.



UNIVERSITY & ATHLETIC ADMINISTRATION



JOHN THRASHER UNIVERSITY PRESIDENT



STAN WILCOXDIRECTOR OF ATHLETICS



PAMELA L. PERREWE' FACULTY ATHLETICS REPRESENTATIVE



KARL HICKS
DEPUTY ATHLETICS DIRECTOR
FOR EXTERNAL OPERATIONS



CINDY HARTMANN
DEPUTY ATHLETICS DIRECTOR

FOR ADMINISTRATION

DR. GREG BEAUMONT
SENIOR ASSOCIATE
ATHLETICS DIRECTOR/
ASSOCIATE DEAN



MATT BEHNKE SENIOR ASSOCIATE ATHLETICS DIRECTOR FOR BUSINESS/CFO

2015-16 FLORIDA STATE BOARD OF TRUSTEES



Edward E. "Ed' Burr, Chair



Leslie Pantin, Vice Chair



Kathryn Ballard



Allan Bense



William "Billy" Buzzett



Joseph L. Camps



Emily Fleming Duda



Susan Fiorito



Joseph Gruters



Mark Hillis



Bob Sasser



Brent W. Sembler



Iean Tabares



MONK BONASORTE SENIOR ASSOCIATE ATHLETICS DIRECTOR



VANESSA FUCHS
SENIOR ASSOCIATE
ATHLETICS DIRECTOR/SWA

SOCCER QUICK FACTS

SID INFORMATION			2015 SCHEDULE	
Soccer SIDScott Moriak	Fri	Aug. 21	at New Mexico	9:30 p.m.
Phone Number(850) 644-2016	Sun	Aug. 23	vs. Southern Cal	12:30 p.m.
Fax Number(850) 644-3820	Fri	Aug. 28	Southeastern Louisiana	_
Cell Phone(715) 641-0365	Sun	Aug. 30	at Florida	-
Press Box Number(850) 645-3240		0		1
Email Address	Fri	Sept. 4	Texas A&M	7:00 p.m.
Mailing Address	Thurs	Sept. 10	UCF	_
403 Stadium Drive West Room D0107 Tallahassee, FL 32306	Sun	Sept. 13	Grand Canyon	
Athletic Website	Thurs	Sept. 17	at UNC Greensboro	
Soccer Twitter@FSU_Soccer	Sun	_		
InstagramNoleSoccer	Thurs	Sept. 20	at Duke^	•
Facebookwww.facebook.com/FSUSoccer		Sept. 24	Clemson^	_
Conference Soccer SID	Sun	Sept. 27	at Notre Dame^	1:00 p.m.
Email Address	_			
Conference Websitewww.theacc.com	Sat	Oct. 3	Pitt^	
	Thurs	Oct. 8	NC State^	
<u>UNIVERSITY INFORMATION</u>	Sun	Oct. 11	North Carolina^	
LocationTallahassee, Fla.	Sat	Oct. 17	at Louisville^	7:00 p.m.
SymbolSeminoles	Thurs	Oct. 22	at Virginia Tech^	7:00 p.m.
Colors	Sun	Oct. 25	at Virginia^	1:00 p.m.
Enrollment (as of Fall 2014) 41,773			· ·	-
President	Sun	Nov. 1	Boston College^	3:00 p.m.
Athletics DirectorStan Wilcox				1
Senior Associate Athletic Director/Soccer Oversight Monk Bonasorte			ACC Tournament - Cary, N.C	
Conference	Fri-Sun	Nov. 6-8	ACC Tournament	
National Affiliation (Division) Division I	TTI-5uii	1404. 0-0	(WakeMed Soccer Park - Ca	
COCCED INCODMATION	A danatas	ACC match	All Match Times EST; (bold denote	•
SOCCER INFORMATION Home Field/CapacitySeminole Soccer Complex/2,000	^ denotes	ACC Illatell;	All Match Times Est; (bold delion	es nome matem)
Head Coach Mark Krikorian		20	14 FINAL ACC TEAM STA	ATS.
Alma Mater	Goals			
Record at Florida State				
Career Coaching Record361-91-24 (.784 win % in 21 Seasons)				
National Championships2014 (FSU), 1994-95 (Franklin Pierce)				
Assistant CoachMike Bristol (Seventh Season)				, ,
Assistant Coach Morinao Imaizumi (Third Season)			ge	
Volunteer Assistant Coach: Armand Dikranian (Third Season)				
Director of Soccer OperationsNathan Minion (Fourth Season)				
Soccer Office Phone Number(850) 645-7205				
	Corner	XICKS		
				169 (2na)
TEAM INFORMATION				
2014 Overall Record24-1-1	Goals	R	RETURNING STAT LEADER	<u>RS</u>
2014 Overall Record		R	RETURNING STAT LEADER	RS Cheyna Williams (14)
2014 Overall Record	Assists	E	RETURNING STAT LEADER	RS Cheyna Williams (14)Carson Pickett (13)
2014 Overall Record	Assists Points	R	RETURNING STAT LEADER	Cheyna Williams (14)Carson Pickett (13) Cheyna Williams (34)
2014 Overall Record	Assists Points Shots	R	RETURNING STAT LEADER	Cheyna Williams (14)Carson Pickett (13) Cheyna Williams (34) Cheyna Williams (76)
2014 Overall Record	Assists Points Shots	R	RETURNING STAT LEADER	Cheyna Williams (14)Carson Pickett (13) Cheyna Williams (34) Cheyna Williams (76)
2014 Overall Record	Assists Points Shots	R	RETURNING STAT LEADER	Cheyna Williams (14)Carson Pickett (13) Cheyna Williams (34) Cheyna Williams (76)
2014 Overall Record	Assists Points Shots Game-W	Vinning Goal	RETURNING STAT LEADER	Cheyna Williams (14)Carson Pickett (13) Cheyna Williams (34) Cheyna Williams (76) Cheyna Williams (5)
2014 Overall Record	Assists Points Shots Game-W	Vinning Goa	RETURNING STAT LEADER () () () () () () () () () () () () ()	Cheyna Williams (14)Carson Pickett (13) Cheyna Williams (34) Cheyna Williams (76) Cheyna Williams (5)
2014 Overall Record	Assists Points Shots Game-W Megan C Michaela	Vinning Goa	RETURNING STAT LEADER	Cheyna Williams (14)Carson Pickett (13) Cheyna Williams (34) Cheyna Williams (76) Cheyna Williams (5)
2014 Overall Record	Assists Points Shots Game-W Megan C Michaela Carson F	Vinning Goal	RETURNING STAT LEADER O Senior Senior Senior Senior	Cheyna Williams (14)Carson Pickett (13) Cheyna Williams (34) Cheyna Williams (76) Cheyna Williams (5)
2014 Overall Record	Assists Points Shots Game-W Megan C Michaela Carson F Isabella S	Vinning Goal	RETURNING STAT LEADER O Senior Senior Senior Senior Senior Senior Senior Senior Senior	Cheyna Williams (14)Carson Pickett (13) Cheyna Williams (34) Cheyna Williams (76) Cheyna Williams (5)
2014 Overall Record	Assists Points Shots Game-W Megan C Michaela Carson F Isabella S Cheyna	Vinning Goal Campbell a Hahn Pickett Schmid	ETURNING STAT LEADER CONTROL Senior	Cheyna Williams (14)Carson Pickett (13) Cheyna Williams (34) Cheyna Williams (76) Cheyna Williams (5)
2014 Overall Record	Assists Points Shots Game-W Megan C Michaela Carson F Isabella S Cheyna S Kirsten C	Vinning Goal Campbell A Hahn Pickett Schmid Williams	RETURNING STAT LEADER O O O O O O O O O O O O O	Cheyna Williams (14)Carson Pickett (13) Cheyna Williams (34) Cheyna Williams (76) Cheyna Williams (5)
2014 Overall Record 24-1-1 2014 Conference Record/Finish 9-0-1/T-1st 2014 ACC Tournament Champions Defeated Notre Dame 3-1 Defeated Virginia 1-0 2014 NCAA Tournament National Champions Defeated South Alabama 5-0 Defeated Northeastern 3-0 Defeated UCF 1-0 Defeated South Carolina 5-0 Defeated Stanford 2-0 Defeated Virginia 1-0 Letterwinners Returning/Lost 12/9 Starters Returning/Lost 8/3 All-Time School Record (Yrs) 304-132-34/.683 (20)	Assists Points Shots Game-W Megan C Michaela Carson F Isabella S Cheyna S Kirsten C Berglind	Vinning Goal Campbell A Hahn Pickett Schmid Williams Crowley	RETURNING STAT LEADER Company of the second state of the second s	Cheyna Williams (14)Carson Pickett (13) Cheyna Williams (34) Cheyna Williams (76) Cheyna Williams (5)
2014 Overall Record	Assists Points Shots Game-W Megan C Michaela Carson F Isabella S Cheyna C Kirsten C Berglind Cassie M	Zampbell	RETURNING STAT LEADER O O O O O O O O O O O O O	Cheyna Williams (14)Carson Pickett (13) Cheyna Williams (34) Cheyna Williams (76) Cheyna Williams (5)



2015 ROSTER

NUMERICAL ROSTER

No.	Name	Pos.	Ht.	Yr.	Hometown/Last School
1	Caroline Brockmeier	GK	5-10	R-FR	Tallahassee, Fla./Chiles HS
2	Haylie Grant	MF	5-6	SO	Brentwood, Calif./Heritage HS
3	Megan Connolly	MF	5-8	FR	Cork, Ireland/Christ King Girls Secondary School
4	Holly Fritz	MF	5-5	FR	
5	Elin Jensen	F/MF	5-7	FR	
6	Megan Campbell	D	5-8	SR	Louth, Ireland/Institute of Technology Carlow
7	Dallas Dorosy	MF	5-7	FR	Fort Lauderdale, Fla./St. Thomas Aquinas
8	Michaela Hahn	MF/F	5-4	SR	Titusville, Fla./Titusville HS
9	Ari Hudson	D/MF	5-4	SO	Portland, Ore./Jesuit HS
10	Berglind Thorvaldsdottir	F	5-9	R-JR	Vestmannaeyjar, Iceland/Menntaskólinn í Kópavogi
11	Isabella Schmid	MF/D	5-6	SR	Wangen, Germany/St. Ursula Schulen Freiburg
12	Kaycie Tillman	MF	5-6	FR	Rowlett, Texas/Bishop Lynch HS
14	Natalia Kuikka	D/MF	5-6	FR	Kemi, Finland/Kemin Lyseon Lukio
15	Olivia Bergau	D/MF	5-6	FR	Merritt Island, Fla./Merritt Island HS
16	Carson Pickett	MF/D	5-8	SR	Fleming Island, Fla./St. Johns Country Day School
18	Macayla Edwards	D/MF	5-7	FR	Palm Beach Gardens, Fla./William T. Dwyer HS
19	Cheyna Williams	F	5-9	SR	Hampton, Ga./Vanderbilt
22	Kirsten Crowley	D/MF	5-5	R-JR	Panama City Beach, Fla./J.R. Arnold HS
23	Emma Koivisto	D/MF	5-6	SO	Helsinki, Finland/Mäkelänrinne Sport HS
38	Cassie Miller	GK	5-11	R-SO	Cave Creek, Ariz./Cactus Shadows HS

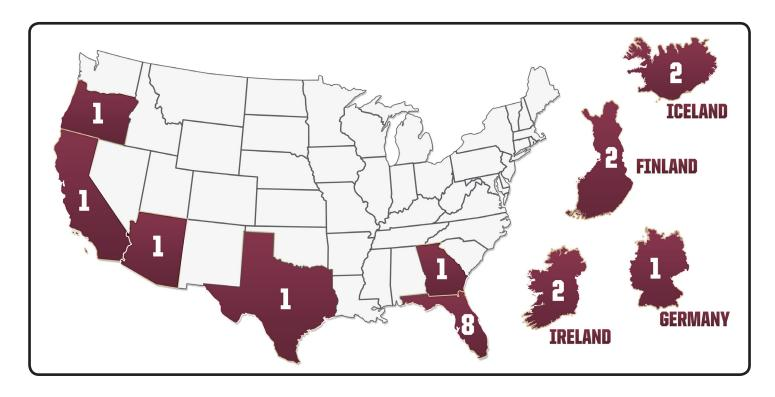
COACHING STAFF

Head Coach: Mark Krikorian (11th Season)	St. Anselm College (1983)
Assistant Coach: Mike Bristol (7th Season)	Western Illinois (1999)
Assistant Coach: Morinao Imaizumi (3rd Season)	. University of Tsukba (1983)
Volunteer Assistant Coach: Armand Dikranian (3rd Season)	Fairfield (2006)
Director of Operations: Nathan Minion (4th Season)	LSU (2010)

ALPHABETICAL ROSTER

No.	Name	Pos.	Ht.	Yr.	Hometown/Last School
15	Olivia Bergau	D/MF	5-6	FR	Merritt Island, Fla./Merritt Island HS
1	Caroline Brockmeier	GK	5-10	R-FR	Tallahassee, Fla./Chiles HS
6	Megan Campbell	D	5-8	SR	Louth, Ireland/Institute of Technology Carlow
3	Megan Connolly	MF	5-8	FR	Cork, Ireland/Christ King Girls Secondary School
22	Kirsten Crowley	D/MF	5-5	R-JR	Panama City Beach, Fla./J.R. Arnold HS
7	Dallas Dorosy	MF	5-7	FR	Fort Lauderdale, Fla./St. Thomas Aquinas
18	Macayla Edwards	D/MF	5-7	FR	Palm Beach Gardens, Fla./William T. Dwyer HS
4	Holly Fritz	MF	5-5	FR	Cape Coral, Fla/Mariner HS
2	Haylie Grant	MF	5-6	SO	Brentwood, Calif./Heritage HS
8	Michaela Hahn	MF/F	5-4	SR	Titusville, Fla./Titusville HS
9	Ari Hudson	D/MF	5-4	SO	Portland, Ore./Jesuit HS
5	Elin Jensen	F/MF	5-7	FR	Reykjavik, Iceland/Menntaskólinn í Reykjavík
23	Emma Koivisto	D/MF	5-6	SO	Helsinki, Finland/Mäkelänrinne Sport HS
14	Natalia Kuikka	D/MF	5-6	FR	Kemi, Finland/Kemin Lyseon Lukio
38	Cassie Miller	GK	5-11	R-SO	Cave Creek, Ariz./Cactus Shadows HS
16	Carson Pickett	MF/D	5-8	SR	Fleming Island, Fla./St. Johns Country Day School
11	Isabella Schmid	MF/D	5-6	SR	Wangen, Germany/St. Ursula Schulen Freiburg
10	Berglind Thorvaldsdottir	F	5-9	R-JR`	Vestmannaeyjar, Iceland/Menntaskólinn í Kópavogi
12	Kaycie Tillman	MF	5-6	FR	Rowlett, Texas/Bishop Lynch HS
19	Cheyna Williams	F	5-9	SR	Hampton, Ga./Vanderbilt

ROSTER BREAKDOWN



POSITION BREAKDOWN

Goalkeepers (2):	Brockmeier, Miller
` '	Bergau, Campbell, Crowley, n, Koivisto, Kuikka, Pickett, Schmid
	Bergau, Connolly, Crowley, Dorosy, at, Hahn, Hudson, Koivisto, Kuikka, Jensen, Pickett, Schmid, Tillman
Forwards (4):Hahi	n, Jensen, Thorvaldsdottir, Williams

EXPERIENCE BREAKDOWN

Seniors5 - Campbell, Hahn, Pickett, Schmid, Williams
Redshirt Juniors2 - Crowley, Thorvaldsdottir
Redshirt Sophomore1 - Miller
Sophomores3 - Grant, Hudson, Koivisto
Redshirt Freshman1 - Brockmeier
Freshmen8 - Bergau, Connolly, Dorosy, Edwards, Fritz, Kuikka, Jensen, Tillman

WHERE ARE THEY FROM

Florida (8):Bergai	u, Brockmeier, Crowley, Dorosy,
	Edwards, Fritz, Hahn, Pickett
Finland (2):	Koivisto, Kuikka
Iceland (2):	Jensen, Thorvaldsdottir
Ireland (2):	Campbell, Connolly
California (1):	Grant
Arizona (1):	Miller
Georgia (1):	Williams
Germany (1):	
Oregon (1):	Hudson
Texas (1):	Tillman

PRONUNCIATION GUIDE

Olivia Bergau	Burg-OW
Kirsten Crowley	KEAR-stin
Morinao Imaizumi	MORE-ee-now ee-MY-zoo-mee
Elin Jensen	Eh-leen Yensen
Emma Koivisto	COY-vis-toe
Mark Krikorian	kruh-CORE-ee-an
Natalia Kuikka	Qweek-uh
Isabella Schmid	Shmeed
Berglind Thorvaldsdottir	Burg-lind Thor-vals-daughter
Cheyna Williams	Shay-nuh



6 • MEGAN CAMPBELL

DEFENDER • 5-8 • SENIOR • LOUTH, IRELAND • INSTITUTE OF TECHNOLOGY CARLOW





2014 HIGHLIGHTS:

- * Played in 21 games and made 18 starts in her second season as a Seminole as Florida State won its first NCAA National Championship in program history.
- * Finished second on the team with 12 assists, ranking fourth all-time in a single season in FSU history. It also marked the first time that an FSU player registered double-digit assists in consecutive seasons (13 in 2013).
- * Her 12 assists also ranked No. 4 in the ACC on the season and were 14th-best in the NCAA in 2014.
- * Set a career high and tied an FSU record with three assists against South Alabama in the first round of the NCAA Tournament on Nov. 14.
- * Tallied six game-winning assists (Oklahoma State, Oklahoma, Syracuse, Virginia Tech, Duke and South Alabama)
- * The six game-winning assists rank No. 2 all-time in FSU history, trailing Jessica Price who recorded seven in 2012.
- * Five of her 12 assists came in ACC play, tied for second-most in an FSU single season, just behind her six ACC assists from the 2013 season.
- * Posted four assists in the six games of the 2014 NCAA Tournament, improving her career total to 10 to set an FSU record.
- * A member of the FSU backline that finished second in the country in goals-against average (0.34) and fourth in shutout percentage (0.73).
- * The Florida State defense ended the season with seven consecutive shutouts and had not allowed a goal in the final 630:03 of the year.
- * Scored two goals on the season in the 17th minute against Louisville and another in the 27th minute of the ACC Tournament semifinal against Notre Dame. Both goals were game-winning goals.
- * Assisted on both goals of a 2-0 win against Duke on October 31 sending a long ball down to Berglind Thorvaldsdottir in the 36th minute who found Marta Bakowska-Mathews on a cross to open the scoring. Then in the 85th minute, she slipped the ball to Dagny Brynjarsdottir behind the backline where her shot went off the keepers hands and into the net.

OVERALL	CAREER						
	MP/MS	SH	G	A	PTS	GWG	GWA
2013	25/25	11	1	13	15	0	4
2014	21/18	9	2	12	16	2	6
TOTAL	46/43	20	3	25	31	2	10
ACC GAM	ES ONLY						
	MP/MS	SH	G	A	PTS	GWG	GWA
2013	10/10	5	0	6	6	0	3
2014	9/9	3	1	5	7	1	3
TOTAL	10/10	5	0	6	6	0	6
NCAA TOURNAMENT							
	MP/MS	SH	G	A	PTS	GWG	GWA
2013	6/6	3	1	6	8	0	1
2014	6/6	2	0	4	4	0	1
TOTAL	12/12	5	1	10	12	0	2

2013 HIGHLIGHTS:

- * Made 25 starts in her first season at Florida State.
- * Led the team in assists with 13 the second highest single-season assist total in school history and tied for the most game-winning assists on the team with four.
- * Became just the seventh Seminole to register double-digit assists in a season and first since Jessica Price performed the feat with 10 in 2012.
- * Six of her 13 assists came against ACC foes during the regular season to establish the FSU single-season record for assists in ACC play surpassing the previous record of five set by Casey Short and Sarah Wagenfuhr in 2008.
- * Finished the season ranked nationally in assists (7th) and assists per game (27th 0.52)...ranked second in the ACC in assists and third in assists per game.
- * Led all players in the ACC in league games only in assists per game at 0.60...finished tied for second with six assists.
- * Ranked fifth on the team in minutes played (2,236) and was one of eight Seminoles to play over 2,000 minutes in 2013.
- * Part of the Seminole backline that finished the season ranked in the top 25 nationally in goals against average (11th .551) and shutout percentage (23rd 0.536).
- * Helped lead FSU to 15 shutouts including five during the postseason when combining both ACC Tournament (2 games) and NCAA Tournament (3 games) matches.
- * The Seminoles closed out the 2013 season allowing just 16 goals, the third fewest allowed in school history, while establishing the school record for goals against average at 0.55.
- * First career point came on the road at Florida assisting on Dagny Brynjarsdottir's second goal in a 3-0 victory over the Gators in Gainesville.
- * Posted game-winning assists at Duke and at Syracuse and at home against Notre Dame and Boston College in the NCAA Tournament.
- * The game-winning assist at Duke came off a free kick in the 87th minute to give Florida State its first-ever win in Durham in 10 all-time meetings.
- * Tallied assists in four straight matches finding goal scorers against Boston College, Syracuse, Pittsburgh and Maryland...her assist at Syracuse came in overtime in a 1-0 victory over the Orange.
- * First career multi-point game came in the first round of the NCAA Tournament establishing career-highs for points (4) and assists (2)...also found the back of the net off a free kick in the 21st minute against the Jaguars for her first collegiate goal.
- * Finished the NCAA Tournament second on the team with eight points on a goal and six assists...recorded assists in FSU's first five matches in leading the Seminoles to a berth in the national finals.
- * Her six assists tied for fourth all-time at Florida State for career assists in the NCAA Tournament.
- * First career multi-assist game came in the first round against South Alabama finding Kassey Kallman and Nora Kervroedan for a goal...became one of 11 Seminoles all-time to register multiple assists in an NCAA Tournament match.
- * Credited with the game-winning assist on a double passing combination from Marta Bakowska- Mathews that found Kassey Kallman for the eventual game-winner in the 35th minute of a 4-0 victory over Boston College in the quarterfinals of the NCAA Tournament.

Defender • 5-8 • Senior • Louth, Ireland • Institute of Technology Carlow

HONORS & AWARDS

- * ACC All-Tournament Team (2014)
- * NSCAA Southeast All-Region Second Team (2013).
- * All-ACC Second Team (2013).
- * TopDrawerSoccer Team of the Week (10/24/13).
- * ACC All-Academic Team (2013, 2014).
- * ACC Academic Honor Roll (2013-14).
- * Was part of a double assist on Jamia Fields' first goal against Virginia Tech in the College Cup semifinals - the goal came in the 57th minute to give the Seminoles a
- * Eight points in the NCAA Tournament tied for the third most nationally, while her six assists led all players.

IRISH NATIONAL TEAM:

- * Earned 24 caps playing with the Irish Full National Team (Republic of Ireland) and has scored one goal.
- * Participating in qualification for 2015 FIFA Women's World Cup in Canada with Full National Team.
- * Recorded over 35 underage caps with the U-17 and U-19 Irish National Teams scoring a combined five goals.
- * Earned a U-17 European silver medal with Ireland in 2010...scored the only goal of the game in the semifinal against Germany from 45 yards to advance Ireland to the World Cup.
- * Competed at the 2010 FIFA U-17 Women's World Cup leading the Republic of Ireland to the quarterfinals...scored a goal, the game-winner, against Ghana in group play to advance the Irish into the knockout stage.

CLUB:

- * Played with Raheny United for four seasons.
- * Captured the 2013 Women's National League title and FAI Cup with Raheny
- * Participated in two championship league tournaments with Saint Francis FC.

- * Daughter of Eamon and Suzanne Campbell...has three sisters Jaymee, Dawn and Jade...born on June 28, 1993.
- * Has a cousin who plays professionally with the West Ham United Football Club... granddad Eamonn Campbell is a famous musician from 'The Dubliners'.
- * Majoring in social science.

CAMPBELL'S CAREER-HIGHS			
Points	4 (South Alabama, 11/15/13)		
Goals	1 (Three Times)		
last: Notre Dame, 11/7/14			
Assists:	3 (South Alabama, 11/14/14)		
Shots	2 (Three Times)		
last: at Oklahoma State, 8/29/14			
SOG	1 (Ten Times)		
last: Virginia, 12/7/14			





8 • MICHAELA HAHN

MIDFIELDER/FORWARD • 5-4 • SENIOR • TITUSVILLE, FLORIDA • TITUSVILLE HS





2014 HIGHLIGHTS:

- * Played in all 26 games, making 24 starts at midfielder as the Seminoles won their first NCAA National Championship,
- * Recorded six assists on the season, including on the game-winning goal by Cheyna Williams in the semifinal of the College Cup against No. 3 Stanford on December 5...her six assists were tied for fourth on the team.
- * Started the play on a free kick and found Isabella Schmid who crossed the ball into the box for Kristin Grubka to finish in the 60th minute of the NCAA Tournament game against No. 21 UCF.
- * Assisted on Florida State's first goal at UConn, finding Carson Pickett before Berglind Thorvaldsdottir put in the back of the net to cut the UConn lead to 2-1. FSU went on to win the game by a score of 3-2.
- * Helped FSU take a 1-0 lead at No. 5 North Carolina as she passed to Marta Bakowska-Mathews who crossed it to Dagny Brynjarsdottir for a header goal in the 32nd minute.
- * Assisted on Florida State's lone second half goal in a 4-0 win at NC State, as Brynjarsdottir scored in the 63rd minute.
- * Found Nickolette Driesse who ripped a shot under the crossbar for the final goal in a 5-0 win against South Alabama in the opening round of the NCAA Tournament.
- * Recorded a season-high four shots in the season opener against Portland on August 22 and also against Stetson on September 14.
- * Finished fifth on the squad in minutes played with 1,931.

OVERALL	CAREER						
	MP/MS	SH	G	A	PTS	GWG	GWA
2012	24/2	22	1	0	2	0	0
2013	28/27	30	3	7	13	0	4
2014	26/24	35	0	6	6	0	2
TOTAL	78/53	87	4	13	21	0	6
ACC GAM	ES ONLY						
	MP/MS	SH	G	A	PTS	GWG	GWA
2012	10/2	5	0	0	0	0	0
2013	13/13	14	0	4	4	0	2
2014	10/8	11	0	2	2	0	0
TOTAL	33/23	30	0	6	6	0	2
NCAA TOU	IRNAMENT						
	MP/MS	SH	G	A	PTS	GWG	GWA
2012	5/0	6	0	0	0	0	0
2013	6/6	5	2	1	5	0	1
2014	6/6	9	0	3	3	0	2
TOTAL	17/12	20	2	4	8	0	3

2013 HIGHLIGHTS:

- * Appeared in all 28 games making 27 starts in helping lead the Seminoles to a third straight College Cup and a berth in the national title game.
- * Posted single-season career-highs in every offensive category including points (13), goals (3), assists (7), shots (30) and game-winning assists (4).
- * Finished fourth on the team in minutes played with 2,304...one of eight Seminoles to finish the season with over 2,000 minutes on the pitch.
- * Tied for the team lead with four game-winning assists...found the game-winning scorer against Florida, North Carolina, Maryland and Colorado the mark tied for the fourth most game-winning assists in one season in the FSU record books.
- * Ranked tied for third on the team in assists and sixth in points.
- * Set a career-high for points in a game with a goal and an assist in a 3-0 victory at Florida...goal came with just 49 seconds left in the first half as her left footed blast from 23 yards out found the upper right corner.
- * Later tied her career-high with her second three-point effort of the season on a goal and an assist in the third round of the NCAA Tournament against Colorado.
- * Notched her second goal of the postseason in the quarterfinals against Boston College scoring in the 60th minute to give the Seminoles a two-goal advantage.
- * Found Jamia Fields for the game-winning goal in the 83rd minute at home against North Carolina.
- * Set up the first of two goals scored by Marta Bakowska-Mathews against Notre Dame in the regular season finale to preserve FSU's school record home unbeaten streak...the first goal came in the 88th minute to force overtime and was part of a double assist combo from Carson Pickett.
- * Registered four points all on assists against league foes in the regular season tied for the fourth most assists in a single-season against ACC teams in school history.
- * Assisted on the second goal of a 2-0 victory over Duke in the first round of the ACC Tournament.
- * Finished the NCAA Tournament with five points on two goals and an assist... fired all three shots on goal with one finding the back of the net against Colorado.
- * Recorded a season-high four shots in a 1-1 tie at home against Oklahoma State.



MIDFIELDER/FORWARD • 5-4 • SENIOR • TITUSVILLE, FLORIDA • TITUSVILLE HS

HONORS & AWARDS

- * NSCAA Third Team Scholar All-South Region (2014)
- * FSU Dean's List (Spring 2013, Spring 2014)
- * ACC Academic Honor Roll (2012-13, 2013-14, 2014-15)

2012 HIGHLIGHTS:

- * Appeared in all 24 games in her first season at Florida State...one of just two freshmen (Carson Pickett) to see playing time in every game.
- * Earned her first career start at Maryland and played a season-high 86 minutes in a 1-0 victory for FSU...second career start also came on the road at Miami.
- * Recorded at least 30 minutes on the pitch in 12 games including a stretch of five
- * First collegiate goal came against the College of Charleston finding the back of the net in the 84th minute of a 4-0 victory...goal was also the first two points of her career.
- * Tallied a career-high five shots in 73 minutes of action against Jackson State... recorded two shots on goal twice in wins over the Lady Tigers and Texas Tech.
- * Registered double-digit playing minutes in all five NCAA Tournament games... finished postseason play with six shots including three against Mississippi Valley State.
- * Both shots in the second round match-up against Texas Tech were on frame.

HIGH SCHOOL:

- * Two-time Florida Today All-Space Coast first team honoree (2009-10 & 2010-11)...named to All-Cape Coast conference team as a freshman.
- * Scored her 100th career goal at Titusville during her junior year (2010-11).
- * Graduated with a weighted GPA of 3.72.

ODP/CLUB:

- * Member of the Florida state ODP team 2007-09.
- * Participated in regional ODP camp in 2008 & 2009.
- * Played for the Space Coast United club team...member of the U-19 elite Florida State Cup championship team.

- * Daughter of Jim and Debbie Hahn.
- * Arrived on campus in January 2012 enrolling at FSU for spring semester.
- * Majoring in sport management.

HAHN'S CAREER-HIGHS				
Points	3 (Twice)			
last: Colorado, 11/23/13				
Goals	1 (Four Times)			
last: Boston College, 11/29/13				
Assists	1 (Thirteen Times)			
last: Stanford, 12/5/14				
Shots	5 (Jackson State, 9/21/12)			
SOG	3 (Twice)			
last: Stetson, 9/14/14				





16 • CARSON PICKETT

DEFENDER/MIDFIELDER • 5-8 • SENIOR • FLEMING ISLAND, FLORIDA • ST. JOHNS COUNTRY DAY SCHOOL





2014 HIGHLIGHTS:

- * Played in all 26 games, with 25 starts, as she helped the Seminoles to the College Cup for the fourth-straight season and their first NCAA National Championship.
- * Posted over 1,700 minutes for the second-straight year, playing every minute of four consecutive games Florida, St. John's, Stetson and UConn. She tallied at least one assist in each of those games.
- * Led the team with 13 assists, which is tied for the second-most in a single season in FSU history. The 13 assists finished third in the ACC and No. 10 in the NCAA in 2014.
- * Registered two assists in a game for the second time in her career on August 24 against Minnesota. Found Marta Bakowska-Mathews for the game-winner in the 48th minute and helped Dagny Brynjarsdottir close out the scoring in FSU's 4-1 victory over the Gophers.
- * Lofted a corner kick that was headed home by Brynjarsdottir in the 31st minute against St. John's on September 8.
- * Set a career high and tied the FSU record with three assists at UConn on September 18. She aided on all three goals as the Seminoles overcame a 2-0 deficit on the road to defeat the Huskies, 3-2. Pickett joined six other Noles who have tallied three assists in a game.
- * Assisted on the first FSU goal of the second half against Louisville, finding Cheyna Williams on a cross as the Noles took down the Cardinals 6-0.
- * Credited with an assist on Brynjarsdottir's goal in the ACC semifinal game against No. 10 Notre Dame on November 7.
- * Scored her first goal of the season in against No. 4 Virginia in the ACC Championship Game on November 9. Her header in the 17th minute was the game-winner in the 1-0 victory as the Noles earned their third conference title.
- * Registered her sixth career goal, and third against South Alabama, in the 63rd minute of the Seminoles' 5-0 victory over the Jaguars in the opening round of the NCAA Tournament.
- * Earned two second-half assists against No. 18 South Carolina on November 28 to send Florida State to the College Cup for the eighth time in program history.

2013 HIGHLIGHTS:

- * Appeared in 28 matches making 22 starts in guiding Florida State to a third straight College Cup and a spot in the national finals.
- * Tallied over 1,700 minutes on the pitch during her sophomore campaign...played every minute in back-to-back wins over NC State and Miami.
- * Finished the season ranked seventh on the team in points with 12 on four goals and four assists including one game-winning goal and one game-winning assist.
- * First career multi-assist game came against the Hurricanes finding Anna McClung in the first half and Marta Bakowska-Mathews in the second half of a 4-0 victory.
- * Registered her first career multi-goal game in 2013 scoring twice in the opening round match of the NCAA Tournament against South Alabama one of four Seminoles to score two goals in a match during the postseason.
- * First goal against the Jaguars came in the ninth minute of play good for her first career game-winning goal.
- * Posted eight points against league foes during the regular season on two goals and four assists good for the fourth most points on the team.
- * Four assists during the ACC regular season tied for the fourth most assists in a single-season against ACC teams in school history.
- * Helped Florida State erase a two-goal second half deficit against Boston College during the regular season scoring the first goal in the 56th minute of a 4-3 Seminole victory over the Eagles.
- * Assisted on the game-winning goal scored by Dagny Brynjarsdottir in the 87th minute that broke a 1-1 tie against Virginia Tech in Blacksburg.
- * Set up the first of two goals scored by Marta Bakowska-Mathews against Notre Dame in the regular season finale to preserve FSU's school record home unbeaten

OVERALL	CAREER						
	MP/MS	SH	G	A	PTS	GWG	GWA
2012	24/1	28	2	5	9	0	1
2013	28/22	37	4	4	12	1	1
2014	26/25	35	2	13	17	1	2
TOTAL	78/48	100	8	22	38	2	4
ACC GAM	IES ONLY						
	MP/MS	SH	G	A	PTS	GWG	GWA
2012	10/0	11	1	3	5	0	1
2013	13/8	19	2	4	8	0	1
2014	10/10	13	0	2	2	0	0
TOTAL	33/18	43	3	9	15	0	2
NCAA TO	URNAMENT						
	MP/MS	SH	G	A	PTS	GWG	GWA
2012	5/0	6	0	2	2	0	0
2013	6/6	12	2	0	4	1	0
2014	6/6	4	1	2	4	0	0
TOTAL	17/12	22	3	4	10	1	0



Defender/Midfielder • 5-8 • Senior • Fleming Island, Florida • St. Johns Country Day School

HONORS & AWARDS

- * ACC All-Tournament Team (2014)
- * All-ACC Academic Team (2014)
- * ACC All-Freshmen Team (2012)
- * FSU Dean's List (Spring 2014)
- * ACC Academic Honor Roll (2013-14, 2014-15)

streak ... the first goal came in the 88th minute to force overtime and was part of a double assist combo from Michaela Hahn.

- * Finished the season with 37 shots including 15 on goal...recorded three shots in each of FSU's first four NCAA Tournament matches.
- * Posted a season-high three shots in a match six times while recording a careerhigh three shots on goal against South Alabama in the NCAA Tournament First Round match.

2012 HIGHLIGHTS:

- * Appeared in all 24 games in her first season at Florida State...one of just two freshmen (Michaela Hahn) to see playing time in every game.
- * First career start came on the road at Arkansas in a 1-0 victory...started at left outside back and played the entire 90 minutes.
- * Tallied double-digit minutes in all 24 games including 20 matches with at least 30 minutes on the pitch...finished the season playing over 1,000 minutes.
- * Led all Seminole freshmen and ranked seventh on the team with nine points on two goals and five assists...registered 28 shots with 10 shots on goal.
- * Recorded a career-high four shots three times at Minnesota in the season opener, Jackson State and Virginia Tech.
- * First career point came against No. 2 Duke assisting on the game-winning goal scored by Jamia Fields in the 24th minute of a 1-0 victory.
- * Scored her first collegiate goal against Jackson State and added her second goal of the season in a win over Clemson.
- * Posted a career-high three points in a home victory over Clemson on a goal and an assist for her first career multi-point performance.
- * Five of her nine points came against ACC opponents as she finished with a goal and three assists - the third coming off a corner kick at Boston College.
- * Appeared in all five NCAA Tournament games and recorded two assists in 184 minutes...first postseason assist came against Mississippi Valley State and her second in the third round against Texas A&M...played 32 minutes against Penn State in the semifinals of the 2012 College Cup.

HIGH SCHOOL:

- * Seven year varsity letterwinner in soccer at St. Johns Country Day School (2006-12).
- * School's all-time assists leader with 152, ranks second in goals (150) & points (452).
- * Member of St. Johns 2A state championship team in 2007 and 2009 and 1A state championship team in 2012...2A state semifinalists in 2006, 2008 and 2010...2A regional finalists in 2011.
- * Named 2012 Gatorade State Player of the Year...added 2012 Dairy Farmers 1A State Player of the Year and Dairy Farmers "Miss Florida" Soccer Player of the Year...named 2A Player of the Year in 2009.
- * Earned All-State recognition in 2012 and was honored as a high school All-American by the NSCAA in 2009.

PICKETT'S CAREER-HIGHS				
Points				
Goals	2 (South Alabama, 11/15/13)			
Assists	3 (At UConn, 9/18/14)			
Shots	6 (at Oklahoma State, 8/29/14)			
SOG	4 (at Oklahoma State, 8/29/14)			


U.S. NATIONAL TEAM:

* 2010 U-17 National Team pool member

ODP/CLUB:

- * Region III ODP member (2009, 2010 & 2011)
- * Participated in the Region III Denmark/Sweden trip in 2009 and Region III Costa
- * Played at the ODP Thanksgiving Interregional in 2009 & 2010.
- * Participated in ODP Interregional camp in 2011 and 2010 Portugal/Spain ODP trip.
- * Member of the Creeks Clash Club team.

- * Daughter of Mike and Treasure Pickett
- * Dad played soccer in college at Northeast Louisiana and USC-Spartanburg; mom played basketball at Centenary and Northeast Louisiana.
- * Majoring in sport management.





11 • ISABELLA SCHMID

MIDFIELDER/DEFENDER • 5-6 • SENIOR • WANGEN, GERMANY • ST. URSULA SCHULEN FREIBURG





2014 HIGHLIGHTS:

- * Played in all 26 games with 22 starts as a junior, started the final nine games of the season.
- * Named to the 2014 College Cup All-Tournament Team as the midfielder helped Florida State shutout both No. 3 Stanford and No. 4 Virginia on its way to winning its first NCAA National Championship.
- * Totaled 10 points on the season with two goals and six assists.
- * Scored an unassisted goal in the 72nd minute against Stetson just 24 seconds after a goal by Cheyna Williams as the Noles defeated the Hatters, 7-0, on Sept 14.
- * Opened the scoring against Miami with a goal off a free kick in the 66th minute. FSU finished with a 3-0 victory in Coral Gables, Fla.
- * Assisted on Kristin Grubka's goal in the 67th minute of FSU's 4-1 victory over Minnesota on August 24.
- * Found Marta Bakowska-Mathews in the box with a nice pass and she scored the final FSU goal in the Noles' 2-0 victory over Syracuse on October 9.
- * Tallied an assist in three consecutive NCAA Tournament games...found Dagny Brynjarsdottir for the final goal of a 3-0 win over Northeastern, crossed a ball into the box for Kristin Grubka in a 1-0 win over UCF and aided on a Jamia Fields goal against South Carolina that helped send Florida State to its fourth straight College Cup.
- * Played a season-high 100 minutes in the 1-1 tie at No. 5 North Carolina on October 23.

OVEDALI	OADEED						
UVERALI	L CAREER						
	MP/MS	SH	G	A	PTS	GWG	GWA
2012	19/19	25	1	1	3	1	1
2013	18/15	14	2	2	6	2	0
2014	26/22	32	2	6	10	1	1
TOTAL	63/56	71	5	9	19	4	2
ACC GAN	IES ONLY						
	MP/MS	SH	G	A	PTS	GWG	GWA
2012	9/9	11	0	1	1	0	1
2013	7/5	8	0	1	1	0	0
2014	10/7	13	1	1	3	1	0
TOTAL	26/21	32	1	3	5	1	1
NCAA TO	URNAMENT						
	MP/MS	SH	G	A	PTS	GWG	GWA
2012	3/3	3	1	0	2	1	0
2013	6/6	3	1	1	3	1	0
2014	6/6	7	0	3	3	0	1
TOTAL	15/15	13	2	4	8	2	1

2013 HIGHLIGHTS:

- * Appeared in 18 matches making 15 starts for the Seminoles during her sophomore campaign...closed out the season with 13 consecutive starts.
- * Tallied over 1,000 minutes on the pitch recording double-digit minutes in all 18 matches.
- * Finished the season posting career-highs for points, goals, assists and game-winning goals...tallied six points on two goals and two assists while both goals resulted in game-winners.
- * First point of the season came on an assist in the first goal of a 2-1 victory over Maryland...part of a double assist that resulted in a goal by Berglind Thorvaldsdottir in the seventh minute of play.
- * Successfully converted a penalty kick against Duke in the first round of the ACC Tournament...the goal broke a scoreless tie in the 52nd minute for the eventual game-winner.
- * Started all three games of the ACC Tournament and played every minute in the semifinals against North Carolina and in the championship game against Virginia Tech.
- * Notched her second game-winning goal of the season in the second round of the NCAA Tournament finding the back of the net in the 41st minute for the second goal of the game in a 3-1 victory over Ole Miss.
- * Assisted on a goal by Dagny Brynjars dottir in the NCAA Tournament third round game against Colorado.
- * Started in all six of FSU's postseason games in leading the Seminoles to a spot in the national finals for the second time in school history.
- * Registered a career-high four shots in 37 minutes of action against Boston College during the regular season...six of her 14 shots on the year came against the Eagles.

2012 HIGHLIGHTS:

- * Led all Seminole freshmen with 19 starts while tallying over 1,500 minutes on the pitch
- * First career start came in the season opener at Minnesota as she played all 90 minutes...registered 11 starts in which she played every minute.
- * Assisted on the eventual game-winner scored by Ines Jaurena in a 7-0 victory over Clemson...assist was her first collegiate point.
- * First career goal came in the third round of the NCAA Tournament against Texas A&M scoring the first goal of the game in the 17th minute of a 4-0 shutout...score also stood as her first career game-winning goal.
- * Finished the season with 25 shots including seven SOG...recorded a career-high three shots twice in wins over Florida and at Arkansas.
- * Tallied at least one shot in her first eight games.
- * Played and started in three of FSU's five NCAA Tournament games...tallied a goal and three shots over the three games...played every minute of every game against Notre Dame and in the College Cup semifinals against Penn State.



ISABELLA SCH

Midfielder/Defender • 5-6 • Senior • Wangen, Germany • St. Ursula Schulen Freiburg

HONORS & AWARDS

- * All-ACC Third Team (2014)
- * College Cup All-Tournament Team (2014)
- * NSCAA Third Team Scholar All-South Region (2014)
- * All-ACC Academic Team (2014)
- * ACC All-Tournament Team (2013)
- * ACC All-Freshmen Team (2012)
- * Soccer America All-Freshmen First Team (2012)
- * FSU Dean's List (Spring 2013, Fall 2013, Spring 2014)
- * ACC Academic Honor Roll (2012-13, 2013-14, 2014-15)

GERMAN NATIONAL TEAM:

- * Member of the U-15, U-16, U-17, U-19 and U-20 teams.
- * Participated on the U-17 European Championship team that finished third.
- * Played in all four games of the 2010 FIFA U-17 World Cup in Trinidad and Tobago that advanced to the quarterfinals...scored the game-winning goal against Korea Republic in pool play competition.
- * Appeared in five games with four starts for the German U-19 squad that won the European Championship in 2011...scored three goals, all against Norway, with the first coming in the opening game...added two more in the finals including the game-winner in the 50th minute of action.
- * Called into training camp with the U-20 team in May, June and July of 2012 in preparation for the FIFA World Cup in Japan.

- * Played with SV Karsee (1997-2005), TSV Tettnang (2005-2009) and SC Freiburg
- * Named best scorer in the Verbandsliga (TSV Tettnang) in 2009.

- * Daughter of Sylvia and Erwin Schmid.
- * Earning a master's degree in Social Work.

SCHMID'S CAREER-HIGHS				
Points	2 (Five Times)			
last: at Miami, 10/4/14				
Goals	1 (Five Times)			
last: at Miami, 10/4/14				
Assists	1 (Nine Times)			
last: South Carolina, 11/28/14				
Shots	5 (Oklahoma State, 8/29/14)			
SOG	3 (at Pittsburgh, 10/18/14)			





19 · CHEYNA WILLIAMS

Forward • 5-9 • Senior • Hampton, Georgia • Vanderbilt University





2014 HIGHLIGHTS:

- * Played in all 26 games and made 24 starts in her first season at Florida State in helping the Seminoles win their first NCAA National Championship in program history.
- * Named the 2014 College Cup Most Outstanding Player on Offense with two goals in the national semifinal game against No. 3 Stanford and an assist in the national championship game against No. 4 Virginia.
- * Tallied 14 goals on the season, good for second-most of the team and tied for fourth in the ACC. Her 14 goals also ranked No. 29 in the NCAA on the season.
- * Posted two goals in a game three times in 2014 vs. Louisville in the regular season, vs. No. 18 South Carolina in the NCAA quarterfinals and vs. No. 3 Stanford.
- * Scored her first goal of the season against Minnesota on August 24, putting away a ball in the 34th minute on an assist from Kristin Grubka.
- * Earned her first multi-point game of the season against Stetson on September 14, posting an assist on a goal by Marta Bakowska-Mathews in the seventh minute and adding a goal of her own in the 72nd minute.
- * Scored an unassisted goal against Boston College on September 21 after the Eagles goalkeeper mishit a clear attempt and Williams intercepted the ball and put it in the back of the net
- * Registered two quick goals in the 46th and 48th minutes to solidify Florida State's lead over Louisville on September 25 as the Noles went on to win 6-0.
- * Assisted on Dagny Brynjarsdottir's goal in the ninth minute of FSU's 1-0 win over No. 3 Virginia on September 28.
- * Had a goal and an assist at Pitt on October 18 as the Seminoles took a 3-0 road win over the Panthers.
- * Posted the quickest goal of the season against NC State, knocking in the game's first goal at 1:50 from 30 yards out on an assist from Hikaru Murakami.
- * Tallied an assist in each game of the ACC Championships finding Jamia Fields in the 84th minute of the semifinal against No. 10 Notre Dame on November 7 and aiding in the game-winner by Carson Pickett in the title game against No. 4 Virginia on November 9.

- * Scored six goals in the NCAA Tournament one each against South Alabama and Northeastern, along with two goals each against No. 18 South Carolina and No. 3 Stanford.
- * Tied for the most on the team and in the conference with five game-winning goals on the season St. John's, NC State, Northeastern and Stanford.

VANDERBILT (2012-2013):

- * Named First Team All-SEC as a sophomore.
- * Made 35 appearances in two seasons with the Commodores making 33 starts.
- * Tallied 55 points in two years at Vanderbilt on 22 goals and 11 assists led the Commodores in scoring in back-to-back seasons.
- * Five career multi-goal games while recording over 2,500 minutes on the pitch.
- * Finished the 2013 season tied for second on the single-season scoring list and fifth on the single-season points list.
- * Earned 2012-2013 SEC First-Year Academic Honor Roll Recognition.
- * Named to the NSCAA All-South Region third team and recognized on the SEC All-Freshman Team in 2012.

OVERALL	CAREER						
	MP/MS	SH	G	A	PTS	GWG	GWA
2014	26/24	76	14	6	34	5	4
TOTAL	26/24	76	14	6	34	5	4
ACC GAM	ES ONLY						
	MP/MS	SH	G	A	PTS	GWG	GWA
2014	10/10	37	5	2	12	2	1
TOTAL	10/10	37	5	2	12	2	1
NCAA TOL	JRNAMENT						
	MP/MS	SH	G	A	PTS	GWG	GWA
2014	6/6	12	6	1	13	2	1
TOTAL	6/6	12	6	1	13	2	1



FORWARD • 5-9 • SENIOR • HAMPTON, GEORGIA • VANDERBILT UNIVERSITY

HONORS & AWARDS

- * Soccer America First Team MVP (2014)
- * NSCAA All-American Third Team (2014)
- * NSCAA Southeast All-Region First Team (2014)
- * All-ACC Academic Team (2014)
- * ACC All-Tournament Team (2014)
- * TopDrawerSoccer.com Best XI Third Team (2014)
- * College Cup All-Tournament Team (2014)
- * College Cup Most Outstanding Player on Offense (2014)
- * ACC Academic Honor Roll (2014-15)
- * All-SEC First Team (2013)
- * SEC First-Year Academic Honor Roll (2012-2013)
- * SEC All-Freshman Team (2012-2013).
- * NSCAA South All-Region Third Team (2012-2013)

HIGH SCHOOL:


- * Four-year starter for Coach Rory Welsh at Lovejoy High School.
- * Finished her high school career with 141 goals including 103 in her first three years.
- * Garnered first-team All-Region accolades all four years and was named the squad's Offensive Player of the Year from 2009-2012.
- * A three-sport athlete at Lovejoy participating in soccer, basketball and track
- * Member of National Honor Society.

ODP/CLUB:

- * Played for Coach Iggy Moleka at United Football Academy
- * State Cup champions in 2011.
- * Leading scorer of the Region III Premier League in leading United FA to back-toback championships in 2009 and 2010.
- * Involved with the ODP for six years, earning a spot on Region III team beginning in 2009.
- * International experience with Region III squad includes games in Portugal, Spain, Costa Rica and Brazil.
- * Named a four-star prospect by TopDrawerSoccer.com, ranked as 15th-best player in the South Atlantic Region.

- * Daughter of Corinia and Wendell Williams.
- * Has two brothers and two sisters.
- * Majoring in editing, writing and media with a minor in communications.

WILLIAMS' CAREER-HIGHS				
Points	4 (Three Times)			
last: Stanford, 12/05/14				
Goals	2 (Three Times)			
last: Stanford, 12/05/14				
Assists:	1 (Six times)			
last: Virginia, 12/07/14				
Shots	6 (Twice)			
last: Pitt, 10/18/14				
SOG	4 (Stetson, 9/14/14)			





22 • KIRSTEN CROWLEY

DEFENDER/MIDFIELDER • 5-5 • R-JUNIOR • PANAMA CITY, FLORIDA • J.R. ARNOLD HS





2014 HIGHLIGHTS:

- * Started all 26 games, playing every single minute on the defensive backline as the Seminoles earned their first NCAA National Championship in program history.
- * An anchor on a defense that led the ACC and finished second in the NCAA with a 0.34 goals-against average.
- * Florida State surrendered only nine goals on the season, setting a program record.
- * The Seminoles did not allow a goal in all six games of the 2014 NCAA Tournament, becoming just the second team to win a national championship (2003 North Carolina) by posting six shutouts in the NCAA postseason.
- * The Noles recorded a program-record 19 shutouts on the season, including the final seven games of the season.
- * Helped Florida State to a 9-0-1 record in conference play, its first undefeated conference season in program history, as the Noles allowed just two goals in ten conference games a 2-1 victory over No. 9 Virginia Tech and a 1-1 tie at No. 5 UNC.
- * Had the first multi-point game of her career on November 21 as she scored a goal and posted her first career assist against Northeastern in the second round of the NCAA Tournament.
- * She assisted on Cheyna Williams' goal in the first half against the Huskies, and added a goal of her own in the 54th minute as the Noles earned a 3-0 win.

2013 HIGHLIGHTS:

- * Appeared in 26 matches making 19 starts, all in the backline, in her first collegiate season at Florida State.
- * Recorded 2,052 minutes on the pitch the eighth most minutes played on the team in 2013...one of eight Noles to finish with over 2,000 minutes on the pitch.
- * Made her collegiate debut in the season opener against Oregon State playing 50 minutes...earned her first collegiate start in the second game of the season at home against Auburn.
- *Part of the Seminole backline that finished the season ranked in the top 25 nationally in goals against average (11th .551) and shutout percentage (23rd 0.536).
- * Helped lead FSU to 15 shutouts including five during the postseason when combining both ACC Tournament (2 games) and NCAA Tournament (3 games) matches.
- * The Seminoles closed out the 2013 season allowing just 16 goals, the third fewest allowed in school history, while establishing the school record for goals against average at 0.55.
- * Finished the season with five shots as four went on goal for a team-best .800 shots on goal percentage.

OVERALL	CAREER						1
	MP/MS	SH	G	A	PTS	GWG	GWA
2013	26/19	5	1	0	2	1	0
2014	26/26	11	1	1	3	0	1
TOTAL	52/45	16	2	1	5	1	1
ACC GAM	ES ONLY						
	MP/MS	SH	G	A	PTS	GWG	GWA
2013	13/13	1	0	0	0	0	0
2014	10/10	2	0	0	0	0	0
TOTAL	23/23	2	0	0	0	0	0
NCAA TOU	JRNAMENT						
	MP/MS	SH	G	A	PTS	GWG	GWA
2013	6/0	2	0	0	0	0	0
2014	6/6	4	1	1	3	0	1
TOTAL	12/6	6	1	1	3	0	1

HONORS & AWARDS

- * ACC Academic Honor Roll (2012-13, 2013-14, 2014-15)
- * Weekly Honors: ACC Player of the Week (9/3/13); Sunshine Soccer News

Player of the Week (9/3/13); TopDrawerSoccer Team of the Week (9/3/13)

- * Registered her first career goal against UCF scoring the game-winner in overtime to defeat the Knights 1-0...one of four golden goals scored by the Noles in 2013.
- * Garnered ACC Player of the Week honors for her game-winning heroics against UCF and for helping the Seminoles post back-to-back shutouts against two intrastate rivals (UF and UCF).
- * Played in all six NCAA Tournament games as the Seminoles advanced to the national finals for the second time in school history.

2012 HIGHLIGHTS:

* Redshirted the 2012 season.

HIGH SCHOOL:

- * Led J.R. Arnold to the state playoffs in her final three years including a berth in the Regional Semifinals as a sophomore (2009-10) and a junior (2010-11).
- * Tallied 116 career goals...named team MVP as a sophomore and junior, earned Best Offensive Player accolades as a freshman.
- * Named All-State as a senior and All-County all four years.
- * Served as team captain as a senior.
- * Also competed in track and field for two years running a leg on the 4x400 relay team that set a school record.
- * Four-year member of the National Honor Society earning the Academic Achievement Award for accumulating a GPA of 3.5 or higher for three years...two-year member of the Anchor Club.

CLUB/ODP:

- * Member of the Florida ODP state team 94
- * Played club soccer with Bay United Soccer Club and Creeks Clash Soccer Club.
- * Served several years as captain, named MVP and earned the Sportsmanship Award with Bay United.

- * Daughter of Steve and Kathy Crowley
- * Father Steve holds the school record in track as a member of the 4x100 relay team at Rochester Institute of Technology.
- * Majoring in business-marketing.

CROWLEY'S CAREER-HIGHS				
Points	3 (Northeastern, 11/21/14)			
Goals	1 (Twice)			
last: Northeastern, 11/21/14				
Assists	1 (Northeastern, 11/21/14)			
Shots	2 (Twice)			
last: Northeastern, 11/21/14				
SOG	1 (Seven Times)			
last: Northeastern, 11/21/14				

HONORS & AWARDS

* All-ACC Third Team (2014)



2014 NATIONAL CHAMPIONS ~ 8 COLLEGE CUPS (2003, '05, '06, '07, '11, '12, '13, 14)

Forward • 5-9 • R-Junior • Vestmannaeyjar, Iceland • Menntaskólinn í Kópavogi





2014 HIGHLIGHTS:

- * Saw action in 24 games as a redshirt sophomore, including two starts against Minnesota and Oklahoma.
- * Finished third on the team, sixth in the ACC and 51st in the NCAA with 12 goals.
- * Added four assists and ended with 28 points, good for 8th-best in the conference.
- * Earned her first All-ACC honor, placing on the Third Team with Isabella Schmid.
- * Scored the game-winning goal in the season-opener against Portland on August 22. She narrowly beat the whistle at the end of the first half, putting home a ball from 30 yards out in the 45th minute.
- * Tallied two additional game-winning goals against Syracuse and South Carolina * Recorded a season-high four points on a trip of two-goal games against Stetson
- (Sept. 14), at UConn (Sept. 18) and at Miami (Oct. 4)...she now has five multi-goal games in her career.
- Over half of her shots on goal found the back of the net, scoring on 12 of her 23 shots on goal (.522).
- * Registered a goal and an assist against Louisville both in the second half in the Noles' 6-0 win over the Cardinals on Sept. 25.
- * Ranked second on the team with 13 points (five goals and three assists) in confer-
- * Played a season-high 56 minutes in FSU's 4-0 win over NC State on October 26, tallying an assist on Dagny Brynjarsdottir's goal in the 38th minute as the Seminoles took a 3-0 lead into the half.
- * Posted three points on a goal and an assist against South Carolina to send Florida State to its fourth consecutive College Cup and eighth overall in program history.

- * Started 26 matches in her first full season at Florida State.
- * Finished fourth on the team with 17 points, third in goals scored with seven and second in shots with 51.
- * Recorded over 1,800 minutes on the pitch during her redshirt freshman season.
- * Posted a career day in just her second collegiate match notching five points on two goals and an assist in a 4-1 victory over Auburn...marked her first career points goal and assist - against the Tigers.
- Became the first Seminole in 2013 to register a multi-goal game scoring the first and third goals against Auburn...finished the season with two multi-goal games.
- * Tallied two game-winning assists on the year with the first coming in overtime against UCF and the second in the first round of the NCAA Tournament against

OVERALL	CAREER						
	MP/MS	SH	G	A	PTS	GWG	GWA
2013	26/26	51	7	3	17	1	2
2014	24/2	44	12	4	28	3	1
TOTAL	50/28	95	19	7	45	4	3
ACC GAMI	ES ONLY						
	MP/MS	SH	G	A	PTS	GWG	GWA
2013	11/11	21	5	0	10	1	0
2014	8/0	15	5	3	13	1	1
TOTAL	19/11	36	10	3	23	2	1
NCAA TOU	RNAMENT						
	MP/MS	SH	G	A	PTS	GWG	GWA
2013	6/6	13	0	1	1	0	1
2014	6/0	8	2	1	5	1	0
TOTAL	12/6	21	2	2	6	1	1

* Scored the equalizer at Duke answering a Blue Devil goal just 48 seconds later in the first half with a blast from 20 yards out that found the upper left corner for the goal... the Seminoles would go on to win 2-1 for

their first victory in Durham in 10 all-time tries.

* First career game-winning goal came against Miami finding the back of the net in the 16th minute of a 4-0 victory over the Hurricanes...scored her second goal of the game less than 10 minutes later for her second career multi-goal performance.

* Also scored goals in league play against Boston College and Maryland.

- * Finished the ACC regular season with five goals in 11 matches...tied for 11th in both goals scored and goals per game (0.45) in conference games only...one of three Noles to reach double-digit points against league foes during the regular season.
- * Started all six of FSU's matches in the NCAA Tournament and played all 97 minutes in the national finals against UCLA...finished the postseason with one point on an assist in the opening round against South Alabama.
- * Recorded a career-high five shots in a win over NC State...fired at least one shot in five of FSU's six postseason games.

2012 HIGHLIGHTS:

* Redshirted the 2012 season.

ICELAND NATIONAL TEAM:

- * Earned seven caps as a member of the Full National Team.
- * Played with the Full National team at the 2010 and 2011 Algarve Cup.
- * Member of the U-17 and U-19 teams.
- * Holds the record for the most goals scored at the U-19 level tallied 17 goals in
- * Appeared in 13 games with the U-17 team and scored 11 goals.

- * Played for IBV and formerly Breidablik.
- * Earned the Most Promising Player in Breidablik in 2010.
- * Awarded the Golden Boot in Breidablik in 2010 and in IBV in 2011.
- * Scored 14 goals in the Pepsi League in 2011 the third most goals tallied in the Icelandic league that year.

- * Daughter of Thorvaldur Heidarsson and Solveig Anna Gunnarsdottir.
- * Majoring in social science.

THORVALDSDOTTIR'S CAREER-HIGHS					
Points	5 (Auburn, 8/25/13)				
Goals	2 (Five Times)				
last: Miami, 10/04/14					
Assists:	1 (Seven Times)				
last: South Carolina, 11/28/14					
Shots	6 (Louisville, 9/25/14)				
SOG	3 (Twice)				
last: South Alabama, 11/15/13					

38 • CASSIE MILLER

GOALKEEPER • 5-11 • R-SOPHOMORE • CAVE CREEK, ARIZONA • CACTUS SHADOWS HS





2014 HIGHLIGHTS:

- * Played every minute of the season in goal for the Seminoles as Florida State posted a 24-1-1 record and earned its first NCAA National Championship in program history.
- * Directed an FSU defense that led the ACC and finished second in the NCAA with a 0.34 goals-against average. The 0.34 goals against average is an FSU record.
- * Surrendered only nine goals on the season, easily setting a program record. The previous season low was 15 in 2008 and 2012.
- * Helped Florida State to a 9-0-1 record in conference play, its first undefeated conference season in program history, as the Noles allowed just two goals in ten conference games a 2-1 victory over No. 9 Virginia Tech and a 1-1 tie at No. 5 UNC
- * The Seminoles did not allow a goal in all six games of the 2014 NCAA Tournament, becoming just the second team to win a national championship (2003 North Carolina) by posting six shutouts in the NCAA postseason.
- * Recorded an NCAA-record 19 shutouts on the season, including the final seven games of the season.
- * Posted two shutout streaks of over 500 minutes ending the season on a 630:03 streak, with the last goal allowed coming against Notre Dame in the ACC semifinal on November 7 and registering a 589:00 streak over the span of seven games from September 18 to October 12.
- * Set an FSU overall and freshman record with 24 wins in goal.
- * FSU's defense limited opponents to only 147 shots on the entire season, with 55 shots on goal.
- * There were six games in which the opponent recorded two or less shots for the entire game Stetson (2), Syracuse (2), South Alabama (2), St. John's (1), Louisville (1) and Pitt (0).
- * Allowed only five goals in 10 games against ranked opponents on the season.
- * Recorded six shutouts against ranked teams, including each of the final five ranked opponents.

2013 HIGHLIGHTS:

* Redshirted the 2013 season.

HIGH SCHOOL:

- * Two-time NSCAA Youth All-American (2011 & 2012).
- * Earned Arizona Division II First Team honors in 2011-12.
- * 2011-12 AIA Division II Section 1: All-Section First Team & Section Player of the Year.
- * Member of the All-Arizona Girls Soccer Team (2012-13).
- * Named to the 2010 ECNL PDA All-Event Team...member of the 2011 ECNL International Tour Team...honored on the 2012 ECNL New Jersey All-Event Team

OVERALL (CAREER						
	MP/MS	MIN	SV	GA	GAA	SO	W-L-T
2014	26/26	2375:24	44	9	0.34	19	24 1 1
TOTAL	26/26	2375:24	44	9	0.34	19	24 1 1
ACC GAME	S ONLY						
	MP/MS	MIN	SV	GA	GAA	SO	W-L-T
2014	10/10	920	14	2	0.20	8	9 0 1
TOTAL	10/10	920	14	2	0.20	8	901
NCAA TOU	RNAMEN	T					
	MP/MS	MIN	SV	GA	GAA	SO	W-L-T
2014	6/6	540	10	0	0	6	600
TOTAL	6/6	540	10	0	0	6	600

HONORS & AWARDS

- * Soccer America All-Freshman Second Team (2014)
- * TopDrawerSoccer.com Best XI Third Team (2014)
- * College Cup All-Tournament Team (2014)
- * NSCAA Southeast All-Region Third Team (2014)
- * All-ACC Second Team (2014)

and 2012 ECNL Phoenix All-Event Team.

* Named to the ECNL/id2 National camps in 2011, 2012, 2013.

U.S. NATIONAL TEAM:

- * 2010 U-15 National Team, 2010, 2011, 2012 U-17 National Team & 2013 U-20 National Team pool member.
- * Member of the U-15 (2010), U-17 (201, 2011 & 2012) and U-20 (2013) camps.
- * Participated in the 2010 Nordic Cup and 2012 La Manga, Spain U-19 Tournament both with the U-17 U.S. Women's National Team.
- * Member of the U-17 WNT that captured the gold medal at the 2012 CONCACAF Qualifier...also participated at the 2012 U-17 World Cup.

ODP/CLUB:

- * 2007 NSA EuroTour Dana Cup (Norway) & Gothia Cup Finalist (Sweden).
- * 2008 Arizona ODP Donasti Cup Finalist (Spain).
- * Member of the 2008, 2009, 2010 & 2012 Region IV ODP.
- * Five-time state champs with the Sereno Soccer Club (2006-10)...served as captain from 2006-12.
- * Played three seasons with Gilbert Soccer Club, one season with Tempe Pros Soccer Club and a half a season with SC del Sol.
- * Coached younger keepers at Arizona Soccer Academy-Renegades.

- * Daughter of Kim Von Dran...has one brother Andrew...born on April 28, 1995.
- * Mother played collegiate basketball and was a member of the equestrian team at Oklahoma State ...was the national No. 1 BMX racer in 11-12 girls division as a 10-year old.
- * Brother attended Embry-Riddle Aeronautical University as a freshman and is now majoring in the professional flight program at Arizona State.
- * 2009 & 2010 NFL Punt, Pass & Kick Champion (14/15 girls division).
- * Has aspirations of playing professional soccer and competing in the Olympics.
- * Has NSCAA level 1 goalkeeper diploma.
- * Majoring in psychology.

MILLER'S CAREER-HIGHS				
Minutes	110:00 (at North Carolina, 10/23/14)			
Saves	5 (at UConn, 9/18/14)			
Fewest Goals Allowed:				
last: vs. Virginia, 12/7/14				
Goals Allowed	2 (Twice)			
last: at UConn, 9/18/14				
Shutout Streak	630:03 (still active - 11/7/14 to Present)			

MIDFIELDER • 5-6 • SOPHOMORE • BRENTWOOD, FLORIDA • HERITAGE HS





2014 HIGHLIGHTS:

- * Appeared in eight games during the 2014 season.
- * Played in three ACC games vs. Louisville, at Pitt and at NC State.
- * Competed in two games of the NCAA Tournment home matches against South Alabama on November 14 and South Carolina and November 28.
- * Registered her first career assist against Louisville on September 25, aiding on a goal in the 89th minute by Ari Hudson.
- * Played a season-high 27 minutes versus Stetson on September 14.
- * Averaged nearly 11 minutes per game on the season.

HIGH SCHOOL:

- * Three-year letterwinner on the varsity soccer team at Heritage HS.
- * Served as team captain in each of those three seasons.
- * Garnered Best Defensive Player accolades as a sophomore and was awarded the Lady Patriot award - presented to the best all-around player on the team.
- * Received first team All-League honors all three years, while earning BVAL League MVP and first team all-East Bay accolades as a junior and senior.
- * Earned the Patriot Honor Roll (4.0 GPA or higher) all four years.

ODP/CLUB:

- * Played club soccer for EDYSL Hurricanes (2002-04), Livermore Crew (2004-08) and Mustang Fury (2008-14).
- * Participated in the ODP Nike Friendship Idaho (2008-09).
- * State Cup champions and regional finalists in 2010 with the Mustang Fury.
- * ECNL top 16 finish in 2011 and then back-to-back elite 8 finishes in 2012 and 2013.
- * Served as team captain on the Mustang Fury 2013-14.

- * Daughter of Lisa Grant.
- * Majoring in exercise science.

OVERALL	CAREER						1
	MP/MS	SH	G	A	PTS	GWG	GWA
2014	8/0	0	0	1	1	0	0
TOTAL	8/0	0	0	1	1	0	0
ACC GAM	ES ONLY						
	MP/MS	SH	G	A	PTS	GWG	GWA
2014	3/0	0	0	1	1	0	0
TOTAL	3/0	0	0	1	1	0	0
NCAA TOL	JRNAMENT						
	MP/MS	SH	G	A	PTS	GWG	GWA
2014	2/0	0	0	0	0	0	0
TOTAL	2/0	0	0	0	0	0	0

GRANT'S CAREER-HIGHS					
Points	1 (Louisville, 9/25/14)				
Goals	0				
Assists:	1 (Louisville, 9/25/14)				
Shots	0				
SOG	0				



9 • ARI HUDSON

DEFENDER/MIDFIELDER • 5-4 • SOPHOMORE • PORTLAND, OREGON • JESUIT HS





2014 HIGHLIGHTS:

- * Appeared in 10 games as a freshman midfielder.
- * Tallied three points on the season with one goal and one assist.
- * Assisted on the final goal of the Seminoles' 7-0 victory against Stetson, as Berglind Thorvaldsdottir knocked in a header off a cross in the 80th minute.
- * Scored the first goal of her career on September 25 against Louisville, striking home a shot from 16 yards into the upper corner in the 89th minute of FSU's win over the Cardinals.
- * Played 10 minutes in the season-opening game against Portland, registering a shot on goal.
- * Recorded a season-high 27 minutes played against Stetson on September 14.
- * Saw action in two NCAA Tournament games home matches against South Alabama and South Carolina.
- * Averaged 13 minutes of playing time per game and totaled three shots on the season.

HIGH SCHOOL:

- * Four-year letterwinner on the varsity soccer team at Jesuit HS.
- * Guided Jesuit to the 6A state title as a freshman.
- * Named an NSCAA High School All-American in 2013.
- * Garnered Oregon All-State first team (2013), All-Metro Soccer first team (2013) and second team (2012) accolades.
- * Four-year member of the National Honor Society at Jesuit.
- * Earned the Metro League All-Star Academic Award in 2012 & 2013.

ODP/CLUB:

- * Participated with FC Portland Soccer Academy, Oregon ODP and Crossfire Premier Soccer teams
- * Region IV pool player (2009-2013).
- * Member of the Region IV ODP team (2009-2012) and played in the Region IV ODP championship in 2009.
- * Member of the Oregon OPD team (2009, 2011 and 2012).
- * ODP Thanksgiving Interregional Tournament invitee (2010-2013).
- * Named ODP State of Oregon Player of the Year in 2012.
- * Garnered All-Tournament second team honors at the 2010 US Youth Region IV ODP Championship.
- * Participated at the Region IV Youth ODP Championship in Phoenix and ODP National Development camp in Las Vegas in 2011 and the 2010 Region IV Costa Rica Tournament.
- * Champions of the ODF Nike Friendship Cup in 2009.

U.S. NATIONAL TEAM:

 * Participated at the U.S. U-15 National Team training camp in Portland, Oregon in 2009.

- * Daughter of George Hudson and Arsinoe Speliotopoulos.
- * Full name is Arianna Hudson.
- * Majoring in exercise science.

OVERALL	CAREER						
	MP/MS	SH	G	A	PTS	GWG	GWA
2014	10/0	3	1	1	3	0	0
TOTAL	10/0	3	1	1	3	0	0
ACC GAMI	ES ONLY						
	MP/MS	SH	G	A	PTS	GWG	GWA
2014	3/0	1/0	1	0	2	0	0
TOTAL	3/0	1/0	1	0	2	0	0
NCAA TOU	RNAMENT						
	MP/MS	SH	G	A	PTS	GWG	GWA
2014	2/0	0	0	0	0	0	0
TOTAL	2/0	0	0	0	0	0	0

HUDSON'S CAREER-HIGHS					
2 (Louisville, 9/25/14)					
1 (Louisville, 9/25/14)					
1 (Stetson, 9/14/14)					
1 (Three Times)					
1 (Twice)					



DEFENDER/MIDFIELDER • 5-6 • SOPHOMORE • HELSINKI, FINLAND • MÄKELÄNRINNE SPORT HS





2014 HIGHLIGHTS:

- * Appeared in 23 games as a freshman, making 23 starts on the backline, as the Seminoles earned their first NCAA National Championship in program history.
- * Aided an FSU defense that led the ACC and finished second in the NCAA with a 0.34 goals-against average.
- * Florida State surrendered only nine goals on the season, setting a program record.
- * The Seminoles did not allow a goal in all six games of the 2014 NCAA Tournament, becoming just the second team to win a national championship (2003 North Carolina) by posting six shutouts in the NCAA postseason.
- * The Noles recorded a program-record 19 shutouts on the season, including the final seven games of the season.
- * Helped Florida State to a 9-0-1 record in conference play, its first undefeated conference season in program history, as the Noles allowed just two goals in ten conference games - a 2-1 victory over No. 9 Virginia Tech and a 1-1 tie at No. 5 North Carolina.
- * Tallied 10 points on the season two goals and six assists in her first year of collegiate soccer.
- * Scored her first career goal on a golden goal in the 106th minute at Oklahoma State on August 29. She one-timed a shot off a long throw from Megan Campbell to give the Noles a 2-1 victory over the Cowgirls.
- * Registered the first assist of her career against Louisville on September 25, sending in a corner kick to Campbell who put it away to give the Noles a 1-0 lead in the 17th minute. FSU went on to defeat the Cardinals, 6-0.
- * Posted her second goal of the season at NC State on October 26, scoring the second goal of the game off a long throw and pass from Campbell and Kristin Grubka.
- * Set a career high and tied an FSU record with three assists in a game against South Alabama on November 14. She aided in the first three goals of the second half - one each by Cheyna Williams, Carson Pickett and Berglind Thorvaldsdottir - becoming the sixth person to record three assists in a game in FSU history.

OVERALL	CAREER						
	MP/MS	SH	G	A	PTS	GWG	GWA
2014	23/23	15	2	6	10	1	2
TOTAL	23/23	15	2	6	10	1	2
ACC GAME	ACC GAMES ONLY						
	MP/MS	SH	G	A	PTS	GWG	GWA
2014	10/10	5	1	1	3	0	1
TOTAL	10/10	5	1	1	3	0	1
NCAA TOU	RNAMENT						
	MP/MS	SH	G	A	PTS	GWG	GWA
2014	6/6	5	0	5	5	0	1
TOTAL	6/6	5	0	5	5	0	1

HONORS & AWARDS

- * Soccer America All-Freshman Second Team (2014)
- * All ACC Academic Team (2014)
- * TopDrawerSoccer.com Freshman Best XI First Team (2014)
- * ACC All-Freshman Team (2014)
- * ACC Academic Honor Roll (2014-15)
- * Assisted on Williams' second-half goal in FSU's 5-0 victory over No. 18 South Carolina on November 28.
- * Helped give FSU an early 1-0 lead in the College Cup semifinal against No. 3 Stanford, assisting on a goal by Williams in the 16th minute.

FINNISH NATIONAL TEAM:

- * Earned nine caps as a member of the Full National Team including four during the qualifying stages for the 2015 Women's World Cup.
- * Played all 90 minutes during the qualifying rounds for the World Cup in wins over Austria and Kazakhstan.
- * Named to Finland's roster for the 2014 U-20 World Cup in Canada (August 5-24).
- * Member of the Finnish U-16, U-17, U-18, U-19 and U-20 teams.
- * Participated on the U-19 European Championship team that finished third in 2013.

CLUB:

- * Played for SAPA (2000-06), HJK (2006-12) and FC Honka (2012-2014).
- * Claimed Women's Finnish Cup with HJK in 2010 & FC Honka in 2014 and 2015.

- * Daughter of Jukka Koivisto and Marja Soini
- * Majoring in business.

KOIVISTO'S CAREER-HIGHS					
Goals	1 (Twice)				
last: at NC State, 10/26/14					
Assists:	3 (South Alabama, 11/14/14)				
Shots	2 (Twice)				
last: Virginia Tech, 10/12/14					
SOG	1 (Six Times)				
last: Virginia, 11/9/14					



1 • CAROLINE BROCKMEIER

GOALKEEPER • 5-10 • R-FRESHMAN • TALLAHASSEE, FLORIDA • CHILES HS





2014 HIGHLIGHTS:

* Redshirted the 2014 season.

HIGH SCHOOL:

- * Named Defensive MVP at Chiles in 2010 & 2011.
- * Garnered All-Big Bend first team honors in 2010 & 2011.
- * Ranked No. 26 nationally by TopDrawerSoccer.com coming out of high school and the No. 3 goalkeeper.
- * Member of National Honor Society, Key Club and PALS Club.
- * Earned High Honor Roll honors all four years at Chile HS.

ODP/CLUB:

- * Played club soccer for Eclipse Select.
- * Member of the FL ODP (2009-12) and Region III ODP (2009-11) teams.
- * Participated in the Id2 Camp in 2010.
- * Illinois State Cup Champions in 2011.
- * Region II Champion in 2011.
- * Runner-up National Champion in 2011 and 2014 with Eclipse Select.
- * Part of the Region III ODP squad that went to Costa Rica in 2010.

U.S. NATIONAL TEAM:

- * Went to U.S. U-20 National Camp and National Goalkeeper Camp in 2015.
- * Participated in the U.S. U-14 National Camp in 2010.
- * U.S. U-15 National Team Camp in 2011.

- * Daughter of Cathy and Lantry Brockmeier.
- * Dad played baseball at Appalachian State, cousin played baseball at UF.
- * Majoring in exercise science.
- * Arrived on campus in January 2014 enrolling at FSU for spring semester.



Defender/Midfielder • 5-6 • Freshman • Merritt Island, Florida • Merritt Island HS



HIGH SCHOOL:

- * Three-year captain at Merritt Island High School and two-time MVP
- * Named an All-American Strength and Conditioning Athlete of the Year in 2012-13
- * 2014 NSCAA High School Girls Soccer All-
- * Member of the 2014 FHSAA Girls All-State Soccer Team
- * Participated in the 2015 Girls High School All-Star Classic
- * Earned 2014 All-America Second Team honors from TopDrawerSoccer.com

ODP/CLUB:

- * Captain on the U-18 Brevard Soccer Alliance
- * Participated in the Florida ODP in 2011, 2013 and 2014
- * Invited to the Region III ODP Thanksgiving Interregional in 2013 and 2014
- * Invited to the Region III International Trip in 2013 and 2014
- * Named to the Regional All-Star Team in 2014

PERSONAL:

- * Daughter of Frank and Diane Bergau
- * Named to the Dean's List each semester and already earned an Associate's degree as part of the school's collegiate program
- * A member of the National Honor Society and Phi Theta Kappa and has completed over 180 hours of community service
- * Majoring in Exercise Science

MEGAN CONNOLLY

MIDFIELDER • 5-8 • FRESHMAN • CORK, IRELAND • CHRIST KING GIRLS SECONDARY SCHOOL



HIGH SCHOOL:

- * Won the Senior All-Ireland Championship in 2010 and 2012
- * Nominated for High School Student of the Year in 2015
- * Also played Gaelic Football

IRELAND NATIONAL TEAM:

- * Competed in the Istria Cup in Croatia with the senior national team
- * Scored six goals in 17 caps for the U-19 team with two MVP awards
- * Played in the European semifinal in 2014 for the U-19 squad, winning U-19 International Player of the Year honors
- * 18 caps with the U-17 Team with 16 goals, named MVP in five games

PERSONAL:

- * Daughter of Michael and Freda Connolly
- * Majoring in Sport Management

DALLAS DOROSY

MIDFIELDER • 5-7 • FRESHMAN • FORT LAUDERDALE, FLORIDA • St. THOMAS AQUINAS HS



HIGH SCHOOL:

- * Played four years at St. Thomas Aquinas High
- * Earned a spot on the All-Broward County Team her sophomore, junior and senior sea-
- * 2014 Broward County Player of the Year
- * 2015 FHSAA 5A Player of the Year
- * Three-time FHSAA State Champions 2012, 2014 and 2015

- * Named to the Honor Roll all four years of high school
- * Earned 2014 All-America Second Team honors from TopDrawerSoccer.com

ODP/CLUB:

- * Played for the Sunrise Sting
- * Two-time winner of the Region 3 Championship
- * Three-time state champion

- * Daughter of Ted and Larissa Dorosy
- * Majoring in Political Science
- * Aspires to become a lawyer

18 • MACAYALA EDWARDS

DEFENDER/MIDFIELDER • 5-7 • FRESHMAN • PALM BEACH GARDENS, FLORIDA • WILLIAM T. DWYER HS



ODP/CLUB:

- * Played club for the Sunrise Sting
- * Co-Captain for FC Florida 95G Premier (2010-2014)
- * Represented the state of Florida at the Region III camp in Alabama (2010-11)
- * Member of Southeast Region III ODP Championship team in 2011
- * Played in the ODP National Championship in Frisco, Texas (2012)
- * ODP Thanksgiving Interregional Tournament invitee (2012)

- * Selected to ODP All-Star Team in 2012 based on outstanding performance (only 11 out of 300 national players selected to participate)
- * Member of the Sunrise U-18 squad that captured the Region III Premier League Championship (2014)

U.S. NATIONAL TEAM:

- * Participated in U18 National Team Training Camp at the Olympic Training Center in Chula Vista, Ca. in 2012 & 2013
- * Member of the U-18 Nation Team player pool (2013)

PERSONAL:

- * Daughter of Brig and Heidi Edwards
- * Attended William T. Dwyer High School...was a member of the academic honor roll (2011-2015)
- * Majoring in exercise science

4 · HOLLY FRITZ

MIDFIELDER • 5-5 • Freshman • Cape Coral, Florida • Mariner HS



HIGH SCHOOL:

- * Played four seasons at Mariner High School
- * Earned All-County and All-State honors as freshman, sophomore and junior
- * Named Team MVP all three years
- * Set the county and school records for most goals scored in a season (66) and in a career (185)
- * Tallied the school record for the most hat tricks (13), fastest goal scored in a game (5 seconds), and most goals in postseason play (10) and tied the school record for assists in one game with four

- * Also played tennis at Mariner HS
- * Member of the National Honor Society...achieved the highest GPA all four years...recipient of the Superintendents award all four years
- * Graduated as Valedictorian with a GPA of 5.41

ODP/CLUB:

- * Played club for the Sunrise Sting, earning State Cup Championships in 2013 and 2015
- * Region III Premier League East Champion in 2013 with Sunrise
- * Region III Premier League Champion in 2014 with Sunrise
- * Member of ODP Regional team (2010-2013) and state team (2009-2013)
- * Two-time national champion with Florida ODP (2011 & 2012)

- * Daughter of Michael and Beth Fritz
- * Sister Megan also plays Division I soccer for Wagner College
- * Majoring in exercise science

DEFENDER/MIDFIELDER • 5-6 • FRESHMAN • KEMI, FINLAND • KEMIN LYSEON LUKIO



ODP/CLUB:

- * Played for the Merilappi United since 2012
- * Scored 24 goals with 45 appearances for the

FINLAND NATIONAL TEAM:

- * Competed for the Finnish U-16, U-17, U-18, U-19 and U-20 teams
- * Named the best player of the Women's Division 7 in 2012

- * Earned second place in the B-Girls Finnish Championship tournament in 2012
- * Participated in the 2013 UEFA Women's Championship, playing in all three matches of the Group Stage
- * Played in the U-20 Women's World Cup in 2014

PERSONAL:

- * Daughter of Heli Kuikka and Hannu Suhonen
- * Majoring in Criminology

Forward/Midfielder • 5-7 • Freshman • Reykjavík, Iceland • Menntaskólinn í Reykjavík



ODP/CLUB:

- * Played for Valur from 2010-2015
- * Scored in her first game at 15 years old
- * Won the Icelandic Women's Cup in 2011
- * In 2012, became the youngest player ever to earn the Golden Boot for scoring the most goals in the league. Elin was named to the 2012 Icelandic Top League Team of the Year.
- * Scored second-most goals in the league in 2013 and earned Valur's Golden Boot award
- * Named the Most Promising player at Valur and won her second-straight Golden Boot

ICELAND NATIONAL TEAM:

- * Played two games on the U23 team, scoring two goals in two games
- * Part of the final group at UEFA Women's EURO 2012 with the Full National Team. She totaled 31 games and 11 goals as part of the U-19 team.
- * Scored 17 goals in 14 games on the U-17 team

PERSONAL:

- * Daughter of Markús Einar Jensen and Magdalena Kjartansdóttir
- * Also played handball and basketball
- * Earned academic accolades in Math, English, Danish and Natural Science
- * Majoring in Industrial Engineering

MIDFIELDER • 5-6 • FRESHMAN • ROWLETT, TEXAS • BISHOP LYNCH HS



HIGH SCHOOL:

- * Four-time All-State selection in both soccer and basketball
- * Named Newcomer of the Year as a freshman
- * Earned Most Valuable Player honors her se-
- * Named to the Honor Roll during her sophomore, junior and senior years
- Member of the Student Council, Tech Club and Multicultural Club

ODP/CLUB

- * Member of the Sting Soccer Club
- * Two-time National Champions 2012 USAYAS and 2014 ECNL

U.S. NATIONAL TEAM

- * Played on the U-17 National Team
- * Called into camp with the U-20 National Team

- * Daughter of Andrew and Yolanda Tillman
- * Majoring in Environmental Science and Policy



MARK KRIKORIAN

HEAD COACH • 11th SEASON AT FSU • St. Anselm College (1983)



FSU Record (10 Years): 193-42-18 (.798) Collegiate Record (21 Years): 361-91-24 (.783) Career Record (24 Years): 388-110-43 (.756)

Florida State head coach Mark Krikorian took over the Seminole women's soccer program in 2005 and has proven to the nation that FSU soccer will be a national title contender on an annual basis. Through his first 10 seasons in Tallahassee, Krikorian has led FSU to a National Championship in 2014, seven College Cup appearances, three appearances in the national title game (2007, 2013 and 2014), three ACC regular season titles (2009, 2012 and 2014) and three league championships (2011, 2013 and 2014).

To further prove the model of consistency that Krikorian continues to provide, Florida State is the only school in the country that has finished each season ranked in the top 10 of the final NSCAA poll over the last 10 years. In fact, the Seminoles have been ranked in the top 25 of the NSCAA poll for 132 straight weeks – a streak spanning back to September 6, 2005. That streak hit an all-time high in 2012 when Florida State took over the top spot in the NSCAA top 25 poll on August 28. The Seminoles would maintain that No. 1 ranking for a school record eight consecutive weeks posting a record of 7-1-0 against ranked opponents during that run including three wins over teams ranked in the top 10. FSU's climb to the top spot marked a first for the Seminoles in the NSCAA poll and a first since 2006 when Soccer America had the Noles at No. 1 for four consecutive weeks. The Seminoles regained the No. 1 spot in the polls following their 1-0 victory over Virginia to secure the 2014 National Championship.

Krikorian has registered at least 16 wins in all ten seasons at Florida State while finishing no lower than second place a total of nine times in the Atlantic Coast Conference, the nation's premier soccer conference. Krikorian led the Seminoles to a share of the ACC regular season title and the No. 1 seed in the ACC Tournament for the first time in school history in 2009. Two years later he guided the Seminoles to their first ACC Championship as Florida State defeated Wake Forest 3-1 in penalty kicks. The Seminoles reigned supreme in the ACC once again in 2012 winning the outright regular season title with an 8-2-0 record. In 2013, FSU went on to capture its second league championship with a 1-0 victory over Virginia Tech becoming just the third school in ACC history to win multiple league titles. In 2014, Florida State earned both the ACC regular season and tournament championships for the first time in school history, allowing just three total goals against league opponents in 13 total games.

In 2014, the Seminoles earned their first national championship in an impressive season that saw Florida State control its opponents all season long. FSU posted 19 shutouts over 26 games, allowing only nine goals on the season. Florida State closed out the season with seven shutouts and became just the second team in history to win a national championship without allowing a goal in all six games of the NCAA Tournament (North Carolina, 2003).

The 2013 season marked the 13th straight year Krikorian led a team to the NCAA Women's Soccer Tournament and the 9th time he guided a Division I squad into the quarterfinals. He took Hartford to the NCAA Tournament from 1997-2000 including trips to the quarterfinals and two appearances in the round of 16. He has guided FSU to a berth in the quarterfinals in all 10 seasons, good for the longest active streak in the nation. Krikorian has a lifetime winning percentage of .771 (45-13-1) in the NCAA Division I Women's Soccer Tournament, while he has captured two Division II National Championships with Franklin Pierce. Krikorian's national championship in 2014 makes him the second head coach to win a title at two different NCAA divisions and the only one to do it at two different schools.

HON	ORS & AWARDS
* 2005, 2009, 2012, 2014	ACC Coach of the Year
* 2014	NSCAA National Coach of the Year
* 2012, 2014	. NSCAA Southeast Region Coach of the Year
* 2005, 2014	Soccer America National Coach of the Year
* 2005	Soccer Buzz National Coach of the Year
* 2005	NSCAA South Region Coach of the Year
* 2002	
* 1997	NSCAA Northeast Coach of the Year
* 1995	NSCAA D-II National Coach of the Year
* 1995	Northeast Region Coach of the Year
* 1995	NECC Coach of the Year
	NECC Coach of the Year
* 1993	NSCAA D-II New England Coach of the Year
* 1992	NSCAA D-II National Coach of the Year
* 1992	Northeast Region Coach of the Year
* 1990	NSCAA D-II New England Coach of the Year

Since Krikorian's arrival in 2005, Florida State has produced 24 All-ACC first team selections, 24 NSCAA All-Americans, 14 Soccer America Freshman All-Americans, 12 players that have earned NSCAA Scholar All-America honors or Capital One/CoSIDA Academic All-America accolades, 12 MAC Hermann Trophy Semifinalists and five Honda Award finalists.

During Florida State's run to the national championship game in 2007, three athletes were honored at the national level for their outstanding season. Mami Yamaguchi became the most decorated soccer player to come out of Tallahassee claiming the MAC Hermann Trophy, presented to the top female player in NCAA Division I soccer. After rewriting the Seminole single-season record books and finishing the season as the national leader in points (66), Yamaguchi added NSCAA Player of the Year and ACC Offensive Player of the Year to her list of accolades while becoming FSU's first consensus first team All-American. Amanda DaCosta and Sanna Talonen were named National Freshman of the Year by Soccer Buzz and Soccer America, respectively, the first recipients of such an award in the history of the program.

Four student-athletes received All-America accolades from the NSCAA in 2008 for the first time in school history. Tiffany McCarty became the first Seminole to earn ACC Freshman of the Year honors, while a school record seven student-athletes earned All-ACC recognition including three first team All-ACC honorees which tied a school mark.

In 2011, the Seminoles completed a series of firsts en route to their first ACC Championship in school history. As the sixth-seed in the tournament, Florida State became the lowest seeded team to win the league title as FSU defeated Wake Forest 3-1 in penalty kicks. FSU added to its series of firsts in the quarterfinals by going on the road and handing North Carolina its first-ever loss in the ACC Tournament and then defeating Virginia (semifinals) for the first time in school history.

The Seminoles have flourished both offensively and defensively under Krikorian's guidance. In 2005, Florida State finished with a +43 goal differential, 11 points better than the previous school record, en route to establishing single-season records for goals (65) and points (188). Those records were shattered two years later as the 2007 squad became the highest scoring team in school history. The Seminoles tallied 233 points on 81 goals and 71 assists, good for a +55 goal differential. FSU went on to set school records for points per game (8.63), goals per game (3.00), assists per game (2.63) and shots on goal (202). The offensive production also made ACC history marking the first time that a school other than North Carolina led the league in every major offensive category. In 2009, scoring was once again at a premium as the Seminoles reached the 200-point plateau for just the second time in school history finishing the season with 204 points on 67 goals and 70 assists. Florida State led the ACC in points, goals, goals per game (2.68) and assists per game (2.80) that year, while ranking eighth nationally in scoring offense. To show just how potent the Seminole offense has been under Krikorian, the five highest scoring seasons at Florida State have all come under his watch and eight of the top 10.

Defensively, Krikorian's teams have been just as good registering sub-1.00 goals against average in nine of his first 10 years. Since 2005, the Seminole defense has posted a 0.78 GAA yielding just over 20 goals a season. Goals have certainly been



HEAD COACH • 11th Season at FSU • St. Anselm College (1983)

hard to come by for opponents since Krikorian's arrival as the Seminoles have posted a shutout in over half of the total games he has coached - 137 shutouts in 253 games (54.1%). In 2014, FSU set the school record for the fewest goals allowed (9) and the lowest goals against average in a season (0.34), while setting a school record for shutouts with 19. The Seminoles allowed just two goals to ACC opponents in the regular season and recorded two separate streaks of over 500 minutes without surrendering a goal. With 19 shutouts in 2014, FSU extended the school's streak of reaching double-digit shutouts to 10 consecutive years. In the postseason, Florida State has posted 27 shutouts since 2005 including a school-record six shutouts in

His first year on the job was nothing short of magnificent leading the Seminoles to their first 20-win season and second College Cup in 2005. In his second year at the helm, the Seminoles continued their dominance reaching the College Cup for the third time in the program's 12th year. The 2008 season was no different as he directed the Seminoles to an 8-1-1 record in the ACC, their highest winning percentage (.850) in league play in school history. In 2012, the Seminoles tied the school record for victories (20) while winning their first outright regular season ACC title with an 8-2-0 record. A year later Krikorian led the Seminoles to a school record 23 victories, including 10 wins in a 13-game ACC schedule, and to just two losses all season, the fewest recorded in school history. The 2014 season saw Krikorian decrease that loss category to one, as the Seminoles earned their first national championship and first undefeated season in conference play (9-0-1).

In all 10 seasons at FSU, Krikorian has earned at least three NCAA Tournament wins and reached the tournament quarterfinals, a feat that had only occurred once in program history. It should not be surprising when examining Krikorian's past. He won two National Championships following undefeated seasons at Franklin Pierce. He then built Hartford into a national power before coming to FSU. Krikorian has never posted a winning percentage below .700 at any of his collegiate head coaching positions. With that kind of success it is easy to see why he is one of the most successful coaches of all-time. Krikorian currently ranks 18th on the all-time list for winningest coaches across all divisions and has the second winningest percentage among active head coaches in Division I.

After what Krikorian has done at Florida State, it would be hard not to argue that he is one of the best coaches in Division I. In 2012, he led FSU to its best start in school history as the Seminoles won its first 14 matches outscoring the opposition 31-3. The 14-game win streak was five better than the previous win streak set in 2005 and one better than the 13-game unbeaten streak orchestrated by the 2008 squad. The 10 longest win streaks in school history have all come under Krikorian's guidance.

Ten seasons ago, Krikorian became just the second coach in ACC history to lead his team to seven consecutive wins in conference play. He tied the mark in 2008 with a string of seven straight wins against league opponents. Both marks fell after the Seminoles won 10 straight ACC games over two seasons from 2011 to 2012, including eight consecutive league wins to open 2012. The Seminole boss also led FSU to a school record 37-game home unbeaten streak (36-0-1) from 2011 to 2014. The home unbeaten streak stands as the ninth longest streak in NCAA history.



Krikorian's impact at FSU was immediate. In his first 30 games, Krikorian posted a .850 winning percentage, 300 percentage points higher than any previous coach in FSU history. With a 2-1 victory over Stetson in 2006, he became the fastest FSU coach to earn 30 wins, reaching it in just 38 matches. He also established a new record when his 2006 squad had just one loss after 15 matches (a feat matched in 2012 and then surpassed in 2013 and 2014). No previous FSU team had ever played more than 10 games without suffering multiple losses. In 2010, Krikorian reached yet another milestone at Florida State, claiming victory number 100 with a dramatic 1-0 overtime victory over Wake Forest in Tallahassee. And in 2012, Krikorian recorded career college win No. 300 with a 1-0 victory at Arkansas to become the 25th coach across all divisions to reach the historic milestone.

(
	(RIKORIAN YEAR	-BY-YEAR			
1990	Franklin Pierce	10-6-2			
1991	Franklin Pierce	8-9-1			
1992	Franklin Pierce	20-1-0			
1993	Franklin Pierce	16-3-0			
1994	Franklin Pierce*	19-0-0			
1995	Franklin Pierce*	20-0-0			
		93-19-3 (.809)			
1996	Hartford	4-14-0			
1997	Hartford	19-2-1			
1998	Hartford	17-5-0			
1999	Hartford	18-5-2			
<u>2000</u>	Hartford	<u>17-4-0</u>			
		75-30-3 (.708)			
2001	Philadelphia Charge	11-5-6			
2002	Philadelphia Charge	11-3-8			
2003	Philadelphia Charge	<u>5-11-5</u>			
		27-19-19 (.546)			
2005	Florida State	20-4-1			
2006	Florida State	18-4-4			
2007	Florida State	18-6-3			
2008	Florida State	17-3-3			
2009	Florida State	19-5-1			
2010	Florida State	16-6-1			
2011	Florida State	18-7-1			
2012	Florida State	20-4-0			
2013	Florida State	23-2-3			
<u>2014</u>	Florida State*	<u> 24-1-1</u>			
		193-42-18 (.798)			
CARE	CAREER RECORD 388-110-43 (.756)				
CAREER COLLEGIATE RECORD 361-91-24 (.783)					
	ional Champions				

Krikorian hasn't just produced wins; he has secured big wins as well. In the first 10 years and 206 games of FSU soccer history, the Seminoles recorded seven wins over top 10 teams. In 253 games under Krikorian, Florida State has recorded 36 top 10 victories including six in 2014. In addition to the win streaks, wins over top teams and trips to the College Cup, Krikorian led FSU to its highest ranking ever in all four college soccer polls including the first No. 1 ranking in school history. After downing Portland 2-1 to kick-off the 2006 season, the Seminoles jumped to the top spot in the nation in the Soccer America top 25 poll, a spot they held for four consecutive weeks. Following their national championship in 2014, the Seminoles finished the season ranked No. 1 by the NSCAA.

In Krikorian's first year at the helm of the Seminole program, FSU established new records for overall wins, winning percentage, fewest losses, most ACC wins, the best ACC winning percentage and longest win streak both in and out of the conference. Krikorian's 2005 squad was the first in school history to reach 20 wins and they matched the highest finish ever by an FSU team in ACC play as they tied for second. He led Florida State to a school-record seven wins over NSCAA top 25 teams and for the first time in program history, FSU spent a month ranked among the nation's top 10 teams in every soccer poll.

Krikorian took a Seminole team that was eliminated in the first round of the NCAA Tournament in 2004 and led them to the College Cup the very next season. He was just the sixth coach in the history of DI women's soccer to lead his team to the national semifinals in his first season at a school. At the time, FSU was one of six schools who had gone to the College Cup under the direction of two different

For his efforts, Krikorian was honored both regionally and nationally in his first season. He was named the first ACC Coach of the Year in Seminole soccer history, the 2005 Soccer America National Coach of the Year, the 2005 Soccer Buzz National Coach of the Year, Soccer Buzz's Southeast Region Coach of the Year and the NSCAA's South Region Coach of the Year.

On top of his impressive resume in coaching the top talent at the collegiate level, Krikorian has worked with the world's best players during his stops as the head coach of the U.S. U-19 National Team and his three years with the Philadelphia



MARK KRIKORIAN

HEAD COACH • 11th SEASON AT FSU • St. Anselm College (1983)

Charge. Florida State's head coach has worked with soccer greats from all over the world including U.S. National Team stars Brandi Chastain, Kristine Lilly, Tiffeny Milbrett, Heather Mitts and Lorie Fair, English National Team player Kelly Smith, French National Marinette Pichon and Brazilian National Team players Sissi and Katia.

Florida State players haven't only been recognized for their success on the field, but in the classroom as well. Over the last 20 years, Florida State has earned regional/district academic awards 47 times. Katrin Schmidt and Kirsten van de Ven were named first team Scholar All-Americans by the NSCAA in 2007 and Becky Edwards followed suit in 2008. In 2009, Edwards was named a third team Academic All-American by CoSIDA/ESPN the Magazine. Kassey Kallman became the program's first two-time Academic All-American earning second team honors in 2012 and 2013. Additionally, FSU soccer players have been named to the ACC All-Academic Team 57 times including 34 times over the last five years with a school record eight named to the team in 2011. Tori Huster led the pack in 2011 becoming the first Seminole soccer player to earn ACC Scholar-Athlete of the Year honors, while Kallman won the award in 2013 and Dagny Brynjarsdottir in 2014.

A four-time ACC Coach of the Year (2005, 2009, 2012 and 2014), Krikorian has been at the helm of a college team for a total of 21 seasons now and has recorded 18+ wins 13 times during that span. The 2005 season bettered his first year coaching at Franklin Pierce and Hartford for wins, fewest losses and highest winning percentage.

U.S. U-19 NATIONAL TEAM

Prior to taking over the Seminole soccer program, Krikorian came to Florida State fresh off leading the United States U-19 National Team to the bronze medal, while winning the FIFA Fair Play Award at the 2004 U-19 Women's World Cup. As the head coach for the U.S. U-19 National Team, Krikorian was responsible for all technical aspects of the program as the team prepared for the second-ever U-19 FIFA World Championship.

His U-19 squad cruised through group play with an undefeated record beating South Korea, Russia and European Champion Spain. They were the only team to win all three group matches in the tournament, as the U.S. outscored its opponents 8-1. Krikorian then led the U.S. past Australia in the quarterfinals before falling to eventual World Champion Germany in the tournament semifinals. The team responded by beating Brazil 3-0 to secure the bronze medal.

The team not only left Thailand with the bronze medal but they also were awarded the FIFA Fair Play Trophy. Individually, U.S. midfielder Angie Woznuk received the Silver Ball as the tournament's second Most Outstanding Player and the Bronze Shoe as the tournament's third-leading scorer. Overall, Krikorian's squad outscored the competition 13-4 during the World Championships.

Krikorian's work with the national program continued at the 2011 FIFA World Cup serving as an advanced scout for the United States Women's National Team. He

	KRIKORIA	n's Winni	NG PERCEN	TAGE
YEAR	SCHOOL	RECORD	WINNING %	NCAA
1990	Franklin Pierce	10-6-2	.611	
1991	Franklin Pierce	8-9-1	.472	
1992	Franklin Pierce	20-1-0	.952	Semifinals
1993	Franklin Pierce	16-3-0	.842	Semifinals
1994	Franklin Pierce	19-0-0	1.000	Nat'l Champ
1995	Franklin Pierce	20-0-0	1.000	Nat'l Champ
1996	Hartford	4-14-0	.222	
1997	Hartford	19-2-1	.886	Sweet 16
1998	Hartford	17-5-0	.773	Sweet 16
1999	Hartford	18-5-2	.760	Elite 8
2000	Hartford	17-4-0	.809	1st Round
2005	Florida State	20-4-1	.820	Semifinals
2006	Florida State	18-4-4	.769	Semifinals
2007	Florida State	18-6-3	.722	Finals
2008	Florida State	17-3-3	.804	Elite 8
2009	Florida State	19-5-1	.780	Elite 8
2010	Florida State	16-6-1	.717	Elite 8
2011	Florida State	18-7-1	.712	Semifinals
2012	Florida State	20-4-0	.833	Semifinals
2013	Florida State	23-2-3	.875	Finals
2014	Florida State	24-1-1	.942	Nat'l Champ

was one of four scouts that provided expert analysis for Team USA and head coach Pia Sundhage. Krikorian scouted eight teams, in eight games covering six different cities in Germany. He was on hand in Berlin for the opening game featuring Germany and Canada and in the stands for the U.S.'s amazing comeback in the quarterfinals against Brazil.

WUSA

As head coach of the Philadelphia Charge from 2000-2003, Krikorian had another opportunity to coach the top players in the world and he once again proved he could develop talent and guide players to great heights. Not only did he coach 2002 WUSA MVP and Offensive MVP Pichon, but he also tutored the league's top keeper in Melissa Moore, who led the league with a 1.00 GAA. He



coached the Charge to two playoff berths in his three seasons and was named the league's coach of the year in 2002. Krikorian drafted and coached 10 WUSA All-Stars in just three years on the Charge bench.

In his first season with Philadelphia, Krikorian posted 11 wins in leading the Charge into the playoffs. The team finished the season ranked third in the regular season standings. The next year the Charge once again won 11 games and finished second in the standings, which was an amazing accomplishment considering Krikorian's top player was lost for the season when Kelly Smith went down with an injury. His squad still finished the regular season 11-4-6.

UNIVERSITY OF HARTFORD

Krikorian had achieved an equal measure of success on the college level before jumping to the WUSA. He coached the University of Hartford for five seasons from 1996-2000 leading the squad to an Elite Eight and two 'Sweet 16' appearances during his four consecutive trips to the NCAA Tournament. He recruited five NSCAA All-Americans, three academic All-Americans and his squads received the NSCAA Team Academic Award on four occasions. Overall, Krikorian's teams averaged 15 wins per season as he posted a 75-30-3 overall record while winning three conference championships. Three of his squads finished the year ranked in the NSCAA's top 15.

Krikorian wasted little time in turning Hartford into a national power. After going 4-14 in his first season, Krikorian's Hawks won at least 17 and never lost more than five games, while advancing to the NCAA Tournament in each of his next four seasons.

Hartford immediately improved to 19-2-1 in just the second season under Krikorian including a win over national power Connecticut. Hartford also won just the second NCAA Tournament game in school history that year. In 1998, the success continued as the Hawks posted a 17-5 record while advancing to the 'Sweet 16'. That year Krikorian led Hartford to wins over Texas A&M and Harvard in the opening round of the NCAA Tournament.

In 1999, only his third year at the helm of the Hawks program, Krikorian put together the best soccer season in school history. Hartford finished the regular season 15-4-2 and as conference champions for the third straight year. That regular season success was tame compared to the team's magical run through the NCAA Tournament. After opening with a home win over Princeton, Krikorian traveled to Gainesville to take on the defending National Champions. His Hawks dethroned



Head Coach • 11th Season at FSU • St. Anselm College (1983)

the Gators on the road and then did the same thing a week later to Virginia in a 3-2 triple overtime win. The victory moved the Hawks into the Elite Eight for the first time in school history.

In his final season at Hartford, Krikorian put together his most impressive regular season as his Hawks went 17-2. They defeated both Virginia and Florida again. The win over Florida was a decisive 3-0 victory. Krikorian also led the Hawks to the school's first-ever victory over Dartmouth in the seventh meeting between the programs.

FRANKLIN PIERCE COLLEGE

Krikorian came to Hartford after spending six years as head coach at Franklin Pierce College in Rindge, N.H., (1990-1995) where he built one of the most dominant soccer programs in the college game. His teams won two National Championships, both during undefeated seasons, and appeared in two other final fours. His squad had a remarkable 39-game winning streak and his 1995 National Championship team finished 20-0-0. Krikorian's teams compiled a 93-19-3 record in six seasons. He recruited three National Players of the Year, eight All-Americans, five Academic All-Americans and four national scoring champions. His team at Franklin Pierce also garnered the NSCAA Team Academic Award.

In 1990, his first year in New Hampshire, Krikorian went 10-6-2. The school's 10 victories were just four shy of tying the program's total from its first five years of existence. Two seasons later the Ravens went 20-1-0 with a berth in the NCAA semifinals. After a 16-3-0 season in 1993 and another NCAA semifinal appearance, Krikorian completed his reclamation of Franklin Pierce by going a perfect 19-0-0 and winning the school's first-ever NCAA women's soccer championship. What did Krikorian do for an encore? In 1995 he repeated as National Champions, this time with a record of 20-0-0.

After departing for Hartford following the 1995 season, the Ravens went on to capture three more National Championships. Franklin Pierce and North Carolina are still the only two schools in the history of NCAA soccer to win four consecutive NCAA Championships across all divisions.

Before Krikorian arrived at Franklin Pierce, the school had an all-time record of 21-36-4 in five seasons winning just under 38% of their games. Upon his arrival in 1990, the Ravens have had just two losing seasons in 24 years and have won five National Championships. Krikorian helped build the foundation for the Franklin Pierce dynasty in just six years on the job. And for his efforts was recognized as one of Franklin Pierce's top 10 most influential people during the school's 50th Anniversary celebration in 2012-13.

HONORS & AWARDS

Krikorian's two national coach of the year awards in 2005 continued an impressive trend in which the Seminole boss has been honored at every stop of his career. He was named WUSA Coach of the Year in 2002 and received numerous honors and awards throughout his coaching career prior to moving to the professional ranks. He was named the NSCAA's Northeast Division I Coach of the Year in 1997, the NSCAA Division II National Coach of the Year in 1992 and 1995, the NSCAA Division II Northeast Region Coach of the Year in 1992 and 1995 and was a two-time New England Collegiate Conference Coach of the Year in 1994 and 1995. In 1990 and 1993 he was named the Division II New England Coach of the Year as well.



He added his fourth ACC Coach of the Year award in 2014 after leading the Seminoles to the ACC regular season and tournament titles. The Seminole field general led the Garnet and Gold to its first national championship and a 24-1-1 record. FSU finished the season 9-1-1 against ranked opponents including a 6-1-1 mark versus teams in the top 10. For his efforts, Krikorian was also recognized as the NSCAA Southeast Coach of the Year for the fourth time in his career (2005, 2009, 2012 and

Krikorian was a standout player at St. Anselm College in Manchester, N.H. from 1981-1983. He was a two-time captain and team MVP. In 1983, he was a New England Indoor Soccer League (NEISL) All-Star and a first team All-New England selection.

PERSONAL

Krikorian graduated with a degree in history from St. Anselm College and he earned his master's degree in education from Keene (N.H.) State College in 1994. Krikorian also served as an assistant men's coach at the University of Maine at Farmington and was a Social Studies teacher at Mt. Abram High School in Maine and Raymond High School in New Hampshire. Krikorian was born in Malden, Mass., on March 28, 1960. He is married to the former Linda Mastrogiovanni. They have two children, Alexandra (14) and Michael (12).

KRIKORIAN ALL-TIME VERSUS D-I OPPONENTS NCAA **OVERALL OVERALL NCAA** Alabama-Birmingham....2-0 Arizona State... Mercer... .3-0 Arkansas Miami 9-1 Auburn.... Middle Tennessee State....1-0 Boston College.. Minnesota..... Boston University......5-2 Mississippi. ...3-0 Brown... Mississippi Valley State 2-0. 2-0 Cal-Berkeley New Hampshire.. New Mexico.... Cal State Northridge1-0 North Carolina...... NC State Canisius....1-0 ... 10-0 Central Connecticut.. 1-0 North Florida 2-0 Northeastern ... UCF.. 5-0 The Citadel .. Notre Dame.... Clemson..... Oklahoma.. .2-0 Oklahoma State.... ..1-0-1 Colgate... College of Charleston. Oregon State... 2-0 2-2 Connecticut.. Pittsburgh Cornell1-1 Portland3-2. 1-0Dartmouth 1-3-1 Princeton 1-0 1-0 Delaware...6-1 Richmond.. .0-0-1 St. John's Fairfield.... 1-0 Samford... Santa Clara Florida... 8-6 0-1 Florida Atlantic Florida Gulf Coast.1-0 South Alabama Florida International......1-0 South Carolina. 1-0 Francis Marion..... 1-0 1-0 George Mason.. SE Louisiana 1-0 .1-0 Gonzaga..... Southern Cal Harvard... Stanford.... .1-2 Hofstra6-0 .4-0 Stetson.... Holy Cross. 1-0 Syracuse. 2-0 Illinois .. Jackson State..1-0 Texas A&M 2-0 Jacksonville. Texas Tech.. .1-0. 1-0 Kennesaw State 1-0 Towson Louisville.. .1-0 Troy Lovola (MD). Vermont.. Loyola Marymount.1-0 Virginia ... LSU... Virginia Tech... 13-0-1. 1-0 Maine Wake Forest... .6-4-3 2-0 Washington State Maryland ..4-0 268-70-21 (.776) 45-13-1 (.771) Marvland-BC..



MIKE BRISTOL

Assistant Coach • 7th Season at FSU • Western Illinois (1999)





Mike Bristol enters his seventh season at Florida State where his primary responsibilities with the Seminoles include the training of the goalkeepers and team defense. He took over as the program's recruiting coordinator in 2012. Bristol joined the Seminole coaching staff after spending five seasons as an assistant coach with the Eclipse Select Soccer Club in Libertyville, Ill.

Since his arrival in Tallahassee, Bristol has helped guide the Seminoles to six consecutive trips to the Elite Eight, including four straight appearances in the College Cup, a three ACC regular season titles (2009, 2012 and 2014), three league championships (2011, 2013 and 2014), a national runner-up finish in 2013 and the program's first NCAA National Championship in 2014.

In his first six years, the Seminoles have compiled an overall record of 120-25-7. Bristol has coached 15 All-Americans, eight Freshman All-Americans, nine former Seminoles playing in the National Women's Soccer League, the 2011, 2013 and 2014 ACC Tournament Most Valuable Players and a handful of student-athletes who have competed internationally.

In overseeing the team defending, Bristol has led the Seminoles to a goals against average of 0.71 in his first five years. The Seminole backline has averaged over 14 shutouts a season under Bristol reaching double-digits all six years. In 2014, Florida State set school records with 19 shutouts (also an NCAA record), a GAA of 0.34, the fewest goals allowed in ACC play (2), wins (24) and the fewest goals allowed in a single season (9).

In 2013, the Seminoles posted 15 shutouts in 28 games. FSU went on to secure 23 wins while earning a spot in the national championship game for the second time in school history. FSU finished the year ranked second in GAA (0.55) and tied for second in goals allowed (16) and shutouts. Nationally, the Florida State defense ranked in the top 25 in GAA (11th - .551) and shutout percentage (23rd - 0.536).



FSU's run of three ACC titles in the last four years can be attributed to great defense and goalkeeping. In 2011, Kelsey Wys finished the championship with a 0.59 GAA and 10 saves allowing just two goals in over 300 minutes of action. Wys was outstanding in net in the finals against Wake Forest making four saves and then three more in penalty kicks to help FSU secure its first ACC title. Two years later another impressive defensive effort led by senior captain Kassey Kallman paved the way for another league crown. Against three ranked opponents, Kallman and the Seminoles allowed just one goal in over 270 minutes. In 2014, the Noles allowed just one goal in the tournament,

defeating Notre Dame (3-1) and Virginia to secure the title. Wys (2011), Kallman (2013) and Dagny Brynjarsdottir (2014) were recognized as the ACC Tournament MVP for their efforts.

Wys concluded her playing career at Florida State holding 17 goalkeeping records including minutes played (8,518), wins (74), shutouts (45.0) and starts (96). Her transition as one of the top goalkeepers in the nation began to take shape during her freshman season in 2010. The Coral Springs, Fla., native started 22 matches between the posts tallying 2,004 minutes while registering a 16-5-1 record, 91 saves and 12 shutouts. She allowed just 17 goals including five during the ACC regular season en route to a GAA of 0.76. Wys finished the season leading the ACC in saves, shutouts, shutouts per game and save percentage (.843). She would go on to earn a spot on the All-ACC Second Team, All-ACC Freshman Team and garner second team Freshman All-America honors from Soccer America. Wys would later make school history becoming the first goalkeeper in program history to earn All-America accolades following her junior year in 2012.

In Bristol's first season at Florida State in 2009, the Seminole defense turned in a GAA of 0.85 allowing 22 goals in over 2,300 minutes of action. FSU closed out the year ranked among the best in the ACC finishing fourth in GAA, tied for fourth in goals allowed and fifth in shutouts. Bristol's work with a very young defensive squad, comprised of two sophomores and two freshmen, was on full display right from the very beginning as the defensive unit opened the season posting three consecutive shutouts. The Seminoles allowed just seven shots through the first three games including three shots on goal. The three shutouts to open the season marked the first time the feat occurred in school history. The stifling defense was at it again in the ACC Championship in Cary, N.C., with the Noles recording shutouts in the first two matches of the tournament for just the second time in the program's existence.

Florida State continues to receive national recognition for their defensive efforts under Bristol as four Seminole defenders have been honored as semifinalists for the MAC Hermann Trophy. Kristin Grubka is the most recent member, joining Kassey Kallman (2013) Ines Jaurena (2011) and Becky Edwards (2009) as the only defenders in Florida State history to be recognized as Hermann Trophy semifinalists. Jaurena was back on the list as a semifinalist in 2012 for the second year in a row. Wys' announcement as a 2013 watch list candidate was the first of its kind by a Seminole goalkeeper.

During his time with the Eclipse, Bristol led the club team to four national championships; had five goalkeepers selected as pool members of national teams and eight goalkeepers named to regional teams. In 2008, Bristol tutored Alexa Gaul (University of Texas) and Taylor Vancil, a two-year member of the Seminole soccer team (2011-12), who both served as goalkeepers on the United States U-17 National Team that finished second at the 2008 FIFA Youth World Cup in New Zealand. Four of his goalkeepers received the Golden Glove Award at the USYSA National Championships, presented to the tournament's most outstanding goalkeeper. Vancil was one of the Golden Glove Award recipients as she was recognized as the best goalkeeper at the 2008 World Cup.

Before joining the staff at Florida State, Bristol served an assistant coach at Illinois State University from 2002-04 where he was in charge of the goalkeepers and the backs. During his time at Illinois State his goalkeepers ranked in the top 12 nationally in goals against average. Following his time at Illinois State, Bristol served as the goalkeeper coach for the women's program at the University of Maryland.

His coaching background also includes stints with the Region II ODP and Illinois ODP programs. Bristol also traveled to Germany as the goalkeeper coach with the 1992 Regional ODP team. During the 2009-10 season, he was named the Region III ODP Goalkeeping Director. Bristol has earned a level 3 goalkeeping diploma as well as a premier diploma, both from the NSCAA. The Granite City, Ill., native is also on the NSCAA goalkeeping instructional staff for state and regional diplomas. Bristol earned his national goalkeeping license from the United States Soccer Federation (USSF).

As a player, Bristol was a four-year starting goalkeeper at Western Illinois University (1995-99). During his freshman season, he was voted team most valuable player and earned first team All Mid-Continent Conference honors. Bristol served as team captain for three years and was selected to numerous all-tournament teams. Following his collegiate career, Bristol played for the PDL Cocoa Expos soccer team in Cocoa Beach, Fla., during the summer of 1999.

Bristol graduated with a degree in Secondary Education and a master's degree in Sports Management from Western Illinois University.



Assistant Coach • 3rd Season at FSU • University of Tsukuba (1983)





Morinao Imaizumi returns to the Florida State coaching staff for the second time, after being a volunteer assistant in 2011 and an assistant coach in 2012. In his third year overall with the Seminoles, Imaizumi will help with player development and will have a large role in planning the offensive attack.

Imaizumi moved back to Japan following the 2012 season, continuing to grow the game with the youth. In 2013, he worked with the Japan Football Association as the Chief Coach of the girls division. In 2014, he became the assistant director of coaching education at the JFA and also was a head coach of a team with the JFA Academy in Fukushima. The U-15 team at the Academy finished as runner-up in both the 2014 and 2015 All-Japan Tournament. There were also some graduates of the Academy selected to play in the 2015 FIFA Women's World Cup for Japan.

In his second year at Florida State in 2012, the Seminoles reached the College Cup for the second-straight season and the sixth time overall. FSU opened the season with a school-record 14 consecutive victories and ended the year with 20 wins - tying the program-best mark from 2005. The Noles earned their second ACC regular season championship and placed a league-best eight players on the 2012 All-ACC teams. Senior defender Ines Juarena was named a NSCAA First Team All-American and a MAC Hermann Trophy semifinalist. Forward Tiffany McCarty led the team with 17 goals and 39 points in 2012, ending her career with 63 goals and 150 points - FSU records in both categories.

As a volunteer assistant in 2011, Imaizumi helped the Seminoles secure an 18-win season, their first ACC Championship and a berth in the College Cup. He was able to apply his unique teaching style from his experience as a head coach with the Japan Football Association (JFA) and implement it into the day-to-day workings of the Seminole offense. The new style was a success as Florida State finished the year ranked in the top four in the ACC in points per game (3rd - 6.58), goals per game (3rd - 2.12) and assists per game (4th - 2.35). The offensive production in 2011 of 172 points on 55 goals and 62 assists was an immediate upgrade from the previous season which the team tallied 130 points on 45 goals and 40 assists. Three players including first team All-American Tiffany McCarty, turned out season career-highs in total points and goals.

Imaizumi began his coaching career in Japan where he served as head coach of the Funabashi Futawa High School football club for six years from 1983 to 1988. His next two coaching stints would keep him in the high school circuit as he landed the head job at Yachiyo High School (1988-2000) and then at Makuhari Sogo High School (2000-2003). He led Yachiyo to the inter-high school championship in 1999 and to the final 16 in 1994. His 1997 squad reached the final eight of the All Japan High School Soccer Tournament. Imaizumi brought his winning ways to Makuhari Sogo High School leading the football club to the inter-high school championship in 2002.

Imaizumi would take his coaching skills to the national level in 2002 where he served as head coach of the Japanese Women's Universiade National Team for two years. He led the Japanese to a runner-up finish at the 2003 Universiade in Daegu. From 2004 to 2005, Imaizumi worked as an assistant coach with Japan's Full National Team, while serving as the head coach of the U-17 team. He led the U-17's to a gold medal at the 2005 Asian Football Confederation Championship as the Japanese defeated China PR in the title game. From 2004 to 2006, Imaizumi worked as head coach of Japan's U-20 National Team. He would later serve for two years (2006-07) as Japan's Olympic Committee Development coach.

With the JFA, Imaizumi worked as an instructor for A-License, B-License and C-License coaching certification. In 2003, he served as the boy's Youth Development coach in the Kanto Region. Two years later, Imaizumi took over as the Youth Development chief coach for the girls and in 2006 became the head coach of the JFA Academy Fukushima girl's squad.

A native of Fukushima Prefecture, Japan, Imaizumi earned a bachelor's degree in health and physical education from the University of Tsukuba in Tsukuba Ibaraki, Japan in 1983. Imaizumi was a member of the football club at Tsukuba and was a candidate on the U-20 Japanese National Team. He is married to Nami Imaizumi.





NATHAN MINION

DIRECTOR OF SOCCER OPERATIONS • 4th Season at FSU • LSU (2010)





Nathan Minion enters his fourth season at Florida State serving as the Director of Soccer Operations with the Seminoles. Minion is responsible for the day-to-day operations of the Seminole soccer program including team travel, game day operations, soccer camps, Project 4.0 and community involvement. He also oversees all aspects of the Seminole Soccer budget. In addition, Minion communicates with the Garnet and Goal Club and the Seminole Boosters on a regular basis.

Prior to his arrival in Tallahassee, Minion spent five seasons as a member of the LSU soccer support staff serving as head manager and Director of Soccer Operations. Minion began his tenure with the Tigers as the team's head manager from 2006-

10 during which he graduated with a bachelor's degree in business management in May 2010. He was promoted to Director of Soccer Operations by head coach Brian Lee on July 22, 2010, a position he held for one year before leaving for Florida State. Minion also received his master's degree in sport management from LSU in May 2012.

With the Tigers, Minion spearheaded the day-to-day operations of the LSU soccer program which included scheduling of team travel and game day operations. His administrative duties also included the scheduling of team meetings and meals, organizing equipment and equipment distribution and coordinating video exchange.

A native of Houston, Texas, Minion was also instrumental in the growth and success of LSU's summer camps serving as assistant director of the Tiger Soccer Camp.

ROBIN GIBSON

DIRECTOR OF SPORTS MEDICINE • 28th Season at FSU • San Diego State (1985)





Director of Sports Medicine Robin Gibson is in her 28th year at Florida State and in her eighth season handling the athletic training duties for the women's soccer team. In her seven previous seasons with the soccer team, Florida State has made seven straight appearances in the NCAA Tournament Elite Eight including four consecutive trips to the College Cup in 2011, 2012, 2013 and 2014. The Seminoles earned its first NCAA National Championship in 2014, claimed ACC regular season titles in 2009, 2012 & 2014 and captured three ACC Championships in 2011, 2013 & 2014.

She joined the soccer program following a successful tenure with the Seminole soft-ball team which covered 20 seasons. During her time with the softball team, Florida State captured 10 ACC Championships including six straight from 1995 to 2000. The Seminole softball team also made 18 NCAA Regional appearances and six trips to the Women's College World Series in Oklahoma City, Okla.

Gibson began her career at Florida State as a graduate assistant and worked her way to her current position of Director of Sports Medicine. Along with maintaining an active role as an athletic trainer for the women's soccer team, Gibson is responsible for the supervision of the athletic training program which involves the evaluation, identification, treatment, care and rehabilitation of the clinical oversight of 12 full-time staff, nine graduate assistant athletic trainers and 50 athletic training students.

She also has had the opportunity to collaborate with several athletes at Florida State who have gone on to play professionally as well as in the Olympics and internationally including Kristin Grubka, Sky Blue FC (2015); Jamia Fields, Western NY Flash (2015); Kassey Kallman, FC Kansas City (2014); Kelsey Wys, Western NY Flash (2014); Tiffany McCarty, Houston Dash (2014), Washington Spirit (2013); Toni Pressley, Washington Spirit (2013); Taylor Vancil, Chicago Red Stars (2013); Becky Edwards, Houston Dash (2014), Portland Thorns (2013), NY Western Flash (2011), FC Gold Pride (2010), United States (2008); Amanda DaCosta, Liverpool Ladies (2012); magicJack (2011); Erika Sutton, Boston Breakers (2009); Yuruby Alicart, Venezuela (2008); Tiffany McDonald, Great Britain (2006); Veronica Wootson, Akron Racers (2007); Jessica van der Linden, Arizona Heat (2004) and Leslie Malerich, Connecticut Brackettes (2005-06).

Gibson is a 1985 graduate of San Diego State University where she received a Bachelor of Science degree in athletic training. While at San Diego State, she served as an athletic training student for two years.

A native of Buffalo, N.Y., Gibson is a certified member of the National Athletic Trainers Association and a Florida licensed athletic trainer. She also completed her first Ironman competition in Lake Placid, N.Y. in July 2011.



Volunteer Assistant Coach • 3rd Season at FSU • Fairfield (2006)





Armand Dikranian is in his third year as the volunteer assistant coach at Florida State. His primary responsibilities consist of overseeing the technical development of the players, while assisting with all aspects of strength and conditioning. He will also help in analyzing practice and game video on a daily basis.

Dikranian came to Tallahassee from USF where he spent one season as an assistant coach with the Bulls. USF finished the 2012 season with a 10-5-4 record and came within one win from playing in its second BIG EAST Conference championship in the last three years. The Bulls closed out conference play winning six of their last eight matches to finish second in the American Division with a 6-2-2 record.

Prior to arriving at USF, Dikranian served as the top assistant for one season at Southern Connecticut State working under head coach Adam Cohen. With SCSU, Dikranian was responsible for on-field and technological instruction, scouting, recruiting and student-athlete academic monitoring.

Before joining the staff at SCSU, Dikranian spent four seasons as an assistant men's soccer coach at the University of Bridgeport, where the program accumulated a 43-22-11 overall record. The Purple Knights recorded at least 10 wins in each of his four seasons, advancing to the conference tournament playoffs every year, and the NCAA Tournament once.

A native of Baldwin, N.Y., Dikranian played collegiately at Fairfield University in 2005, a year that saw the Stags post a 13-4-3 overall record. He went on to help the Stags claim the MAAC regular season championship in 2005, while Fairfield ranked in the top-25 a majority of the season.

Dikranian comes from a soccer family as his uncle Bob Dikranian, a two-time National Coach of the Year, is the former men's soccer coach at Southern Connecticut State, where he led the Owls to six NCAA Division II National Championships. Armand's brother Fred enters his 10th season as an assistant coach with the men's program at USF.

Dikranian earned a bachelor's degree in biology with a minor in mathematics from Fairfield in 2006. He then earned a master's degree in secondary education at the University of Bridgeport in 2009.

Additionally, Dikranian taught at Trinity Catholic Middle School in Stamford, Conn. He also served as a coach and instructor for the Connecticut Junior Soccer Association Olympic Development Program and South Central Premier. Dikranian was the director at Victory Soccer School and a former girls' varsity soccer coach at Shepaug Valley High School in Connecticut. He was a member of the Connecticut Junior Soccer Association (CJSA) Coaching Education staff and was named CJSA's Young Coach of the Year in 2011. Dikranian holds a National Youth License and a USSF C License.



SOCCER SUPPORT STAFF



Marisa Abegg Graduate Assistant



Robin Ahrberg Equipment Manager



Cathy Badger
Assistant Director of SAAS/
Director of Advising



Craig Campanozzi
Video Coordinator



Marra Hvozdovic Assistant Athletics Director for Compliance



Dan SchaeferDirector of Strength and Speed



Brandon Lane Marketing Assistant



Jerry Latimer Associate Director of Sports Medicine



Scott Moriak
Soccer Sports
Information Director



Katy Meassick
Director of
Sports Nutrition



Courteney Mincy
Graduate Assistant
Strength & Conditioning



Stuart PearceAssistant AD/
Event Management





Alora Sullivan Athletic Trainer

Matt Henley Graduate Assistant



Ryan ZornesAssistant Director of Facilities







Caroline **Brockmeier** SO • 5-10 • GK Tallahassee, Fla.



Haylie Grant FR • 5-6 • MF Brentwood, Calif.



Megan Connolly FR • 5-8 • MF Cork, Ireland



Holly Fritz FR • 5-5 • MF Cape Coral, Fla.



Elin Jensen FR • 5-7 • F/MF Lakeland, Fla.



Megan Campbell SR • 5-8 • D Louth, Ireland



Dallas Dorosy FR • 5-7 • MF Fort Lauderdale, Fla.



Michaela Hahn SR • 5-4 • MF/F Titusville, Fla.



Ari Hudson SO • 5-4 • D/MF Portland, Ore.



Berglind Thorvaldsdottir R-JR • 5-9 • F Vestmannaeyjar, Iceland



Isabella Schmid SR • 5-6 • MF/D Wangen, Germany



Kaycie Tillman FR • 5-6 • MF Rowlett, Texas



Natalia Kuikka FR • 5-6 • D/MF Kemi, Finland



Olivia Bergau FR • 5-6 • D/MF Merritt Island, Fla.



Carson Pickett SR • 5-8 • D/MF Fleming Island, Fla.



Macayla Edwards FR • 5-7 • D/MF Palm Beach Gardens, Fla.



Cheyna Williams SR • 5-9 • F Hampton, Ga.



Kirsten Crowley R-IR • 5-5 • D/MF Panama City Beach, Fla.



Emma Koivisto SO • 5-6 • MF/D Helsinki, Finland



Cassie Miller R-SO • 5-11 • GK Cave Creek, Ariz.



Mark Krikorian Head Coach 11th Season



Mike Bristol Assistant Coach Seventh Season



Morinao Imaizumi Assistant Coach Third Season



Armand Dikranian Volunteer Assistant Coach Third Season



Nathan Minion Director of Soccer Ops. Fourth Season



2014 SEASON IN REVIEW



2014 SEMINOLE SOCCER TEAM

SEMINOLE QUICK HITS

- * Florida State won its first NCAA National Championship in 2014, defeating Virginia, 1-0 at FAU Stadium in Boca, Raton, Fla. Senior midfielder Jamia Fields scored the game-winner in the 83rd minute, beating the keeper inside the right post on a shot from the top of the box. It marked the third time that the Seminoles had played in the national championship, joining finals appearances in 2007 and 2013.
- * The Seminoles concluded the 2014 season setting the school record for the most wins and fewest losses in a season as the Seminoles finished the year with a 24-1-1 record. It marked the third year in a row that FSU reached 20 wins and the fourth time under head coach Mark Krikorian.
- * Florida State captured its third ACC Championship title in the last four years following a 1-0 victory over Virginia. The Seminoles earned a share of the regular season championship, finishing the conference season with a 9-0-1 record.
- * The Seminoles returned to the College Cup for the fourth straight year and eighth time in school history. The eight College Cup appearances are tied for the fifth most in NCAA Tournament history (Portland). Since 2003, FSU's eight College Cup appearances are the most of any school in the ACC and are the tied with UCLA for the most nationally.
- * Florida State earned the ACC's automatic bid into the NCAA Tournament after claiming the conference championship. The berth marked the Seminoles' 15th consecutive appearance in the NCAA Tournament. FSU sits at 49-13-2 all-time in the NCAA Tournament, good for a .781 winning percentage. The Noles own the fourth-best winning percentage and the seventh most wins all-time.
- * The 2014 Seminole squad finished the season with 230 points on 70 goals and 90 assists. Dagny Brynjars-dottir led the team in goals (16), points (38), while Carson Pickett tallied a team-high 13 assists tied for the second most in a single-season. Defensively, the Seminoles recorded 19 shutouts en route to a school-record goals against average of 0.34. The 19 shutouts by redshirt freshman goalkeeper Cassie Miller set an NCAA single season record.
- * FSU ended the season on a 21-game unbeaten streak, which is a program record. The Seminoles posted seven shutouts to close out the year, becoming the second school in NCAA history to shut out all six postseason opponents on its way to a national championship (North Carolina, 2003). Florida State has not allowed a goal in the last 630:03 of playing time and have surrendered just one goal in the last 947:06 of game time, dating back to October 23, 2014 at North Carolina.
- * Dagny Brynjarsdottir wrapped up her Florida State career in claiming Soccer America Player of the Year honors, as well as earning consensus First Team All-America recognition from the NSCAA, Soccer America and TopDrawerSoccer. The senior midfielder also was named the NSCAA Scholar Player of the Year, marking the first time a Seminole had earned the award. Brynjarsdottir garnered ACC Offensive Player of the Year honors and was named the 2014 ACC Scholar-Athlete of the Year. The Icelandic native was also a finalist for the Honda Award and the runner-up for the MAC Hermann Trophy.

HONORS & AWARDS Honda Award Dagny Brynjarsdottir Finalist MAC Hermann Trophy Runner-Up Dagny Brynjarsdottir Kristin Grubka Semifinalist Soccer America Player of the Year Dagny Brynjarsdottir All-Americans Dagny Brynjarsdottir NSCAA - 1st; SA - 1st Kristin Grubka NSCAA - 1st; SA - 1st Cheyna Williams...... NSCAA - 3rd; SA - 1st **NSCAA Southeast All-Region Honors** Dagny Brynjarsdottir First Team Kristin Grubka First Team Cheyna Williams..... First Team Cassie Miller ..Third Team TopDrawerSoccer Best XI Dagny Brynjarsdottir First Team Kristin Grubka First Team Cheyna Williams..... Third Team Emma Koivisto..... All-Freshman First Team Cassie Miller...... All-Freshman First Team **All-ACC Accolades** Dagny Brynjarsdottir ... Offensive POY, First Team All-Tournament Team, Tournament MVP Kristin Grubka First Team Jamia Fields.... Second TeamAll-Tournament Team Cassie Miller.. .Second Team Isabella Schmid.. ..Third Team Berglind Thorvaldsdottir...... .Third Team Emma Koivisto...... All-Freshman Team ..All-Tournament Team Carson Pickett Megan Campbell......All-Tournament Team Cheyna Williams......All-Tournament Team All-ACC Academic Team Dagny Brynjarsdottir, Scholar-Athlete of the Year Megan Campbell Kristin Grubka Emma Koivisto Carson Pickett Isabella Schmid Cheyna Williams Capital One Academic All-District IV Dagny Brynjarsdottir First Team NSCAA Scholar Player of the Year Dagny Brynjarsdottir **NSCAA Scholar All-Americans** Dagny Brynjarsdottir First Team NSCAA Scholar All-South Region Dangy Brynjarsdottir First Team College Cup All-Tournament Team Cheyna Williams - MOP Offense Dagny Brynjarsdottir Jámiá Fields Kristin Grubka Cassie Miller Isabella Schmid ACC Player of the Week Marta Bakowska-Mathews...... Sept. 15

Dagny Brynjarsdottir ..

SA - Soccer America; TDS - TopDrawerSoccer; NSCAA - Nat'l Soccer Coaches Assoc. of America

Oct. 28

18th (0.57)



2014 NATIONAL CHAMPIONS ~ 8 COLLEGE CUPS (2003, '05, '06, '07, '11, '12, '13, 14)

BACK-TO-BACK ACC CHAMPS

- · A first half goal by Carson Pickett was all Florida State needed in defeating Virginia 1-0 in the finals of the 2014 ACC Women's Soccer Championship inside the UNCG Soccer Stadium.
- The Seminoles captured the ACC title for the second straight year and third time in the last four years. FSU became just the second school to repeat as conference champions and the first since North Carolina won five straight titles (2005-09).
- FSU improved to 2-5-1 all-time when playing for the ACC Championship.
- Five Noles were recognized on the ACC All-Tournament Team including: Dagny Brynjarsdottir, Megan Campbell, Jamia Fields, Carson Pickett & Cheyna Williams.
- Brynjarsdottir was named the Tournament MVP after finishing with two points on a goal she scored in the first half against Notre Dame in the semifinals. The Icelandic native finished the tournament with nine shots including six on frame.



KRISTIN GRUBKA

AGAINST RANKED FOES

- Florida State was 9-1-1 against ranked foes in 2014 defeating No. 3 Virginia, No. 3 Stanford (College Cup semifinal), No. 4 Virginia (College Cup final), No. 4 Virginia (ACC Tournament final), No. 9 Virginia Tech, No. 10 Notre Dame (ACC Tournament semifinal), No. 11 Portland, No. 18 South Carolina (NCAA Tournament) and No. 21 UCF (NCAA Tournament). The Noles tied with No. 5 North Carolina on the road and lost to No. 8 Florida at home.
- The Noles finished 6-1-1 against top 10 teams in 2014.
- The Seminoles outscored the 11 ranked opponents they faced in 2014 by a combined 19-5 margin. FSU recorded shutouts in seven games against ranked opponents including all four games versus team in the top five.
- Under Mark Krikorian, Florida State is 82-36-10 all time against ranked opponents.

THREE'S COMPANY

- Florida State concluded the ACC regular season with a 2-0 victory over Duke to wrap-up its first-ever unbeaten season in the ACC as the Seminoles finished with a record of 9-0-1.
- Florida State opened ACC play in 2014 at 7-0-0 marking just the second time in school history the Seminoles won their first seven league games.
- FSU's 11-game ACC unbeaten streak, dating back to the 2013 season, is tied for the second longest in school history. The Seminoles' eight-game win streak in league play is the second longest.
- The Seminoles outscored the opposition 25-2 through the 10-match league schedule, giving up their first goal in ACC play in the 82nd minute against Virginia Tech (match seven).

ALL-ACC HONORS

- Seven Seminoles were recognized as All-ACC honorees in 2014 including three Noles that earned individual recognition - Dagny Brynjarsdottir: Offensive Player of the Year, Kristin Grubka: Defensive Player of the Year and Mark Krikorian: Coach of the Year.
- FSU claimed two spots on each of the All-ACC First, Second and Third Teams. Brynjarsdottir and Grubka were named to the first team, Jamia Fields and Cassie Miller grabbed second team honors, while Isabella Schmid and Berglind Thorvaldsdottir earned a spot on the third team. Emma Koivisto was named to the All-ACC Freshman Team.
- Brynjarsdottir is the third Seminole to claim Offensive Player of the Year honors joining Mami Yamaguchi (2007) and Tiffany McCarty (2009).
- For the second straight year, FSU was recognized with the league's top defensive player. A year after Kassey Kallman became the first Seminole to win the award, Grubka followed as the 2014 honoree.
- Krikorian was tabbed as the league's top coach for the fourth time in his career after leading Florida State to a share of the ACC regular season title and its first unbeaten record (9-0-1) in the league in school history.

2014 NCAA STAT LEADERS

Total Assists

Total Assists

Carson Pickett

Megan Campbell...

Assists Per Game

Megan Campbell.....

Individ	lual	Ran	kings
---------	------	-----	-------

Carson rickett
<u>Total Goals</u>
Dagny Brynjarsdottir19th (16)
Cheyna Williams29th (14)
Total Points
Dagny Brynjarsdottir17th (38)
Cheyna Williams32nd (34)
Goals Ágainst Average
Cassie Miller2nd (0.341)
Team Rankings
Scoring Offense Florida State7th (2.69)
Scoring Offense
Scoring Offense Florida State7th (2.69)
Scoring Offense Florida State7th (2.69) Points Per Game
Scoring Offense 7th (2.69) Points Per Game 3rd (8.85)
Scoring Offense 7th (2.69) Points Per Game 3rd (8.85) Assists Per Game
Scoring Offense 7th (2.69) Points Per Game 3rd (8.85) Assists Per Game 2nd (3.46)
Scoring Offense .7th (2.69) Points Per Game .3rd (8.85) Assists Per Game .3rd (3.46) Goals Against Average .2nd (3.46)

2014 ACC STAT LEADERS

Florida State

Individual Rankings

10mts 1 cr Game							
Dagny Brynjarsdottir4th (1.65)							
Cheyna Williams6th (1.31)							
Berglind Thorvaldsdottir8th (1.17)							
Goals Per Game							
Dagny Brynjarsdottir 3rd (0.70)							
Cheyna Williams6th (0.54)							
Berglind Thorvaldsdottir7th (0.50)							
Assists Per Game							
Megan Campbell							
Carson Pickett4th (0.50)							
Jamia Fields8th (0.32)							
Game-Winning Goals							
Dagny BrynjarsdottirT-1st (5)							
Cheyna WilliamsT-1st (5)							
Goals Ágainst Average							
Cassie Miller 1st (0.34)							
Save Percentage							
Cassie Miller							
Shutouts							
Cassie Miller 1st (19)							
Team Rankings							

Team Rankings
Shots Per Game
Florida State
Points Per Game
Florida State2nd (8.85)
Goals Per Game
Florida State
Assists Per Game
Florida State
Goals Allowed
Florida State1st (9)
Goals Against Average
Florida State
Shutouts
Fl - :: 1 - C+ -+ - 1 -+ (10)



ASONI

2014 FINAL NSCAA RANKINGS

Rank	Team Last Week
1	Florida State2
2	Virginia4
3	Stanford
4	Texas A&M5
5	UCLA1
6	Penn State
7	Florida10
8	North Carolina6
9	South Carolina18
10	Pepperdine11
11	Notre Dame12
12	Virginia Tech14
13	Wisconsin
14	Texas Tech 16
15	West Virginia7
16	UCF21
17	Kentucky17
18	Washington24
19	DePaul
20	California20
21	Clemson
22	BYU15
23	Kansas
24	GeorgetownRV
25	Rutgers

2014 FINAL TOPDRAWERSOCCER RANKINGS

Rank	Team	Last Week
1.	UCLA	
2.	Florida State	
3.	Stanford	
4.	Virginia	
5.	Texas A&M	
6.	North Carolina	
7.	DePaul	
8.	Wisconsin	
9.	West Virginia	
10.	Penn State	
11.	Notre Dame	
12.	Pepperdine	
13.	Florida	
14.	Kentucky	
15.	Georgetown	
16.	UCF	
17.	Virginia Tech	
18.	Texas Tech	
19.	BYU	
20.	Clemson	
21.	Rutgers	
22.	USC	
23.	California	
24.	South Carolina	

Connecticut

HOME SWEET HOME

- · The Seminole Soccer Complex has provided quite the home field advantage for the Florida State soccer program with an all-time record of 163-25-7 (.854) in 16
- With head coach Mark Krikorian at the helm, Florida State is 114-9-4 (.913) at
- FSU has compiled four home unbeaten seasons in program history - 2001 (8-0-0), 2006 (11-0-2), 2012 (14-0-0) and 2013 (16-0-1).
- · FSU has compiled home winning streaks of 21 (2011-13), 18 (2008-09) and 15 (2013-14) straight home victories - the three longest home winning streak in school history.



SEMINOLE SOCCER COMPLEX

NO GOALS FOR YOU

- Florida State posted 19 shutouts in 26 matches to set a school record, breaking the record of 17 from 2012.
- The 19 shutouts by redshirt freshman Cassie Miller set an NCAA single-season record.
- FSU has reached double-digit shutouts in 10 of its 20 total seasons as all 10 seasons have come under the direction of head coach Mark Krikorian.
- · Early in the season, the Seminoles went a stretch of not allowing a goal in 589 minutes the fourth-longest streak in school history - a streak covering seven games (Connecticut to Virginia Tech).
- Florida State surpassed that shutout streak by ending the season without allowing a goal in its last 630:03, spanning eight games (Notre Dame to Virginia).
- FSU allowed just two goals in ACC play the fewest allowed in school history as the mark eclipsed the previous school record of four set in 2012.
- The Seminoles have allowed just three goals in the last 18 matches a run covering 1,640 minutes on the pitch.

FLORIDA STATE'S THREE WINS OVER VIRGINIA

- Florida State's 1-0 victory over No. 3 Virginia on Sept. 28 was FSU's third straight win over UVa at home while the shutout extended the Cavaliers' scoreless streak in Tallahassee to 398:34.
- The shutout also snapped UVa's streak of scoring a goal in a game at 44 consecutive games. The last time the Cavaliers were shutout came in a 1-0 overtime loss to the Seminoles in 2012.
- Virginia entered the match as the only undefeated and untied team in the nation.
- FSU's win snapped Virginia's school-record 17-match ACC regular season win streak and school-record 31 straight regular season game win streak over ranked opponents.
- The Seminoles then defeated the No. 4 Cavaliers by the same score in the ACC finals to claim their second straight league championship.
- On December 7, Florida State and No. 4 Virginia met for the third time in 2014, with the matchup coming in the national championship game. The outcome was identical to the previous two meetings as the Seminoles earned a 1-0 victory over the Cavaliers to secure the first national championship in school history.
- Over the last 83 games UVa has played, the Cavaliers have been shutout five times with all five shutouts coming at the hands of Florida State.

THREE'S COMPANY

- Carson Pickett tied a school record and set a career-high with three assists in FSU's 3-2 win at UConn (9/18).
- · Megan Campbell and Emma Koivisto joined the elusive group recording three assists each against South Alabama (11/14) in the first round of the NCAA Tournament.
- · Seven Seminoles have tied the school record with three assists in a game, while three times it has happened in 2014. Adding Marta Bakowska-Mathews to the list of performers and Florida State had four active players on the roster who registered three assists in one game.
- The multi-assist game for Pickett was her second of the season and third of her career. Campbell had two on the year and three for her career, while it marked the first multi-assist game for Koivisto.
- Other Seminoles to record three assists in a game are: Erin Grimsley (at Jacksonville, 9/15/96); Mami Yamaguchi (Kennesaw State, 11/16/07); Jessica Price (South Alabama, 8/28/10); and Marta Bakowska-Mathews (Jackson



2014 FINAL STATS

FINAL INDIVIDUAL STATS

Overall: 24-1-1; ACC: 9-0-1; Home: 13-1-0; Away: 7-0-1; Neutral: 4-0-0

##	Name	GP-GS	Min	G	A	Pts	Sh	Shot%	SOG	SOG%	GW	I	PK-ATT
7	Dagny Brynjarsdottir	23-21	1782	16	6	38	87	.184	50	.575	5		0-0
19	Cheyna Williams	26-24	1443	14	6	34	76	.184	37	.487	5		0-0
10	B. Thorvaldsdottir	24-2	953	12	4	28	44	.273	23	.523	3		0-0
21	M. Bakowska-Mathews	26-7	1306	9	6	24	42	.214	25	.595	3		1-3
16	Carson Pickett	26-25	1717	2	13	17	35	.057	16	.457	1		0-0
4	Jamia Fields	25-25	1896	4	8	16	37	.108	12	.324	1		0-0
6	Megan Campbell	21-18	1639	2	12	16	9	.222	5	.556	2		1-1
13	Kristin Grubka	26-26	2345	3	5	11	33	.091	10	.303	2		0-0
11	Isabella Schmid	26-22	1607	2	6	10	32	.062	14	.438	1		0-0
23	Emma Koivisto	23-23	2025	2	6	10	15	.133	6	.400	1		0-0
8	Michaela Hahn	26-24	1931	0	6	6	35	.000	12	.343	0		0-1
5	Kacy Scarpa	11-0	179	1	2	4	2	.500	1	.500	0		0-0
3	Nickolette Driesse	20-6	700	1	1	3	14	.071	8	.571	0		0-0
22	Kirsten Crowley	26-26	2375	1	1	3	11	.091	3	.273	0		0-0
9	Ari Hudson	10-0	129	1	1	3	3	.333	2	.667	0		0-0
18	Hikaru Murakami	25-8	979	0	3	3	5	.000	2	.400	0		0-0
14	Morgan Kennedy	17-3	533	0	2	2	3	.000	1	.333	0		0-0
31	Debbie Hahn	11-0	130	0	1	1	4	.000	2	.500	0		0-0
2	Haylie Grant	8-0	85	0	1	1	0	.000	0	.000	0		0-0
	Total	26	26129	70	90	230	487	.144	229	.470	24		2-5
	Opponents	26	-	9	10	28	147	.061	55	.374	1		0-1
##	Name	GP-GS	Minute	es	GA	Avg	Save	s	Pct	W	L	T	Sho
38	Cassie Miller	26-26	2375:2	24	9	0.34	4	4	.830	24	1	1	19/0
	Team Saves: 2												
	Total	26	2375:2	24	9	0.34	40	6	.836	24	1	1	19
	Opponents	26	2375:2	24	70	2.65	159	9	.694	1	24	1	0

FINAL TEAM STATS

	FSU	OPP	GOALS BY PERIOD	1st	2nd	OT	OT2	Total
SHOT STATISTICS			Florida State	31	38	0	1	70
Goals-Shot attempts	70-487	9-147	Opponents	6	3	0	0	9
Goals scored per game	2.69	0.35						
Shot pct.	.144	.061	SHOTS BY PERIOD	1st	2nd	OT	OT2	Total
Shots on goal-Attempts	229-487	55-147	Florida State	238	240	8	1	487
SOG pct.	.470	.374	Opponents	61	84	2	0	147
Shots/Game	18.7	5.7						
Assists	90	10	SAVES BY PERIOD	1st	2nd	OT	OT2	Total
CORNER KICKS	169	73	Florida State	15	31	0	0	46
PENALTY KICKS	2-5	0-1	Opponents	76	80	3	0	159
PENALTIES								
Yellow cards	7	17	CORNER KICKS BY PRD	1st	2nd	OT	OT2	Total
Red cards	0	0	Florida State	101	67	1	0	169
ATTENDANCE			Opponents	40	31	2	0	73
Total	18,054	5,557						
Dates/Avg Per Date	14/1,290	8/695	FOULS BY PERIOD	1st	2nd	OT	OT2	Total
Neutral Site #/Avg	4/2,361		Florida State	92	107	3	2	204
			Opponents	108	124	3	1	236

2014 GAME RESULTS

Date	Opponent	W/L/T	Score	Overall	Conf	Attend	Goals scored (assists)
Aug 22, 2014 Aug 24, 2014	#11 PORTLAND MINNESOTA	W W	1-0 4-1	1-0-0 2-0-0	0-0-0 0-0-0	1624 826	B. Thorvaldsdottir (Morgan Kennedy) Cheyna Williams (Kristin Grubka)
1146 2 1, 2011	MININESOTI	• • • • • • • • • • • • • • • • • • • •		200	0 0 0	020	M. Bakowska-Mathews (Carson Pickett)
							Kristin Grubka (Isabella Schmid)
Aug 29, 2014	at Oklahoma State	W O2	2-1	3-0-0	0-0-0	1108	Dagny Brynjarsdottir (M. Bakowska-Mathews;Carson Pickett) Dagny Brynjarsdottir (Kristin Grubka)
nug 25, 2014	at Oktanoma State	11 02	2 1	300	000	1100	Emma Koivisto (Megan Campbell)
Aug 31, 2014	at Oklahoma	W	1-0	4-0-0	0-0-0	512	Dagny Brynjarsdottir (Megan Campbell)
Sep 05, 2014 Sep 08, 2014	#8 FLORIDA ST. JOHN'S	L W	1-2 4-0	4-1-0 5-1-0	0-0-0 0-0-0	3569 1004	Dagny Brynjarsdottir (Carson Pickett) Cheyna Williams (Kristin Grubka;M. Bakowska-Mathews)
3ep 08, 2014	31. JOHN 3	VV	4-0	3-1-0	0-0-0	1004	Dagny Brynjarsdottir (Carson Pickett)
							Dagny Brynjarsdottir (Jamia Fields;Isabella Schmid)
Sep 14, 2014	STETSON	W	7-0	6-1-0	0-0-0	652	M. Bakowska-Mathews (penalty kick) M. Bakowska-Mathews (Nickolette Driesse;Cheyna Williams)
3cp 14, 2014	31L13ON	**	7-0	0-1-0	0-0-0	032	M. Bakowska-Mathews (Jamia Fields)
							B. Thorvaldsdottir (Jamia Fields;Kacy Scarpa)
							M. Bakowska-Mathews (unassisted) Cheyna Williams (Carson Pickett)
							Isabella Schmid (unassisted)
							B. Thorvaldsdottir (Kacy Scarpa; Ari Hudson)
Sep 18, 2014	at UConn	W	3-2	7-1-0	0-0-0	1016	B. Thorvaldsdottir (Carson Pickett;Michaela Hahn) B. Thorvaldsdottir (Jamia Fields;Carson Pickett)
							Kristin Grubka (Carson Pickett)
Sep 21, 2014	at Boston College	W	2-0	8-1-0	1-0-0	413	Cheyna Williams (unassisted)
Com 25, 2014	LOUISVILLE	W	6-0	9-1-0	2-0-0	1673	B. Thorvaldsdottir (M. Bakowska-Mathews;Hikaru Murakami) Megan Campbell (Emma Koivisto)
Sep 25, 2014	LOUISVILLE	VV	0-0	9-1-0	2-0-0	10/3	Cheyna Williams (Jamia Fields)
							Cheyna Williams (Carson Pickett)
							M. Bakowska-Mathews (unassisted)
							B. Thorvaldsdottir (Debbie Hahn;Morgan Kennedy) Ari Hudson (Haylie Grant;B. Thorvaldsdottir)
Sep 28, 2014	#3 VIRGINIA	W	1-0	10-1-0	3-0-0	931	Dagny Brynjarsdottir (Cheyna Williams)
Oct 04, 2014	at Miami Hurricanes	W	3-0	11-1-0	4-0-0	476	Isabella Schmid (unassisted)
							B. Thorvaldsdottir (Dagny Brynjarsdottir) B. Thorvaldsdottir (Carson Pickett;Dagny Brynjarsdottir)
Oct 09, 2014	SYRACUSE	W	2-0	12-1-0	5-0-0	1767	B. Thorvaldsdottir (M. Bakowska-Mathews;Megan Campbell)
O+ 12 2014	#0 VIDCINIA TECH	TAT	2.1	12 1 0	600	742	M. Bakowska-Mathews (Isabella Schmid)
Oct 12, 2014	#9 VIRGINIA TECH	W	2-1	13-1-0	6-0-0	743	M. Bakowska-Mathews (Dagny Brynjarsdottir) Dagny Brynjarsdottir (Megan Campbell)
Oct. 18,2014	at Pittsburgh	W	3-0	14-1-0	7-0-0	279	Dagny Brynjarsdottir (M. Bakowska-Mathews)
							Cheyna Williams (Jamia Fields)
Oct 23, 2014	at #5 North Carolina	T O2	1-1	14-1-1	7-0-1	1322	Kacy Scarpa (Cheyna Williams) Dagny Brynjarsdottir (M. Bakowska-Mathews;Michaela Hahn)
Oct 26, 2014	at NC State	W	4-0	15-1-1	8-0-1	431	Cheyna Williams (Hikaru Murakami)
							Emma Koivisto (Megan Campbell; Kristin Grubka)
							Dagny Brynjarsdottir (B. Thorvaldsdottir) Dagny Brynjarsdottir (Hikaru Murakami;Michaela Hahn)
Oct 31, 2014	DUKE	W	2-0	16-1-1	9-0-1	1067	M. Bakowska-Mathews (B. Thorvaldsdottir;Megan Campbell)
Nov 07, 2014	vs #10 Notre Dame^	W	3-1	17-1-1	9-0-1	1239	Dagny Brynjarsdottir (Megan Campbell) Dagny Brynjarsdottir (Megan Campbell;Carson Pickett)
NOV 07, 2014	vs #10 Notic Danie	VV	3-1	1/-1-1	9-0-1	1239	Megan Campbell (penalty kick)
							Jamia Fields (Cheyna Williams)
Nov 14, 2014	vs #4 Virginia^ SOUTH ALABAMA*	W W	1-0 5-0	18-1-1 19-1-1	9-0-1 9-0-1	928 743	Carson Pickett (Cheyna Williams) Dagny Brynjarsdottir (Megan Campbell)
Nov 14, 2014	300 III ALABAMA	VV	3-0	19-1-1	9-0-1	743	Cheyna Williams (Emma Koivisto; Megan Campbell)
							Carson Pickett (Emma Koivisto; Dagny Brynjarsdottir)
							B. Thorvaldsdottir (Emma Koivisto;Megan Campbell) Nickolette Driesse (Michaela Hahn)
Nov 21, 2014	NORTHEASTERN*	W	3-0	20-1-1	9-0-1	1009	Cheyna Williams (Kirsten Crowley)
							Kirsten Crowley (Megan Campbell)
Nov 23, 2014	#21 UCF*	W	1-0	21-1-1	9-0-1	688	Dagny Brynjarsdottir (Isabella Schmid;Jamia Fields) Kristin Grubka (Isabella Schmid;Michaela Hahn)
Nov 28, 2014 Nov 28, 2014	#18 SOUTH CAROLINA*	W	5-0	22-1-1	9-0-1	1758	B. Thorvaldsdottir (Kristin Grubka)
•							Jamia Fields (B. Thorvaldsdottir;Isabella Schmid)
							Jamia Fields (Carson Pickett) Cheyna Williams (Dagny Brynjarsdottir;Emma Koivisto)
							Cheyna Williams (Dagny Brynjarsdottir;Carson Pickett)
Dec. 5, 2014	vs #3 Stanford**	W	2-0	23-1-1	9-0-1	3141	Cheyna Williams (Emma Koivisto;Michaela Hahn)
Dec. 7, 2014	vs #4 Virginia**	W	1-0	24-1-1	9-0-1	4137	Cheyna Williams (Jamia Fields) Jamia Fields (Cheyna Williams)
200.7, 2014	vo #4 viigiiid	* *	1-0	4 1 -1-1	J-U-1	713/	jamia i icius (Cheyna vviinallis)

Bold denotes ACC regular season match; ^ denotes ACC Tournament at Greensboro, N.C.; * denotes NCAA Tournament match at Tallahassee, Fla.; ** denotes College Cup at Boca Raton, Fla.



2014 ACC SEASON IN REV

2014 FINAL STANDINGS																			
Conference Overall																			
	W	L	T	Pts	Pct.	For	Opp	Hm	Rd	W	L	T	Pct	For	Opp	Hm	Rd	Neu	Streak
*Florida State	9	0	1	28	.950	26	2	5-0-0	4-0-1	24	1	1	.942	70	- 9	13-1-0	7-0-1	4-0-0	W10
North Carolina	9	0	1	28	.950	24	9	4-0-1	5-0-0	14	4	2	.750	31	15	7-2-1	5-1-1	2-1-0	L1
Virginia	9	1	0	27	.900	35	9	5-0-0	4-1-0	23	3	0	.885	88	16	14-0-0	7-1-0	2-2-0	L1
Notre Dame	7	2	1	22	.750	18	6	4-2-0	3-0-1	14	6	2	.682	36	18	7-4-0	6-1-2	1-1-0	L1
Clemson	6	3	1	19	.650	11	7	4-1-0	2-2-1	13	3	3	.763	35	10	7-1-1	5-2-2	1-0-0	T1
Virginia Tech	5	5	0	15	.500	17	10	2-3-0	3-2-0	16	6	0	.727	62	18	7-3-0	8-3-0	1-0-0	L1
Duke	4	5	1	13	.450	9	13	2-2-1	2-3-0	8	9	1	.472	22	23	5-3-1	3-3-0	0-3-0	L1
Louisville	3	5	2	11	.400	5	14	2-3-0	1-2-2	7	9	2	.444	13	25	5-5-0	2-4-2	0-0-0	L2
Wake Forest	3	5	2	11	.400	9	17	2-1-2	1-4-0	5	9	3	.382	18	29	3-2-2	1-6-1	1-1-0	L1
Boston College	3	6	1	10	.350	13	20	2-2-1	1-4-0	10	8	1	.553	34	27	4-2-1	6-5-0	0-1-0	T1
Syracuse	2	7	1	7	.250	5	14	1-4-0	1-3-1	5	10	4	.386	21	26	1-4-1	2-6-2	2-0-1	L1
Miami	2	7	1	7	.250	7	22	1-3-1	1-4-0	4	13	1	.250	16	36	3-5-1	1-7-0	0-1-0	W1
Pitt	2	8	0	6	.200	8	22	0-5-0	2-3-0	6	12	0	.333	17	28	2-8-0	4-3-0	0-0-0	L6
NC State	0	10	0	0	.000	2	24	0-5-0	0-5-0	2	15	2	.158	16	45	2-6-1	0-9-1	0-0-0	L11
* denotes ACC Tournament Champion; Record vs. Non-Conference Opponents: 81-40-10, .648																			

2014 NCAA TOURNAMENT RESULTS

Final Round - Sunday, December 7 Florida State d. Virginia 1-0
Semifinal Round - Friday, December 5
Virginia d. Texas A&M3-1
Florida State d. Stanford2-0
Quarterfinals - Friday, November 28
Florida State d. South Carolina5-0
Virginia d. UCLA2-1
Third Round - Sunday, November 23
Florida State d. UCF1-0
South Carolina d. North Carolina1-0
Penn State d. Virginia Tech2-1
Virginia d. Kentucky7-0
Texas A&M d. Notre Dame2-1
Second Round - Friday, November 21
Notre Dame d. Texas2-1
Virginia Tech d. Georgetown4-3
Florida State d. Northeastern 3-0
Virginia d. Rutgers3-0
North Carolina d. Colorado (ot) 1-0
First Round - Friday-Saturday, November 14-15
North Carolina d. South Dakota State2-0
Clemson t. South Carolina0-0
(South Carolina advances 4-3 on pks)
Florida State d. South Alabama5-0
Virginia d. High Point8-0
Notre Dame d. Valparaiso1-0
Virginia Tech d. Dayton4-0
NCAA COLLEGE CUP TEAM

NCAA CULLEGE	CUP I EAW
Morgan Brian	Virginia
Dagny Brynjarsdottir	Florida State
Danielle Colaprico	Virginia
Makenzy Doniak	Virginia
Jamia Fields	Florida State
Kristin Grubka	Florida State
Lo-eau LaBonta	Stanford
Cassie Miller	Florida State
Isabella Schmid	Florida State
Emily Sonnett	Virginia
Cheyna Williams	Florida State

Cheyna Williams, F....Most Outstanding Player, Offense

2014 ACC TOURNAMENT RESULTS

UNCG Soccer Stadium Greensboro, N.C.

alamahin Einal Comdan Massamhan 0

Florida State d. Virginia	1-0
Semifinals - Friday, November 7	
#1 Florida State d. #4 Notre Dame	3-1
#3 Virginia d. #2 North Carolina	2-0

ALL-ACC ACADEMIC TEAM

ALL-ACC ACADEMI	
Hayley Dowd	
Stephanie McCaffrey	
Tori Andreski	
Emily Byorth	
Gabby Byorth	
Shannon Horgan	Clemson
Katelyn Reeve	Clemson
Kailen Sheridan	Clemson
Kelly Cobb	Duke
Imani Dorsey	Duke
Christina Gibbons	Duke
Ali Kershner	Duke
Ashton Miller	Duke
Dagny Brynjarsdottir	Florida State
Megan Campbell	Florida State
Kristin Grubka	
Emma Koivisto	Florida State
Carson Pickett	Florida State
Isabella Schmid	Florida State
Cheyna Williams	Florida State
Jessie Scarpa	North Carolina
Jessie Scarpa	
	North Carolina
Joanna Boyles	North Carolina Notre Dame
Joanna Boyles	North Carolina Notre Dame Notre Dame
Joanna Boyles	North Carolina Notre Dame Notre Dame Notre Dame
Joanna Boyles	North Carolina Notre Dame Notre Dame Notre Dame Notre Dame
Joanna Boyles	North Carolina Notre Dame Notre Dame Notre Dame Notre Dame Notre Dame
Joanna Boyles	North Carolina Notre Dame Notre Dame Notre Dame Notre Dame Notre Dame Syracuse
Joanna Boyles	North Carolina Notre Dame Notre Dame Notre Dame Notre Dame Notre Dame Syracuse Syracuse
Joanna Boyles	North Carolina Notre Dame Notre Dame Notre Dame Notre Dame Syracuse Syracuse Virginia
Joanna Boyles	North Carolina Notre Dame Notre Dame Notre Dame Notre Dame Notre Dame Syracuse Virginia Virginia
Joanna Boyles	North Carolina Notre Dame Notre Dame Notre Dame
Joanna Boyles Sabrina Flores Kaela Little Katie Naughton Cari Roccaro Brittany VanRueden Courtney Brosnan Taylor Haenlin Morgan Brian Danielle Colaprico Makenzy Doniak	
Joanna Boyles	North Carolina
Joanna Boyles	Morth Carolina Notre Dame Notre Dame Notre Dame Notre Dame Notre Dame Notre Dame Syracuse Syracuse Virginia Virginia Virginia Virginia Virginia Tyriginia Tech
Joanna Boyles	Morth Carolina Notre Dame Notre Dame Notre Dame Notre Dame Notre Dame Syracuse Syracuse Virginia Virginia Virginia Virginia Tech Virginia Tech Virginia Tech
Joanna Boyles	Morth Carolina Notre Dame Notre Dame Notre Dame Notre Dame Notre Dame Syracuse Syracuse Virginia Virginia Virginia Virginia Virginia Tech Virginia Tech Virginia Tech Virginia Tech
Joanna Boyles	Morth Carolina Notre Dame Notre Dame Notre Dame Notre Dame Notre Dame Notre Dame Syracuse Syracuse Virginia Virginia Virginia Virginia Tech
Joanna Boyles Sabrina Flores Kaela Little Katie Naughton Cari Roccaro Brittany VanRueden Courtney Brosnan Taylor Haenlin Morgan Brian Danielle Colaprico Makenzy Doniak Brittany Ratcliffe Candace Cephers Jordan Coburn Shannon Mayrose Ashley Meier Murielle Tiernan	Morth Carolina Notre Dame Notre Dame Notre Dame Notre Dame Notre Dame Syracuse Syracuse Virginia Virginia Virginia Virginia Tech

ALL-ACC FIRST TEAM

Stephanie McCaffrey, F	Boston College
Kailen Sheridan, GK	Clemson
Dagny Brynjarsdottir, MF	Florida State
Kristin Grubka, D	Florida State
Katie Bowen, D	North Carolina
Satara Murray, D	North Carolina
Cari Roccaro, MF	Notre Dame
Morgan Brian, MF	Virginia
Danielle Colaprico, MF	Virginia
Makenzy Doniak, F	Virginia
Murielle Tiernan, F	Virginia Tech

ALL-ACC SECOND TEAM

Hayley Dowd, F	Boston College
Catrina Atanda, MF	Clemson
Christina Gibbons, MF	Duke
Toni Payne, MF	Duke
Jamia Fields, MF	Florida State
Cassie Miller, GK	Florida State
Joanna Boyles, MF	North Carolina
Morgan Andrews, MF	Notre Dame
Katie Naughton, D	Notre Dame
Emily Sonnett, D	Virginia
Ashley Meier, MF	Virginia Tech

ALL-ACC THIRD TEAM

Gabby Byorth, D	Clemson
Berglind Thorvaldsdottir, F	Florida State
Isabella Schmid, MF	Florida State
Emily Bruder, F	North Carolina
Megan Buckingham, F	North Carolina
Lauren Bohaboy, F	Notre Dame
Kaela Little, GK	Notre Dame
Brittany Ratcliffe, F	Virginia
Candace Cephers, MF	Virginia Tech
Jordan Coburn, D	Virginia Tech
Shannon Mayrose, F	Virginia Tech

ALL-ACC FRESHMEN TEAM

Allyson Swaby, D	Boston College
Ashton Miller, MF	Duke
Salma Anastasio, F	Clemson
Shannon Horgan, F	Clemson
Imani Dorsey, F	Duke
Emma Koivisto, D	Florida State
Megan Buckingham, F	North Carolina
Jessie Scarpa, D	North Carolina
Sabrina Flores, D	Notre Dame
Courtney Brosnan, GK	Syracuse
Madi Convers, MF	

OFFENSIVE PLAYER OF THE YEAR Dagny Brynjarsdottir.....Florida State

MIDFIELDER OF THE YEAR

Danielle Colaprico..... Virginia

DEFENSIVE PLAYER OF THE YEAR

.....Florida State

FRESHMAN OF THE YEAR

Megan Buckingham.....North Carolina

COACH OF THE YEAR Florida State Mark Krikorian

SCHOLAR-ATHLETE OF THE YEAR



2014 ACC STAT LEADERS

INDIVIDUAL STATISTICS - ALL GAMES	7. MacKenzie Moranz-SU	8 34	9 .791	ASSISTS PER GAME		
SHOTS PER GAME	8. Alex Johnson-BC	15 55	15 .786	## Team	GP	No. Avg/G
## Player-Team GP No. Avg/G	9. Kaylyn Smith-VT	9 26	8 .765	1. Florida State	26	90 3.46
1. Dagny Brynjarsdottir-FS 23 87 3.78 2. Makenzy Doniak-VA 26 96 3.69	10. Ali Kershner-DU	17 42	13 .764	Virginia Virginia Tech	26 22	84 3.23 49 2.23
 Makenzy Doniak-VA Hayley Dowd-BC 46 3.69 42 3.26 	SAVES PER GAME			4. North Carolina	20	39 1.95
4. Stephanie McCaffrey-BC 19 61 3.21	## Player-Team	GP	No. Avg/G	5. Clemson	19	34 1.79
5. Morgan Andrews-ND 22 67 3.05	Taylor Francis-UP Courtney Brosnan-SU	18 11	120 6.67 68 6.18	6. Notre Dame 7. Duke	22 18	28 1.27 22 1.22
6. Riley Ridgik-WF 16 48 3.00 7. Cheyna Williams-FS 26 76 2.92	Courtney Broshan-SU Mackenzie Stelljes-ST	15	72 4.8	8. Boston College	19	23 1.21
8. Summer Green-NC 19 55 2.89	4. Emilly Lillard-ÚM	18	80 4.44	9. Pitt	18	18 1.00
9. Toni Payne-DU 18 52 2.89	5. MacKenzie Moranz-SU	8	34 4.25	10. NC State	19	18 0.95
10. Anna Gilbertson-ND 22 63 2.86	6. Lindsay Preston-WF 7. Alex Johnson-BC	17 15	72 4.24 55 3.67	11. Syracuse 12. Wake Forest	19 17	17 0.89 15 0.88
POINTS PER GAME	8. Kaela Little-ND	21	72 3.43	13. Miami	18	11 0.61
## Player-Team GP G A P Avg/G	9. Kaylyn Smith-VT	9	26 2.89	14. Louisville	18	10 0.56
1. Makenzy Doniak-VA 26 20 11 51 1.96	10. Paige Brown-UL	18	46 2.56	GOALS ALLOWED		
2. Morgan Brian-VA 18 10 14 34 1.89 3. Hayley Dowd-BC 19 15 3 33 1.74	SHUTOUTS PER GAME			## Team	GP	No. Avg/G
4. Dagny Brynjarsdottir-FS 23 16 6 38 1.65	## Player-Team	GP Shute		1. Florida State	26	9 0.35
5. Murielle Tiernan-VT 22 14 6 34 1.55	1. Cassie Miller-FS	26	19 0.73 12 0.57	2. Clemson	19	10 0.53
6. Cheyna Williams-FS 26 14 6 34 1.31 7. Danielle Colaprico-VA 26 6 19 31 1.19	Kaela Little-ND Kailen Sheridan-CU	21 18	12 0.57 8 0.44	North Carolina Virginia	20 26	15 0.75 16 0.62
8. Berglind Thorvaldsdottir-FS 24 12 4 28 1.17	4. Caroline Kelly-VT	16	7 0.44	5. Notre Dame	22	18 0.82
Roosa Arvas-UP 18 9 3 21 1.17	5. Alex Johnson-BC	15	5 0.33	Virginia Tech	22	18 0.82
10. Toni Payne-DU 18 7 5 19 1.06	Paige Brown-UL 7. Lindsay Preston-WF	18 17	6 0.33 5 0.29	7. Duke 8. Louisville	18 18	23 1.28 25 1.39
GOALS PER GAME	8. Courtney Brosnan-SU	11	3 0.27	9. Syracuse	19	26 1.37
## Player-Team GP No. Avg/G	9. MacKenzie Moranz-SU	8	2 0.25	10. Boston College	19	27 1.42
1. Hayley Dowd-BC 19 15 0.79	10. Morgan Stearns-VA	25	6 0.24	11. Pitt 12. Wake Forest	18 17	28 1.56 29 1.71
 Makenzy Doniak-VA Dagny Brynjarsdottir-FS 16 0.70 	TEAM STATISTICS - AL	LL GAMES	i	13. Miami	18	38 2.11
4. Murielle Tiernan-VT 22 14 0.64	SHOTS			14. NC State	19	45 2.37
5. Morgan Brian-VA 18 10 0.56	## Team		No. Avg/G			
6. Cheyna Williams-FS 26 14 0.54	 Virginia Florida State 	26 26	529 20.35 487 18.73	GOALS AGAINST AVERAGE		Minutes GaAvg
7. Berglind Thorvaldsdottir-FS 24 12 0.50 Roosa Arvas-UP 18 9 0.50	3. Notre Dame	22	372 16.91	1. Florida State	26 9	2375:24 0.34
9. Catrina Atanda-CU 19 9 0.47	4. Virginia Tech	22	350 15.91	2. Clemson	19 10	1770:00 0.51
10. Stephanie Skilton-SU 19 8 0.42	5. North Carolina	20	318 15.90	3. Virginia	26 16	2340:00 0.62
ASSISTS PER GAME	6. Clemson 7. Duke	19 18	312 16.42 289 16.06	4. North Carolina 5. Notre Dame	20 15 22 18	1881:58 0.72 2030:27 0.8
## Player-Team GP No. Avg/G	8. Boston College	19	243 12.79	6. Virginia Tech	22 18	1982:58 0.82
1. Morgan Brian-VA 18 14 0.78	9. Wake Forest	17	217 12.76	7. Duke	18 23	1641:21 1.26
2. Danielle Colaprico-VA 26 19 0.73	10. Louisville 11. Syracuse	18 19	197 10.94 192 10.11	8. Syracuse 9. Louisville	19 26 18 25	1807:58 1.29 1664:52 1.35
3. Megan Campbell-FS 21 12 0.57 4. Carson Pickett-FS 26 13 0.50	12. NC State	19	189 9.95	10. Boston College	19 27	1737:21 1.4
5. Makenzy Doniak-VA 26 11 0.42	13. Pitt	18	163 9.06	11. Pitt	18 28	1637:16 1.54
6. Joanna Boyles-NC 20 8 0.40	14. Miami	18	155 8.61	12. Wake Forest 13. Miami	17 29	1600:00 1.63
7. Stephanie McCaffrey-BC 19 7 0.37 8. Jamia Fields-FS 25 8 0.32	POINTS			13. Miami 14. NC State	18 36 19 45	1640:00 1.98 1756:00 2.31
9. Summer Green-NC 19 6 0.32	## Team	GP	No. Avg/G	The free state	1, 10	1,00,00 2,01
Lauren Bernard-BC 19 6 0.32	1. Virginia	26	260 10.00	SAVES	an.	
Shannon Horgan-CU 19 6 0.32	2. Florida State3. Virginia Tech	26 22	230 8.85 173 7.86	## Team 1. Pitt	GP 18	No. Avg/G 123 6.83
GAME-WINNING GOALS	4. Clemson	19	104 5.47	2. NC State	19	104 5.47
## Player-Team GP No. Avg/G	5. North Carolina	20	101 5.05	3. Syracuse	19	103 5.42
1. Roosa Arvas-UP 18 5 0.28	6. Notre Dame	22	100 4.55	4. Boston College	19	82 4.32
Hayley Dowd-BC 19 5 0.26 Murielle Tiernan-VT 22 5 0.23	7. Boston College 8. Duke	19 18	91 4.79 66 3.67	5. Miami 6. Notre Dame	18 22	80 4.44 75 3.41
Dagny Brynjarsdottir-FS 23 5 0.22	9. Syracuse	19	59 3.11	7. Wake Forest	17	73 4.29
Cheyna Williams-FS 26 5 0.19	10. Pitt 11. Wake Forest	18 17	52 2.89 51 3.00	Duke North Carolina	18 20	65 3.61 60 3.00
GOALS AGAINST AVG	12. NC State	17	50 2.63	10. Virginia Tech	20	59 2.68
## Player-Team GP GA Minutes GaAvg	13. Miami	18	43 2.39	11. Louisville	18	47 2.61
1. Cassie Miller-FS 26 9 2375:02 0.34	14. Louisville	18	36 2.00	12. Florida State	26	46 1.77
2. Lindsey Harris-NC 18 5 881:31 0.51	GOALS PER GAME			13. Virginia 14. Clemson	26 19	43 1.65 41 2.16
3. Kailen Sheridan-CU 18 10 1603:00 0.56 4. Morgan Stearns-VA 25 14 1983:00 0.64	## Team	GP	No. Avg/G	14. Cienison	19	41 2.10
5. Caroline Kelly-VT 16 10 1309:05 0.69	1. Virginia	26	88 3.38	SHUTOUTS		
6. Kaela Little-ND 21 16 1940:02 0.74	2. Virginia Tech	22	62 2.82	## Team		hutouts Avg/G
7. Bryane Heaberlin-NC 20 10 1000:02 0.9 8. Ali Kershner-DU 17 13 1235:00 0.95	3. Florida State 4. Clemson	26 19	70 2.69 35 1.84	 Florida State Virginia Tech 	26 22	19 0.73 12 0.55
9. MacKenzie Moranz-SU 8 9 792:14 1.02	5. Boston College	19	34 1.79	Notre Dame	22	12 0.55
10. Alex Johnson-BC 15 15 1280:03 1.05	6. Notre Dame	22	36 1.64	Virginia	26	12 0.46
CAVE DED CENTA CE	7. North Carolina 8. Duke	20 18	31 1.55 22 1.22	5. Clemson 6. North Carolina	19 20	11 0.58 8 0.4
SAVE PERCENTAGE ## Player-Team GP Saves GA SavePct	9. Syracuse	19	21 1.11	7. Boston College	20 19	7 0.37
1. Lindsey Harris-NC 18 30 5 .857	10. Wake Forest	17	18 1.06	8. Louisville	18	6 0.33
2. Cassie Miller-FS 26 44 9 .830	11. Pitt	18	17 0.94	Duke	18	6 0.33
3. Taylor Francis-UP 18 120 26 .822 4. Kaela Little-ND 21 72 16 .818	12. Miami 13. NC State	18 19	16 0.89 16 0.84	10. Wake Forest Syracuse	17 19	5 0.29 5 0.26
4. Raeia Little-ND 21 /2 16 .818 5. Courtney Brosnan-SU 11 68 17 .800	14. Louisville	18	13 0.72	12. Pitt	18	4 0.22
Kailen Sheridan-CU 18 40 10 .800				13. Miami	18	2 0.11
	222222222			14. NC State	19	1 0.05



ALL-TIME OPPONENT RECORDS

ALABAMA-BIRMINGHAM3-0	UCF11-3-1	DUKE 11-8-4, 8-8-4
Home 1-0 • Away 2-0 • Neutral 0-0	Home 7-1 • Away 4-2-1 • Neutral 0-0	Home 8-3 • Away 1-5-4 • Neutral 2-0
1997 - Florida St. 1, UAB 0	1998 - UCF 1, Florida St. 0	1995 - Duke 2, FLORIDA ST. 0
2009 - FLORIDA ST. 8, UAB 0	2000 - FLORIDA ST. 3, UCF 1	1996 - DUKE 3, Florida St. 0
2011 - Florida St. 4, UAB 0	2001 - Florida St. 5, UCF 0	1997 - Duke 3, FLORIDA ST. 2 (ot)
	2002 - FLORIDA ST. 3, UCF 1	1998 - DUKE 0, Florida St. 0 (2 ot)
APPALACHIAN STATE2-0	2003 - Florida St. 3, UCF 0	1999 - Duke 3, FLORIDA ST. 1
Home 1-0 • Away 1-0 • Neutral 0-0	2004 - UCF 3, FLORIDA ST. 2	2000 - DUKE 3, Florida St. 2
1996 - FLORIDA ST. 4, App. St. 0	2005 - Florida St. 3, UCF 0	2001 - FLORIDA ST. 3, Duke 2 (ot)
1997 - Florida St. 2, APP. St. 0	2006 - FLORIDA ST. 2, UCF 0	2002 - DUKE 1, Florida St. 1 (2 ot)
A DATE CONTACT OF THE PARTY OF	2007 - Florida St. 3, UCF 3 (20t)	2003 - FLORIDA ST. 3, Duke 0
ARIZONA STATE2-0	2008 - FLORIDA ST. 5, UCF 0	2004 - DUKE 2, Florida St. 0
Home 1-0 • Away 1-0 • Neutral 0-0	2009 - UCF 1, Florida St. 0 (20t)	2005 - FLORIDA ST. 2, Duke 1 (20t)
2004 - FLORIDA ST. 3, Arizona State 2	2010 - FLORIDA ST. 3, UCF 1	2006 - DUKE 3, Florida St. 1
2006 - Florida St. 1, ARIZONA STATE 0 (ot)	2012 - Florida St. 1, UCF 0	2006 - Florida St. 2, Duke 0 (ACC - Cary, N.C.)
ADVANCAC	2013 - FLORIDA ST. 1, UCF 0 (ot)	2007 - Florida St. 1, DUKE 1 (20t)
ARKANSAS	2014 - FLORIDA ST. 1, UCF 0 (NCAA)	2008 - FLORIDA ST. 5, Duke 2
Home 1-0 • Away 1-0 • Neutral 0-0	THE CITADEL 1.0	2009 - Florida St. 0, DUKE 0 (20t)
2010 - FLORIDA ST. 1, Arkansas 0 (ot)	THE CITADEL1-0	2009 - Florida St. 2, Duke 0 (ACC - Cary, N.C.)
2012 - Florida St. 1, ARKANSAS 0	Home 1-0 • Away 0-0 • Neutral 0-0	2010 - FLORIDA ST. 3, Duke 1
AUBURN9-2	2005 - FLORIDA ST. 5, Citadel 0	2011 - DUKE 2, Florida St. 1
Home 5-0 • Away 3-1 • Neutral 1-1	CLEMSON 14-7-3, 12-5-2	2012 - FLORIDA ST. 1, Duke 0 2013 - Florida St. 2, DUKE 1
1995 - Auburn 1, Florida St. 0 (at Athens, Ga.)	Home 7-2-1 • Away 6-5-1 • Neutral 1-0-1	2013 - Florida St. 2, DCRE 1 2013 - FLORIDA ST. 2, Duke 0 (ACC 1st Rd)
1998 - FLORIDA ST. 6, Auburn 1	1995 - CLEMSON 6, Florida St. 0	2014 - FLORIDA ST. 2, DUKE 0
1999 - Florida St. 4, AUBURN 0	1996 - FLORIDA ST. 1, Clemson 0	2014 - PLORIDA 31. 2, DURE 0
2001 - Florida St. 1, Auburn 0 (NCAA - Clemson, S.C.)	1997 - CLEMSON 2, Florida St. 1	EAST CAROLINA1-0
2002 - FLORIDA ST. 2, Auburn 1 (NCAA)	1998 - Clemson 2, FLORIDA ST. 0	Home 0-0 • Away 1-0 • Neutral 0-0
2003 - FLORIDA ST. 2, Auburn 1 (NCAA)	1999 - CLEMSON 4, Florida St. 0	1996 - Florida St. 1, EAST CAROLINA 0
2007 - FLORIDA ST. 3, Auburn 0	2000 - Clemson 3, FLORIDA ST. 2	1330 Tionau du 1, Enor d'incelli aro
2008 - Florida St. 3, AUBURN 0	2000 - CLEMSON 2, Florida St. 0 (NCAA)	ELON COLLEGE1-0
2008 - Florida St. 1, AUBURN 0 (NCAA)	2001 - Florida St. 3, CLEMSON 2	Home 1-0 • Away 0-0 • Neutral 0-0
2010 - AUBURN 3, Florida St. 2 (20t)	2001 - CLEMSON 1, Florida St. 0 (NCAA)	1997 - FLORIDA ST. 3, Elon 0
2013 - FLORIDA ST. 4, Auburn 1	2002 - FLORIDA ST. 4, Clemson 3 (ot)	
	2003 - Florida St. 1, CLEMSON 0	FLORIDA10-12
BOSTON COLLEGE 12-1-2, 8-1-1	2004 - FLORIDA ST. 2, Clemson 1	Home 4-6 • Away 6-6 • Neutral 0-0
Home 8-0 • Away 3-1-1 • Neutral 1-0-1	2004 - Clemson 2, Florida St. 2 (20t ACC - Cary, N.C.)	1995 - FLORIDA 4, Florida St. 0
2004 - Florida State 0, Boston College 0 (20t, NCAA -	2005 - Florida St. 3, CLEMSON 0	1996 - Florida 3, FLORIDA ST. 0
Gainesville, Fla.)	2005 - Florida St. 4, Clemson 0 (ACC - Cary, N.C.)	1997 - FLORIDA 6, Florida St. 0
2005 - FLORIDA ST. 3, Boston College 0	2006 - FLORIDA ST. 0, Clemson 0 (20t)	1998 - Florida 2, FLORIDA ST. 0
2006 - Florida St. 0, BOSTON COLLEGE 0 (20t)	2006 - FLORIDA ST. 2, Clemson 1 (NCAA)	1999 - FLORIDA 5, Florida St. 1
2007 - FLORIDA ST. 1, Boston College 0	2007 - Florida St. 2, CLEMSON 0	2000 - FLORIDA ST. 3, Florida 2
2007 - Florida St. 1, Boston College 0 (ACC - Lake Buena Vista, Fla.)	2008 - FLORIDA ST. 4, Clemson 0	2000 - Florida St. 2, FLORIDA 1 (NCAA)
2008 - Florida St. 1, BOSTON COLLEGE 0	2009 - Florida St. 5, CLEMSON 1	2001 - FLORIDA 2, Florida St. 0
2008 - FLORIDA ST. 1, Boston College 0 (NCAA)	2010 - FLORIDA ST. 3, Clemson 0	2002 - FLORIDA ST. 2, Florida 1
2009 - FLORIDA ST. 3, Boston College 2	2011 - Florida St. 6, CLEMSON 2	2003 - FLORIDA 2, Florida St. 0
2010 - Florida St. 1, BOSTON COLLEGE 0	2012 - FLORIDA ST. 7, Clemson 0	2003 - Florida St. 2, FLORIDA 1 (NCAA)
2011 - FLORIDA ST. 1, Boston College 0	2013 - Florida St. 1, CLEMSON 1 (20t)	2004 - Florida 2, FLORIDA ST. 1
2012 - BOSTON COLLEGE 3, Florida St. 2		2005 - Florida St. 4, FLORIDA 2
2012 - FLORIDA ST. 4, Boston College 0 (ACC 1st Rd)	COLLEGE OF CHARLESTON1-0	2006 - FLORIDA ST. 1, Florida 0
2013 - FLORIDA ST. 4, Boston College 3	Home 1-0 • Away 0-0 • Neutral 0-0	2007 - FLORIDA 2, Florida St. 1
2013 - FLORIDA ST. 4, Boston College 0 (NCAA)	2012 - FLORIDA ST. 4, College of Charleston 0	2008 - Florida 1, FLORIDA ST. 0
2014 - Florida St. 2, BOSTON COLLEGE 0		2009 - Florida St. 1, FLORIDA 0 (ot)
	COLORADO1-0	2010 - Florida 2, FLORIDA ST. 1 (ot)
CALIFORNIA3-0	Home 1-0 • Away 0-0 • Neutral 0-0	2011 - Florida St. 3, FLORIDA 2
Home 3-0 • Away 0-0 • Neutral 0-0	2013 - FLORIDA ST. 4, Colorado 0 (NCAA)	2012 - FLORIDA ST. 1, Florida 0
2005 - FLORIDA ST. 2, California 1 (NCAA)		2013 - Florida St. 3, FLORIDA 0
2006 - FLORIDA ST. 3, California 1 (NCAA)	CONNECTICUT	2014 - Florida 2, FLORIDA STATE 1
2009 - FLORIDA ST. 3, California 0 (NCAA)	Home 1-0 • Away 1-1 • Neutral 1-1	FLORIDA ATLANTIC
	2002 - CONNECTICUT 1, Florida St. 0 (NCAA)	FLORIDA ATLANTIC
UCLA	2003 - Connecticut 2, Florida St. 0 (NCAA - at Cary, N.C.)	Home 1-0 • Away 1-0 • Neutral 1-0
Home 0-0 • Away 0-0 • Neutral 0-2	2007 - FLORIDA ST. 3, Connecticut 2 (20t) (NCAA)	2003 - FLORIDA ST. 7, Florida Atlantic 0
2005 - UCLA 4, Florida St. 0 (NCAA - College Station, Texas)	2008 - Florida St. 3, Connecticut 0 (at University Park, Pa.)	2005 - Florida St. 3, Florida Atlantic 0 (NCAA - Gainesville, Fla.)
2013 - UCLA 1, Florida St. 0 (ot, NCAA - Cary, N.C.)	2014 - Florida St. 3, CONNECTICUT 2	2006 - Florida St. 2, FLORIDA ATLANTIC 1
CAL CTATE BULLEDTON	DARTMOUTH	ELODIDA CHI E COACT
CAL STATE FULLERTON1-0	DARTMOUTH1-0	FLORIDA GULF COAST1-0
Home 1-0 • Away 0-0 • Neutral 0-0	Home 1-0 • Away 0-0 • Neutral 0-0	Home 1-0 • Away 0-0 • Neutral 0-0
2012 - FLORIDA ST. 2, Cal State Fullerton 1	2003 - FLORIDA ST. 5, Dartmouth 0 (NCAA)	2008 - FLORIDA ST. 4, Florida Gulf Coast 0

CAL STATE NORTHRIDGE Home 0-0 • Away 0-0 • Neutral 1-0

2007 - Florida St. 6, Cal St. Northridge 1(at Portland, Ore.)



2009 - FLORIDA ST. 7, Jacksonville 0

2011, '13, '14 ACC CHAMPIONS ~ 2009, '12, '14 ACC REGULAR SEASON CHAMPIONS

ALL-TIME OPPONENT RECORDS

DI ODIDA DIFERNATIONA	I THE CHECK THE COMMENT	I AMPOND
FLORIDA INTERNATIONAL6-0	JACKSONVILLE STATE1-0	MERCER5-0
Home 4-0 • Away 2-0 • Neutral 0-0	Home 1-0 • Away 0-0 • Neutral 0-0	Home 3-0 • Away 2-0 • Neutral 0-0
1998 - FLORIDA ST. 1, Florida International 0 (20t)	1996 - FLORIDA ST. 4, Jacksonville St. 0	1998 - Florida St. 4, MERCER 3
1999 - Florida St. 3, FLORIDA INTERNATIONAL 0	T-137010	1999 - FLORIDA ST. 4, Mercer 1
2000 - FLORIDA ST. 4, Florida International 1	KANSAS1-1	2005 - FLORIDA ST. 2, Mercer 0
2001 - Florida St. 4, FLORIDA INTERNATIONAL 1	Home 1-0 • Away 0-1 • Neutral 0-0	2010 - Florida St. 3, MERCER 0
2004 - FLORIDA ST. 1, Florida International 0	2001 - FLORIDA ST. 4, Kansas 1	2011 - FLORIDA ST. 4, Mercer 0
2008 - FLORIDA ST. 5, Florida International 0	2003 - KANSAS 3, Florida St. 0	MIANT 14.2.10.1
FRANCIS MARION1-0	L'ENTRIEC AND CETATE	MIAMI14-3, 10-1
Home 1-0 • Away 0-0 • Neutral 0-0	KENNESAW STATE1-0 Home 1-0 • Away 0-0 • Neutral 0-0	Home 7-1 • Away 7-2 • Neutral 0-0
2007 - FLORIDA ST. 10, Francis Marion 0	2007 - FLORIDA ST. 3, Kennesaw St. 0 (NCAA)	1998 - MIAMI 4, Florida St. 2 1999 - Miami 3, FLORIDA ST. 0
2007 I BORRETTOTI TO, FRANCIO FRANCIO	2007 - PLOKIDA 31. 3, Kellilesaw 3t. 0 (NCAA)	2000 - Florida St. 3, MIAMI 1
FURMAN2-1	LSU2-1-1	2001 - FLORIDA ST. 3, Miami 1
Home 2-0 • Away 0-1 • Neutral 0-0	Home 2-1 • Away 0-0-1 • Neutral 0-0	2002 - Florida St. 2, MIAMI 1
1996 - FLORIDA ST. 4, Furman 0	1995 - Florida St. 1, Louisiana St. 1 (called in second ot)	2003 - FLORIDA ST 7, Miami 1
1997 - FURMAN 2, Florida St. 1	1997 - FLORIDA ST. 3, Louisiana St. 0	2004 - Florida St.1, MIAMI 0
1998 - FLORIDA ST. 4, Furman 2	2002 - Louisiana St. 2, FLORIDA ST. 1	2005 - Florida St. 3, MIAMI 1
	2007 - FLORIDA ST. 4, Louisiana St. 0 (NCAA)	2006 - FLORIDA ST. 2, Miami 0
GEORGE MASON2-0		2007 - FLORIDA ST. 4, Miami 1
Home 1-0 • Away 1-0 • Neutral 0-0	LOUISVILLE3-0, 1-0	2008 - Florida St. 2, MIAMI 0
2001 - FLORIDA ST. 3, George Mason 2	Home 2-0 • Away 0-0 • Neutral 1-0	2009 - FLORIDA ST. 4, Miami 1
2002 - Florida St. 3, GEORGE MASON 1	2001 - FLORIDA ST. 3, Louisville 2	2010 - Florida St. 2, MIAMI 0
	2011 - Florida St. 2, Louisville 0 (NCAA - Memphis, Tenn.)	2011 - FLORIDA ST. 4, Miami 2
GEORGIA2-2	2014 - FLORIDA ST. 6, Louisville 0	2012 - MIAMI 1, Florida St. 0
Home 2-0 • Away 0-2 • Neutral 0-0		2013 - FLORIDA ST. 4, Miami 0
1995 - GEORGIA 5, Florida St. 4	LOYOLA COLLEGE (MD)2-0	2014 - Florida St. 3, MIAMI 0
1998 - GEORGIA 2, Florida St. 0	Home 1-0 • Away 0-0 • Neutral 1-0	
1999 - FLORIDA ST. 2, Georgia 0	2001 - FLORIDA ST. 2, Loyola 0	MIDDLE TENNESSEE STATE1-0
2004 - FLORIDA ST. 1, Georgia 0	2006 - Florida St. 3, Loyola 1 (at Tempe, Ariz.)	Home 1-0 • Away 0-0 • Neutral 0-0
CEODOLA COLUENEDNI		2010 - FLORIDA ST. 3, Middle Tennessee St. 0 (NCAA)
GEORGIA SOUTHERN0-1	LOYOLA MARYMOUNT1-0	
Home 0-1 • Away 0-0 • Neutral 0-0	Home 0-0 • Away 1-0 • Neutral 0-0	MINNESOTA2-0
1995 - Georgia Southern 2, FLORIDA ST. 1	2005 - Florida St. 2, Loyola Marymount 1 (20t)	Home 1-0 • Away 1-0 • Neutral 0-0
GEORGIA STATE1-0-1		2012 - Florida St. 3, MINNESOTA 2
Home 0-0-1 • Away 0-0 • Neutral 1-0	MARQUETTE2-1	2014 - FLORIDA ST. 4, Minnesota 1
1996 - Florida St. 2, Georgia State 1 (at Atlanta, Ga.)	Home 2-0 • Away 0-0 • Neutral 0-1	
1998 - FLORIDA ST. 1, Georgia State 1 (20t)	1995 - Marquette 1, Florida St. 0 (at Clemson, S.C.)	MISSISSIPPI3-0-1
, , , , , , , , , , , , , , , , , , , ,	2010 - FLORIDA ST. 3, Marquette 0 (NCAA)	Home 3-0 • Away 0-0 • Neutral 0-0-1
GONZAGA1-0	2011 - FLORIDA ST. 3, Marquette 1	1996 - Florida St. 2, Mississippi 2 (at Atlanta, Ga.)
Home 0-0 • Away 0-0 • Neutral 1-0	MADVI AND 12.0.1.11.7.1	2002 - FLORIDA ST. 2, Mississippi 0 (NCAA)
2010 - Florida St. 2, Gonzaga 0 (Pulman, Wash.)	MARYLAND	2003 - FLORIDA ST. 2, Mississippi 1
	Home 6-5 • Away 5-3-1 • Neutral 2-0 1995 - Maryland 5, FLORIDA ST. 1	2013 - FLORIDA ST. 3, Mississippi 1 (NCAA)
ILLINOIS2-0	1996 - MARYLAND 2, Florida St. 0	MISSISSIPPI VALLEY STATE2-0
Home 1-0 • Away 0-0 • Neutral 1-0	1997 - Maryland 4, FLORIDA ST. 0	Home 1-0 • Away 0-0 • Neutral 1-0
2005 - Florida St. 2, Illinois 1 (NCAA - Gainesville, Fla.)	1998 - Florida St. 3, MARYLAND 2 (ot)	2008 - Florida St. 7, Mississippi Valley St. 0 (NCAA - Auburn, Ala.)
2006 - FLORIDA ST. 1, Illinois 0 (NCAA)	1999 - Maryland 1, FLORIDA ST. 0	2012 - FLORIDA ST. 6, Mississippi Valley St. 0 (NCAA)
	2000 - MARYLAND 2, Florida St. 0	2012 12014211011 of Mississippi valley on a (iverlif)
IOWA STATE1-0	2001 - FLORIDA ST. 2, Maryland 0	MISSOURI0-1-1
Home 0-0 • Away 0-0 • Neutral 1-0	2001 - Florida St. 7, Maryland 2 (ACC - Winston-Salem, N.C.)	Home 0-0-1 • Away 0-1 • Neutral 0-0
1995 - Florida St. 4, Iowa St. 1 (at Lincoln, Neb.)	2002 - Florida St. 1, MARYLAND 0	2000 - MISSOURI 2, Florida St. 1
IACKSON STATE 1.0	2002 - Maryland 4, FLORIDA ST. 2 (ACC)	2002 - FLORIDA ST. 2, Missouri 2 (20t)
JACKSON STATE1-0 Home 1-0 • Away 0-0 • Neutral 0-0	2003 - FLORIDA ST. 2, Maryland 1	
2012 - FLORIDA ST. 5, Jackson St. 0	2003 - Florida St. 1, Maryland 0 (ACC - Cary, N.C.)	NEBRASKA0-1
2012 1201421101. 3, juckson ot. 0	2004 - Florida St. 1, MARYLAND 1 (20t)	Home 0-0 • Away 0-1 • Neutral 0-0
JACKSONVILLE13-1	2005 - FLORIDA ST. 3, Maryland 1	1995 - NEBRASKA 6, Florida St. 0
Home 9-1 • Away 4-0 • Neutral 0-0	2006 - Florida St. 1, MARYLAND 0	
1995 - FLORIDA ST. 11, Jacksonville 0	2007 - FLORIDA ST. 2, Maryland 0	NEW MEXICO1-0
1996 - Florida St. 11, JACKSONVILLE 0	2008 - Florida St. 1, MARYLAND 0 (ot)	Home 1-0 • Away 0-0 • Neutral 0-0
1998 - Jacksonville 2, FLORIDA ST. 1	2009 - FLORIDA ST. 2, Maryland 1	2011 - FLORIDA ST. 1, New Mexico 0
1999 - Florida St. 4, JACKSONVILLE 1	2010 - MARYLAND 2, Florida St. 1	
2000 - FLORIDA ST. 3 , Jacksonville 0	2011 - Maryland 3, FLORIDA ST. 0	NORTH CAROLINA6-24-3, 4-14-2
2000 - FLORIDA ST. 4, Jacksonville 1 (NCAA)	2012 - FLORIDA ST. 1, Maryland 0	Home 3-7 • Away 2-7-3 • Neutral 1-10
2001 - Florida St. 5, JACKSONVILLE 1	2013 - FLORIDA ST. 2, Maryland 1	1995 - NORTH CAROLINA 3, Florida St. 1 (ot)
2002 - FLORIDA ST. 3, Jacksonville 1	ACD CONTROL	1995 - North Carolina 9, Florida St. 0 (ACC - College Park, Md.)
2003 - Florida St. 3, JACKSONVILLE 1	MEMPHIS1-0	1996 - North Carolina 9, FLORIDA ST. 0
2004 - FLORIDA ST. 5, Jacksonville 0	Home 0-0 • Away 0-0 • Neutral 1-0	1996 - North Carolina 7, Florida St. 1 (ACC - Clemson, S.C.)
2005 - FLORIDA ST. 7, Jacksonville 0	1995 - Florida St. 3, Memphis 1 (at Baton Rouge, La.)	1997 - NORTH CAROLINA 9, Florida St. 0
2006 - FLORIDA ST. 3, Jacksonville 0		1997 - North Carolina 5, Florida St. 0 (ACC - Winston-Salem, N.C.)
2006 - FLORIDA ST. 6, Jacksonville 0 (NCAA)	222222222222222222222222222222222222222	1998 - North Carolina 7, FLORIDA ST. 0 1999 - North Carolina 9, Florida St. 0 (Winston-Salem, N.C.)
2009 - FLORIDA ST 7 Jacksonville 0	Ta v a v a v a v a v a v a v a v a v a v	1 1/2 - I voi di Caronna 2, l'Iorida 3t. 0 (Willston-Saleni, N.C.)



ALL-TIME OPPONENT RECORDS

1999 - NORTH CAROLINA 4, Florida St. 0 (ACC)	NOTRE DAME4-3, 1-0	SOUTH ALABAMA7-0
2000 - FLORIDA ST. 3, North Carolina 2 (20t)	Home 2-1 • Away 0-1 • Neutral 2-1	Home 5-0 • Away 2-0 • Neutral 0-0
2000 - North Carolina 3, Florida St. 0 (ACC - Durham, N.C.)	2006 - Notre Dame 2, Florida St. 1 (NCAA - Cary, N.C.)	1996 - Florida St. 3, SOUTH ALABAMA 0
2001 - NORTH CAROLINA 4, Florida St. 1	2007 - Florida St. 3, Notre Dame 2 (NCAA - College Station, Texas)	1997 - FLORIDA ST. 2, South Alabama 1
2001 - North Carolina 4, Florida St. 0 (ACC - Winston-Salem, N.C.)	2008 - NOTRE DAME, 2, Florida St. 0 (NCAA)	1999 - FLORIDA ST. 5, South Alabama 1
2002 - North Carolina 5, FLORIDA ST. 1	2009 - Notre Dame 2, FLORIDA ST. 0 (NCAA)	2000 - Florida St. 2, SOUTH ALABAMA 0
2003 - NORTH CAROLINA 1, Florida St. 0	2012 - FLORIDA ST. 1, Notre Dame 0 (NCAA)	2009 - FLORIDA ST. 8, South Alabama 0
2003 - North Carolina 3, Florida St. 2 (ACC - Cary, N.C.)	2013 - FLORIDA ST. 2, Notre Dame 1 (20t)	2013 - FLORIDA ST. 5, South Alabama 0 (NCAA)
2004 - North Carolina 4, FLORIDA ST. 0	2014 - Florida St. 3, Notre Dame 1 (ACC - Greensboro, N.C.)	2014 - FLORIDA ST. 5, South Alabama 0 (NCAA)
2005 - North Carolina 4, FLORIDA ST. 1		
2005 - Florida St. 1, NORTH CAROLINA 1 (20t, NCAA)	OHIO STATE0-1	SOUTH CAROLINA1-0-1
2006 - NORTH CAROLINA 2, Florida St. 1	Home 0-0 • Away 0-0 • Neutral 0-1	Home 1-0 • Away 0-0 • Neutral 0-0-1
2006 - North Carolina 2, Florida St. 1 (ot, ACC - Cary, N.C.)	2000 - Ohio St. 2, Florida St. 1 (at Columbia, Mo.)	2008 - Florida St. 3, South Carolina 3 (20t, at Auburn, Ala.)
2007 - North Carolina 2, FLORIDA ST. 1 (ot)		2014 - FLORIDA ST. 5, South Carolina 0 (NCAA)
2007 - North Carolina 1, Florida St. 0 (ACC - Lake Buena Vista, Fla.)	OKLAHOMA2-0	
2008 - Florida St. 2, NORTH CAROLINA 2 (20t)	Home 1-0 • Away 1-0 • Neutral 0-0	USF8-0-1
2009 - FLORIDA ST. 3, North Carolina 2 (20t)	2013 - FLORIDA ST. 1, Oklahoma 0	Home 4-0-1 • Away 4-0 • Neutral 0-0
2009 - North Carolina 3, Florida St. 0 (ACC - Cary, N.C.)	2014 - Florida St. 1, OKLAHOMA 0	1997 - Florida St. 1, USF 0
· · · · · · · · · · · · · · · · · · ·	2014 - Florida St. 1, OKLAHOWA 0	
2010 - NORTH CAROLINA 1, Florida St. 0		1998 - FLORIDA ST. 1, USF 1 (2ot)
2011 - North Carolina 2, FLORIDA ST. 0	OKLAHOMA STATE1-0-1	1999 - Florida St. 1, USF 0
2011 - Florida St. 1, NORTH CAROLINA 0 (20t, ACC 1st Rd)	Home 0-0-1 • Away 1-0 • Neutral 0-0	2000 - FLORIDA ST. 2, USF 1 (20t)
2012 - Florida St. 1, NORTH CAROLINA 0	2013 - FLORIDA ST. 1, Oklahoma St. 1 (20t)	2001 - Florida St. 1, USF 0
2013 - FLORIDA ST. 1, North Carolina 0	2014 - Florida St. 2, OKLAHOMA ST. 1 (20t)	2002 - FLORIDA ST. 3, USF 2
2013 - Florida St. 2, North Carolina 1 (ot, ACC - Cary, N.C.)		2003 - Florida St. 3, USF 0
2014 - Florida St. 1, NORTH CAROLINA 1 (20t)	OREGON2-0	2004 - FLORIDA ST. 2, USF 0
	Home 1-0 • Away 1-0 • Neutral 0-0	2010 - FLORIDA ST. 2, USF 1 (NCAA)
UNC CHARLOTTE0-1	2000 - Florida St. 1, OREGON 0	
Home 0-0 • Away 0-0 • Neutral 0-1	2002 - FLORIDA ST. 2, Oregon 1	SOUTHEASTERN LOUISIANA1-0
2002 - Charlotte 4, Florida St. 3 (at Miami, Fla.)	2002 - 1 LORIDIT 31. 2, Olegon 1	
2002 - Charlotte 4, Florida St. 5 (at Miann, Fia.)	ODECOM CTATE	Home 1-0 • Away 0-0 • Neutral 0-0
INIC CREENICRORO	OREGON STATE	2009 - FLORIDA ST. 4, SE Louisiana 1 (NCAA)
UNC GREENSBORO0-1	Home 1-0-1 • Away 2-0 • Neutral 0-0	
Home 0-0 • Away 0-1 • Neutral 0-0	2000 - Florida St. 2, OREGON ST. 1	SOUTHERN CALIFORNIA2-2
1997 - UNC GREENSBORO 3, Florida St. 2	2002 - FLORIDA ST. 0, Oregon St. 0 (20t)	Home 1-1 • Away 1-0 • Neutral 0-1
	2011 - Florida St. 1, OREGON ST. 0	2003 - Southern California 2, FLORIDA ST. 1
NC STATE 15-3-2, 15-3-2	2013 - FLORIDA ST. 1, Oregon St. 0	2004 - FLORIDA ST. 2, Southern California 1
Home 8-0-1 • Away 7-3-1 • Neutral 0-0		2005 - Florida St. 4, SOUTHERN CALIFORNIA 0
1995 - NC STATE 3, Florida St. 0	PENN STATE2-2	2007 - Southern California 2, Florida St. 0 (NCAA - College Station, Texas)
1996 - FLORIDA ST. 4, NC State 2	Home 1-1 • Away 1-0 • Neutral 0-1	
1997 - NC STATE 4, Florida St. 1	2003 - Penn St. 2, FLORIDA ST. 1	ST. JOHN'S1-0
1998 - NC STATE 2, Florida St. 1	2008 - Florida St. 4, PENN ST. 1	Home 1-0 • Away 0-0 • Neutral 0-0
1999 - FLORIDA ST. 2, NC State 2 (20t)	2009 - FLORIDA ST. 2, Penn St. 1	2014 - FLORIDA ST. 4, St John's 0
	2012 - Penn St. 2, Florida St. 1 (ot, NCAA - San Diego, Calif.)	2014 - 1 EORIDA 31. 4, 31 Johns 0
2000 - NC STATE 0, Florida St. 0 (20t)	2012 - Feilii St. 2, Fiorida St. 1 (ot, NCAA - Saii Diego, Caiii.)	CTANFORD
2001 - FLORIDA ST. 2, NC State 1 (ot)	NAME OF THE OWNER	STANFORD1-2
2002 - Florida St. 5, NC STATE 1	PITTSBURGH2-0, 2-0	Home 0-0 • Away 0-1 • Neutral 1-1
2003 - FLORIDA ST. 1, NC State 0	Home 1-0 • Away 1-0 • Neutral 0-0	2010 - STANFORD 5, Florida St. 0 (NCAA)
2004 - Florida St. 3, NC STATE 2	2013 - FLORIDA ST. 4, Pittsburgh 0	2011 - Stanford 3, Florida St. 0 (NCAA - Kennesaw, Ga.)
2005 - FLORIDA ST. 3, NC State 1	2014 - Florida St. 3, PITTSBURGH 0	2014 - Florida St. 2, Stanford 0 (NCAA - Boca Raton, Fla.)
2006 - Florida St. 2, NC STATE 0		
2007 - FLORIDA ST. 4, NC State 1	PORTLAND3-3	STETSON8-0
2008 - Florida St. 5, NC STATE 2	Home 2-0 • Away 0-2 • Neutral 1-1	Home 5-0 • Away 3-0 • Neutral 0-0
2009 - FLORIDA ST. 2, NC State 0	2001 - Portland 3, Florida St. 1 (at Winston-Salem, N.C.)	1997 - FLORIDA ST. 3, Stetson 0
2010 - Florida St. 4, NC STATE 1	2006 - FLORIDA ST. 2, Portland 1	1998 - Florida St. 4, STETSON 0
2011 - FLORIDA ST. 2, NC State 0	2007 - PORTLAND 2, Florida St. 1 (ot)	1999 - Florida St. 4, STETSON 0
2012 - Florida St. 2, NC STATE 0	2011 - PORTLAND 2, Florida St. 1	2004 - FLORIDA ST. 1, Stetson 0 (ot)
2013 - FLORIDA ST. 1, NC State 0	2011 - Florida St. 3, Portland 1 (NCAA - Memphis, Tenn.)	2006 - FLORIDA ST. 2, Stetson 1
2014 - Florida St. 4, NC STATE 0	2014 - FLORIDA ST. 1, Portland 0	2009 - Florida St. 3, STETSON 0
		2010 - FLORIDA ST. 6, Stetson 0
NORTH FLORIDA3-0	SAMFORD1-0	2014 - FLORIDA ST. 7, Stetson 0
Home 2-0 • Away 1-0 • Neutral 0-0	Home 1-0 • Away 0-0 • Neutral 0-0	
1996 - Florida St. 4, NORTH FLORIDA 1	2011 - FLORIDA ST. 2, Samford 0 (NCAA)	SYRACUSE3-0, 2-0
2007 - FLORIDA ST. 7, North Florida 0		Home 1-0 • Away 1-0 • Neutral 1-0
2011 - FLORIDA ST. 5, North Florida 0	SAN DIEGO STATE1-0	1998 - Florida St. 3, Syracuse 2 (at Athens, Ga.)
	Home 0-0 • Away 0-0 • Neutral 1-0	2013 - Florida St. 1, SYRACUSE 0 (ot)
NORTHEASTERN1-0	2003 - Florida St. 6, San Diego St. 1 (at Lawrence, Kan.)	2014 - FLORIDA ST. 2, Syracuse 0
Home 1-0 • Away 0-0 • Neutral 0-0		
2014 - FLORIDA ST. 3, Northeastern 0 (NCAA)	SANTA CLARA0-1	TENNESSEE1-1
1 LONDI OL S, NOTHICASICIII O (NOAA)	Home 0-0 • Away 0-0 • Neutral 0-1	Home 1-0 • Away 0-1 • Neutral 0-0
	•	1
	2001 - Santa Clara 4, Florida St. 1 (at Winston-Salem, N.C.)	1996 - FLORIDA ST. 5, Tennessee 0
		1997 - TENNESSEE 4, Florida St. 1



ALL-TIME OPPONENT RECORDS

TEXAS1-0	WASHINGTON STATE2-
Home 1-0 • Away 0-0 • Neutral 0-0	Home 1-0 • Away 1-0 • Neutral 0-0
2007 - FLORIDA ST. 4, Texas 0 (NCAA)	2009 - FLORIDA ST. 4, Washington St. 1
	2010 - Florida St. 1, WASHINGTON ST. 0
TEXAS A&M3-1	
Home 3-0 • Away 0-1 • Neutral 0-0	WAKE FOREST 9-11-5, 7-10-
1999 - TEXAS A&M 2, Florida St. 1	Home 5-3 • Away 1-7-2 • Neutral 2-1-3
2000 - FLORIDA ST. 4, Texas A&M 1	1995 - WAKE FOREST 4, Florida St. 1
2009 - FLORIDA ST. 2, Texas A&M 1 (2ot, NCAA)	1996 - Wake Forest 1, FLORIDA ST. 0
2012 - FLORIDA ST. 4, Texas A&M 0 (NCAA)	1997 - WAKE FOREST 2, Florida St. 1
	1998 - Wake Forest 3, FLORIDA ST. 1
TEXAS TECH1-0	1999 - WAKE FOREST 2, Florida St. 1
Home 1-0 • Away 0-0 • Neutral 0-0	2000 - FLORIDA ST. 2, Wake Forest 0
2012 - FLORIDA ST. 3, Texas Tech 2 (2ot, NCAA)	2000 - Florida St. 1, Wake Forest 1 (20t, ACC - Durham, N.C.)
TROV	2001 - WAKE FOREST 4, Florida St. 2
TROY1-0	2002 - Wake Forest 3, FLORIDA ST. 2 (20t)
Home 1-0 • Away 0-0 • Neutral 0-0	2003 - WAKE FOREST 0, Florida St. 0 (20t)
2007 - FLORIDA ST. 8, Troy 0	2003 - Florida St. 2, Wake Forest 1 (ACC - Cary, N.C.)
VIRGINIA 6-18-4, 2-15-3	2004 - FLORIDA ST. 1, Wake Forest 0 2005 - FLORIDA ST. 4, Wake Forest 1
Home 3-6-2 • Away 0-8-1 • Neutral 3-3-1	2006 - Florida St. 3, WAKE FOREST 2
1995 - VIRGINIA 6, Florida St. 0	2006 - Florida St. 0, Wake Forest 0 (20t, ACC - Cary, N.C.)
1996 - Virginia 3, FLORIDA ST. 1	2007 - WAKE FOREST 3, Florida St. 2
1997 - VIRGINIA 2, Florida St. 1	2007 - Florida St. 5, Wake Forest 2 (ACC - Lake Buena Vista, Fla.)
1998 - Virginia 4, FLORIDA ST. 3 (ot)	2008 - FLORIDA ST. 5, Wake Forest 0
1998 - Virginia 2, Florida St. 0 (ACC - Orlando, Fla.)	2009 - WAKE FOREST 3, Florida St. 0
1999 - VIRGINIA 1, Florida St. 0	2010 - FLORIDA ST. 1, Wake Forest 0 (ot)
2000 - Virginia 1, FLORIDA ST. 0	2010 - Wake Forest 3, Florida St. 1 (ACC - Cary, N.C.)
2001 - VIRGINIA 3, Florida St. 2	2011 - WAKE FOREST 2, Florida St. 0
2001 - Florida St. 0, Virginia 0 (4ot, ACC - Winston-Salem, N.C.)	2011 - Florida St. 1, Wake Forest 1 (20t, ACC - Cary, N.C.)
2002 - Virginia 2, FLORIDA ST. 1	2012 - FLORIDA ST. 1, Wake Forest 0
2003 - VIRGINIA 3, Florida St. 2	2013 - Florida St. 0, WAKE FOREST 0 (20t)
2004 - Virginia 1, FLORIDA ST. 0	
2005 - VIRGINIA 1, Florida St. 0	WEST FLORIDA2-
2005 - Virginia 2, Florida St. 0 (ACC - Cary, N.C.)	Home 1-0 • Away 1-0 • Neutral 0-0
2006 - FLORIDA ST. 0, Virginia 0 (20t)	1995 - FLORIDA ST. 5, West Florida 1
2007 - Florida St. 1, VIRGINIA 1 (20t)	1996 - Florida St. 4, WEST FLORIDA 1
2008 - Virginia 1, FLORIDA ST. 0	
2009 - VIRGINIA 1, Florida St. 0	WEST VIRGINIA1-
2010 - FLORIDA ST. 0, Virginia 0 (20t)	Home 0-0 • Away 1-0 • Neutral 0-0
2011 - VIRGINIA 4, Florida St. 3 (ot)	2003 - Florida St. 3, WEST VIRGINIA 2 (NCAA)
2011 - Florida St. 2, Virginia 1 (ACC - Cary, N.C.)	
2011 - FLORIDA ST. 3, Virginia 0 (NCAA)	WOFFORD1-
2012 - FLORIDA ST. 1, Virginia 0 (ot)	Home 1-0 • Away 0-0 • Neutral 0-0
2012 - Virginia 4, Florida St. 2 (ACC - Cary, N.C.)	1997 - FLORIDA ST. 5, Wofford 1
2013 - VIRGINIA 1, Florida St. 0 (ot)	MINICHT CTATE
2014 - FLORIDA ST. 1, Virginia 0	WRIGHT STATE1-
2014 - Florida St. 1, Virginia 0 (ACC - Greensboro, N.C.)	Home 1-0 • Away 0-0 • Neutral 0-0 1999 - FLORIDA ST. 3, Wright St. 0
2014 - Florida St. 1, Virginia 0 (NCAA - Boca Raton, Fla.)	1999 - PLORIDA 31. 3, Wright 3t. 0
VIRGINIA TECH15-0-1, 11-0	All CAPS denotes home team
Home 6-0 • Away 5-0 • Neutral 4-0-1	First record indicates all-time record vs. opponent
2002 - Florida St. 1, Virginia Tech 0 (at Miami, Fla.)	Second record indicates ACC regular season record vs. opponent
2004 - FLORIDA ST. 1 Virginia Tech 0	
2005 - Florida St. 3, VIRGINIA TECH 0	
2006 - FLORIDA ST. 2 Virginia Tech 1	
2007 - Florida St. 1, VIRGINIA TECH 0	
2008 - FLORIDA ST. 3, Virginia Tech 1	
2008 - Florida St. 0, Virginia Tech 0 (20t, ACC - Cary, N.C.)	
2009 - Florida St. 2, VIRGINIA TECH 1	
2009 - Florida St. 2, Virginia Tech 0 (ACC - Cary, N.C.)	
2010 - FLORIDA ST. 2, Virginia Tech 0	
2011 - Florida St. 2, VIRGINIA TECH 0	
2012 - FLORIDA ST. 1, Virginia Tech 0	
2013 - Florida St. 2, VIRGINIA TECH 1	
2013 - Florida St. 1, Virginia Tech 0 (ACC - Cary, N.C.)	
2013 - Florida St. 3, Virginia Tech 2 (NCAA - Cary, N.C.)	
2014 - FLORIDA ST. 2, Virginia Tech 1	
	1



SEMINOLE RECORDS

GAME	APPEARANCES	
104	Kristin Grubka	11-14
103	Jamia Fields	
100	Katrin Schmidt	
98	Tiffany McCarty 08-09,	
97	India Trotter	
96	Amanda DaCosta	
96	Ines Jaurena	
96	Kelly Rowland	
96	Toni Pressley	
96	Kelsey Wys	
	STARTS	
100	Katrin Schmidt	05.09
96	Kelly Rowland	03-00
96 96	Kelsey Wys	10 12
96 95	Ines Jaurena	00 13
95 95	Tiffans McCarter 09 00	11 12
	Tiffany McCarty 08-09,	02.00
95	India Trotter	03-00
94	Tiana Brockway	09-12
94	Amanda DaCosta	0/-10
94	Kassey Kallman	
91	Tori Huster	08-11
DOINTS		
POINTS		11 12
150	Tiffany McCarty (63g, 24a) 08-09,	11-12
111	Dagny Brynjarsdottir (44g, 23a)	11-14
102	Cindy Schofield (40g, 22a)	
94	Mami Yamaguchi (32g, 30a)	
85	Jessica Price (25g, 35a) 08-09,	
78	Sanna Talonen (34g, 10a)	07-08
75	Maren Vik Edvardsen (28g, 19a)	
70	Leah Gallegos (28g, 14a)	02-04
70	Selin Kuralay (29g, 12a)	05-06
69	Camie Bybee (24g, 21a)	01-04
GOALS		
63	Tiffany McCarty 08-09,	11 12
44	Dagny Brynjarsdottir	11-12
40	Cindy Schofield	00 02
34	Sanna Talonen	
32	Mami Yamaguchi	07-00
	Calin Variables	05-07
29 28	Selin Kuralay	03-00
	Leah Gallegos	
28	Maren Vik Edvardsen	
25	Jessica Price	
24	Camie Bybee	
24	India Trotter	03-06
ASSIST	re	
35	Jessica Price	11_12
30	Jamia Fields	
30	Mami Yamaguchi	
25	Megan Campbell	12 14
25 25	Amber Tollefson	
25 24	Amanda DaCosta	
24 24		
	Tiffany McCarty	
23	Dagny Brynjarsdottir	
22	Cindy Schofold	
22	Cindy Schofield	99-02

CAREER RECORDS

GAME.	WINNING GOALS	
19	Dagny Brynjarsdottir11-14	1
14	Tiffany McCarty 08-09, 11-12	2
12	Sanna Talonen 07-08	
11	Leah Gallegos02-04	
11	Selin Kuralay05-06	
11	Jessica Price 08-09, 11-12	
11	Cindy Schofield	
8	Amanda DaCosta07-10	
8	Ines Jaurena	
8	Jez Ratliff	
8 8	Kelly Rowland	
8	Mami Yamaguchi 05-07	
GAMF-	WINNING ASSISTS	
12	Jessica Price	,
10	Megan Campbell13-14	Ŀ
10	Amber Tollefson	3
10	Mami Yamaguchi 05-07	7
10	Amanda DaCosta07-10	
MULTI-	GOAL GAMES	
13	Tiffany McCarty 08-09, 11-12	2
9	Sanna Talonen 07-08	3
6	Dagny Brynjarsdottir11-14	Ł
6	Leah Gallegos	;
6	Selin Kuralay05-06	í
6	Cindy Schofield)
SHOTS		
283	Tiffany McCarty (63 goals) 08-09, 11-12	2
232	Dagny Brynjarsdottir (44 goals) 11-14	
218	Mami Yamaguchi (32 goals) 05-07	
207	Cindy Schofield (40 goals)99-02	
202	Selin Kuralay (29 goals) 05-06	
197	Leah Gallegos (28 goals)	
194	India Trotter (24 goals)	
183	Camie Bybee (24 goals)	ŀ
161	Tori Huster (20 goals)	
154	Kelly Rowland (17 goals))
	KEEPING (CAREER)	
MINUT	Kelsey Wys10-13	,
8518 5926		
3926 4647	Ali Mims	
4449	Erin McNulty	
3923	Joy McKenzie 01-04	1
	Joy IVERCHZIE	Е
WINS	W. 1 10. 10. 10. 10. 10. 10. 10. 10. 1	
74	Kelsey Wys	
46	Ali Mims	
36 26	Erin McNulty	
26	Melissa Juhl	
SAVES		
297	Melissa Juhl (120 GA)95-98	2
297	Kelsey Wys (70 GA) 10-13	,
235	Ali Mims (61 GA)01, 04-06	, (
204	Sarah Crawford (50 GA))
176	Jamie Gurtov (69 GA)96-99	
SHUTO	UTS	
45.0	Kelsey Wys10-13	3
21.5	Ali Mims	
19.0	Cassie Miller2014	
13.5	Joy McKenzie01-04	
13.0	Melissa Juhl	
13.0	Erin McNulty07-09	
	•	

	S AGAINST AVERAGE (min 2000 minute	s)
0.34	Cassie Miller (9 GA, 2375 min)	2014
0.70	Kate Milstead (17 GA, 2199 min)	
0.74	Kelsey Wys (70 GA, 8518 min)	
0.91	Erin McNulty (45 GA, 4449 min)	
0.93	Ali Mims (61 GA, 5926 min)01	, 04-06
START	·c	
96	Kelsey Wys	10-13
61	Ali Mims01	10-13
57	Melissa Juhl	95-98
52	Erin McNulty	. 07-09
41	Joy McKenzie	. 01-04
41	Kerry York	01-04
	•	
	IDUAL SEASON RECORDS	
POINT		200
66	Mami Yamaguchi (24g, 18a)	
42	Tiffany McCarty (18g, 10a)	2011
42 42	Jessica Price (16g, 10a) Cindy Schofield (17g, 8a)	2009
42	Sanna Talonen (18g, 6a)	2007
41	Selin Kuralay (16g, 9a)	2007 2005
41	Tiffany McCarty (17g, 7a)	2009
39	Leah Gallegos (18g, 3a)	2003
39	Tiffany McCarty (17g, 5a)	2012
38	Dagny Brynjarsdottir (16g, 6a)	2014
GOALS		
24	Mami Yamaguchi	2007
18	Leah Gallegos	
18	Tiffany McCarty	2011
18	Sanna Talonen	2007
17	Tiffany McCarty	2012
17 16	Cindy Schofield	2014
16	Selin Kuralay	2005
16	Jessica Price	
16	Sanna Talonen	
ASSIS		
18	Mami Yamaguchi	
13	Megan Campbell	
13	Carson Pickett	
12 11	Megan Campbell Amber Tollefson	
10	Jessica Price	
10	Katrin Schmidt	
10	Julia Schnugg	
10	Maren Vik Edvardsen	
	ATTEMPTED	
109	Leah Gallegos (18 goals)	
108	Selin Kuralay (13 goals)	2006
108	Mami Yamaguchi (24 goals)	
94 87	Selin Kuralay (16 goals) Dagny Brynjarsdottir (16 goals)	
80	Tiffany McCarty (18 goals)	2014
76	Cheyna Williams (14 goals)	
75	Cindy Schofield (15 goals)	
74	Dagny Brynjarsdottir (14 goals)	2013
73	Camie Bybee (8 goals)	
73	Tiffany McCarty (11 goals)	
	S ON GOAL	2005
60 50	Leah Gallegos (18 goals)	2003
50 50	Dagny Brynjarsdottir (16 goals)	
50 49	Mami Yamaguchi (24 goals) Tiffany McCarty (18 goals)	2007 2011
49	Tiffany McCarty (17 goals)	2011 2000
47	Cindy Schofield (15 goals)	2009 2002
42	Cindy Schofield (17 goals)	
30	Selin Kuralay (16 goals)	2005

SEMINOLE RECORDS

39	Tiffany McCarty (11 goals)		MOST			GOAL	KEEPING.	
38	Selin Kuralay (13 goals)	2006	24	Cassie Miller		WINS		
			23	Kelsey Wys		24	Cassie Miller	2014
	WINNING GOALS		19	Ali Mims		18	Erin McNulty	2007
8	Jessica Price		19	Kelsey Wys		16	Kelsey Wys	2010
	Dagny Brynjarsdottir		18	Ali Mims		8	Ali Mims	
7	Leah Gallegos		18	Erin McNulty	2007 & 2009	7	Kerry York	2001
6	Selin Kuralay	2005						
6	Kelley Poole		MOST	LOSSES		GOALS	AGAINST AVERAGE	
6	Cindy Schofield	2001	12	Melissa Juhl	1997	0.34	Cassie Miller	2014
6	Sanna Talonen	2007 & 2008	11	Jamie Gurtov		0.76	Kelsey Wys	
			10	Melissa Juhl		0.94	Erin McNulty	
GAME-	WINNING ASSISTS		8	Sarah Crawford		1.59	Ali Mims	
7	Jessica Price	2012	7	Melissa Juhl		1.67	Kerry York	
6	Megan Campbell	2014	'	Trichou juiii			,	
5	Becky Edwards	2006				SHUT	NITE	
5	Amber Tollefson		MOST			19.0	Cassie Miller	2014
4	Megan Campbell	2013	4	Ali Mims		12.0	Kelsey Wys	
4	Amanda DaCosta		3	Jamie Gurtov		8.0	Erin McNulty	
4	Jamia Fields		3	Joy McKenzie	2004	3.0	Kerry York	
4	Michaela Hahn		3	Erin McNulty	2007	2.5	Ali Mims	
4	Jessica Price		3	Kate Milstead		2.3	7111 14111113	2001
4	Kelly Rowland		3	Kelsey Wys	2013	SAVES	•	
4	Lauren Switzer		3	Kerry York	2002			1005
4	Maren Vik Edvardsen					155	Melissa Juhl	
4	Cheyna Williams		FRES	HMAN RECORDS		91	Kelsey Wys	
4			SHOTS			84 62	Erin McNulty	
4	Mami Yamaguchi	2003	l		2000		Ali Mims	
	GOAL GAMES		73	Tiffany McCarty		54	Kerry York	2001
-		2002	68	Sanna Talonen				
5	Leah Gallegos		64	Leah Gallegos		CARE	ER RECORDS (ACC GA	AMES)
5	Selin Kuralay		62	Emma Breland		POINT	S	
5	Sanna Talonen		53	Julia Schnugg	2003	55	Tiffany McCarty (22g, 11a)	08-09, 11-12
5	Mami Yamaguchi	2007				44	Dagny Brynjarsdottir (18g	8a)11-14
^^*	VEEDING (STAGE)		POINT	S		26	Cindy Schofield (11g, 4a)	
	KEEPING (SEASON)		42	Sanna Talonen	2007	26	Sanna Talonen (12g, 2a)	07-08
MINUT	_		31	Emma Breland	2000	24	Marta Bakowska-Mathews	
2614	, ,		28	Tiffany McCarty	2008	24	Tori Huster (9g, 6a)	
2375			27	Camie Bybee	2001	24	Mami Yamaguchi (9g, 6a).	
2355	5:28 Ali Mims	2006	24	Kasey McCall			mann ramagaem (5g, 6a).	
2309	9:43 Erin McNulty	2007		,		GOALS	•	
2273	3:02 Sarah Crawford	2000	GOALS	•		1		00 00 11 12
				Sanna Talonen	2007	22	Tiffany McCarty	
SAVES			18			18	Dagny Brynjarsdottir	
155	Melissa Juhl	1995	12	Emma Breland		12	Sanna Talonen	
139	Sarah Crawford	2000	11	Tiffany McCarty	2008	11	Cindy Schofield	99-02
108	Jamie Gurtov	1998	10	Camie Bybee		10	Marta Bakowska-Mathews	
98	Kerry York		9	Kasey McCall	1996	10	Selin Kuralay	
	Kelsey Wys					10	Berglind Thorvaldsdottir	13-14
	,,		ASSIS					
SHUTO	UTS		10	Julia Schnugg	2003	ASSIS	TS	
19.0	Cassie Miller	2014	9	Amanda DaCosta	2007	14	Jamia Fields	11-14
15.0	Kelsey Wys		8	Becky Edwards		11	Megan Campbell	
12.0	Kelsey Wys		8	Mami Yamaguchi		11	Tiffany McCarty	
11.0	Ali Mims		7	Emma Breland	2000	11	Casey Short	
10.0	Kate Milstead		7	Camie Bybee	2001	9	Carson Pickett	
10.0	Kelsey Wys		7	Nickolette Driesse		9	Jessica Price	
10.0	Reisey wys	2012	7	Leah Gallegos		1	jessica i rice	00-07, 11-12
CONCE	CUTIVE SHUTOUT MINUTES					CARAE	WINNING COALS	
		2012	CARAE	WINNING COALC			-WINNING GOALS	
788:4	, ,		_	-WINNING GOALS	2005	9	Dagny Brynjarsdottir	
739:2	, ,		6	Sanna Talonen		6	Mami Yamaguchi	
630:0			5	Emma Breland		5	Ines Jaurena	
589:0			3	Camie Bybee		5	Tiffany McCarty	
469:0	07 Kate Milstead	2008	3	Amanda DaCosta		4	Marta Bakowska-Mathews	
0011-	ACAINCT AVERAGE		3	Leah Gallegos	2002	4	Selin Kuralay	
	AGAINST AVERAGE					4	Sanna Talonen	07-08
	m 1000 minutes)		GAME	-WINNING ASSISTS				
0.34	Cassie Miller (9 GA, 2375 min)		5	Becky Edwards				
0.55	Kelsey Wys (16 GA, 2614 min)		4	Mami Yamaguchi	2005			
0.65	Ali Mims (17 GA, 2355 min)		3	Nickolette Driesse	2013			
0.68	Kate Milstead (15 GA, 1992 min)		3	Leah Gallegos				
0.70	Kelsey Wys (15 GA, 1936 min)	2012	3	Jez Ratliff				
			3	Casey Short				
			3	Sanna Talonen		10000		



SEMINOLE RECORDS

4	Tiffany McCarty	00 00 11 12
_	Decree Breez in a lettin	.00-09, 11-12
2	Dagny Brynjarsdottir	
2	Janice Cayman	
2	Leah Gallegos	
2	Selin Kuralay	
2	Sanna Talonen	07-08
2	Berglind Thorvaldsdottir	13-14
2	Amber Tollefson	00-03
SHOTS		
108	Tiffany McCarty	. 08-09, 11-12
90	Dagny Brynjarsdottir	11-14
85	Selin Kuralay	05-06
68	Mami Yamaguchi	05-07
66	Amanda DaCosta	07-10
GOAL	KEEPING (ACC CAREER)	
WINS		
29	Kelsey Wys	10-13
15	Ali Mims	01, 04-06
13	Erin McNulty	07-09
9	Joy McKenzie	01-04
9	Cassie Miller	2014
SHUT	DUTS	
20	Kelsey Wys	10-13
8	Cassie Miller	
7	Joy McKenzie	01-04
7	Ali Mims	
5	Erin McNulty	07-09
5	Kate Milstead	07-08
SAVES	;	
132	Kelsey Wys	10-13
95	Melissa Juhl	95-98
81	Ali Mims	
73	Sarah Crawford	
66	Jamie Gurtov	
CONS	ECUTIVE SHUTOUT MINUTES	
621:1		
532:2		
531:5		
469:0		
376:2		
SING	LE SEASON RECORDS	
	GAMES)	
POINT		
20	Tiffany McCarty (8g, 4a)	2009
19	Sanna Talonen (9g, 1a)	2008
17	Dagny Brynjarsdottir (7g, 3a)	
17	Tiffany McCarty (7g, 3a)	
15	Mami Yamaguchi (6g, 3a)	2007
15	Janice Cayman (6g, 3a)	2010
GOALS	3	
9	Sanna Talonen	
8	Tiffany McCarty	
7	Dagny Brynjarsdottir	
7	Tiffany McCarty	
6	Marta Bakowska-Mathews	
6	Dagny Brynjarsdottir	
6	Janice Cayman	
6	Cindy Schofield	
6	Mami Yamaguchi	2007

GAMF-	-WINNING GOALS
4	Mami Yamaguchi200
3	Marta Bakowska-Mathews201
3	Dagny Brynjarsdottir 2013 & 201
3	Selin Kuralay200
3	Jessica Price
3	Sanna Talonen 200
3	Samia faionen200
ASSIST	
6	Megan Campbell201
5	Megan Campbell201
5	Casey Short200
5	Sarah Wagenfuhr200
4	Marta Bakowska-Mathews201
4	Jamia Fields2011, 2012 & 201
4	Michaela Hahn201
4	Tiffany McCarty200
4	Carson Pickett201
4	Teresa Rivera
4	India Trotter200
4	Amber Tollefson200
CHILT	NUTO
SHUTO	
8	Cassie Miller201
6	Kelsey Wys2010, 2012 & 201
5	Kate Milstead 200
5	Ali Mims
4 4	Joy McKenzie
4	Erin McNulty200
CARE	ER RECORDS
	TOURNAMENT GAMES)
POINT	
28	Dagny Brynjarsdottir (10g, 8a)11-1
26	Tiffany McCarty (11g, 4a) 08-09, 11-1
22	Sanna Talonen (10g, 2a) 07-0
20	Jamia Fields (7g, 6a) 11-1
17	Jessica Price (5g, 7a) 08-09, 11-1
17	India Trotter (8g, 1a) 03-0
00410	
GOALS	
11	Tiffany McCarty
10	Dagny Brynjarsdottir 11-1
10	Sanna Talonen 07-0
8	India Trotter
7	Jamia Fields 11-1
ASSIS	rs
10	Megan Campbell 13-1
8	Dagny Brynjarsdottir 11-1
8	Mami Yamaguchi
7	Jessica Price
7	Katrin Schmidt
	-WINNING GOALS
4	Dagny Brynjarsdottir 11-1
4	Jessica Price 08-09, 11-1
4	India Trotter
3	Tiffany McCarty
3	Sanna Talonen 07-0
GAME-	-WINNING ASSISTS
5	Jessica Price
4	Katrin Schmidt
3	Amanda DaCosta 07-1
3	Selin Kuralay 05-0
3	Michaela Hahn 12-1

OVERT	IME GOALS	
2	Leah Gallegos	02-04
1	Tiffany McCarty 08-09,	
1	Jessica Price 08-09,	11-12
1	Sanna Talonen	07-08
1	Sama falonen	07-00
MULTI	-GOAL GAMES	
3	Sanna Talonen	07-08
2	Dagny Brynjarsdottir	11-14
2	Jamia Fields	11-14
2	Tiffany McCarty08-09,	
2	Cheyna Williams	
_	One your vi manis	201
MULTI	-ASSIST GAMES	
2	Megan Campbell	13-14
2	Jez Ratliff	01-04
2	Mami Yamaguchi	05-07
1	Emma Breland	2000
1	Dagny Brynjarsdottir	
1	Amanda DaCosta	07-10
1	Nickolette Driesse	
1	Jamia Fields	
1	Emma Koivisto	
1	Leah Gallegos	
1	Carson Pickett	
1	Jessica Price 08-09,	11-12
1	Katrin Schmidt	05-08
1	Lauren Switzer	07-09
SHOTS		
68	Dagny Brynjarsdottir	11-14
59	Tiffany McCarty 08-09,	11-12
37	India Trotter	03-06
37	Mami Yamaguchi	05-07
36	Sanna Talonen	07-08
CADE	ER GOALKEEPING	
_		
WINS	TOURNAMENT GAMES)	
16	Kelsey Wys	10 12
	Reisey wys	10-13
8	Erin McNulty	0/-09
8	Ali Mims01,	
6	Cassie Miller	
4	Joy McKenzie	01-04
SHUTO	OUTS	
9	Kelsey Wys	10-13
6	Cassie Miller	
3	Erin McNulty	
	Joy McKenzie	
2		
2	Kate Milstead	
2	Ali Mims01,	
2	Kerry York	01-03
SAVES		
63	Kelsey Wys	10-13
39	Ali Mims01,	
25	Joy McKenzie	
23	Erin McNulty	
20	Sarah Crawford	
	Returning Player	JJ-00



SEMINOLE RECORDS

YEAR SHOTS	LY LEADERS
1995	Lauren Lynch38
1996	Kelley Poole56
1997	Jill Ford31
1998	Jill Ford
1999	Marte Vik Edvardsen
2000 2001	Emma Breland
2001	Cindy Schofield
2003	Leah Gallegos
2004	Julia Schnugg53
2005	Selin Kuralay94
2006	Selin Kuralay108
2007	Mami Yamaguchi
2008	Tiffany McCarty
2009 2010	Tori Huster
2010	Tiffany McCarty
2012	Tiffany McCarty63
2013	Dagny Brynjarsdottir74
2014	Dagny Brynjarsdottir87
GOALS	•
1995	Alex Osorio/Lauren Lynch6
1996	Kellev Poole14
1997	Janna Walkup/Jill Ford5
1998	Maren Vik Edvardsen8
1999	Maren Vik Edvardsen
2000	Emma Breland
2001 2002	Cindy Schofield
2002	Leah Gallegos
2004	Julia Schnugg7
2005	Selin Kuralay16
2006	Selin Kuralay13
2007	Mami Yamaguchi24
2008	Sanna Talonen
2009	Tiffany McCarty
2010 2011	Janice Cayman
2011	Tiffany McCarty
2013	Dagny Brynjarsdottir14
2014	Dagny Brynjarsdottir16
ASSIS	TS
1995	Alex Osorio3
1996	Kasey McCall6
1997	Alex Osorio6
1998	Sally Shelgren5
1999	April Murphy/Angela Bonnafino7
2000	Emma Breland/Cindy Schofield
2001 2002	Maren Vik Edvardsen
2002	Amber Tollefson
2003	Kelly Rowland7
2005	Selin Kuralay/India Trotter9
2006	Becky Edwards8
2007	Mami Yamaguchi18
2008	Lauren Switzer9
2009	Jessica Price
2010 2011	Tori Huster
2011	Jessica Price
2012	Megan Campbell 13
2014	Carson Pickett
D0:	
POINT	~
1995 1996	Alex Osorio
1996 1997	Kelley Poole 29 Alex Osorio 12
1998	Maren Vik Edvardsen
1999	Maren Vik Edvardsen
2000	Emma Breland31
2001	Cindy Schofield42
2002	Cindy Schofield
2003	Leah Gallegos

2004	Julia Schnugg	. 17
2005	Selin Kuralay	.41
2006	Selin Kuralay	
2007	Mami Yamaguchi	
2008	Sanna Talonen	
2009	Jessica Price	
2010	Janice Cayman	
2011	Tiffany McCarty	
2012	Tiffany McCarty	
2013	Dagny Brynjarsdottir	
2014	Dagny Brynjarsdottir	
	·	
GAME	-WINNING GOALS	
1995	Alex Osorio/ Kelly McGrath	
	Lizzie Easton/ Kelly Huff	1
1996	Kelley Poole	€
1997	Janna Walkup	
1998	Sally Shelgren/Alex Osorio	
	Lauren Lynch/April Murphy	
	Rachael Watkin/Maren Vik Edvardsen	
	Heather Dyche	1
1999	Maren Vik Edvardsen	
2000	Emma Breland	5
2001	Cindy Schofield	€
2002	Cindy Schofield	4
2003	Leah Gallegos	
2004	Jez Ratliff	
2005	Selin Kuralay	€
2006	Selin Kuralay	5
2007	Sanna Talonen	
2008	Sanna Talonen	€
2009	Jessica Price	8
2010	Amanda DaCosta	
	Tori Huster/Toni Pressley	3
2011	Tiffany McCarty	
2012	Dagny Brynjarsdottir/Tiffany McCarty	5
2013	Dagny Drynjarsdottir	/
2013 2014	Dagny Brynjarsdottir Dagny Brynjarsdottir/Cheyna Williams	/
2014	Dagny Brynjarsdottir/Cheyna Williams	/
2014 GAME	Dagny Brynjarsdottir Williams -WINNING ASSISTS	5
2014	Dagny Brynjarsdottir Dagny Brynjarsdottir/Cheyna Williams -WINNING ASSISTS Alex Osorio	5
2014 GAME 1995	Dagny Brynjarsdottir	5
2014 GAME	Dagny Brynjarsdottir	1
2014 GAME 1995	Dagny Brynjarsdottir Dagny Brynjarsdottir/Cheyna Williams -WINNING ASSISTS Alex Osorio Erica Shuler Kasey McCall Lauren Lynch	1
2014 GAME 1995 1996	Dagny Brynjarsdottr — Dagny Brynjarsdottr/Cheyna Williams -WINNING ASSISTS Alex Osorio Erica Shuler — Kasey McCall Lauren Lynch — Alex Osorio	1
2014 GAME 1995 1996	Dagny Brynjarsdottr — Dagny Brynjarsdottr — Wilning Assists — Alex Osorio	1
2014 GAME 1995 1996 1997 1998	Dagny Brynjarsdottr — Dagny Brynjarsdottr/Cheyna Williams -WINNING ASSISTS Alex Osorio	2
2014 GAME 1995 1996	Dagny Brynjarsdottr Dagny Brynjarsdottr/Cheyna Williams -WINNING ASSISTS Alex Osorio Erica Shuler Kasey McCall Lauren Lynch Alex Osorio Alex Osorio Alex Osorio April Murphy	2
2014 GAME 1995 1996 1997 1998 1999	Dagny Brynjarsdottr Dagny Brynjarsdottr/Cheyna Williams -WINNING ASSISTS Alex Osorio Erica Shuler Kasey McCall Lauren Lynch Alex Osorio Alex Osorio Alex Osorio Alex Osorio Alex Osorio April Murphy Angela Bonnafino.	2
2014 GAME 1995 1996 1997 1998 1999 2000	Dagny Brynjarsdottr — Dagny Brynjarsdottr — Dagny Brynjarsdottr — Williams -WINNING ASSISTS Alex Osorio Erica Shuler — Kasey McCall Lauren Lynch Alex Osorio Alex Osorio Alex Osorio April Murphy — Angela Bonnafino Maren Vik Edvardsen	2
2014 GAME 1995 1996 1997 1998 1999 2000 2001	Dagny Brynjarsdottir/Cheyna Williams PWINNING ASSISTS Alex Osorio Erica Shuler Kasey McCall Lauren Lynch Alex Osorio Alex Osorio Alex Osorio Alex Osorio April Murphy Angela Bonnafino Maren Vik Edvardsen Maren Vik Edvardsen	1 2 2 3 3
2014 GAME 1995 1996 1997 1998 1999 2000 2001 2002	Dagny Brynjarsdottir Dagny Brynjarsdottir/Cheyna Williams -WINNING ASSISTS Alex Osorio Erica Shuler Kasey McCall Lauren Lynch Alex Osorio Alex Osorio Alex Osorio April Murphy Angela Bonnafino Maren Vik Edvardsen Maren Vik Edvardsen Amber Tollefson	2
2014 GAME 1995 1996 1997 1998 1999 2000 2001 2002 2003	Dagny Brynjarsdottir Dagny Brynjarsdottir/Cheyna Williams -WINNING ASSISTS Alex Osorio Erica Shuler Kasey McCall Lauren Lynch Alex Osorio Alex Osorio Alex Osorio April Murphy Angela Bonnafino Maren Vik Edvardsen Maren Vik Edvardsen Amber Tollefson Kelly Rowland	1 2 2 2 3 3 4 5 5 3 4 5 5 3 4 5 5 3 5
2014 GAME 1995 1996 1997 1998 1999 2000 2001 2002 2003 2004	Dagny Brynjarsdottir/Cheyna Williams PWINNING ASSISTS Alex Osorio Erica Shuler Kasey McCall Lauren Lynch Alex Osorio Alex Osorio Alex Osorio April Murphy Angela Bonnafino Maren Vik Edvardsen Maren Vik Edvardsen Marby Tollefson Kelly Rowland Kelly Rowland	1 2 2 3 2 3 4 5
2014 GAME 1995 1996 1997 1998 1999 2000 2001 2002 2003 2004 2005	Dagny Brynjarsdottir/Cheyna Williams PWINNING ASSISTS Alex Osorio Erica Shuler Kasey McCall Lauren Lynch Alex Osorio Alex Osorio Alex Osorio Alex Osorio April Murphy Angela Bonnafino Maren Vik Edvardsen Maren Vik Edvardsen Amber Tollefson Kelly Rowland Kelly Rowland Mami Yamaguchi	1 2 2 2 3 4
2014 GAME 1995 1996 1997 1998 1999 2000 2001 2002 2003 2004 2005 2006	Dagny Brynjarsdottir/Cheyna Williams PWINNING ASSISTS Alex Osorio Erica Shuler Kasey McCall Lauren Lynch Alex Osorio Alex Osorio Alex Osorio Alex Osorio April Murphy Angela Bonnafino Maren Vik Edvardsen Maren Vik Edvardsen Amber Tollefson Kelly Rowland Kelly Rowland Mami Yamaguchi Becky Edwards	2 2 3 3 3 3
2014 GAME 1995 1996 1997 1998 1999 2000 2001 2002 2003 2004 2005	Dagny Brynjarsdottir/Cheyna Williams PWINNING ASSISTS Alex Osorio Erica Shuler Kasey McCall Lauren Lynch Alex Osorio Alex Osorio Alex Osorio Alex Osorio April Murphy Angela Bonnafino Maren Vik Edvardsen Maren Vik Edvardsen Amber Tollefson Kelly Rowland Kelly Rowland Mami Yamaguchi Becky Edwards Katrin Schmidt	1 2 2 3 3 4 3 4 4 3 4 4 3 4 4 3 4 4 4 5 4 4 5 4 5 4 5 4 5 4 5 4 5
2014 GAME 1995 1996 1997 1998 1999 2000 2001 2002 2003 2004 2005 2006	Dagny Brynjarsdottir/Cheyna Williams PWINNING ASSISTS Alex Osorio Erica Shuler Kasey McCall Lauren Lynch Alex Osorio Alex Osorio Alex Osorio Alex Osorio April Murphy Angela Bonnafino Maren Vik Edvardsen Maren Vik Edvardsen Amber Tollefson Kelly Rowland Kelly Rowland Kelly Rowland Mami Yamaguchi Becky Edwards Katrin Schmidt Mami Yamaguchi	1 2 2 3 4
2014 GAME 1995 1996 1997 1998 1999 2000 2001 2002 2003 2004 2005 2006 2007	Dagny Brynjarsdottir/Cheyna Williams PWINNING ASSISTS Alex Osorio Erica Shuler Kasey McCall Lauren Lynch Alex Osorio Alex Osorio Alex Osorio Alex Osorio April Murphy Angela Bonnafino Maren Vik Edvardsen Maren Vik Edvardsen Amber Tollefson Kelly Rowland Kelly Rowland Kelly Rowland Mami Yamaguchi Becky Edwards Katrin Schmidt Mami Yamaguchi Sanna Talonen	1 2 2 3 3 3 4 4 4 5 3
2014 GAME 1995 1996 1997 1998 1999 2000 2001 2002 2003 2004 2005 2006 2007	Dagny Brynjarsdottir/Cheyna Williams PWINNING ASSISTS Alex Osorio Erica Shuler Kasey McCall Lauren Lynch Alex Osorio Alex Osorio Alex Osorio Alex Osorio April Murphy Angela Bonnafino Maren Vik Edvardsen Maren Vik Edvardsen Amber Tollefson Kelly Rowland Kelly Rowland Kelly Rowland Mami Yamaguchi Becky Edwards Katrin Schmidt Mami Yamaguchi Sanna Talonen Amanda DaCosta	1 2 2 3 4
2014 GAME 1995 1996 1997 1998 1999 2000 2001 2002 2003 2004 2005 2006 2007	Dagny Brynjarsdottir/Cheyna Williams PWINNING ASSISTS Alex Osorio Erica Shuler Kasey McCall Lauren Lynch. Alex Osorio Alex Osorio Alex Osorio Alex Osorio April Murphy Angela Bonnafino Maren Vik Edvardsen Maren Vik Edvardsen Maren Vik Edvardsen Kelly Rowland Kelly Rowland Mami Yamaguchi Becky Edwards Katrin Schmidt Mami Yamaguchi Sanna Talonen Amanda DaCosta Lauren Switzer	1 2 2 3 4 4 3 4 4 3 4
2014 GAME 1995 1996 1997 1998 1999 2000 2001 2002 2003 2004 2005 2006 2007	Dagny Brynjarsdottir/Cheyna Williams PWINNING ASSISTS Alex Osorio Erica Shuler Kasey McCall Lauren Lynch Alex Osorio Alex Osorio Alex Osorio Alex Osorio April Murphy Angela Bonnafino Maren Vik Edvardsen Maren Vik Edvardsen Maren Vik Edvardsen Kelly Rowland Kelly Rowland Kelly Rowland Mami Yamaguchi Becky Edwards Katrin Schmidt Mami Yamaguchi Sanna Talonen Amanda DaCosta Lauren Switzer Janice Cayman	1 2 2 3 3 4 3 4 3 4 2 3 4 2 3 4 2 3 4 2 3 4 2 3 4 2 3 4 2 3 4 2 4 2 3 4 2 3 4 2 3 4 2 3 4 2 4 3 4 3 4 3 4 3 4 3 4 3 4 3 4 4 3 4 4 3 4 4 3 4
2014 GAME 1995 1996 1997 1998 1999 2000 2001 2002 2003 2004 2005 2006 2007	Dagny Brynjarsdottir/Cheyna Williams PWINNING ASSISTS Alex Osorio Erica Shuler Kasey McCall Lauren Lynch Alex Osorio Alex Osorio Alex Osorio Alex Osorio April Murphy Angela Bonnafino Maren Vik Edvardsen Maren Vik Edvardsen Amber Tollefson Kelly Rowland Kelly Rowland Kelly Rowland Mami Yamaguchi Becky Edwards Katrin Schmidt Mami Yamaguchi Sanna Talonen Amanda DaCosta Lauren Switzer Janice Cayman Kassey Kallman	1 2 2 3 3 4 2 3 4 2 3 4 2 2 4 2 2 2 4 2 2 2 4 2
2014 GAME 1995 1996 1997 1998 1999 2000 2001 2002 2003 2004 2005 2006 2007	Dagny Brynjarsdottir/Cheyna Williams PWINNING ASSISTS Alex Osorio Erica Shuler Kasey McCall Lauren Lynch Alex Osorio Alex Osorio Alex Osorio April Murphy Angela Bonnafino Maren Vik Edvardsen Maren Vik Edvardsen Amber Tollefson Kelly Rowland Kelly Rowland Mami Yamaguchi Becky Edwards Katrin Schmidt Mami Yamaguchi Sanna Talonen Amanda DaCosta Lauren Switzer Janice Cayman Kassey Kallman Rachel Lim	1 2 2 3 3 4 2 3 4 2 3 4 2
2014 GAME 1995 1996 1997 1998 1999 2000 2001 2002 2003 2004 2005 2006 2007 2008 2009 2010	Dagny Brynjarsdottir/Cheyna Williams PWINNING ASSISTS Alex Osorio Erica Shuler Kasey McCall Lauren Lynch Alex Osorio Alex Osorio Alex Osorio April Murphy Angela Bonnafino Maren Vik Edvardsen Maren Vik Edvardsen Amber Tollefson Kelly Rowland Kelly Rowland Kelly Rowland Mami Yamaguchi Becky Edwards Katrin Schmidt Mami Yamaguchi Sanna Talonen Amanda DaCosta Lauren Switzer. Janice Cayman Raschel Lim Bessica Price	2 2
2014 GAME 1995 1996 1997 1998 1999 2000 2001 2002 2003 2004 2005 2006 2007 2008 2009 2010	Dagny Brynjarsdottir/Cheyna Williams PWINNING ASSISTS Alex Osorio Erica Shuler Kasey McCall Lauren Lynch Alex Osorio Alex Osorio Alex Osorio Alex Osorio April Murphy Angela Bonnafino Maren Vik Edvardsen Mamer Tollefson Kelly Rowland Kelly Rowland Mami Yamaguchi Becky Edwards Katrin Schmidt Mami Yamaguchi Sanna Talonen Amanda DaCosta Lauren Switzer Janice Cayman Kassey Kallman Rachel Lim Jessica Price Jessica Price	2 2
2014 GAME 1995 1996 1997 1998 1999 2000 2001 2002 2003 2004 2005 2006 2007 2008 2009 2010	Dagny Brynjarsdottir/Cheyna Williams PWINNING ASSISTS Alex Osorio Erica Shuler Kasey McCall Lauren Lynch Alex Osorio Alex Osorio Alex Osorio Alex Osorio April Murphy Angela Bonnafino Maren Vik Edvardsen Kelly Rowland Kelly Rowland Kelly Rowland Mami Yamaguchi Becky Edwards Katrin Schmidt Mami Yamaguchi Sanna Talonen Amanda DaCosta Lauren Switzer Janice Cayman Kassey Kallman Rachel Lim Jessica Price Jessica Price Jessica Price Megan Campbell	
2014 GAME 1995 1996 1997 1998 1999 2000 2001 2002 2003 2004 2005 2006 2007 2008 2009 2010	Dagny Brynjarsdottir/Cheyna Williams PWINNING ASSISTS Alex Osorio Erica Shuler Kasey McCall Lauren Lynch Alex Osorio Alex Osorio Alex Osorio Alex Osorio April Murphy Angela Bonnafino Maren Vik Edvardsen Maren Vik Edvardsen Maren Vik Edvardsen Mamer Tollefson Kelly Rowland Kelly Rowland Mami Yamaguchi Becky Edwards Katrin Schmidt Mami Yamaguchi Sanna Talonen Amanda DaCosta Lauren Switzer Janice Cayman Kassey Kallman Rachel Lim Jessica Price Jessica Price Megan Campbell Michaela Hahn	
2014 GAME 1995 1996 1997 1998 1999 2000 2001 2002 2003 2004 2005 2006 2007 2008 2009 2010	Dagny Brynjarsdottir/Cheyna Williams PWINNING ASSISTS Alex Osorio Erica Shuler Kasey McCall Lauren Lynch Alex Osorio Alex Osorio Alex Osorio Alex Osorio April Murphy Angela Bonnafino Maren Vik Edvardsen Kelly Rowland Kelly Rowland Kelly Rowland Mami Yamaguchi Becky Edwards Katrin Schmidt Mami Yamaguchi Sanna Talonen Amanda DaCosta Lauren Switzer Janice Cayman Kassey Kallman Rachel Lim Jessica Price Jessica Price Jessica Price Megan Campbell	
2014 GAME 1995 1996 1997 1998 1999 2000 2001 2002 2003 2004 2005 2006 2007 2008 2009 2010 2011 2012 2013 2014	Dagny Brynjarsdottir/Cheyna Williams PWINNING ASSISTS Alex Osorio Erica Shuler Kasey McCall Lauren Lynch Alex Osorio Alex Osorio Alex Osorio Alex Osorio April Murphy Angela Bonnafino Maren Vik Edvardsen Maren Vik Edvardsen Maren Vik Edvardsen Mamer Tollefson Kelly Rowland Kelly Rowland Mami Yamaguchi Becky Edwards Katrin Schmidt Mami Yamaguchi Sanna Talonen Amanda DaCosta Lauren Switzer Janice Cayman Kassey Kallman Rachel Lim Jessica Price Jessica Price Megan Campbell Michaela Hahn	

FSU INDIVIDUAL GAME RECORDS
Most Points
Leah Gallegos vs FAU 10/27/03) Most 1st Half Points
(Camie Bybee vs Miami 9/19/03; Katrin Schmidt
vs Jacksonville 11/10/06; Mami Yamaguchi vs. Troy 9/12/07; Sanna Talonen vs. Kennesaw St.
11/16/07)
Most 2nd Half Points6
(Cindy Schofield vs Miami 10/25/01)
Most Goals
Leah Gallegos vs FALL 10/27/03)
Most 1st Half Goals
(Katrin Schmidt vs Jacksonville 11/10/06; Mami Yamaguchi vs. Troy 9/12/07; Sanna Talonen vs.
Kennesaw State 11/16/07)
Most 2nd Half Goals
(Cindy Schofield vs Miami 10/25/01) Latest Game-Tying Goal89:24
(Tori Huster at Virginia, 3-3, 10/8/11)
Latest Game-Winning Goal89:32
(Jill Ford vs. USF, 1-0, 10/22/97) Latest Game-Winning Goal in OT109:48
(Ella Stephan vs. UNC, 3-2, 10/22/09)
Most Assists3
(Erin Grimsley at Jacksonville, 9/15/96; Mami Yamaguchi vs. Kennesaw State, 11/16/07;
Jessica Price vs. South Alabama, 8/28/10;
Marta Bakowska-Mathews vs. Jackson St., 9/21/12
Carson Pickett at Connecticut, 9/18/14;
Megan Campbell vs. South Alabama, 11/14/14; Emma Koivisto vs. South Alabama, 11/14/14)
Most 1st Half Assists3
(Mami Yamaguchi vs. Kennesaw State, 11/16/07)
Most 2nd Half Assists
Emma Koivisto vs. South Alabama, 11/14/14)
Most Shots
(Jill Ford vs Stetson 9/10/97; Leah Gallegos vs Jacksonville 9/7/03; Mami Yamaguchi vs
Jacksonville 10/24/07; Nickolette Driesse vs
NC State 9/22/13)
Goalie Saves
Quickest Goal, 1st Half:15
(Mami Yamaguchi vs. Notre Dame 12/7/07)
Quickest Goal Allowed,1st Half:30 (Robin Confer, North Carolina 9/26/96)
Quickest Goal, 2nd Half45:10
(Selin Kuralay vs Duke 10/23/05)
Quickest Goal Allowed, 2nd Half
Quickest Goal Scored, Overtime90:17
(Tori Huster vs Arkansas 9/19/10)
Quickest Goal Allowed, Overtime90:15 (Mckenzie Barney for Florida 9/10/10)
Most Consecutive Starts89
(Kristin Grubka, began 10/16/11 to 12/7/14)
FSU TEAM GAME RECORDS
Most Goals Scored11
(vs Jacksonville 9/13/95; vs Jacksonville 9/15/96)
Most Goals Scored, Defeat
(vs Georgia 10/27/95) Most Goals Allowed9
(vs North Carolina, ACC Tourney 11/2/96;
vs North Carolina 9/26/96; vs North Carolina
9/7/97; at North Carolina 9/17/99) Most Goals Allowed, Victory
(vs Clemson 9/20/02; vs Boston College 10/3/13)
Most Goals Scored, Both Teams11
(vs Jacksonville 9/13/95; vs Jacksonville 9/15/96) Most 1st Half Goals7

SEMINOLE RECORDS

Most 2nd Half Goals9
(vs Jacksonville 9/15/96)
Latest Game-Tying Goal in Program History 89:24 (Tori Huster - FSU 3, Virginia 4 (ot) - 10/8/11)
Largest Margin of Victory11
(vs Jacksonville 9/13/95; vs Jacksonville 9/15/96) Largest Margin of Victory, Shutout11
(vs Jacksonville 9/13/95; vs Jacksonville 9/15/96) Largest Margin of Victory, Home11
(vs Jacksonville 9/13/95)
Largest Margin of Victory, Away
Largest Margin of Defeat
North Carolina 9/26/96; vs North Carolina
9/7/97; at North Carolina 9/17/99) Largest Margin of Defeat, Home9
(vs North Carolina 9/26/96)
Largest Margin of Defeat, Away9
(vs North Carolina 9/7/97; at North Carolina 9/17/99) Most Shots
(vs Jacksonville 10/24/06)
Most First Half Shots
Most Second Half Shots
(vs Loyola 9/2/01) Most Shots (ACC games)
(vs NC State 9/25/05; vs Clemson 10/28/06;
vs Virginia Tech 9/28/08) Most SOG (ACC games)19
(at Pittsburgh 10/18/14)
Most Shots Allowed
Fewest Shots0
(at Clemson 9/29/95; at Virginia 10/13/95) Fewest Shots Allowed
(vs Citadel 10/25/05; vs Mississippi Valley St,
NCAA 11/14/08; vs Stetson 8/29/10;
NCAA 11/14/08; vs Stetson 8/29/10; vs. Jackson St. 9/21/12; vs Pitt 10/13/13; at Pitt 10/18/14)
NCAA 11/14/08; vs Stetson 8/29/10; vs. Jackson St. 9/21/12; vs Pitt 10/13/13; at Pitt 10/18/14) Shortest Span Between Goals Allowed:18
NCAA 11/14/08; vs Stetson 8/29/10; vs. Jackson St. 9/21/12; vs Pitt 10/13/13; at Pitt 10/18/14) Shortest Span Between Goals Allowed:18 (vs Florida 10/15/97) Shortest Span Answering An Opponents' Goal:15
NCAA 11/14/08; vs Stetson 8/29/10; vs. Jackson St. 9/21/12; vs Pitt 10/13/13; at Pitt 10/18/14) Shortest Span Between Goals Allowed:18 (vs Florida 10/15/97) Shortest Span Answering An Opponents' Goal:15 (vs Stetson 10/11/06)
NCAA 11/14/08; vs Stetson 8/29/10; vs. Jackson St. 9/21/12; vs Pitt 10/13/13; at Pitt 10/18/14) Shortest Span Between Goals Allowed:18 (vs Florida 10/15/97) Shortest Span Answering An Opponents' Goal:15 (vs Stetson 10/11/06) Shortest Span Between FSU Goals:23 (vs Miami 9/19/03)
NCAA 11/14/08; vs Stetson 8/29/10; vs. Jackson St. 9/21/12; vs Pitt 10/13/13; at Pitt 10/18/14) Shortest Span Between Goals Allowed:18 (vs Florida 10/15/97) Shortest Span Answering An Opponents' Goal:15 (vs Stetson 10/11/06) Shortest Span Between FSU Goals:23 (vs Miami 9/19/03) Largest Margin Of Defeat, Shutout
NCAA 11/14/08; vs Stetson 8/29/10; vs. Jackson St. 9/21/12; vs Pitt 10/13/13; at Pitt 10/18/14) Shortest Span Between Goals Allowed:18 (vs Florida 10/15/97) Shortest Span Answering An Opponents' Goal:15 (vs Stetson 10/11/06) Shortest Span Between FSU Goals:23 (vs Miami 9/19/03)
NCAA 11/14/08; vs Stetson 8/29/10; vs. Jackson St. 9/21/12; vs Pitt 10/13/13; at Pitt 10/18/14) Shortest Span Between Goals Allowed
NCAA 11/14/08; vs Stetson 8/29/10; vs. Jackson St. 9/21/12; vs Pitt 10/13/13; at Pitt 10/18/14) Shortest Span Between Goals Allowed
NCAA 11/14/08; vs Stetson 8/29/10; vs. Jackson St. 9/21/12; vs Pitt 10/13/13; at Pitt 10/18/14) Shortest Span Between Goals Allowed
NCAA 11/14/08; vs Stetson 8/29/10; vs. Jackson St. 9/21/12; vs Pitt 10/13/13; at Pitt 10/18/14) Shortest Span Between Goals Allowed
NCAA 11/14/08; vs Stetson 8/29/10; vs. Jackson St. 9/21/12; vs Pitt 10/13/13; at Pitt 10/18/14) Shortest Span Between Goals Allowed
NCAA 11/14/08; vs Stetson 8/29/10; vs. Jackson St. 9/21/12; vs Pitt 10/13/13; at Pitt 10/18/14) Shortest Span Between Goals Allowed
NCAA 11/14/08; vs Stetson 8/29/10; vs. Jackson St. 9/21/12; vs Pitt 10/13/13; at Pitt 10/18/14) Shortest Span Between Goals Allowed
NCAA 11/14/08; vs Stetson 8/29/10; vs. Jackson St. 9/21/12; vs Pitt 10/13/13; at Pitt 10/18/14) Shortest Span Between Goals Allowed
NCAA 11/14/08; vs Stetson 8/29/10; vs. Jackson St. 9/21/12; vs Pitt 10/13/13; at Pitt 10/18/14) Shortest Span Between Goals Allowed
NCAA 11/14/08; vs Stetson 8/29/10; vs. Jackson St. 9/21/12; vs Pitt 10/13/13; at Pitt 10/18/14) Shortest Span Between Goals Allowed
NCAA 11/14/08; vs Stetson 8/29/10; vs. Jackson St. 9/21/12; vs Pitt 10/13/13; at Pitt 10/18/14) Shortest Span Between Goals Allowed
NCAA 11/14/08; vs Stetson 8/29/10; vs. Jackson St. 9/21/12; vs Pitt 10/13/13; at Pitt 10/18/14] Shortest Span Between Goals Allowed
NCAA 11/14/08; vs Stetson 8/29/10; vs. Jackson St. 9/21/12; vs Pitt 10/13/13; at Pitt 10/18/14) Shortest Span Between Goals Allowed
NCAA 11/14/08; vs Stetson 8/29/10; vs. Jackson St. 9/21/12; vs Pitt 10/13/13; at Pitt 10/18/14] Shortest Span Between Goals Allowed

SU TEAM SEASON RECORDS	;		
Most Victories	24	(2014)
Most Defeats			
Most Ties			
Most Consecutive Wins To Start A Seaso	n. 14	(2012	í
Highest Winning Percentage			
Highest ACC Winning Percentage	950	(2014	í
Most ACC Victories	10	(2013	
Most Consecutive ACC Wins	2008	12 14)
Fewest Victories	2000, 4	(1995	1
Fewest Defeats	1	(2014)
Fewest Ties	0 (19	97 12)
Vost Games Played	28	(2013)	۱
Gewest Games Played	10	(1005)
Longest Winning Streak	11	(2012)
angest Unbesten Street	21	(2014)
ongest Unbeaten Streakongest Unbeaten Streak To Start A Seas	∠1 on 17	(2014	1
Longest Unibeated Streak To Start A Seas	011.17	(1005)
Longest Non-Winning Streak	0	(1005)
Anat Hama Field Vistorias	0	(2012)
Most Home Field Victories0 (200	10	(2013)
fewest frome Field Deleats	1, 00,	(2014)
Most Away Victories	11	(2014)
To Charle A Consecutive Road Wins		(2014	`
Most Consecutive Road Wins To Start A Seasonongest Unbeaten Streak	6	(2014)
In Road Games	1.2	(2000	`
In Road Games	12	(2008)
Fewest Away Defeats	0	(2014)
Most Neutral-Site Victories	4 (20	0/, 14)
Most Neutral Site Defeats	3	(2001	
Most Goals Scored	81	(2007	
Goals Per Game	3.00	(2007	
Fewest Goals Scored	29	(2004)
Most Assists	90	(2014	
Assists Per Game	3.46	(2014	
Fewest Assists	17	(1995	
Most Points	233	(2007	
Points Per Game	8.85	(2014	
Fewest Points	81	(1995	
Most Goals Allowed	61	(1995	
Fewest Goals Allowed	9	(2014	
Most Shutouts	19	(2014	
Most Consecutive Shutouts	9	(2012	
Most Shots	487	(2014	
Shots Per Game	20.5	(2008)
Most Shots On Goal			
Fewest Shots Allowed	147	(2014)
Saves			
Saves Per Game	10.37	(1995))
Goals Against Average	0.34	(2014	
Most Corner Kicks	175	(2009)	
Fewest Corner Kicks Allowed	73	(2014)

(vs Mississippi Valley St. 11/14/08)



SEMINOLE RECORDS

MOSTI	IN A SEASON		SHOTS A	TTEMPTED		SAVES P	PER GAME	
POINTS	,		487	(70 goals)	2014	10.37	(19 games)	1995
233	(81g 71a)	2007	471	(64 goals)		6.04	(24 games)	
230	(70g 90a)		468	(44 goals)		5.80	(20 games)	
204	(67g 70a)		446	(60 goals)		5.33	(21 games)	
194	(64g 66a)		440	(81 goals)		5.33	(24 games)	
188	(65g 58a)		425	(67 goals)		4.61	(23 games)	
182	(60g 62a)		418	(59 goals)		4.22	(23 games)	
177	(59g, 59a)		407	(65 goals)		3.95	(20 games)	
173	(55g 63a)		394	(55 goals)		3.80	(20 games)	
172	(55g 62a)		373	(55 goals)		3.65	(20 games)	
168	(55g 58a)] 3,3	(33 gouls)	2011	3.03	(20 games)	2004
	(- 8 ,		SHOTS F	PER GAME		SHUTOU	TC	
POINTS	PER GAME		20.48	(23 games)	2008	l .		2014
8.85	(26 games)	2014	18.73	(26 games)		l		
8.63	(27 games)		18.00	(26 games)		l .		
8.43	(23 games)		17.15	(26 games)				
8.16	(25 games)		17.00	(25 games)		l		
7.52	(25 games)		16.42	(24 games)		l		
7.21	(24 games)		16.30	(27 games)		l		
7.00	(26 games)		16.28	(25 games)		l .		
7.00	(24 games)		15.30	(23 games)		l		
6.62	(26 games)		14.93	(28 games)		l		
6.45	(20 games)		11.70	(20 games)	2010	10		2009
	, 8		SHOTS C	N GOAL				
GOALS			229	(70 goals)	2014	GOALS A	AGAINST AVERAGE	
		2007	228	(64 goals)		0.34	(9 GA, 2375 min)	
			210	(67 goals)		0.55	(16 GA, 2614 min)	2013
			202	(81 goals)		0.62	(15 GA, 2180 min)	2012
			194	(60 goals)		0.63	(15 GA, 2137 min)	2008
			194	(00 goals)	2003	0.67	(18 GA, 2430 min)	2006
			SOG PER	CAME		0.85	(22 GA, 2325 min)	2009
			9.91		2008	0.85	(20 GA, 2113 min)	2010
			8.81	(23 games)		0.86	(22 GA, 2299 min)	2005
			8.40	(26 games)		0.93	(26 GA, 2516 min)	2007
				(25 games)	2009	1.02	(21 GA, 1861 min)	
55		2012	774	(22 com oc)	2002	1.02	(21 GA, 1001 IIIIII)	
55		2012	7.74	(23 games)		1.02	(21 GA, 1601 IIIII)	2004
		2012	7.74 7.48	(23 games) (27 games)			,	2004
GOALS F	PER GAME		7.48	(27 games)		MOST W	VINS	
GOALS F 3.00	PER GAME (27 games)	2007	7.48	(27 games)	2007	MOST W	/INS (24-1-1)	2014
GOALS F 3.00 2.78	PER GAME (27 games)(23 games)	2007	7.48 GOALS A	(27 games) ALLOWED Season	2007 ACC	MOST W 24 23	(24-1-1)(23-2-3)	2014
GOALS F 3.00 2.78 2.68	PER GAME (27 games)(23 games)(25 games)	2007 2008 2009	7.48 GOALS A 2014	(27 games) ALLOWED Season 9	ACC2	24 23 20	(24-1-1)(23-2-3)(20-4-1)	2014 2013 2005
3.00 2.78 2.68 2.69	PER GAME (27 games)	2007 2008 2009 2014	7.48 GOALS A 2014 2013	(27 games)	ACC	24 23 20 20	(24-1-1)(23-2-3)(20-4-1)(20-4-0).	2014 2013 2005 2012
3.00 2.78 2.68 2.69 2.60	(27 games) (23 games) (25 games) (26 games) (25 games)	2007 2008 2009 2014 2005	7.48 GOALS A 2014 2013 2012	(27 games)	ACC	24 23 20 20 19	(24-1-1)	2014 2013 2005 2012 2009
3.00 2.78 2.68 2.69 2.60 2.55	(27 games) (23 games) (25 games) (26 games) (27 games) (28 games) (29 games)		7.48 GOALS A 2014 2013 2012 2011	(27 games)	ACC2	24 23 20 20 19 18	(24-1-1)	2014 2013 2005 2012 2009 2006
3.00 2.78 2.68 2.69 2.60	(27 games) (23 games) (25 games) (26 games) (27 games) (28 games) (29 games) (20 games) (26 games)		7.48 GOALS A 2014 2013 2012 2011 2010	(27 games)	ACC94	24 23 20 20 19 18 18	(24-1-1)	
3.00 2.78 2.68 2.69 2.60 2.55 2.31 2.29	(27 games) (23 games) (25 games) (26 games) (25 games) (20 games) (26 games) (26 games) (26 games) (24 games)		7.48 GOALS A 2014 2013 2012 2011 2010 2009	(27 games)	ACC9417512	24 23 20 20 19 18 18	(24-1-1) (23-2-3) (20-4-1) (20-4-0) (19-5-1) (18-4-4) (18-6-3) (18-7-1) (18-7-1)	
3.00 2.78 2.68 2.69 2.60 2.55 2.31 2.29 2.29	(27 games) (23 games) (25 games) (26 games) (25 games) (20 games) (26 games) (24 games) (24 games) (24 games)		7.48 GOALS A 2014 2013 2012 2010 2009 2008	(27 games)		24 23 20 20 19 18 18 18	(24-1-1)	
3.00 2.78 2.68 2.69 2.60 2.55 2.31 2.29	(27 games) (23 games) (25 games) (26 games) (25 games) (20 games) (26 games) (26 games) (26 games) (24 games)		7.48 GOALS A 2014 2013 2012 2011 2010 2009 2008 2007	(27 games)	ACC94	24 23 20 20 19 18 18	(24-1-1) (23-2-3) (20-4-1) (20-4-0) (19-5-1) (18-4-4) (18-6-3) (18-7-1) (18-7-1)	
3.00 2.78 2.68 2.69 2.60 2.55 2.31 2.29 2.29	(27 games) (23 games) (25 games) (26 games) (20 games) (20 games) (24 games) (24 games) (24 games) (24 games) (24 games) (24 games)		7.48 GOALS A 2014 2013 2012 2010 2009 2008 2007 2006	(27 games)	ACC	24 23 20 20 19 18 18 18 17	(24-1-1)	
3.00 2.78 2.68 2.69 2.60 2.55 2.31 2.29 2.29 2.12	(27 games) (23 games) (25 games) (26 games) (20 games) (20 games) (26 games) (24 games) (24 games) (24 games) (24 games) (25 games) (26 games)		7.48 GOALS A 2014 2013 2012 2010 2009 2008 2007 2006 2005	(27 games)	ACC	24 23 20 20 20 19 18 18 18 17 17	(24-1-1)	
3.00 2.78 2.68 2.69 2.60 2.55 2.31 2.29 2.12 ASSISTS	(27 games) (23 games) (25 games) (26 games) (29 games) (20 games) (20 games) (24 games) (24 games) (25 games)	2007 2008 2009 2014 2005 1996 2003 2001 2012 2011	7.48 GOALS A 2014 2013 2012 2010 2009 2008 2007 2006 2006 2004	(27 games)	ACC	24 23 20 20 19 18 18 18 17 17	(24-1-1)	
3.00 2.78 2.68 2.69 2.60 2.55 2.31 2.29 2.29 2.12 ASSISTS 90	(27 games) (23 games) (25 games) (26 games) (27 games) (28 games) (29 games) (20 games) (24 games) (24 games) (26 games)		7.48 GOALS A 2014 2013 2012 2011 2010 2009 2007 2006 2005 2004 2003	(27 games)	ACC	24 23 20 20 19 18 18 18 17 17	(24-1-1)	
GOALS F 3.00 2.78 2.68 2.69 2.60 2.55 2.31 2.29 2.12 ASSISTS 90 71 70	(27 games) (23 games) (25 games) (26 games) (25 games) (20 games) (26 games) (24 games) (24 games) (26 games)		7.48 GOALS A 2014 2013 2011 2010 2009 2008 2007 2006 2005 2004 2003 2002	(27 games)		24 23 20 20 19 18 18 18 17 17 MOST LO 14 12	(24-1-1) (23-2-3) (20-4-1) (20-4-0) (19-5-1) (18-4-4) (18-6-3) (18-7-1) (17-3-3) (17-8-1) (17-8-1) (17-3-3) (17-8-1) (17-3-3) (17-8-1) (17-3-3) (17-8-1) (17-3-3) (17-8-1) (17-3-3) (17-8-1) (17-3-3) (17-8-1) (17-3-3) (17-8-1) (17-3-3) (17-8-1) (17-3-3) (17-8-1) (17-3-3) (17-8-1) (17-3-3) (17-8-1) (17-3-3) (17-8-1) (17-3-3-3) (17-3-3-3) (17-3-3-3) (17-3-3-3) (17-3-3-3) (17-3-3-3) (17-3-3-3) (17-3-3-3) (17-3-3-3) (17-3-3-3) (
3.00 2.78 2.68 2.69 2.60 2.55 2.31 2.29 2.12 ASSISTS 90 71 70 66	(27 games) (23 games) (25 games) (26 games) (25 games) (20 games) (26 games) (24 games) (24 games) (25 games) (26 games) (26 games) (27 games) (28 games) (29 games) (20 games) (21 games) (22 games) (23 games) (24 games) (25 games) (26 games)		7.48 GOALS A 2014 2013 2011 2010 2009 2006 2005 2004 2003 2002 2001	(27 games)		MOST W 24 23 20 20 19 18 18 17 17 MOST LO 14 12 11 10	(24-1-1) (23-2-3) (20-4-1) (20-4-0) (19-5-1) (18-4-4) (18-6-3) (18-7-1) (17-3-3) (17-8-1) (18-12-0) (7-11-3) (9-10-1) (9-10-1) (9-10-1)	
3.00 2.78 2.68 2.69 2.60 2.55 2.31 2.29 2.12 ASSISTS 90 71 70 66	(27 games) (23 games) (25 games) (26 games) (25 games) (20 games) (26 games) (24 games) (24 games) (25 games)		7.48 GOALS A 2014 2013 2012 2011 2010 2006 2006 2004 2003 2002 2001 2000	(27 games)		MOST W 24 23 20 20 19 18 18 17 17 MOST LC 14 12 11 10 8	(24-1-1) (23-2-3) (20-4-1) (20-4-0) (19-5-1) (18-4-4) (18-6-3) (18-7-1) (17-3-3) (17-8-1) (17-3-3) (20-4-1) (8-12-0) (7-11-3) (9-10-1) (14-8-2)	
3.00 2.78 2.68 2.69 2.60 2.55 2.31 2.29 2.12 ASSISTS 90 71 70 66 63 62	(27 games) (23 games) (25 games) (26 games) (25 games) (20 games) (26 games) (24 games) (24 games) (26 games)		7.48 GOALS A 2014 2013 2011 2010 2009 2006 2005 2004 2003 2002 2001 2000	(27 games)		MOST W 24 23 20 20 19 18 18 17 17 MOST LO 14 12 11 10	(24-1-1)	
3.00 2.78 2.68 2.69 2.60 2.55 2.31 2.29 2.12 ASSISTS 90 71 70 66 63 62	PER GAME (27 games) (23 games) (25 games) (26 games) (20 games) (20 games) (24 games) (24 games) (26 games)	2007 2008 2009 2014 2003 2001 2012 2011 2012 2011 2014 2007 2009 2008 2008 2012 2011	7.48 GOALS A 2014 2013 2012 2010 2009 2006 2005 2004 2003 2001 2000 2001 2000 2009 2009	(27 games)	ACC	MOST W 24 23 20 20 19 18 18 17 17 MOST LC 14 12 11 10 8	(24-1-1) (23-2-3) (20-4-1) (20-4-0) (19-5-1) (18-4-4) (18-6-3) (18-7-1) (17-3-3) (17-8-1) (17-3-3) (20-4-1) (8-12-0) (7-11-3) (9-10-1) (14-8-2)	
3.00 2.78 2.68 2.69 2.60 2.55 2.31 2.29 2.12 ASSISTS 90 71 66 63 62 59	PER GAME (27 games) (23 games) (25 games) (26 games) (20 games) (20 games) (24 games) (24 games) (24 games) (26 games)	2007 2008 2009 2014 2005 2012 2011 2011 2012 2011 2011 2014 2007 2009 2008 2012 2011 2011	7.48 GOALS A 2014 2013 2012 2011 2019 2009 2006 2005 2004 2002 2001 2009 1999 1998 1997	(27 games)	ACC	MOST W 24 23 20 20 19 18 18 17 17 MOST LO 14 12 11 10 8 8 8 7	(24-1-1)	
GOALS F 3.00 2.78 2.68 2.69 2.60 2.55 2.31 2.29 2.12 ASSISTS 90 71 66 63 62 59 58	PER GAME (27 games) (23 games) (25 games) (26 games) (20 games) (20 games) (24 games) (24 games) (26 games) (26 games)	2007 2008 2009 2014 2005 2011 2011 2011 2011 2011 2011 2011	7.48 GOALS A 2014 2013 2012 2010 2009 2006 2005 2004 2002 2001 2009 1999 1998 1997	(27 games)	ACC	MOST W 24 23 20 20 19 18 18 17 17 MOST LO 14 12 11 10 8 8 8 7 7	(24-1-1)	
GOALS F 3.00 2.78 2.68 2.69 2.60 2.55 2.31 2.29 2.12 ASSISTS 90 71 66 63 62 59 58	PER GAME (27 games) (23 games) (25 games) (26 games) (20 games) (20 games) (24 games) (24 games) (24 games) (26 games)	2007 2008 2009 2014 2005 2011 2011 2011 2011 2011 2011 2011	7.48 GOALS A 2014 2013 2012 2010 2009 2006 2005 2004 2002 2001 2009 1999 1998 1997	(27 games)	ACC	MOST W 24 23 20 20 19 18 18 17 17 MOST LO 14 12 11 10 8 8 8 7	(24-1-1)	
GOALS F 3.00 2.78 2.68 2.69 2.60 2.55 2.31 2.29 2.12 ASSISTS 90 71 70 66 63 62 59 58	PER GAME (27 games) (23 games) (25 games) (26 games) (25 games) (20 games) (24 games) (24 games) (24 games) (26 games)	2007 2008 2009 2014 2005 2011 2011 2011 2011 2011 2011 2011	7.48 GOALS A 2014 2013 2011 2010 2009 2006 2005 2004 2003 2000 2000 1999 1998 1997 1996	(27 games)	ACC	MOST W 24 23 20 20 19 18 18 17 17 MOST LO 14 12 11 10 8 8 8 7 7	(24-1-1)	
GOALS F 3.00 2.78 2.68 2.69 2.60 2.55 2.31 2.29 2.12 ASSISTS 90 71 70 66 63 62 59 58 ASSISTS	PER GAME (27 games) (23 games) (25 games) (26 games) (25 games) (26 games) (26 games) (24 games) (24 games) (26 games)		7.48 GOALS A 2014 2013 2012 2011 2010 2009 2006 2005 2004 2003 2001 2000 1999 1998 1997 1996 1995	(27 games)	ACC	MOST W 24 23 20 20 19 18 18 17 17 MOST LO 14 12 11 10 8 8 8 7 7	(24-1-1) (23-2-3) (20-4-1) (20-4-0) (20-4-0) (19-5-1) (18-4-4) (18-6-3) (18-7-1) (17-3-3) (17-8-1) (17-3-3) (17-8-1) (17-3-3) (17-8-1) (17-3-3) (17-8-1) (17-3-3) (17-8-1) (17-3-3) (17-3-1) (17-3-3) (17-3-1) (17-3-1) (17-3-1) (17-3-1) (17-3-1) (17-3-1) (17-3-1) (17-3-1) (17-3-1) (17-3-1) (17-3-1) (17-3-1) (17-3-1) (13-7-3) (18-7-1) (18	
3.00 2.78 2.68 2.69 2.60 2.55 2.31 2.29 2.12 ASSISTS 90 71 66 62 62 59 58	PER GAME (27 games) (23 games) (25 games) (26 games) (20 games) (26 games) (24 games) (24 games) (26 games) (26 games) (26 games) (26 games) (26 games) (26 games)	2007 2008 2009 2014 2005 1996 2001 2012 2011 2011 2014 2007 2009 2008 2012 2011 2013 2011 2013 2001	7.48 GOALS A 2014 2013 2012 2011 2010 2009 2006 2005 2004 2003 2001 2000 1999 1997 1996 1995 GOALK SAVES	(27 games)		MOST W 24 23 20 20 19 18 18 18 17 17 MOST LO 14 12 11 10 8 8 8 7 7	(24-1-1) (23-2-3) (20-4-1) (20-4-0) (20-4-0) (19-5-1) (18-4-4) (18-6-3) (18-7-1) (17-3-3) (17-8-1) (17-3-3) (17-8-1) (17-3-3) (17-8-1) (17-3-3) (17-8-1) (17-3-3) (17-8-1) (17-3-3) (17-3-1) (17-3-3) (17-3-1) (17-3-1) (17-3-1) (17-3-1) (17-3-1) (17-3-1) (17-3-1) (17-3-1) (17-3-1) (17-3-1) (17-3-1) (17-3-1) (17-3-1) (13-7-3) (18-7-1) (18	
3.00 2.78 2.68 2.69 2.60 2.55 2.31 2.29 2.12 ASSISTS 90 71 70 66 62 62 59 58	PER GAME (27 games) (23 games) (25 games) (26 games) (20 games) (26 games) (24 games) (24 games) (26 games) (26 games) (26 games) (26 games) (27 games) (28 games) (29 games) (29 games) (29 games) (29 games) (20 games) (20 games)	2007 2008 2009 2014 2014 2012 2011 2014 2007 2009 2008 2011 2011 2013 2011 2013 2001 2005	7.48 GOALS A 2014 2013 2010 2010 2008 2006 2006 2004 2003 2000 2001 2000 2001 2000 1999 1996 1995 GOALK SAVES 197	(27 games)	ACC	MOST W 24 23 20 20 19 18 18 18 17 17 MOST LO 14 12 11 10 8 8 8 7 7 7 MOST TI	(24-1-1) (23-2-3) (20-4-1) (20-4-0) (19-5-1) (18-4-4) (18-6-3) (18-7-1) (17-3-3) (17-8-1) (18-12-0) (7-11-3) (9-10-1) (14-8-2) (15-8-1) (12-7-1) (13-7-3) (18-7-1) (13-7-3) (18-7-1) (1	
3.00 2.78 2.68 2.69 2.60 2.55 2.31 2.29 2.12 ASSISTS 90 71 66 62 59 58 58	PER GAME (27 games) (23 games) (25 games) (26 games) (20 games) (24 games) (24 games) (26 games) (26 games) (27 games) (28 games) (29 games) (20 games)	2007 2008 2009 2014 2005 2012 2011 2011 2012 2011 2013 2008 2008 2008 2019 2010 2011 2013 2011 2013 2001 2005	7.48 GOALS A 2014 2013 2012 2010 2009 2006 2005 2004 2003 2001 2000 1999 1995 1996 1995 GOALK SAVES 197 145	(27 games) Season 9 16 28 20 22 15 26 18 22 21 28 31 31 33 31 35 41 43 37 61 EEPING (SEASON) (61 GA) (31 GA)	ACC	MOST W 24 23 20 20 19 18 18 18 17 17 MOST LC 14 12 11 10 8 8 8 7 7 7 MOST TI 4	(24-1-1) (23-2-3) (20-4-1) (20-4-0) (19-5-1) (18-4-4) (18-6-3) (18-7-1) (17-3-3) (17-8-1) (17-3-3) (9-10-1) (14-8-2) (15-8-1) (12-7-1) (13-7-3) (18-7-1) (18	
GOALS F 3.00 2.78 2.68 2.69 2.60 2.55 2.31 2.29 2.12 ASSISTS 90 66 63 62 59 58 ASSISTS 3.46 2.87 2.80 2.63	PER GAME (27 games) (23 games) (25 games) (26 games) (26 games) (26 games) (24 games) (24 games) (26 games) (26 games) (27 games) (28 games) (29 games)	2007 2008 2009 2014 2005 2011 2011 2012 2011 2011 2013 2011 2014 2008 2008 2011 2013 2011 2013 2011 2005	7.48 GOALS A 2014 2013 2012 2010 2009 2007 2006 2005 2004 2003 2001 2009 2001 2000 2000 2000 2000 2000 2000 2000 2000 2000 2000 2000 2001 2002 2008 2009 2001 2000 2001 2002 2003 2004 2005 2006 2007 2008 2009 .	(27 games) Season 9 16 28 20 22 15 26 18 22 21 28 31 33 31 35 41 43 37 61 EEPING (SEASON) (61 GA) (31 GA) (40 GA)	ACC	MOST W 24 23 20 20 19 18 18 18 17 17 MOST LC 14 12 11 10 8 8 8 7 7 MOST TI 4 3	(24-1-1) (23-2-3) (20-4-1) (20-4-0) (19-5-1) (18-4-4) (18-6-3) (18-7-1) (17-3-3) (17-8-1) (17-3-3) (9-10-1) (14-8-2) (15-8-1) (17-8-1) (17-8-1) (17-8-1) (17-8-1) (18-7-1) (18	
GOALS F 3.00 2.78 2.68 2.69 2.60 2.55 2.31 2.29 2.12 ASSISTS 90 71 70 66 62 62 58 58 ASSISTS 3.46 2.87 2.80 2.63 2.63	PER GAME (27 games) (23 games) (25 games) (26 games) (26 games) (26 games) (24 games) (24 games) (26 games) (26 games) (27 games) (28 games) (29 games) (29 games) (29 games) (29 games) (20 games) (21 games) (22 games) (23 games) (24 games) (24 games) (24 games)	2007 2008 2009 2014 2014 2017 2018 2019 2019 2010 2011 2011 2011 2011 2011	7.48 GOALS A 2014 2013 2012 2011 2010 2009 2006 2005 2004 2002 2001 2000 1999 1998 1997 1996 1995 GOALK SAVES 197 145 128 116	(27 games) Season 9 16 28 20 22 15 18 22 21 28 31 33 31 33 41 43 43 43 51 61 EEPING (SEASON) (61 GA) (31 GA) (40 GA) (39 GA)	ACC	MOST W 24 23 20 20 19 18 18 18 17 17 MOST LC 14 12 11 10 8 8 8 7 7 MOST TI 4 3 3	(24-1-1) (23-2-3) (20-4-1) (20-4-0) (19-5-1) (18-4-4) (17-3-3) (17-8-1) (17-3-3) (17-8-1) (17-8-1) (17-8-1) (17-8-1) (17-8-1) (17-8-1) (17-8-1) (18-8-2) (18-8-1) (18-8-2) (18-8-1) (18	
GOALS F 3.00 2.78 2.68 2.69 2.60 2.55 2.31 2.29 2.12 ASSISTS 90 71 70 66 63 62 59 58 ASSISTS 3.46 2.87 2.80 2.63 2.63 2.42	PER GAME (27 games) (23 games) (25 games) (26 games) (26 games) (26 games) (24 games) (24 games) (26 games) (26 games) (27 games) (28 games) (29 games) (29 games) (29 games) (29 games) (20 games) (20 games) (20 games) (20 games) (20 games) (21 games) (22 games) (23 games) (24 games) (24 games) (24 games) (24 games) (24 games) (24 games)		7.48 GOALS A 2014 2013 2012 2010 2009 2007 2006 2005 2004 2003 2001 2009 2001 2000 2000 2000 2000 2000 2000 2000 2000 2000 2000 2000 2001 2002 2008 2009 2001 2000 2001 2002 2003 2004 2005 2006 2007 2008 2009 .	(27 games) Season 9 16 28 20 22 15 26 18 22 21 28 31 33 31 35 41 43 37 61 EEPING (SEASON) (61 GA) (31 GA) (40 GA)	ACC	MOST W 24 23 20 20 19 18 18 18 17 17 MOST LC 14 12 11 10 8 8 8 7 7 7 MOST TI 4 3 3 3 3 3	(24-1-1) (23-2-3) (20-4-1) (20-4-0) (19-5-1) (18-4-4) (17-3-3) (17-8-1) (17-3-3) (17-8-1) (17-3-3) (17-8-1) (17-3-3) (17-8-1) (17-3-3) (17-8-1) (17-3-3) (17-8-1) (17-3-3) (17-8-1) (17-3-3) (17-8-1) (17	
GOALS F 3.00 2.78 2.68 2.69 2.60 2.55 2.31 2.29 2.12 ASSISTS 90 71 70 66 63 62 59 58 ASSISTS 3.46 2.87 2.80 2.63 2.63 2.42 2.38	PER GAME (27 games) (25 games) (25 games) (26 games) (20 games) (24 games) (24 games) (26 games) (27 games) (28 games) (29 games) (21 games) (22 games) (23 games) (24 games) (24 games) (24 games) (24 games) (24 games) (24 games) (26 games)	2007 2008 2009 2014 2005 2011 2011 2011 2012 2011 2013 2003 2001 2008 2009 2008 2011 2013 2011 2014 2005 2009 2009 2009 2009 2009 2009 2009	7.48 GOALS A 2014 2013 2012 2011 2010 2009 2006 2005 2004 2002 2001 2000 1999 1998 1997 1996 1995 GOALK SAVES 197 145 128 116	(27 games) Season 9 16 28 20 22 15 18 22 21 28 31 33 31 33 41 43 43 43 51 61 EEPING (SEASON) (61 GA) (31 GA) (40 GA) (39 GA)	ACC	MOST W 24 23 20 20 19 18 18 17 17 MOST LC 14 12 11 10 8 8 8 7 7 MOST TI 4 3 3 3	(24-1-1) (23-2-3) (20-4-1) (20-4-0) (20-4-0) (19-5-1) (18-4-4) (18-6-3) (18-7-1) (17-3-3) (17-8-1) (17-3-3) (17-8-1) (17-3-3) (17-8-1) (17-3-3) (17-8-1) (17	
3.00 2.78 2.68 2.69 2.60 2.55 2.31 2.29 2.12 ASSISTS 90 71 70 66 62 62 59 58 ASSISTS 3.46 2.87 2.80 2.63 2.63 2.42 2.38	PER GAME (27 games) (25 games) (26 games) (27 games) (28 games) (29 games) (29 games) (29 games) (29 games) (29 games) (20 games) (20 games) (20 games) (20 games) (20 games) (20 games) (21 games) (22 games) (23 games) (24 games) (24 games) (25 games) (26 games) (26 games) (26 games) (26 games) (26 games)	2007 2008 2009 2014 2012 2011 2012 2011 2013 2009 2009 2009 2008 2011 2013 2011 2013 2001 2005	7.48 GOALS A 2014 2013 2012 2011 2019 2009 2006 2005 2004 2001 2000 1999 1998 1997 1996 1995 GOALK SAVES 197 145 128 116 112	(27 games)	ACC	MOST W 24 23 20 20 19 18 18 18 17 17 MOST LC 14 12 11 10 8 8 8 7 7 7 MOST TI 4 3 3 3 3 3 3	(24-1-1) (23-2-3) (20-4-1) (20-4-0) (19-5-1) (18-4-4) (17-3-3) (17-8-1) (17-3-3) (17-8-1) (17-3-3) (17-8-1) (17-3-3) (17-8-1) (17-3-3) (17-8-1) (17-3-3) (17-8-1) (17-3-3) (17-8-1) (17-3-3) (17-8-1) (17	
GOALS F 3.00 2.78 2.68 2.69 2.60 2.55 2.31 2.29 2.12 ASSISTS 90 71 70 66 63 62 59 58 ASSISTS 3.46 2.87 2.80 2.63 2.63 2.42 2.38	PER GAME (27 games) (25 games) (25 games) (26 games) (20 games) (24 games) (24 games) (26 games) (27 games) (28 games) (29 games) (21 games) (22 games) (23 games) (24 games) (24 games) (24 games) (24 games) (24 games) (24 games) (26 games)	2007 2008 2009 2014 2003 2001 2011 2012 2011 2013 2008 2009 2008 2009 2008 2011 2013 2011 2013 2001 2005	7.48 GOALS A 2014 2013 2012 2010 2009 2006 2005 2004 2000 2000 1999 1997 1996 1995 GOALK SAVES 197 145 128 116 112	(27 games)	ACC	MOST W 24 23 20 20 19 18 18 18 17 17 MOST LC 14 12 11 10 8 8 8 7 7 7 MOST TI 4 3 3 3 3 3 3	(24-1-1) (23-2-3) (20-4-1) (20-4-0) (20-4-0) (19-5-1) (18-4-4) (18-6-3) (18-7-1) (17-3-3) (17-8-1) (17-3-3) (17-8-1) (17-3-3) (17-8-1) (17-3-3) (17-8-1) (17	

93 (28 GA)

94 (26 GA)......2007



NATIONAL AWARD W



DAGNY BRYNJARSDOTTIR 2014 SOCCER AMERICA PLAYER OF THE YEAR 2014 NSCAA SCHOLAR PLAYER OF THE YEAR

- Earned 2014 Soccer America Player of the Year honors and was a finalist for the 2014 MAC Hermann Trophy and Honda Award as she led the Seminoles to their first NCAA National Championship.
- Named the 2014 NSCAA Scholar Player of the Year.
- Led the team in goals (16) and points (38) as she was named a First Team All-American and First Team All-ACC member.
- Selected as the 2014 ACC Offensive Player of the Year, ACC Tournament MVP and ACC Scholar-Athlete of the Year.
- Four-time member of the All-ACC team and ACC Academic Honor Roll.



KASSEY KALLMAN

2012 & 2013 CAPITAL ONE ACADEMIC ALL-AMERICAN First two-time Academic All-American in school

- history earning second team honors in 2012 & 2013 Earned first team NSCAA Scholar All-America
- honors in 2013 and second team honors in 2012 Three-time, Capital One/CoSIDA Academic All-District IV honoree garnering first team honors in
- 2011, 2012 & 2013 Named the 2013 ACC Scholar-Athlete of the Year
- Four-time member of the ACC All-Academic team & two-time member of the ACC Academic Honor Roll
- Part of a defensive unit that set school records for shutouts (17 - 2012) and lowest GAA (0.55 - 2013).
- ACC Defensive Player of the Year and ACC Tournament Most Valuable Player in 2013
- A three-time all-conference honoree was named to the All-ACC first team in 2012 & 2013



BECKY EDWARDS 2009 CoSIDA ACADEMIC ALL-AMERICAN

- Third team CoSIDA Academic All-American the first by a soccer player in school history
- Two-time, First Team NSCAA Scholar All-American earning the distinction in 2008 & 2009
- Three-time, CoSIDA Academic All-District honoree garnering first team honors in 2007 & 2009
- Four-time member of the ACC All-Academic team
- Three-time member ACC Academic Honor Roll
- Finished career ranked in the top 10 in game appearances, starts, assists and game-winning assists
- Claimed a gold medal in 2008 as a member of the U.S. U-20 Women's National Team that captured the FIFA Youth World Cup in Chile
- Became the first Seminole drafted in the Women's Professional Soccer League selected by the FC Gold Pride in the second round with the 12th overall pick



MAMI YAMAGUCHI 2007 NATIONAL PLAYER OF THE YEAR

- M.A.C. Hermann Trophy Winner
- NSCAA National Player of the Year
- ACC Offensive Player of the Year
- First Team All-ACC
- Consensus First Team All-American
- National leader in points (66)
- Second in nation in goals (24) and assists (18)
- Finished 2007 as only player in nation to rank in top 10 in points/game, goals/game, assists/game
- Set FSU individual season records for points, goals, assists and multi-goal games
- All-time career assists leader at FSU with 30
- First Seminole in school history to record doubledigit goals and assists in a single-season
- Recorded five multiple goal games including three hat tricks during her junior season



AMANDA DACOSTA 2007 NATIONAL FRESHMAN OF THE YEAR

- Soccer Buzz National Freshman of the Year
- Soccer Buzz Second Team All-American
- Soccer Buzz & Soccer America First Team
- Freshman All-American
- Second Team All-ACC & ACC All-Freshman Team
- Became only the second freshman at FSU to garner a spot on both league teams in the same year
- Member of NCAA & ACC All-Tournament teams
- Started all 27 games as a freshman
- Third on team with 21 points on 6 goals and 9 assists
- Nine assists second most all-time among Seminole freshman; tied for seventh in ACC in assists/game
- Recorded three GWGs including the decisive goal against Notre Dame in the College Cup semifinals



SANNA TALONEN 2007 NATIONAL FRESHMAN OF THE YEAR

- Soccer America National Freshman of the Year
- Soccer America & Soccer Buzz First Team
- Freshman All-American
- Soccer Buzz Freshman of the Year Finalist
- Member of NCAA & ACC All-Tournament teams
- Set FSU freshman single-season records for shots (68), points (42), goals (18) and GWG (6)
- Led the ACC with six game-winning goals
- Tied FSU all-time record for postseason points (17) and goals (8) in just one season
- Finished in the top 10 in the ACC in points/game, goals/game and shots/game
- Tallied six multiple point performances & five multi-goal games including two hat tricks in NCAA Tournament



HONORS & AWARDS

NATIONAL HONORS

M.A.C. HERMANN	TROPHY
Leah Gallegos	Watch List, 2004
Kelly Rowland	Watch List, 2005
	. Watch List & Semifinalist, 2006
India Trotter	. Watch List & Semifinalist, 2006
Mami Yamaguchi	Winner, 2007
O	Semifinalist, Finalist, 2007
Sarah Wagenfuhr	Watch List, 2007
	Watch List, 2008
	Watch List, 2008
	Semifinalist, 2008
Amanda DaCosta	Watch List, 2009
Becky Edwards	. Watch List & Semifinalist, 2009
	Semifinalist, 2009
	Watch List, 2010
	Watch List, 2010
	Semifinalist, 2011
,	. Watch List & Semifinalist, 2011
	Watch List, 2011
	. Watch List & Semifinalist, 2012
	Watch List, 2012
	Semifinalist, 2013
	Watch List, 2013

HONDA AWARD

India Trotter	Finalist, 2006
Mami Yamaguchi	Finalist, 2007
Ines Jaurena	
Kassey Kallman	
Dagny Bryniarsdottir	

Dagny BrynjarsdottirRunner-Up, 2014

Kristin Grubka.....Semifinalist, 2014

Watch List & Semifinalist, 2014



KASSEY KALLMAN BECAME THE SCHOOL'S FIRST TWO-TIME ACADEMIC ALL-AMERICAN (2012 & 2013).

CoSIDA/CAPITAL ONE ACADEMIC ALL-AMERICAN

Becky Edwards	Third Team, 2009
Kassey Kallman	Second Team, 2012 & 2013
•	
NSCAA	
PLAYER OF THE YEAR	
Mami Yamaguchi	2007
8	
COACH OF THE YEAR	
Mark Krikorian	
ASSISTANT COACH OF	THE YEAR
Mike Bristol	2014
ALL-AMERICANS	
Leah Gallegos	Third Team, 2003
	Second Team, 2005
	First Team, 2006
	First Team, 2006
Selin Kuralay	Second Team, 2006
Mami Yamaguchi	First Team, 2007
Amanda DaCosta	First Team, 2008
Becky Edwards	First Team, 2008
	Second Team, 2008
	Second Team, 2008
Becky Edwards	First Team, 2009
Tiffany McCarty	First Team, 2009
	Third Team, 2010
	Fourth Team, 2010
	Second Team, 2011
Tiffany McCarty	Second Team, 2011
Tori Huster	Third Team, 2011
	First Team, 2012
Tiffany McCarty	Third Team, 2012
Kelsev Wys	Third Team, 2012
	First Team, 2013
	Second Team, 2013
	First Team, 2014
Kristin Grubka	First Team, 2014
	Third Team, 2014
Circyila vviiilainis	111114 Teuri, 2011
SCHOLAR PLAYER OF	THE YEAR
Dagny Brynjarsdottir	2014
Dagny Drynjarsdottii	
SCHOLAR ALL-AMERIC	CANS
India Trotter	First Team, 2005
	First Team, 2007
	First Team, 2007
	Team GPA - 3.03, 2007
	First Team, 2008
	First Team, 2009

WEEKLY HONORS

Sanna Talonen	Player of the Week (10/20/08)
Sanna Talonen	Player of the Week (11/3/08)
Jessica Price	
Tiffany McCarty	Player of the Week (9/30/09)
Ella Stephan	Player of the Week (10/28/09)
Kristin Grubka	Player of the Week (9/3/12)
M. Bakowska-Mathe	ewsPlayer of the Week (9/15/14)

SOCCER AMERICA PLAYER OF THE YEAR

2011
FRESHMAN OF THE YEAR
Sanna Talonen
00 t 011 01 my 11 y 11 t
COACH OF THE YEAR
Patrick Baker
Mark Krikorian
MVP HONORS
Selin Kuralay Team MVP, 2005
India TrotterTeam MVP, 2006
Mami Yamaguchi First Team MVP, 2007
Sanna TalonenFirst Team MVP, 2008
Amanda DaCosta Second Team MVP, 2008
Tiffany McCarty First Team MVP, 2009
Becky Edwards Second Team MVP, 2009
Toni Pressley First Team MVP, 2010
Tiffany McCartyFirst Team MVP, 2011
Ines Jaurena First Team MVP, 2012
Tiffany McCartySecond Team MVP, 2012
Dagny BrynjarsdottirFirst Team MVP, 2013

Kassey Kallman...... First Team MVP, 2013 Dagny Brynjarsdottir..... First Team MVP, 2014

Kristin Grubka First Team MVP, 2014 Cheyna Williams First Team MVP, 2014

Dagny Brynjarsdottir......2014

FRESHMAN ALL-AMERICANS

Emma Breland	All-Freshman Team, 2000
India Trotter	Freshman All-American, 2003
Kelly Rowland	Freshman All-American, 2003
Becky Edwards	Second Team, 2006
	First Team, 2007
Sanna Talonen	First Team, 2007
Erin McNulty	Second Team, 2007
	First Team, 2008
	Second Team, 2008
Ines Jaurena	Second Team, 2009
Kassey Kallman	First Team, 2010
Kelsey Wys	Second Team, 2010
	First Team, 2011
	First Team, 2012
Nickolette Driesse	First Team, 2013
Emma Koivisto	Second Team, 2014
Cassie Miller	Second Team, 2014

WEEKLY HONORS

WEEKLI HONOKS
Melissa Juhl Team of the Week (10/21/96)
Kelly Poole Team of the Week (10/28/96)
Heather Dyche Team of the Week (8/31/00)
April Murphy Team of the Week (8/31/00)
Emma Breland Team of the Week (9/14/00)
Camie Bybee Team of the Week (9/26/01)
Amber Tollefson Team of the Week (9/26/01)
Leah Gallegos Team of the Week (9/25/02)
Cindy Schofield Team of the Week (10/30/02)
Katie Beal Team of the Week (9/15/03)
Kelly Rowland Team of the Week (9/30/03)
Leah Gallegos Team of the Week (10/15/03)
Kelly Rowland Team of the Week (10/29/03)
Team of the Week (11/12/03)
Camie Bybee Team of the Week (9/01/04)
Kelly Rowland Team of the Week (9/21/04)
Team of the Week (10/12/04)
Mami YamaguchiPlayer/Team of the Week (8/30/06)

Kelly Rowland Team of the Week (9/5/06)
Tiffany McCarty Team of the Week (8/25/08)
Sarah Wagenfuhr Team of the Week (9/29/08)

Sanna Talonen......Player/Team of the Week (11/3/08)

Becky Edwards.....Team of the Week (8/24/09)

Jessica PriceTeam	of the Week (9/8/09)
Toni PressleyTeam o	of the Week (9/22/09)
Tiffany McCartyTeam o	of the Week (9/29/09)
Ella Stephan Team o	f the Week (10/26/09
Jessica PriceTeam	of the Week (9/7/11)
Tiffany McCartyTeam o	of the Week (9/13/11)
Dagny Brynjarsdottir Team of	the Week (10/20/11)
Tiana BrockwayTeam o	of the Week (11/1/11)
Kelsey WysTeam o	of the Week (8/28/12)
Team o	of the Week (9/19/12)
Kristin GrubkaPlayer/Team	of the Week (9/3/12)
Dagny Brynjarsdottir Player/Team	of the Week (10/2/12)
Hikaru MurakamiTeam of	the Week (10/18/12)

TOPDRAWERSOCCER.COM

Sanna Talonen	Team of Season - Second, 2008
Becky Edwards	Team of Season - First, 2009
Tiffany McCarty	Team of Season - First, 2009
Toni Pressley	Team of Season - Third, 2010
Kassey Kallman	Team of Season - First, 2012
Ines Jaurena	Team of Season - Second, 2012
Kassey Kallman	Best XI - First, 2013
Dagny Brynjarsdottir	Best XI - Second, 2013
Dagny Brynjarsdottir	Best XI - First, 2014
Kristin Grubka	Best XI - First, 2014
Cheyna Williams	Best XI - Third, 2014

ALL-ROOKIE TEAM

Tiffany McCarty	First Team, 2008
Kassey Kallman	Second Team, 2010
Kelsey Wys	Second Team, 2010
Nickolette Driesse	Second Team, 2013
Emma Koivisto	First Team, 2014
Cassie Miller	First Team, 2014

Cassic Milici
WEEKLY HONORS
Tiffany McCartyTeam of the Week (8/31/08)
Jessica Price Team of the Week (9/7/09)
Tiffany McCartyTeam of the Week (9/28/09)
Team of the Week (10/19/09) Ella StephanTeam of the Week (10/26/09) Logica Price
Jessica PriceTeam of the Week (12/16/09)
Kelsey Wys Team of the Week (8/23/10)
Rachel LimTeam of the Week (10/4/10)
Toni PressleyTeam of the Week (12/15/10)
Kassey KallmanTeam of the Week (12/22/10)
Kassey KallmanTeam of the Week (8/29/11)
Tiffany McCartyTeam of the Week (9/12/11)
Team of the Week (9/26/11) & (11/29/11)
Kelsey WysTeam of the Week (11/7/11)
Tiana BrockwayTeam of the Week (11/14/11)
Janice CaymanTeam of the Week (11/21/11)
Dagny Brynjarsdottir Team of the Week (11/29/11)
Ines JaurenaTeam of the Week (11/29/11)
Kristin GrubkaPlayer/Team of the Week (9/3/12)
Tiana BrockwayTeam of the Week (9/17/12)
Kassey KallmanTeam of the Week (9/17/12)
Ines JaurenaTeam of the Week (9/17/12)
Team of the Week (10/15/12)
Casey ShortTeam of the Week (9/17/12)
Kelsey WysTeam of the Week (10/3/12)
Dagny Brynjarsdottir Team of the Week (10/29/12)
Tiffany McCartyTeam of the Week (11/19/12)
Kirsten Crowley Team of the Week (9/3/13)
Dagny Brynjarsdottir Team of the Week (9/3/13)
Player/Team of the Week (11/25/13)
Kristin GrubkaPlayer/Team of the Week (9/17/13)
Kelsey WysTeam of the Week (9/24/13)
Megan CampbellTeam of the Week (10/14/13)
Kassey KallmanTeam of the Week (11/13/13)

Player/Team of the Week (12/3/13)

Marta Bakowska-MathewsTeam of the Week (12/3/13)
Kristin GrubkaTeam of the Week (8/26/14)
Team of the Week (11/24/14)
Dagny Brynjarsdottir Team of the Week (9/2/14)
Team of the Week (10/14/14)
Marta Bakowska-MathewsTeam of the Week (9/15/14)
Cheyna WilliamsTeam of the Week (9/30/14)
Team of the Week (12/1/14)
Carson PickettTeam of the Week (11/10/14)
Jamia FieldsTeam of the Week (12/1/14)
Michaela HahnTeam of the Week (12/1/14)

SOCCER BUZZ

INDIVIDUAL ACCOLADES

ALL-AMERICANS

ALL-AMERICANS	
Emma Breland	Third Team, 2000
	Honorable Mention, 2001
Amber Tollefson	Honorable Mention, 2001
	Third Team, 2002
Leah Gallegos	First Team, 2003
Katie Beal	Third Team, 2003
Kelly Rowland	Second Team, 2004
Viola Odebrecht	First Team, 2005
	Second Team, 2005
Selin Kuralay	Third Team, 2005
	First Team, 2006
Katrin Schmidt	Second Team, 2006
India Trotter	Second Team, 2006
	First Team, 2007
Amanda DaCosta	Second Team, 2007
Becky Edwards	Fourth Team, 2007
Amanda DaCosta	First Team, 2008
	First Team, 2008
Sarah Wagenfuhr	Second Team, 2008

FRESHMAN ALL-AMERIC	<u>CANS</u>
Emma Breland	First Team, 2000
Katie Beal	First Team, 2001
Camie Bybee	Second Team, 2001
India Trotter	First Team, 2003
Julia Schnugg	
Kelly Rowland	. Honorable Mention, 2003
Sarah Wagenfuhr	First Team, 2005
Katrin Schmidt	
Mami Yamaguchi	Honorable Mention, 2005
Amanda DaCosta	
Sanna Talonen	
Marissa Kazbour	Fourth Team, 2007
Erin McNulty	
Tiffany McCarty	First Team, 2008
Tori Huster	

WEEKLY HONORS

Marte Vik Edvardsen	Team of the Week (9/05/01)
Camie Bybee	Team of the Week (9/26/01)
Cindy Schofield	Team of the Week (10/10/01)



JAMIA FIELDS WAS NAMED THE MOST OUTSTANDING PLAYER ON OFFENSE AT THE 2013 COLLEGE CUP.

Leah Gallegos	Team of the Week (9/25/02)
	Team of the Week (10/30/02)
Julia Schnugg	Team of the Week (9/24/03)
	Team of the Week (10/15/03)
	Team of the Week (11/12/03)
	Team of the Week (9/01/04)
	Team of the Week (9/21/04)
,	Team of the Week (10/13/04)
Mami Yamaguchi	Team of the Week (8/30/06)
	Team of the Week (10/10/06)
Ali Mims	Team of the Week (11/7/06)
Becky Edwards	Team of the Week (10/1/07)
	Team of the Week (10/8/07)
Mami Yamaguchi	Team of the Week (10/29/07)
Amanda DaCosta	Team of the Week (11/5/07)
Tiffany McCarty	Team of the Week (8/25/08)
,	Team of the Week (10/13/08)
Sarah Wagenfuhr	Team of the Week (9/29/08)
	Team of the Week (10/27/08)

NCAA - COLLEGE CUP
India Trotter All-Tournament Team, 2003, 2005, 2006
Kelly RowlandAll-Tournament Team, 2006
Mami Yamaguchi All-Tournament Team, 2007
Amanda DaCosta All-Tournament Team, 2007
Sanna Talonen All-Tournament Team, 2007
Tori Huster All-Tournament Team, 2011
Tiffany McCarty All-Tournament Team, 2012
Jamia Fields Most Outstanding Player-Offense, 2013
All-Tournament Team, 2013
Kristin Grubka All-Tournament Team, 2013
Kelsey Wys All-Tournament Team, 2013
Dagny Brynjarsdottir All-Tournament Team, 2014
Jamia Fields All-Tournament Team, 2014
Kristin Grubka All-Tournament Team, 2014
Cassie Miller All-Tournament Team, 2014
Isabella Schmid All-Tournament Team, 2014
Cheyna Williams Most Outstanding Player-Offense, 2014
All-Tournament Team, 2014

NCAA - ELITE 89 AWARD

acv So	carpa	 2014



REGIONAL HONORS

Melissa Juhl	Second Team, 1996
Emma Breland	Second Team, 2000
Sarah Crawford	Third Team, 2000
Rachael Watkin	Third Team, 2000
Cindy Schofield	Second Team, 2001
Amber Tollefson	Second Team, 2001
Cindy Schofield	Second Team, 2002

NSCAA SOUTHEAST ALL-REGION

Leah Gallegos	First Team, 2003
Katie Beal	Second Team, 2003
Kristin Boyce Joy McKenzie	Third Team, 2003
Joy McKenzie	Third Team, 2003
Kelly Rowland	Second Team, 2004
Julia Schnugg	Third Team, 2004
Joy McKenzie	Third Team, 2004
India Trotter	Third Team, 2004
Viola Odebrecht	
Selin Kuralay	
India Trotter	
Kelly Rowland	Second Team, 2005
Sarah Wagenfuhr	Second Team, 2005
Selin Kuralay	First Team, 2006
Kelly Rowland	First Team, 2006
India Trotter	
Katrin Schmidt	
Sarah Wagenfuhr	Second Team, 2006
Mami Yamaguchi	Second Team, 2000
Becky Edwards	First Team, 2007
Amanda DaCosta	
Amanda DaCosta	First Team, 2008
Becky Edwards	First Team, 2008
Sanna Talonen	First Team, 2008
Sarah Wagenfuhr	First Team, 2008
Tiffany McCarty	Second Team, 2008
Becky Edwards	First Team, 2009
Tiffany McCarty	First Team, 2009
Amanda DaCosta	Second Team, 2009
Toni Pressley	
Jessica Price	
Amanda DaCosta	First Team, 2010
Toni Pressley	
Tori Huster	Third Team, 2010
Tori Huster	
Ines Jaurena	First Team, 2011
Tiffany McCarty	First Team, 2011
Dagny Brynjarsdottir	First Team, 2012
Ines Jaurena	First Team, 2012
Kassey Kallman	Second Team, 2012
Tiffany McCarty	Second Team, 2012
Casey Short	Second Team, 2012
Kelsey Wys	Second Team, 2012
Dagny Brynjarsdottir	First Team, 2013
Kristin Grubka	First Team, 2013
Kassey Kallman	First Team, 2013
Megan Campbell	Second Team, 2013
Kelsey Wys Dagny Brynjarsdottir	Second Team, 2013
Dagny Brynjarsdottir	First Team, 2014
Kristin Grubka	First Team, 2014
Cheyna Williams	First Team, 2014
Cassie Miller	

INDIVIDUAL ACCOLADES

Mark Krikorian	SE Coach of the Year, 2005
Mick Statham	Assistant Coach of the Year, 2005
Mark Krikorian	SE Coach of the Year, 2009
Mark Krikorian	SE Coach of the Year, 2012
Mark Krikorian	SE Coach of the Year, 2014
Mike Bristol Sl	E Assistant Coach of the Year, 2014

ACADEMIC ALL-REGION

India Trotter	First Team, 2005
Katrin Schmidt	First Team, 2007
Kirsten van de Ven	First Team, 2007
Becky Edwards	First Team, 2008
Katrin Schmidt	Third Team, 2008
Becky Edwards	First Team, 2009
Marissa Kazbour	Honorable Mention, 2009
Casey Short	First Team, 2010
Janice Cayman	Second Team, 2010
	Second Team, 2010
Ella Stephan	Second Team, 2010
Tori Huster	First Team, 2011
Ella Stephan	Second Team, 2011
	Second Team, 2011
Tiana Brockway	Third Team, 2011
Kassey Kallman	First Team, 2012
Casey Short	First Team, 2012
Tiana Brockway	Third Team, 2012
Kassey Kallman	First Team, 2013
Dagny Brynjarsdottir	First Team, 2014
Michaela Hahn	Third Team, 2014
Isabella Schmid	Third Team, 2014

SOCCER BUZZ SOUTHEAST ALL-REGION

INDIVIDUAL ACCOLADES

Patrick Baker	Coach of the Year, 2000
Emma Breland	Freshman of the Year, 2000
Patrick Baker Runner	r-Up Coach of the Year, 2003
Mark Krikorian	Coach of the Year, 2005
Mami Yamaguchi	Player of the Year, 2007
Amanda DaCosta	Freshman of the Year, 2007
Tiffany McCarty	Freshman of the Year, 2008

SOUTHEAST ALL-REGION

SOUTHEAST ALL-REGION
Emma Breland First-Team, 2000
Sarah Crawford Second Team, 2000
Marte Vik Edvardsen Second Team, 2000
Rachael Watkin Second Team, 2000
Cindy Schofield First Team, 2001
Amber Tollefson First Team, 2001
Katie Beal Third Team, 2001
Kristin Boyce Third Team, 2001
Cindy Schofield First Team, 2002
Kristin Boyce Third Team, 2002
Amber Tollefson Third Team, 2002
Leah Gallegos First Team, 2003
Katie Beal First Team, 2003
Joy McKenzie Second Team, 2003
India Trotter Second Team, 2003
Kelly Rowland First Team, 2004
Joy McKenzie Second Team, 2004
India Trotter Second Team, 2004
Julia Schnugg Second Team, 2004
Sara Wagenfuhr Second Team, 2005
Kelly Rowland Third Team, 2005
Katrin Schmidt Third Team, 2005
Selin KuralayFirst Team, 2006
Katrin SchmidtFirst Team, 2006
India TrotterFirst Team, 2006
Ali MimsSecond Team, 2006
Kelly Rowland Second Team, 2006
Mami YamaguchiThird Team, 2006
Mami YamaguchiFirst Team, 2007
Amanda DaCostaFirst Team, 2007
Becky EdwardsFirst Team, 2007
Katrin SchmidtSecond Team, 2007
Sanna TalonenSecond Team, 2007
Amanda DaCostaFirst Team, 2008
Becky EdwardsFirst Team, 2008
Sanna TalonenFirst Team, 2008

Sarah WagenfuhrFirst Team, 200

ALL-FRESHMAN

Danielle Foard	All-Freshman Team, 1997
Emma Breland	All-Freshman Team, 2000
Katie Beal	All-Freshman Team, 2001
Camie Bybee	All-Freshman Team, 2001
Leah Gallegos	All-Freshman Team, 2002
Kelly Rowland	All-Freshman Team, 2003
India Trotter	
Julia Schnugg	
Becky Edwards	All-Freshman Team, 2006
Amanda DaCosta	All-Freshman Team, 2007
Sanna Talonen	All-Freshman Team, 2007
Marissa Kazbour	All-Freshman Team, 2007
Erin McNulty	All-Freshman Team, 2007
Tori Huster	
Tiffany McCarty	All-Freshman Team, 2008
Casey Short	
Ella Śtephan	All-Freshman Team, 2008

CoSIDA/CAPITAL ONE ACADEMIC ALL-DISTRICT

ACADEMIC ALL-DISTRIC	
India Trotter	First Team, 2005
Kelly Rowland	Third Team, 2005
Holly Peltzer	
Katrin Schmidt	
Mami Yamaguchi	Third Team, 2006
Becky Edwards	First Team, 2007
Katrin Schmidt	
Kirsten van de Ven	Second Team, 2007
Becky Edwards	Second Team, 2008
Sanna Talonen	Second Team, 2008
Marissa Kazbour	Third Team, 2008
Katrin Schmidt	Third Team, 2008
Lauren Switzer	Third Team, 2008
Becky Edwards	First Team, 2009
Tori Huster	Second Team, 2009
Marissa Kazbour	Third Team, 2009



TIFFANY MCCARTY IS ONE OF JUST SIX PLAYERS IN ACC HISTORY TO EARN BOTH PLAYER & FRESHMAN OF THE YEAR ACCOLADES.



HONORS & AWARDS

Tori Huster	
	Player of the Year - 2005, 2006
WEEKLY HONORS Tiffany McCarty	Player of the Week (8/31/08)
COLLEGE SPORTS TO Leah Gallegos Sec	ELEVISION ond Team All-American, 2003
SOCCER TIMES ALL-AMERICANS	
	Second Team, 2003
	Honorable Mention, 2003
India Trotter	Honorable Mention, 2003
ACC HONORS	
ACC OFFENSIVE PLA	YER OF THE YEAR
	2007
Tiffany McCarty	2009
Dagny Brynjarsdottir	2014
400 DEEENON/E DI 4	V=D 0= TUE V=4 D
ACC DEFENSIVE PLA	
,	2013
Kristin Grubka	2014
ACC FRESHMAN OF	TUE VEAD
	2008
Tiffany McCarty	2008 YEAR
Tiffany McCarty ACC COACH OF THE Mark Krikorian ACC TOURNAMENT I	YEAR2005, 2009, 2012, 2014 WVP
ACC TOURNAMENT I Kelsey Wys	YEAR2005, 2009, 2012, 2014 WVP2011
ACC COACH OF THE Mark Krikorian	YEAR2008 YEAR2005, 2009, 2012, 2014 WVP2011
ACC COACH OF THE Mark Krikorian	YEAR2005, 2009, 2012, 2014 WVP2011
ACC COACH OF THE Mark Krikorian	YEAR2008 YEAR2005, 2009, 2012, 2014 WVP201120132014
ACC TOURNAMENT I Kelsey Wys Dagny Brynjarsdottir ACC SCHOLAR-ATHL	YEAR2008 YEAR2005, 2009, 2012, 2014 WVP201120132014
ACC TOURNAMENT I Kelsey Wys Cagny Brynjarsdottir ACC SCHOLAR-ATHL Tori Huster Kassey Kallman Kassey Kallman ACC SCHOLAR-ATHL Tori Huster Kassey Kallman	YEAR
ACC TOURNAMENT I Kelsey Wys Cagny Brynjarsdottir ACC SCHOLAR-ATHL Tori Huster Kassey Kallman Kassey Kallman ACC SCHOLAR-ATHL Tori Huster Kassey Kallman	YEAR2005, 2009, 2012, 2014 MVP
ACC TOURNAMENT I Kelsey Wys Dagny Brynjarsdottir ACC SCHOLAR-ATHL Tori Huster Kassey Kallman Dagny Brynjarsdottir	YEAR
Tiffany McCarty ACC COACH OF THE Mark Krikorian ACC TOURNAMENT I Kelsey Wys	YEAR
Tiffany McCarty ACC COACH OF THE Mark Krikorian ACC TOURNAMENT I Kelsey Wys Kassey Kallman Dagny Brynjarsdottir ACC SCHOLAR-ATHL Tori Huster	YEAR
Tiffany McCarty ACC COACH OF THE Mark Krikorian ACC TOURNAMENT I Kelsey Wys Kassey Kallman Dagny Brynjarsdottir ACC SCHOLAR-ATHL Tori Huster Kassey Kallman Dagny Brynjarsdottir ALL-ACC Melissa Juhl, Second Emma Breland, First	YEAR
Tiffany McCarty	### 2008 YEAR ### 2005, 2009, 2012, 2014 #### 2013 ### 2014 ### 2013 ### 2014 ### 2014 ### 2014 ### 1996 ### 2000 ### 2001 ### 2001 ### 2001 ### 2001
ACC COACH OF THE Mark Krikorian	### 2008 YEAR ### 2005, 2009, 2012, 2014 ### 2011 ### 2013 ### 2014 ### 2014 ### 2014 ### 2014 ### 1996 ### 2000 ### 2000 ### 2001 ### 2001 ### 2001
ACC TOURNAMENT I Kelsey Wys Kassey Kallman Dagny Brynjarsdottir ACC SCHOLAR-ATHL Tori Huster Kassey Kallman Dagny Brynjarsdottir ALL-ACC Melissa Juhl, Second Emma Breland, First Cindy Schofield, First Amber Tollefson, Secon Cindy Schofield, First Kristin Boyce, First	### 2008 YEAR ### 2005, 2009, 2012, 2014 ### 2011 ### 2013 ### 2014 ### 2014 ### 2014 ### 1996 ### 2000 ### 2001 ### 2001 ### 2001 ### 2002 ### 2003
Tiffany McCarty	YEAR
Tiffany McCarty ACC COACH OF THE Mark Krikorian	YEAR
ACC COACH OF THE Mark Krikorian	YEAR
ACC COACH OF THE Mark Krikorian	YEAR
ACC TOURNAMENT I Kelsey Wys Kassey Kallman Dagny Brynjarsdottir ACC SCHOLAR-ATHL Tori Huster Kassey Kallman Dagny Brynjarsdottir ACC SCHOLAR-ATHL Tori Huster Kassey Kallman Cindy Schofield, First Cindy Schofield, First Amber Tollefson, Second Cindy Schofield, First Kristin Boyce, First Leah Gallegos, First Ley McKenzie, First India Trotter, First Kelly Rowland, Second Julia Schnugg, Second	YEAR
ACC TOURNAMENT I Kelsey Wys	### Table 1008 ### Table 1008
Tiffany McCarty	YEAR
Tiffany McCarty	YEAR
Tiffany McCarty ACC COACH OF THE Mark Krikorian	YEAR
ACC COACH OF THE Mark Krikorian	YEAR

Amanda DaCosta, Second	
Amanda DaCosta, First	
Sanna Talonen, First	
Sarah Wagenfuhr, First	
Becky Edwards, Second	
Becky Edwards, First	
Tiffany McCarty, First	2009
Amanda DaCosta, Second Toni Pressley, Second	
Jessica Price, Second	
Toni Pressley, First	
Amanda DaCosta, First	2010
Tori Huster, Second	
Ines Jaurena, Second	
Kassey Kallman, Second	.2010
Kelsey Wys, Second	
Casey Short, Second	
Tori Huster, First	
Ines Jaurena, First	.2011
Tiffany McCarty, First	.2011
Ines Jaurena, First	
Kassey Kallman, First	
Kelsey Wys, First	
Dagny Brynjarsdottir, Second	
Tiffany McCarty, Second	.2012
Casey Short, Second	.2012
Dagny Brynjarsdottir, First	.2013
Kassey Kallman, First	.2013
Megan Campbell, Second	.2013
Kristin Grubka, Second	
Kelsey Wys, Second Dagny Brynjarsdottir, First	2013
Kristin Grubka, First	
Jamia Fields, Second	2014
Cassie Miller, Second	
Isabella Schmid, Third	.2014
Isabella Schmid, Third Berglind Thorvaldsdottir, Third	.2014
Isabella Schmid, ThirdBerglind Thorvaldsdottir, Third	.2014 .2014
Isabella Schmid, Third Berglind Thorvaldsdottir, Third ALL-ACC FRESHMAN TEAM Emma Breland	.2014 .2014
Isabella Schmid, ThirdBerglind Thorvaldsdottir, Third	.2014 .2014 .2000 .2001
Isabella Schmid, Third	.2014 .2014 .2000 .2001 .2001
Isabella Schmid, Third	.2014 .2014 .2000 .2001 .2001 .2001
Isabella Schmid, Third	.2014 .2014 .2000 .2001 .2001 .2001
Isabella Schmid, Third	.2014 .2014 .2000 .2001 .2001 .2001 .2002 .2003
Isabella Schmid, Third	.2014 .2014 .2000 .2001 .2001 .2001 .2002 .2003 .2003
Isabella Schmid, Third	.2014 .2014 .2000 .2001 .2001 .2001 .2002 .2003 .2003
Isabella Schmid, Third	.2014 .2014 .2000 .2001 .2001 .2001 .2002 .2003 .2003 .2004 .2005
Isabella Schmid, Third	.2014 .2014 .2000 .2001 .2001 .2001 .2002 .2003 .2003 .2004 .2005
Isabella Schmid, Third Berglind Thorvaldsdottir, Third ALL-ACC FRESHMAN TEAM Emma Breland Katie Beal Camie Bybee Jez Ratliff Leah Gallegos Julia Schnugg India Trotter Libby Gianeskis Sara Wagenfuhr Katrin Schmidt	.2014 .2014 .2000 .2001 .2001 .2001 .2002 .2003 .2003 .2004 .2005 .2005
Isabella Schmid, Third Berglind Thorvaldsdottir, Third ALL-ACC FRESHMAN TEAM Emma Breland Katie Beal Camie Bybee Jez Ratliff Leah Gallegos Julia Schnugg India Trotter Libby Gianeskis Sara Wagenfuhr Katrin Schmidt Mami Yamaguchi Becky Edwards	.2014 .2014 .2000 .2001 .2001 .2001 .2002 .2003 .2004 .2005 .2005 .2005
Isabella Schmid, Third Berglind Thorvaldsdottir, Third ALL-ACC FRESHMAN TEAM Emma Breland Katie Beal Camie Bybee Jez Ratliff Leah Gallegos Julia Schnugg India Trotter Libby Gianeskis Sara Wagenfuhr Katrin Schmidt Mami Yamaguchi Becky Edwards Amanda DaCosta	.2014 .2014 .2000 .2001 .2001 .2001 .2002 .2003 .2004 .2005 .2005 .2005 .2006
Isabella Schmid, Third Berglind Thorvaldsdottir, Third ALL-ACC FRESHMAN TEAM Emma Breland Katie Beal Camie Bybee Jez Ratliff Leah Gallegos Julia Schnugg India Trotter Libby Gianeskis Sara Wagenfuhr Katrin Schmidt Mami Yamaguchi Becky Edwards Amanda DaCosta Tori Huster	.2014 .2014 .2000 .2001 .2001 .2002 .2003 .2004 .2005 .2005 .2005 .2006 .2007 .2008
Isabella Schmid, Third Berglind Thorvaldsdottir, Third ALL-ACC FRESHMAN TEAM Emma Breland Katie Beal Camie Bybee Jez Ratliff Leah Gallegos Julia Schnugg India Trotter Libby Gianeskis Sara Wagenfuhr Katrin Schmidt Mami Yamaguchi Becky Edwards Amanda DaCosta Tori Huster Tiffany McCarty.	.2014 .2014 .2000 .2001 .2001 .2001 .2002 .2003 .2004 .2005 .2005 .2006 .2007 .2008 .2008 .2008
Isabella Schmid, Third Berglind Thorvaldsdottir, Third ALL-ACC FRESHMAN TEAM Emma Breland Katie Beal Camie Bybee Jez Ratliff Leah Gallegos Julia Schnugg India Trotter Libby Gianeskis Sara Wagenfuhr Katrin Schmidt Mami Yamaguchi Becky Edwards Amanda DaCosta Tori Huster Tiffany McCarty Casey Short	.2014 .2014 .2000 .2001 .2001 .2002 .2003 .2003 .2004 .2005 .2005 .2006 .2007 .2008 .2008 .2008 .2008
Isabella Schmid, Third Berglind Thorvaldsdottir, Third ALL-ACC FRESHMAN TEAM Emma Breland Katie Beal Camie Bybee Jez Ratliff Leah Gallegos Julia Schnugg. India Trotter Libby Gianeskis. Sara Wagenfuhr Katrin Schmidt. Mami Yamaguchi Becky Edwards Amanda DaCosta Tori Huster Tiffany McCarty. Casey Short. Ines Jaurena	.2014 .2014 .2000 .2001 .2001 .2002 .2003 .2003 .2005 .2005 .2005 .2005 .2006 .2007 .2008 .2008 .2008 .2008 .2008 .2008 .2008 .2008 .2008 .2008 .2008 .2009
Isabella Schmid, Third Berglind Thorvaldsdottir, Third ALL-ACC FRESHMAN TEAM Emma Breland Katie Beal Camie Bybee Jez Ratliff Leah Gallegos Julia Schnugg India Trotter Libby Gianeskis Sara Wagenfuhr Katrin Schmidt Mami Yamaguchi Becky Edwards Amanda DaCosta Tori Huster Tiffany McCarty Casey Short Ines Jaurena Kassey Kallman	.2014 .2014 .2000 .2001 .2001 .2001 .2002 .2003 .2003 .2005 .2005 .2005 .2006 .2007 .2008 .2008 .2008 .2008 .2008 .2008 .2008 .2008 .2008 .2008 .2008 .2008 .2009
Isabella Schmid, Third Berglind Thorvaldsdottir, Third ALL-ACC FRESHMAN TEAM Emma Breland Katie Beal. Camie Bybee Jez Ratliff Leah Gallegos Julia Schnugg. India Trotter Libby Gianeskis. Sara Wagenfuhr Katrin Schmidt. Mami Yamaguchi Becky Edwards Amanda DaCosta Tori Huster Tiffany McCarty. Casey Short. Ines Jaurena Kassey Kallman Dagny Brynjarsdottir	.2014 .2014 .2000 .2001 .2001 .2002 .2003 .2003 .2004 .2005 .2005 .2005 .2006 .2007 .2008 .2008 .2008 .2008 .2008 .2008 .2009
Isabella Schmid, Third Berglind Thorvaldsdottir, Third ALL-ACC FRESHMAN TEAM Emma Breland Katie Beal Camie Bybee Jez Ratliff Leah Gallegos Julia Schnugg India Trotter Libby Gianeskis Sara Wagenfuhr Katrin Schmidt Mami Yamaguchi Becky Edwards Amanda DaCosta Tori Huster	.2014 .2014 .2000 .2001 .2001 .2002 .2003 .2003 .2005 .2005 .2005 .2006 .2007 .2008 .2008 .2008 .2008 .2009
Isabella Schmid, Third Berglind Thorvaldsdottir, Third ALL-ACC FRESHMAN TEAM Emma Breland Katie Beal. Camie Bybee Jez Ratliff Leah Gallegos Julia Schnugg. India Trotter Libby Gianeskis. Sara Wagenfuhr Katrin Schmidt. Mami Yamaguchi Becky Edwards Amanda DaCosta Tori Huster Tiffany McCarty. Casey Short. Ines Jaurena Kassey Kallman Dagny Brynjarsdottir Jamia Fields	20144 20104 20000 20011 20012 2003 2003 2003 2004 2005 2005 2006 2007 2008 2008 2009 2010 2011 2011 2011
Isabella Schmid, Third Berglind Thorvaldsdottir, Third ALL-ACC FRESHMAN TEAM Emma Breland Katie Beal Camie Bybee Jez Ratliff Leah Gallegos Julia Schnugg India Trotter Libby Gianeskis Sara Wagenfuhr Katrin Schmidt Mami Yamaguchi Becky Edwards Amanda DaCosta Tori Huster Tiffany McCarty Casey Short Ines Jaurena Kassey Kallman Dagny Brynjarsdottir Jamia Fields Carson Pickett Isabella Schmid Nickolette Driesse	20144 20144 20000 20011 20012 2003 2003 2004 2005 2005 2005 2006 2007 2008 2008 2008 2010 2011 2011 2011 2011 2012 2013
Isabella Schmid, Third Berglind Thorvaldsdottir, Third ALL-ACC FRESHMAN TEAM Emma Breland Katie Beal Camie Bybee Jez Ratliff Leah Gallegos Julia Schnugg India Trotter Libby Gianeskis Sara Wagenfuhr Katrin Schmidt Mami Yamaguchi Becky Edwards Amanda DaCosta Tori Huster Tiffany McCarty Casey Short Ines Jaurena Kassey Kallman Dagny Brynjarsdottir Jamia Fields Carson Pickett Isabella Schmid	20144 20144 20000 20011 20012 2003 2003 2004 2005 2005 2005 2006 2007 2008 2008 2008 2010 2011 2011 2011 2011 2012 2013
Isabella Schmid, Third Berglind Thorvaldsdottir, Third ALL-ACC FRESHMAN TEAM Emma Breland Katie Beal Camie Bybee Jez Ratliff Leah Gallegos Julia Schnugg India Trotter Libby Gianeskis Sara Wagenfuhr Katrin Schmidt Mami Yamaguchi Becky Edwards Aranda DaCosta Tori Huster Tiffany McCarty Casey Short Ines Jaurena Kassey Kallman Dagny Brynjarsdottir Jamia Fields Carson Pickett Isabella Schmid Nickolette Driesse Emma Koivisto	20144 20144 20000 20011 20012 2003 2003 2004 2005 2005 2005 2006 2007 2008 2008 2008 2010 2011 2011 2011 2011 2012 2013
Isabella Schmid, Third Berglind Thorvaldsdottir, Third ALL-ACC FRESHMAN TEAM Emma Breland Katie Beal	.2014 .2014 .2000 .2001 .2001 .2001 .2002 .2003 .2004 .2005 .2005 .2005 .2006 .2007 .2008 .2008 .2009 .2011 .2011 .2012 .2011 .2012 .2014
Isabella Schmid, Third Berglind Thorvaldsdottir, Third ALL-ACC FRESHMAN TEAM Emma Breland Katie Beal	.2014 .2014 .2014 .2000 .2001 .2001 .2002 .2003 .2004 .2005 .2005 .2005 .2005 .2006 .2007 .2008 .2008 .2011 .2011 .2012 .2014
Isabella Schmid, Third Berglind Thorvaldsdottir, Third ALL-ACC FRESHMAN TEAM Emma Breland Katie Beal Camie Bybee Jez Ratliff Leah Gallegos Julia Schnugg. India Trotter Libby Gianeskis Sara Wagenfuhr Katrin Schmidt Mami Yamaguchi Becky Edwards Amanda DaCosta Tori Huster Tiffany McCarty Casey Short. Ines Jaurena Kassey Kallman Dagny Brynjarsdottir Jamia Fields Carson Pickett Isabella Schmid Nickolette Driesse Emma Koivisto ACC ALL-TOURNAMENT TEAM Sarah Crawford Rachael Watkin	.2014 .2014 .2000 .2001 .2001 .2002 .2003 .2003 .2004 .2005 .2005 .2005 .2006 .2007 .2008 .2008 .2009 .2010 .2011 .2011 .2012 .2012 .2014
Isabella Schmid, Third Berglind Thorvaldsdottir, Third ALL-ACC FRESHMAN TEAM Emma Breland Katie Beal Camie Bybee Jez Ratliff Leah Gallegos Julia Schnugg. India Trotter Libby Gianeskis Sara Wagenfuhr Katrin Schmidt Mami Yamaguchi Becky Edwards Amanda DaCosta Tori Huster Tiffany McCarty Casey Short. Ines Jaurena Kassey Kallman Dagny Brynjarsdottir Jamia Fields Carson Pickett Isabella Schmid Nickolette Driesse Emma Koivisto ACC ALL-TOURNAMENT TEAM Sarah Crawford Rachael Watkin Katie Beal	.2014 .2014 .2000 .2001 .2001 .2002 .2003 .2003 .2004 .2005 .2005 .2005 .2006 .2007 .2008 .2008 .2009 .2010 .2011 .2012 .2012 .2012 .2014
Isabella Schmid, Third Berglind Thorvaldsdottir, Third ALL-ACC FRESHMAN TEAM Emma Breland Katie Beal Camie Bybee Jez Ratliff Leah Gallegos Julia Schnugg India Trotter Libby Gianeskis Sara Wagenfuhr Katrin Schmidt Mami Yamaguchi Becky Edwards Amanda DaCosta Tori Huster Tiffany McCarty Casey Short Ines Jaurena Kassey Kallman Dagny Brynjarsdottir Jamia Fields Carson Pickett Isabella Schmid Nickolette Driesse	.2014 .2014 .2000 .2001 .2001 .2002 .2003 .2003 .2004 .2005 .2005 .2005 .2005 .2006 .2007 .2008 .2008 .2011 .2011 .2012 .2013 .2014 .2012 .2014 .2012 .2014

Kelly Rowland	2003
Leah Gallegos	
Holly Peltzer	
Ali Mims	
Kelly Rowland	2006
India Trotter	2006
Mami Yamaguchi	2006
Amanda DaCosta	
Katrin Schmidt	2007
Lauren Switzer	
Mami Yamaguchi	2007
Amanda DaCosta	
Becky Edwards	
Tiffany McCarty	
Jessica Price	
Janice Cayman	
Tiffany McCarty	
Toni Pressley	
Jessica Price	
Kelsey Wys	2011
Dagny Brynjarsdottir	2012
Tiffany McCarty	2012
Dagny Brynjarsdottir	2013
Kristin Grubka	
Kassey Kallman	
Isabella Schmid	
Kelsey Wys	2013
Dagny Brynjarsdottir	2014
Megan Campbell	
Jamia Fields	
Carson Pickett	
Cheyna Williams	.2014
ACC STATISTICAL LEADERS	
Cindy Schofield17 Goals,	2001
Leah Gallegos	2003
Mami Yamaguchi66 points,	
Mami Yamaguchi 2.44 points pergame,	2007
Mami Yamaguchi24 goals,	2007
Mami Yamaguchi 0.89 goals per game,	2007
Mami Yamaguchi18 assists,	2007
Mami Yamaguchi0.67 assists per game,	
Sanna Talonen 6 GWG,	
Jessica Price42 points,	2009
Jessica Price 1.68 points per game,	
Tiffany McCarty17 goals,	2009
Tiffany McCarty 0.68 goals per game,	2009
Jessica Price	2009
Kelsey Wys91 saves,	
Kelsey Wys	2010
Kelsey Wys	
Kelsey Wys0.54 shutouts per game,	
Dagny Brynjarsdottir 3.78 shots per game,	
Dagny Brynjarsdottir & Cheyna Williams5 GWG,	2014
Cassie Miller 0.34 GAA,	

ACC PLAYER OF THE WEEK

Oct. 21, 1996	Melissa Juh
Oct. 19, 1998	Jill Ford
Sept. 24, 2001	Amber Tollefsor
Oct. 8, 2001	Cindy Schofield
Nov. 5, 2001	Cindy Schofield
Sept. 23, 2002	Leah Gallegos
Oct. 14, 2003	Leah Gallegos
Sept. 20, 2004	Julia Schnugg

Cassie Miller......0.73 shutouts per game, 2014

Joy McKenzie2003



HONORS & AWARDS

Oct. 11, 2004Joy McKenzie	
Sept. 12, 2005Selin Kuralay	7
Sept. 19, 2005Holly Peltzer	
Oct. 31, 2005 Selin Kuralay	
Aug. 28, 2006 Mami Yamaguchi	
Oct. 21, 2008 Sanna Talonen	
Nov. 4, 2008 Sanna Talonen	
Sept. 8, 2009Jessica Price	2
Sept. 22, 2009 Toni Pressley	7
Sept. 29, 2009 Tiffany McCarty	
Oct. 20, 2009	,
Oct. 27, 2009Ella Stephan	
Oct. 4, 2010	
Sept. 6, 2011Jessica Price	2
Sept. 13, 2011 Tiffany McCarty	7
Aug. 28, 2012	
Sept. 4, 2012Kristin Grubka	
Cont. 10, 2012	
Sept. 18, 2012 Kelsey Wys	,
Oct. 2, 2012Dagny Brynjarsdottin	ſ
Sept. 3, 2013Kirsten Crowley	7
Sept. 24, 2013 Kelsey Wys	s
Nov. 5, 2013Marta Bakowska-Mathews	2
Sept. 15, 2014Marta Bakowska-Mathews	,
Oct. 28, 2014 Dagny Brynjarsdottin	ſ
ACC ALL-ACADEMIC TEAM	
By Year:	
2005	3
2006	
20076	
20084	
20096	í
2010	7
2011	3
2012	
2013	
2014	_
2014/	,
By Name:	,
By Name:	
By Name: Becky Edwards (4)2006, 2007, 2008, 2009)
By Name: Becky Edwards (4)2006, 2007, 2008, 2009 Kassey Kallman (4)2010, 2011, 2012, 2013	9
By Name: Becky Edwards (4)2006, 2007, 2008, 2009	9
By Name: Becky Edwards (4)2006, 2007, 2008, 2009 Kassey Kallman (4)2010, 2011, 2012, 2013 Katrin Schmidt (4)2005, 2006, 2007, 2008	3
By Name: Becky Edwards (4)	3
By Name: Becky Edwards (4)	3
By Name: 2006, 2007, 2008, 2009 Becky Edwards (4)	333
By Name: Becky Edwards (4)	333
By Name: 2006, 2007, 2008, 2009 Becky Edwards (4)	3 3
By Name: 2006, 2007, 2008, 2009 Becky Edwards (4)	3 3
By Name: 2006, 2007, 2008, 2009 Becky Edwards (4)	3 3 1 2 2 1
By Name: 2006, 2007, 2008, 2009 Becky Edwards (4)	2 1 1
By Name: 2006, 2007, 2008, 2009 Becky Edwards (4)	2 1 1
By Name: 2006, 2007, 2008, 2009 Becky Edwards (4)	2 1 1
By Name: 2006, 2007, 2008, 2009 Becky Edwards (4)	2 2 1 1 2
By Name: 2006, 2007, 2008, 2009 Becky Edwards (4)	2 2 1 1 2 1
By Name: 2006, 2007, 2008, 2009 Becky Edwards (4)	2 2 1 1 2 1 2 1 2 1
By Name: Becky Edwards (4)	
By Name: Becky Edwards (4)	2 2 4 4 4 1 2 2 2 3
By Name: Becky Edwards (4)	22 2 4 4 4 4 2 2 2 3 3 3 7
By Name: Becky Edwards (4)	22 2 4 4 4 4 2 2 2 3 3 3 7
By Name: Becky Edwards (4)	22 22 44 44 12 22 23 33 77 1
By Name: Becky Edwards (4)	22 22 14 14 12 22 22 23 33 77 1
By Name: Becky Edwards (4)	22 22 14 14 12 22 22 23 33 77 1
By Name: Becky Edwards (4)	22 22 14 14 1 1 2 2 2 2 2 3 3 3 7 1 1 3 3 3 3 3 3 3 3 3 3 3 3 3 3
By Name: Becky Edwards (4)) 3 3 3 3 1 1 2 2 2 2 4 1 1 1 2 2 2 2 3 3 7 1 1 3 3 1 1
By Name: Becky Edwards (4)	22 24 4 4 4 22 2 3 3 7 1 3 3 4 5
By Name: Becky Edwards (4)	9 3 3 3 1 9 2 2 1 1 1 1 2 2 1 1 2 2 2 3 3 7 1 1 5 5 5
By Name: Becky Edwards (4)	33 33 1 2 2 4 4 4 1 2 2 2 3 3 7 1 3 3 4 5 5 5 4
By Name: Becky Edwards (4)	33 3 1 9 2 2 4 4 4 1 1 2 2 4 2 2 3 3 7 7 1 3 3 4 4 5 5 5 4 5
By Name: Becky Edwards (4)	33 3 1 9 2 2 4 4 4 1 1 2 2 4 2 2 3 3 7 7 1 3 3 4 4 5 5 5 4 5
By Name: Becky Edwards (4)	333 192 244 1 122 4 2 2 3 3 7 1 1 3 3 4 5 5 4 5 5 4
By Name: Becky Edwards (4)	33333333333333333333333333333333333333
By Name: Becky Edwards (4)	33333333333333333333333333333333333333

ACC ACADEMIC HONOR ROLL Six-Time Honoree Jessica Price2007, 2008, 2009, 2010, 2011, 2012	
<u>Five-Time Honoree</u> Casey Short2008, 2009, 2010, 2011, 2012	
Four-Time Honoree Dagny Brynjarsdottir 2011, 2012, 2013, 2014 Kimmy Diaz 2006, 2007, 2008, 2009 Heather Dyche 1998, 1999, 2000, 2001 Jenny Garcia 1999, 2000, 2001, 2002 Ashley Halter 1997, 1998, 1999, 2000 Tori Huster 2008, 2009, 2010, 2011 Janine Lavoie 1995, 1996, 1997, 1998 Erin McNulty 2007, 2008, 2009, 2010 April Murphy 1997, 1998, 1999, 2000 Katrin Schmidt 2005, 2006, 2007, 2008 Ella Stephan 2008, 2009, 2010, 2011	
Three-Time Honoree Marta Bakowska-Mathews 2012, 2013, 2014 Kristin Boyce 2001, 2002, 2003 Tiana Brockway 2010, 2011, 2012 Kirsten Crowley 2012, 2013, 2014 Jessica Driscoll 1995, 1996, 1997 Becky Edwards 2006, 2007, 2008 Kristin Grubka 2012, 2013, 2014 Michaela Hahn 2012, 2013, 2014 Ines Jaurena 2009, 2010, 2012 Marissa Kazbour 2007, 2008, 2009 Lauren Lynch 1995, 1996, 1998 Tiffany McCarty 2008, 2009, 2012 Jez Ratliff 2001, 2003, 2004 Isabella Schmid 2012, 2013, 2014 Amber Tollefson 2001, 2002, 2003 Janna Walkup 1995, 1997, 1998 Rachael Watkin 1997, 1998, 2000	
Two-Time Honoree 2001, 2003 Katie Beal 2002, 2003 Jessica Bell 2004, 2005 CC Cobb 2010, 2011 Sarah Crawford 1999, 2000 Sarah Deacon 1999, 2001 Jamia Fields 2011, 2012 Tori George 2000, 2001 Libby Gianeskis 2004, 2005 Jamie Gurtov 1998, 1999 Meredith Jones 1999, 2000 Kassey Kallman 2010, 2012	
Rachel Lim. 2007, 2009 Katie Lunn 1996, 1997 Margo McAuley 2007, 2008 Rachel McDowell 2003, 2004 Ali Mims 2001, 2004 Tifani Mullen 2009, 2010 Molly Nye 1996, 1998 Christy Peacock 1999, 2001 Holly Peltzer 2004, 2007 Carson Pickett 2013, 2014 Erin Preston 2002, 2003 Kelly Rowland 2004, 2005 Melissa Samokishyn 2004, 2005 Kacy Scarpa 2012, 2013 Nicole Sedgwick 1996, 1997 Sally Shelgren 1997, 1998	
Jacki Stradtman 1995, 1996 Lauren Switzer 2007, 2009 Jessica Vaccaro 2004, 2005 Kirsten van de Ven 2005, 2006	

Kelsey Wys	09, 2010
Kerry York	01, 2002
Susanna Zorn	08, 2009
One-Time Honoree	
Tori Abnathy	2012
Katie Bolinsky	2008
Erin Brown	
Camie Bybee	
Marion Cagle Megan Campbell	2013
Janice Cayman	2010
Taryn Cervi	1997
Amanda DaCosta	2009
Leslie Del Rio	
Stephanie Dietrich	
Nickolette Driesse Marte Vik Edvardsen	
Danielle Foard	1997
Ashlee Fontes	2002
Jill Ford	1998
Ansley Gascoigne	1999
Katya Gokhman	2010
Haylie Grant	2014
Janey Hallberg Kahlia Hogg	2012
Ari Hudson	2014
Kelly Huff	1995
Iraia Iturregi	2006
Jordan Johnson	2010
Kim Johnson	1998
Melissa Juhl Nora Kervroedan	
Emma Koivisto	2014
Selin Kuralay	2015
Julie Lancos	2008
Erica Lewis	2002
Brittany Marriott	2007
Trish Martin	1999
Helena Mastrogianis	2004
Niki Mercier	
Kate Milstead	2007
Viola Odebrecht	2005
Alexandra Osorio	
Kelley Poole	
Toni Pressley Natalie Punal	2011
Katie Riley	
Kelly Robinson	
Cindy Schofield	2001
Maike Seuren	
Katherine Spicer	
Colette Swensen	
Sanna Talonen	
India Trotter	
Sarah Wagenfuhr	
Melissa Wheeler	2006
Cheyna Williams	
Mami Yamaguchi	
Jennifer Yocca	1995
ACC WEAVER-JAMES-CORRIGAN	
POSTGRADUATE SCHOLARSHIP AWA	ARD
RECIPIENTS	
Jez Ratliff	
Kelly Rowland	
Tiana Brockway	2012
ECHILIATI OF FAME	

Cindy Schofield......Induction - 2013

FIRST TEAM ALL-AMERICANS



LEAH GALLEGOS 2003 - SOCCER BUZZ

Leah Gallegos made Florida State history in 2003 becoming the first Seminole to garner first team All-America honors. The distinction was well deserved as she played a vital role in leading Florida State to its first College Cup appearance scoring golden goals in back-to-back overtime victories over Auburn and West Virginia in the second and third rounds, respectively. Gallegos started all 26 games for the Garnet

and Gold in 2003 finishing her sophomore campaign with 39 points on 18 goals and three assists. It was a record breaking season for the Los Angeles, Calif., native as she established single-season school records for goals (18), game-winning goals (7), multi-goal games (5), shots (109) and shots on goal (60). She tied an FSU singlegame record on October 27 with four goals and eight points in a win over Florida Atlantic. Following her second year at Florida State, Gallegos had scored more goals in her first two seasons (25) than any other player in school history. She went on to garner first team All-ACC accolades, while becoming the first Florida State player to receive All-America honors from the NSCAA (Third Team).



VIOLA ODEBRECHT 2005 - SOCCER BUZZ

In just one season, Viola Odebrecht made a lasting impression at Florida State joining former Seminole Leah Gallegos as the only Seminole to be named a first team All-American by any organization. Odebrecht started 24 games in 2005 finishing second on the team in gamewinning goals (5), third in goals (9), points (26) and shots (50) and tied for third in assists with eight. It did not take

long for the German junior midfielder to make herself feel at home scoring the first goal of the 2005 season, the game-winner, in a 4-0 victory over Southern California in what was her first collegiate game. Odebrecht tallied three multi-point games including her first career hat trick as Florida State defeated Virginia Tech 3-0. She led a Seminole offensive attack that established new single-season marks for goals and points. Along with Selin Kuralay and India Trotter, Odebrecht formed the first Seminole trio to tally nine or more goals in one season for the first time in program history. Odebrecht earned a spot on the All-ACC first team and was a Soccer Buzz Player of the Year finalist. She also performed in the classroom as a member of the ACC All-Academic Team and ACC Honor Roll honoree.



SELIN KURALAY 2005 - SOCCER AMERICA 2006 - SOCCER BUZZ

Selin Kuralay earned the distinction as Florida State's first two-time, first team All-American claiming such honors from Soccer America and Soccer Buzz in 2005 and 2006, respectively. Kuralay had the most productive offensive season of any first-year Seminole in team history in 2005 with 41 points on 16 goals and nine assists. The Australian

native recorded either a game-winning goal (6) or game-winning assist (3) in nine of Florida State's school record 20 wins in 2005. She tallied five multi-goal games as a sophomore, while becoming the quickest player in FSU history to reach 10 goals doing so in the ninth game of the season. Kuralay finished the season becoming just the second player at Florida State to lead the team in every offensive category including points, goals, assists, game-winning goals, shots and shots on goal. In 2006, Kuralay led FSU in goals (13), points (29), shots (108) and game-winning goals (5) in 26 games. She began the season registering either a goal or an assist in the first five games. Kuralay was a two-time, first team All-ACC honoree. In 2006, Kuralay joined teammate India Trotter as FSU's first semifinalists for the MAC Hermann Trophy presented to the nation's top collegiate player. The Seminole forward was also a two-time Soccer Buzz Player of the Year finalist.



KELLY ROWLAND 2006 - NSCAA

Kelly Rowland earned first team All-America honors from the NSCAA in her final season at Florida State. She finished her Seminole career appearing in 95 games while establishing a school record for consecutive starts with 87, a mark that stands to this day. Rowland led the Seminoles to three College Cup appearances including trips in her final two seasons. During her senior campaign, Rowland tallied

14 points on five goals and four assists in over 2,200 minutes of action. She finished second on the team with four game-winning goals including the lone tally in a 1-0 shutout victory over Illinois in the third round of the NCAA Tournament. Rowland will forever be part of Florida State history as she assisted on the first Seminole goal in College Cup play finding India Trotter for a goal against Notre Dame in 2006. The Seminole defender was a two-time, second team All-ACC honoree and was named to the 2006 ACC and NCAA All-Tournament teams. Rowland earned a spot on the 2006 ACC All-Academic Team and was a two-time ACC Academic Honor Roll honoree. The Wallingford, Pa., native was the recipient of the ACC Weaver-James-Corrigan Postgraduate Scholarship in 2006.



INDIA TROTTER 2006 - NSCAA & SOCCER AMERICA

India Trotter garnered first team All-America honors from the NSCAA and Soccer America as a senior in 2006. After receiving second team NSCAA All-America honors in 2005, Trotter became the first two-time NSCAA All-American in school history. In her final season at Florida State, Trotter registered 19 points on eight goals and three assists in 26 games. She led the Seminoles to three appearances in the

College Cup including trips in her final two seasons and was named to the NCAA All-Tournament team in 2003, 2005 and 2006. Among her eight goals during her senior year, two came against 2006 National Champion North Carolina. Trotter will forever be part of Florida State history as she scored the first Seminole goal in College Cup play finding the back of the net against Notre Dame in 2006. She finished her career as Florida State's all-time leader in games played and the leading scorer in the NCAA Tournament tallying more goals, points and game-winning goals than any Seminole in postseason play. In 2006, Trotter joined teammate Selin Kuralay as FSU's first semifinalists for the MAC Hermann Trophy presented to the nation's top collegiate player. As a member of the All-ACC first team in 2006, the Ft. Lauderdale, Fla., native became FSU's first three-time All-ACC honoree. Trotter was also named one of four finalists for the Honda Award in 2006.



MAMI YAMAGUCHI* 2007 - NATIONAL PLAYER OF THE YEAR; SOCCER BUZZ, SOCCER AMERICA, NSCAA

Mami Yamaguchi became the most decorated player in Florida State soccer history in 2007 as the winner of the M.A.C. Hermann Trophy, presented to the top female player in NCAA Division I soccer, and the school's first consensus first team All-American. Yamaguchi claimed the top individual honor after leading the country in points

(66), while finishing second in goals (24) and assists (18). She concluded the season as the only student-athlete in the nation to rank in the top 10 in three major offensive categories including points per game, goals per game and assists per game. In the 2007 NCAA Tournament, she paced the Seminoles with three goals and eight assists as her assist total set the all-time postseason school mark. The junior forward played a vital role in leading the Seminoles to their first appearance in the national championship game that same year. Yamaguchi began the 2007 season registering a point in her first 10 games, while setting the school record by scoring at least one goal in seven consecutive contests. She finished the season registering a point in 22 of 26 games for the Seminoles. By year's end, Yamaguchi held the FSU single-season records for points, goals and assists. She also set the school record for points in ACC play with 15. During the 27-game schedule in 2007, Yamaguchi registered 12 multi-point performances to lead the ACC. She tallied three hat tricks that year to become the first Seminole to register three three-goal games in a career. In 2007, the Tokyo, Japan native was also recognized as the NSCAA Player of the Year and the ACC Offensive Player of the Year as well as earning first team All-ACC recognition.



FIRST TEAM ALL-AMERICANS



AMANDA DACOSTA 2008 - NSCAA & SOCCER BUZZ

Amanda DaCosta joined Leah Gallegos and Sanna Talonen as the only student-athletes in Florida State history to earn All-America honors as a sophomore. DaCosta finished the season fifth on the team in points with four goals and six assists. The Katonah, N.Y., native was involved in six game-winning situations in 2008 with two game-winning goals and a team-high four game-winning assists. She

notched the first multi-goal game of her career in the season opener against UCF scoring two first half goals, while tying a career-high with four points. The sophomore midfielder finished the season with three multi-point performances. She was fourth on the team in shots with 43 as she tallied at least one shot in 18 straight contests. DaCosta went on to receive first team All-ACC accolades in 2008 marking the only Seminole to repeat as an all-conference honoree from 2007. She was also named a MAC Hermann Trophy Watch List candidate and a finalist for Soccer Buzz Player of the Year, while adding second team MVP honors to her list of accolades in 2008.



SANNA TALONEN 2008 - SOCCER AMERICA & SOCCER BUZZ

Sanna Talonen joined Leah Gallegos and Amanda DaCosta as the only student-athletes in Florida State history to earn All-America honors as a sophomore. Talonen had a stellar season in 2008 finishing the year as the team leader in points (36), goals (16) and game-winning goals (6) en route to earning first team All-ACC accolades. At one point during the year, Talonen registered a goal in

six straight games, the second longest streak in school history. She wreaked havoc away from home in her two seasons at Florida State notching 32 career points on the road, while 11 of her 16 goals in 2008 came away from home. On the career charts, Talonen sits first all-time at FSU in game-winning goals (12) and multi-goal games (9). She also set the single-season school record for points and goals in ACC play with 19 and nine, respectively. With two goals and an assist against Mississippi Valley State in the first round of the NCAA Tournament, Talonen became the all-time leader at Florida State for points (22) and goals (10) in postseason play. The Finnish native was named a semifinalist for the MAC Hermann Trophy and finalist for Soccer Buzz Player of the Year in 2008, while being named a first team MVP and a second team All-American by Soccer America and the NSCAA, respectively.



BECKY EDWARDS 2008 & 2009 - NSCAA

Becky Edwards became FSU's second two-time, first team All-American by the NSCAA. The Downingtown, Pa., native had a breakout year in her final season at Florida State in 2009 starting all 25 games for the Seminoles in 2009. Edwards finished third on the team in points (18) recording career-highs in points, goals (5) and shots (46). She tied a career-high with eight assists, a mark she established as a

freshman back in 2006. The senior captain finished her Seminole career tied for fifth all-time in appearances with 95, while sitting sixth in career starts with 89. Edwards tallied 20 assists over her four year career, tied for sixth all-time at FSU, including eight game-winners. She earned first team All-ACC accolades as a senior and became the school's first CoSIDA Academic All-American earning third team honors in 2009. In 2008, Edwards appeared in 17 games while making 12 starts and tallied three points on a goal and an assist in over 1,300 minutes of action. Edwards played an integral role in the Seminole backline which gave up just 15 goals all season, the fewest allowed in school history. She was also part of the defensive unit that put together four consecutive shutout victories in league play for the first time in school history. The Seminole defense finished the 2008 season ranked ninth nationally in shutout percentage (.609) and 18th in goals against average (0.632). Edwards went on to claim a gold medal in 2008 as a member of the U.S. U-20 Women's National Team that captured the FIFA Youth World Cup in Chile.



TIFFANY McCARTY* 2009 - NSCAA, SOCCER AMERICA & TOPDRAWERSOCCER; 2011 - SOCCER AMERICA

Tiffany McCarty was named a consensus first team All-American by the NSCAA, Soccer Amercia and TopDrawerSoccer.com in 2009 following an outstanding sophomore campaign. The Laurel, Md., native finished the season with 41 points on 17 goals and seven assists. She led

the team in goals, shots (67) and a shots on goal percentage of .716, while closing out the year as the ACC leader in goals scored and second in points. She set the single-season record for points in ACC play in 2009 with 20 on eight goals and four assists. McCarty was tabbed ACC Offensive Player of the Year joining Mami Yamaguchi as the only two Seminole student-athletes to earn the honor. At the time, she became just the sixth player in conference history to earn both Freshman of the Year and Player of the Year accolades and is just the second player in the ACC to win Player of the Year honors a year after being named Freshman of the Year (Lindsay Tarpley, North Carolina, 2002-03). In 2011, McCarty set career-highs for points (42), goals (18), shots (80) and GWGs (4), while becoming the school's all-time career leader in points, goals and shots. The speedy forward finished ranked in the top 10 in the ACC in four offensive categories. She started all 26 games in 2011 and played a key role in leading FSU to its fifth College Cup appearance and its first ACC Championship.



TONI PRESSLEY 2010 - SOCCER AMERICA

Toni Pressley earned first team All-America distinction by Soccer America in 2010. The Melbourne, Fla., native finished the season with 10 points on four goals and two assists, while serving as the leader on the Seminole backline. Pressley kicked a team high three game-winning goals, including the game-winning goal against USF in the second round of the NCAA Tournament. She finished the year as

an All-ACC first team member, while garnering third team All-America honors from the NSCAA and fourth team accolades from TopDrawerSoccer.com. Pressley helped lead the Seminoles to the top ranked defense in the ACC allowing a conference low 14 goals during the regular season including five against league foes. After making it to the NCAA Quarterfinals for the third time in her career, the Seminole defense finished the season with the third lowest goals against average in school history at 0.85 allowing only 20 goals in 23 games of action.



INES JAURENA 2012 - NSCAA & SOCCER AMERICA

Ines Jaurena became the 12th Seminole to earn first team All-America accolades as she earned the honor from both the NSCAA and Soccer America in 2012. The French native started all 24 games in the backline for Florida State in leading the Seminoles to the College Cup for the second consecutive year and sixth time overall. FSU's defense ranked as one of the nation's best in 2012 finishing the

year ranked in the top 40 in shutout percentage (2nd - 0.708), goals against average (12th - .619) and save percentage (36th - .839). The Seminoles set the school-record for shutouts (17) and the lowest goals against average (0.62), while tying the record for the fewest goals allowed with 15. Offensively, Jaurena ranked sixth on the team with 11 points on four goals and three assists including a career-high three gamewinning goals. She tallied the second most minutes played on the team with 2,114. The senior defender wrapped up a stellar playing career at Florida State as a three-time all-conference honoree earning first team All-ACC accolades in 2011 and 2012. Along with her first team All-America recognition, Jaurena was named a finalist for the Honda Award and a semifinalist for the MAC Hermann Trophy in 2012.





KASSEY KALLMAN* 2013 - NSCAA, SOCCER AMERICA & **TOPDRAWERSOCCER**

In 2013, Kassey Kallman was named a first team All-American by the NSCAA, Soccer America and TopDrawerSoccer.com becoming just the third Seminole in program history to be recognized as a consensus All-American. Kallman added ACC Defensive Player of the Year accolades and garnered Most Valuable Player honors

in leading Florida State to its second ACC Championship title in three years. She was also honored as a semifinalist for the MAC Hermann Trophy and a finalist for both the Honda Award and the Senior CLASS Award. A three-time all-conference honoree, Kallman was named to the All-ACC first team for the second straight year. She started all 28 games in leading Florida State to a berth in the national championship game for the second time in school history. The senior defender was part of the Seminole backline that finished the season ranked in the top 25 nationally in goals against average (11th - .551) and shutout percentage (23rd - 0.536). She also guided FSU to 15 shutouts as the Seminoles closed out the 2013 campaign allowing just 16 goals, the third fewest allowed in school history.



DAGNY BRYNJARSDOTTIR* 2013 - SOCCER AMERICA 2014* - NSCAA, SOCCER AMERICA & **TOPDRAWERSOCCER**

The fourth two-time, first team All-American in Florida State history, Dagny Brynjarsdottir earned the distinction following a spectacular senior campaign that resulted in the Seminoles' first national championship in program history. The Icelandic native finished the 2014 season leading the

Seminoles in points (38), goals (16) and shots (87), all single-season career-highs, in 23 matches en route to earning consensus first team All-America honors. Brynjarsdottir was also the runner-up for the MAC Hermann Trophy, a finalist for the Honda Sports Award and garnered ACC Offensive Player of the Year, first-team All-ACC and ACC Tournament MVP accolades. She went on to become the first Seminole to claim Soccer America Player of the Year and NSCAA Scholar Player of the Year honors. As a junior, Brynjarsdottir started 25 matches in guiding Florida State to a national runner-up finish. She led the team in points (33), goals (14), shots (74), shots on goal (37) and game-winning goals (7). In 2013, Brynjarsdottir also went on to garner first team All-ACC and ACC All-Tournament honors and was recognized as a first team All-American by Soccer America and on TopDrawerSoccer.com's Best XI second team.



KRISTIN GRUBKA* 2014 - NSCAA, SOCCER AMERICA & **TOPDRAWERSOCCER**

Kristin Grubka was named a consensus first team All-American by the NSCAA, Soccer America and TopDrawerSoccer.com after leading the Seminoles to their first national title in school history in 2014. Grubka anchored Florida State's defensive efforts that did not concede a goal in six NCAA Tournament matches while

finishing the year ranked in the top five nationally in goals against average (2nd -0.341) and shutout percentage (4th – 0.731). The Seminoles allowed just nine goals in 2014 with two coming against ACC competition. Both marks set school records for the fewest goals allowed and the fewest goals allowed in league play. FSU also went on to set the school record with 19 shutouts. For her efforts, Grubka was named a semifinalist for the MAC Hermann Trophy and was recognized as the ACC Defensive Player of the Year. She also garnered first team All-ACC honors during her senior campaign. Grubka concluded her Florida State career as the school's all-time career leader in appearances with 104, while establishing a new program record with 89 consecutive starts.



CHEYNA WILLIAMS 2014 - SOCCER AMERICA

Cheyna Williams was named a first team All-American by Soccer America in 2014 as she made an immediate impact during her first season at Florida State. Williams finished the year ranked second on the team in points (34), goals (14) and shots (76) and tied for first with five game-winning goals. During FSU's postseason run that culminated in the program's first national championship, Williams was lights

out with a team-best 13 points on six goals and one assist. She scored both goals in FSU's 2-0 victory over Stanford in the national semifinals and then assisted on the game-winning goal in the 83rd minute against Virginia in the national championship game. The Hampton, Ga., native ranked in the top 35 nationally in game-winning goals (t-27th), goals (t-29th) and points (t-32nd), while ranking in the top 10 in the ACC in eight offensive categories. Williams was also recognized as a third team All-American by the NSCAA and was named the College Cup's Most Outstanding Player on Offense.

* denotes consensus first team All-American

SEMINOLE STREAKS

ALL-TIME WINNING STREAKS

14	2012	Began with 3-2 win 8/17 at Minnesota; ended with 3-2 loss 10/28 at BC.
10	2014	Began with 4-0 win 10/26 at NC State; still active
10	2014	Began with 4-0 win 9/8 vs St. John's; ended with 1-1 (20t) tie 10/23 at UNC.
9	2005	Began with 3-0 win 10/2 vs Virginia Tech; ended with 2-0 loss 11/4 to Virginia.
9	2013	Began with 2-1 (ot) win 10/31 vs Notre Dame; ended with 1-0 (ot) loss 12/8 to UCLA.
7	2005	Began with 4-0 win 8/26 vs Southern Cal; ended with 4-1 loss 9/22 to UNC.
7	2008	Began with 3-1 win 9/28 vs Virginia Tech; ended with 2-2 tie 10/30 at UNC.
6	2006	Began with 2-1 win 8/27 vs Portland; ended with 2-1 loss 9/21 at UNC.
6	2010	Began with 3-1 win 9/12 vs UCF; ended with 1-0 loss 10/14 at UNC.
6	2011	Began with 1-0 win 8/26 vs New Mexico ended; with 2-0 loss 9/15 at WF.

ALL-TIME UNBEATEN STREAKS

21	2014	Began with 4-0 win 9/8 vs St. John's; still active
17	2013	Began with 1-0 win 8/23 vs Oregon State; ended with 1-0 (ot) loss 10/27 at UVa.
14	2012	Began with 3-2 win 8/17 at Minnesota; ended with 3-2 loss 10/28 at BC.
13	2008	Began with 3-1 win 9/28 vs Virginia Tech; ended with a 2-0 loss 11/28 at
		Notre Dame in NCAA Quarterfinals.
10	2011	Began with 1-0 win 10/16 vs Boston College; ended with 3-0 loss 12/2 in
		College Cup semifinals vs Stanford.
9	2005	Began with 3-0 win 10/2 vs Virginia Tech; ended with 2-0 loss 11/4 to UVa.

Began with 2-1 (ot) win 10/31 vs Notre Dame; ended with 1-0 (ot) loss 12/8 to UCLA.

ALL-TIME WINNING STREAKS

(START OF A SEASON)

2013

14	2012	Began with 3-2 win 8/17 at Minnesota; ended with 3-2 loss 10/28 at BC.
7	2005	Began with 4-0 win 8/26 vs Southern Cal; ended with 4-1 loss 9/22 to
		North Carolina.
6	2006	Began with 2-1 win 8/27 vs Portland; ended with 2-1 loss 9/21 at North Carolina.
5	2009	Began with 7-0 win 8/21 vs JU; ended with 1-0 (ot) loss 9/10 at UCF.

ALL-TIME UNBEATEN STREAKS

(START OF A SEASON)

17	2013	Began with 1-0 win 8/23 vs Oregon State; ended with 1-0 (ot) loss 10/27 at UVa.
14	2012	Began with 3-2 win 8/17 at Minnesota; ended with 3-2 loss 10/28 at BC.
7	2005	Began with 4-0 win 8/26 vs Southern Cal; ended with 4-1 loss 9/22 to
		North Carolina.
6	2006	Began with 2-1 win 8/27 vs Portland; ended with 2-1 loss 9/21 at North Carolina.
5	2009	Began with 7-0 win 8/21 vs JU; ended with 1-0 (ot) loss 9/10 at UCF.

CONSECUTIVE HOME VICTORIES

21	2011-13	Began with 1-0 win 10/16/11 vs BC; ended with 1-1 (20t) tie 9/6/13
		vs Oklahoma State.
18	2008-09	Began with 3-1 win 9/28/08 vs Virginia Tech; ended with 2-0 loss $11/27/09$
		in NCAA Quarterfinals to Notre Dame.
15	2013-14	Began with 1-0 win 9/8/13 vs Oklahoma; ended with 2-1 loss 9/5/14 to Florida.
11	2014-**	Began with 1-0 win 9/8/14 vs St. John's; still active
11	2003-04	Began with 7-1 win 9/19 vs Miami; ended with 2-1 loss 9/14 to Florida.
10	2005-06	Began with 3-1 win 9/25 vs NC State; ended with 0-0 (20t) tie 9/28 to UVa.
10	2007-08	Began with 4-1 win 9/30 vs NC State; ended with 1-0 loss 9/7 to Florida.

HOME UNBEATEN STREAKS

37	2011-14	Began with 1-0 win 10/16/11 vs BC; ended with 2-1 loss 9/5/14 to Florida.
24	2005-07	Began with 3-1 win 9/25/05 vs NC State; ended with 2-1 (ot) 9/27/07 to
		North Carolina.
18	2008-09	Began with 3-1 win 9/28/08 vs Virginia Tech; ended with 2-0 loss 11/27/09
		in NCAA Quarterfinals to Notre Dame.
14	2010-11	Began with 3-1 win 9/12/10 vs UCF; ended with 2-0 loss 9/29/11 to UNC.
12	2000-02	Began with 4-1 win 11/8 vs. Jacksonville in the NCAA Regional; ended with
		2-1 loss 9/8 to LSU.

CONSECUTIVE ROAD VICTORIES

6	2014	Began with 2-1 (20t) win 8/28 at Oklahoma State; ended with 1-1 (20t) tie
		10/23 at UNC.
5	2014-**	Began with 4-0 win 10/26/14 at NC State; still active
5	2012	Began with 3-2 win 8/17 at Minnesota; ended with 3-2 loss 10/18 at BC.

5	2005	Began with 4-0 win 8/26 vs Southern Cal; ended with 1-0 loss 9/29 at UVa.
5	1996	Began with 4-1 win 8/31 at West Florida; ended with 3-0 loss 9/22 at Duke.

ROAD UNBEATEN STREAKS

12	2014-**	Began with 2-1 (20t) win 8/29/14 at Oklahoma State; still active
12	2008	Began with 4-1 win 8/29 at Penn State; ended with 2-0 loss 11/28 at Notre
		Dame in NCAA Quarterfinals.
9	2004-05	Began with 3-2 win 10/17 at NC State; ended with 1-0 loss 9/29 at UVa.
6	2011	Began with 2-0 win 10/27 at Virginia Tech; ended with 3-0 loss 12/2 in
		College Cup semifinals vs. Stanford.
6	2013	Began with 3-0 win 8/30 at Florida: ended with 1-0 (ot) loss 10/27 at UVa

ACC WIN STREAKS

	•	· · · · · · · · · · · · · · · · · · ·
10	2011-12	Began with 1-0 win 10/16/11 vs BC; ended with 3-2 loss 10/18/12 at BC.
8	2013-14	Began with 2-1 (20t) win 10/31/13 vs ND; ended with 1-1 (20t) tie 10/23/14 at UNC.
7	2008	Began with 3-1 win 9/28 vs Virginia Tech; ended with 2-2 tie 10/30 at UNC.
7	2005	Began with 3-0 win 10/2 vs Virginia Tech; ended with 2-1 loss 9/21 at UNC.
5	2009-10	Began with 2-1 win 11/1 at Virginia Tech; ended with 1-0 loss 10/14 at
		North Carolina.
5	2013	Regan with 4.3 win 10/3 vs BC; and ad with 1.0 (at) loss 10/27 at UVa

5 2013 Began with 4-3 win 10/3 vs BC; ended with 1-0 (ot) loss 10/27 at UVa

ACC UNBEATEN STREAKS

12	2008-09	Began with 3-1 win 9/28/08 vs Virginia Tech; ended with 3-0 loss 10/8/09 at WF.
11	2013-**	Began with 2-1 (20t) win 10/31/13 vs ND; still active
11	2013	Began with 0-0 tie 9/12 at WF; ended with 1-0 (ot) loss 10/27 at UVa.
10	2011-12	Began with 1-0 win 10/16/11 vs BC; ended with 3-2 loss at BC 10/18/12.
7	2005-06	Began with 3-0 win 10/2/05 vs Virginia Tech; ended with 2-1 loss 9/21/06 at UNC.
7	2006	Began with 2-0 win 9/24 at NC State; ended with 3-0 loss 10/22 at Duke.

CONSECUTIVE SHUTOUTS (TEAM)

9	2012	Began with 1-0 win 9/9 at Arkansas; ended with 3-2 loss 10/18 at BC.
7	2014-**	Began with 1-0 win 11/9/14 vs. Virginia; still active
6	2003	Began with 3-0 win 10/7 at UCF; ended with 1-0 loss 10/31 at North Carolina
5	2014	Began with 2-0 win 9/21 at BC; ended with 2-1 win 10/12 vs Virginia Tech.

CONSECUTIVE SHUTOUTS (INDIVIDUAL)

Cassie Miller	/ .	2014-	Бедап wiin 1-0 win 11/9/14 vs. virginia; siii aciive
Kelsey Wys	6	2012	Began with 1-0 win 9/9 at Arkansas; end with 3-2 loss 10/18 at BC.
Joy McKenzie	6	2003	Began with 3-0 win 10/7 at UCF; ended with 1-0 loss 10/31 at UNC.
Cassie Miller	5	2014	Began with 2-0 win 9/21 at BC; ended with 2-1 win 10/12 vs VT.
Kate Milstead	4	2008	Began with 1-0 win 10/2 at Maryland; ended with 5-2 win
			10/19 vs. Duke.
Ali Mims	4	2005	Began with 7-0 win 9/1 vs JU; ended with 4-2 win 9/16 at Florida.

CONSECUTIVE SHUTOUT MINUTES (TEAM)

934:09	2012	began with 2-1 with 9/7 vs Car St Fullerton; end with 3-2 loss 10/18 at BC.
799:29	2003	Began with 3-2 loss 10/4 at Virginia; ended with 1-0 loss 10/31at UNC.
630:03	2014-**	Began with 3-1 win 11/7/14 vs Notre Dame; still active
589:00	2014	Began with 3-2 win 9/18 at UConn; ended with 2-1 win 10/12 vs VT.
469:07	2008	Began with 3-1 win 9/28 vs Virginia Tech: ended with 5-2 win 10/19 vs. Duke

CONSECUTIVE ACC SHUTOUTS

8	2011-12	Began with 1-0 win 10/27/11 at VT; ended with 3-2 loss 10/18 at BC.
5	2014	Began with 2-0 win 9/21 at BC: ended with 2-1 win 10/12 vs VT.
4	2003	Began with 3-0 win 10/10 vs. Duke; ended with 1-0 loss 10/31 at UNC.
4	2008	Began with 1-0 win 10/2 at Maryland; ended with 5-2 win 10/19 vs. Duke.

CONSECUTIVE GAMES WITH A GOAL SCORED (TEAM)

26	2014-**	Began with 1-0 win 8/22/14 vs Portland; still active
26	2006-07	Began with 2-1 (ot) loss 11/5/06 vs. North Carolina at ACC Tournament;
		ended with 1-0 loss 11/11/07 vs North Carolina at ACC Tournament.
21	2002	Began with 2-1 win over Oregon 9/1; ended with 1-0 loss to Connecticut 11/24.
16	2012	Began with 3-2 win 8/17 at Minnesota; ended with 1-0 loss 10/25 at Miami.
14	2000	Began with 3-2 win over Florida 8/25; ended with 0-0 tie at NC State 10/14.

CONSECUTIVE GAMES WITH A GOAL SCORED (INDIVIDUAL)

	_		
Tiffany McCarty	7	2012	Began 10/28 vs BC - ACC Tourney; ended 11/30 vs Penn State.
Mami Yamaguchi	7	2007	Began 9/3 vs Cal State Northridge; ended 9/22 at UCF.
Dagny Brynjarsdottir	6	2014	Began 10/12 vs Virginia Tech; ended 11/9 vs UVa.
Sanna Talonen	6	2008	Began 10/12 at Miami; ended 11/2 at NC State.
Dagny Brynjarsdottir	5	2014	Began 8/24 vs Minnesota; ended 9/14 vs Stetson.
Cindy Schofield	5	2001	Began 10/19 vs NC State; ended 11/7 vs Maryland.



ALL-TIME HAT TRICKS
9/14/14 vs Stetson, Marta Bakowska-Mathews (3), Sr.
9/22/11at Clemson, Tiffany McCarty (3), Jr.
8/21/09vs Jacksonville, Becky Edwards (3), Sr.
11/30/07vs Connecticut, Sanna Talonen (3), Fr.
11/16/07vs Kennesaw St., Sanna Talonen (3), Fr.
9/18/07vs North Florida, Mami Yamaguchi (3), Jr.
9/12/07vs Troy, Mami Yamaguchi (3), Jr.
9/3/07 vs Cal St. Northridge, Mami Yamaguchi (3), Jr.
11/10/06vs Jacksonville, Katrin Schmidt (3), So.
10/2/05at Virginia Tech, Viola Oderecht (3), Jr.
10/27/03vs FAU, Leah Gallegos (4), So.
9/20/02vs Clemson, Leah Gallegos (3), Fr.
10/23/01vs Miami, Cindy Schofield (3), Jr.
9/01/98vs Furman, Maren Vik Edvardsen (4), Fr.
9/15/96at Jacksonville, Kasey McCall (3), Fr.
10/27/95 at Georgia, Alex Osorio (3), Fr.
9/13/95vs Jacksonville, Kelly McGrath (3), Sr.
9/13/95vs Jacksonville, Alex Osorio (3), Fr.

,,,,,,,,,,,,,,,,,,,,,,,,,,,,,,,,,,,,,,,				
ALL-TIME MULTI-GOAL GAMES				
2014Marta Bakowska-Mathews (STET)				
Dagny Brynjarsdottir (SJU, NCSU)				
Jamia Fields (SC)				
Berglind Thorvaldsdottir (STET, UConn, UM)				
Cheyna Williams (UL, SC, STAN)				
2013Marta Bakowska-Mathews (BC, ND)				
Dagny Brynjarsdottir (CU, Ole Miss, VT, UF)				
Jamia Fields (VT)				
Carson Pickett (USA)				
Berglind Thorvaldsdottir (UM, Auburn)				
2012 Tiffany McCarty (CoC, BC, MVSU, TTU)				
Kristin Grubka (JSU)				
2011 Tiffany McCarty (CLEM, UF)				
2010 Janice Cayman (NCSU, VT)				
Casey Short (NCSU, MTSU)				
2009Becky Edwards (JU)				
Rachel Lim (USA, UAB)				
Jessica Price (STET, WSU, CLEM, SELA)				
Tiffany McCarty (WSU, UAB, CLEM VT)				
Katie Bolinsky (UAB)				
2008 Amanda DaCosta (UCF)				
Casey Short (UCF)				
Tiffany McCarty (PSU, USC, Duke)				
Sanna Talonen (UConn, Auburn, UNC, MVSU)				
Marissa Kazbour (WF)				
Sarah Wagenfuhr (NCSU)				
2007 Sanna Talonen (FMU, Troy, UM, KSU, UConn)				
Mami Yamaguchi (CSNU, Troy, UNF, CLEM, WF)				
Becky Edwards (Troy)				
Erika Sutton (FMU)				
Lauren Switzer (WF)				
Kirsten van de Ven (LSU)				
2006Katrin Schmidt (JU)				
Selin Kuralay (WF)				
2005				
Selin Kuralay (UCF, UF, CLEM)				
Holly Peltzer (UF, CLEM)				
Viola Odebrecht (VT)				

Alli Ferreri (Citadel)

2004
2003 Leah Gallegos (JU, USF, WF, Duke, FAU)
9
Katie Beal (SDSU)
Camie Bybee (UM)
Julia Schnugg (UM)
2002Leah Gallegos (CLEM)
Cindy Schofield (WF, GMU, JU)
Erica Lewis (NCSU)
2001 Cindy Schofield (GMU, UCF, UM)
Amber Tollefson (CLEM, MD)
Jez Ratliff (NCSU)
Camie Bybee (MD)
2000Emma Breland (JU, Ore St, TX A&M)
Marte Vik Edvardsen (UM)
1999Maren Vik Edvardsen (Mercer, STET)
1998 Danielle Foard (MD)
Maren Vik Edvardsen (Furman, Syracuse)
1996Kasey McCall (App ST, JU)
Erin Grimsley (UNF)
Kelly Poole (Furman)
1995 Alex Osorio (JU)
Kelly McGrath (JU)
Jessica Driscoll (JU)
,

FSU'S ALL-TIME GOLDEN GOALS

Date	Player T	'eam
Aug. 29, 2014	.Emma Koivistoat Oklahoma	State
Nov. 8, 2013	.Own Goal ^^vs North Card	olina
Oct. 31, 2013	.M. Bakowska-Mathews Notre D	ame
Oct. 10, 2013	. Dagny Brynjarsdottirat Syra	cuse
Sept. 1, 2013	Kirsten Crowley	UCF
Nov. 16, 2012	. Tiffany McCarty^Texas	Tech
Oct. 14, 2012	Ines JaurenaVirg	ginia
Oct. 30, 2011	Jessica Price ^^at North Card	olina
Sept. 30, 2010	Rachel LimWake Fo	orest
Sept. 19, 2010	. Tori Huster Arka	nsas
Nov. 20, 2009	Jessica Price^Texas A	&M
Oct. 22, 2009	Ella Stephan North Card	olina
Sept. 18, 2009	. Toni Pressley at Flo	rida
Oct. 2, 2008	Sanna Talonenat Mary	land
Nov. 30, 2007	Sanna Talonen^Connec	ticut
Sept. 1, 2006	Selin Kuralayat Arizona	State
Oct. 23, 2005	. Mami YamaguchiI)uke
Aug. 28, 2005	Selin Kuralay at Loyola Marym	ount
	. Leah GallegosSte	
	Leah Gallegos^at West Virg	
Nov. 16, 2003	. Leah Gallegos^Aul	ourn
Sept. 21, 2003	Julia SchnuggOle	Miss
	. Leah GallegosClen	
Oct. 7, 2001	Jez RatliffI)uke
Sept. 23, 2001	Cindy SchofieldNC	State
Oct. 17, 2000	Kristin Boyce North Card	olina
Aug. 27, 2000	. Marte Vik Edvardsen	USF
Oct. 18, 1998	Alex Osorioat Mary	land
Oct. 6, 1998	Sally ShelgrenFlorida Internati	onal
^ denotes NCA	A Tournament Match	
^^ denotes ACC	Tournament Match	

FSU'S ALL-TIME COMEBACK WINS

Date	Team (Rank)	Deficit	Final			
Sept. 18, 2014	Connecticut	2-0	3-2			
Aug. 29, 2014	Oklahoma State	1-0	(2ot) 2-1			
Dec. 6, 2013	Virginia Tech (4)	1-0	3-2			
Nov. 8, 2013	North Carolina (4)	1-0	(ot) 2-1			
Oct. 31, 2013	Notre Dame (19)	1-0	(2ot) 2-1			
Oct. 3, 2013	Boston College	2-0	4-3			
Sept. 15, 2013	Duke (15)	1-0	2-1			
Nov. 16, 2012	Texas Tech	1-0	(2ot) 3-2			
Aug. 17, 2012	Minnesota	2-0	3-2			
Nov. 6, 2011	Wake Forest (9)*	1-0	(2ot) 1-1			
Nov. 4, 2011	Virginia (5)	1-0	2-1			
Oct. 23, 2011	Miami	2-1	4-2			
Oct. 3, 2010	Duke (16)	1-0	3-1			
Nov. 20, 2009	Texas A&M (23)	1-0	(2ot) 2-1			
Oct. 22, 2009	North Carolina (2)	2-1	(2ot) 3-2			
Nov. 2, 2008	NC State	2-0	5-2			
Nov. 30, 2007	Connecticut (24)1	-0 & 2-1	(2ot) 3-2			
Sept. 30, 2007	NC State	1-0	4-1			
Nov. 24, 2006	Clemson (23)	1-0	2-1			
Oct. 19, 2006	Wake Forest (9) 1	-0 & 2-1	3-2			
Oct. 11, 2006	Stetson	1-0	2-1			
Oct. 1, 2006	Virginia Tech	1-0	2-1			
Aug. 27, 2006	Portland (1)	1-0	2-1			
Oct. 21, 2005	Wake Forest	1-0	4-1			
Sept. 16, 2005	Florida	2-1	4-2			
Aug. 28, 2005	Loyola Marymount	1-0	(2ot) 2-1			
Aug. 29, 2004	Southern Cal	1-0	2-1			
Aug. 27, 2004	Arizona State	1-0	3-2			
Nov. 16, 2003	Auburn (16)	1-0	(ot) 2-1			
Sept. 26, 2003	Maryland (14)	1-0	2-1			
Sept. 27, 2002	Florida (21)	1-0	2-1			
Sept. 20, 2002	Clemson (17)	3-2	(ot) 4-3			
Nov. 4, 2001	Jacksonville	1-0	5-1			
Oct. 7, 2001	Duke	2-0	(ot) 3-2			
Sept. 30, 2001	Louisville	1-0	3-2			
Sept. 21, 2001	Kansas	1-0	4-1			
Sept. 17, 2001	Clemson (7)	2-1	3-2			
Oct. 17, 2000	North Carolina (2)	1-0	(2ot) 3-2			
Sept. 29, 2000	Oregon State	1-0	2-1			
Aug. 27, 2000	South Florida	1-0	(2ot) 2-1			
Aug. 25, 2000	Florida (6)	2-1	3-2			
Oct. 18, 1998	Maryland	1-0	(ot) 3-2			
Sept. 5, 1998	Syracuse	2-1	3-2			
Sept. 11, 1997	South Alabama	1-0	2-1			
Oct. 27, 1996	NC State	2-1	4-2			
BOLD denotes	home game					
*denotes ACC	*denotes ACC Championship game won in pks (3-1)					



NATIONAL RANKINGS

HIGHEST RANKING	BY POLL
NSCAA 1 (12/9/14 - F	FINAL; 8/28/12 - 10/16/12)
SoccerBuzz	
SoccerTimes	
Soccer America1 (11	
	8/27/06 - 9/18/06)
TopDrawerSoccer 1 (1	2/8/14 - FINAL; 11/11/13)
CollegeSoccer.com	7 (9/03/01)
O	
FINAL NSCAA RAN	KINGS
1995:	NR
1996:	NR
1997:	NR
1998:	
1999:	
2000:	
2001:	
2002:	
2003:	
2004:	
2005:	
2006:	
2007:	
2008:	
2009:	
2010:	
2011: 2012:	
2013:	
2014:	
2014:	1
ALL-TIME NSCAA R	ANKINGS
2000 (Ranked: 10 Weeks;	
Sept. 1121	Oct. 1623
Sept. 1818	Oct. 2317
Sept. 2521	Oct. 3016
Oct. 222	Nov. 620
Oct. 919	Dec. 6 - Final14
2001 (Ranked: 9 Weeks; H	(igh: 12)
Aug. 15 - Preseason16	Oct. 1519
Sept. 313	Nov. 519
Sept. 24t-12	Nov. 1216
Oct. 120	Nov. 26 - Final 20
Oct. 816	
2002 (Ranked: 9 Weeks; H	
Aug. 21 - Preseason17	Oct. 2815
Sept. 217	Nov. 419
Sept. 2325	Nov. 1122
Sept. 3021	Dec. 16 - Final19
Oct. 719	
2002 (D. 1. 1. T.Y. 1. T.	r. 1 . 4\
2003 (Ranked: 5 Weeks; H	-
Aug. 18 - Preseason15	Nov. 1012
Oct. 2718	Dec. 8 - Final 4
Nov. 319	
2004 (Damba 1 11 147- 1 1	Tak. ()
2004 (Ranked: 11 Week; F	<u>ligh: 6)</u> Oct. 1214
Aug. 24 - Preseason7	Oct. 1214
Sept. 6	Oct. 2614
Sept. 2112	Nov. 220
Sept. 2814	Nov. 924
Oct. 517	1101. 729

2005 (Dankad, 11 Weeker)	(T:ah. 4)
2005 (Ranked: 11 Weeks;)	
Sept. 6*16	Oct. 189
Sept. 1316	Oct. 256
Sept. 2012	Nov. 1 t-6
Sept. 2714	Nov. 811
Oct. 417	Dec. 6 - Final4
Oct. 119	Dec. 0 Thian
Oct. 119	
2006 (Ranked: 12 Weeks;]	High: 2 - 3 Weeks)
Aug. 15 - Preseason6	Oct. 106
Sept. 52	Oct. 175
Sept. 122	Oct. 247
Sept. 192	Oct. 316
Sept. 264	Nov. 7 5
Oct. 35	Dec. 5 - Final4
2007 (Ranked: 12 Weeks;]	<u> High: 2)</u>
Aug. 14 - Preseason6	Oct. 915
Sept. 49	Oct. 1612
Sept. 1113	Oct. 2310
Sept. 1811	Oct. 3015
Sept. 2514	Nov. 614
Oct. 217	Dec. 12 - Final2
2008 (Ranked: 14 Weeks;]	High, 4 2 Weeks)
	Oct. 79
Aug. 12 - Preseason4	
Aug. 265	Oct. 14 8
Sept. 24	Oct. 216
Sept. 97	Oct. 286
Sept. 169	Nov. 45
Sept. 238	Nov. 116
Sept. 3011	Dec. 9 - Final6
•	
2009 (Ranked: 14 Weeks;]	<u> High: 4 - 2 Weeks)</u>
Aug. 11 - Preseason6	Oct. 65
Aug. 255	Oct. 139
Sept. 15	Oct. 207
Sept. 84	Oct. 27 4
Sept. 155	Nov. 36
Sept. 225	Nov. 106
Sept. 295	Dec. 8 - Final6
2010 (Ranked: 14 Weeks;]	High, 5)
Aug. 10 - Preseason6	
Aug. 246	Oct. 1210
Aug. 315	Oct. 1910
Sept. 710	Oct. 269
Sept. 1414	Nov. 29
Sept. 2113	Nov. 911
Sept. 2814	Dec. 7 - Final7
2011 (Ranked: 14 Weeks;	
Aug. 9 - Preseason5	Oct. 413
Aug. 239	Oct. 1117
Aug. 307	Oct. 1819
Sept. 65	Oct. 2517
Sept. 133	Nov. 114
Sept. 2010	Nov. 8
Sept. 279	Dec. 6 - Final3

Aug. 7 - Preseason4	Oct. 21
Aug. 213	Oct. 91
Aug. 281	Oct. 161
Sept. 41	Oct. 233
Sept. 111	Oct. 305
Sept. 181	Nov. 67
Sept. 251	Dec. 4 - Final4
2013 (Ranked: 14 Weeks;]	High 2 - 2 Weeks)
Aug. 13 - Preseason3	Oct. 83
Aug. 273	Oct. 153
Sept. 32	Oct. 223
Sept. 104	Oct. 293
Sept. 173	Nov. 53
Sept. 243	Nov. 123
Oct. 15	Dec. 10 - Final 2
2014 (Ranked: 14 Weeks;]	High 1 - 1 Week)
Aug. 6 - Preseason2	Oct. 72
Aug. 262	Oct. 142
Sept. 22	Oct. 212
Sept. 95	Oct. 282
Sept. 165	Nov. 42
Sept. 235	Nov. 112
Sept. 302	Dec. 9 - Final1



NATIONAL RANKINGS

WINS OVER RANKED TEAMS

NSCAA ranking	at time of the game
Date	Site Team, Score
Dec. 7, 2014	N&No. 4 Virginia, 1-0
Dec. 5, 2014	N^
Nov. 28, 2014	H^No. 18 South Carolina, 5-0
Nov. 23, 2014	H^No. 21 UCF, 1-0
Nov. 9, 2014	N^^No. 4 Virginia, 1-0
Nov. 7, 2014	N^^ No. 10 Notre Dame, 3-1
Oct. 12, 2014	H No. 9 Virginia Tech, 2-1
Sept. 28, 2014	HNo. 3 Virginia, 1-0
Aug. 22, 2014	HNo. 11 Portland, 1-0
Dec. 6, 2013	N^ No. 4 Virginia Tech, 3-2
Nov. 21, 2013	H^No. 22 Ole Miss, 3-1
Nov. 10, 2013	N^^ No. 6 Virginia Tech, 1-0
Nov. 8, 2013	N^^ No. 4 North Carolina, 2-1 (ot)
Oct. 31, 2013	HNo. 19 Notre Dame, 2-1 (20t)
Oct. 24, 2013	ANo. 4 Virginia Tech, 2-1
Sept. 18. 2013	HNo. 5 North Carolina, 1-0
Sept. 15, 2013	A
Sept. 1, 2013	HNo. 17 UCF, 1-0 (ot)
Aug. 30, 2013	A
Nov. 18, 2012	H^
Oct. 28, 2012	H^^No. 21 Boston College, 4-0
Oct. 21, 2012 Oct. 14, 2012	ANo. 5 Maryland, 1-0 HNo. 13 Virginia, 1-0 (ot)
Oct. 11, 2012	H
Sept. 27, 2012	A
Sept. 16, 2012	HNo. 14 Wake Forest, 1-0
Sept. 13, 2012	HNo. 2 Duke, 1-0
Aug. 31, 2012	H No. 22 Florida, 1-0
Aug. 24, 2012	A
Nov. 8, 2011	H^No. 8 Virginia, 3-0
Nov. 4, 2011	N^^No. 5 Virginia, 2-1
Oct. 30, 2011	A^^No. 11 North Carolina, 1-0 (20t)
Oct. 16, 2011	HNo. 9 Boston College, 1-0
Sept. 9, 2011	A No. 9 Florida, 3-2
Sept. 2, 2011	HNo. 11 Marquette, 3-1
Aug. 19, 2011	A No. 19 Oregon State, 1-0
Nov. 20, 2010	H^No. 12 Marquette, 3-0
Nov. 14, 2010	H^No. 25 South Florida, 2-1
Oct 31, 2010	ANo. 11 Boston College, 1-0
Oct 3, 2010	HNo. 16 Duke, 3-1
Sept. 30, 2010	HNo. 19 Wake Forest, 1-0
Aug. 20, 2010	ANo. 18 Washington State, 1-0
Nov. 20, 2009	H^No. 22 Texas A&M, 2-1 (20t)
Nov. 6, 2009	N^^ No. 14 Virginia Tech, 2-0
Nov. 1, 2009	A
Oct. 22, 2009 Sept. 27, 2009	HNo. 2 North Carolina, 3-2 (20t) HNo. 3 Boston College, 3-2
Sept. 27, 2009 Sept. 24, 2009	H
Sept. 18, 2009	A
Sept. 13, 2009	HNo. 24 UAB, 8-0
Sept. 4, 2009	HNo. 10 Penn State, 2-1
Nov. 22, 2008	H^No. 10 Boston College, 1-0
Oct. 19, 2008	HNo. 9 Duke, 5-2
Oct. 16, 2008	HNo. 16 Wake Forest, 5-0
Oct. 5, 2008	ANo. 14 Boston College, 1-0
Aug. 31, 2008	N
Aug. 29, 2008	ANo. 9 Penn State, 4-1
Dec. 7, 2007	N^ No. 11 Notre Dame, 3-2
Nov. 30, 2007	H^No. 24 Connecticut, 3-2 (2ot)
Nov. 23, 2007	H^ No. 7 Texas, 4-0
Nov. 9, 2007	N^^No. 22 Wake Forest, 5-2
Nov. 7, 2007	N^^No. 15 Boston College, 1-0

Nov. 1, 2007	A No. 25 Clemson, 2-0
Oct. 14, 2007	HNo. 7 Boston College, 1-0
Nov. 24, 2006	H^No. 21 Clemson, 2-1
Nov. 19, 2006	H^No. 15 Illinois, 1-0
Nov. 12, 2006	H^ No. 24 California, 3-1
Oct. 19, 2006	ANo. 19 Wake Forest, 3-2
Aug. 27, 2006	HNo. 1 Portland, 2-1
Nov. 20, 2005	H^ No. 6 California, 2-1
Nov. 2, 2005	N^^ No. 23 Clemson, 4-0
Oct. 29, 2005	A No. 23 Clemson, 3-0
Oct. 23, 2005	HNo. 6 Duke, 2-1 (20t)
Oct. 21, 2005	HNo. 23 Wake Forest, 4-1
Oct. 9, 2005	HNo. 10 Boston College, 3-0
Sept. 16, 2005	A No. 13 Florida, 4-2
Sept. 17, 2004	H No. 10 Clemson, 2-1
Aug. 27, 2004	HNo. 16 Arizona State, 3-2
Nov. 28, 2003	A^ No. 8 Florida, 1-0
Nov. 23, 2003	A^. No. 10 West Virginia, 3-2 (2ot)
Nov. 7, 2003	N^^No. 25 Maryland, 1-0
Oct. 10, 2003	HNo. 15 Duke, 3-0
Oct. 25, 2002	ANo. 22 Maryland, 1-0
Oct. 18, 2002	ANo. 20 NC State, 5-1
Sept. 17, 2001	A No. 9 Clemson, 3-2
Nov. 12, 2000	A^ No. 11 Florida, 2-1
Oct. 17, 2000	HNo. 3 North Carolina, 3-2 (20t)
Oct. 7, 2000	HNo. 20 Wake Forest, 2-0
Sept. 10, 2000	H No. 7 Texas A&M, 4-1
Aug. 25, 2000	H No. 10 Florida, 3-2
Oct. 27, 1996	HNo. 18 NC State, 4-2
Oct. 20, 1996	H No. 10 Clemson, 1-0

& denotes NCAA Tournament National Championship Game $^{\wedge}\ denotes\ NCAA\ Tournament\ Match$ ^^ denotes ACC Tournament Match



ENDOWED SCHOLARSHIPS



TALBOT "SANDY" D'ALEMBERTE SCHOLARSHIP

Former Florida State University President Talbot "Sandy" D'Alemberte appreciates the contribution that competitive sports can make to strengthen the intellect as well as the body. A classic Renaissance Man, President D'Alemberte enhanced the entire range of University initiatives through his own personal generosity. With a major gift, he propelled the Seminole Boosters Dynasty Campaign forward by establishing a fully endowed Scholarship for Seminole Women's Soccer.



BRENT SEMBLER "GOALKEEPER POSITION" SCHOLARSHIP

Vice Chairman of the Sembler Company, one of the country's most recognized shopping center development and management companies, Brent Sembler is among the most familiar names and faces in the highest echelons of Florida politics and finance. As renowned philanthropists, Brent and Debbie Sembler are relentless fundraisers for a range of charitable causes. Brent played Club Soccer for the Seminoles as a student in the late 1970s and has continued to

follow and encourage support for the sport among young people. Brent has expressed his love for the sport and for his University by endowing a Named Position Scholarship for Seminole Women's Soccer. The starting goalkeeper at FSU will now carry the Brent Sembler Scholarship.



CHARLES & DIANE MORRIS SCHOLARSHIP

A 1970 West Point graduate, Colonel Charles A. Morris, Ed.D., FSU 1994, honorably served our nation over a distinguished 27-year Army career. Diane faithfully served FSU from 1990-94 as an honored academic advisor in the Department of Psychology while Chuck commanded the Army ROTC Seminole Battalion. The Morris' returned to FSU in 1997 and Chuck began work in the Department of Athletics. Chuck and Diane

became fans of Florida State soccer and recognized the importance of providing scholarships for future generations of student-athletes. As an expression of their loyalty, commitment and admiration for FSU, they have endowed the outside right forward position.



LES & RUTH AKERS SCHOLARSHIP

Successful businessman, tireless fundraiser for Seminole Athletics and leader in all areas of FSU alumni involvement, Les Akers and his wife Ruth, holder of a graduate degree in music, have expressed their love for the University by endowing a scholarship for soccer.



HUNTER MCINTOSH

After playing professional tennis for several years, former FSU student-athlete Hunter McIntosh decided to endow an athletic scholarship for soccer to show his support for women's athletics here at Florida State. Throughout his lifetime, he never lost his love or commitment to Seminole Athletics. Hunter's feeling for FSU can be summed up in his own words of "Once a Nole, always a Nole".



LOUIS J. & MARION T. TAORMINA SCHOLARSHIP

Marion Taormina Hargett ('93) and Louis Charles Taormina ('96) have endowed this scholarship in honor of their parents, Louis Joseph Taormina and Marion Thomson Taormina who were passionate sports fans and dedicated and loving parents. Their gift is in gratitude for the endless love, support and guidance provided by their parents and for exposing them to all types of academic and athletic activities, but the sport that the entire family embraced the most was soccer with Lou coaching

both his daughter's and son's soccer teams. This scholarship reinforces their parents' core values of participation in athletics, hard work in the classroom and dedication to being an active member in the community. As parents of FSU graduates, Marion and Lou adopted FSU and this scholarship serves as a lasting memory of their love and admiration for this University.



Enthusiastic Tallahassee business leaders formed the first Seminole Boosters organization in the summer of 1951. Their purpose was to support an ambitious Seminole football program rapidly growing in popularity. A brand new stadium and increasing program costs motivated the Boosters to make fundraising their first priority, a priority that remains their primary purpose.

Today, Seminole Boosters, Inc. is one of the leading collegiate athletic fundraising organizations in America. Contributors account for more than \$13 million in annual funds, plus at least \$10 million per year in capital gifts. The Seminole Boosters Scholarship Endowment has nearly \$50 million under management, and the Boosters are involved with a wide range of enterprises including affinity programs, logos & licensing, gameday parking, concessions, the University Center Club, skybox management and the construction of athletic facilities.

Florida State Athletics provides each of our men's and women's teams with the maximum number of scholarships allowed by the NCAA. In addition to the field competitors, scholarships are also provided to student trainers, managers and graduate assistants who are vital to an athletic program.

The last 18 years have seen a threefold rise in the cost of athletic scholarships at Florida State. Today, more than \$350,000 is needed to permanently endow a Florida State athletic scholarship. Most of the top public universities with whom Florida State competes and to whom we are compared, have endowed all of their athletic scholarships.

Established in 1986 under the direction of William M. Parker of Clearwater, the Seminole Boosters Endowed Scholarship Program is the final step toward perpetual funding of all scholarships for student-athletes at Florida State. Those individuals who contribute to the endowment fund for athletic scholarships at Florida State University gain membership in the Seminole Heritage Foundation.

Thanks to the efforts of former FSU President Talbot "Sandy" D'Alemberte, Les and Ruth Akers, Charles and Diane Morris, Hunter McIntosh, Brent Sembler and Louis and Marion Taormina an effort has now begun to ensure the endowment of the Florida State soccer program.





ALL-TIME LETTERWINNERS

A Courtney Asbra
В
Marta Bakowska-Mathews2011-14
Katie Beal
Jessica Bell 2002-03
Katie Bolinsky 2009
Angela Donaffina 1006 00
Angela Bonaffino 1996-99 Kristin Boyce 2000-03
Kristin Boyce
Emma Breland
Tiana Brockway
Erin Brown
Micah Brown 2010
Rachel Brown
Jordan Bryant
Dagny Brynjarsdottir2011-14
Kara Buono2011
Janet Burke
Camie Bybee
Stephanie Byrd
C
Marion Cagle 2001-04 Megan Campbell 2013-14
Megan Campbell2013-14
Abby Carr2010
Monterae Carter
Janice Cayman
Taryn Cervi
Christina (CC) Cobb2010-11
Shannon Coe
Summer Corum 2002
Summer Corum 2000-02 Sarah Crawford 1999-00
Sarah Crawford
Marisha Crowe
Kirsten Crowley2013-14
Alex Crown
D
Amanda DaCosta
Stephanie Dame
Victoria Damren
Sarah Deacon
Leslie Del Rio
Dana Denker
Kimmy Diaz
Stephanie Dietrich
Nickolette Driesse
Jessica Driscoll
Kelly Duffek
Sara Dunlap
Heather Dyche
E
Lizzie Easton
Maren Vik Edvardsen 1998-01
Marte Vik Edvardsen 1998-01
Becky Edwards
Decky Editates
F
Alli Ferreri
Jamia Fields2011-14
Nicole Fischer
Danielle Foard
Ashlee Fontes
Jill Ford
Jiii 1014 1777-70
G
Leah Gallegos
Shane Gallo
Jenny Garcia
Ansley Gascoigne
Tori George
Libby Gianeskis
Katya Gokhman 2010-11
Haylie Grant
Amanda Green
Erin Grimsley
Kristin Grubka
Jamie Gurtov
juille duritor 1777 77

Н	
Debbie Hahn	2014
Michaela Hahn201	12-14
Janey Hallberg	1999
Ashley Halter 199	97-00
Dria Hampton	
Rylee Hart	.2012
Allison Hogan 19 Kahlia Hogg 20	
Ari Hudson	
Kelly Huff	
Breezy Hupp200	09-10
Tori Huster	
_	
Gina Iacovella	1999
Iraia Iturregi	2006
J	
Ines Jaurena	19_12
Jordan Johnson	
Kim Johnson	1998
Meredith Jones	99-02
Melissa Juhl 199	
K	
Kassey Kallman20	
Marissa Kazbour200	
Morgan Kennedy	
Nora Kervroedan	
Eirin Kleppa Emma Koivisto	
Selin Kuralay	
Seini Kuraiay 200	33-00
L	
Casey Lademann	2007
Julie Lancos	
Janine Lavoie	
Erica Lewis	
Rachel Lim200	
Yulie Lopez	.2013
Katie Lunn	
Lauren Lynch	95-98
М	
Brittney Marriott	2006
Trish Martin	1999
Margo McAuley	07-08
Kasev McCall 199	96-97
Tiffany McCarty2008-09,	11-12
Anna McClung	.2013
Rachel McDowell	03-05
Kelly McGrath	1995
Joy McKenzie	
Erin McNulty	
Cassie Miller	
Kate Milstead	
Ali Mims	
Tifani Mullen	
Hikaru Murakami20	11-14
April Murphy 199	97-00
Paige Murray	2005
N	
N Molly Nye199	25.00
Mony Nye 195	93-98
0	
Viola Odebrecht	2005
Alexandra Osorio	95-98
P	
Christy Peacock	98-01
Holly Peltzer 200	04-07
Carson Pickett201	12-14
Kelley Poole	1996
Jessica Poppel	
Toni Pressley	
Jessica Price	11-12

Natalie Punal	
Minna Pyykko	2005
R	
Toby Ranck	2003-06
Jez Ratliff	. 2001-04
Armani Rice	2004
Lindsey Rice	2010
Katie Řiley Teresa Rivera	2011
Jenni Roberts	
Kelly Robinson	1999
Sarah Rosseau	. 2003-05
Kelly Rowland	. 2003-06
S	
Melissa Samokishyn	. 2004-06
Kacy Scarpa	2013-14
Isabella Schmid	2012-14
Katrin Schmidt	. 2005-08
Julia Schnugg Cindy Schofield	1999-02
Erica Schuler	1995
Nicole Sedgwick	. 1996-97
Maike Seuren	
Jenni Sharpe	
Sally Shelgren Ceci Shell	. 1997-96 2005
Casey Short	
Jordan Sims	1998
Sage Sizemore	
Shannon Smith Annie Stalzer	
Ella Stephan	
Shannon Stoutamire	1995
Jacki Stradtman	1995
Erika Sutton	
Marlo Sweatman	
Lauren Switzer	
Autumn Swofford	1996
_	
T Vatia Tallar	1000.02
Katie Talley	
Katie Talley Sanna Talonen Becky Thompson	2007-08
Katie Talley Sanna Talonen Becky Thompson Berglind Thorvaldsdottir	2007-08 2006 2013-14
Katie Talley	2007-08 2006 2013-14 . 2000-03
Katie Talley	2007-08 2006 2013-14 . 2000-03 . 1996-97
Katie Talley	2007-08 2006 2013-14 . 2000-03 . 1996-97 . 2003-06
Katie Talley	2007-08 2006 2013-14 . 2000-03 . 1996-97 . 2003-06
Katie Talley	2007-08 2006 2013-14 . 2000-03 . 1996-97 . 2003-06 2006
Katie Talley	2007-08 2006 2013-14 . 2000-03 . 1996-97 . 2003-06 2006
Katie Talley	2007-08 2006 2013-14 . 2000-03 . 1996-97 . 2003-06 2006
Katie Talley	2007-08 2006 2013-14 . 2000-03 . 1996-97 . 2003-06 2006 2005
Katie Talley	2007-08 2006 2013-14 . 2000-03 . 1996-97 . 2003-06 2006 2005
Katie Talley	2007-08 2013-14 2013-14
Katie Talley	2007-0820062013-142000-03
Katie Talley	2007-08
Katie Talley	2007-082013-142013-17
Katie Talley	2007-0820062013-14 . 2000-03 . 1996-97 . 2003-0620052011-12 . 2005-08 . 1995-98 . 1997-002014
Katie Talley	2007-082013-14 . 2000-03 . 1996-97 . 2003-06200620051995 . 2005-08 . 1995-98 . 1997-002006
Katie Talley	2007-082013-14 . 2000-03 . 1996-97 . 2003-06200620051995 . 2005-08 . 1995-98 . 1997-002006
Katie Talley	2007-0820062013-14 . 2000-03 . 1996-97 . 2003-0620052011-12 . 2005-08 . 1995-98 . 1997-002006201420102010
Katie Talley	2007-0820062013-14 . 2000-03 . 1996-97 . 2003-0620052011-12 . 2005-08 . 1995-98 . 1997-002006201420102010
Katie Talley	2007-0820062013-14 . 2000-03 . 1996-97 . 2003-06200620061995 . 2005-08 . 1995-98 . 1997-002010201020102010
Katie Talley	2007-0820062013-14 . 2000-03 . 1996-97 . 2003-06200620061995 . 2005-08 . 1995-98 . 1997-002010201020102010
Katie Talley	2007-0820062013-14 . 2000-03 . 1996-97 . 2003-06200620061995 . 2005-08 . 1995-98 . 1997-002010201020102010
Katie Talley	2007-0820062013-14 . 2000-03 . 1996-97 . 2003-0620152011-12 . 2005-071995 . 2005-08 . 1995-98 . 1997-002010201020102010
Katie Talley	2007-082013-142013-142013-142000-032000-03200620061995
Katie Talley	2007-082013-142013-142013-142000-032000-03200620061995



ALL-TIME CAREER PLAYER

Courtn	ey Asbra					
Year	GP-GS	Sh	G	A	P	GW
1999	20-20	3	0	0	0	0
Total	20-20	3	0	0	0	0
Marta l	Bakowska-	Mathe	ws			
Year	GP-GS	Sh	G	A	P	GW
2011	20-4	7	0	1	1	0
2012	11-0	5	2	3	7	0
2013	23-3	36	8	4	20	3
2014	26-7	42	9	6	24	3
Total	80-14	90	19	14	52	6
Katie B	eal					
Year	GP-GS	Sh	G	A	P	GW
2001	23-23	5	0	1	1	0
2002	17-9	7	0	3	3	0
2003	26-25	28	6	7	19	0
2004	20-20	21	2	1	5	0
Total	86-77	61	8	12	28	0
Jessica						
Year	GP-GS	Sh	G	A	P	GW
2002	9-0	2	1	0	2	0
2003		0	0	0	0	0
Total	16-0	2	1	0	2	0
Katie B	olinsky					
Year	GP-GS	Sh	G	A	P	GW
	17-0	7	2	0	4	0
Total	17-0	7	2	0	4	0
Angela	Bonaffino					
Year	GP-GS	Sh	G	A	P	GW
1996	20-20	30	4	4	12	1
1997	13-6	13	2	1	5	1
1998	19-17	30	0	3	3	0
1999	20-18	35	1	7	9	1
Total	72-61	108	7	15	29	3
Kristin	Boyce					
Year	GP-GS	Sh	G	A	P	GW
2000	22-18	9	2	1	5	1
2001	24-24	30	5	1	11	1
2002	23-23	19	1	1	3	0
2003	14-14	14	3	2	8	0
Total	83-78	72	11	5	27	3
	Breland				_	
Year	GP-GS	Sh	G	A	P	GW
	24-24	62	12	7	31	<u>5</u>
Total	24-24	62	12	7	31	5
	Brockway	01				CT.IT
Year	GP-GS	Sh	G	A	P	GW
2009	25-25	4	0	2	2	0
2010	20-20	5	0	3	3	0
		22				
2011	26-26	22	2	4	8	0
	26-26 24-23 95-94	22 11 42	2 2 4	4 2 11	8 6 19	0 1 1
2011 2012 Total	24-23 95-94	11	2	2	6	1
2011 2012 Total Erin Br	24-23 95-94 rown	11 42	4	11	6 19	1
2011 2012 Total Erin Bi	24-23 95-94 rown GP-GS	11 42 Sh	4 G	2 11 A	6 19 P	1 1 GW
2011 2012 Total Erin Br	24-23 95-94 rown	11 42	4	11	6 19	1
2011 2012 Total Erin Br Year 2003 Total	24-23 95-94 rown GP-GS 6-0	11 42 Sh	2 4 G 0	2 11 A 0	6 19 P 0	1 1 GW 0
2011 2012 Total Erin Bi Year 2003 Total	24-23 95-94 rown GP-GS 6-0 6-0	11 42 Sh 1	2 4 G 0	2 11 A 0 0	6 19 P 0	1 1 GW 0
2011 2012 Total Erin Br Year 2003 Total Micah	24-23 95-94 rown GP-GS 6-0 6-0 Brown GP-GS	11 42 Sh 1	2 4 G 0 0	2 11 A 0 0	6 19 P 0 0	1 1 GW 0 0
2011 2012 Total Erin Br Year 2003 Total Micah	24-23 95-94 rown GP-GS 6-0 6-0	11 42 Sh 1	2 4 G 0	2 11 A 0 0	6 19 P 0	1 1 GW 0
2011 2012 Total Erin Br Year 2003 Total Micah Year 2010 Total	24-23 95-94 rown GP-GS 6-0 6-0 Brown GP-GS 6-0 6-0	11 42 Sh 1 1 Sh 0	2 4 G 0 0	2 11 A 0 0	6 19 P 0 0	1 1 GW 0 0
2011 2012 Total Erin Br Year 2003 Total Micah Year 2010 Total Rachel	24-23 95-94 own GP-GS 6-0 6-0 Brown GP-GS 6-0 6-0 Brown	11 42 Sh 1 1 Sh 0	2 4 G 0 0	2 11 A 0 0	6 19 P 0 0	1 1 GW 0 0
2011 2012 Total Erin Br Year 2003 Total Micah Year 2010 Total	24-23 95-94 rown GP-GS 6-0 6-0 Brown GP-GS 6-0 6-0	11 42 Sh 1 1 Sh 0	2 4 G 0 0	2 11 A 0 0	6 19 P 0 0	1 1 GW 0 0

Jordan	Bryant					
Year	GP-GS	Sh	G	A	P	GW
2005	2-0	0	0	0	0	0
Total	2-0	0	0	0	0	0
Dagny	Brynjarsd	ottir				
Year	GP-GS	Sh	G	A	P	GW
2011	21-20	28	5	3	13	2
2012	18-17	43	9	9	27	5
2013	25-25	74	14	5	33	7
2014 Total	23-21 87-83	87 232	16 44	23	38 111	<u>5</u> 19
10	07 00	45-	**		11.	1,
Kara B						
Year	GP-GS	Sh	G	A	P	GW
2011 Total	3-0	0	0	0	0	0
Total	3-0	0	0	0	0	0
Janet B	Burke					
Year	GP-GS	Sh	G	A	P	GW
2000	23-0	14	0	3	3	0
2001 T-4-1	8-0	4	0	0	0	0
Total	31-0	18	0	3	3	0
Camie	Bybee					
Year	GP-GS	Sh	G	A	P	GW
2001	24-22	49	10	7	27	2
2002	23-23	39	5	5	15	0
2003	26-25	73	8	6	22	0
2004 Total	15-11 88-81	22 183	1 24	21	5 68	0 2
IUtai	00-01	165	44	41	00	-
-	nie Byrd					
Year	GP-GS	Sh	G	A	P	GW
1995	3-0	0	0	0	0	0
Total	3-0	0	0	0	0	0
Marior	n Cagle					
Year	GP-GS	Sh	G	A	P	GW
2001	23-0	2	0	0	0	0
2002	18-0	1	0	0	0	0
2003	23-21	1	0	0	0	0
2004 Total	20-20 84-41	2 4	<u>0</u>	1 2	1 2	0 0
10	01 11	-	•	-	-	-
Abby C	Carr					
Year	GP-GS	Sh	G	A	P	GW
2010	6-1	0	0	0	0	0
Total	6-1	0	0	0	0	0
Janice	Cayman					
Year	GP-GS	Sh	G	A	P	GW
2010	22-22	40	9	5	23	2
2011	26-25	37	7	6	20	2
Total	48-47	77	16	11	43	4
Taryn	Cervi					
Year	GP-GS	Sh	G	A	P	GW
1997	15-12	2	0	1	1	0
Total	15-12	2	0	1	1	0
CC Co	bb					
Year	GP-GS	Sh	G	A	P	GW
2010	18-1	5	1	0	2	0
2011	7-1	0	0	1	1	0
Total	25-2	5	1	1	3	0
Shanne	on Coe					
Year	GP-GS	Sh	G	A	P	GW
2002	22-3	3	0	1	1	0
Total	22-3	3	0	1	1	0

	er Corum					
Year	GP-GS	Sh	G	A	P	GW
2000	24-23	16	4	5	13	1
2001	24-24	7	0	7	7	0
2002	21-16	8	3	2	8	2
Total	69-63	31	7	14	28	3
Mandal						
Year	a Crowe GP-GS	Sh	G	A	P	GW
2000	14-0	2	0	0	0	0
Total	14-0	2	0	0	0	0
Alex C Year	rown GP-GS	Sh	G	A	D	GW
	21-1	13			4	
Total	21-1	13	1	2	4	0
•	nie Dame	CI.	0		n	CT47
Year 2002	GP-GS 6-0	Sh 1	G 0	A 0	P 0	GW 0
Total	6-0	1	0	0	0	0
Aman	da DaCosta					
Year	GP-GS	Sh	G	A	P	GW
2007	27-27	34	6	9	21	3
2008	23-23	43	4	6	14	2
2009	24-22	33	3	7	13	0
2010	22-22	33	4	2	10	3
Total	96-94	143	17	24	58	8
Victor	ia Damren					
Year	GP-GS	Sh	G	Α	P	GW
2006	6-0	4	0	1	1	0
2007	7-0	2	0	0	0	0
Total	13-0	6	0	1	1	0
	Deacon GP-GS	Sh	G	A	P	GW
Year						
1998	20-12	9	0	0	0	0
1999	20-19	21	2	1	5	0
2000	22-5	10	0	3	3	0
Total	62-36	40	2	4	8	0
Leslie	Del Rio					
Year	GP-GS	Sh	G	A	P	GW
1996	3-2	5	0	0	0	0
1997	9-0	6	1	0	2	0
1998	3-2	2	0	0	0	0
1999	20-12	17	1	0	2	0
Total	35-16	35	2	0	4	0
Dana 1	Denker					
Year	GP-GS	Sh	G	A	P	GW
2001	8-0	1	0	0	0	0
Total	8-0	1	0	0	0	0
Stanha	nie Diertri	ich				
Year	GP-GS	Sh	G	A	P	GW
1997	11-7	6	1	1	3	0
1998	18-12	10	0	0	0	0
1999	16-12	7	2	0	4	C
Total	45-31	23	3	1	7	0
Nielsel	ette Driess					
Year	GP-GS	se Sh	G	A	P	GW
2013	28-27	30	0	7	7	0
2014	20-6	14	1	1	3	0
Total	48-33	44	1	8	10	0
Ia	Di 11					
Jessica Year	Driscoll GP-GS	Sh	G	A	P	GW
1995	14-6	8	3	2	8	0
1996	9-0	1	1	0	2	0
1997	14-0	6	3	1	7	1
1998	8-1	2	0	0	0	0
Total	45-7	17	7	3	17	1

		T	7.	L	7.		
•			V A	N.		•)	
ĺ	Kellv	Duffeck					
	Year	GP-GS	Sh	G	A	P	GW
	1995	18-16	6	1	0	2	0
	1996		1	0	0	0	0
	Total	28-6	7	1	0	2	0
	Sara I	Dunlap					
	Year	GP-GS	Sh	G	A	P	GW
	2000		0		0	0	0
	Total	1-0	0	0	0	0	0
	Heath	er Dyche					
	Year	GP-GS	Sh	G	A	P	GW
	1998	11-3	2	1	0	2	1
	1999	1-0	0	0	0	0	0
	2000	17-5	5	1	0	2	0
	2001 Total	23-23 52-31	13 20	3	5 5	13 17	1 2
	Iotai	32-31	20	3	,	17	
	Lizzie	Easton					
	Year	GP-GS	Sh	G	A	P	GW
	<u>1995</u>	17-9	8	1	2	4	0
	Total	17-9	8	1	2	4	0
	Mare	n Vik Edva	rdsen				
	Year	GP-GS	Sh	G	A	P	GW
	1998	20-8	33	8	2	18	1
	1999	20-20	30	9	3	21	4
	2000 2001	23-0 24-23	24 50	5 6	4 10	14 22	1 0
	Total	87-51	137	28	19	75	6
	20111	0, 01	107			, ,	Ü
		Vik Edvar	dsen				
	Year	GP-GS	Sh	G	A	P	GW
	1998 1999	20-2 20-20	23 35	3	1 3	7 11	0
	2000	24-24	56	5	4	14	2
	2001	13-13	18	1	3	5	1
	Total	77-59	132	13	11	37	3
	Becky Year	Edwards GP-GS	Sh	G	A	P	GW
	2006	26-25	3n 13	1	A. 8	10	GW 1
	2007	27-27	15	3	3	9	0
	2008	17-12	14	1	1	3	0
	2009	25-25	46	5	8	18	1
	Total	95-89	88	10	20	40	2
	All; E	erreri					
	Year	GP-GS	Sh	G	A	P	GW
	2002	23-0	8	1	1	3	1
	2003	21-1	3	1	0	2	0
	2004	16-3	7	1	0	2	0
	2005 Total	73-5	11 29	<u>3</u>	0 1	13	0 1
	Iotai	73-3	23	U	1	13	1
	Jamia	Fields					
	Year	GP-GS	Sh	G	A	P	GW
	2011	26-13	30	2	6	10	0
	2012 2013	24-21 28-27	48 33	3 5	8	14 18	1 2
	2013	25-25	37	4	8	16	1
	Total	103-86	148	14	30	58	4
		elle Foard		_			~~·-
	Year 1997	GP-GS 19-12	Sh 3	G 0	A 1	P 1	GW 0
	1997	19-12 17-9	6	0	1	1	0
	1999	8-8	1	0	0	0	0
	2000	4-1	0	0	0	0	0

2000 4-1

Total 48-30

0 0

10 0

0

0



PINTS GEVICE ALL-TIME CAREER

	Fontes	CI.	0		ъ.	CIVI
Year	GP-GS	Sh	G	A	P	GW
1999 2000	12-0 24-24	0	0	0	0	0
2000	24-24	2	0	0	1	0
2002	23-22	2	0	0	0	0
Total	83-63	4	0	0	1	0
Jill For	ď					
Year	GP-GS	Sh	G	A	P	GW
1997	20-18	31	5	1	11	1
1998	21-20	44	5	0	10	0
Total	41-38	75	10	1	11	1
Leah G	allegos					
Year	GP-GS	Sh	G	A	P	GW
2002	23-4	64	7	7	21	3
2003	26-26	109	18	3	39	7
2004	11-11	24	3	4	10	1
Total	60-41	197	28	14	70	11
Shane		01				OTIT
Year 2001	GP-GS 12-0	Sh 2	G 0	A. 1	P	GW 0
Total	12-0	2	0	1	1 1	<u>0</u>
Total	12-0	2	U	1	1	U
Jenny (Garcia					
Year	GP-GS	Sh	G	A	P	GW
2000	20-0	4	0	0	0	0
2001	24-12	15	3	0	6	0
2002	23-23	23	0	2	2	0
Total	67-35	42	3	2	8	0
	Gascoigne		0		ъ.	CIVI
Year 1999	GP-GS 5-0	Sh 0	G 0	A 0	P 0	GW
Total	5-0 5-0	0	0	0	0	<u>0</u>
iotai	3-0	U	U	U	U	U
Tori G	eorge					
Year	GP-GS	Sh	G	A	P	GW
2000	18-3	1	0	0	0	0
2002	18-11	2	1	0	2	0
Total	36-4	3	1	0	2	0
T.Sh.L.	C: l-:-					
Year	Gianeskis GP-GS	Sh	G	A	P	GW
2004	19-4	2	0	1	1	0
2005	19-5	6	0	1	1	0
2006	24-24	3	1	0	2	1
2007	27-27	0	0	0	0	0
Total	89-60	11	1	2	4	1
	Gokhman					
Year	GP-GS	Sh	G	A	P	GW
2010 2011	12-2 7-1	6 0	1	1	3 0	0 0
Total	19-3	6	1	1	3	<u>0</u>
Iotai	17-3	U			3	U
Amano	da Green					
Year	GP-GS	Sh	G	A	P	GW
1999	11-0	3	1	0	2	0
Total	11-0	3	1	0	2	0
	rimsley	6.			_	07:-
Year	GP-GS	Sh	G	A	P	GW
1996	16-12 10-6	25	4	4	12	2
1997 Total	10-6 26-18	15 40	<u>3</u> 7	<u>1</u> 5	7 19	<u>1</u>
10141	20-10	-10	,	,	17	3
Kristin	Grubka					
Year	GP-GS	Sh	G	A	P	GW
2011	26-12	22	3	3	9	2
2012	24-24	30	5	6	16	2
2013	28-28	30	4	0	8	1
2014	26-26	33	3	5	11	2
Total	104-90	115	15	14	44	7

Debbie	Hahn					
Year	GP-GS	Sh	G	A	P	GW
2014	11-0	4	0	1	1	0
Total	11-0	4	0	1	1	0
Janey H	allberg					
Year	GP-GS	Sh	G	A	P	GW
1999	14-1	12	1	0	2	0
Total	14-1	12	1	0	2	0
Ashley	Halter					
Year	GP-GS	Sh	G	A	P	GW
1997	19-5	10	1	1	3	0
1998	16-2	8	0	0	0	0
1999	19-12	9	3	2	8	2
2000	24-21	7	1	2	4	0
Total	78-40	34	5	5	15	2
Allison	Hogan					
Year	GP-GS	Sh	G	A	P	GW
1995	11-1	5	0	0	0	0
1996	19-5	13	3	1	7	1
1997	4-0	0	0	0	0	0
Total	34-6	18	3	1	7	1
Kahlia l	Hogg					
Year	GP-GS	Sh	G	A	P	GW
2012	10-2	4	0	1	1	0
2013	8-0	1	0	0	0	0
Total	18-2	5	0	1	1	0
Kelly H	uff					
Year	GP-GS	Sh	G	A	P	$\mathbf{G}\mathbf{W}$
1995	19-11	12	1	2	4	1
1996	13-0	9	2	0	4	0
Total	32-11	21	3	2	8	1
Breezy	Hupp					
Year	GP-GS	Sh	G	A	P	$\mathbf{G}\mathbf{W}$
2009	22-1	18	2	1	5	0
2010	23-9	38	5	2	12	1
Total	45-10	56	7	3	17	1
Tori Hu						
Year	GP-GS	Sh	G	A	P	GW
2008	22-22	34	4	5	13	2
2009 2010	23-22 21-21	31 55	4	3 7	11 19	0
2010	26-26	41	6	4	16	0
Total	92-91	161				
		101	20	19	59	5
		101	20	19	59	5
Gina Ia						
Year	GP-GS	Sh	G	A	P	GW
Year 1999	GP-GS 18-9	Sh 17	G 0	A 7	P 9	GW 1
Year	GP-GS	Sh	G	A	P	GW
Year 1999 Total Iraia Itu	GP-GS 18-9 18-9	Sh 17 17	G 0	A 7 7	P 9	GW 1 1
Year 1999 Total Iraia Itu Year	GP-GS 18-9 18-9 urregi GP-GS	Sh 17 17	G 0 0	A 7 7 A	P 9	GW 1 1 GW
Year 1999 Total Iraia Itu Year 2006	GP-GS 18-9 18-9 urregi GP-GS 23-16	Sh 17 17 Sh 27	G 0 0	A 7 7 A 4	P 9 9 P 6	GW 1 1 GW 0
Year 1999 Total Iraia Itu Year	GP-GS 18-9 18-9 urregi GP-GS	Sh 17 17	G 0 0	A 7 7 A	P 9	GW 1 1 GW
Year 1999 Total Iraia Itu Year 2006 Total Ines Jau	GP-GS 18-9 18-9 urregi GP-GS 23-16 23-16	Sh 17 17 Sh 27 27	G 0 0 G 1	A 7 7 A 4 4	P 9 9 P 6 6	GW 1 1 GW 0 0
Year 1999 Total Iraia Itt Year 2006 Total Ines Jau Year	GP-GS 18-9 18-9 Irregi GP-GS 23-16 23-16	Sh 17 17 Sh 27 27	G 0 0 G 1 1 G	A 7 7 A 4 4 A	P 9 9 P 6 6 P	GW 1 1 GW 0 0
Year 1999 Total Iraia Itu Year 2006 Total Ines Jau Year 2009	GP-GS 18-9 18-9 18-9 GP-GS 23-16 23-16 GP-GS 25-25	Sh 17 17 Sh 27 27 Sh 15	G 0 0 G 1 1 G 3	A 7 7 7 A 4 4 A 3	P 9 9 P 6 6 P 9	GW 1 1 GW 0 0 GW 2
Year 1999 Total Iraia Itt Year 2006 Total Ines Jau Year 2009 2010	GP-GS 18-9 18-9 18-9 18-9 18-9 18-9 23-16 23-16 18-9 23-16 18-9 23-16 18-9 18-9 18-9 18-9 18-9 18-9 18-9 18-9	Sh 17 17 Sh 27 27 Sh 15 9	G 0 0 G 1 1 G	A 7 7 A 4 4 A 3 4	P 9 9 P 6 6 P	GW 1 1 GW 0 0 GW 2 0
Year 1999 Total Iraia Itu Year 2006 Total Ines Jau Year 2009	GP-GS 18-9 18-9 18-9 GP-GS 23-16 23-16 GP-GS 25-25	Sh 17 17 Sh 27 27 Sh 15	G 0 0 G 1 1 G 3 1	A 7 7 7 A 4 4 A 3	P 9 9 6 6	GW 1 1 GW 0 0 GW 2
Year 1999 Total Iraia Itu Year 2006 Total Ines Jau Year 2009 2010 2011	GP-GS 18-9 18-9 18-9 18-9 18-9 18-9 23-16 23-16 23-16 1rena GP-GS 25-25 21-20 26-26	Sh 17 17 Sh 27 27 Sh 15 9 27	G 0 0 1 1 1 G 3 1 4	A 7 7 A 4 4 A 3 4 3	P 9 9 6 6 11	GW 1 1 GW 0 0 GW 2 0 3
Year 1999 Total Iraia Itt Year 2006 Total Ines Jau Year 2009 2010 2011 2012 Total	GP-GS 18-9 18-9 18-9 18-9 18-9 18-9 23-16 23-16 18-9 18-9 25-25 21-20 26-26 24-24 96-95	Sh 17 17 Sh 27 27 Sh 15 9 27 28	G 0 0 0 G 1 1 G 3 1 4 4 4	A 7 7 7 A 4 4 A 3 4 3 3 3	P 9 9 6 6 11 11	GW 1 1 GW 0 0 GW 2 0 3 3 3
Year 1999 Total Iraia Itu Year 2006 Total Ines Jau Year 2009 2010 2011 2012 Total Jordan	GP-GS 18-9 18-9 18-9 18-9 18-9 18-9 18-9 23-16 23-16 19-GS 23-16 23-16 23-16 24-24 96-95 Johnson	Sh 17 17 Sh 27 27 Sh 15 9 27 28 79	G 0 0 G 1 1 G 3 1 4 4 4 12	A 7 7 A 4 4 A 3 4 3 3 13	P 9 9 6 6 P 9 6 6 11 11 37	GW 0 0 GW 2 0 3 3 8 8
Year 1999 Total Iraia Itt Year 2006 Total Ines Jau Year 2009 2010 2011 2012 Total	GP-GS 18-9 18-9 18-9 18-9 18-9 18-9 23-16 23-16 18-9 18-9 25-25 21-20 26-26 24-24 96-95	Sh 17 17 Sh 27 27 Sh 15 9 27 28	G 0 0 0 G 1 1 G 3 1 4 4 4	A 7 7 7 A 4 4 A 3 4 3 3 3	P 9 9 6 6 11 11	GW 1 1 GW 0 0 GW 2 0 3 3 3
Year 1999 Total Iraia Itu Year 2006 Total Ines Jau Year 2009 2010 2011 2012 Total Jordan Year	GP-GS 18-9 18-9 18-9 18-9 18-9 18-9 18-9 18-9	Sh 17 17 Sh 27 27 Sh 15 9 27 28 79 Sh	G 0 0 0 G 1 1 G 3 1 4 4 4 1 1 2 G G	A 7 7 A 4 4 A 3 4 3 3 13 A	P 9 9 6 6 11 11 37 P	GW 1 1 GW 0 0 GW 2 0 3 3 8 GW
Year 1999 Total Iraia Itt Year 2006 Total Ines Jau Year 2009 2010 2011 2012 Total Jordan Year 2010	GP-GS 18-9 18-9 18-9 18-9 18-9 18-9 18-9 18-9	Sh 17 17 Sh 27 27 Sh 15 9 27 79 Sh 4	G 0 0 0 G 1 1 1 G 3 1 4 4 4 1 1 2 G 0 0	A 7 7 7 A 4 4 4 A 3 3 3 13 A 1	P 9 9 6 6 11 11 37 P 1	GW 1 1 GW 0 0 GW 2 0 3 3 8 GW 0

7		Ь,				<u> 귀</u>
Kim Jo	hnson					
Year	GP-GS	Sh	G	A	P	GW
1998	0-0	0	0	0	0	0
Total	0-0	0	0	0	0	0
	th Jones					
Year	GP-GS	Sh	G	A	P	GW
1999	18-6	4	1	0	2	0
2000	24-24	8	0	4	4	0
2001	24-9 23-22	10 19	1	2	4	0
Total	89-61	41	3	7	13	0
V	V-II					
Year	Kallman GP-GS	Sh	G	A	P	GW
2010	22-22	13	3	3	9	1
2011	26-26	11	3	3	9	2
2012	18-18	15	2	0	4	0
2013	28-28	21	2	1	5	1
Total	94-94	60	10	7	27	4
Marissa	a Kazbour					
Year	GP-GS	Sh	G	A	P	GW
2007	27-19	18	3	5	11	0
2008	21-6	17	4	3	11	1
2009 Total	23-7 71-32	15 50	1 8	3 11	<u>5</u>	1 2
iotal	/1-32	50	ð	11	27	2
_	Kennedy	CI.	_		-	CT:T
Year 2014	GP-GS 17-3	Sh	G	A 2	P 2	GW
Total	17-3	3	0 0	2	2	0 0
Nora K Year	ervroedan GP-GS	Sh	G	A	P	GW
2012	20-4	13	2	2	6	1 1
2012	17-0	10	3	1	7	2
Total	37-4	23	5	3	13	3
Einin V	lanna					
Eirin K Year	GP-GS	Sh	G	A	P	GW
2010	19-2	7	0	1	1	0
Total		7	0	1	1	0
Selin K	uralav					
Year	GP-GS	Sh	G	A	P	GW
2005	24-23	94	16	9	41	6
2006	26-24	108	13	3	29	5
Total	50-47	142	29	12	70	11
Casev I	ademann					
Year	GP-GS	Sh	G	A	P	GW
	10-0	3	1			0
Total	10-0	3	1	0	2	0
Julie La	incos					
Year	GP-GS	Sh	G	A	P	GW
2008	9-1	4	1		3	0
Total	9-1	4	1	1	3	0
Janine l	Lavoie					
Year	GP-GS	Sh	G	A	P	
1995	19-19	5	3	1	7	0
1996	20-20	15	0	1	1	0
1997	18-5	0	0	1	1	0
1998 Total	78-63	1 21	3	3	0 9	0 0
iotal	70-03	41	3	3	9	U
Erica L		C1	_		n	CTIT
Year 2002	GP-GS 21-0	Sh 27	G 4	A 0	P 8	GW 0
2002	5-0	1				0
Total	26-0	28	4	0	8	0
			-	-	-	9

1008 23-10 31 3 6 12	1	5) L		<u>V</u>		5	
ear GP-GS Sh G A P GV 007 23-0 11 4 3 11 008 23-10 31 3 6 12 0109 24-21 36 5 2 12 010 19-15 12 3 4 10 0tal 89-46 90 15 15 45 ulie Lopez ear GP-GS Sh G A P GV 013 15-3 7 0 2 2 0101 17-6 1 10 0 0 0 0101 17-6 1 10 0 0 0 0101 15-0 1 0 0 0 0101 15-0 1 0 0 0 0101 15-0 1 0 0 0 0101 15-0 1 0 0 0 0101 15-0 1 0 0 0 0101 15-0 1 0 0 0 0101 15-0 1 0 0 0 0101 15-0 1 0 0 0 0101 15-0 1 0 0 0 0101 15-0 1 0 0 0 0101 15-0 1 0 0 0 0101 15-0 1 0 0 0 0101 15-0 1 0 0 0 0101 15-0 1 0 0 0 0101 15-0 1 0 0 0 0101 15-0 1 0 0 0 0101 15-0 1 0 0 0 0 0101 15-0 1							
1007 23-0			CI.			n	CI
2008 23-10 31 3 6 12 2009 24-21 36 5 2 12 2010 19-15 12 3 4 10 2011 19-15 12 3 4 10 2012 19-15 12 3 4 10 2013 15-3 7 0 2 2 2013 15-3 7 0 2 2 2013 15-3 7 0 2 2 2014 15-3 7 0 2 2 2015 15-12 38 6 2 14 2095 19-12 38 6 2 14 2097 5-1 1 0 0 0 2014 42-20 61 10 4 2 2097 19-12 38 6 2 14 2096 18-17 22 4 2 10 2097 20-16 13 0 4 <td>2007</td> <td></td> <td></td> <td></td> <td></td> <td></td> <td>Gv</td>	2007						Gv
1009 24-21 36 5 2 12	2007						
1010 19-15 12 3 4 10 10 10 10 15 15 45 15 45 15 45 15 45 15 45 15 45 15 45 15 1	2009						
State Section Sectio	2010						
ear GP-GS Sh G A P GV 2013 15-3 7 0 2 2 2 20tal 15-3 7 0 2 2 2 20tal 15-3 7 0 2 2 2 2atie Lunn 2ear GP-GS Sh G A P GV 2995 19-12 38 6 2 14 2996 18-7 22 4 2 10 2997 5-1 1 0 0 0 20tal 42-20 61 10 4 24 2auren Lynch 2ear GP-GS Sh G A P GV 2997 19-12 38 6 2 14 2998 19-12 38 6 2 14 2999 19-12 38 6 2 14 2999 19-12 38 6 2 14 2999 21-19 20 4 3 11 20tal 78-64 93 14 11 39 20tal 78-64 93 14 11 39 20tal 78-64 93 14 11 39 20tal 5-0 4 1 0 2 20tal 5-0 4 1 0 2 20tal 5-0 1 0 0 0 2asey McCall 2ar GP-GS Sh G A P GV 2999 5-0 1 0 0 0 2asey McCall 2ar GP-GS Sh G A P GV 2991 12-7 16 1 0 2 20tal 31-25 54 10 6 26 20tal 31-25 54 10 6 26 20tal 32-20 73 11 6 28 2009 25-25 67 17 7 41 2011 26-26 80 18 6 42 2012 24-24 63 17 5 39 20tal 98-95 283 63 24 150 1 2anna McClung 2ar GP-GS Sh G A P GV 2013 25-1 20 2 0 4 2achel McDowell 2ar GP-GS Sh G A P GV 2013 25-1 20 2 0 4 2achel McDowell 2ar GP-GS Sh G A P GV 2013 25-1 20 2 0 4 2achel McDowell 2ar GP-GS Sh G A P GV 2013 25-1 20 2 0 4 2achel McDowell 2ar GP-GS Sh G A P GV 2013 25-1 20 2 0 4 2achel McDowell 2ar GP-GS Sh G A P GV 2013 25-1 20 2 0 4 2achel McDowell 2ar GP-GS Sh G A P GV 2013 25-1 20 2 0 4 2achel McDowell 2ar GP-GS Sh G A P GV 2013 25-1 20 2 0 4 2achel McDowell 2ar GP-GS Sh G A P GV 2013 25-1 20 2 0 4 2achel McGrath 2ar GP-GS Sh G A P GV 2014 16-10 10 1 2 4 2015 11-1 2 0 0 0 2016 18-11 14 5 2 12 2achel McGrath 2ar GP-GS Sh G A P GV 2achel McGrath 2ar GP-GS Sh G A P GV 2achel McGrath 2ar GP-GS Sh G A P GV 2achel McGrath 2ar GP-GS Sh G A P GV 2achel McGrath 2ar GP-GS Sh G A P GV 2achel McGrath 2ar GP-GS Sh G A P GV 2achel McGrath 2ar GP-GS Sh G A P GV 2achel McGrath 2ar GP-GS Sh G A P GV 2achel McGrath 2ar GP-GS Sh G A P GV 2achel McGrath 2ar GP-GS Sh G A P GV 2achel McGrath 2ar GP-GS Sh G A P GV 2achel McGrath 2ar GP-GS Sh G A P GV 2achel McGrath 2ar GP-GS Sh G A P GV 2achel McGrath 2ar GP-GS Sh G A P GV	Total						
ear GP-GS Sh G A P GV 2013 15-3 7 0 2 2 2 20tal 15-3 7 0 2 2 2 20tal 15-3 7 0 2 2 2 2atie Lunn 2ear GP-GS Sh G A P GV 2995 19-12 38 6 2 14 2996 18-7 22 4 2 10 2997 5-1 1 0 0 0 20tal 42-20 61 10 4 24 2auren Lynch 2ear GP-GS Sh G A P GV 2997 19-12 38 6 2 14 2998 19-12 38 6 2 14 2999 19-12 38 6 2 14 2999 19-12 38 6 2 14 2999 21-19 20 4 3 11 20tal 78-64 93 14 11 39 20tal 78-64 93 14 11 39 20tal 78-64 93 14 11 39 20tal 5-0 4 1 0 2 20tal 5-0 4 1 0 2 20tal 5-0 1 0 0 0 2asey McCall 2ar GP-GS Sh G A P GV 2999 5-0 1 0 0 0 2asey McCall 2ar GP-GS Sh G A P GV 2991 12-7 16 1 0 2 20tal 31-25 54 10 6 26 20tal 31-25 54 10 6 26 20tal 32-20 73 11 6 28 2009 25-25 67 17 7 41 2011 26-26 80 18 6 42 2012 24-24 63 17 5 39 20tal 98-95 283 63 24 150 1 2anna McClung 2ar GP-GS Sh G A P GV 2013 25-1 20 2 0 4 2achel McDowell 2ar GP-GS Sh G A P GV 2013 25-1 20 2 0 4 2achel McDowell 2ar GP-GS Sh G A P GV 2013 25-1 20 2 0 4 2achel McDowell 2ar GP-GS Sh G A P GV 2013 25-1 20 2 0 4 2achel McDowell 2ar GP-GS Sh G A P GV 2013 25-1 20 2 0 4 2achel McDowell 2ar GP-GS Sh G A P GV 2013 25-1 20 2 0 4 2achel McDowell 2ar GP-GS Sh G A P GV 2013 25-1 20 2 0 4 2achel McDowell 2ar GP-GS Sh G A P GV 2013 25-1 20 2 0 4 2achel McDowell 2ar GP-GS Sh G A P GV 2013 25-1 20 2 0 4 2achel McGrath 2ar GP-GS Sh G A P GV 2014 16-10 10 1 2 4 2015 11-1 2 0 0 0 2016 18-11 14 5 2 12 2achel McGrath 2ar GP-GS Sh G A P GV 2achel McGrath 2ar GP-GS Sh G A P GV 2achel McGrath 2ar GP-GS Sh G A P GV 2achel McGrath 2ar GP-GS Sh G A P GV 2achel McGrath 2ar GP-GS Sh G A P GV 2achel McGrath 2ar GP-GS Sh G A P GV 2achel McGrath 2ar GP-GS Sh G A P GV 2achel McGrath 2ar GP-GS Sh G A P GV 2achel McGrath 2ar GP-GS Sh G A P GV 2achel McGrath 2ar GP-GS Sh G A P GV 2achel McGrath 2ar GP-GS Sh G A P GV 2achel McGrath 2ar GP-GS Sh G A P GV 2achel McGrath 2ar GP-GS Sh G A P GV 2achel McGrath 2ar GP-GS Sh G A P GV							
1013 15-3 7	Yulie I Year		Sh	G	Α	р	GV
atie Lunn ear GP-GS Sh G A P GV 2995 19-12 38 6 2 14 2996 18-7 22 4 2 10 2997 5-1 1 0 0 0 2997 5-1 1 0 4 24 auren Lynch ear GP-GS Sh G A P GV 2997 19-12 38 6 2 14 2996 18-17 22 4 2 10 2997 20-16 13 0 4 4 2998 21-19 20 4 3 11 2011 78-64 93 14 11 39 rittney Marriott ear GP-GS Sh G A P GV 2998 21-19 20 4 3 11 2011 78-64 93 14 11 39 rittney Marriott ear GP-GS Sh G A P GV 2016 5-0 4 1 0 2 2018 5-0 1 0 0 0 2018 5-0 1 0 0 0 2018 5-0 1 0 0 0 2018 5-0 1 0 0 0 2019 5-0 1 0 0 0 2019 5-0 1 0 0 0 2019 5-0 1 0 0 0 2019 5-0 1 0 0 0 2019 5-0 1 0 0 0 2019 5-0 1 0 0 0 2019 5-0 1 0 0 0 2019 5-0 1 0 0 0 2019 5-0 1 0 0 0 2019 5-0 1 0 0 0 2019 5-0 1 0 0 0 2019 5-0 1 0 0 0 2019 5-0 1 0 0 0 2019 5-0 1 0 0 0 2019 5-0 1 0 0 0 2019 5-0 1 0 0 0 2019 5-0 1 0 0 0 0 2019	2013						
ear GP-GS Sh G A P GV 995 19-12 38 6 2 14 996 18-7 22 4 2 10 997 5-1 1 0 0 0 10tal 42-20 61 10 4 24 auren Lynch ear GP-GS Sh G A P GV 996 18-17 22 4 2 10 997 20-16 13 0 4 4 1098 21-19 20 4 3 11 0tal 78-64 93 14 11 39 rittney Marriott ear GP-GS Sh G A P GV 1006 5-0 4 1 0 2 10tal 5-0 1 0 0 0 0 0 0 0 10tal 5-0 1 0 0 0 0 10tal 5-1 0 0 0 0 0 10tal 5-1 0 0 0 0 0 10tal 5-1 0 0 0 0 0 10tal 5-1 1 0 0 0 0 0 10tal 5-1 1 0 0 0 0 0 10tal 5-1 1 1 1 1 1 1 1 1 1 1 1 1 1 1 1 1 1 1	Total	15-3	7	0	2	2	
995 19-12 38 6 2 14 996 18-7 22 4 2 10 997 5-1 1 0 0 0 0 otal 42-20 61 10 4 24 auren Lynch ear GP-GS Sh G A P GV 998 21-19 20 4 3 11 998 21-19 20 4 3 11 otal 78-64 93 14 11 39 rittney Marriott ear GP-GS Sh G A P GV 999 5-0 4 1 0 2 rish Martin ear GP-GS Sh G A P GV 999 5-0 1 0 0 0 otal 5-0 1 0 0 0 asey McCall ear GP-GS Sh G A P GV 999 19-18 38 9 6 24 997 12-7 16 1 0 2 otal 31-25 54 10 6 26 iffany McCarty ear GP-GS Sh G A P GV 990 25-25 67 17 7 41 otal 98-95 283 63 24 150 1 nna McClung ear GP-GS Sh G A P GV 911 26-26 80 18 6 42 012 24-24 63 17 5 39 otal 98-95 283 63 24 150 1 nna McClung ear GP-GS Sh G A P GV 013 25-1 20 2 0 4 achel McDowell ear GP-GS Sh G A P GV 014 15-1 1 2 4 005 11-1 2 0 0 0 achel McCarth ear GP-GS Sh G A P GV 015 25-1 20 2 0 4 achel McDowell ear GP-GS Sh G A P GV 016 35-1 1 1 2 4 005 11-1 2 0 0 0 006 11-1 2 0 0 0 007 11-1 2 0 0 0 008 25-1-1 14 5 2 12 iki Mercier ear GP-GS Sh G A P GV 016 15-1 1 4 5 2 12 iki Mercier ear GP-GS Sh G A P GV	Katie I	Lunn					
996 18-7 22 4 2 10 997 5-1 1 0 0 0 0 otal 42-20 61 10 4 24 auren Lynch ear GP-GS Sh G A P GV 998 21-19 20 4 3 11 998 21-19 20 4 3 11 998 21-19 20 4 3 11 998 21-19 20 4 3 11 998 21-19 20 4 3 12 rittney Marriott ear GP-GS Sh G A P GV 006 5-0 4 1 0 2 rish Martin ear GP-GS Sh G A P GV 006 5-0 1 0 0 0 ctal 5-0 1 0 0 0 asey McCall ear GP-GS Sh G A P GV 007 12-7 16 1 0 2 rish Martin ear GP-GS Sh G A P GV 008 23-20 73 11 6 28 009 25-25 67 17 7 41 001 26-26 80 18 6 42 012 24-24 63 17 5 39 otal 98-95 283 63 24 150 1 nna McClung ear GP-GS Sh G A P GV 013 25-1 20 2 0 4 achel McDowell ear GP-GS Sh G A P GV 013 25-1 20 2 0 4 achel McDowell ear GP-GS Sh G A P GV 014 16-10 10 1 2 4 005 11-1 2 0 0 0 otal 53-13 17 2 4 8 richly McGrath ear GP-GS Sh G A P GV 015 25-1 1 1 2 4 006 11-1 2 0 0 0 007 11-1 1 1 1 1 1 1 1 1 1 1 1 1 1 1 1 1 1	Year	GP-GS	Sh	G	A	P	GV
1	1995						
State Stat	1996	18-7	22	4	2	10	
auren Lynch ear GP-GS Sh G A P GV 995 19-12 38 6 2 14 996 18-17 22 4 2 10 997 20-16 13 0 4 4 998 21-19 20 4 3 11 otal 78-64 93 14 11 39 rittney Marriott ear GP-GS Sh G A P GV 006 5-0 4 1 0 2 otal 5-0 4 1 0 2 rish Martin ear GP-GS Sh G A P GV 0999 5-0 1 0 0 0 otal 5-0 1 0 0 0 Gasey McCall ear GP-GS Sh G A P GV 999 5-0 1 0 0 0 Gasey McCall ear GP-GS Sh G A P GV 006 19-18 38 9 6 24 997 12-7 16 1 0 2 otal 31-25 54 10 6 26 riffany McCarty ear GP-GS Sh G A P GV 008 23-20 73 11 6 28 009 25-25 67 17 7 41 011 26-26 80 18 6 42 012 24-24 63 17 5 39 otal 98-95 283 63 24 150 1	1997	5-1	1	0	0	0	
ear GP-GS Sh G A P GV 995 19-12 38 6 2 14 996 18-17 22 4 2 10 997 20-16 13 0 4 4 998 21-19 20 4 3 11 otal 78-64 93 14 11 39 rittney Marriott ear GP-GS Sh G A P GV 006 5-0 4 1 0 2 rish Martin ear GP-GS Sh G A P GV 006 5-0 1 0 0 0 asey McCall ear GP-GS Sh G A P GV 999 5-0 1 0 0 0 asey McCall ear GP-GS Sh G A P GV 007 12-7 16 1 0 2 otal 31-25 54 10 6 26 iffany McCarty ear GP-GS Sh G A P GV 008 23-20 73 11 6 28 009 25-25 67 17 7 41 011 26-26 80 18 6 42 012 24-24 63 17 5 39 013 25-1 20 2 0 4 achel McDowell ear GP-GS Sh G A P GV 013 25-1 20 2 0 4 achel McDowell ear GP-GS Sh G A P GV 014 150-1 1 0 0 0 achel McDowell ear GP-GS Sh G A P GV 015 24-24 63 17 5 39 016 19-18 38 9 6 24 017 25-1 20 2 0 4 achel McDowell ear GP-GS Sh G A P GV 018 25-1 20 2 0 4 achel McDowell ear GP-GS Sh G A P GV 019 3-5-1 20 2 0 4 achel McDowell ear GP-GS Sh G A P GV 010 3-5-1 20 2 0 4 achel McDowell ear GP-GS Sh G A P GV 010 3-5-1 20 2 0 4 achel McDowell ear GP-GS Sh G A P GV 010 3-5-1 20 2 0 4 achel McDowell ear GP-GS Sh G A P GV 010 3-5-1 20 2 0 4 achel McDowell ear GP-GS Sh G A P GV 010 3-5-1 20 2 0 4 achel McGrath ear GP-GS Sh G A P GV 010 3-5-1 2 4 8 icelly McGrath ear GP-GS Sh G A P GV	Total	42-20	61	10	4	24	
995 19-12 38 6 2 14 996 18-17 22 4 2 10 997 20-16 13 0 4 4 998 21-19 20 4 3 11 otal 78-64 93 14 11 39 rittney Marriott ear GP-GS Sh G A P GV 006 5-0 4 1 0 2 rish Martin ear GP-GS Sh G A P GV 006 19-18 38 9 6 24 997 12-7 16 1 0 2 otal 31-25 54 10 6 26 iffany McCarty ear GP-GS Sh G A P GV 008 23-20 73 11 6 28 009 25-25 67 17 7 41 011 26-26 80 18 6 42 012 24-24 63 17 5 39 0tal 98-95 283 63 24 150 1 mna McClung ear GP-GS Sh G A P GV 013 25-1 20 2 0 4 achel McDowell ear GP-GS Sh G A P GV 014 16-10 10 1 2 4 005 11-1 2 0 0 0 otal S3-13 17 2 4 8 ikiki McGrath ear GP-GS Sh G A P GV 016 15-1 20 2 0 0 otal 53-13 17 2 4 8 ikiki McGrath ear GP-GS Sh G A P GV 016 15-1 1 14 5 2 12 ikiki McGrath ear GP-GS Sh G A P GV 017 18-11 14 5 2 12 ikiki McGrath ear GP-GS Sh G A P GV 018 18-11 14 5 2 12	Laurer	Lynch					
996 18-17 22 4 2 10 997 20-16 13 0 4 4 998 21-19 20 4 3 11 otal 78-64 93 14 11 39 rittney Marriott ear GP-GS Sh G A P GV otal 5-0 4 1 0 2 rish Martin ear GP-GS Sh G A P GV otal 5-0 1 0 0 0 rasey McCall ear GP-GS Sh G A P GV otal 31-25 54 10 6 26 iffany McCarty ear GP-GS Sh G A P GV otal 31-25 54 10 6 26 iffany McCarty ear GP-GS Sh G A P GV otal 31-25 54 10 6 26 iffany McCarty ear GP-GS Sh G A P GV otal 31-25 54 10 6 26 iffany McCarty ear GP-GS Sh G A P GV otal 31-25 54 10 6 26 iffany McCarty ear GP-GS Sh G A P GV otal 31-25 54 10 6 28 iffany McCarty ear GP-GS Sh G A P GV otal 31-25 54 10 6 28 iffany McCarty ear GP-GS Sh G A P GV otal 24-24 63 17 5 39 otal 98-95 283 63 24 150 1 cana McClung ear GP-GS Sh G A P GV otal 25-1 20 2 0 4 achel McDowell ear GP-GS Sh G A P GV otal 25-1 20 2 0 4 inna McClung ear GP-GS Sh G A P GV otal 25-1 20 2 0 4 cachel McDowell ear GP-GS Sh G A P GV otal 53-13 17 2 4 8 ielly McGrath ear GP-GS Sh G A P GV otal 18-11 14 5 2 12 iiki Mercier ear GP-GS Sh G A P GV	Year	GP-GS	Sh	G	A	P	G١
997 20-16 13 0 4 4 998 21-19 20 4 3 11 otal 78-64 93 14 11 39 rittney Marriott ear GP-GS Sh G A P GV 006 5-0 4 1 0 2 rish Martin ear GP-GS Sh G A P GV 006 5-0 1 0 0 0 otal 5-0 1 0 0 0 0 otal 5-0 1 0 0 0 0 0 otal 5-0 1 0 0 0 0 otal 5-0 0 0	1995	19-12	38	6	2	14	
1	1996	18-17	22	4	2	10	
otal 78-64 93 14 11 39 rrittney Marriott ear GP-GS Sh G A P GV 006 5-0 4 1 0 2 rish Martin ear GP-GS Sh G A P GV 099 5-0 1 0 0 0 casey McCall ear GP-GS Sh G A P GV 099 12-7 16 1 0 2 otal 31-25 54 10 6 26 iffany McCarty ear GP-GS Sh G A P GV 008 23-20 73 11 6 28 009 25-25 67 17 7 41 011 26-26 80 18 6 42 012 24-24 63 17 5 39 otal 98-95 283 63 24 150 1 nna McClung ear GP-GS Sh G A P GV 013 25-1 20 2 0 4 achel McDowell ear GP-GS Sh G A P GV 014 16-10 10 1 2 4 005 11-1 2 0 0 0 otal 53-13 17 2 4 8 icelly McGrath ear GP-GS Sh G A P GV 025 18-11 14 5 2 12 itiki Mercier ear GP-GS Sh G A P GV	1997						
rittney Marriott ear GP-GS Sh G A P GV 006 5-0 4 1 0 2 rish Martin ear GP-GS Sh G A P GV rish Martin ear GP-GS Sh G A P GV 009 5-0 1 0 0 0 clasey McCall ear GP-GS Sh G A P GV 009 19-18 38 9 6 24 0997 12-7 16 1 0 2 otal 31-25 54 10 6 26 iffany McCarty ear GP-GS Sh G A P GV 008 23-20 73 11 6 28 009 25-25 67 17 7 41 011 26-26 80 18 6 42 012 24-24 63 17 5 39 0tal 98-95 283 63 24 150 1 nna McClung ear GP-GS Sh G A P GV 013 25-1 20 2 0 4 achel McDowell ear GP-GS Sh G A P GV 014 16-10 10 1 2 4 005 11-1 2 0 0 0 otal S3-13 17 2 4 8 ielly McGrath ear GP-GS Sh G A P GV 004 16-10 10 1 2 4 005 11-1 2 0 0 0 otal 18-11 14 5 2 12 iiki Mercier ear GP-GS Sh G A P GV 016 18-11 14 5 2 12	1998						
ear GP-GS Sh G A P GV otal 5-0 4 1 0 2 rish Martin ear GP-GS Sh G A P GV otal 5-0 1 0 0 0 casey McCall ear GP-GS Sh G A P GV otal 31-25 54 10 6 26 iiffany McCarty ear GP-GS Sh G A P GV otal 31-25 54 10 6 26 iiffany McCarty ear GP-GS Sh G A P GV otal 31-25 54 10 6 26 iiffany McCarty ear GP-GS Sh G A P GV otal 31-25 54 10 6 28 otal 32-20 73 11 6 28 otal 34-24 63 17 5 39 otal 38-95 283 63 24 150 1 contain McClung ear GP-GS Sh G A P GV otal 25-1 20 2 0 4 achel McDowell ear GP-GS Sh G A P GV otal 25-1 20 2 0 4 achel McDowell ear GP-GS Sh G A P GV otal 33-13 17 2 4 8 celly McGrath ear GP-GS Sh G A P GV otal 53-13 17 2 4 8 icelly McGrath ear GP-GS Sh G A P GV otal 18-11 14 5 2 12 itiki Mercier ear GP-GS Sh G A P GV	Total	78-64	93	14	11	39	
1006 5-0		•					
otal 5-0	Year						
ear GP-GS Sh G A P GV 2999 5-0 1 0 0 0 clasey McCall ear GP-GS Sh G A P GV 2996 19-18 38 9 6 24 2997 12-7 16 1 0 2 cotal 31-25 54 10 6 26 cotal 31-25 54 10 6 26 cotal 31-25 67 17 7 41 cotal 26-26 80 18 6 42 cotal 98-95 283 63 24 150 1 cotal 98-95 283 63 24 150 1 cotal 25-1 20 2 0 4 cotal 25-1 20 2 0 4 cotal 25-1 20 2 0 4 cotal 33-13 17 2 4 8 cotal 98-GS Sh G A P GV cotal 35-13 17 2 4 8 cotal 98-GS Sh G A P GV cotal 36-26 Sh G A P GV cotal 37-36 Sh G A P GV cotal 38-95 283 63 24 150 1 cotal 38-95 283 63 24 150 1 cotal 38-95 38	Z006 Total						
ear GP-GS Sh G A P GV 2999 5-0 1 0 0 0 clasey McCall ear GP-GS Sh G A P GV 2996 19-18 38 9 6 24 2997 12-7 16 1 0 2 cotal 31-25 54 10 6 26 cotal 31-25 54 10 6 26 cotal 31-25 67 17 7 41 cotal 26-26 80 18 6 42 cotal 98-95 283 63 24 150 1 cotal 98-95 283 63 24 150 1 cotal 25-1 20 2 0 4 cotal 25-1 20 2 0 4 cotal 25-1 20 2 0 4 cotal 33-13 17 2 4 8 cotal 98-GS Sh G A P GV cotal 35-13 17 2 4 8 cotal 98-GS Sh G A P GV cotal 36-2 5 1 2 4 cotal 37-3 17 2 4 8 cotal 33-13 17 2 4 8 cotal 36-13 17 2 12 cotal 18-11 14 5 2 12							
Second S	Trish I Year		Sh	G	Α	р	GV
Casey McCall Casey McCall Casey McCall Casey McCall Casey McCall Casey McCarty C	1999						
ear GP-GS Sh G A P GV 996 19-18 38 9 6 24 19-17 16 1 0 2 10tal 31-25 54 10 6 26 iiffany McCarty ear GP-GS Sh G A P GV 008 23-20 73 11 6 28 009 25-25 67 17 7 41 011 26-26 80 18 6 42 012 24-24 63 17 5 39 10tal 98-95 283 63 24 150 1	Total	5-0	1	0	0	0	
996 19-18 38 9 6 24 997 12-7 16 1 0 2 otal 31-25 54 10 6 26 iffany McCarty ear GP-GS Sh G A P GV 008 23-20 73 11 6 28 009 25-25 67 17 7 41 011 26-26 80 18 6 42 012 24-24 63 17 5 39 otal 98-95 283 63 24 150 1	Kasey	McCall					
997 12-7 16 1 0 2 otal 31-25 54 10 6 26 iiffany McCarty ear GP-GS Sh G A P GV 009 25-25 67 17 7 41 011 26-26 80 18 6 42 012 24-24 63 17 5 39 otal 98-95 283 63 24 150 1 nna McClung ear GP-GS Sh G A P GV 013 25-1 20 2 0 4 achel McDowell ear GP-GS Sh G A P GV 003 26-2 5 1 2 4 004 16-10 10 1 2 4 005 11-1 2 0 0 0 otal 53-13 17 2 4 8 ielly McGrath ear GP-GS Sh G A P GV 005 18-11 14 5 2 12 iiki Mercier ear GP-GS Sh G A P GV	Year	GP-GS	Sh	G	A	P	GV
otal 31-25 54 10 6 26 iffany McCarty ear GP-GS Sh G A P GV 2008 23-20 73 11 6 28 2009 25-25 67 17 7 41 2011 26-26 80 18 6 42 2012 24-24 63 17 5 39 201al 98-95 283 63 24 150 1 nna McClung ear GP-GS Sh G A P GV 2013 25-1 20 2 0 4 achel McDowell ear GP-GS Sh G A P GV 2003 26-2 5 1 2 4 2004 16-10 10 1 2 4 2005 11-1 2 0 0 0 2014 25-1 2 0 0 0 2015 11-1 2 0 0 0 2016 53-13 17 2 4 8 ielly McGrath ear GP-GS Sh G A P GV 2016 53-13 17 2 4 8 ielly McGrath ear GP-GS Sh G A P GV 2017 53-13 17 2 4 8 ielly McGrath ear GP-GS Sh G A P GV 2018 53-13 17 2 4 8 ielly McGrath ear GP-GS Sh G A P GV 2019 5 18-11 14 5 2 12 iiki Mercier ear GP-GS Sh G A P GV 2019 5 18-11 14 5 2 12	1996	19-18	38	9	6	24	
iffany McCarty ear GP-GS Sh G A P GV 0008 23-20 73 11 6 28 0009 25-25 67 17 7 41 011 26-26 80 18 6 42 012 24-24 63 17 5 39 0tal 98-95 283 63 24 150 1 nna McClung ear GP-GS Sh G A P GV 013 25-1 20 2 0 4 0tal 25-1 20 2 0 4 achel McDowell ear GP-GS Sh G A P GV 003 26-2 5 1 2 4 004 16-10 10 1 2 4 005 11-1 2 0 0 0 0tal 53-13 17 2 4 8 celly McGrath ear GP-GS Sh G A P GV 013 25-1 2 0 0 0 014 16-10 10 1 2 1 2 4 015 11-1 2 0 0 0 0 05 11-1 2 0 0 0 0 05 11-1 2 1 2 4 06 11-1 2 1 2 1 07 10-1 1 2 1 2 08 11-1 1 1 1 1 1 1 1 1 1 1 1 1 1 1 1 1 1	1997	12-7	16	1	0	2	
ear GP-GS Sh G A P GV 008 23-20 73 11 6 28 009 25-25 67 17 7 41 011 26-26 80 18 6 42 012 24-24 63 17 5 39 01al 98-95 283 63 24 150 1 nna McClung ear GP-GS Sh G A P GV 01al 25-1 20 2 0 4 achel McDowell ear GP-GS Sh G A P GV 003 26-2 5 1 2 4 004 16-10 10 1 2 4 005 11-1 2 0 0 0 01al 53-13 17 2 4 8 celly McGrath ear GP-GS Sh G A P GV 01bl 18-11 14 5 2 12 01cl 18-11 14 5 2 12 0cl 1kiki Mercier ear GP-GS Sh G A P GV	Total	31-25	54	10	6	26	
008 23-20 73 11 6 28 009 25-25 67 17 7 41 011 26-26 80 18 6 42 012 24-24 63 17 5 39 otal 98-95 283 63 24 150 1 Inna McClung ear GP-GS Sh G A P GV 013 25-1 20 2 0 4 achel McDowell ear GP-GS Sh G A P GV 303 26-2 5 1 2 4 304 16-10 10 1 2 4 305 11-1 2 0 0 0 304 15-3-13 17 2 4 8 305 18-11 14 5 2 12 4 40 18-11 14 5 2 12 4 5 <td>Tiffan</td> <td>McCarty</td> <td></td> <td></td> <td></td> <td></td> <td></td>	Tiffan	McCarty					
009 25-25 67 17 7 41 011 26-26 80 18 6 42 012 24-24 63 17 5 39 otal 98-95 283 63 24 150 1 nna McClung ear GP-GS Sh G A P GV 013 25-1 20 2 0 4 achel McDowell ear GP-GS Sh G A P GV 003 26-2 5 1 2 4 004 16-10 10 1 2 4 005 11-1 2 0 0 0 otal 53-13 17 2 4 8 delly McGrath ear GP-GS Sh G A P GV otal 18-11 14 5 2 12 diki Mercier ear GP-GS Sh G <td>Year</td> <td></td> <td>Sh</td> <td>G</td> <td>A</td> <td>P</td> <td>GV</td>	Year		Sh	G	A	P	GV
11	2008						
012 24-24 63 17 5 39 otal 98-95 283 63 24 150 1 nna McClung acr GP-GS Sh G A P GV 013 25-1 20 2 0 4 otal 25-1 20 2 0 4 achel McDowell ear GP-GS Sh G A P GV 003 26-2 5 1 2 4 004 16-10 10 1 2 4 005 11-1 2 0 0 0 otal 53-13 17 2 4 8 celly McGrath ear GP-GS Sh G A P GV otal 18-11 14 5 2 12 diki Mercier ear GP-GS Sh G A P GV	2009						
otal 98-95 283 63 24 150 1 nna McClung ear GP-GS Sh G A P GV 013 25-1 20 2 0 4 otal 25-1 20 2 0 4 achel McDowell ear GP-GS Sh G A P GV 003 26-2 5 1 2 4 004 16-10 10 1 2 4 005 11-1 2 0 0 0 otal 53-13 17 2 4 8 felly McGrath ear GP-GS Sh G A P GV 095 18-11 14 5 2 12 fiki Mercier ear GP-GS Sh G A P GV	2011						
Color Colo	2012 Total	24-24	63	62	24	39	-
ear GP-GS Sh G A P GV 013 25-1 20 2 0 4 achel McDowell ear GP-GS Sh G A P GV 003 26-2 5 1 2 4 004 16-10 10 1 2 4 005 11-1 2 0 0 0 0tal 53-13 17 2 4 8 felly McGrath ear GP-GS Sh G A P GV 014 18-11 14 5 2 12 fiki Mercier ear GP-GS Sh G A P GV	TOTAL	70-73	203	03	24	130	1
013 25-1 20 2 0 4 otal 25-1 20 2 0 4 achel McDowell ear GP-GS Sh G A P GV 003 26-2 5 1 2 4 004 16-10 10 1 2 4 005 11-1 2 0 0 0 otal 53-13 17 2 4 8 celly McGrath ear GP-GS Sh G A P GV 095 18-11 14 5 2 12 otal 18-11 14 5 2 12 diki Mercier ear GP-GS Sh G A P GV		_	CI.			P	0.
otal 25-1 20 2 0 4 achel McDowell ear GP-GS Sh G A P GV 004 16-10 10 1 2 4 005 11-1 2 0 0 0 0tal 53-13 17 2 4 8 celly McGrath ear GP-GS Sh G A P GV 095 18-11 14 5 2 12 diki Mercier ear GP-GS Sh G A P GV	Year 2013	GP-G8 25-1	3h 20	2			
ear GP-GS Sh G A P GV 003 26-2 5 1 2 4 004 16-10 10 1 2 4 005 11-1 2 0 0 0 0tal 53-13 17 2 4 8 felly McGrath ear GP-GS Sh G A P GV 0tal 18-11 14 5 2 12 0tal 18-11 14 5 2 12 0tal 18-11 14 5 2 12							
ear GP-GS Sh G A P GV 003 26-2 5 1 2 4 004 16-10 10 1 2 4 005 11-1 2 0 0 0 0tal 53-13 17 2 4 8 felly McGrath ear GP-GS Sh G A P GV 0tal 18-11 14 5 2 12 0tal 18-11 14 5 2 12 0tal 18-11 14 5 2 12	Dachel	McDowel	1				
003 26-2 5 1 2 4 004 16-10 10 1 2 4 005 11-1 2 0 0 0 0tal 53-13 17 2 4 8 felly McGrath ear GP-GS Sh G A P GV 095 18-11 14 5 2 12 0tal 18-11 14 5 2 12 fiki Mercier ear GP-GS Sh G A P GV	Year			G	Α	P	GV
004 16-10 10 1 2 4 005 11-1 2 0 0 0 otal 53-13 17 2 4 8 telly McGrath ear GP-GS Sh G A P GV 995 18-11 14 5 2 12 otal 18-11 14 5 2 12 fiki Mercier ear GP-GS Sh G A P GV	2003						
2005 11-1 2 0 0 2 0 0 0 3-13 17 2 4 8 4 8 6 10 10 10 10 10 10 10 10 6 10	2004						
otal 53-13 17 2 4 8 felly McGrath fear GP-GS Sh G A P GV 6995 18-11 14 5 2 12 fiki Mercier fear GP-GS Sh G A P GV							
ear GP-GS Sh G A P GV 995 18-11 14 5 2 12 otal 18-11 14 5 2 12 fiki Mercier ear GP-GS Sh G A P GV	Total						
ear GP-GS Sh G A P GV 995 18-11 14 5 2 12 otal 18-11 14 5 2 12 fiki Mercier ear GP-GS Sh G A P GV	Kellv N	AcGrath					
995 18-11 14 5 2 12 otal 18-11 14 5 2 12 (iki Mercier ear GP-GS Sh G A P GV	Year	GP-GS					
otal 18-11 14 5 2 12 fiki Mercier ear GP-GS Sh G A P GV							
ear GP-GS Sh G A P GV							
ear GP-GS Sh G A P GV	Niki M	lercier					
010 5-1 2 0 0 0	Year	GP-GS					
	2010	5-1	2	0	0	0	



ALL-TIME CAREER PLAYER STATS

Year	ı Murakan	11				
Icai	GP-GS	Sh	G	A	P	GW
2011	20-0	7	0	2	2	0
2012	23-3	13	1	0	2	1
2013	23-4	6	0	0	0	0
2014	25-8	5	0	3	3	0
Total	91-15	31	1	5	7	1
April N	Murphy					
Year	GP-GS	Sh	G	A	P	GW
1997	20-13	26	3	6	6	0
1998	21-4	28	4	2	10	1
1999	20-19	28	6	7	19	1
2000	24-6	20	2	2	6	2
Total	85-42	102	14	11	41	3
Paige I						
Year	GP-GS	Sh	G	A	P	GW
2005	3-0	2	0	0	0	0
Total	3-0	2	0	0	0	0
Molly 1	•					
Year	GP-GS	Sh	G	A	P	GW
1995	17-15	0	0	0	0	0
1996	18-7	1	0	0	0	0
1997	11-0	0	0	0	0	0
1998	1-1	0	0	0	0	0
Total	47-23	1	0	0	0	0
	Odebrecht					
Year	GP-GS	Sh	G	A	P	GW
2005	24-24	50	9	8	26	5
Total	24-24	50	9	8	26	5
Alexan	dra Osori					
Year	GP-GS	Sh	G	A	P	GW
1995	19-19	31	6	3	15	1
1996	20-20	31	3	3	9	1
1997	17-12	23	3	6	12	1
1998 Total	21-20	23	4	4	12	1
		100		10		
101111	77-71	108	16	16	48	4
Christ	y Peacock					
Christy Year	y Peacock GP-GS	Sh	G	A	P	GW
Christy Year 1999	y Peacock GP-GS 7-0	Sh 0	G 0	A 0	P 0	GW 0
Christy Year 1999 2000	y Peacock GP-GS 7-0 11-1	Sh 0 0	G 0 0	A 0 0	P 0 0	GW 0 0
Christy Year 1999	y Peacock GP-GS 7-0	Sh 0	G 0	A 0	P 0	GW 0
Christy Year 1999 2000 2001 Total	y Peacock GP-GS 7-0 11-1 18-1 36-2	Sh 0 0 0	G 0 0	A 0 0 0	P 0 0 0 0	GW 0 0 0
Christy Year 1999 2000 2001 Total	y Peacock GP-GS 7-0 11-1 18-1 36-2	Sh 0 0 0 0	G 0 0 0	A 0 0 0 0 0	P 0 0 0 0	GW 0 0 0 0
Christy Year 1999 2000 2001 Total Holly I	y Peacock GP-GS 7-0 11-1 18-1 36-2 Peltzer GP-GS	Sh 0 0 0 0 Sh	G 0 0 0 0	A 0 0 0 0 0 A	P 0 0 0 0 0 P	GW 0 0 0 0 GW
Christy Year 1999 2000 2001 Total Holly I Year 2004	y Peacock GP-GS 7-0 11-1 18-1 36-2 Peltzer GP-GS 13-0	Sh 0 0 0 0 Sh 7	G 0 0 0 0	A 0 0 0 0 0 A 1	P 0 0 0 0 0 P 1	GW 0 0 0 0 GW 0
Christy Year 1999 2000 2001 Total Holly I Year 2004 2005	y Peacock GP-GS 7-0 11-1 18-1 36-2 Peltzer GP-GS 13-0 23-6	Sh 0 0 0 0 Sh 7 26	G 0 0 0 0 G 0 7	A 0 0 0 0 A 1 1	P 0 0 0 0 P 1 15	GW 0 0 0 0 0 0 0 0 0 0 0 0 0 0 0 0 0 0 0
Christy Year 1999 2000 2001 Total Holly I Year 2004 2005 2006	y Peacock GP-GS 7-0 11-1 18-1 36-2 Peltzer GP-GS 13-0 23-6 19-4	Sh 0 0 0 0 Sh 7 26 8	G 0 0 0 0 G 7 0	A 0 0 0 0 A 1 1 1 1	P 0 0 0 P 1 15 1	GW 0 0 0 0 0 0 0 0 0 0 0 0 0 0 0 0 0 0 0
Christy Year 1999 2000 2001 Total Holly I Year 2004 2005	y Peacock GP-GS 7-0 11-1 18-1 36-2 Peltzer GP-GS 13-0 23-6	Sh 0 0 0 0 Sh 7 26	G 0 0 0 0 G 0 7	A 0 0 0 0 A 1 1	P 0 0 0 0 P 1 15	GW 0 0 0 0 0 0 0 0 0 0 0 0 0 0 0 0 0 0 0
Christy Year 1999 2000 2001 Total Holly I Year 2004 2005 2006 2007	y Peacock GP-GS 7-0 11-1 18-1 36-2 Peltzer GP-GS 13-0 23-6 19-4 27-23 82-33	Sh 0 0 0 0 Sh 7 26 8 17	G 0 0 0 0 G 0 7 0 3	A 0 0 0 0 A 1 1 1 1 1 1	P 0 0 0 0 P 1 15 1 7	GW 0 0 0 0 0 0 0 0 0 0 0 0 0 0 0 0 0 0 0
Christy Year 1999 2000 2001 Total Holly I Year 2004 2005 2006 2007 Total	y Peacock GP-GS 7-0 11-1 18-1 36-2 Peltzer GP-GS 13-0 23-6 19-4 27-23 82-33	Sh 0 0 0 0 Sh 7 26 8 17 60	G 0 0 0 0 G 0 7 0 3	A 0 0 0 0 0 A 1 1 1 1 1 4	P 0 0 0 0 P 1 15 1 7 24	GW 0 0 0 0 0 0 0 0 0 0 0 0 0 0 0 0 0 0 0
Christy Year 1999 2000 2001 Total Holly I Year 2004 2005 2006 2007 Total Kelley Year	y Peacock GP-GS 7-0 11-1 18-1 36-2 Peltzer GP-GS 13-0 23-6 19-4 27-23 82-33 Poole GP-GS	Sh 0 0 0 0 Sh 7 26 8 17 60 Sh	G 0 0 0 0 0 0 0 0 0 0 0 0 0 0 0 0 0 0 0	A 0 0 0 0 0 A 1 1 1 1 4 A	P 0 0 0 0 P 1 15 1 7 24	GW 0 0 0 0 0 0 0 0 0 0 0 0 0 0 0 0 0 0 0
Christy Year 1999 2000 2001 Total Holly I Year 2004 2005 2006 2007 Total Kelley	y Peacock GP-GS 7-0 11-1 18-1 36-2 Peltzer GP-GS 13-0 23-6 19-4 27-23 82-33	Sh 0 0 0 0 Sh 7 26 8 17 60	G 0 0 0 0 0 0 0 0 0 0 0 0 0 0 0 0 0 0 0	A 0 0 0 0 0 A 1 1 1 1 1 4	P 0 0 0 0 P 1 15 1 7 24	GW 0 0 0 0 0 0 0 0 0 0 0 0 0 0 0 0 0 0 0
Christy Year 1999 2000 2001 Total Holly I Year 2004 2005 2007 Total Kelley Year 1996 Total	y Peacock GP-GS 7-0 11-1 18-1 36-2 Peltzer GP-GS 13-0 23-6 19-4 27-23 82-33 Poole GP-GS 20-20	Sh 0 0 0 0 Sh 7 26 8 17 60 Sh 56	G 0 0 0 0 0 G 0 3 10 G 14	A 0 0 0 0 0 A 1 1 1 1 4 A 1	P 0 0 0 0 P 1 15 1 7 24 P 29	GW 0 0 0 0 0 0 0 0 0 0 0 0 0 0 0 0 0 0 0
Christy Year 1999 2000 Total Holly I Year 2004 2005 2007 Total Kelley Year 1996 Total Jessica Year	y Peacock GP-GS 7-0 11-1 18-1 36-2 Peltzer GP-GS 13-0 23-6 19-4 27-23 82-33 Poole GP-GS 20-20 20-20 Poppel GP-GS	Sh 0 0 0 0 Sh 7 60 Sh 56 56 Sh	G 0 0 0 0 G 0 7 0 3 10 G 14 14 G G	A 0 0 0 0 0 A 1 1 1 4 A 1 1 A A	P 0 0 0 0 P 1 15 1 7 24 P 29 29 P	GW 0 0 0 0 0 0 0 0 0 0 0 0 0 0 0 0 0 0 0
Christy Year 1999 2000 2001 Total Holly I Year 2004 2005 2006 2007 Total Kelley Year 1996 Total Jessica Year	y Peacock GP-GS 7-0 11-1 18-1 36-2 Peltzer GP-GS 13-0 23-6 19-4 27-23 82-33 Poole GP-GS 20-20 20-20 Poppel GP-GS 2-0	Sh 0 0 0 0 0 Sh 7 60 Sh 56 56 Sh 0	G 0 0 0 0 0 0 0 0 0 0 0 0 0 0 0 0 0 0 0	A 0 0 0 0 0 A 1 1 1 1 4 A 1 1 1 A 0 0	P 0 0 0 0 P 1 15 1 7 24 P 29 29 P 0	GW 0 0 0 0 0 0 0 0 0 0 0 0 0 0 0 0 0 0 0
Christy Year 1999 2000 Total Holly I Year 2004 2005 2007 Total Kelley Year 1996 Total Jessica Year	y Peacock GP-GS 7-0 11-1 18-1 36-2 Peltzer GP-GS 13-0 23-6 19-4 27-23 82-33 Poole GP-GS 20-20 20-20 Poppel GP-GS	Sh 0 0 0 0 Sh 7 60 Sh 56 56 Sh	G 0 0 0 0 G 0 7 0 3 10 G 14 14 G G	A 0 0 0 0 0 A 1 1 1 4 A 1 1 A A	P 0 0 0 0 P 1 15 1 7 24 P 29 29 P	GW 0 0 0 0 0 0 0 0 0 0 0 0 0 0 0 0 0 0 0
Christy Year 1999 2000 2001 Total Holly I Year 2004 2005 2005 2006 2007 Total Kelley Year 1996 Total Jessica Year 1999 Total	y Peacock GP-GS 7-0 11-1 18-1 36-2 Peltzer GP-GS 13-0 23-6 19-4 27-23 82-33 Poole GP-GS 20-20 20-20 Poppel GP-GS 2-0 2-0	Sh 0 0 0 0 Sh 7 26 8 8 17 60 Sh 56 56 Sh 0 0	G 0 0 0 0 0 G 0 3 10 G 14 14 G 0 0 0	A 0 0 0 0 A 1 1 1 1 4 A 0 0 0	P 0 0 0 0 P 1 15 1 7 24 P 29 29 P 0 0	GW 0 0 0 0 0 0 0 0 0 0 0 0 0 0 0 0 0 0 0
Christy Year 1999 2000 2001 Total Holly I Year 2004 2005 2006 2007 Total Kelley Year 1996 Total Jessica Year 1999 Total	y Peacock GP-GS 7-0 11-1 18-1 36-2 Peltzer GP-GS 13-0 23-6 19-4 27-23 82-33 Poole GP-GS 20-20 20-20 Poppel GP-GS 2-0 2-0 2-0	Sh 0 0 0 0 Sh 7 26 8 8 17 60 Sh 56 Sh 0 0 Sh	G 0 0 0 0 0 G 0 14 14 G G 0 G G G G G G G G G G G G G G G G	A 0 0 0 0 A 1 1 1 1 4 A 0 0 0 A	P 0 0 0 0 P 1 15 1 7 24 P 29 29 P 0 0 P	GW 0 0 0 0 0 0 0 0 0 0 0 0 0 0 0 0 0 0 0
Christy Year 1999 2000 2001 Total Holly I Year 2004 2005 2006 2007 Total Kelley Year 1996 Total Jessica Year 1999 Total	y Peacock GP-GS 7-0 11-1 18-1 36-2 Peltzer GP-GS 13-0 23-6 19-4 27-23 82-33 Poole GP-GS 20-20 20-20 Poppel GP-GS 2-0 2-0 2-0	Sh 0 0 0 0 Sh 77 60 Sh 0 0 Sh 45	G 0 0 0 0 0 0 0 3 10 G 14 14 G 0 0 G 4	A 0 0 0 0 0 A 1 1 1 1 4 A 0 0 0 A 1 1	P 0 0 0 0 P 1 15 1 7 24 P 29 29 P 0 0 P 9	GW 0 0 0 0 0 0 0 0 0 0 0 0 0 0 0 0 0 0 0
Christy Year 1999 2000 2001 Total Holly I Year 2004 2005 2006 2007 Total Kelley Year 1996 Total Jessica Year 1999 Total	y Peacock GP-GS 7-0 11-1 18-1 36-2 Peltzer GP-GS 13-0 23-6 19-4 27-23 82-33 Poole GP-GS 20-20 20-20 Poppel GP-GS 2-0 2-0	Sh 0 0 0 0 Sh 7 60 Sh 56 56 Sh 0 0 Sh 45 31	G 0 0 0 0 0 0 0 0 0 0 0 0 0 0 0 0 0 0 0	A 0 0 0 0 0 A 1 1 1 1 A 0 0 0 A 1 1 6	P 0 0 0 0 P 1 1 15 1 7 24 P 29 29 P 0 0 0 P 9 10	GW 0 0 0 0 0 0 0 0 0 0 0 0 0 0 0 0 0 0 0
Christy Year 1999 2000 2001 Total Holly I Year 2004 2005 2006 2007 Total Kelley Year 1996 Total Jessica Year 1999 Total	y Peacock GP-GS 7-0 11-1 18-1 36-2 Peltzer GP-GS 13-0 23-6 19-4 27-23 82-33 Poole GP-GS 20-20 20-20 Poppel GP-GS 2-0 2-0 2-0	Sh 0 0 0 0 Sh 77 60 Sh 0 0 Sh 45	G 0 0 0 0 0 0 0 3 10 G 14 14 G 0 0 G 4	A 0 0 0 0 0 A 1 1 1 1 4 A 0 0 0 A 1 1	P 0 0 0 0 P 1 15 1 7 24 P 29 29 P 0 0 P 9	GW 0 0 0 0 0 0 0 0 0 0 0 0 0 0 0 0 0 0 0

Jessica	Price					
Year	GP-GS	Sh	G	A	P	GW
2008	22-6	32	3	6	12	1
2009	25-24	59	16	10	42	8
2011	24-12	22	4	9	17	2
2012 Total	24-24 95-66	21 134	2 25	10 35	14 85	0 11
iotai	93-00	134	23	33	03	11
Natalie	e Punal					
Year	GP-GS	Sh	G	A	P	GW
2011	7-0	1	0	0	0	0
Total	7-0	1	0	0	0	0
Toby R		CI.	0		ъ.	CIVI
Year 2003	GP-GS 22-2	Sh 5	G 0	A 0	P 0	GW 0
2003	20-9	10	1	2	4	0
2005	16-3	7	1	1	3	0
2006	26-13	4	0	3	3	0
Total	64-27	26	2	6	10	0
Jez Rat						
Year	GP-GS	Sh	G	A	P	GW
2001	24-7	26	5	6	16	1
2002 2003	23-17 26-26	32 37	6 5	5 7	17 17	1 1
2003	20-20	28	6	2	14	5
Total	73-60	123	22	20	64	8
Armar	ni Rice					
Year	GP-GS	Sh	G	A	P	GW
2004	16-1	5	0	0	0	0
Total	16-1	5	0	0	0	0
Lindse	w Dico					
Year	GP-GS	Sh	G	A	P	GW
2010		3	1	0	2	0
Total	7-2	3	1	0	2	0
Katie I	•					
Year	GP-GS	Sh	G	A	P	GW
2011		2	0	4	4	0
Total	25-2	2	0	4	4	0
Teresa	Rivera					
Year	GP-GS	Sh	G	A	P	GW
2002	21-12	1	0	1	1	0
2003	24-16	6	0	3	3	0
2004	20-17	2	1	1	3	0
2005	25-25	4	0	6	6	0
Total	90-70	13	1	11	13	0
Kelly E	Robinson					
Year	GP-GS	Sh	G	A	P	GW
1999	9-0	2	1	1	3	1
Total	9-0	2	1	1	3	1
	Rosseau					
Year	GP-GS	Sh	G	A	P	GW
2003	14-0	3	0	0	0	0
2004	15-6 13-3	10 1	1	0 2	2 7	0
2005 Total	32-9	14	1	2	9	<u>0</u>
-0441	/		-	-		Ü
Kelly F	Rowland					
Year	GP-GS	Sh	G	A	P	$\mathbf{G}\mathbf{W}$
2003	26-26	31	6	4	16	2
2004	20-20	39	3	7	13	1
2005	24-24	15	3	4	10	1
2006 Total	25-25 95-95	69 154	5 17	19	14 53	<u>4</u> 8
10141	15 15	134	1/	.,	55	U

		طا		7		<u> </u>
Meliss	sa Samokish	yn				
Year	GP-GS	Sh	G	A	P	GW
2004 2005	17-17 23-9	4	0	3	3	0
2005	6-0	0	0	0	0	0
Total	46-24	10	0	5	5	0
	Scarpa	01				OT IT
Year 2013	GP-GS 11-0	Sh 1	G 0	A 0	P 0	GW 0
2013		2	1	2	4	
Total	22-0	3	1	2	4	0
Katrii Year	Schmidt GP-GS	CI.	G	Α	P	CW
2005	GP-GS 24-24	Sh 11	1	A 3	5 5	GW 0
2006	26-26	34	5	3	13	1
2007	27-27	36	1	10	12	1
2008	23-23	19	2	2	6	0
Total	100-100	100	9	18	36	2
Iulia S	Schnugg					
Year	GP-GS	Sh	G	A	P	GW
2003	26-25	53	6	10	22	2
2004	20-19	53		3	17	3
Total	46-44	106	13	13	39	5
Cindy	Schofield					
Year	GP-GS	Sh	G	A	P	GW
1999	18-1	19	3	1	7	1
2000	24-19	44	5	7	17	0
2001 2002	24-18 23-23	69 75	17 15	8	42 36	6 <u>4</u>
Total	79-61	207	40	22	102	11
	Schuler					
Year 1995	GP-GS 19-9	Sh 8	G 1	A 2	P 4	GW 0
Total		8	1	2	4	0
	e Sedgwick					
Year 1996	GP-GS	Sh 26	G	A 3	P	GW 1
1996	20-20 15-12	11	0	1	9	0
Total	35-22	37	3	4	10	1
	Seuren	01				OT IT
Year 2006	GP-GS 4-0	Sh 2	G 0	A 0	P 0	GW 0
Total		2	0	0	0	<u>0</u>
	Sharpe					
Year	GP-GS	Sh	G	A	P	
1995 Total	14-5 14-5	2 2	0 0	<u>0</u>	<u>0</u>	<u>0</u>
101111	110	-	Ü		·	Ü
Sally S	Shelgren					
Year	GP-GS	Sh	G	A	P	
1997 1998	16-4 17-14	10 15	0	0 5	0 11	0
Total	23-18	25	3	5	11	0
			-	-		-
Ceci S						
Year	GP-GS	Sh	G	A	P	GW
2005 Total	8-0 8-0	<u>7</u>	1 1	1 1	3	0 0
iotai	0.0	,	1	1	3	U
Casey	Short					
Year	GP-GS	Sh	G	A	P	GW
2008 2009	23-18	39 14	2	6 5	10 5	0
2009	13-7 22-22	38	5	3	13	1
2010	23-23	16	0	4	4	0

	Sims				_	,
Year	GP-GS	Sh	G	A	P	GV
1998 Total	8-0 8-0	3	0 0	0 0	0 0	
Cara Ci	izemore					
Year	GP-GS	Sh	G	A	P	GV
2004	10-0	0	0	1	0	
2005	2-0	0	0	0	0	
2006	2-0	0	0	0	0	
Total	14-0	0	0	1	0	
	on Smith	CI			n	O.
Year 1995	GP-GS 19-18	Sh 0	G 0	A 0	P 0	GV
Total	19-18	0	0	0	0	
Annie	Stalzer					
Year	GP-GS	Sh	G	Α	P	GV
2006	11-0	5	1	0	2	
2007	18-0	19	2	4	8	
2008 Total	6-0 35-0	5 29	3	<u>1</u> 5	11	
iotai	33-0	29	3	3	11	
Ella St		CI-	C		D	C
Year 2008	GP-GS 21-21	Sh 3	G 0	A 0	P 0	GV
2008	16-14	9	3	1	7	
2010	20-18	6	1	1	3	
2011	20-15	13	0	1	1	
Total	77-68	31	4	3	11	
Shann	on Stoutam	nire				
Year	GP-GS	Sh	G	A	P	GV
1995 Total	5-0 5-0	0 0	0 0	<u>0</u>	0 0	
Total	3 0	Ü	Ů	Ů	Ů	
	tradtman	CI.	C		P	GV
Year 1995	GP-GS 16-5	Sh 11	G 1	A 2	4	
Total	16-5	11	1	2	4	
Erika S	Sutton					
Year	GP-GS	Sh	G	Α	P	GV
2007	27-23	32	5	3	13	
2008	19-19	17	0	1	1	
Total	46-42	49	5	4	14	
	Sweatman	6.			_	
Year 2013	GP-GS 6-0	Sh 1	G 0	A 0	P 0	GV
Total	6-0	1	0	0	0	
Colette	e Swensen					
Year	GP-GS	Sh	G	A	P	GV
2003	6-0	2	0	1	1	
2004	3-1	0	0	0	0	
2005	17-0	7	1	1	3	
2006 Total	10-2 36-3	8 17	0 1	3	1 5	
			-	_	_	
	Switzer	ÇL	C	A	ъ	C
Year 2007	GP-GS 24-4	Sh 11	G 2	A. 1	P 5	GI
2007	23-4	25	5	9	19	
2009	25-6	26	2	9	13	
Total	72-14	62	9	19	37	
Autum	ın Swofford	l				
	GP-GS	Sh	G	Α	P	GV
Year						
1996	10-1	0	0	0	0	
1996 Total					0 0	



Katia T	Tallev					
Year	GP-GS	Sh	G	Α	P	GW
1999	18-4	3	1	2	4	0
2000	8-0	1	0	0	0	0
2001	24-0	2	0	0	0	0
2002	23-1	6	1	0	2	0
Total	73-5	12	2	2	6	0
Sanna	Talonen					
Year	GP-GS	Sh	G	A	P	GW
2007	25-25	68	18	6	42	6
2008	21-18	50	16	4	36	6
Total	46-43	118	34	10	78	12
Amber	Tollefson					
Year	GP-GS	Sh	G	A	P	GW
2000	22-19	20	3	2	8	1
2001	24-24	24	6	6	18	3
2002	23-21	28	0	6	6	0
2003	26-26	29	4	11	19	2
Total	95-90	101	13	25	51	6
-	Torres	-01				OT17
Year	GP-GS	Sh	G	A	P	GW
1996	20-20	2	0	0	0	0
1997 Total	20-16	1	0_	1	1	0
Iotai	40-36	3	0	1	1	0
India T	Cuatton					
Year	GP-GS	Sh	G	A	P	GW
2003	26-25	40	2	6	10	0
2003	20-23	29	1	0	2	1
2005	25-25	59	13	9	35	4
2006	26-26	66	8	3	19	3
Total	97-95	194	24	18	66	8
Total	<i>)</i> , <i>)</i> ,	171		10	00	Ü
Onnie	Trusty					
	Trusty GP-GS	Sh	G	A	P	GW
Year	GP-GS	Sh 8	G	A		
		Sh 8			P 3	GW 1 1
Year 2006	GP-GS 14-7	8	1	1	3	1
Year 2006 Total	GP-GS 14-7	8	1	1	3	1
Year 2006 Total	GP-GS 14-7 14-7	8	1	1	3	1
Year 2006 Total Kirster	GP-GS 14-7 14-7 1 van de Ve	8 8	1	1	3	1 1
Year 2006 Total Kirster Year	GP-GS 14-7 14-7 14-7 1 van de Ve	8 8 en Sh	1 1 G	1 1 A	3 3 P	1 1 GW
Year 2006 Total Kirster Year 2005	GP-GS 14-7 14-7 1 van de Ve GP-GS 18-17	8 8 en Sh 29	1 1 G 5	1 1 A 3	3 P 13	1 1 GW
Year 2006 Total Kirster Year 2005 2006	GP-GS 14-7 14-7 1 van de Ve GP-GS 18-17 24-19	8 8 8 Sh 29 32	1 1 G 5	1 1 A 3 3	3 P 13 5	1 1 GW 1 0
Year 2006 Total Kirster Year 2005 2006 2007	GP-GS 14-7 14-7 1 van de Ve GP-GS 18-17 24-19 26-26	8 8 8 Sh 29 32 49	1 1 G 5 1	1 1 A 3 3 4	3 3 P 13 5 18	1 1 GW 1 0
Year 2006 Total Kirster Year 2005 2006 2007 Total Erin Vo	GP-GS 14-7 14-7 1van de Ve GP-GS 18-17 24-19 26-26 68-62	8 8 Sh 29 32 49	1 1 G 5 1 7	1 1 A 3 3 4 10	3 3 P 13 5 18 36	1 1 GW 1 0 0
Year 2006 Total Kirster Year 2005 2006 2007 Total Erin Vo	GP-GS 14-7 14-7 1 van de Ve GP-GS 18-17 24-19 26-26 68-62 ester GP-GS	8 8 8 Sh 29 32 49 120	1 1 G 5 1 7 13	1 1 A 3 3 4 10	3 3 P 13 5 18 36	1 1 GW 1 0 0 1
Year 2006 Total Kirster Year 2005 2006 2007 Total Erin Vo Year 1995	GP-GS 14-7 14-7 1 van de Ve GP-GS 18-17 24-19 26-26 68-62 ester GP-GS 19-5	8 8 8 Sh 29 32 49 120	1 1 G 5 1 7 13	1 1 A 3 3 4 10	3 3 P 13 5 18 36	1 1 GW 1 0 0 1
Year 2006 Total Kirster Year 2005 2006 2007 Total Erin Vo	GP-GS 14-7 14-7 1 van de Ve GP-GS 18-17 24-19 26-26 68-62 ester GP-GS	8 8 8 Sh 29 32 49 120	1 1 G 5 1 7 13	1 1 A 3 3 4 10	3 3 P 13 5 18 36	1 1 GW 1 0 0 1
Year 2006 Total Kirster Year 2005 2006 2007 Total Erin Vo Year 1995 Total	GP-GS 14-7 14-7 1 van de Ve GP-GS 18-17 24-19 26-26 68-62 ester GP-GS 19-5 19-5	8 8 8 Sh 29 32 49 120 Sh 0	1 1 G 5 1 7 13	1 1 A 3 3 4 10	3 3 P 13 5 18 36	1 1 GW 1 0 0 1
Year 2006 Total Kirster Year 2005 2006 2007 Total Erin V Year 1995 Total Sarah	GP-GS 14-7 14-7 1 van de Ve GP-GS 18-17 24-19 26-26 68-62 ester GP-GS 19-5 19-5	8 8 8 Sh 29 32 49 120 Sh 0	1 1 G 5 1 7 13 G 0	1 1 A 3 3 4 10	3 P 13 5 18 36	1 GW 1 0 0 1 GW 0
Year 2006 Total Kirster Year 2005 2006 2007 Total Erin V Year 1995 Total Sarah V	GP-GS 14-7 14-7 1 van de Ve GP-GS 18-17 24-19 26-26 68-62 ester GP-GS 19-5 19-5	8 8 8 Sh 29 32 49 120 Sh 0	1 1 G 5 1 7 13 G 0	1 1 A 3 3 4 10	3 P 13 5 18 36 P 0	1 GW 1 0 0 1 GW 0 0
Year 2006 Total Kirster Year 2005 2006 2007 Total Erin V Year 1995 Total Sarah V Year 2005	GP-GS 14-7 14-7 1 van de Ve GP-GS 18-17 24-19 26-26 68-62 ester GP-GS 19-5 19-5 Wagenfuhr GP-GS 25-25	8 8 8 Sh 29 32 49 120 Sh 0 Sh	1 1 G 5 1 7 13 G 0 0	1 1 A 3 3 4 10 A 0	3 3 P 13 5 18 36 P 0	GW 1 GW 0 GW 1
Year 2006 Total Kirster Year 2005 2006 2007 Total Erin V Year 1995 Total Sarah V Year 2005 2006	GP-GS 14-7 14-7 1 van de Ve GP-GS 18-17 24-19 26-26 68-62 ester GP-GS 19-5 19-5 Wagenfuhr GP-GS 25-25 23-23	8 8 8 Sh 29 32 49 120 Sh 0 0	1 1 G 5 1 7 13 G 0 0	1 1 A 3 3 4 10 A 0 0	3 3 P 13 5 18 36 P 0 0 P 2 1	GW 1 0 0 0 GW 1 0 0
Year 2006 Total Kirster Year 2005 2006 2007 Total Erin Vo Year 1995 Total Sarah Year 2005 2006 2007	GP-GS 14-7 14-7 1 van de Ve GP-GS 18-17 24-19 26-26 68-62 ester GP-GS 19-5 19-5 Wagenfuhr GP-GS 25-25 23-23 10-10	8 8 8 8 8 9 120 120 Sh 0 0 0 12 8 8 3	G 5 1 7 13 G 0 0 G 1 0 1	1 1 A 3 3 4 10 A 0 0	3 3 P 13 5 18 36 P 0 0	GW 1 0 0 0 GW 1 0 0 0 0
Year 2006 Total Kirster Year 2005 2006 2007 Total Erin Vo Year 1995 Total Sarah Vear 2005 2006 2007 2008	GP-GS 14-7 14-7 1 van de Ve GP-GS 18-17 24-19 26-26 68-62 ester GP-GS 19-5 19-5 19-5 19-5 19-5 25-25 23-23 10-10 23-23	8 8 8 Sh 29 32 49 120 Sh 0 0	G 5 1 7 13 G 0 0 G 1 0 1 4	1 1 3 3 4 10 0 0 A 0 1 1 3 8	3 3 P 13 5 18 36 P 0 0 P 2 1 5 16	GW 1 GW 0 0 0 1 1 1 1 1 1 1 1 1 1 1 1 1 1 1 1
Year 2006 Total Kirster Year 2005 2006 2007 Total Erin Vo Year 1995 Total Sarah Year 2005 2006 2007	GP-GS 14-7 14-7 1 van de Ve GP-GS 18-17 24-19 26-26 68-62 ester GP-GS 19-5 19-5 Wagenfuhr GP-GS 25-25 23-23 10-10	8 8 8 8 8 9 120 120 Sh 0 0 0 12 8 8 3	G 5 1 7 13 G 0 0 G 1 0 1	1 1 A 3 3 4 10 A 0 0	3 3 P 13 5 18 36 P 0 0 P 2 1 5	GW 1 0 0 0 GW 1 0 0 0 0
Year 2006 Total Kirster Year 2005 2006 2007 Total Erin V. Year 1995 Total Sarah Year 2005 2006 2007 2008 Total	GP-GS 14-7 14-7 1 van de Ve GP-GS 18-17 24-19 26-26 68-62 ester GP-GS 19-5 19-5 19-5 Wagenfuhr GP-GS 25-25 23-23 10-10 23-23 81-81	8 8 8 Sh 29 32 49 120 Sh 0 0	G 5 1 7 13 G 0 0 G 1 0 1 4	1 1 3 3 4 10 0 0 A 0 1 1 3 8	3 3 P 13 5 18 36 P 0 0 P 2 1 5 16	GW 1 GW 0 0 0 1 1 1 1 1 1 1 1 1 1 1 1 1 1 1 1
Year 2006 Total Kirster Year 2005 2006 2007 Total Erin V. Year 1995 Total Sarah V. Year 2005 2006 2007 2008 Total Janna V.	GP-GS 14-7 14-7 1 van de Ve GP-GS 18-17 24-19 26-26 68-62 ester GP-GS 19-5 19-5 Wagenfuhr GP-GS 25-25 23-23 10-10 23-23 81-81	8 8 8 Sh 29 32 49 120 Sh 0 0	1 1 3 5 1 7 13 G 0 0 0	A 3 3 4 10 0 0 A 0 1 3 8 12	3 3 P 13 5 18 36 P 0 0 P 2 1 5 16 24	GW 1 0 0 0 GW 1 0 0 0 1 2
Year 2006 Total Kirster Year 2005 2006 2007 Total Erin V Year 1995 Total Sarah V Year 2005 2006 2007 2008 Total Janna V Year	GP-GS 14-7 14-7 1 van de Ve GP-GS 18-17 24-19 26-26 68-62 ester GP-GS 19-5 19-5 Wagenfuhr GP-GS 25-25 23-23 10-10 23-23 81-81 Walkup GP-GS	8 8 8 Sh 29 32 49 120 Sh 0 0 	1 1 1 6 5 1 7 13 6 0 0 0	1 1 1 A 3 3 4 10 A 0 0 1 1 3 8 12 A	3 3 P 13 5 18 36 P 0 0 P 2 1 5 16 24	GW 1 0 0 0 1 1 0 0 0 0 0 0 0 0 0 0 0 0 0
Year 2006 Total Kirster Year 2005 2006 2007 Total Erin V Year 1995 Total Sarah Year 2005 2006 2007 2008 Total Janna Year 1995 19	GP-GS 14-7 14-7 1 van de Ve GP-GS 18-17 24-19 26-26 68-62 ester GP-GS 19-5 19-5 Wagenfuhr GP-GS 25-25 23-23 10-10 23-23 81-81 Walkup GP-GS 17-15	8 8 8 Sh 29 32 49 120 Sh 0 0	1 1 G 5 5 1 7 13 G 0 0 0 1 4 6 G 3	1 1 1 A 3 3 4 10 0 0 A 0 1 1 3 8 12	3 3 P 13 5 18 36 P 0 0 P 2 1 5 16 24	GW 1 0 0 0 0 0 0 0 0 0 0 0 0 0 0 0 0 0 0
Year 2006 Total Kirster Year 2005 2006 2007 Total Erin V Year 1995 Total Sarah Year 2005 2006 2007 2008 Total Janna Year 1995 1996	GP-GS 14-7 14-7 1 van de Ve GP-GS 18-17 24-19 26-26 68-62 ester GP-GS 19-5 19-5 Wagenfuhr GP-GS 23-23 10-10 23-23 81-81 Walkup GP-GS 17-15 17-17	8 8 8 8	1 1 G 5 1 1 7 13 G 0 0 0 1 4 6 G G 0 3 1 4 6 6 6 6 7 7 7 7 8 7 8 7 8 7 8 7 8 7 8 7	1 1 1 A 3 3 4 10 0 0 1 1 3 8 12	3 3 P 13 5 18 36 P 0 0 P 2 1 5 16 24 P 6 4	GW 1 0 0 0 1 1 2 GW 0 0 0 0 0 0 0 0 0 0 0 0 0 0 0 0 0 0
Year 2006 Total Kirster Year 2005 2006 2007 Total Erin V Year 1995 Total Sarah Year 2005 2006 2007 2008 Total Janna Year 1995 19	GP-GS 14-7 14-7 1 van de Ve GP-GS 18-17 24-19 26-26 68-62 ester GP-GS 19-5 19-5 Wagenfuhr GP-GS 25-25 23-23 10-10 23-23 81-81 Walkup GP-GS 17-15	8 8 8	1 1 G 5 5 1 7 13 G 0 0 0 1 4 6 G 3	1 1 1 A 3 3 4 10 0 0 A 0 1 1 3 8 12	3 3 P 13 5 18 36 P 0 0 P 2 1 5 16 24	GW 1 0 0 0 1 2 CGW 1 1 2 CGW 1 1 2 CGW 1 1 CGW 1 1 CGW 1 1 CGW 1 1 CGW 1 CGW 1 1 CGW 1 C
Year 2006 Total Kirster Year 2005 2006 2007 Total Erin Volume Year 1995 Total Sarah Year 2005 2006 2007 2008 Total Janna Year 1995 1996 1997 1997	GP-GS 14-7 14-7 1 van de Ve GP-GS 18-17 24-19 26-26 68-62 ester GP-GS 19-5 19-5 Wagenfuhr GP-GS 25-25 23-23 10-10 23-23 81-81 Walkup GP-GS 17-15 17-17	8 8 8 8	1 G 5 1 7 13 G 0 0 1 4 6 G 3 2 3	1 1 1 A 3 3 4 10 0 0 0 1 1 3 8 12 0 0 0 6 6	3 3 P 13 5 18 36 P 0 0 P 2 1 5 16 24 P 6 4 11	GW 1 0 0 0 1 1 2 GW 0 0 0 0 0 0 0 0 0 0 0 0 0 0 0 0 0 0
Year 2006 Total Kirster Year 2005 2006 2007 Total Erin V. Year 1995 Total Sarah Year 2005 2006 2007 2008 Total Janna Year 1995 1996 1997 1998 198	GP-GS 14-7 14-7 1 van de Ve GP-GS 18-17 24-19 26-26 68-62 ester GP-GS 19-5 19-5 19-5 23-23 10-10 23-23 81-81 Walkup GP-GS 17-15 17-17 17-12 21-15	8 8 8	1 1 G 5 1 7 13 G 0 0 1 4 6 G 3 2 3 0	1 1 A 3 3 4 10 0 A 0 0 1 1 3 8 12 A 0 0 0 0 0 0 0 0 0 0 0 0 0 0 0 0 0 0	3 3 5 18 36 P 0 0 P 2 1 5 16 24 P 6 4 4 11 0	GW 1 0 0 0 1 1 2 GW 0 0 0 1 1 2 CGW 0 0 0 0 0 0 0 0 0 0 0 0 0 0 0 0 0 0 0
Year 2006 Total Kirster Year 2005 2006 2007 Total Erin V. Year 1995 Total Sarah Year 2005 2006 2007 2008 Total Janna Year 1995 1996 1997 1998 Total	GP-GS 14-7 14-7 1 van de Ve GP-GS 18-17 24-19 26-26 68-62 ester GP-GS 19-5 19-5 19-5 23-23 10-10 23-23 81-81 Walkup GP-GS 17-15 17-17 17-12 21-15	8 8 8	1 1 G 5 1 7 13 G 0 0 1 4 6 G 3 2 3 0	1 1 A 3 3 4 10 0 A 0 0 1 1 3 8 12 A 0 0 0 0 0 0 0 0 0 0 0 0 0 0 0 0 0 0	3 3 5 18 36 P 0 0 P 2 1 5 16 24 P 6 4 4 11 0	GW 1 0 0 0 1 1 2 GW 0 0 0 1 1 2 CGW 0 0 0 0 0 0 0 0 0 0 0 0 0 0 0 0 0 0 0
Year 2006 Total Kirster Year 2005 2006 2007 Total Erin V. Year 1995 Total Sarah Year 2005 2006 2007 2008 Total Janna Year 1995 1996 1997 1998 Total	GP-GS 14-7 14-7 1 van de Ve GP-GS 18-17 24-19 26-26 68-62 ester GP-GS 19-5 19-5 Wagenfuhr GP-GS 25-25 23-23 10-10 23-23 81-81 Walkup GP-GS 17-15 17-12 21-15 72-58	8 8 8	1 1 G 5 1 7 13 G 0 0 1 4 6 G 3 2 3 0	1 1 A 3 3 4 10 0 A 0 0 1 1 3 8 12 A 0 0 0 0 0 0 0 0 0 0 0 0 0 0 0 0 0 0	3 3 5 18 36 P 0 0 P 2 1 5 16 24 P 6 4 4 11 0	GW 1 0 0 0 1 1 2 GW 0 0 0 1 1 2 CGW 0 0 0 0 0 0 0 0 0 0 0 0 0 0 0 0 0 0 0
Year 2006 Total Kirster Year 2005 2006 2007 Total Erin V Year 1995 Total Sarah Year 2005 2006 2007 2008 Total Janna Year 1995 1996 1997 1998 Total Melissa Melissa Melissa Melissa 2006 2007 2008 Total	GP-GS 14-7 14-7 1 van de Ve GP-GS 18-17 24-19 26-26 68-62 ester GP-GS 19-5 19-5 Wagenfuhr GP-GS 25-25 23-23 310-10 23-23 81-81 Walkup GP-GS 17-15 17-17 17-12 21-15 72-58	8 8 8 8 9 120 120 Sh 0 0 0	1 G G 5 1 7 13 G 0 0 0 1 4 4 6 G 3 2 2 3 0 2 2	1 1 A 3 3 4 10 0 0 0 1 3 8 12 A 0 0 0 6 0 0 6 0 0 0 0 0 0 0 0 0 0 0 0	3 3 P 13 5 18 36 P 0 0 P 2 1 5 16 24 P 6 4 4 11 0 8	GW 1 0 0 0 1 2 GW 0 0 0 1 1 2 CGW 1 1 0 0 0 1 1 2 CGW 1 1 0 0 0 1 1 1 0 0 0 1 1 0 0 0 1 1 0 0 0 1 1 0 0 0 1 1 0 0 0 1 1 0 0 0 1 1 0 0 0 1 1 0 0 0 0 1 1 0
Year 2006 Total Kirster Year 2005 2006 2007 Total Erin Volume Year 1995 Total Sarah Volume Year 2005 2006 2007 2008 Total Janna Volume Year 1995 1996 1997 1998 Total Melissa Year Year Year 1995 1996 1997 1998 Total Melissa Year Year Year 1995 1996 1997 1998 Total Melissa Year Ye	GP-GS 14-7 14-7 1 van de Ve GP-GS 18-17 24-19 26-26 68-62 ester GP-GS 19-5 19-5 Wagenfuhr GP-GS 25-25 23-23 10-10 23-23 81-81 Walkup GP-GS 17-15 17-17 17-12 21-15 72-58 a Wheeler GP-GS	8 8 8 8 Sh 29 32 49 120 Sh 12 8 8 3 19 42 Sh 10 7 23 5 23 Sh	1 G G 5 1 7 13 G 0 0 0 1 4 6 6 G 3 2 3 0 0 2 G G	1 1 A 3 3 4 10 0 0 A 0 0 1 3 8 12 A 0 0 6 6 0 0 0 4 4 0 0 0 0 0 0 0 0 0 0 0	3 3 P 13 5 18 36 P 0 0 P 2 1 5 16 24 P 6 4 11 0 8 8	GW 1 0 0 0 1 1 2 GW 0 0 1 1 2 GW 0 0 0 1 1 GW 0 0 0 1 1 1 2 GW 0 0 0 1 1 1 GW 0 0 0 1 1 1 GW 0 0 0 1 1 1 GW

∥⊒		$\exists \Lambda$	\	`]		▋▐
Rachae Year	l Watkin GP-GS		G	A	P	GW
1997	19-19	6	1	1	3	0
1998	21-21	7	1	2	4	1
1999 2000	20-20 23-23	7 32	0 5	0 4	0	0
	83-83	52 52	<u>5</u>	7	14 21	1 2
Mami Year	Yamaguci GP-GS	hi Sh	G	4	P	CM
2005	24-24	46	2	A. 8	12	1 1
2006	26-25	64	6	4	16	2
2007	27-27		24		66	5
Total	79-78	218	32	30	94	8
	r Yocca					
Year	GP-GS	Sh	G	A		GW
1995	16-11 16-7	3 7	0 1	0	0 4	0
	32-18	10	1	2	4	0
Susann	a Zorn					
Year	GP-GS	Sh	G	A	P	GW
2008	5-0	0	0	0	0	0
2009					1	
Total	20-0	0	0	1	1	0
		NG ST	ATS			
	ae Carte	r W-L-T	GAA	Ç _v ,	G A	Sho
		0-0-0				
Total	2-0	0-0-0			0	0.0
Camab (Crawford					
Year		W-L-T	GAA	Sv	GA	Sho
1999	11-10	4-5-1				
2000		14-8-2				
Total	35-34	18-13-3	1.40	204	50	7.0
Kimmy						
Year		W-L-T				
2006 2008	2-0 5-0	0-0-0 0-0-0		1 2	0	0.0
2009	6-0		0.48			
Total	13-0	1-0-0	0.25	7	1	0.0
Libby (Gianeskis	,				
		W-L-T	GAA	Sv	GA	Sho
2006	1-0	0 0 0				0.0
Total	1-0	0-0-0	0.00	1	0	0.0
Jamie (
Year 1996	GP-GS 4-0	W-L-T 0-0-0				Sho 0.5
1997	7-0	0-0-0				
1998	20-20	6-11-3				
1999	13-10	5-5-0				
Total	44-30	11-16-3	2.20	176	69	9.0
Melissa						
Year	GP-GS 15-15	W-L-T				
1995 1996	20-20	4-11-1 12-7-1		155 76		
1997	20-20	8-12-0				
1998		1-0-0				
Total	57-56	25-30-2	2.10	297	120	13.0
Joy Mc						
Year		W-L-T				Sho
2001 2002	2-0 4-0	0-0-0 0-1-0			0 4	0.0
2003	23-22	15-6-1				
		11-5-3				
Lotal	49-41	76-17-4	1.10	157	46	13.0


Total 49-41 26-12-4 1.10 152 46 13.0

2008 23-23 17-3-3 0.68 74 15 Total 30-23 17-3-3 0.70 78 17 Ali Miss Year GP-GS W-L-T GAA SV GA 2001 18-10 8-5-1 1.59 62 22 2004 3-1 1-0-0 0.00 5 0 2005 24-24 19-4-1 0.90 79 22 2006 26-26 18-4-4 0.65 89 17 Total 71-61 46-13-6 0.92 235 61 Minor Pycko Year GP-GS W-L-T GAA Sv GA Zeor GP-GS W-L-T GAA Sv GA 199 -0 0 0 0 0 0 0 0 0 0 0 0 0 0 0 0 0 0 0	2	P	4 L,			
Year GP-GS W-L-T GAA Sv GA 2007 27-27 18-6-3 0.94 84 24 2009 25-25 18-5-1 0.88 58 21 Total 52-52 36-11-4 0.91 142 45 Kate Milstead Year GP-GS W-L-T GAA Sv GA 2008 23-23 17-3-3 0.68 74 15 Total 30-23 17-3-3 0.68 74 15 Ali Mims Year GP-GS W-L-T GAA Sv GA 2004 3-1 1-0-0 0.00 5 2 2 2005 24-24 19-4-1 0.90 79 2 2 2005 24-24 18-4-1 0.65 89 17 Total 71-61 46-13-6 0.92 23 61 Total 7		_				
2007 27-27 18-6-3 0.94 84 24 2009 25-25 18-5-1 0.88 58 21 21 2004 52-52 36-11-4 0.91 142 45 45 45 45 45 45 45	Erin M					
Temper						
Total 52-52 36-11-4 0.91 142 45 Kate Milstead Year GP-GS W-L-T GAA Sv GA 2007 7-0 0.00 0.87 4 2 2008 23-23 17-3-3 0.68 74 15 Total 30-23 17-3-3 0.70 78 17 Ali Milmus See W-L-T GAA Sv GA 2001 18-10 8-5-1 1.59 62 2 2 2004 3-1 1-0-0 0.00 5 0 2						
Name						
Year GP-GS W-L-T GAA Sv GA 2007 7-0 0-0-0 0.87 4 2 2008 23-23 17-3-3 0.68 74 15 Total 30-23 17-3-3 0.68 74 15 Ali Mims Year GP-GS W-L-T GAA Sv GA 2001 18-10 8-5-1 1.59 62 22 2004 3-1 1-0-0 0.00 5 0 2005 24-24 19-4-1 0.90 79 29 2006 26-26 18-4-4 0.65 89 17 Total 3-1 1-0-0 0.00 1 0 Jessex W-L-T GAA Sv GA 2005 9-3 0-3-0 3.42 42 18 Jessex W-L-T GAA Sv GA Jessex <td>Iotai</td> <td>32-32</td> <td>30-11-4</td> <td>0.91</td> <td>142</td> <td>43</td>	Iotai	32-32	30-11-4	0.91	142	43
2007 7-0 0-0-0 0.87	Kate N	filstead				
2008 23-23 17-3-3 0.68 74 15 Total 30-23 17-3-3 0.70 78 17 Ali Miss Year GP-GS W-L-T GAA SV GA 2001 18-10 8-5-1 1.59 62 22 2004 3-1 1-0-0 0.00 5 0 2005 24-24 19-4-1 0.90 79 22 2006 26-26 18-4-4 0.65 89 17 Total 71-61 46-13-6 0.92 235 61 Minor Pycko Year GP-GS W-L-T GAA Sv GA Zeor GP-GS W-L-T GAA Sv GA 199 -0 0 0 0 0 0 0 0 0 0 0 0 0 0 0 0 0 0 0	Year	GP-GS	W-L-T	$\mathbf{G}\mathbf{A}\mathbf{A}$	Sv	GA
Total 30-23 17-3-3 0.70 78 17		7-0	0-0-0	0.87	4	2
Name						
Year GP-GS W-L-T GAA Sv GA 2001 18-10 8-5-1 1.59 62 22 2004 3-1 1-0-0 0.00 5 0 2005 24-24 19-4-1 0.90 79 29 22 2006 26-26 18-4-4 0.65 89 17 Total 71-61 46-13-6 0.92 235 61 Minna Pyykko Year GP-GS W-L-T GAA Sv GA 2005 3-1 1-0-0 0.00 1 0 Jennit Roberts Year GP-GS W-L-T GAA Sv GA 1995 9-3 0-3-0 3.42 42 18 Total 9-3 0-3-0 3.42 42 18 Becky Thompsor Year GP-GS W-L-T GAA Sv GA Jennit Male 9-0	Total	30-23	17-3-3	0.70	78	17
2001	Ali Mi	ms				
2004 3-1 1-0-0 0.00 5 0	Year	GP-GS	W-L-T	GAA	Sv	GA
2005 24-24 19-4-1 0.90 79 22 2006 26-26 18-4-4 0.65 89 17 Total 71-61 46-13-6 0.92 235 61 Minna Pyykko	2001	18-10	8-5-1	1.59	62	22
2006						0
Total						
Minna Pyykko Year GP-GS W-L-T GAA Sv GA						
Year GP-GS W-L-T GAA Sv GA 2005 3-1 1-0-0 0.00 1 0 Total 3-1 1-0-0 0.00 1 0 Jenni Roberts Year GP-GS W-L-T GAA Sv GA 1995 9-3 0-3-0 3.42 42 18 Becky Thompson Year GP-GS W-L-T GAA Sv GA 2006 2-0 0-0-0 0.00 0 0 0 Total 2-0 0-0-0 0.00 0 0 0 0 Year GP-GS W-L-T GAA Sv GA 200 0			40-13-0	0.52	233	01
2005 3-1 1-0-0 0.00 1 0 Total 3-1 1-0-0 0.00 1 0 Jenni Roberts			147 T T	GAA	e	G A
Total 3-1 1-0-0 0.00 1 0 Jenni Roberts Year GP-GS W-L-T GAA Sv GA 3.42 42 18 Becky Thompsor Year GP-GS W-L-T GAA Sv GA Sv GA 2006 2-0 0-0-0 0.00 0 0 Jessicx Vaccaro Year GP-GS W-L-T GAA Sv GA Sv GA 2005 1-0 0-0-0 0.00 0 0 0 Total 1-0 0-0-0 0.00 0						
Year GP-GS W-L-T GAA Sv GA 1995 9-3 0-3-0 3.42 42 18 Total 9-3 0-3-0 3.42 42 18 Becky Thompson Year GP-GS W-L-T GAA Sv GA 2006 2-0 0-0-0 0.00 0 0 0 Total 2-0 0-0-0 0.00 0 0 0 Jessica Vaccaro Verar GP-GS W-L-T GAA Sv GA 2005 1-0 0-0-0 0.00 0 0 0 Total 1-0 0-0-0 0.00 0 0 0 Total 7-1 1-0-0 0.00 4 0 0 0 Total 14-4 3-1-0 0.83 19 6 Madison Winter Year GP-GS W-L-T GAA Sv GA 2010						0
Year GP-GS W-L-T GAA Sv GA 1995 9-3 0-3-0 3.42 42 18 Total 9-3 0-3-0 3.42 42 18 Becky Thompson Year GP-GS W-L-T GAA Sv GA 2006 2-0 0-0-0 0.00 0 0 0 Total 2-0 0-0-0 0.00 0 0 0 Jessica Vaccaro Verar GP-GS W-L-T GAA Sv GA 2005 1-0 0-0-0 0.00 0 0 0 Total 1-0 0-0-0 0.00 0 0 0 Total 7-1 1-0-0 0.00 4 0 0 0 Total 14-4 3-1-0 0.83 19 6 Madison Winter Year GP-GS W-L-T GAA Sv GA 2010						
1995 9-3 0-3-0 3.42 42 18			wir	GAA	Ç	G A
Total 9-3						
Year GP-GS W-L-T GAA Sv GA 2006 2-0 0-0-0 0.00 0 0 0 Total 2-0 0-0-0 0.00 0 0 0 Jessica Vaccaro Valor GP-GS W-L-T GAA Sv GA 2005 1-0 0-0-0 0.00 0 0 0 Total 1-0 0-0-0 0.00 0 0 0 Taylor Vancil Year GP-GS W-L-T GAA Sv GA 2011 7-3 2-1-0 1.33 15 6 2012 7-1 1-0-0 0.00 4 0 0 0 Madisumber Year GP-GS W-L-T GAA Sv GA 2010 3-1 0-1-0 2.48 1 3 Total 3-1 0-1-0 2.48 1 3 <tr< td=""><td></td><td></td><td></td><td></td><td></td><td></td></tr<>						
Year GP-GS W-L-T GAA Sv GA 2006 2-0 0-0-0 0.00 0 0 0 Total 2-0 0-0-0 0.00 0 0 0 Jessica Vaccaro Valor GP-GS W-L-T GAA Sv GA 2005 1-0 0-0-0 0.00 0 0 0 Total 1-0 0-0-0 0.00 0 0 0 Taylor Vancil Year GP-GS W-L-T GAA Sv GA 2011 7-3 2-1-0 1.33 15 6 2012 7-1 1-0-0 0.00 4 0 0 0 Madisumber Year GP-GS W-L-T GAA Sv GA 2010 3-1 0-1-0 2.48 1 3 Total 3-1 0-1-0 2.48 1 3 <tr< td=""><td></td><td></td><td></td><td></td><td></td><td></td></tr<>						
2006 2-0 0-0-0 0.00 0 0 0 0 0 0 0 0				CAA	C++	CA
Total 2-0 0-0-0 0.00 0 0 Jessica Vaccaro Year GP-GS W-L-T GAA						
Year GP-GS W-L-T GAA Sv GA 2005 1-0 0-0-0 0.00 0 0 0 Total 1-0 0-0-0 0.00 0 0 0 Taylor Vancil Year GP-GS W-L-T GAA Sv GA 2011 7-3 2-1-0 1.33 15 6 2012 7-1 1-0-0 0.00 4 0 0 0 0 0 0 4 0 0 0 4 0 0 0 4 0 0 0 4 0 0 0 4 0 0 0 4 0 0 0 4 0 0 0 4 0 0 0 4 0 0 0 4 0 0 0 0 0 0 0 0 0 0 0 0 0 0 0						0
Year GP-GS W-L-T GAA Sv GA 2005 1-0 0-0-0 0.00 0 0 0 Total 1-0 0-0-0 0.00 0 0 0 Taylor Vancil Year GP-GS W-L-T GAA Sv GA 2011 7-3 2-1-0 1.33 15 6 2012 7-1 1-0-0 0.00 4 0 0 Total 14-4 3-1-0 0.83 19 6 Madison Winter Year GP-GS W-L-T GAA Sv GA 2010 3-1 0-1-0 2.48 1 3 Total 3-1 0-1-0 2.48 1 3 W-L-T GAA Sv GA 2010 22-22 16-5-1 0.76 91 17 2011 23-23 19-4-0	Iessica	Vaccaro				
Total 1-0 0-0-0 0.00 0 Taylor Vancil Year GP-GS W-L-T GAA SV GA 0.00 4 0 0 4 0 Total 3-1-0 0.83 19 6 Madis-rule Verar GP-GS W-L-T GAA SV GA X610 3-1 0-1-0 2.48 1 3 Total 3-1 0-1-0 2.48 1 3 X610 2-2 16-5-1 0.76 91 17 2010 22-22 16-5-1 1.01 61 22 2012 23-23 19-4-0 0.70 73 15 2013 28-28 23-2-3 0.55 72 16 Total 96-96 74-17-5 0.74 297 <td></td> <td></td> <td>W-L-T</td> <td>GAA</td> <td>Sv</td> <td>GA</td>			W-L-T	GAA	Sv	GA
Taylor Vancil Year GP-GS W-L-T GAA Sv GA 2011 7-3 2-1-0 1.33 15 6 2012 7-1 1-0-0 0.00 4 0 Total 14-4 3-1-0 0.83 19 6 Madison Winter Year GP-GS W-L-T GAA Sv GA 2010 3-1 0-1-0 2.48 1 3 Total 3-1 0-1-0 2.48 1 3 Kelsey Wys Year GP-GS W-L-T GAA Sv GA 2010 22-22 16-5-1 0.76 91 17 2011 23-23 19-4-0 0.70 73 15 2012 23-23 19-4-0 0.70 73 12 2012 23-23 19-4-0 0.70 73 12 2013 28-28 23-2-3 0.55 72 16 Total 96-96 74-17-5 0.74 297 70 Kerry York Year GP-GS W-L-T GAA Sv GA 2001 14-14 7-3-0 1.67 54 18 2002 23-23 13-6-3 1.46 98 33		1-0				0
Year GP-GS W-L-T GAA Sv GA 2011 7-3 2-1-0 1.33 15 6 2012 7-1 1-0-0 0.00 4 0 Total 14-4 3-1-0 0.83 19 6 Madison Winter Year GP-GS W-L-T GAA Sv GA 2010 3-1 0-1-0 2.48 1 3 Total 3-1 0-1-0 2.48 1 3 Kelsey Wys Year GP-GS W-L-T GAA Sv GA 2010 22-22 16-5-1 0.76 91 17 2011 23-23 16-6-1 1.01 61 22 2012 23-23 19-4-0 0.70 73 15 2013 28-28 23-2-3 0.55 72 16 Total 96-96 74-17-5 0.74 297 70	Total	1-0	0-0-0	0.00	0	0
2011 7-3 2-1-0 1.33 15 6 2012 7-1 1-0-0 0.00 4 0 Total 14-4 3-1-0 0.83 19 6 Madison Winter Year GP-GS W-L-T GAA Sv GA Sv GA 2010 3-1 0-1-0 2.48 1 3 Total 3-1 0-1-0 2.48 1 3 Kelsey Wys Year GP-GS W-L-T GAA Sv GA Sv GA 2010 22-22 16-5-1 0.76 91 17 2011 23-23 16-6-1 1.01 61 22 2012 23-23 19-4-0 0.70 73 15 2013 28-28 23-2-3 0.55 72 16 Total 96-96 74-17-5 0.74 297 70 Kerry Vork Year GP-GS W-L-T GAA Sv GA Sv GA <td>Taylor</td> <td>Vancil</td> <td></td> <td></td> <td></td> <td></td>	Taylor	Vancil				
2012 7-1 1-0-0 0.00 4 0 Total 14-4 3-1-0 0.83 19 6 Madis-r Winter Year GP-GS W-L-T GAA Sv GA 2010 3-1 0-1-0 2.48 1 3 Kelsey Wys Year GP-GS W-L-T GAA Sv GA 2010 22-22 16-5-1 0.76 91 17 2011 23-23 16-6-1 1.01 61 22 2012 23-23 19-4-0 0.70 73 15 2013 28-28 23-2-3 0.55 72 16 Total 96-96 74-17-5 0.74 297 70 Kerry Vork Year GP-GS W-L-T GAA Sv GA 2001 14-14 7-3-0 1.67 54 18 <	Year	GP-GS	W-L-T	GAA	Sv	GA
Total 14-4 3-1-0 0.83 19 6 Madison Winter Year GP-GS W-L-T GAA SV GA XCRISEV Wys Year GP-GS W-L-T GAA SV GA 2010 22-22 16-6-1 1.0 6 2 2012 23-23 1.0 6 2 1.0 6 2 2 1.0 1.0 6 2 2 1.0 0 7 7 2 1.0 1.0 1.0 1.0 2 2 1.0 1.0 2 2 1.0 2 2 <t< td=""><td>2011</td><td></td><td></td><td></td><td></td><td>6</td></t<>	2011					6
Madison Winter Year GP-GS W-L-T GAA Sv GA 2010 3-1 0-1-0 2.48 1 3 Total 3-1 0-1-0 2.48 1 3 Kelsey Wys Year GP-GS W-L-T GAA Sv GA 2010 22-22 16-5-1 0.76 91 17 2011 23-23 16-6-1 1.01 61 22 2012 23-23 19-4-0 0.70 73 15 2013 28-28 23-2-3 0.55 72 16 Total 96-96 74-17-5 0.74 297 70 Kerry York Year GP-GS W-L-T GAA Sv GA 2001 14-14 7-3-0 1.67 54 18 2002 23-23 13-6-3 1.46 98 33						
Year GP-GS W-L-T GAA Sv GA 2010 3-1 0-1-0 2.48 1 3 Total 3-1 0-1-0 2.48 1 3 Kelsey Wys Year GP-GS W-L-T GAA Sv GA 2010 22-22 16-5-1 0.76 91 17 2011 23-23 16-6-1 1.01 61 22 2012 23-23 19-4-0 0.70 73 15 2013 28-28 23-2-3 0.55 72 16 Total 96-96 74-17-5 0.74 297 70 Kerry Vork Year GP-GS W-L-T GAA Sv GA 2001 14-14 7-3-0 1.67 54 18 2002 23-23 13-6-3 1.46 98 33	iotal	14-4	3-1-0	0.83	19	6
2010 3-1 0-1-0 2.48 1 3 Total 3-1 0-1-0 2.48 1 3 Kelsey Wys Year GP-GS W-L-T GAA Sv GA 2010 22-22 16-5-1 0.76 91 17 2011 23-23 16-6-1 1.01 61 22 2012 23-23 19-4-0 0.70 73 15 2013 28-28 23-2-3 0.55 72 16 Total 96-96 74-17-5 0.74 297 70 Kerry Vork Year GP-GS W-L-T GAA Sv GA 2001 14-14 7-3-0 1.67 54 18 2002 23-23 13-6-3 1.46 98 33						
Total 3-1 0-1-0 2.48 1 3 Kelsey Wys Year GP-GS W-L-T GAA Sv GA 2010 22-22 16-5-1 0.76 91 17 2011 23-23 16-6-1 1.01 61 22 2012 23-23 19-4-0 0.70 73 15 2013 28-28 23-2-3 0.55 72 16 Total 96-96 74-17-5 0.74 297 70 Kerry Vork Year GP-GS W-L-T GAA Sv GA 2001 14-14 7-3-0 1.67 54 18 2002 23-23 13-6-3 1.46 98 33						
Kelsey Wys Year GP-GS W-L-T GAA Sv GA 2010 22-22 16-5-1 0.76 91 17 2011 23-23 16-6-1 1.01 61 22 2012 23-23 19-4-0 0.70 73 15 2013 28-28 23-2-3 0.55 72 16 Total 96-96 74-17-5 0.74 297 70 Kerry York Year GP-GS W-L-T GAA Sv GA 2001 14-14 7-3-0 1.67 54 18 2002 23-23 13-6-3 1.46 98 33						
Year GP-GS W-L-T GAA Sv GA 2010 22-22 16-5-1 0.76 91 17 2011 23-23 16-6-1 1.01 61 22 2012 23-23 19-4-0 0.70 73 15 2013 28-28 23-2-3 0.55 72 16 Total 96-96 74-17-5 0.74 297 70 Kerry Vork Year GP-GS W-L-T GAA Sv GA 2001 14-14 7-3-0 1.67 54 18 2002 23-23 13-6-3 1.46 98 33						
2010 22-22 16-5-1 0.76 91 17 2011 23-23 16-6-1 1.01 61 22 2012 23-23 19-4-0 0.70 73 15 2013 28-28 23-2-3 0.55 72 16 Total 96-96 74-17-5 0.74 297 70 Kerry York Year GP-GS W-L-T GAA Sv GA 2001 14-14 7-3-0 1.67 54 18 2002 23-23 13-6-3 1.46 98 33			w.r T	GAA	Cx,	GA.
2011 23-23 16-6-1 1.01 61 22 2012 23-23 19-4-0 0.70 73 15 2013 28-28 23-2-3 0.55 72 16 Total 96-96 74-17-5 0.74 297 70 Kerry York Year GP-GS W-L-T GAA Sv GA 2001 14-14 7-3-0 1.67 54 18 2002 23-23 13-6-3 1.46 98 33						
2012 23-23 19-4-0 0.70 73 15 2013 28-28 23-2-3 0.55 72 16 Total 96-96 74-17-5 0.74 297 70 Kerry York Year GP-GS W-L-T GAA Sv GA 2001 14-14 7-3-0 1.67 54 18 2002 23-23 13-6-3 1.46 98 33						
2013 28-28 23-2-3 0.55 72 16 Total 96-96 74-17-5 0.74 297 70 Kerry York Year GP-GS W-L-T GAA Sv GA 2001 14-14 7-3-0 1.67 54 18 2002 23-23 13-6-3 1.46 98 33						
Total 96-96 74-17-5 0.74 297 70 Kerry York Year GP-GS W-L-T GAA Sv GA 2001 14-14 7-3-0 1.67 54 18 2002 23-23 13-6-3 1.46 98 33						
Year GP-GS W-L-T GAA Sv GA 2001 14-14 7-3-0 1.67 54 18 2002 23-23 13-6-3 1.46 98 33		96-96				
Year GP-GS W-L-T GAA Sv GA 2001 14-14 7-3-0 1.67 54 18 2002 23-23 13-6-3 1.46 98 33		Voul				
2001 14-14 7-3-0 1.67 54 18 2002 23-23 13-6-3 1.46 98 33	Kerry	IOIK		GAA	Sv	GA
	•		W-L-T			
2003 6-4 2-2-0 1.79 12 7	Year	GP-GS			54	10
	Year 2001 2002	GP-GS 14-14	7-3-0	1.67		
Total 43-41 22-11-3 1.50 164 58	Year 2001 2002 2003	GP-GS 14-14 23-23 6-4	7-3-0 13-6-3 2-2-0	1.67 1.46 1.79	98 12	33 7



SEASON RECAPS

1995 (4-14-1, 0-7) H 2-3 • A 0-8-1 • N 2-3 HEAD COACH HEATHER KERBY-NELSON





DATE	W/L/T	FSU	OPP	SITE
09/02	FloridaL	0	4	A
09/07	West FloridaW	5	1	Н
09/10	MarylandL	1	5	Н
09/13	JacksonvilleW	11	0	Н
09/16	MemphisW	3	1	N
09/17	LSU T (2ot)	1	1	A
09/24	Duke L	0	2	Н
09/25	Georgia Southern L	1	2	Н
09/29	Clemson L	0	6	A
09/30	Marquette L	0	1	N
10/07	Iowa StateW	4	1	N
10/08	Nebraska L	0	6	A
10/13	VirginiaL	0	6	A
10/20	North Carolina L (20t)	1	3	A
10/23	NC State L	0	3	A
10/27	Georgia L	4	5	A
10/29	Auburn L	0	1	N
10/30	Wake Forest L	1	4	A
11/02	North Carolina* L	0	9	N

BOLD = ACC Regular Season Opponent; *ACC Tournament, College Park, MD

TEAM STATISTICS SHOT STATISTICS FSU OPP Goals-Shot attempts 32-165 61-451 Shot pct 194 135 Goals/Game 1.7 3.2 Shots/Game 8.7 23.7 Assists 17 43 GOAL BREAKDOWN 32 61 Penalty 0 2 Unassisted 13 23 Overtime 0 2 CORNER KICKS 61 102 PENALTIES Fouls 194 204 Yellow Cards 14 8

1996.....(12-7-1, 2-5)

H 6-4 · A 6-2 · N 0-1-1 HEAD COACH HEATHER KERBY-NELSON





DATE	W/L/T	FSU	OPP	SITE
08/31	West FloridaW	4	1	A
09/06	Appalachian StateW	4	0	Н
09/08	Virginia L	1	3	H
09/13	South AlabamaW	3	0	Α
09/15	JacksonvilleW	11	0	Α
09/17	North FloridaW	4	1	A

09/20	East CarolinaW	1	0	A
09/22	Duke L	0	3	A
09/26	North Carolina L	0	9	H
09/29	FurmanW	4	0	Н
10/01	TennesseeW	5	0	Н
10/04	Mississippi T (2ot)	2	2	N
10/05	Georgia StateW	2	1	A
10/13	Maryland L (20t)	0	2	A
10/18	Jacksonville StateW	4	0	Н
10/20	ClemsonW	1	0	H
10/23	Florida L	0	3	Н
10/27	NC StateW	4	2	H
11/03	Wake Forest L	0	1	H
11/07	North Carolina* L	1	7	N
ROLD = AC	C Regular Season Opponent: *ACC Tournamen	t Clemson S	C	

TEAM STATISTICS		
SHOT STATISTICS	FSU	OPP
Goals-Shot attempts		
Shot pct.	219	
Goals/Game	2.6	1.8
Shots/Game	14.6	10.1
Assists	27	19
GOAL BREAKDOWN		
Total Goals	51	
Penalty	2	0
Unassisted	22	19
Overtime	0	2
CORNER KICKS	69	76
PENALTIES		
Fouls	250	225
Yellow Cards		
Red Cards	1	2

1997(8-12-0, 0-7) H 4-2 • A 4-9 • N 0-1 HEAD COACH HEATHER KERBY-NELSON





DATE	W/L/T	FSU	OPP	SITE
08/29	Wake Forest L	1	2	A
08/31	Appalachian StateW	2	0	A
09/05	WoffordW	5	1	H
09/07	North Carolina L	0	9	A
09/11	South AlabamaW	2	1	H
09/14	NC State L	1	4	A
09/21	Maryland L	0	4	H
09/26	Clemson L	1	2	A
09/28	Furman L	1	2	A
10/03	UNC Greensboro L	2	3	A
10/05	Elon CollegeW	3	0	A
10/10	StetsonW	3	0	H
10/12	LSUW	3	0	H
10/15	Florida L	0	6	A
10/18	Virginia L	1	2	A
10/22	South FloridaW	1	0	A
10/26	DukeL (ot)	2	3	H
10/31	Alabama-BirminghamW	1	0	A
11/02	Tennessee L	1	4	A
11/06	North Carolina* L	0	5	N
BOLD = ACC	C Regular Season Opponent; *ACC Tournamer	ıt, Winston-S	Salem, NC	

TEAM STATISTICS		
SHOT STATISTICS		
Goals-Shot attempts	30-219	48-259
Shot pct		
Goals/Game	1.5	2.4
Shots/Game	11.0	13.0
Assists	23	44
GOAL BREAKDOWN		
Total Goals		
Penalty	1	3
Unassisted	9	11
Overtime	0	1
CORNER KICKS	85	92
PENALTIES		
Fouls	178	241
Yellow Cards	10	9
Red Cards	0	0

1998 (7-11-3, 1-5-1) H 3-6-2 · A 3-4-1 · N 1-1

HEAD COACH HEATHER KERBY-NELSON






DATE	W/L/T	FSU	OPP	SITE
09/01	FurmanW	4	2	H
09/05	SyracuseW	3	2	N
09/07	ĠeorgiaL	0	2	A
09/11	Virginia L (ot)	3	4	H
09/14	MercerW	4	3	A
09/18	Wake Forest L	1	3	H
09/20	North Carolina L	0	7	H
09/23	Central Florida L	0	1	A
09/27	Clemson L	0	2	H
09/28	Georgia State T (2ot)	1	1	H
10/02	Miami L	2	4	A
10/06	Florida InternationalW (20t)	1	0	H
10/09	South Florida T (2ot)	1	1	Н
10/10	Jacksonville L	1	2	Н
10/13	Florida L	0	2	Н
10/15	StetsonW	4	0	A
10/18	Maryland W (ot)	3	2	A
10/23	Duke T (20t)	0	0	A
10/25	NC State L	1	2	A
11/01	AuburnW	6	1	H
11/05	Virginia* L	0	2	N

BOLD = ACC Regular Season Opponent; *ACC Tournament, Orlando, FL

TEAM STATISTICS		
SHOT STATISTICS	FSU	OPP
Goals-Shot attempts	35-273	43-226
Shot pct.	128	190
Shot pct	1.7	2.0
Shots/Game	13.0	10.8
Assists	23	32
GOAL BREAKDOWN		
Total Goals		
Penalty	1	1
Unassisted	11	20
Overtime	2	1
CORNER KICKS	129	98
PENALTIES		
Fouls	323	232
Yellow Cards	10	6
Red Cards	0	0

1999 (9-10-1, 0-6-1) H 4-3-1 • A 5-6 • N 0-1 **HEAD COACH PATRICK BAKER**





DATE	W/L/T	FSU	OPP	SITE
08/27	Florida L	1	5	A
08/29	Miami L	0	3	Н
09/03	MercerW	4	1	Н
09/07	South FloridaW	1	0	A
09/09	StetsonW	4	0	A
09/11	Florida InternationalW	3	0	A
09/17	North Carolina L	0	9	Α
09/19	Wake Forest L	1	2	A
09/24	Clemson L	0	4	Α
10/01	GeorgiaW	2	0	H
10/03	South AlabamaW	5	1	H
10/06	JacksonvilleW	4	1	A
10/10	Wright StateW	3	0	H
10/15	VirginiaL	0	1	Α
10/17	Texas A&M L	1	2	A
10/22	NC State T (20t)	2	2	H
10/24	Duke L	1	3	H
10/28	AuburnW	4	0	A
10/31	Maryland L	0	1	H
11/04	North Carolina* L	0	4	N

BOLD = ACC Regular Season Opponent; *ACC Tournament, Chapel Hill, NC

TEAM STATISTICS		
SHOT STATISTICS		
Goals-Shot attempts	36-254	39-264
Shot pct		1.48
Goals/Game	1.8	1.9
Shots/Game	12.7	
Assists	28	35
GOAL BREAKDOWN		
Total Goals	36	39
Penalty	1	1
Unassisted		
Overtime	0	0
CORNER KICKS	99	89
PENALTIES		
Fouls	204	179
Yellow Cards	9	7
Red Cards	0	0



FLORIDA STATE IN SAN DIEGO, CALIF., AT 2012 COLLEGE CUP



SEASON RECA

2000 (14-8-2, 2-4-1)

H 9-2 · A 5-4-1 · N 0-2-1 **HEAD COACH PATRICK BAKER** FINAL RANKING: NSCAA-20; SB-12






DATE	W/L/T	FSU	OPP	SITE
08/25	FloridaW	3	2	Н
08/27	South FloridaW (2ot)	2	1	H
08/30	JacksonvilleW	3	0	H
09/01	Missouri L	1	2	A
09/03	Ohio State L	1	2	N
09/08	Texas A&MW	4	1	H
09/10	Clemson L	2	3	H
09/13	South AlabamaW	2	0	A
09/17	Duke L	2	3	A
09/22	UCFW	3	1	H
09/24	Florida InternationalW	4	1	Н
09/29	Oregon StateW	2	1	N
10/01	OregonW	1	0	A
10/05	Wake ForestW	2	0	H
10/14	NC State T (20t)	0	0	A
10/17	North Carolina W (2ot)	3	2	H
10/20	Maryland L	0	2	A
10/25	MiamiW	3	1	A
10/28	Virginia L	0	1	H
11/02	Wake Forest* T (20t)	1	1	N
	(advanced on pks, 5-4)			
11/03	North Carolina* L	0	3	N
11/08	Jacksonville#W	4	1	Н
11/12	Florida@W	2	1	A
11/17	Clemson^ L	0	2	Α

 $\textbf{BOLD} = \textbf{ACC Regular Season Opponent;} * ACC \textit{Tournament, Durham, NC; \# NCAA \textit{Tournament, Durham, D$ Tallahassee, FL; @NCAA Tournament, Gainesville, FL; ^NCAA Tournament, Clemson, SC

TEAM STATISTICS SHOT STATISTICS	FSU	OPP
Goals-Shot attempts		
Goals scored average	1.78	1.23
Shot pct.	134	
Shots on goal-attempts	176-336	151-345
SOG pct		
Goals/Game		
Shots/Game	14.0	14.4
Assists	49	24
GOAL BREAKDOWN		
Total Goals	45	31
Penalty	2	0
Unassisted	10	8
Overtime	2	0
CORNER KICKS	123	91
PENALTY KICKS	2-5	0-0
OFFSIDES	57	17
PENALTIES		
Fouls	254	256
Yellow Cards	7	8
Red Cards	0	0

2001(15-8-1, 4-3) H 8-0 · A 5-5-0 · N 2-3-1 **HEAD COACH PATRICK BAKER** FINAL RANKING: NSCAA-20; SB-17; ST-18; SA-18





DATE	W/L/T	FSU	OPP	SITE
08/31	George MasonW	3	2	Н
09/02	Loyola CollegeW	2	0	Н
09/07	PortlandL	1	3	N
09/09	Santa Clara L	1	4	N
09/17	ClemsonW	3	2	A
09/21	KansasW	4	1	H
09/23	NC State W (ot)	2	1	Н
09/26	Florida L	0	2	A
09/30	LouisvilleW	3	2	Н
10/02	South FloridaW	1	0	A
10/05	UCFW	5	0	A
10/07	Duke W (ot)	3	2	Н
10/12	North Carolina L	1	4	A
10/16	Florida InternationalW	4	1	A
10/20	Wake Forest L	2	4	A
10/25	MiamiW	3	1	H
10/28	Virginia L	2	3	A
11/02	Maryland W	2	0	Н
11/04	JacksonvilleW	5	1	A
11/08	Maryland*W	7	2	N
11/09	Virginia* T (4ot)	0	0	N
	(advanced on pks, 3-2)			
11/12	North Carolina* L	0	4	N
11/16	Auburn^W	1	0	N
11/18	Clemson^ L	0	1	A

BOLD = ACC Regular Season Opponent; *ACC Tournament, Winston-Salem, NC; ^NCAA Tournament, Clemson, SC

SHOT STATISTICS	FSU	OPP
Goals-Shot attempts		
Goals scored average		
Shot pct		
Shots on goal-attempts	178-329	
SOG pct	541	519
Shots/Game	13.7	
Assists	58	43
GOAL BREAKDOWN		
Total Goals	55	40
Penalty	2	1
Unassisted	10	8
Overtime	2	0
CORNER KICKS	150	100
PENALTY KICKS	2-3	1-3
OFFSIDES	67	11
PENALTIES		
Fouls	273	296
Yellow Cards	6	4
Dad Canda	0	1

2002 (13-7-3, 3-3-1)

H 8-5-2 · A 4-1-1 · N 1-1-0 **HEAD COACH PATRICK BAKER FINAL RANKING: NSCAA-19; SB-14**





DATE	W/L/T	FSU	OPP	SITE
08/30	Oregon State T (20t)	0	0	Н
09/01	OregonW	2	1	Н
09/06	Missouri T (20t)	2	2	Н
09/08	LSU L	1	2	Н
09/11	MiamiW	2	1	A
09/13	Virginia TechW	1	0	N
09/15	Charlotte L	3	4	N
09/20	Clemson W (ot)	4	3	H
09/22	South FloridaW	3	2	Н
09/27	FloridaW	2	1	Н
10/04	UCFW	3	1	Н
10/08	Duke T (2ot)	1	1	A
10/12	Wake Forest L (20t)	2	3	H
10/15	North Carolina L	1	5	H
10/18	NC StateW	5	1	A
10/22	JacksonvilleW	3	1	Н
10/25	MarylandW	1	0	A
10/27	George MasonW	3	1	A
11/02	Virginia L	1	2	H
11/07	Maryland* L	2	4	Н
11/15	Ole Miss#W	2	0	Н
11/17	Auburn#W	2	1	Н
11/24	Connecticut@ L	0	1	A

BOLD = ACC Regular Season Opponent; *ACC Tournament, Tallahassee, FL; #NCAA Tournament, Tallahassee, FL; @NCAA Tournament, Storrs, CT

TEA	11	M	S	T.	A'	T'	IS	T	I	CS	ì

SHOT STATISTICS		
Goals-Shot attempts	46-352	
Goals scored average	1.92	1.55
Shot pct		
Shots on goal-attempts	178-352	
SOG pct		
Shots/Game	15.3	12.0
Assists	42	
GOAL BREAKDOWN		
Total Goals		
Penalty	3	1
Unassisted	12	10
Overtime	1	1
CORNER KICKS	164	91
PENALTY KICKS	3-3	1-1
OFFSIDES	43	10
PENALTIES		
Fouls	295	
Yellow Cards	14	
Red Cards	1	0

2003 (17-8-1, 4-2-1)

H 8-2 · A 6-4-1 · N 3-2

HEAD COACH PATRICK BAKER

FINAL RANKING: NSCAA-4; SB-5; ST-5; SA-6





DATE	W/L/T	FSU	OPP	SITE
08/29	Southern Cal L	1	2	H
08/31	Penn State L	1	2	H
09/05	Florida L	0	2	A
09/07	JacksonvilleW	3	1	A
09/12	Kansas L	1	3	A
09/14	San Diego StateW	6	1	N
09/19	MiamiW	7	1	H
09/21	Ole MissW (ot)	2	1	H
09/26	MarylandW	2	1	H
10/01	USFW	3	0	A
10/04	VirginiaL	2	3	A
10/07	UCFW	3	0	A
10/10	DukeW	3	0	H
10/14	ClemsonW	1	0	A
10/18	Wake Forest T (20t)	0	0	A
10/24	NC StateW	1	0	H
10/27	Florida AtlanticW	7	0	H
10/31	North Carolina L	0	1	A
11/05	Wake Forest*W	2	1	N
11/07	Maryland*W	1	0	N
11/09	North Carolina* L	2	3	N
11/14	Dartmouth#W	5	0	H
11/16	Auburn#W (2ot)	2	1	H
11/23	West Virginia [^] W (2ot)	3	2	A
11/28	Florida@W	2	1	A
12/05	Connecticut% L	0	2	N

BOLD = ACC Regular Season Opponent; *ACC Tournament, Cary, NC; #NCAA Tournament, Tallahassee, FL; ^NCAA Tournament, Morgantown, WV; @NCAA Tournament, Gainesville, FL; %College Cup, Cary, NC

SHOT STATISTICS	FSU	OPP
Goals-Shot attempts	60-446	28-294
Goals scored average	2.25	1.05
Shot pct		
Shots on goal-Atts	194-446	121-294
SOG pct		
Shots/Game	17.2	11.3
Assists	62	26
GOAL BREAKDOWN		
Total Goals		
Penalty	1	1
Unassisted	15	8
Overtime	3	0
CORNER KICKS	149	107
PENALTY KICKS	1-1	1-1
OFFSIDES	67	22
PENALTIES		
Fouls	309	326
Yellow cards	7	12
Red cards	0	0



2004 (12-5-3, 5-3-1) H 10-4 • A 2-1-1 • N 0-0-2 **HEAD COACH PATRICK BAKER** FINAL RANKING: NSCAA-24; SB-18; SA-24





DATE	W/L/T	FSU	OPP	SITE
08/27	Arizona StateW	3	2	Н
08/29	Southern CalW	2	1	Н
09/03	GeorgiaW	1	0	H
09/10	Florida L	1	2	H
09/12	Stetson W (ot)	1	0	H
09/14	JacksonvilleW	5	0	H
09/17	ClemsonW	2	1	H
09/19	Florida InternationalW	1	0	H
09/24	VirginiaL	0	1	H
10/01	Duke L	0	2	A
10/05	USFW	2	0	H
10/08	Wake Forest W	1	0	H
10/10	Virginia TechW	1	0	H
10/13	Maryland T (20t)	1	1	A
10/17	NC StateW	3	2	A
10/19	Miami W	1	0	A
10/22	North Carolina L	0	4	H
10/28	UCF L	2	3	H
11/03	Clemson* T (20t) (lost on pks, 4-3)	2	2	N
11/12	Boston College@ T (20t) (lost on pks, 3-1)	0	0	N

BOLD = ACC Regular Season Opponent; *ACC Tournament, Cary, NC; @NCAA Tournament, Gainesville, FL

SHOT STATISTICS	FSU	OPP
Goals-Shot attempts	29-274	21-219
Goals scored average		
Shot pct		
Shots on goal-Attempts	122-274	94-219
SOG pct		
Shots/Game	13.7	10.9
Assists	32	18
GOAL BREAKDOWN		
Total Goals		
Penalty	1	0
Unassisted		
Overtime		
CORNER KICKS	129	73
Goals off corners		
PENALTY KICKS	1-1	0-0
OFFSIDES	61	
PENALTIES		
Fouls		
Yellow cards		
Red cards	0	1

2005 (20-4-1, 8-2-0) H 9-1-0 · A 8-1-1 · N 3-2-0 **HEAD COACH MARK KRIKORIAN**





DATE	W/L/T	FSU	OPP	SITE
08/26	Southern CalW	4	0	A
08/28	Loyola Marymount W (20t)	2	1	A
09/01	JacksonvilleW	7	0	Н
09/03	MercerW	2	0	H
09/07	UCFW	3	0	A
09/11	Ole MissW	1	0	A
09/16	FloridaW	4	2	A
09/22	North Carolina L	1	4	H
09/25	NC StateW	3	1	H
09/29	VirginiaL	0	1	A
10/02	Virginia TechW	3	0	A
10/06	MarylandW	3	1	H
10/09	Boston CollegeW	3	0	H
10/16	MiamiW	3	1	A
10/21	Wake ForestW	4	1	H
10/23	Duke W (20t)	2	1	H
10/25	The CitadelW	5	0	H
10/29	ClemsonW	3	0	A
11/02	Clemson*W	4	0	N
11/04	Virginia* L	0	2	N
11/11	Florida Atlantic~W	3	0	N
11/13	Illinois~W	2	1	N
11/20	California#W	2	1	H
11/25	North Carolina^ T (20t)	1	1	A
12/02	(advanced on pks, 5-4)	0		3.7
12/02	UCLA% L	0	4	N

BOLD = ACC Regular Season Opponent; *ACC Tournament, Cary, NC; ~NCAA Tournament, Gainesville, FL; #NCAA Tournament, Tallahassee, FL; ^NCAA Tournament, Chapel Hill, NC; %College Cup, College Station, TX

SHOT STATISTICS	FSU	OPP
Goals-Shot attempts		
Goals scored average		
Shot pct		
Shots on goal-Attempts	179-407	
SOG pct		
Shots/Game	16.3	9.0
Assists	58	17
GOAL BREAKDOWN		
Total Goals	65	22
Penalty	1	2
Unassisted	15	9
Overtime	2	0
CORNER KICKS	130	76
Goals off corners	5	1
PENALTY KICKS	1-1	2-2
OFFSIDES	86	34
PENALTIES		
Yellow cards	8	11
Red cards	0	0



2006 (18-4-4, 5-2-3) H 11-0-2 · A 5-2-1 · N 2-2-1 **HEAD COACH MARK KRIKORIAN** FINAL RANKING: NSCAA-4; ST-5; SB-4; SA-7





DATE	W/L/T	FSU	OPP	SITE
08/27	PortlandW	2	1	Н
09/01	Arizona StateW (ot)	1	0	A
09/03	Loyola (MD)W	3	1	N
09/08	FloridaW	1	0	Н
09/13	UCFW	2	0	Н
09/17	Florida AtlanticW	2	1	A
09/21	North CarolinaL	1	2	A
09/24	NC State W	2	0	A
09/28	VirginiaT (20t)	0	0	H
10/01	Virginia TechW	2	1	H
10/05	MarylandW	1	0	A
10/08	Boston CollegeT (2ot)	0	0	A
10/11	StetsonW	2	1	Н
10/15	MiamiW	2	0	H
10/19	Wake Forest W	3	2	A
10/22	DukeL	1	3	A
10/24	JacksonvilleW	3	0	Н
10/27	ClemsonT (2ot)	0	0	Н
11/01	Duke^W	2	0	N
11/03	Wake Forest^ T (20t)	0	0	N
	(advanced on pks, 4-2)			
11/05	North Carolina^L (ot)	1	2	N
11/10	Jacksonville*W	6	0	Н
11/12	California*W	3	1	Н
11/19	Illinois*W	1	0	H
11/24	Clemson*W	2	1	Н
12/01	Notre Dame%L	1	2	N

 $\textbf{BOLD} = \textbf{ACC Regular Season;} \land \textbf{ACC Tournament, Cary, NC; *NCAA Tournament, Tallahassee,}$ FL; % College Cup, Cary, NC

TEAM STATISTICS		
SHOT STATISTICS		
Goals-Shot attempts	44-468	18-274
Goals scored average	1.63	0.67
Shot pct		
Shots on goal-Attempts	175-468	113-274
SOG pct	374	412
Shots/Game		
Assists	40	15
GOAL BREAKDOWN		
Total Goals		
Penalty	1	0
Unassisted	11	8
Overtime		
CORNER KICKS	115	82
Goals off corners	0	0
PENALTY KICKS	1-1	0-0
OFFSIDES	85	
PENALTIES		
Yellow cards	20	19
Red cards	0	1

2007 (18-6-3, 6-2-2) H 12-1-0 · A 2-3-3 · N 4-2-0 **HEAD COACH MARK KRIKORIAN** FINAL RANKING: NSCAA - 2; ST - 2; SB - 3; SA - 14





DATE	W/L/T	FSU	OPP SI	TE
09/01	PortlandL (ot)	1	2	A
09/03	Cal State Northridge#W	6	1	N
09/07	Francis MarionW	10	0	Η
09/09	FloridaL	1	2	A
09/12	TroyW	8	0	Η
09/15	AuburnW	3	0	Η
09/18	North FloridaW	7	0	Η
09/22	UCF T (2ot)	3	3	A
09/27	North CarolinaL (ot)	1	2	Η
09/30	NC State W	4	1	Η
10/04	VirginiaT (2ot)	1	1	A
10/07	Virginia TechW	1	0	A
10/11	MarylandW	2	0	Η
10/14	Boston CollegeW	1	0	Η
10/21	MiamiW	4	1	Η
10/25	Wake ForestL	2	3	A
10/27	DukeT (2ot)	1	1	A
11/01	Clemson W	2	0	A
11/07	Boston College^W	1	0	N
11/09	Wake Forest^W	5	2	N
11/11	North Carolina^L	0	1	N
11/16	Kennesaw State*W	3	0	Η
11/18	LSU*W	4	0	Η
11/23	Texas*W	4	0	Η
11/30	Connecticut*W (2ot)	3	2	Η
12/07	Notre Dame%W	3	2	N
12/09	Southern Cal%L	0	2	N
# at Dortland	OD. POLD - ACC Pagular Sagara AACC	Tournament	Laka Prima Victa	EI.

at Portland, OR; BOLD = ACC Regular Season; ^ACC Tournament, Lake Buena Vista, FL; *NCAA Tournament, Tallahassee, FL; % College Cup, College Station, TX

TEAM STATISTICS		
SHOT STATISTICS		
Goals-Shot attempts	81-440	26-308
Goals-Shot attempts Goals scored average	2.90	0.93
Shot pct	184	
Shots on goal-Attempts	202-440	121-308
SOG pct	459	393
Shots/Game	16.3	11.4
Assists	71	19
GOAL BREAKDOWN		
Total Goals	81	26
Penalty	2	0
Unassisted	20	10
Overtime	1	2
CORNER KICKS		
Goals off corners	4	1
PENALTY KICKS	2-2	0-0
OFFSIDES	81	18
PENALTIES		
Yellow cards	4	10
Red cards		



SEASON RECAPS






DATE W/L/T	FSU	OPP	SITE
08/25 UCFW	5	0	Н
08/29 Penn StateW	4	1	A
08/31 Connecticut#W	3	0	N
09/05 Florida InternationalW	5	0	Н
09/07 Florida L	0	1	Н
09/12 AuburnW	3	0	A
09/14 South Carolina~T (20t)	3	3	N
09/21 Florida Gulf CoastW	4	0	Н
09/25 VirginiaL	0	1	Н
09/28 Virginia TechW	3	1	H
10/02 MarylandW (ot)	1	0	A
10/05 Boston College W	1	0	A
10/12 MiamiW	2	0	A
10/16 Wake ForestW	5	0	H
10/19 DukeW	5	2	H
10/23 Clemson W	4	0	Н
10/30 North CarolinaT (20t)	2	2	A
11/02 NC State W	5	2	A
11/05 Virginia Tech^T (2ot)	0	0	N
(lost on pks, 4-2)			
11/14 Mississippi Valley State*W	7	0	N
11/16 Auburn*W	1	0	A
11/22 Boston College**W	1	0	Н
11/28 Notre Dame%L	0	2	A

at State College, PA; ~ at Auburn, AL; BOLD = ACC Regular Season; ^ACC Tournament, Cary, NC; *NCAA Tournament, Auburn, SC; **NCAA Tournament, Tallahassee, FL; %NCAA Tournament, South Bend, IN

TEAM STATISTICS SHOT STATISTICS	FSU	ОРР
Goals-Shot attempts		
Goals scored average	2.78	0.65
Shot pct		
Shots on goal-Attempts	228-471	96-230
SOG pct		
Shots/Game		
Assists	66	12
GOAL BREAKDOWN		
Total Goals	64	15
Penalty	3	1
Unassisted	9	3
Overtime	1	0
CORNER KICKS	150	83
Goals off corners	5	3
PENALTY KICKS	3-4	1-1
OFFSIDES	74	11
PENALTIES		
Yellow cards	9	23
Red cards	0	0

2009(19-5-1, 7-2-1) H 13-1-0 • A 4-3-1 • N 2-1-0 HEAD COACH MARK KRIKORIAN FINAL RANKING: NSCAA – 6; ST – 6; SA – 6





20170	AIMTE			
DATE	W/L/T	FSU	OPP	SITE
08/21	JacksonvilleW	7	0	Н
08/28	South AlabamaW	8	0	Н
08/30	StetsonW	3	0	A
09/04	Penn StateW	2	1	Н
09/06	Washington StateW	4	1	Н
09/10	UCFL (2ot)	0	1	A
09/13	UABW	8	0	H
09/18	Florida W (ot)	1	0	A
09/24	MarylandW	2	1	H
09/27	Boston CollegeW	3	2	H
10/04	MiamiW	4	1	H
10/08	Wake ForestL	0	3	A
10/11	DukeT (2ot)	0	0	A
10/15	Clemson W	5	1	A
10/22	North CarolinaW (2ot)	3	2	H
10/25	NC State W	2	0	H
10/30	VirginiaL	0	1	A
11/01	Virginia TechW	2	1	A
11/04	Duke^W	2	0	N
11/06	Virginia Tech^W	2	0	N
11/08	North Carolina^L	0	3	N
11/13	Southeastern Louisiana*W	4	1	Н
11/15	California*W	3	0	Н
11/20	Texas A&M*W (2ot)	2	1	H
11/27	Notre Dame*L	0	2	Н

 $\textbf{BOLD} = \textbf{ACC Regular Season;} \land \textbf{ACC Tournament, Cary, NC; *NCAA Tournament, Tallahassee, FL}$

TEAM STATISTICS SHOT STATISTICSFSUFSU

Goals-Shot attempts	67-425	22-233
Goals-Shot attempts Goals scored average	2.68	0.88
Shot pct	158	
Shots on goal-Attempts	210-425	85-233
SOG pct		
Shots/Game		
Assists	70	19
GOAL BREAKDOWN		
Total Goals	67	22
Penalty		
Unassisted		
Overtime	3	1
CORNER KICKS		
Goals off corners		
PENALTY KICKS		
OFFSIDES		
PENALTIES		
Yellow cards	4	12
Red cards		



2010 (16-6-1, 7-2-1) H 10-1-1 · A 5-4-0 · N 1-1-0 **HEAD COACH MARK KRIKORIAN**





DATE	W/L/T	FSU	OPP	SITE
08/20	Washington State#W	1	0	A
08/22	Gonzaga#W	2	0	N
08/29	StetsonW	6	0	H
09/03	AuburnL (2ot)	2	3	A
09/05	MercerW	3	0	A
09/10	FloridaL (ot)	1	2	H
09/12	UCFW	3	1	H
09/19	ArkansasW (ot)	1	0	Н
09/26	Miami W	2	0	A
09/30	Wake ForestW (ot)	1	0	H
10/03	DukeW	3	1	H
10/07	Clemson W	3	0	Н
10/14	North CarolinaL	0	1	A
10/17	NC State W	4	1	A
10/21	VirginiaT (2ot)	0	0	H
10/24	Virginia TechW	2	0	H
10/28	MarylandL	1	2	A
10/31	Boston CollegeW	1	0	A
11/03	Wake Forest^L	1	3	N
11/12	Middle Tennessee State*W	3	0	H
11/14	South Florida*W	2	1	H
11/20	Marquette*W	3	0	Н
11/26	Stanford%L	0	5	A

at Pullman, WA; BOLD = ACC Regular Season; ^ACC Tournament, Cary, NC; *NCAA Tournament, Tallahassee, FL; %NCAA Tournament, Palo Alto, California

ГЕАМ	STATISTICS	

SHOT STATISTICS	FSU	OPP
Goals-Shot attempts	45-300	20-220
Goals scored average	1.96	0.87
Shot pct	150	
Shots on goal-Attempts	147-300	117-220
SOG pct	490	532
Shots/Game	13.0	9.6
Assists	40	19
GOAL BREAKDOWN		
Total Goals	45	20
Penalty	4	0
Unassisted	10	3
Overtime	2	2
CORNER KICKS	109	80
Goals off corners	3	0
PENALTY KICKS	4-4	0-1
OFFSIDES	33	19
PENALTIES		
Yellow cards	6	18
Red cards	0	0

2011* (18-7-1, 5-5-0) H 9-2-0 · A 6-4-0 · N 3-1-1 **HEAD COACH MARK KRIKORIAN** FINAL RANKING: NSCAA - 3; SA - 6; ST - 7





DATE	W/L/T	FSU	OPP	SITE
08/19	Oregon StateW	1	0	A
08/21	PortlandL	1	2	A
08/26	New MexicoW	1	0	H
08/28	North FloridaW	5	0	H
09/02	MarquetteW	3	1	Н
09/04	UABW	4	0	A
09/09	FloridaW	3	2	A
09/11	MercerW	4	0	Н
09/15	Wake ForestL	0	2	A
09/18	DukeL	1	2	A
09/22	Clemson W	6	2	A
09/29	North CarolinaL	0	2	Н
10/02	NC State W	2	0	Н
10/08	VirginiaL (ot)	3	4	A
10/13	MarylandL	0	3	Н
10/16	Boston CollegeW	1	0	Н
10/23	MiamiW	4	2	Н
10/27	Virginia TechW	2	0	A
10/30	North Carolina^W (2ot)	1	0	A
11/04	Virginia^^W	2	1	N
11/06	Wake Forest^^ T (20t)	1	1	N
	(won ACC title on pks 3-1)			
11/11	Samford**W	2	0	Н
11/18	Portland***W	3	1	N
11/20	Louisville***W	2	0	N
11/25	Virginia**W	3	0	Н
12/02	Stanford%L	0	3	N
POLD - AC	C Dogular Saganu AACC Tournament First De	and AACC	Tours and and	Came NC

 $\textbf{BOLD} = \textbf{ACC Regular Season;} \land \textbf{ACC Tournament - First Round;} \land \land \textbf{ACC Tournament, Cary, NC;}$ **NCAA Tournament, Tallahassee, FL; ***NCAA Tournament, Memphis, TN; %College Cup, Kennesaw, GA

TEAM STATISTICS		
SHOT STATISTICS		
Goals-Shot attempts	55-373	28-253
Goals scored average		
Shot pct		
Shots on goal-Attempts	174-373	109-253
SOG pct		
Shots/Game	14.3	9.7
Assists	62	24
GOAL BREAKDOWN		
Total Goals		
Penalty	1	3
Unassisted	8	11
Overtime	1	1
CORNER KICKS	128	93
Goals off corners	2	2
PENALTY KICKS	1-2	3-3
OFFSIDES	48	24
PENALTIES		
Yellow cards	11	17
Red cards	0	0



SEASON RECA

2012 (20-4-0, 8-2-0) H 14-0 · A 6-2 · N 0-2 **HEAD COACH MARK KRIKORIAN** FINAL RANKING: NSCAA - 4; SA - 4; ST - 6






DATE	W/L/T	FSU	OPP	SITE
08/17	MinnesotaW	3	2	A
08/24	UCFW	1	0	A
08/31	FloridaW	1	0	Н
09/02	College of CharlestonW	4	0	Н
09/07	Cal State FullertonW	2	1	Н
09/09	ArkansasW	1	0	A
09/13	DukeW	1	0	Н
09/16	Wake ForestW	1	0	Н
09/21	Jackson StateW	5	0	Н
09/27	North CarolinaW	1	0	A
09/30	NC State W	2	0	A
10/04	Clemson W	7	0	Н
10/11	Virginia TechW	1	0	Н
10/14	Virginia W (ot)	1	0	H
10/18	Boston CollegeL	2	3	A
10/21	MarylandW	1	0	A
10/25	MiamiL	0	1	A
10/28	Boston College^W	4	0	Н
11/02	Virginia^^L	2	4	N
11/09	Miss. Valley State*W	6	0	Н
11/16	Texas Tech*W (2ot)	3	2	Н
11/18	Texas A&M*W	4	0	Н
11/23	Notre Dame*W	1	0	Н
11/30	Penn State%L (ot)	1	2	N
11/30	Penn State%L (ot)	1	2	N

BOLD = ACC Regular Season; ^ACC Tournament - First Round; ^^ACC Tournament, Cary, NC; *NCAA Tournament, Tallahassee, FL; %College Cup, San Diego, CA

TEAM STATISTICS		
SHOT STATISTICS	FSU	OPP
Goals-Shot attempts	55-394	15-197
Goals scored average	2.29	
Shot pct	140	
Shots on goal-Attempts	168-394	93-197
SOG pct		
Shots/Game	16.4	8.2
Assists	63	13
GOAL BREAKDOWN		
Total Goals	55	15
Penalty	1	0
Unassisted	6	3
Overtime	2	1
CORNER KICKS	139	78
Goals off corners	4	0
PENALTY KICKS	1-1	0-0
OFFSIDES	42	64
PENALTIES		
Yellow cards	5	4
Red cards		

2013* (23-2-3, 10-1-2) H 16-0-1 · A 4-1-2 · N 3-1-0 **HEAD COACH MARK KRIKORIAN**





DATE	W/L/T	FSU	OPP	SITE
08/23	Oregon StateW	1	0	Н
08/25	AuburnW	4	1	Н
08/30	FloridaW	3	0	A
09/01	UCFW (ot)	1	0	Н
09/06	Oklahoma State T (20t)	1	1	Н
09/08	OklahomaW	1	0	Н
09/12	Wake ForestT (2ot)	0	0	A
09/15	DukeW	2	1	A
09/18	North CarolinaW	1	0	H
09/22	NC State W	1	0	H
09/26	MiamiW	4	0	H
09/29	ClemsonT (2ot)	1	1	A
10/03	Boston CollegeW	4	3	H
10/10	SyracuseW (ot)	1	0	A
10/13	PittsburghW	4	0	H
10/20	MarylandW	2	1	H
10/24	Virginia TechW	2	1	A
10/27	VirginiaL (ot)	0	1	A
10/31	Notre Dame W (20t)	2	1	Н
11/03	Duke^W	2	0	Н
11/08	North Carolina^^W (ot)	2	1	N
11/10	Virginia Tech^^W	1	0	N
11/15	South Alabama**W	5	0	Н
11/21	Ole Miss**W	3	1	Н
11/23	Colorado**W	4	0	Н
11/29	Boston College**W	4	0	Н
12/06	Virginia Tech%W	3	2	N
12/08	UCLA%L (ot)	0	1	N
POLD - AC	C Pagular Saggar AACC Tournament First D.	aund, AAACC	Tournamont	Cam NC

BOLD = ACC Regular Season; ^ACC Tournament - First Round; ^^ACC Tournament, Cary, NC; **NCAA Tournament, Tallahassee, FL; %College Cup, Cary, NC

TEAM STATISTICS		
SHOT STATISTICS	FSU	OPP
Goals-Shot attempts	59-418	16-199
	2.11	
Shot pct	141	
Shots on goal-Attempts	174-418	91-199
SOG pct	416	
	14.9	
Assists	59	15
GOAL BREAKDOWN		
Total Goals	59	16
Penalty	5	0
Unassisted	16	5
Overtime	4	2
CORNER KICKS	142	80
Goals off corners	2	0
PENALTY KICKS	5-5	0-0
OFFSIDES	45	52
PENALTIES		
Yellow cards	5	13
Red cards	0	0

SON RECAP

2014*~.....(24-1-1, 9-0-1)

H 13-1-0 · A 7-0-1 · N 4-0-0 **HEAD COACH MARK KRIKORIAN** FINAL RANKING: NSCAA - 1; SA - 2; TDS - 1





DATE	W/L/T	FSU	OPP	SITE
08/22	PortlandW	1	0	H
08/24	MinnesotaW	4	1	Н
08/29	Oklahoma StateW (2ot)	2	1	A
08/31	OklahomaW	1	0	A
09/05	FloridaL	1	2	Н
09/08	St. John'sW	4	0	H
09/14	StetsonW	7	0	H
09/18	ConnecticutW	3	2	A
09/21	Boston CollegeW	2	0	A
09/25	LouisvilleW	6	0	H
09/28	VirginiaW	1	0	Н
10/04	Miami W	3	0	A
10/09	SyracuseW	2	0	Н
10/12	Virginia TechW	2	1	Н
10/18	PittsburghW	3	0	A
10/23	North CarolinaT (20t)	1	1	A
10/26	NC State W	4	0	A
10/31	Duke W	2	0	H
11/07	Notre Dame^^W	3	1	N
11/09	Virginia^^W	1	0	N
11/14	South Alabama**W	5	0	Н
11/21	Northeastern**W	3	0	Н
11/23	UCF**W	1	0	H
11/28	South Carolina**W	5	0	H
12/05	Stanford%W	2	0	N
12/07	Virginia%W	1	0	N

 $\pmb{BOLD = ACC \ Regular \ Season;} \ \land \land ACC \ Tournament, \ Greensboro, \ NC; \ **NCAA \ Tournament,$ Tallahassee, FL; %College Cup, Boca Raton, FL

TEAM STATISTICS		
SHOT STATISTICS	FSU	OPP
Goals-Shot attempts	70-487	9-147
Goals scored average	2.69	0.35
Shot pct	144	
Shots on goal-Attempts	229-487	55-147
SOG pct	470	374
Shots/Game	18.7	5.7
Assists		
GOAL BREAKDOWN		
Total Goals	70	9
Penalty	2	0
Unassisted	7	1
Overtime	1	0
CORNER KICKS	169	73
Goals off corners	4	1
PENALTY KICKS	2-5	0-1
OFFSIDES	34	33
PENALTIES		
Yellow cards	7	17
Red cards	0	0

^{*} denotes ACC Champions; ~ denotes National Champions

KEY: NSCAA = National Soccer Coaches Association of America; ST = Soccer Times; SA = Soccer America; TDS = TopDrawerSoccer

JAC #14 Nov	CKSO FLO 7. 8, 20	RIDA	LESTATElahassee, FL		
Goa	ls by po	eriod	1	2	Tot
	sonville		0	1	1
Flori	ida Stat	e	0	4	4
sco	DING	G SUMI	MADV		
1 2 3 4 5	49:20 54:33 71:20 71:42 82:29	FSU FSU FSU JU FSU	Amber Tollefson (Emma Breland) Emma Breland (R Kristin Boyce (un	achael Watkin assisted) anassisted)	n)
			e 9 (Melissa Cancio	9) Florida	State 5
		vford 5)	c > (Melissa Galler	<i>5 5)</i> , 11011dd	otate 3
	TES: F		tate records first-even	r NCAA Tour	nament
#11 Nov	FLO 7. 12, 2	RIDA	STATEainesville, FL		
		period	1	2	Tot
Flori	ida Stat ida	e	1	1	2
SCC		G SUMI FSU	MARY Rachael Watkin (C	Cindy Schofiel	ld:

SC	CORIN	G SUM	MARY
1	4:55	FSU	Rachael Watkin (C.

Summer Corum)

6:29 UF Robin Fulton (unassisted) 47:55 FSU Summer Corum (Marte Vik Edvardsen)

Shots: Florida State 8, Florida 16

Saves: Florida State 6 (Sarah Crawford 6), Florida 2 (Jordan Kellgren 2; TEAM 1)

NOTES: Florida State advance to first ever Sweet 16 with second win of the year against UF.

#14 FLORIDA STAT	ГЕ		0
#5 CLEMSON			2
Nov. 17, 2000, Clemson ATTENDANCE: 1,361	•		
Goals by period Florida State	1 0	2 0	Tot 0

Clemson

SCORING SUMMARY 1 39:11 CU Tatun Tatum Clowney (Julie Augustyniak) 63:48 CU Allison Mitchell (Heather Beem; Leigh Clark)

Shots: Florida State 2, Clemson 21

Saves: Florida State 9 (Sarah Crawford 9), Clemson 2 (Katie

NOTES: Season ends in Sweet 16 in Florida State's first-ever NCAA Tournament appearance.

2001 (1-1-0)	
#16 FLORIDA STATE	1
AUBURN	0
Nov. 16, 2001, Clemson, SC	
ATTENDANCE: 720	

SCORING SUMMARY

Goals by period

Florida State

Auburn

58:01 FSU Camie Bybee (10) (Jez Ratliff; Maren Vik Edvardsen)

Shots: Auburn 9, Florida State 13

Saves: Auburn 5 (Megan Rivera 4; TEAM 1), Florida State 2 (Kerry York 2)

NOTES: Florida State wins opening round NCAA Tournament game for second straight year.

#18 CLEMSON		•••••	1
Nov. 18, 2001, Clemso ATTENDANCE: 986	on, SC		
Goals by period Florida State	1	2	Tot
Florida State	0	0	0
Clemson	0	1	1

#16 FLORIDA STATE 0

SCORING SUMMARY 1 75:24 CU Paige Paige Ledford (10) (Lindsay Browne)

Shots: Florida State 11, Clemson 8

Saves: Florida State 3 (Kerry York 3), Clemson 4 (Katie Carson 2: TEAM 2)

NOTES: Clemson ends Florida State's NCAA Tournament run for the second year in a row.

2002 (2-1-0)	
OLE MISS	0
#21 FLORIDA STATE 2	2
Nov. 15, 2002, Tallahassee, FL	
ATTENDANCE: 972	

Goals by period	1	2	Tot
Ole Miss	0	0	0
Florida State	1	1	2

SCORING SUMMARY

Tot

0

41:26 FSU 71:40 FSU Cindy Schofield (Penalty kick) Jez Ratliff (6) (Cindy Schofield)

Shots: Ole Miss 16, Florida State 12

Saves: Ole Miss 4 (Brittany Gillespie 4), Florida State 5 (Kerry

NOTES: Seminoles remain undefeated in NCAA Tournament openers at 3-0.

AUBURN 1	
#21 FLORIDA STATE 2	
Nov. 17, 2002, Tallahassee, FL	
ATTENDANCE: 685	

Goals by period	1	2	To
Auburn	0	1	1
Florida State	1	1	2

SCORING SUMMARY

1	18:14	FSU	Camie Bybee (5) (Cindy Schofield)
2	63:34	AUB	Christina Culver (9) (Sarah Steinmann
3	86:19	FSU	Cindy Schofield (15) (Jenny Garcia;
			Leah Gallegos)

Shots: Auburn 3, Florida State 10

Saves: Auburn 6 (Rivera, Megan 5; TEAM 1), Florida State 1 (Kerry York 1)

NOTES: Florida State advances to second Sweet 16 in the last three seasons.

#21 FLORIDA STATE	0
#4 CONNECTICUT	1
Nov. 24, 2002, Storrs, CT	
ATTENDANCE: 1,199	

Goals by period Florida State	1	2	Tot
Florida State	0	0	(
Connecticut	1	0	1

SCORING SUMMARY
1 1:10 UConn Brittany Barakat (11) (Jennifer Sullivan)

Shots: Florida State 10, Connecticut 8

Saves: Florida State 2 (Kerry York 1; Team 1), Connecticut 6 (Maria Yatrakis 5; TEAM 1)

NOTES: Seminoles held without a goal for the first time in 22 matches.



FSU DEFEATS JACKSONVILLE FOR THE SCHOOL'S FIRST VICTORY IN THE NCAA TOURNAMENT IN 2000.

2003 (4-1-0) DARTMOUTH							
Goals Dartmo		iod	1 0 1		2 0 4		Tot 0 5
SCORING SUMMARY							
	by per	(CE: 1,00	1 1 0	2 0 1	OT 0 0 0	O2 0 1	Tot 1 2
1 29: 2 45: 3 10: Shots: Saves: NOTE: the NC	08 AU 34 FS 1:04 FS Auburn Auburn S: Galleg AA Tou	Lind U Amb U Leab 12, Florio 5 (Megan R os' golden	h Steinman Isay Giblin) per Tollefso I Gallegos (da State 18 ivera 5), Flor goal is the fi nd ties Gall	n (4) (17) (A ida Stat	India mber T te 3 (Joy r for Flo	Frotter Follefso McKer orida St) on) nzie 3) rate in

1	20:11	rsu	Kelly Rowland (6)	(Katie Beai)	
2	68:18	FSU	Jez Řatliff (5) (An	nber Tollefson)
3	87:09	UF	Megan McMillan	(4) (Melanie l	Booth)
Sh	ots: Flo	rida Sta	14, Florida 8		
			e 2 (Joy McKenzi	e 2), Florida	5 (Brittni
	odwin 5	,			
			ate wins its fourth g	ame against U	F school's
firs	st ever Co	ollege C	p		
#1	8 CO	NNEC	ΓΙCUT		2
			TATE		
	_				U
De	ec. 5, 200	03, Cary	NC (College Cup)	
ΑΊ	TEND	ANCE	8,267		
			.,		
Go	oals by	period	1	2	Tot
Co	nnecticu	ıt	0	2	2

ATTENDANCE: 847	•				
Goals by period	1	2	OT	02	Tot
Florida State	2	0	0	1	3
West Virginia	0	2	0	0	2

#6 FLORIDA STATE 3 #9 WEST VIRGINIA 2

Nov. 23, 2003, Morgantown, WV

SC	ORING	G SUM	MARY		
1	13:48	FSU	Kelly Rowland (5) (Rachel McDowell;		
			Jez Řatliff)		
2	21:30	FSU	Katie Beal Penalty kick		
3	46:32	WVU	Lisa Zanti (5) (Lisa Stoia)		
4	87:21	WVU	Leslie Barden (6) (Ashley Weimer)		
5	109:39	FSU	Leah Gallegos (18) (Katie Beal; Jez Ratliff		
Shots: Florida State 20, West Virginia 20					

Saves: Florida State 4 (Joy McKenzie 4), West Virginia 8 (Lana Bannerman 8)

NOTES: Gallegos' second straight golden goal sends FSU to its first ever Elite Eight.

MAYIAG DASANI DASAN	
2003 SEMINOLES AT THE COLLEGE CUP IN CARY, N.C.	

2003 SEMINOLES	AT THE COLLEGE	CUP IN CARY, N.C.
----------------	----------------	--------------------------

	2003 SEMINOLES AT THE COLLEGE CUP IN CARY, N.C.						
#6 FLORIDA STAT	E		2	2005 (3-1-1)			
#7 FLORIDA				#7 FLORIDA ST			3
Nov. 28, 2003, Gainesv	ille, FL			FLORIDA ATLA	ANTIC		0
ATTENDANCE: 3,432				Nov. 11, 2005, Gai	nesville, FL		
Goals by period	1	2	Tot	ATTENDANCE: 3	662		
Florida State	1 0		2	Goals by period	1	2	Tot
Florida	0	1	1	Florida State	1	2	3
SCORING SUMMARY				Florida Atlantic	0	0	0
1 56:11 FSU Kelly I 2 68:18 FSU Jez Ra	Rowland (6) (1 tliff (5) (Ambo n McMillan (4 prida 8	er Tollefson) (Melanie Bo			India Trotter (Katr Colette Swensen) Holly Peltzer (Meli India Trotter (Viol	issa Samokis a Odebrecht	shyn)
NOTES: Florida State wins first ever College Cup.	its fourth gan	ne against UF	school's	Saves: Florida Atlant (Ali Mims 0) NOTES: NCAA Tou	. ,	•	a State 0
#18 CONNECTICU	Т		2	110120.110.111	andment opening	Round	
#6 FLORIDA STAT Dec. 5, 2003, Cary, NC (C ATTENDANCE: 8,267	ollege Cup)		0	#7 FLORIDA ST Nov. 13, 2005, Gai ATTENDANCE: 2	TATE nesville, FL		
Goals by period	1	2	Tot				
Connecticut Florida State	1 0 0	2	2	Goals by period	1 0	2 1	Tot 1
				Florida State	1	1	2
SCORING SUMMARY 1 62:03 UConn Kriste 2 81:53 UConn Kriste Kathle Shots: Connecticut 13, Flo Saves: Connecticut 5 (Eri (Joy McKenzie 2) NOTES: Connecticut er second straight year and is beat Florida State in a mont	n Graczyk (19 n Graczyk (20 een Frank) orida State 20 n Rice 4; TEA ads Florida S the first tean	0) (Jessica Gje LM 1), Florida tate's season	State 2	2 63:56 FSU 3 75:43 ILL Shots: Illinois 8, Flor Saves: Illinois 4 (Racl NOTES: NCAA Tou	Sel Kuralay (Kelly I India Trotter (unas Ella Masar (Laura I rida State 20 hel Frank 4), Floridarnament Second R	sisted) Redmond) a State 5 (Ali ound	
2004 (0-0-1) #17 FLORIDA STAT BOSTON COLLEGI Nov. 12, 2004, Gainesv ATTENDANCE: 822	Е			#6 CALIFORNI #11 FLORIDA S Nov. 20, 2005, Tall ATTENDANCE: 8 Goals by period California	STATElahassee, FL 602	2	Tot
ALLENDARIOL, 022				Florida State	0	2	2

SCORING SUMMARY 49:48 FSU 85:23 FSU

Shots: California 11, Florida State 8

quarterfinals for second time in three years.

89:23 CAL

Kelly Rowland (3) (unassisted) India Trotter (12) (Sel Kuralay) Katie Ratican (3) (Tracy Hamm; Nkechi Kanu)

Saves: California 3 (Ashley Sulprizio 3), Florida State 6 (Ali

NOTES: NCAA Tournament Round of 16. FSU advances to

2004 (0-0-1)

#17 FLORIDA STATE 0
BOSTON COLLEGE 0
Nov. 12, 2004, Gainesville, FL
ATTENDANCE: 822

Goals by period	1	2	ОТ	02	Tot
Florida State	0	0	0	0	0
Boston College	0	0	0	0	0

Shots: Boston College 12, Florida State 10

Saves: Boston College 2 (Katie Taylor 2), Florida State 5 (Joy McKenzie 5)

NOTES: Boston College advances on pk's, 3-1



#7 FLORIDA STA #2 NORTH CARO Nov. 25, 2005, Chap ATTENDANCE: 2,5	OLINAel Hill, NC		NOTES: FSU improves to 7-0 all-time at home in NCAA Tourney #1 Dec	FLORIDA STAT NOTRE DAME. : 1, 2006, Cary, NC (0 TENDANCE: 8,412
Goals by period Florida State North Carolina	1 2 C		#21 CALIFORNIA	als by period ida State re Dame
SCORING SUMMA 1 8:25 FSU 2 56:26 NC Shots: Florida State 7, Saves: Florida State 18: 2 (Anna Rodenbough 2 NOTES: NCAA Tourn College Cup on penalty	India Trotter (13) (u Kendall Fletcher (5) Tarpley; Heather O' North Carolina 31 (Ali Mims 13; Team 5) (ament Quarterfinals.	(Lindsay Reilly) , North Carolir	Goals by period 1 2 Tot 1 2 Tot 1 2 1 2 1 2 2 2 3 3 3 3 3 3 3	ORING SUMMAR 35:32 ND G 38:21 ND Ji 85:1:22 FSU I: 9ts: Florida State 10, N 9s: Florida State 8 (All ne 1 (Lauren Karas 1) TES: NCAA Division ifinal; FSU's third Coli
# 7 FLORIDA STA #4 UCLA Dec. 2. 2005, Colleg ATTENDANCE: 6,7 Goals by period Florida State	e Station, TX (Col	•••••	Mims 2) NOTES: FSU moves to round of 16 for third time in four years #15 ILLINOIS	007 (5-1-0) NNESAW STAT 4 FLORIDA STA v. 16, 2007, Tallaha TENDANCE: 963
UCLA SCORING SUMMA 1 38:08 UCLA	2 2 RY Christina DiMartine	4 to (4) (unassisted	Goals by period 1 2 Tot Flor	als by period nesaw State ida State
2 42:49 UCLA 3 58:35 UCLA 4 77:44 UCLA Shots: Florida State 9,	Danesha Adams (21 Christina DiMartin (McCall Zerboni) Kara Lang (17) (Ste UCLA 20	o (5)	F1: 1. Ct. t. 1 0 1	ORING SUMMAR! 11:03 FSU Sa 14:52 FSU Sa 26:43 FSU Sa
Saves: Florida State 3 (Ali NOTES: NCAA Divis: Semifinal. FSU's second seasons.	ion I Women's Soccer	Championship	Short Saves: Illinois 4 (Lindsey Carstens 4), Florida State 1 (Ali Short Saves) Mims 0; Team 1)	ots: Kennesaw State 6, es: Kennesaw State 10 (es (Erin McNulty 0; K
2006 (4-1-0) JACKSONVILLE #5 FLORIDA STA Nov. 10, 2006, Tallal	ТЕ		#25 CLEMSON	U 4 FLORIDA STA v. 18, 2007, Tallaha TENDANCE: 861
ATTENDANCE: 1,0 Goals by period Jacksonville	1	2 To	Goals by period 1 2 Tot LSU	als by period ida State
SCORING SUMMA	4 RY Kelly Rowland (4) (Selin Kuralay; Bec Katrin Schmidt (3)	2 ky Edwards) (Kelly Rowland	SCORING SUMMARY 1 30:27 CU Molly Franklin (6) (unassisted) 2 49:17 FSU Selin Kuralay (13) (Sarah Wagenfuhr) 3 62:43 FSU Becky Edwards (1) (unassisted) Shots: Clemson 11, Florida State 25 4	ORING SUMMAR 20:24 FSU F 66:43 FSU F 73:27 FSU F 74:36 FSU M
3 36:38 FSU 4 43:02 FSU 5 47:42 FSU	Katrin Schmidt (4) Katrin Schmidt (5) (K Brittney Marriott (1)	Grsten van de Vei) Mims 3) Sho	ots: LSU 10, Florida St

	:42 F:		Brittney Marriott (1) (unassisted) Annie Stalzer (1) (Victoria Damren)	NOTES: FSU goes to back-to-back College Cups; Seminoles have been to three of the last four College Cups
Shots	Jackson	nville 5, Flo	orida State 36	
Saves	Jackson	nville 9 (Mi	ichelle Kmiotek 9), Florida State (Ali	
	N	VCAA		4.0.4.0.0.0.0.0.0.0.0.0.0.0.0.0.0.0.0.0

NC44 2005 WOMEN'S COLLEGE CUP COLLEGE CUP	
COLLEGE STATION, TEXAS	

2005 SEMINOLES AT THE COLLEGE CUP IN COLLEGE STATION, TEXAS

#5 FLORIDA STATE				
Goals by period	1	2	Tot	
Florida State	0	1	1	
Notre Dame	2	0	2	
SCORING SUMMARY 1 35:32 ND Courtney Rosen (2)(unassisted) 2 38:21 ND Jill Krivacek (5) (Brittany Bock; Kerri Hanks) 3 51:22 FSU India Trotter (8) (Kelly Rowland) Shots: Florida State 10, Notre Dame 15 Saves: Florida State 8 (Ali Mims 7; Libby Gianeskis 1), Notre Dame 1 (Lauren Karas 1) NOTES: NCAA Division I Women's Soccer Championship Semifinal; FSU's third College Cup appearance in four years;				
2007 (5-1-0) KENNESAW STATE				
Goals by period	1	2	Tot	
Goals by period Kennesaw State	0	0	0	
Florida State	3	0	3	
SCORING SUMMA	Sanna Talonen (Sanna Talonen (Sanna Talonen (Yamaguchi; Ma 6, Florida State 2 0 (Katie Piotrow	12) (Mami Ya (13) (Mami rissa Kazbou 26 ski 8; Team 2	maguchi) r)	
LSU				
Goals by period	1	2	Tot	
LSU	0	2 0	0	
Florida State	1	3	4	
SCORING SUMMA	RY			
1 20:24 FSU	Holly Peltzer (3			
2 66:43 FSU	Kirsten van de	Ven (6) (una	ssisted)	
3 73:27 FSU	Kirsten van de Yamaguchi; Ra		1111	
4 74:36 FSU	Mami Yamag		(Katrin	
Schmidt)	_			
Shots: LSU 10, Florida		1	.1.0	
Saves: LSU 6 (Valerie Vo 1 (Erin McNulty 1)	ogier 6; Jackie Mo	osetey 0), Flor	rıda State	
NOTEC EL :1 C.	. 1	. 41.11	1 . 6 (1.	

Goals by period	1 0	2 0	To
Florida State	1	3	
SCORING SUMMARY			

NOTES: Florida State advances to the third round of the

#10 TEXAS0 #14 FLORIDA STATE......4

NCAA Tournament and will face Texas

Nov. 23, 2007, Tallahassee, FL ATTENDANCE: 1,091

1	37:54	FSU	Sanna Talonen (14) (Katrin Schmidt)
2	46:47	FSU	Mami Yamaguchi (23) (Holly Peltzer)
3	67:35	FSU	Marissa Kazbour (3) (Mami Yamaguchi)
4	69:53	FSU	Rachel Lim (4) (Mami Yamaguchi
			Lauren Switzer)

Shots: Texas 5, Florida State 29

Saves: Texas 7 (Dianna Pfenninger 4), Florida State 2 (Erin McNulty 2) NOTES: Florida State advances to NCAA Quarterfinals for third straight year

Shots: Boston College 10, Florida State 27

Saves: Boston College 10 (Jillian Mastroianni 9; Team 1), Florida State 3 (Kate Milstead 3)

2014 NATIONAL CHAMPIONS ~ 8 COLLEGE CUPS (2003, '05, '06, '07, '11, '12, '13, 14)



2007 SEMINOLES AT THE COLLEGE CUP IN COLLEGE STATION, TEXAS

#24 CONNECTION #14 FLORIDA ST Nov. 30, 2007, Tallal ATTENDANCE: 1,7	ATEhassee, FL				2008 (3-1-0) MISSISSIPPI VALLEY STATE
Goals by period	1 2	OT (02	Tot	ATTENDANCE: 390
Connecticut Florida State	1 1 1 1	0 0) [2	Goals by period 1 2 Tot Mississippi Valley State 0 0 0
2 17:41 FSU	Brittany Tegele Sanna Taloneni Annie Yi (7) (t Sanna Talonen Sanna Talonen Florida State 23 (Stephanie Lab 1) advances to thir ears.	(15) (Mami Y massisted) (16) (Katrin (17) (Katrin 3 be 10), Flori d straight Co	amagu Schmi Schmi ida Sta bllege (chi) idt) idt) te 4 Cup	Florida Ŝtate 3 4 7 SCORING SUMMARY 1 6:55 FSU Tiffany McCarty (11) (Amanda DaCosta; Sanna Talonen) 2 10:56 FSU Sanna Talonen (15) (Rachel Lim; Katrin Schmidt) 3 25:51 FSU Sanna Talonen (16) (Julie Lancos) 4 49:25 FSU Julie Lancos (1) (Lauren Switzer) 5 61:00 FSU Lauren Switzer (5) (Jessica Price) 6 62:12 FSU Toni Pressley (4) (unassisted) 7 64:01 FSU Marissa Kazbour (4) (Toni Pressley; Jessica Price) Shots: Mississippi Valley State 0, Florida State 28 Saves: Mississippi Valley State 12 (Kristin Swanson 11; Team 1), Florida State 0 (Kate Milstead 0; Kimmy Diaz 0) NOTES: NCAA Tournament Opening Round; FSU school record for goals in an NCAA Tournament game
SCORING SUMMA				Tot 2 3	
1 0:15 FSU 2 14:16 ND 3 32:22 FSU 4 55:32 ND 5 71:30 FSU	Mami Yamaguch Carrie Dew (2 Sanna Talonen Elise Weber (2 Amanda DaCo	2) (Kerri Hai (18) (Mami Y 3) (unassiste	nks) 'amagu d)	chi)	Goals by period 1 2 Tot Florida State 1 0 1 Auburn 0 0 0
Shots: Notre Dame 16. Saves: Notre Dame 2 (Lau NOTES: FSU wins firs	ren Karas 2), Floric				SCORING SUMMARY 1 38:46 FSU Jessica Price (3) (Amanda DaCosta) Shots: Florida State 26, Auburn 10
#14 FLORIDA ST #9 SOUTHERN C Dec. 9, 2007, Colleg	CAL ge Station, TX				Saves: Florida State 6 (Kate Milstead 6), Auburn 12 (Allison Whitworth 12) NOTES: FSU advances to third round of NCAA Tournament for fourth consecutive year and for seventh time since 2000
ATTENDANCE: 8,2	255				#10 BOSTON COLLEGE0

Tot

Marihelen Tomer (5) (unassisted)

Janessa Currier (5) (unassisted)

Saves: Florida State 4 (Erin McNulty 4), USC 2 (Kristin Olsen 2)

NOTES: NCAA Division I Women's Soccer Championship Final; FSU plays in first-ever national championship game

Goals by period

SCORING SUMMARY

Shots: Florida State 11, USC 8

75:02 USC

Florida State Southern Cal NOTES: FSU remains undefeated all-time at home in postseason play running record to 15-0-0; advances to quarterfinals for fourth consecutive year and for fifth time in school history #6 FLORIDA STATE......0 #1 NOTRE DAME......2 Nov. 28, 2008, South Bend, IN **ATTENDANCE: 2332** Goals by period Florida State Tot Boston College SCORING SUMMARY Jessica Schuveiller (1) (Kerri Hanks) Taylor Knaack (5) (Kerri Hanks) 1 18:10 ND 2 76:06 ND **Shots:** Florida State 11, Notre Dame 12 Saves: Florida State 3 (Kate Milstead 3), Notre Dame 3 (Kelsey Lysander 2, Team 1) NOTES: NCAA Quarterfinals 2009 (3-1-0) SOUTHEASTERN LOUISIANA1 #6 FLORIDA STATE......4 Nov. 13, 2009, Tallahassee, FL ATTENDANCE: 807 Goals by period Southeastern Louisiana Tot Florida State SCORING SUMMARY Jessica Price (13) (Lauren Switzer) 0:57 FSU 13:39 FSU Jessica Price (14) (Lauren Switzer) Maiya Cooper (14) (unassisted) Ella Stephan (3) (Becky Edwards) 19:16 SLU 27:46 FSU 43:21 FSU Breezy Hupp (2) (Alex Crown) Shots: SE Louisiana 5, Florida State 22 Saves: SE Louisiana 4 (Lacey Bockhaus 2; Team 2), Florida State 1 (Erin McNultv 1) CALIFORNIA0 #6 FLORIDA STATE......3 Nov. 15, 2009, Tallahassee, FL ATTENDANCE: 962 **Tot** 0 Goals by period California Florida State SCORING SUMMARY Jessica Price (15) (Amanda DaCosta) Tiffany McCarty (17) (A. DaCosta) Toni Pressley (2) (Becky Edwards; 33:03 FSU 40:18 FSU Lauren Switzer) Shots: California 8, Florida State 8 Saves: California 2 (Gina Pellegrini 2), Florida State 5 (Erin #22 TEXAS A&M1 #6 FLORIDA STATE......2

Tot

SCORING SUMMARY

Nov. 20, 2009, Tallahassee, FL

ATTENDANCE: 1659

Goals by period Texas A&M

Florida State

54:49 TAMU 64:48 FSU Rachel Shipley (unassisted) Lauren Switzer (2) (Casey Short) 107:59 FSU Jessica Price (16) (Tiffany McCarty)

OT O2 Tot

Shots: Texas A&M 8, Florida State 21

and for sixth time in school history.

Saves: Texas A&M 8 (Kristin Arnold 7; Team 1), Florida State 1 (Erin McNulty 1) NOTES: Advances to quarterfinals for fifth consecutive year

Tori Huster (4) (Sarah Wagenfuhr)

#6 FLORIDA STATE.....1

Nov. 22, 2008, Tallahassee, FL

ATTENDANCE: 1140

SCORING SUMMARY

Goals by period

Boston College

Florida State

#5 NOTRE DAM! #6 FLORIDA STA Nov. 27, 2009, Tallal	TE		
ATTENDANCE: 200	00		
Goals by period Notre Dame Florida State	1 2 0	2 0 0	Tot 2 0
SCORING SUMMA 1 38:35 ND 2 39:26 ND Shots: Notre Dame 14, Saves: Notre Dame 5 (McNulty 1) NOTES: FSU falls for tle	RY Melissa Henders Haley Ford (3) (Florida State 14 (Nikki Weiss 5),	son (18) (un Rose Augus Florida Stat me in postse	nassisted) tin) e 1 (Erin
2010 (3-1-0) MIDDLE TENNE #15 FLORIDA ST Nov. 12, 2010, Tallal ATTENDANCE: 83-	ATEhassee, FL		
Goals by period Middle Tennessee State Florida State	1 0 1	2 0 2	Tot 0 3
SCORING SUMMA 1	Breezy Hupp (4) Casey Short (4) Casey Short (5) ee State 5, Florida	(unassisted) (Amanda D a State 15) aCosta)
#25 SOUTH FLO #15 FLORIDA ST Nov. 12, 2010, Tallal ATTENDANCE: 78	ATEhassee, FL		
Goals by period South Florida Florida State SCORING SUMMA 1 1 23:59 FSU 2 44:45 USF 3 59:47 FSU Shots: USF 5, Florida Saves: USF 4 (Nicole McContext) Saves: USF 4 (Nicole McContext)	Kassey Kallman Sharla Passariell Toni Pressley (4 State 12	o (4) (unass) (Penalty K	isted) ick)
#12 MARQUETT #11 FLORIDA ST Nov. 20, 2010, Tallal ATTENDANCE: 98	E ATEhassee, FL		0
Goals by period Marquette Florida State	1 0 1	2 0 2	Tot 0 3
SCORING SUMMA 1 7:51 FSU 2 54:37 FSU 3 83:18 FSU Shots: Marquette 16, F Saves: Marquette 4 (N: Wys 5, Team 2)	Rachel Lim (3) (Ella Stephan (1) Breezy Hupp (5) lorida State 12	(Pressley, F) (Ines Jaure	Iuster) na)
#11 FLORIDA ST #1 STANFORD Nov. 26, 2010, Palo A ATTENDANCE: 213	Alto, CA		
Goals by period Florida State Stanford	1 0 1	2 0 4	Tot 0 5

SC	CORING	SUMM				
1	30:44	STAN	Mariah Nogueri		en Press;	
2	55:35	STAN	Alina Garciame Lindsay Taylor (a Lavin)	
3	59:25		Christen Press (
4	77:34	STAN	Teresa Novola (1)			
5	85:14		Marjani Hing-Glov			
Sh	ots: Star	ford 22, F	lorida State 6			
Sa	ves: Stan	ford 0 (Emi	ly Oliver 0), Florida	State 1 (Kelse	y Wys 10)	
•	044/	4 4 0\				
		4-1-0)			•	
#9	FLOR	RIDA ST	ATE		2	
No	ov. 11, 2	011, Tall	ahassee, FL			
A'	TEND	ANCE: 1	035			
G	oals by	period	1	2 0	Tot	
	mford		0		0	
Flo	orida Stat	e	0	2	2	
SC	CORING	SUMM	ARY			
1	57:34		Janice Cayman (Jessica Price)	-	-	
2	64:58	FSU	Tiana Brockway	(2) (unassis	ted)	
Sh	ots: San	ford 1, Flo	orida State 28			
Sa Sta	ves: San te 0 (Kel	nford 11 (2 sey Wys 0)	Alyssa Whitehead	10, Team 1)	, Florida	
P	ORTLA	ND			1	
	PORTLAND 1 #9 FLORIDA STATE 3					
				••••••		
	Nov. 18, 2011, Memphis, TN					
A'	TEND	ANCE: 1	637			
G	oals by	period	1	2	Tot	
Po	rtland	,	0	1	1	
Flo	orida Stat	e	2	1	3	
SCORING SUMMARY						
				7) (T:#)	MaCantr-	
1	8:30	FSU	Janice Cayman ((1) (1 iffany 1	vicCarty;	

Tori Huster)

Saves: Portland 4 (Hailee De Young 4), Florida State 4 (Kelsey Wys 4)

Tiana Brockway)

Dagny Brynjarsdottir (4) (Janice Cayman)

Kristin Grubka (3) (Katie Riley;

Taylor Brooke (1) (unassisted)

FSU

FSU

Shots: Portland 8, Florida State 14

15:01

84:25 POR

3 58:44 Florida State Stanford

Goals by period

ATTENDANCE: 9243

SCORING SUMMARY Chioma Ubogagu (10) (Teresa Noyola) Kristy Zurmuhlen (6) (Chioma Ubogagu; Lindsay Taylor) STAN STAN 23:44 Alina Garciamendez (1) (Madeleine Thompson) 63:45 STAN Shots: Florida State 12, Stanford 9

Saves: Virginia 5 (Chantel Jones 5), Florida State 6 (Kelsey Wys 6) NOTE: FSU advances to its fifth College Cup

#9 FLORIDA STATE......0 #1 STANFORD......3 Dec. 2, 2011, Kennesaw, GA (College Cup)

LOUISVILLE.....0 #9 FLORIDA STATE......2

Saves: Louisville 4 (Chloe Kiefer 4), Florida State 2 (Kelsey Wys 2) #8 VIRGINIA0 #9 FLORIDA STATE......3

Kassey Kallman (3) (Jessica Price) Tiffany McCarty (17) (Janice Cayman)

Ines Jaurena (4) (penalty kick) Dagny Brynjarsdottir (5) (Kassey Kallman) Tiffany McCarty (18) (unassisted)

Tot

Tot

Tot

0

Nov. 20, 2011, Memphis, TN ATTENDANCE: 101

Goals by period Louisville

SCORING SUMMARY 1 23:56 FSU Kas

FSU **Shots:** Louisville 11, Florida State 12

Nov. 25, 2011, Tallahassee, FL ATTENDANCE: 1378 Goals by period

Shots: Virginia 15, Florida State 13

SCORING SUMMARY FSU FSU

Florida State

76:48

Virginia Florida State

70:56 75:14 FSU

Saves: Florida State 0 (Kelsey Wys 0, Taylor Vancil 0), Stanford 6 (Emily Oliver 6)



2011 SEMINOLES AT THE COLLEGE CUP IN KENNESAW, GA.



2012 SEMINOLES AT THE COLLEGE CUP IN SAN DIEGO, CALIF.

2012 (4-1-0)
MISS. VALLEY STATE0
#4 FLORIDA STATE6
Nov. 9, 2012, Tallahassee, FL
ATTENDANCE: 520

Goals by period Miss. Valley State	1	2	Tot
Miss. Valley State	0	0	0
Florida State	3	3	6

SCORING	SUMMARY
SCORING	SUMMARI

\circ	OKIN	1 2 CIVILIV	IAKI
1	9:05	FSU	Dagny Brynjarsdottir (8)
			(Kristin Grubka, Jessica Price)
2	13:04	FSU	Ines Jaurena (4) (Casey Short)
3	22:11	FSU	Tiffany McCarty (11) (Jamia Fields)
4	59:27	FSU	Jamia Fields (2) (unassisted)
5	69:01	FSU	Tiffany McCarty (12) (unassisted)
6	79:25	FSU	Marta Bakowska-Mathews (1)
			(Carson Pickett)

Shots: Miss. Valley State 1, Florida State 39 Saves: Miss. Valley State 15 (Shelby Willcocks 12, Team 3), Florida State 0 (Kelsey Wys 0, Taylor Vancil 0)

TEXAS TECH	2
#4 FLORIDA STATE	3
Nov. 16, 2012, Tallahassee, FL	
ATTENDANCE: 839	

Goals by period	1	2	OT	O2	Tot
Texas Tech	1	1	0	0	2
Florida State	1	1	0	1	3

SCORING SUMMARY

1	14:45	TTU	Janine Beckie (13) (Jessica Fuston)
2	39:15	FSU	Marta Bakowska-Mathews (2)
			(unassisted)
3	65:05	FSU	Tiffany McCarty (13)
			(Dagny Brynjarsdottir)
4	87:51	TTU	Janine Beckie (14) (Alli Murphy)
5	103:57	FSU	Tiffany McCarty (14) (Casey Short)

Shots: Texas Tech 10, Florida State 20

Saves: Texas Tech 5 (Victoria Esson 4, Team 1), Florida State 4 (Kelsey Wys 4)

#15 TEXAS A&M0
#4 FLORIDA STATE4
Nov. 18, 2012, Tallahassee, FL
ATTENDANCE: 752

Goals by period	1	2	Tot
Texas A&M	0	0	0
Florida State	2	2	4

SCORING SUMMARY

1	16:15	FSU	Isabella Schmid (1) (Jessica Price)
2	21:45	FSU	Dagny Brynjarsdottir (9) (Tiffany McCarty, Ines Jaurena)
3	70:49	FSU	Tiffany McCarty (15)
4	75:48	FSU	(Dagny Brynjarsdottir) Jamia Fields (3) (Carson Pickett)

Shots: Texas A&M 9, Florida State 13

Saves: Texas A&M 1 (Team 1), Florida State 3 (Kelsey Wys 3, Taylor Vancil 0)

#23 NOTRE DAME0
#4 FLORIDA STATE1
Nov. 23, 2012, Tallahassee, FL
ATTENDANCE: 2019

Goals by period	1	2	Tot
Notre Dame	0	0	0
Florida State	0	1	1

SCORING SUMMARY

00		3 0 0 11111	171111
1	52:03	FSU	Tiffany McCarty (16) (Dagny Brynjarsdottir, Jessica Price)

Shots: Notre Dame 14, Florida State 15

Saves: Notre Dame 4 (Elyse Hight 4), Florida State 6 (Kelsey Wys 6) NOTE: FSU advances to its sixth College Cup

#5 PENN STATE2	
#4 FLORIDA STATE1	
Nov. 30, 2012, San Diego, CA (College Cup)	

Goals by period	1	2	OT	Tot
Penn State	0	1	1	2
Florida State	0	1	0	1

SCORING SUMMARY

ATTENDANCE: 7289

1	56:21	PSU	Maya Hayes (16) (Mallory Weber)
2	89:19	FSU	Tiffany McCarty (17) (Kristin Grubka)
3	91:12	PSU	Christine Nairn (17) (Maddy Evans)

Shots: Penn State 10, Florida State 14

 $\textbf{Saves:} \ \text{Penn State 3 (Erin McNulty 3), Florida State 4 (Kelsey Wys 4)}$

2013 (5-1-0)

2013 (3-1-0)	
SOUTH ALABAMA	0
#3 FLORIDA STATE	5
Nov. 15, 2013, Tallahassee, FL	
ATTENDANCE: 813	

Goals by period	1	2	Tot
South Alabama	0	0	0
Florida State	3	2	5

SCORING SUMMARY

0		3 0 0 11111	
1	8:27	FSU	Carson Pickett (3) (Berglind
			Thorvaldsdottir)
2	15:39	FSU	Kasey Kallman (1) (Megan Campbell)
3	20:11	FSU	Megan Campbell (1) (unassisted)
4	46:09	FSU	Carson Pickett (4) (unassisted)
5	89:17	FSU	Nora Kervroedan (3) (Megan
			Campbell, Marta Bakowska-Mathews)

Shots: South Alabama 3, Florida State 20

Saves: South Alabama 7 (Melissa Drish 7), Florida State 2 (Kelsey Wys 2)



2013 SEMINOLES AT THE COLLEGE CUP IN CARY, N.C.



NCAA TOURNAMENT H

#22 OLE MISS. #3 FLORIDA ST Nov. 21, 2013, Tall ATTENDANCE: 8	ΓΑΤΕlahassee, FL			
Goals by period Ole Miss Florida State	1 0 2	2 1 1	Tot 1 3	
SCORING SUMMARY 1 26:03 FSU Dagny Brynjarsdottir (11) (Jamia Fields) 2 40:55 FSU Isabella Schmid (2) (Jamia Fields) 3 69:58 UM Gretchen Harknett (1) (unassisted) 4 77:40 FSU Dagny Brynjarsdottir (12) (Megan Campbell) Shots: Ole Miss 3, Florida State 16				
Saves: Ole Miss 5 (Kelly McCormick 5), Florida State 1 (Kelsey Wys 1) COLORADO				
Florida State SCORING SUMM	3 IADV	1	4	
1 1:19 FSU	Dagny Brynjars Hahn)			
2 6:59 FSU Dagny Brynjarsdottir (14) (Jamia Fields, Isabella Schmid) 3 14:16 FSU Kristin Grubka (3) (Megan Campbell) 4 69:29 FSU Michaela Hahn (2) (Kassey Kallman) Shots: Colorado 4, Florida State 24 Saves: Colorado 3 (Annie Brunner 3), Florida State 1 (Kelsey Wys 1)				
BOSTON COLI #1 FLORIDA ST Nov. 29, 2012, Tall ATTENDANCE: 1	ΓΑΤΕlahassee, FL			
Goals by period	1	2		

Flo	rida Stat	e	1	3	4
SC	ORING	SUMM	IARY		
1	35:32	FSU	Kassey Kallman	(2) (Marta	
			Bakowska-Math	ews, Megan Ca	ampbell)
2	59:22	FSU	Michaela Hahn (3	3) (Nickolette I	Oriesse)
3	69:36	FSU	Marta Bakowska		
			Brynjarsdottir, 1	Nickolette Dr	iesse) .
4	71:33	FSU	Marta Bakowsk	a-Mathews (8	3) - pk
Sh	ots: Bos	ton Colle	ge 4, Florida State 2	1	_
		on Colleg 2 (Kelsey	e 6 (Alex Johnson 5 Wys 2)	, Jessica Mick	elson 1),

#4 VIRGINIA TECH2
#3 FLORIDA STATE3
Dec. 6, 2013, Cary, NC (College Cup)
ATTENDANCE: 10,168

Goals by period	1	2	Tot
Boston College	1	1	2
Florida State	1	2	3

SC	ORIN	G SUMM	IARY
1	31:16	VT	Ashley Manning (5), (Kelsey Loupee)
2	41:41	FSU	Kristin Grubka (4) (Marta
			Bakowska-Mathews)
3	56:08	FSU	Jamia Fields (4) (Dagny
			Brynjarsdottir, Megan Campbell)
4	78:36	VT	Ashley Meier (9) (Ashley Manning,
			Taylor Antolino)
5	82:32	FSU	Jamia Fields (5) (unassisted)
01			

Shots: Virginia Tech 8, Florida State 9

Saves: Virginia Tech 2 (Dayle Colpitts 2), Florida State 2 (Kelsey Wys 2)

FSU IN THE	NC#	AA	TOUF	RNA	MENT
	15			ECIT	IN TH

Appearances	15_
First Appearance	2000
Last Appearance	2014
Consecutive Appearances	15 (2000-14)
All-Time Record	49-13-2
All-Time Home Record	35-1-0
All-Time Away Record	4-5-1
All-Time Neutral Record	10-7-1
FSU AS NATIONAL SI	EED

All-Time Neut	ral Record	10-7-1
FSU AS NATIONAL SEED		
No. 1 Seed	(5) - 2009, 2011, 20	12, 2013, 2014
No. 2 Seed	(4) - 2005, 20	06, 2008, 2010
No. 3 Seed		(1) - 2007
<u>No. 11 Seed</u>		(1) - 2003

FSU IN THE COLLEGE	CUP			
ollege Cup Appearances	8			
rst College Cup Appearance	2003			
ast College Cup Appearance	2014			
onsecutive Appearances	4 (2011-14)			
op Finish	First (2014)			
ollege Cup Record	4-7-0			
FSU'S PROGRESSION CHART				

FSU'S PROGRESSION CHART			
First Round Record	14-0-1 (.967)		
Second Round Record	13-1-0 (.929)		
Third Round Record	11-2-0 (.846)		
Quarterfinal Record	7-3-1 (.682)		
Semifinal Record	3-5-0 (.375)		
Finals Record	1-2-0 (.333)		

POSTSEASON ALL-TIME RECORD vs. OPPONENTS

	POSTSEASON	COLLEGE
TEAM	RECORDS	CUP
Auburn	4-0-0	
Boston College	2-0-1	
<u>California</u>	3-0-0	
<u>UCLA</u>	0-2-0	0-2-0
<u>UCF</u>	1-0-0	
Clemson	1-2-0	
<u>Colorado</u>	1-0-0	
Connecticut	1-2-0	0-1-0
Dartmouth	1-0-0	
<u>Florida</u>	2-0-0	
Florida Atlantic	1-0-0	
Illinois	2-0-0	
Jacksonville	2-0-0	
Kennesaw State	1-0-0	
LSU	1-0-0	
Louisville	1-0-0	
<u>Marquette</u>	1-0-0	
Middle Tenn State	1-0-0	
Mississippi	2-0-0	
Mississippi Valley St	tate 2-0-0	

1	POSTSEASON	COLLEGE
TEAM	RECORDS	CUP
North Carolina	0-0-1	
Northeastern	1-0-0	
Notre Dame	2-3-0	1-1-0
Penn State	0-1-0	0-1-0
Portland	1-0-0	
Samford	1-0-0	
South Alabama	2-0-0	
USF	1-0-0	
South Carolina	1-0-0	
Southeastern Louisia	na 1-0-0	
Southern California	0-1-0	0-1-0
Stanford	1-2-0	1-1-0
Texas	1-0-0	
Texas A&M	2-0-0	
Texas Tech	1-0-0	
Virginia	2-0-0	1-0-0
Virginia Tech	1-0-0	1-0-0
West Virginia	1-0-0	
TOTAL	49-13-2	4-7-0

#2 UCLA......1 #3 FLORIDA STATE......0 Dec. 8, 2013, Cary, NC (College Cup - Finals) **ATTENDANCE: 8806**

Goals by period	1	2	OT	Tot
UCLA	0	0	1	1
Florida State	0	0	0	0

SCORING SUMMARY 1 96:41 UCLA Kodi Lavrusky (7) (Megan Oyster)

Shots: UCLA 18, Florida State 5

Saves: UCLA 2 (Katelyn Rowland 2), Florida State 9 (Kelsey

Wys 7, Team 2)
NOTES: Florida State second national championship game in school history.



		6-0-0) IAL CH	IAMPIONS		
SC	DUTH	ALABA	AMA		0
_			ГАТЕ		
			ahassee, FL		
		ANCE: 7			
So	oals by j uth Alaba orida Stat	ama	1 0 1	2 0 4	Tot 0 5
SC	ODING	SUMM	IADV		
1	44:22	FSU	Dagny Brynjarsdo	nttir(15)(Megai	n Campbell)
2	52:02		Cheyna Willia	ms (9)	
3	62:31	FSU	(Emma Koivis Carson Pickett Dagny Brynjar	(2) (Emma	
4	72:03	FSU	B. Thorvaldsdo (Emma Koivis	ottir (11)	ampbell)
5	78:30	FSU	Nickolette Dries		
Sh	ots: Sou	th Alaban	na 2, Florida State	23	
No FI No	(Cassie Miller 1) NORTHEASTERN				
G	oals by 1	period	1	2	Tot
No	ortheaster	'n	0	0	0
Flo	orida Stat	e	1	2	3
1 2	,				
Sh	ots: Nor	theastern	4, Florida State 16	5	
	ves: Nor	theastern 4	4 (Paige Burnett 4),	, Florida State	e 3 (Cassie
#2	FLOR	RIDA ST	 ΓΑΤΕahassee, FL		

Tot

Tot

Kristin Grubka (3) (Isabella Schmid;

B. Thorvaldsdottir (12) (Kristin Grubka) Jamia Fields (2) (B. Thorvaldsdottir;

(Dagny Brynjarsdottir; Emma Koivisto) Cheyna Williams (12)

(Dagny Brynjarsdottir; Carson Pickett)

Isabella Schmid)
Jamia Fields (3) (Carson Pickett)
Cheyna Williams (11)

Michaela Hahn)

Saves: UCF 2 (Connie Organ 2), Florida State 2 (Cassie Miller 2) #18 SOUTH CAROLINA......0 #2 FLORIDA STATE.....5

ATTENDANCE: 688 Goals by period

SCORING SUMMARY

Shots: UCF 7, Florida State 13

Nov. 28, 2014 Tallahassee, FL **ATTENDANCE: 1758**

59:06 FSU

Goals by period South Carolina Florida State

31:39

42:14

54:43

61:00 FSU

SCORING SUMMARY

FSU

FSU


FSU

Shots: South Carolina 8, Florida State 17

Saves: South Carolina 2 (Abbey Crider 2), Florida State 2 (Cassie NOTES: FSU advances to its eighth College Cup and fourth in a row.

Florida State

#3 STANFORD. Dec. 5, 2014 Boca l ATTENDANCE: 3	Raton, FL		
Goals by period	1	2	Tot
Florida State Stanford	1 0	1 0	0
SCORING SUMM. 1 15:27 FSU 2 86:56 FSU Shots: Florida State 1 Saves: Florida State 3 (Campbell 1, Team 1) NOTES: FSU advances third time in school hist #4 VIRGINIA	Cheyna Willian (Emma Koivist Cheyna Willian 1, Stanford 7 (Cassie Miller 2, Te to the national chan ory and second year	o; Michaela ns (14) (Jam am 1), Stanfo npionship ga ır in a row.	ia Fields) ord 2 (Jane me for the
#2 FLORIDA ST Dec. 7, 2014 Boca I ATTENDANCE: 4	'ATE Raton, FL		
#2 FLORIDA ST Dec. 7, 2014 Boca I ATTENDANCE: 4	'ATE Raton, FL	••••	1
#2 FLORIDA ST Dec. 7, 2014 Boca I ATTENDANCE: 4 Goals by period Virginia	ATERaton, FL		
#2 FLORIDA ST Dec. 7, 2014 Boca I ATTENDANCE: 4 Goals by period	'ATERaton, FL 137	2	1 Tot





FSU MEDIA INFORMATION

A NOTE TO THE MEDIA, FANS AND OPPONENTS

Assistant Sports Information Director Scott Moriak of the Florida State Sports Information Office is ready to assist you with any questions or requests you may have regarding the 2015 Women's Soccer program, almanac, coaches and student-athletes. Please do not hesitate to phone - (850) 644-2016, cell - (715) 641-0365, fax - (850) 644-3820, email - smoriak@fsu.edu or write a letter to the Sports Information Office at PO Drawer 2195, Tallahassee, FL 32316. All package shipments should be sent to Florida State Sports Information, 403 Stadium Drive West, Room D0107, Tallahassee, Fla., 32306.

PLAYERS AND COACHES INTERVIEWS

All player and coach interviews must be arranged through the Florida State Sports Information Office by contacting Scott Moriak at (850) 644-2016 or via cell at (715) 641-0365. Player's home phone numbers and cell phone numbers will not be given to members of the media. Players and coaches should not be called directly under any circumstances including contact through Facebook, Twitter or any other social media outlet.

HOW TO COVER THE SEMINOLES

Members of the media will be provided with weekly releases and games notes, while the alamanac will be available online at www.seminoles.com. Updated individual and team stats will be available immediately following every match. Game stories with a box score will be emailed and posted to the official athletic department website at www. seminoles.com following each match. If you would like to be included on an email list, please contact Scott Moriak. Media wishing to cover the game from the press box or the stands do not need to request credentials for regular season home matches but seating will be provided for any media covering FSU women's soccer games on a first come basis. Credentials are required for all photographers wishing to gain field access during the game. Credentials are also required if Florida State hosts any NCAA Tournament matches. All home matches are played at the Seminole Soccer Complex (2,000). The complex is located just north of the Al Dunlap Athletic Training Facility off of Spirit Way. Guests may park in the Spirit Way parking lot located to the northeast of the Softball Complex or the parking garage located to the north of the Seminole Soccer Complex.

FSU ON THE WEB

All game stories, updated stats, weekly releases, photo galleries, live stat links and Seminole soccer news you could ever ask for is available 24 hours a day, seven days a week at www.seminoles.com, the official athletic website for Florida State University. Be sure to make Seminoles.com your first stop for all Florida State women's soccer information.

SPORTS INFORMATION DIRECTORY



Scott Moriak Assistant SID/Soccer



Elliott Finebloom Asst. AD/SID & Digital Media



Chuck Walsh Deputy SID



Bob Thomas Associate SID



Zach Stipe
Director of Football
Communications



Jason Leturmy Associate SID



Steve Stone Assistant SID



Christa Salerno Football Media Coordinator/ Assistant SID



Steven McCartney SID Assistant

Contact Us At: Phone: 850-644-1403 / Fax: 850-644-3820

Address Inquiries To: Florida State Sports Information PO Drawer 2195 Tallahassee, FL 32316

Ship Overnight Packages To: Florida State Sports Information 403 Stadium Drive West, Room D0107 Tallahassee, FL 32306

DIGITAL MEDIA DIRECTORY



Layne Herdt Assistant Director



Jonathan Schillace Assistant Director



Tim Linafelt Senior Writer



Brandon Lane
Asst. Director of Marketing/
Digital Media

2015 SEMINOLE SOCCER





9:30 PM



8.23 12:30 PM



8.28 7 PM



8.30 1PM



9.4 7 PM



9.10 7 PM



9.13 1 PM



9.17 7 PM



9.20 1PM



9.24 7 PM



9.27 1PM



10.3 12 PM



10.8 **7 PM**



10.11 12 PM



10.17 7 PM



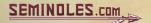
10.22 **7 PM**



10.25 1 PM



11.1 **3 PM**









FSU_SOCCER



NOLESOCCER

