





2013 FLORIDA STATE SEMINOLES

#### Table of Contents......1

#### **FSU SOCCER**

This Is FSU Soccer	
Seminoles in the Pros	5
Seminole Soccer Complex	
Mary Ann Stiles & Barry Smith Team Bldg	
University & Athletic Administration	
Soccer Quick Facts	9
2013 Roster	1(
Roster Breakdown	11
Season Outlook	

#### PLAYERS

Kassey Kallman	14
Kelsey Wys	16
Marta Bakowska-Mathews	18
Dagny Brynjarsdottir	19
Jamia Fields	
Kristin Grubka	21
Hikaru Murakami	22
Michaela Hahn	23
Kahlia Hogg	24
Nora Kervroedan	25
Carson Pickett	
Isabella Schmid	
Kirsten Crowley	
Kacy Scarpa	
Berglind Thorvaldsdottir	
Newcomers	
2013 Photo Roster	

#### **COACHING STAFF**

Head Coach Mark Krikorian	34
Assistant Coach Mike Bristol	
Assistant Coach Wes Hart	
Director of Soccer Ops. Nathan Minion	
Director of Sports Medicine Robin Gibson	
Volunteer Assistant Armand Dikranian	
Support Staff	

#### 2012 REVIEW

2012 Season In Review	43
2012 Final Stats	
2012 Game Results	47
2012 Box Scores	
2012 ACC Season In Review	
2012 ACC Stat Leaders	

#### **OPPONENTS**

2013 Opponent Info	52
All-Time Opponent Series Records	53

### THE RECORD BOOK

Florida State Record Book	.56
National Award Winners	.62
Honors & Awards	.63
First Team All-Americans	.67
Seminole Streaks	.69
Scoring Records & Rankings	.70
Endowed Scholarships	.72
All-Time Letterwinners	.73
All-Time Career Player Stats	.74
Season Recaps (1995-2012)	.77
NCAA Tournament History	
5	

#### **MEDIA INFORMATION**

Florida State Media Information......92

# ALMANAC CREDITS

The 2013 Seminole Almanac is a publication of the Florida State University Sports Information Office. Written and edited by Jason Leturmy, editing and research assistance by Elliott Finebloom, Scott Moriak, Aaron Brecheisen, Caneka Hammonds, Steven McCartney and Caysee Kamenetsky. Covers and page template designed by Grant Hawkins Design, College Station, Texas. Page layout designed by Jason Leturmy. Featured Photograhers: Ryals Lee, Larry Novey, Ross Obley, Mike Olivella and Perrone Ford. Contributing Photographers: Don Feria - isiphotos, isiphotos, U.S. Soccer, Cheryl Treworgy, Craig Mitchelldyer - Portland Thorns FC, Tony Quinn - Washington Spirit, Washington Spirit, Chicago Red Stars and the ACC. Printing by the FSU UPS Store.

#### **MISSION STATEMENT**

The mission of the Department of Intercollegiate Athletics at Florida State University is to create and sustain NCAA Division I programs for men and women that are characterized by comprehensive excellence. Florida State Athletics is committed to educate, coach, support and inspire all student-athletes to perform at the highest academic and athletic standards while demanding good sportsmanship, ethical behavior, service and personal development.

### **PROJECT 4.0**

Project 4.0 is a developmental program geared toward improving a player's technique and skill. In addition to your child improving in all of these areas, he/she will have the unique opportunity to work with the FSU Soccer Coaching Staff and Team.

In each session your child will be challenged to try new things with the ball and be encouraged to take chances and be reassured that it is okay to make mistakes.

Project 4.0 is designed around four basic principles: Commitment, Education, Leadership and Excellence. The staff will encourage all players to strive for excellence in both academics and athletics. Training sessions are designed to allow the players the opportunity to develop and foster leadership skills. The program aims to have all players committed to becoming the best all-around person.

To learn more about Project 4.0, call the Seminole Soccer office at 850-645-3200.

### SEMINOLE SOCCER CAMPS

The primary focus of the Seminole Soccer camps will be on the technical application of the sport with dedicated training in specific areas including passing, shooting techniques, receiving, dribbling and team tactics.

It is Florida State's goal that every player leaves camp with a feeling of accomplishment, a better understanding of the game and an intensified passion for soccer.

To learn more information about Seminole Soccer Camps and the dates and times of when the camps are offered, please go to www.seminolesoccercamps.com



# SEMINOLES.COM

# **THIS IS FLORIDA STATE SOCCER**



FLORIDA STATE ADVANCED TO THE 2012 COLLEGE CUP IN SAN DIEGO, CALIF.

# ONE OF THE NATION'S BEST PROGRAMS

- Florida State soccer has come a long way since the program played its first game in 1995 blossoming into one of the top collegiate powers in the nation.
- Entering its 19th season as a varsity sport, Florida State has become one of the premier destinations for many of the best women's soccer players in the United States and throughout the world.
- With College Cup appearances in 2003, 2005, 2006, 2007, 2011 & 2012, FSU is one of only three programs in the nation to play in soccer's version of the 'Final Four' six times in the last 10 seasons.
- Since 2000, the Seminoles have made 13 straight NCAA Tournament appearances, played in 11 'Sweet 16's' and advanced to the quarterfinal round eight years in a row the longest active streak in the nation.
- In 2007, FSU played in the national championship game for the first time in school history.

- The series of firsts continued in 2011 when Florida State captured its first ACC Championship defeating Wake Forest 3-1 in a penalty kick shootout. Seminole goalkeeper Kelsey Wys was named the Tournament MVP after stopping three of four Wake Forest penalty kicks.
- FSU boasts an all-time postseason record of 38-12-2, good for a .750 winning percentage, the third highest winning percentage and the eighth most wins all-time in NCAA Tournament history.
- Over the last 10 years, Florida State has turned out 15 first team All-Americans from 12 different student-athletes, three Honda Award finalists, two National Freshman of the Year, two Capital One Academic All-Americans and a MAC Hermann Trophy winner.
- Five former Seminoles are currently playing in the National Women's Soccer League which began its inaugural season in April of 2013. Three were selected in the league's first college draft held in January of 2013 including two Seminoles in the first five picks - Tiffany McCarty (2nd overall, Washington) and Casey Short (5th overall, Boston).

## ACC POWERHOUSE

- Florida State, Duke, North Carolina and Notre Dame are the only teams in the ACC to play in multiple College Cups since 1992. The Seminoles and Irish lead the league with the most College Cup appearances (6) since 2003.
- Over the last 13 seasons only two schools in the ACC have more overall wins, while only one has won more games against conference foes than Florida State.
- FSU has registered 11 top four finishes in the ACC since 2000 and has finished in the top four of the league standings 11 times over the last 12 seasons.
- The Seminoles became just the fifth school in league history to win an ACC title claiming their first conference championship with a victory over Wake Forest in 2011. FSU has played for the conference championship six times in school history.



BECKY EDWARDS WITH FC GOLD PRIDE OF THE WPS



PAGE 2

# 2013 SEMINOLE SOCCER

# 6 COLLEGE CUPS (2003, 2005, 2006, 2007, 2011, 2012) ~ 2007 NATIONAL FINALISTS

# THIS IS FLORIDA STATE SOCCER





Consecutive Elite Eight appearances - the longest active streak in the nation

FSU has registered 11 top 4 finishes in the ACC since 2000.



16.7

The average number of wins for Florida State dating back to 2000. The Seminoles have finished the season ranked in the top 10 of the final NSCAA poll eight years in a row.

- In 2009, Florida State captured its first ACC regular season title finishing league play with a record of 7-2-1 en route to earning the No. 1 seed in the conference tournament. The Seminoles registered their first outright regular season league title in 2012 after closing out the year with 24 points and an 8-2-0 record.
- Among the other schools in the ACC, Florida State is tied for second all-time in College Cup appearances (6), has the third highest all-time postseason winning percentage (.750) and is tied for the second most appearances (11) in the NCAA Round of 16 since 2000 including a string of eight consecutive trips.

### PLAYING ON THE BIGGEST STAGE

- At the 2007 College Cup in College Station, Texas, FSU and Southern California squared off in the national championship game in front of a sold out crowd of 8,225 fans.
- The Tallahassee community continually fills the Seminole Soccer Complex with energy unlike any in the nation as single-game attendance has surpassed stadium capacity on 18 different occasions since 2000 including a school-record

• The Seminoles have ranked among the nation's attendance leaders for 13 consecutive years drawing more than 10,000 fans to the Seminole Soccer Complex seven times in the last 11 years including a school record 17,399 fans in

crowd of 4,582 on September 8, 2006 to watch

Florida State defeat intra-state rival Florida.

# ONCE IN A LIFETIME OPPORTUNITIES

13 games in 2006.

- In the summer of 2004, the Seminole soccer team spent two weeks traveling through Australia playing three games against the Australian Olympic team while visiting the Sydney Opera House, surfing the waters of the Gold Coast, hanging out with the koala bears and kangaroos and exploring the waterfalls of Springbrook National Park.
- During the summer months, many Seminoles continue to hone their skills in leagues across the country playing for a variety of teams in the W-League and Women's Premier Soccer League.



KASSEY KALLMAN (LOWER RIGHT ROW) WON GOLD WITH THE U.S. U-20 TEAM IN 2012

#### ALL-ACC FIRST TEAM SELECTIONS (since 2000)

North Carolina	
Florida State	
Virginia	23
Duke	
Clemson	12
Wake Forest	
Boston College	9
Maryland	
Boston College Maryland	

### ALL-ACC FRESHMEN TEAM SELECTIONS (since 2000)

North Carolina	25
Florida State	
Virginia	
Duke	
Wake Forest	14
Boston College	
Virginia Tech	
Clemson	

#### NCAA TOURNAMENT ROUND OF 16 (since 2000)

KOULD OL IO (SINCE 200	
North Carolina	
UCLA	
Florida State	
Virginia	
Portland	
Notre Dame	
Penn State	9
Stanford	9
Texas A&M	9

# CONSECUTIVE ELITE 8

active streak)	
Florida State	8
Stanford	5
Duke	2
BYU	1
North Carolina	1
Notre Dame	1
Penn State	1
UCLA	1

# **TOP FOUR FINISHES**

IN THE ACC (since 2000)	
North Carolina	13
Florida State	11
Virginia	10
Clemson	5
Duke	5
Wake Forest	5
Boston College	4

# **IS FLORIDA STATE SOCCER**

- · Many Seminoles have gone on to represent their country at the international level including 2007 MAC Hermann Trophy winner and consensus All-American Mami Yamaguchi (Japan) and Erin McNulty playing in goal for Team Canada as they captured the gold medal at the 2008 CONCACAF Qualifier.
- · Tiffany McCarty, Toni Pressley and Casey Short won gold for the U.S. U-20 team at the 2010 CONCACAF championship followed by a gold medal winning performance by Kassey Kallman and the U.S. U-20 team at the 2012 CONCACAF qualifier.
- · Having Noles past and present playing in the 2013 Women's Euro Championship - Dagny Brynjarsdottir (Iceland), Kirsten van de Ven (Netherlands) and Sanna Talonen (Finland).
- Playing soccer at Florida State also means making memories on the field that will last a lifetime...

-- Remembering what it felt like as you counted off the last five seconds at Percy Beard Stadium, knowing you just defeated the Gators on their home turf to advance to the school's first ever College Cup in 2003...

-- Taking the field for the national championship game in 2007, a game televised to millions of homes on ESPN...

-- Remembering the game-winner scored on a diving header at home in double overtime to defeat Connecticut in 2007 sending FSU to its third consecutive College Cup...

-- Tiffany McCarty scoring the equalizer against Wake Forest in the 85th minute of the 2011 ACC Championship game to force overtime and then Kelsey Wys making three stops in penalty kicks to give the Seminoles their first league title in school history.

ACC WINS SINCE 2000	ACC FINALS SINCE 2000	COLLEGE CUP APPEARANCES	SWEET 16'S SINCE 2000	OVERALL WINS SINCE 2000
UNC95	UNC10	UNC 26	UNC13	UNC277
FSU 72	FSU6	FSU6	FSU 11	ND258
UVA70	UVA3	ND6	UVA11	FSU217
DUKE 56	MD2	DUKE2	ND10	UVA188
WF56	WF2	NCSU2	BC7	BC175
BC42	CLEM 1	BC1	DUKE6	WF165
MD41	DUKE 1	UVA1	CLEM3	DUKE164
CLEM 34	VT1	WF1	MD3	MD132

- NATION'S BEST FACILITIES
- · The Mary Ann Stiles & Barry Smith team building is the home of the Florida State Soccer and Softball teams. The newly renovated building (completed in July of 2009) houses coaches' offices, locker rooms for both players and coaches, visiting team locker rooms, and training and equipment rooms, as well as a 'Tradition Room,' video edit suite and a 598 square foot classroom complete with the latest electronic equipment.
- The Moore Athletics Center is home to the Florida State Athletic Department housing all of FSU's support services under one roof from Academic Support to Student Services, allowing Seminole student-athletes a central location where they can get the help they need to thrive in all aspects of life.

- The Roger Holler Champions Training Center is a 15,000 square foot training room with custom-built equipment, platforms and weights.
- Student-Athlete Academic Support focuses on all phases of academic and professional development, culminating with graduation and job placement or graduate school. SAAS personnel strive to provide programs that develop meaningful standards of scholarship, leadership, integrity and self-responsibility.
- The Don Fauls Athletic Training Room is used by all 20 Seminole varsity teams and features a 4,000 square foot rehabilitation room, an 8' x 40' in-ground workout pool, a 9' x 16' inground warm and cold whirlpool and nine extremity whirlpools.



FLORIDA STATE SEMINOLES - 2011 ACC CHAMPIONS



represented on the 2013 roster - Australia, England, France, Germany, Iceland, Ireland, Japan & U.S.



seasons including eight straight under head coach Mark Krikorian.

percentage at home inside the Seminole Soccer Complex (back to 1999).

noles honored on the ACC All-Academic Team since 2009 - 2nd most in the league.

PAGE 4



# NATIONAL WOMEN'S SOCCER LEAGUE



**BECKY EDWARDS** PORTLAND THORNS FC 2013



TORI HUSTER WASHINGTON SPIRIT 2013



TIFFANY MCCARTY WASHINGTON SPIRIT 2013



TONI PRESSLEY WASHINGTON SPIRIT 2013



TAYLOR VANCIL CHICAGO RED STARS 2013



**IN THE PROS** 

Below is a list of past Seminole student-athletes who have gone on to play professionally either in the United States or Internationally dating back to 2005 the first year under head coach Mark Krikorian.

Tiana BrockwayUMF Selfoss (Iceland	I)
Janice Cayman FCF Juvisy (France	2)
Amanda Da Costa Liverpool LFC (England	ł)
Becky Edwards Portland Thorns (U.S.	.)
Katya GokhmanRyazan VDV (Russia	ı)
Tori Huster Washington Spirit (U.S.	.)
Iraia Iturregi Athletic Bilbao (Spain	1)
Ines Jaurena FCF Juvisy (France	2)
Selin Kuralay Melbourne Victory (Australia	
Tiffany McCarty Washington Spirit (U.S.	.)
Viola Odebrecht Vfl Wolfsburg (Germany	7)
Toni Pressley Washington Spirit (U.S.	.)
Katrin Schmidt LdB FC Malmo (Sweden	1)
Casey ShortBoston Breakers (U.S.	.)
Ella Stephan Ryazan VDV (Russia	ı)
Erika SuttonBoston Breakers (U.S.	
Sanna Talonen KIF Orebro DFF (Sweden	I)
India Trotter Dalsjofors GoIF (Sweden	I)
Taylor VancilChicago Red Stars (U.S.	.)
Kirsten van de Ven Tyreso FF (Sweden	1)
Sarah Wagenfuhr St. Louis Athletica (U.S.	.)
Mami YamaguchiOkayama Yunogo (Japan	ı)

### SEMINOLES IN THE DRAFT

(A list of former Seminole players selected in the WPS and NWSL drafts).

## 2013 - NWSL Draft

Tiffany McCarty...... Washington Spirit (1st Rd, 2) Casey Short .....Boston Breakers (1st Rd, 5) Taylor Vancil .....Chicago Red Stars (3rd Rd, 17)

#### 2012 - WPS Draft

Tori Huster......Western NY Flash (2nd Rd, 8) Toni Pressley ...... Philadelphia Independence (2nd Rd, 13)

### 2011 - WPS Draft

Amanda Da Costa. Washington Freedom (3rd Rd, 17)

#### 2010 - WPS Draft

Becky Edwards ..... FC Gold Pride (2nd Rd, 12) (denotes round, overall pick)

# **SEMINOLE SOCCER COMPLEX**



- The 2013 Florida State soccer program enters its 15th season of playing within the friendly confines of the Seminole Soccer Complex, which is regarded as one of the best playing surfaces in the nation.
- Florida State owns a record of 134-24-6 (.835) at the Seminole Soccer Complex over the past 14 seasons. Since the arrival of head coach Mark Krikorian in 2005, the Seminoles are 86-8-3 (.902) when playing at home.
- The 2001 Seminoles posted the first undefeated season at home going a perfect 8-0-0, while the 2006 squad did not suffer a loss in 13 games but registered two ties. The 2012 team finished with a perfect 14-0-0 record at home setting the school record for the most home victories.
- The Seminole Soccer Complex is home to a school-record 24-game unbeaten streak (2005-2007) in which the Garnet and Gold went 22-0-2 outscoring the opposition 76-10. FSU opens the 2013 season with an 18-game home win streak tying the record for consecutive home victories first established over two seasons from 2008 to 2009.
- Florida State has protected its home turf when it comes to hosting NCAA Tournament games posting an amazing 27-1-0 record all-time. In fact, FSU won its first 18 postseason matches played inside the Seminole Complex. In front of three of the top 15 largest crowds in FSU history, the Seminoles clinched a spot in the College Cup in back-to-back seasons in 2006 (Clemson - 1,754) and 2007 (Connecticut - 1,703) and most recently against Notre Dame in 2012 as the Seminoles advanced to their sixth College Cup in front of the largest crowd to watch an NCAA Tournament match (2,019).
- A school record crowd of 4,582 was on hand in a 1-0 victory over the Florida Gators back on September 8, 2006.
- Over the last four seasons, FSU has played in front of a sold out stadium crowd of 2,000 six times. Capacity crowds were on hand to witness a trio of 1-0 victories over Duke (2,300), Florida (2,243) and Notre Dame (2,019) in 2012. Fans witnessed a nail bitter against North Carolina back in 2009 as Ella Stephan recorded the golden goal with just 12 seconds remaining in double overtime to give FSU a 3-2 win over the Tar Heels.
- The Seminole Soccer Complex unveiled a brand new video scoreboard in 2006 displaying video clips, live video, animation, player headshots, graphics and statistics in 4.3 trillion colors.
- Adjacent to the JoAnne Graf Field, the Seminole Soccer Complex is located between Dick Howser Stadium and Mike Long Track on Spirit Way. The facility can be accessed from both Spirit Way and Stadium Drive.

HOME ATTENDANCE YEAR-BY-YEAR			
Year	Dates	Total	Average
1995			
1996			
1997	6		
1998			
1999	9		
2001			
2003			
2004			
2005			
2006			1,338
2007			
2009			
2010			
2011			
2012			

### ALL-TIME RECORDS

Year H	lome	Away	Neutral	ACC(h)	NCAA(h)	Overall
1995	2-3-0	0-8-1	2-3-0	0-2-0	-	4-14-1
1996	6-4-0	6-2-0	0-1-1	2-2-0	-	12-7-1
1997	4-2-0	3-9-0	1-1-0	0-2-0	-	8-12-0
1998	3-6-2	3-4-1	1-1-0	0-3-0	-	7-11-3
1999	5-3-1	4-6-0	0-1-0	0-2-1	-	9-10-1
2000	9-2-0	5-4-1	0-2-1	2-2-0	1-0-0	14-8-2
2001	8-0-0	5-5-0	2-3-1	3-0-0	-	15-8-1
2002	8-5-2	4-1-1	1-1-0	1-3-0	2-0-0	13-7-3
2003	8-2-0	6-4-1	3-2-0	3-0-0	2-0-0	17-8-1
200410	0-4-0	2-1-1	0-0-2	4-2-0	-	12-5-3
2005	9-1-0	8-1-1	3-2-0	5-1-0	1-0-0	20-4-1
20061	1-0-2	5-2-1	2-2-1	2-0-2	4-0-0	18-4-4
200712	2-1-0	2-3-3	4-2-0	4-1-0	4-0-0	18-6-3
2008	8-2-0	7-1-1	2-0-2	4-1-0	1-0-0	17-3-3
200913	3-1-0	4-3-1	2-1-0	5-0-0	3-1-0	19-5-1
201010	0-1-1	5-4-0	1-1-0	4-0-1	3-0-0	16-6-1
2011	9-2-0	6-4-0	3-1-1	3-2-0	2-0-0	18-7-1
201214	4-0-0	6-2-0	0-2-0	5-0-0	4-0-0	20-4-0
Totals 149	-39-8	81-64-13	27-26-9	47-23-4	27-1-0	257-129-30

# **TOP 15 HOME ATTENDANCES**

Date	Team	Result	Attendance
9/8/2006	Florida	W, 1-0	
9/13/2012	Duke	W, 1-0	
8/31/2012	Florida	W, 1-0	
11/23/2012	Notre Dame	W, 1-0	^2,019
9/10/2010	Florida	L, 1-2 (OT)	
11/27/2009	Notre Dame	L, 0-2	*~2,000
10/22/2009	North Carolina	W, 3-2 (2OT)	
9/27/2007	North Carolina	L, 1-2 (OT)	
9/22/2005	North Carolina	L, 1-4	
10/1/2006	Virginia Tech	W, 2-1	
9/29/2011	North Carolina	L, 0-2	
11/24/2006	Clemson	W, 2-1	~1,754
9/7/2008	Florida	L, 0-1	
11/30/2007	Connecticut	W, 3-2 (2OT)	~1,703
8/27/2006	Portland	W, 2-1	

\* Largest daytime crowd in FSU soccer history; ~ NCAA Tournament match ^ Largest NCAA Tournament crowd in FSU history



# **STILES & SMITH TEAM BUILDING**







 The Mary Ann Stiles & Barry Smith team building is the home of the Florida State Soccer and Softball teams housing the coaches' offices, which overlook both the soccer and softball fields, reception area, large team and coaches locker rooms, visiting team locker rooms and training and equipment rooms. Renovations and expansion of the second floor were completed in July of 2009.

- One of FSU's most celebrated and renowned alumni couples, Mary Ann Stiles and Barry Smith epitomize the ultimate in professional and athletic achievement. A pioneer in fundraising for women's athletics, Mary Ann Stiles was among the first Golden Chiefs to financially support the women's programs at Florida State. Barry Smith was instrumental in building the Varsity Club and was one of the first inductees into FSU's Hall of Fame. This splendid central edifice of the Seminole Soccer/Softball Complex proudly bears their names.
- The recently expanded second floor includes additional office space, meeting rooms, tradition space, a video edit suite, a 598 square foot classroom furnished with transferable desks and chairs, dry erase boards, projection screen and the latest in electronic equipment complete with HD capabilities and surround sound. The building also includes team lounges for both the Seminole soccer and softball teams equipped with HD-television screens, computer monitors with wireless capabilities and surround sound.
- The "Tradition Room,' located at the forefront of the team building on the second floor, covers more than 840 square feet showcasing the successful history of both the Florida State soccer and softball programs. Fans from all over will be greeted to the stories of great players, award winners and tremendous teams of the past. Trophies and plaques depicting the success of both programs will be on display throughout the room.
- A satellite athletic training room is located on the first floor in close proximity to both soccer and softball locker rooms equipped with state-of-the-art modalities including four treatment tables and stainless steal whirlpools.

SEMINOLES.COM

# **UNIVERSITY & ATHLETIC ADMINISTRATION**



DR. ERIC J. BARRON PRESIDENT



STAN WILCOX ATHLETICS DIRECTOR



PAMELA L. PERREWE' FACULTY ATHLETICS REPRESENTATIVE



Allan Bense, Chair

Rosalia

Mark

Hillis



Emily



Edward E. "Ed" Burr

2013-14 FLORIDA STATE **BOARD OF TRUSTEES** 



Joseph L. Camps



Wm. Andrew Haggard



Brent W. Sembler



Gary Tyson



VANESSA FUCHS SENIOR ASSOCIATE ATHLETICS DIRECTOR/SWA



MONK BONASORTE SENIOR ASSOCIATE ATHLETICS DIRECTOR



MATT BEHNKE ASSOCIATE ATHLETICS DIRECTOR/CFO

PAGE 8



**DR. GREG BEAUMONT** SENIOR ASSOCIATE ATHLETICS DIRECTOR/ ASSOCIATE DEAN

Fleming Duda Contreras

Leslie

Margaret A. "Peggy"



Joseph

Gruters





# Soccer Quick Facts

Fri

Sun

Fri

Aug. 23

Aug. 25

Aug. 30

### **SID INFORMATION**

Soccer SID	Jason Leturmy
Phone Number	
Fax Number	
Cell Phone	
Press Box Number	
Email Address	jleturmy@fsu.edu
Mailing Address	Florida State Sports Information
	403 Stadium Drive West Room D0107
	Tallahassee, FL 32306
Athletic Website	www.seminoles.com
Soccer Twitter	@FSU_Soccer
Facebook	www.facebook.com/FSUSoccer
Conference Soccer SID	Amy Ufnowski
Email Address	aufnowski@theacc.org
Conference Website	www.theacc.com

### UNIVERSITY INFORMATION

Location	Tallahassee, FL
Symbol	Seminoles
Colors	Garnet and Gold
Enrollment	(as of Fall 2012) 41,301
President	Dr. Eric J. Barron
Athletics Director	Stan Wilcox
Senior Associate Athletic Director/Soccer Oversigh	nt Monk Bonasorte
Conference At	lantic Coast Conference
National Affiliation (Division)	Division I

### **SOCCER INFORMATION**

Home Field/Capacity	Seminole Soccer Complex/2,000
Head Coach	Mark Krikorian
Alma Mater	St. Anselm College (1983)
Record at Florida State	
Career Coaching Record	314-88-20 (.768 win % in 19 Seasons)
National Championships	1994 & 1995 (Franklin Pierce)
Assistant Coach	Mike Bristol (Fifth Season)
Assistant Coach	Wes Hart (First Season)
Volunteer Assistant Coach:	Armand Dikranian (First Season)
Director of Soccer Operations	Nathan Minion (Second Season)
Soccer Office Phone Number	

### **TEAM INFORMATION**

2012 Overall Record		
2012 Conference Record/Finish		
2012 ACC TournamentSemifinals		
Defeated Boston College 4-0		
Lost to Virginia 4-2		
2012 NCAA Tournament College Cup		
Defeated Mississippi Valley State 6-0		
Defeated Texas Tech 3-2 (ot)		
Defeated Texas A&M 4-0		
Defeated Notre Dame 1-0		
Lost to Penn State 2-1 (ot)		
Letterwinners Returning/Lost		
Starters Returning/Lost		
All-Time School Record (Yrs)		
All-Time ACC Record (Yrs)		
All-Time NCAA Record (Yrs)		

### 2013 SCHEDULE

Oregon State	
Auburn (ESPN3)	1:00 p.m.
at Florida	

-			
Sun	Sept. 1	UCF1:00 p.m.	
Fri	Sept. 6	Oklahoma State7:00 p.m.	
Sun	Sept. 8	Oklahoma1:00 p.m.	
Thurs	Sept. 12	at Wake Forest^7:00 p.m.	
Sun	Sept. 15	at Duke^1:00 p.m.	
Wed	Sept. 18	North Carolina <sup>^</sup> (ESPNU) 8:00 p.m.	
Sun	Sept. 22	NC State <sup>^</sup> (ESPN3)1:00 p.m.	
Thurs	Sept. 26	Miami^	
Sun	Sept. 29	at Clemson <sup>^</sup> (ESPN3) 1:00 p.m.	
Thurs	Oct. 3	Boston College <sup>^</sup> (ESPN3) 7:00 p.m.	
Thurs	Oct. 10	at Syracuse^7:00 p.m.	
Sun	Oct. 13	Pittsburgh <sup>^</sup> 1:00 p.m.	
Sun	Oct. 20	Maryland^ (ESPN3)1:00 p.m.	
Thurs	Oct. 24	at Virginia Tech <sup>^</sup> (ESPN3)	
Sun	Oct. 27	at Virginia^	
Thurs	Oct. 31	Notre Dame^ (RSN/ESPN3) 8:00 p.m.	
Sun	Nov. 3	ACC Tournament First Rd (Campus Sites)*TBA	
ACC Tournament - Cary, N.C. (WakeMed Soccer Complex)			
Fri-Sun	Nov. 8-10	ACC Tournament (ESPN3/ESPNU)TBA	

\* denotes ACC Tournament first round hosted by higher seeded team

^ denotes ACC match; All Match Times EST; (bold denotes home match)

#### **2012 FINAL ACC TEAM STATS**

Goals	
Assists	
Shots	
Points	
Saves	
Goals Against Average	
Goals Allowed	
Shutouts	

#### **RETURNING STAT LEADERS**

Goals	Dagny Brynjarsdottir (9)
Assists	Dagny Brynjarsdottir (9)
Points	Dagny Brynjarsdottir (27)
Shots	Jamia Fields (48)
Saves	Kelsey Wys (73)
Goals Against Average	Kelsey Wys (0.70)

### 2013 TOP RETURNEES

Dagny Brynjarsdottir	Junior	Midfielder
Jamia Fields	Junior	Forward
Kristin Grubka	Junior	Defender
Kassey Kallman	Senior	Defender
Carson Pickett	Sophomore	Midfielder
Isabella Schmid	Sophomore	Midfielder
Kelsey Wys	Redshirt Senior	Goalkeeper

```
PAGE 9
```

# **2013 ROSTER**

# NUMERICAL ROSTER

No.	Name	Pos.	Ht.	Yr.	Hometown/Last School
3	Nickolette Driesse	MF	5-5	FR	
4					Alta Loma, Calif./Los Osos HS
5					Lakeland, Fla./George Jenkins HS
6	Megan Campbell	D		JR	Louth, Ireland/Institute of Technology Carlow
7					Hella, Iceland/Garðabaer College
8					Titusville, Fla./Titusville HS
9					Woodbury, Minn./Woodbury HS
10					Vestmannaeyjar, Iceland/Menntaskólinn í Kópavogi
11	Isabella Schmid	MF		SO	Wangen, Germany/St. Ursula Schulen Freiburg
12					Cresskill, N.J./Cresskill HS
13					Melbourne, Fla./Melbourne HS
14	Marlo Sweatman	MF		FR	Herndon, Va./Flint Hill HS
16	Carson Pickett	D/MF		SO	Fleming Island, Fla./St. Johns Country Day School
17					Canberra, Australia/Merici College HS
18	Hikaru Murakami	MF		JR	Nagoya, Japan/Tomioka HS
19	Kelsey Wys	GK	5-9	R-SR	Coral Springs, Fla./Marjory Stoneman Douglas HS
20	Nora Kervroëdan	MF		SO	Maurepas, France/ Lycée Louis Bascan HS
21	Marta Bakowska-Mathews	MF		JR	Herne Bay, Kent, England/St. Michaels University
22	Kirsten Crowley	D/MF		R-FR	
37	Anna McClung	F	5-10.5	FR	Gate City, Va./Gate City HS
38					Cave Creek, Ariz./Cactus Shadows HS
50	Yulie Lopez	MF		FR	West Palm Beach, Fla./Palm Beach Central HS

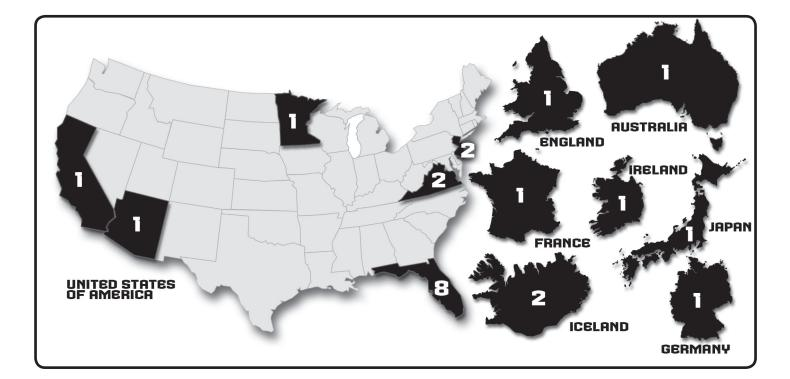
# COACHING STAFF

Head Coach: Mark Krikorian (9th Season)	St. Anselm College (1983)
Assistant Coach: Mike Bristol (5th Season)	
Assistant Coach: Wes Hart (1st Season)	
Volunteer Assistant Coach: Armand Dikranian (1st Season)	
Director of Operations: Nathan Minion (2nd Season)	LSU (2010)
Graduate Assistant: Courtney Costello (4th Season)	Florida State (2013)
Graduate Manager: Jeremy Williams (2nd Season)	

### ALPHABETICAL ROSTER

	ADDITICAL ROSIER				
No.	Name	Pos.	Ht.	Yr.	Hometown/Last School
21	Marta Bakowska-Mathews	MF	5-9	JR	Herne Bay, Kent, England/St. Michaels University
7	Dagny Brynjarsdottir	MF		JR	Hella, Iceland/Garðabaer College
6	Megan Campbell	D		JR	Louth, Ireland/Institute of Technology Carlow
22	Kirsten Crowley	F/MF		R-FR	Panama City Beach, Fla./J.R. Arnold HS
3	Nickolette Driesse	MF		FR	
4	Jamia Fields	F		JR	Alta Loma, Calif./Los Osos HS
13					Melbourne, Fla./Melbourne HS
8	Michaela Hahn	MF		SO	
17	Kahlia Hogg	D/MF		SO	Canberra, Australia/Merici College HS
9					Woodbury, Minn./Woodbury HS
20	Nora Kervroëdan	MF		SO	Maurepas, France/ Lycée Louis Bascan HS
50					West Palm Beach, Fla./Palm Beach Central HS
37	Anna McClung	F		FR	Gate City, Va./Gate City HS
38	Cassie Miller	GK		FR	Cave Creek, Ariz./Cactus Shadows HS
18					Nagoya, Japan/Tomioka HS
16	Carson Pickett	D/MF		SO	Fleming Island, Fla./St. Johns Country Day School
12	Ani Sarkisian	MF/F		FR	Cresskill, N.J./Cresskill HS
5	Kacy Scarpa	D		R-FR	Lakeland, Fla./George Jenkins HS
11					Wangen, Germany/St. Ursula Schulen Freiburg
14	Marlo Sweatman	MF		FR	
10	Berglind Thorvaldsdottir	F		R-FR	Vestmannaeyjar, Iceland/Menntaskólinn í Kópavogi
19	Kelsey Wys	GK		R-SR	Coral Springs, Fla./Marjory Stoneman Douglas HS

# **ROSTER BREAKDOWN**



# POSITION BREAKDOWN

Goalkeepers (2):Miller, Wys
Defenders (7): Campbell, Crowley, Grubka, Hogg, Kallman, Pickett, Scarpa
Midfielders (11):Bakowska-Mathews, Brynjarsdottir, Driesse, Fields, Hahn, Kervroëdan, Lopez, Murakami, Sarkisian, Schmid, Sweatman
Forwards (2):
EXPERIENCE BREAKDOWN Seniors2 - Kallman, Wys
Juniors
Sophomores 5 - Hahn, Hogg, Kervroëdan, Pickett, Schmid
Redshirt Freshmen
Freshmen

### WHERE ARE THEY FROM

Florida (7):Crowley, Grubka, Hahn, Lopez	ζ,
Pickett, Scarpa, Wy	S
Iceland (2):Brynjarsdottir, Thorvaldsdotti	r
New Jersey (2):Driesse, Sarkisian	n
Virginia (2): McClung, Sweatman	n
Arizona (1): Mille	r
Australia (1):	
California (1):	s
England (1):Bakowska-Matthew	S
France (1): Kervroëdat	n
Germany (1): Schmid	d
Ireland (1):Campbe	
Japan (1):Murakam	ni
Minnesota (1):	

### **PRONUNCIATION GUIDE**

Marta <b>Bakowska</b> -Mathews	Buh-cow-skuh
Dagny Brynjarsdottir	Dag-knee Brin-yas-daughter
Kirstin Crowley	KEAR-stin
Nickolette Driesse	Drees
Jamia Fields	Jah-MEE-uh
Kristin Grubka	Grub-kah
Kahlia Hogg	Call-EE-uh
Kassey Kallman	Kass-E
Nora Kervroëdan	Care-voo-EE-dan
Mark Krikorian	kruh-core-EE-an
Hikaru Murakami	HE-kah-ROO Muor-AH-kah-ME
Ani Sarkisian	On-EE Sar-key-zjinn
Kacy Scarpa	SCAR-pah
Berglind Thorvaldsdottir	Burg-lind Thor-vals-daughter
Kelsey <b>Wys</b>	



### **GENERAL OUTLOOK**

The Florida State soccer program enters its 19th season as a varsity sport in 2013 posting an all-time record of 257-129-30. The Seminoles have registered a mark of 38-12-2 in 13 trips to the NCAA Tournament good for a .750 winning percentage. FSU sits with the third highest winning percentage and eighth most wins all-time in NCAA Tournament history.

The Seminoles return six starters and 12 letterwinners from last year's squad that advanced to their second straight College Cup and sixth semifinal appearance in the last 10 years, claimed the outright ACC regular season title for the first time in school history and finished the season ranked No. 4 in the nation.

With six College Cup appearances since 2003, Florida State is one of only three programs in the nation to play in soccer's version of the 'Final Four' six times in the last 10 years. Since 2000, the Seminoles have made 13 straight trips to the NCAA Tournament, played in 11 'Sweet 16's' and advanced to the quarterfinal round eight years in a row – the longest active streak in the nation.

FSU returns three of its top four leading scorers from last year in Dagny Brynjarsdottir (27 points), Kristin Grubka (16 points) and Jamia Fields (14 points). Tiffany McCarty, who graduated with both a bachelor's and master's degree following the 2012 season, left Florida State as the Seminoles' all-time career leader in 14 different offensive categories.

The Seminoles welcome seven newcomers to Tallahassee in 2013. Six of the seven student-athletes arrive as freshmen including three who enrolled at FSU back in the spring of 2013 (Anna McClung, Cassie Miller and Ani Sarkisian). Megan Campbell is the lone international standout of the group hailing from Louth, Ireland. A transfer from the Institute of Technology Carlow, Campbell has two years of eligibility remaining.

Mark Krikorian embarks on his ninth year as head coach of the Florida State soccer program amassing a record of 146-39-14. Krikorian has led the Seminoles to five College Cup appearances (2005-07, 2011 and 2012) and a berth in their first national title game in 2007. He led Florida State to a share of the ACC regular season title in 2009 before winning it outright in 2012. Krikorian also guided the Seminoles to their first league championship in 2011.

#### Krikorian on the upcoming season:

"The goal here at Florida State never changes. Every year you want to give yourself an opportunity to compete at the highest level. We certainly lost some very good players but every team in the country is graduating good players. Some people may use that as an excuse, but the way I see it, we are a good program with good players. The expectation is to come out, compete and do the best we can. At the end of the day, if we are not good enough then we are not good enough and we will work to continue to get better. But teams go through this transition every year. Our kids need to go out there and perform, we as coaches need to prepare them adequately so they can perform and compete at the highest level. The hope is that we get better every time out."

#### LEADERSHIP & EXPERIENCE

Despite small in number, this year's senior class packs a mighty punch in the return of two three-year starters in Kassey Kallman and Kelsey Wys. Both have played an integral role in the success of the Seminole defense over the last three years and will be looked upon to provide leadership and guidance to a very young Florida State squad in 2013.

Kallman has been named team captain for the second year in a row. The Woodbury, Minn., native enters her senior season with 66 career starts and 22 points on eight goals and six assists. She has been a fixture in the Seminole backline since 2010 and has gained valuable international experience along the way as a member of both the U-20 and U-23 U.S. Women's National Teams.

Of the 12 letterwinners returning for the Seminoles in 2013, 11 have recorded at least one career start. Six have started at least 15 games including Wys (68), Kallman (66), Dagny Brynjarsdottir (37), Kristin Grubka (36), Jamia Fields (34) and Isabella Schmid (19).

Seven student-athletes were named to the ACC All-Academic Team in 2012 raising the total to 28 players honored since 2009 – the second most in the league during that span. Kallman capped off the year earning second team Academic All-America honors from Capital One/ CoSIDA while claiming second team Scholar All-America accolades from the NSCAA. Seventeen Seminoles went on to earn ACC Academic Honor Roll accolades during the 2012-13 school year maintaining a 3.0 overall GPA as well as earning a 3.0 GPA each semester. Jessica Price, who graduated with her masters' degree following the fall 2012 semester, became the first Seminole to be named a six-time selection to the ACC Academic Honor Roll.

#### Krikorian on the leadership of this year's team:

"Kelsey Wys is a silent leader. She goes out and does all the right things. She will have a chat with a kid if it's needed but for the most part she is just a great role model for the others. Kassey on the other hand is a vocal leader. She is not shy about holding players accountable and making sure that the goals of the team are placed well above the goals of each individual. Kassey is all about hard work and accountability and as this year's captain she is as good of a leader as we have had here at Florida State. Neither one of them wants to lose; they want to get back to the College Cup and compete for a national championship."

#### THE GOALKEEPING

For the second year in a row, Florida State will carry two goalkeepers on its roster in senior Kelsey Wys and freshman Cassie Miller. Both are highly touted and have earned a great deal of experience participating as members of several U.S. Youth National Teams.

Wys returns for her final season at Florida State as the all-time career record holder in nine different categories including overall wins (51), shutouts (30) and starts (68). The Coral Springs, Fla., native is coming off a junior year that saw her post single-season career bests in wins (19), GAA (0.70) and fewest goals allowed (15). She led the ACC in shutouts (10) and save percentage (830) while ranking nationally in GAA (31st) and minutes played (32nd). Wys went on to make school history following the 2012 campaign becoming the first goalkeeper in program history to earn All-America accolades as she was named a third team honoree by the NSCAA.

Miller was one of three incoming freshmen who arrived on campus in January of 2013 enrolling at Florida State for the spring semester. The Arizona native got a good feel for the college game during the Seminoles' spring exhibition schedule but also gained valuable experience with the U.S. U-20 Women's National Team as she was called into camp twice in 2013. Miller is a two-time NSCAA Youth All-American.

#### Krikorian on the goalkeepers:

"We felt last year with Kelsey and Taylor (Vancil) that goalkeeping was a big strength for us and that feeling is the same this year. We have two players that are national team caliber goalkeepers. Both individuals play at a very high level and will have an opportunity to continue to anchor our defense. Kelsey has proven over the course of her career that she is one of the top goalkeepers in the country, while maintaining a level of excellence during her time at Florida State. Cassie is a young player that has all the talent in the world. As she continues to grow and learn the college game, Cassie will also develop into a top level goalkeeper."

#### THE DEFENSE

Despite the loss of Ines Jaurena and Casey Short on the backline, defending should once again be a strong suit for the Seminoles in 2013 thanks in large part to the return of both center backs in Kristin Grubka and Kassey Kallman. Last year, Florida State set school records for shutouts in a season (17), goals against average (0.62) and fewest goals allowed in ACC play (4), while tying the program record for the fewest goals allowed in a season with 15.

The Seminole defense finished the 2012 season ranked in the top 40 nationally in shutout percentage (2nd - 0.708), GAA (12th - 0.619) and save percentage (36th - 0.839). Opponents had a hard time finding the back of the net against Florida State a year ago as the Garnet and Gold strung together a school record nine consecutive shutouts including eight straight in ACC play, while posting a consecutive minute shutout streak that lasted a school record 934:09.

Florida State also had a great deal of success in one-goal games in 2012 posting a record of 12-3 as 11 of those 15 matches resulted in a 1-0 decision with the Seminoles winning 10 of those matches. It marked the most 1-0 victories for the Seminoles in a single-season.

While the verdict is still out on who will replace Jaurena and Short on the ends, the Seminoles will look to the triangle of Wys, Grubka and Kallman to lead the defensive effort in 2013.

#### Krikorian on the defense:

"There is a great sense of security in having two center backs return to the team in 2013. The triangle with Kelsey, Kassey and Kristin is very strong; they are very effective playing as a unit. Having the experience of Casey Short and Ines Jaurena helped the backline last year but my hope is that the experience of both Kallman and Grubka will assist in the learning process of the new players that will play next to them in the backline this year. As the season goes along, the backline could once again become a big strength for us."

SEMINOLES.COM



#### THE MIDFIELD

The midfield will provide the most depth for Florida State entering the 2013 season with eight players returning from last year's College Cup squad that combined to play in 149 games making 67 starts. Those eight players also accounted for 39.9 percent of FSU's scoring in 2012 combining for 69 points on 20 goals and 29 assists.

Dagny Brynjarsdottir is coming off a breakout sophomore season in which she posted single-season careerhighs in every offensive category including goals (9), assists (9), points (27), shots (40), game-winning goals (5) and game-winning assists (2). The Icelandic native also had a productive summer as a member of the Full National Team at the 2013 Euro Women's Championship as her game-winning goal against the Netherlands in pool play led Iceland into the quarterfinals of the championship for the first time ever.

Jamia Fields has caused havoc for opponents on the outside with her quickness and ability to create scoring chances especially during ACC play. In her first two years, Fields has registered 14 assists including six of the gamewinning variety. She has already racked up eight career assists against league opponents which are tied for the fourth most against ACC foes in Florida State history.

Marta Bakowska-Mathews, Kahlia Hogg, Nora Kervroëdan, Hikaru Murakami, Carson Pickett and Isabella Schmid all played valuable minutes in the midfield for the Seminoles last year and were major contributors to FSU's run to a second straight College Cup appearance. Look for this group along with an infusion of newcomers to see continued action on the pitch for the Seminoles in 2013.

#### Krikorian on the midfield:

"We have some experienced and talented players returning, but the players coming in are going to have to lift their performance a little more. But with that said, we have a number of kids that have some big time experience. I feel that the quality in the midfield will be very good, but it always takes longer to mesh all these pieces together with the possession style attack that we play. So when you look at the players we lost from last year, there are some gaps to fill and there are some question marks that we are going to have to address. The precision and the play are going to take some time. But at some point this year, we are going to be very nice to watch. I just hope it's earlier rather than later."

#### THE ATTACK

Of all the positions on the field, the Seminole attack was the hardest hit by graduation as the Seminoles lost two of their top scorers of all time in Tiffany McCarty and Jessica Price. The Seminole duo combined for 235 career points tallying 88 goals and 59 assists. McCarty departed Florida State holding 14 offensive records including the career leader in points (150), goals (63), game-winning goals (14), multi-goal games (13) and shots (283). Price finished her career as the Seminoles' all-time leader in assists (35) and game-winning assists (12).

Florida State returns 53.2 percent (92 of the 173 points) of its total scoring from last year including three studentathletes who registered double-digit points. Dagny Brynjarsdottir is FSU's top returning scorer after tallying 27 points on nine goals and nine assists a season ago. Five Seminoles return after posting five or more assists last year including Brynjarsdottir, Jamia Fields (8), Kristin Grubka (6) and Carson Pickett (5).

Last year, the Seminoles finished the season with 173 points on 55 goals and 63 assists. It marked the fifth highest scoring campaign in the Mark Krikorian era and the sixth most points in program history. The four most productive offensive seasons have come under the watchful eye of Krikorian (2007 – 233 points; 2009 – 204 points; 2008 – 194 points; 2005 – 188 points). Since 2007, the Seminoles are averaging over 61 goals and 62 assists a season.

Nineteen different Seminoles contributed with at least one point in 2012, while 16 Seminoles scored at least one goal. Six players finished the season with double-digit points with three returning for the 2013 season.

#### Krikorian on the attack:

"We certainly have some talented kids that will play this position in 2013. But the level of consistency that Tiffany McCarty brought over her four years was fantastic. She averaged more than 15 goals a season; that is not easy to do with the schedule that we play. Her production rate was just magnificent. Now that Tiff is gone, where are her goals going to come from in 2013? As soon as we can figure that out and make sure that we are going to put the ball in the back of the net, we will probably be able to answer a lot of the questions that we have. With all the talent on this year's roster, I fully expect us to score goals in a lot of different ways. Tiff was a proven scorer at the highest level in college scocer, but now it's a matter of others stepping forward and taking over that responsibility."

### THE NEWCOMERS

Florida State adds seven new players in 2013 including six freshmen and one transfer. Three student-athletes joined the Seminoles a semester early enrolling during the spring 2013 semester, while this year's class includes only one international player in Megan Campbell from Ireland.

Anna McClung, Cassie Miller and Ani Sarkisian got an early start to their collegiate career arriving on campus in January enrolling at Florida State for the spring semester. The Seminole trio took part in off-season conditioning while collecting valuable minutes on the pitch during the spring season.

Campbell is the lone transfer in this year's crop of newcomers. A member of the Irish Full National Team, Campbell attended the Institute of Technology Carlow in Carlow, Ireland.

The remaining members of FSU's crop of newcomers including Nickolette Driesse (Wayne, N.J./Wayne Hills HS), Yulie Lopez (West Palm Beach, Fla./Palm Beach Central HS) and Marlo Sweatman (Herndon, Va./Flint Hill HS).

#### Krikorian on the newcomers:

With the graduation losses that we had there are some new players that are going to have to come in and help us right away. There has been some significant improvement in the play of last year's freshmen and even last year's sophomores. Between the newcomers and the players that have been growing in the program, I think we are going to be fine but now it's just a matter of putting the pieces together and finding the best combination of players to start the season."

# Krikorian on the advantage of beginning school a semester early:

"It is a big advantage from a lot of perspectives. They all did very well academically and they all have acclimated into the soccer and university culture seamlessly. I think their performance on the field in game situations will be enhanced by the fact they were here (a semester early). Each of them was getting used to the level and speed of the game. My expectation for them is quite high and my hope is that the time they spent here during the spring will benefit them when it comes to the on-the-field performance this fall."

#### **SCHEDULE**

Thirteen teams on the 2013 schedule recorded 10 or more wins a season ago. Twelve schools earned a bid to participate in the 2012 NCAA Tournament, while five of those teams played into the third round. This year's opponents posted a combined record of 230-139-41 in 2012 good for a .611 winning percentage.

FSU will play 12 of its 19 regular season matches this fall inside the Seminole Soccer Complex, a venue that has proven to be a difficult place to play for opposing teams. Last year, the Seminoles finished with a perfect 14-0-0 record at home and are 86-8-3 all-time at home under Krikorian. Following a win over Notre Dame in the 2012 NCAA Quarterfinals, Florida State tied the school record for the longest home win streak at 18 - a streak that will be put on the line when the Noles open the 2013 campaign against Oregon State on August 23.

Florida State moves to a 13-game ACC schedule in 2013 with the additions of Notre Dame, Pittsburgh and Syracuse to the league. The Seminoles will play seven home matches and six on the road all leading up to the ACC Tournament first round matches which will be held on the campus of the higher seeded teams on Sunday, November 3.

#### Krikorian on the schedule:

"I'm not sure any of the teams that we have on the schedule have not been regulars in the NCAA Tournament over the course of the last five years. And with a young team, there is some growth that is going to occur. We always look at the big picture; we are not going to be bothered about any one game. Our goal is to continue to progress through the course of the season. Where we start is not nearly as important to me as where we end. If there is a bump in the road then so be it, we will learn from it, work to get better and move on to the next game. We have enough talent; everyone is putting in the work to establish ourselves early and to be a good team from the start. Our schedule will be challenging, there is no question about it."

#### Krikorian on the home crowd and environment inside the Seminole Soccer Complex:

"Our crowd has been just fantastic over the years. It is nice to go out and play in front of a crowd that is so supportive. We have a beautiful field and our kids are very comfortable playing at home. We do feel we have a home field edge and we do all we can to take advantage of that every year. Hopefully we can continue that trend this season."

SEMINOLES.COM

# SEMINOLE SENIORS



# 9 • KASSEY KALLMAN

Defender • 5-8 • Senior

Woodbury, Minnesota • Woodbury HS

• Team captain for 2013 season.

• Captured a gold medal as a member of the U.S. U-20 Women's National Team at the 2012 U-20 FIFA Youth World Cup in Japan (August 19 - September 8).

### 2012 HIGHLIGHTS:

\* Missed the first six games of the season as she represented the United States as a member of the U-20 Women's National Team that won gold at the 2012 FIFA U-20 Women's World Cup in Japan.

\* Served as co-captain with senior Tiffany McCarty.

\* Returned to line-up and started the final 18 games in the backline helping FSU to its second straight College Cup appearance and sixth trip overall.

\* Played every minute in all 18 matches finishing seventh on the team in minutes played with 1,640.

\* Key component of the Seminole defense that set school records for shutouts (17), GAA (0.62) and fewest goals allowed in ACC play (4), while tying the program record for the fewest goals allowed in a season with 15. \* Seminole defense ranked in the top 40 nationally in shutout percentage (2nd - 0.708), GAA (12th - 0.619) and save percentage (36th - 0.839).

\* Helped FSU string together nine straight shutouts – a school record and tied for the 13th longest streak in NCAA history – and a consecutive minute shutout streak that lasted 934:09 (school record).

\* The Seminoles blanked their first eight ACC opponents en route to claiming the conference regular season title for the second time in school history.

\* Tallied four points on two goals with 15 shots including nine shots on goal.

\* Found the back of the net in home victories over Jackson State and Clemson.

\* Registered a career-high four shots against Mississippi Valley State in the first round of the NCAA Tournament...also had three shots in an overtime victory over Virginia.

\* Earned second team Capital One/CoSIDA Academic All-America honors...became just the second Seminole to be named an Academic All-American (Becky Edwards)...joined Edwards as the only two Seminoles to be recognized as a two-time first team Academic All-District honoree.

#### 2011 HIGHLIGHTS:

\* Started all 26 games in leading FSU to its fifth College Cup appearance in school history.

\* Equaled her offensive production from her freshman campaign with nine points on three goals and three assists – tied for the eighth most points on the team.

\* Led all Seminoles in minutes played with 2,378... played every minute of every game in 2011.

\* Tallied two game-winning goals – tied for the second most on the team – scoring the lone goal in a 1-0 victory over New Mexico...second game-winner came against Louisville in the NCAA Tournament. \* Tallied three points in the NCAA Tournament with a goal against Louisville and an assist in FSU's quarterfinal victory over Virginia.

\* Registered 11 shots on the year with eight on frame good for a .727 shots on goal percentage – the highest among Seminoles with at least 20 starts...recorded a season-high two shots at home against North Carolina. \* Helped lead the Seminole defense to 12 shutouts, tied for the fourth most in school history, including three shutouts in the NCAA Tournament to tie a school record performed twice before the 2011 season.

\* Part of a defensive unit that allowed just two goals in three games over 305 minutes during FSU's run to its first ACC Championship.

#### 2010 HIGHLIGHTS:

\* The only true freshman to start every game during the 2010 regular season and lead the team in minutes played with 2,022 minutes on the pitch.

\* One of six Seminoles who started and played in every game during the regular season and in the NCAA Tournament.

# HONORS & AWARDS

\* 2012 - Capital One/CoSIDA Academic All-American Second Team.

- \* 2012 NSCAA Scholar All-American Second Team. \* 2012 - NSCAA South Scholar All-Region First Team.
- 2012 NSCAA South Scholar All-Region First realli.
- \* 2012 TopDrawerSoccer Team of Season First Team. \* 2012 - All-ACC First Team.
- \* 2012 NSCAA Southeast All-Region Second Team.
- \* 2011, 2012 Capital One/CoSIDA Academic All-District IV First Team.
- \* 2010 All-ACC Second Team.
- \* 2010 All-ACC Freshman Team.
- \* 2010, 2011 , 2012 ACC All-Academic Team.
- \* 2010 Soccer America Freshman All-American First Team.
- \* 2010 TopDrawerSoccer.com All-Rookie Second Team.
- \* 2010 WSU Invitational All-Tournament Team.
- \* 2010 Ranked #28 on TopDrawerSoccer.com National Top 100 Freshmen.
- \* 11/22/10, 8/29/11, 9/17/12 TopDrawerSoccer.com Team of the Week.
- \* FSU President's List (Spring 2012, Fall 2012).
- \* FSU Dean's List (Spring 2011, Spring 2013).
- \* ACC Academic Honor Roll (2010-11, 2012-13).



# **SEMINOLE SENIORS**

# 9 • Kassey Kallman

# KALLMAN'S CAREER-HIGHS

Points 2 (Eight Times)
last: Clemson, 10/4/12
Goals 1 (Eight Times)
last: Clemson, 10/4/12
Assists1 (Six Times)
last: Virginia, 11/25/11
Shots4 (Mississippi Valley State, 11/9/12)
SOG2 (Three Times)
last: Mississippi Valley State, 11/9/12

\* Led all freshmen with nine points on three goals and three assists.

\* Three of her six tallies went as game-winners as she posted a GWG and two game-winning assists.

\* Against Stetson, recorded the first shot, shot on goal and assist of her collegiate career.

\* Recorded the first goal of her career in the 89th minute against Florida to push the game into overtime.

\* Posted her second career goal, which also marked her first game-winning goal against UCF.

\* Credited with game winning assist to Tori Huster against Miami and again against Marquette in the Sweet 16. \* Scored her first career postseason goal against USF in the second round of the NCAA Tournament and then

delivered the game winning assist to Rachel Lim in the first half against Marquette in the Sweet 16 to advance the Seminoles to their sixth straight Elite Eight. \* Finished the season with 13 shots including seven

shots on goal for a .538 shots on goal percentage.

\* Helped lead the Seminoles to the top ranked defense in the ACC during the regular season allowing a leaguelow five goals against conference foes and 14 goals during the regular season.

\* Leader of a defensive unit that opened the season posting three consecutive shutouts - only the second time it has happened in school history.

\* Part of a defensive unit that posted an ACC-best 13 shutouts including a league best six shutouts in ACC play en route to a conference best 0.49 goal against average in ACC action.

#### U.S. NATIONAL TEAM:

\* Participated in U-23 camp during the summer of 2013.
\* Won gold as a member of the U.S. U-20 team that captured the 2012 FIFA World Cup in Japan.

\* Called up to the U.S U-20 National Team training camp in February of 2010...competed with the team in Spain in March.

\* Participated in U-20 camp twice in 2011 practicing in California on Feb. 13-21 & June 4-12.

\* Member of the U-20 squad that traveled to La Manga, Spain for friendly matches.

\* Started all five games with the U-20 team at the CON-CACAF Tournament helping the USA clinch a berth in the 2012 FIFA U-20 World Cup in Japan...played every minute of every match in Panama and served as team captain in the final pool play match against Panama.



#### CLUB:

\* Participated with the Woodbury Inferno (2001-2010)... claimed five state championships with the Inferno.
\* Played with the Region II ODP team `92 for three years (2006-08).

#### HIGH SCHOOL:

\* 2009 NSCAA /adidas High School All-American.

\* Named All-State as a senior and All-Conference as a junior and senior.

\* Earned All-Conference honorable mention as a sophomore and a freshman.

\* Received Ms. Hustle accolades at Woodbury following her sophomore and junior campaigns.

\* Two-time state champions at Woodbury in 2006 & 2008...led Woodbury to third place at states as a sopho-

more in 2007...finished second at state playoffs in 2009. \* A basketball standout earning All-Conference honors as a junior and honorable mention All-Conference accolades as a sophomore...named Ms. Hustle as a sophomore and a junior.

\* Honor Roll student all four years of high school.

#### PERSONAL:

\* Daughter of Rich and Laura Kallman.

\* Has three brothers - Brian, Brad and Brent - and two sisters - Krystle and Kylie; Brian played soccer at Creighton and Brent currently plays for the Blue Jays; Krystle and Kylie played at Minnesota, while Krystle currently serves as an assistant coach at Minnesota.

\* Majoring in business management.

OVERA	LL CAREE	R					
	MP/MS	SHOTS	GOALS	ASSISTS	POINTS	GWG	GWA
2010	22/22	13	3	3	9	1	2
2011	26/26	11	3	3	9	2	0
2012	18/18	15	2	0	4	0	0
TOTAL	66/66	39	8	6	22	3	2
ACC GA	MES ONLY	(					
	MP/MS	SHOTS	GOALS	ASSISTS	POINTS	GWG	GWA
2010	10/10	3	0	1	1	0	1
2011	10/10	5	0	1	1	0	0
2012	10/10	5	1	0	2	0	0
TOTAL	30/30	13	1	2	4	0	1
NCAA T	OURNAM	ENT					
	MP/MS	SHOTS	GOALS	ASSISTS	POINTS	GWG	GWA
2010	4/4	3	1	1	3	0	1
2011	5/5	1	1	1	3	1	0
2012	5/5	6	0	0	0	0	0
TOTAL	14/14	10	2	2	6	1	1

SEMINOLES.COM

# SEMINOLE SENIORS



# 19 · Kelsey Wys

Goalkeeper • 5-9 • R-Senior Coral Springs, Florida • Stoneman Douglas HS

FSU career record holder for all-time wins (51), shutouts (30.0) and starts (68); wins (19), shutouts (14.0) and consecutive shutout minutes (621:10) in ACC play; wins (11), shutouts (11.0) and saves (49) in NCAA Tournament games.
Ranks in the top five all-time at FSU in minutes played (2nd), GAA (2nd) and saves (3rd); second in saves in ACC games only.

#### 2012 HIGHLIGHTS:

\* Made 23 starts between the posts during her junior season and was instrumental in leading FSU to its second straight College Cup appearance and sixth trip overall.

\* Finished the year posting career bests in wins (19), GAA (0.70) and fewest goals allowed (15)...made 73 saves in over 1,936 minutes of work...was credited with 10 shutouts.

\* Led the ACC in shutouts and save percentage (.830) and ranked fifth in saves per game (3.17)...ranked nationally in GAA (31st) and minutes played (32nd).

\* Made school history becoming the first goalkeeper in program history to earn All-America accolades as she was named to the third team by the NSCAA.

\* Key component of the Seminole defense that set school records for shutouts (17), GAA (0.62) and fewest goals allowed in ACC play (4), while tying the program record for the fewest goals allowed in a season with 15. \* Seminole defense ranked in the top 40 nationally in shutout percentage (2nd - 0.708), GAA (12th - 0.619) and save percentage (36th - 0.839)...led the ACC in goals allowed, GAA and shutouts.

\* Helped string together nine straight shutouts – a school record and tied for the 13th longest streak in NCAA history – and a consecutive minute shutout streak that lasted 934:09 (school record)...the shutouts came against Arkansas, Duke, Wake Forest, Jackson State, North Carolina, NC State, Clemson, Virginia Tech and Virginia.

\* Posted an individual consecutive minute shutout streak that spanned 788:48 – the longest in school history and the 18th longest streak in NCAA history.

\* Played a part in blanking FSU's first eight ACC opponents en route to claiming the conference regular season title for the second time in school history.

\* Became FSU's all-time wins leader in ACC games following FSU's victory over Clemson...became the overall leader in wins and starts following FSU's 4-0 win over Boston College in the ACC Quarterfinals.

\* After giving up two goals to open the season at Minnesota, allowed just one goal over the next 12 matches spanning 1,258 minutes and 30 seconds.

\* Collected three or more saves in a match 16 times



# HONORS & AWARDS

# \* 2012 - NSCAA All-American Third Team

\* 2012 - NSCAA Southeast All-Region Second Team

- \* 2012 All-ACC First Team
- \* 2011 ACC Tournament MVP.
- \* 2011 ACC All-Tournament Team.
- \* 2010 All-ACC Second Team.
- \* 2010, 2011 ACC All-Academic Team.
- $^{*}$  2010 Soccer America Freshman All-American Second Team.

\* 2010 - TopDrawerSoccer.com All-Rookie Second Team. \* 2010 - Ranked #28 on TopDrawerSoccer.com National Top 100 Freshmen.

- top too riesiinien.
- \* 8/28/12, 9/18/12 ACC Player of the Week

\* 8/28/12, 9/19/12 - Soccer America Team of the Week \* 8/23/10, 11/7/11, 10/3/12 - TopDrawerSoccer.com Team of the Week.

\* ACC Academic Honor Roll (2009-10, 2010-11).

including a season-high seven saves in a 1-0 win over North Carolina in Chapel Hill.

\* Finished league play with an 8-2-0 record, 31 saves, six shutouts and a GAA of 0.42...allowed just four goals in over 850 minutes of action while posting a save percentage of .886.

\* Allowed a goal in seven of the 23 matches that she appeared.

\* Started all five matches in the NCAA Tournament and went 4-1-0 with a shutout...registered 17 saves and a GAA of 0.87 while allowing four goals.

\* Played a season-high 104 minutes in a double overtime thriller against Texas Tech in the second round of the NCAA Tournament...turned in a postseason high six saves in a win over Notre Dame in the quarterfinals.

\* Became FSU's all-time leader in wins and saves in NCAA Tournament games following the 2012 postseason.

\* Recorded her third career assist in FSU's 4-0 victory over Boston College in the ACC Quarterfinals...punted the ball beyond midfield where Dagny Brynjarsdottir flicked the ball ahead to Tiffany McCarty, who lofted a shot into the upper left corner for the goal.

#### 2011 HIGHLIGHTS:

\* Started 23 games in leading FSU to its fifth College Cup appearance.

\* Finished the season with 16 wins for the second straight year – tied for the fifth most wins in a single-season in school history...posted a record of 16-6-1.

\* Recorded 61 saves and a .735 save percentage... notched a goals against average of 1.01.

\* Posted eight shutouts including three in the NCAA Tournament to tie a school record performed twice before the 2011 season...sits with five career postseason shutouts and became FSU's all-time leader in shutouts in the NCAA Tournament following the Seminoles' second round victory over Louisville.

### PAGE 16

# SEMINOLE SENIORS



\* Recorded two shutouts in league play (vs. Boston College and Virginia Tech) to become FSU's all-time leader in shutouts in ACC games with eight.

\* Part of a defensive unit that allowed just two goals in three games over 305 minutes of action during FSU's run to its first ACC Championship.

\* Garnered ACC Tournament MVP honors after finishing the championship with a 0.59 GAA and 10 saves... made three saves in four penalty kick opportunities during the final's shootout against Wake Forest to lead FSU to its first league championship...also assisted on a goal in a win over Virginia.

\* Registered a season-high seven saves in the season opener at Oregon State...recorded four or more saves in a game seven times.

\* Finished in the top 10 in the ACC in shutouts (6th), GAA (8th), saves (8th), saves per game (2.65 – 8th) and save percentage (9th).

\* Recorded over 1,900 minutes between the posts... ranked 30th in the nation in minutes played.

\* Made school history as the first Seminole keeper to register two assists in one season...found Tiffany Mc-Carty twice – first at Portland in the second game of the season and then against Virginia to tie the game at one in the ACC Tournament semifinals...became the first keeper to be credited with an assist since Ali Mims in 2005.

#### 2010 HIGHLIGHTS:

\* One of a school record seven Seminoles named to All-ACC first or second teams.

\* Finished her freshman campaign starting 22 matches between the posts en route to a record of 16-5-1.

\* Ranked second in minutes played with 2,004 minutes.\* One of six Seminoles that started and played in every

game during the regular season and NCAA Tournament. \* Led the ACC in shutouts (12), shutouts per game (0.55), save percentage (.843) and saves (91).

\* Finished second in the ACC in goals against average (0.76), while posting the top GAA during the league regular season at 0.49.

\* Set the FSU freshman mark for GAA and shutouts, while her wins and saves ranked second.

\* Helped lead the Seminoles to the top ranked defense in the ACC during the regular season allowing a leaguelow five goals against conference foes and 14 goals during the regular season.

\* Leader of a defensive unit that opened the season posting three consecutive shutouts, only the second time it has happened in school history.

\* Part of a defensive unit that posted an ACC best 13 shutouts including a league best six shutouts in ACC play en route to a conference best 0.49 goal against average in ACC action.

#### 2009 HIGHLIGHTS:

\* Redshirted the 2009 season.

#### U.S. NATIONAL TEAM:

\* Participated in U-23 camp during the summer of 2013.
\* U.S. U-20 National Team pool player...participated in training camp with the U.S. U-18 squad in July of 2009.
\* Played for the United States in the 2008 CONCACAF

U-17 National Tournament in Trinidad and Tobago.

\* Called into camp with the U-20 squad, March 14-21, 2010, in Gainesville, Fla...played 45 minutes in goal for the U.S. in a 3-0 victory over the University of Florida.

#### CLUB:

\* Played for the Parkland Predators (2006-09).

\* Member of the Coral Springs Renegades squad that captured the state championship in 2005.

\* Played with the Colorado Rush of the W-League during the summer of 2010.

OVERA	LL CAREE	ER					
	MP/MS	MINUTES	SAVES	GA	GAA	so	RECORD
2010	22/22	2004:06	91	17	0.76	12	16-5-1
2011	23/23	1964:08	61	22	1.01	8	16-6-1
2012	23/23	1936:31	73	15	0.70	10	19-4-0
TOTAL	68/68	5904:45	225	54	0.82	30	51-15-2
ACC GA	MES ONI	X					
	MP/MS	MINUTES	SAVES	GA	GAA	SO	RECORD
2010	10/10	919:11	41	5	0.49	6	7-2-1
2011	8/8	675:00	21	11	1.47	2	4-4-0
2012	10/10	850:41	31	4	0.42	6	8-2-0
TOTAL	28/28	2444:52	93	20	0.74	14	19-8-1
NCAA T	'OURNAN	IENT					
	MP/MS	MINUTES	SAVES	GA	GAA	SO	RECORD
2010	4/4	360:00	19	6	1.50	2	3-1-0
2011	5/5	444:27	12	4	0.81	3	4-1-0
2012	5/5	411:50	17	4	0.87	1	4-1-0
τοται	14/14	1216:17	48	14	1 04	6	11-3-0

# WYS' CAREER-HIGHS

Minutes110:00 (Twice)
last: vs. Wake Forest, 11/6/11 (ACC Champ. Game)
Saves
Fewest Goals Allowed0 (40 Times)
last: Notre Dame, 11/23/12
Goals Allowed5 (at Stanford, 11/26/10)
Assists1 (Three Times)
last: Boston College, 10/28/12

#### HIGH SCHOOL:

\* 2009 PARADE All-American...2009 Sun-Sentinel Class 6A-5A Player of the Year...2009 Miami Herald Player of the Year...2008 NSCAA Florida Player of the Year.

\* Received All-County first team honors from the Miami Herald and Sun-Sentinel in 2006, 2007 and 2008.

\* Claimed the Class 6A State Championship with Douglas High School in back-to-back seasons (2006 & 2007).
\* Played for the Class 6A state finals in 2009.

\* Set Broward County record & tied state record for

most shutouts in a season with 22 during her senior campaign in 2009.

\* Honor Roll student throughout high school.

#### PERSONAL:

\* Daughter of Richard and Gay Wys.

\* Has a sister Kayla.

\* Earned her bachelor's degree in family and child sciences in the spring of 2013.

	SE	MINO	LES.C	INM
--	----	------	-------	-----

# **SEMINOLE JUNIORS**



paign.

the team in points.

point performance.

\* Appeared in 11 matches during her sophomore cam-

\* Finished the season with seven points on two goals

and three assists - all career-highs...ranked eighth on

\* Etched her name in the Seminole record books with

a three assist performance against Jackson State...tallied

assists on the final three goals against the Lady Tigers to

tie a single-game school record for assists in a game...

\* Became the fourth player in FSU history to register

three assists in a game and the first since Jessica Price

\* The three assist game marked her first career multi-

\* Scored in consecutive games posting a goal in FSU's

first two NCAA Tournament games finding the back of

the net against Mississippi Valley State and Texas Tech.

\* First career goal came against MVSU scoring in the

80th minute off an assist from Carson Pickett...scored

the equalizer late in the first half in the NCAA Tourna-

\* Saw action in four NCAA Tournament games includ-

ment second round game against Texas Tech.

also played a season-high 59 minutes in the match.

performed the feat against South Alabama in 2010.

# 21 • MARTA BAKOWSKA-MATHEWS

MIDFIELDER • 5-9 • JUNIOR

Herne Bay, Kent, England • St. Michaels Univ.

• Entered the Seminole record books in 2012 tying the school mark for assists in a match with three against Jackson State on September 21.

### 2011 HIGHLIGHTS:

\* Appeared in 20 games making four starts in her first season at Florida State.

\* Made a string of three straight starts in the midfield against New Mexico, North Florida and nationally ranked Marquette...fourth career start came against Mercer.

\* Finished the season with one point assisting on a goal by fellow freshman teammate Jamia Fields in a 4-0 victory at UAB.

\* Tallied a season-high three shots in the second game of the year at Portland...closed out her freshman campaign with seven shots including two shots on goal.

\* Played a season-high 75 minutes in her first career start against New Mexico...played over 45 minutes in a game six times.

\* Came up big for the Seminoles in the ACC Championship game against Wake Forest as she converted her penalty kick – the eventual game-winner – in a shootout to give FSU a commanding 3-1 lead and the league title. \* Saw action in three NCAA Tournament games including a high of 21 minutes in the second round against Portland.

#### ODP/CLUB:

\* Was a member of the National ODP select team in 2009...participated in the National ODP select team camp in 2009.

\* Played with the Victoria Highlanders of the W-League

OVERA	LL CAREE	R					
	MP/MS	SHOTS	GOALS	ASSISTS	POINTS	GWG	GWA
2011	20/4	7	0	1	1	0	0
2012	11/0	5	2	3	7	0	0
TOTAL	31/4	12	2	4	8	0	0
ACC GA	MES ONLY	ζ					
	MP/MS	SHOTS	GOALS	ASSISTS	POINTS	GWG	GWA
2011	8/0	3	0	0	0	0	0
2012	3/0	0	0	0	0	0	0
TOTAL	11/0	3	0	0	0	0	0
NCAA 7	OURNAM	ENT					
	MP/MS	SHOTS	GOALS	ASSISTS	POINTS	GWG	GWA
2011	3/0	0	0	0	0	0	0
2012	4/0	2	2	0	4	0	0
TOTAL	7/0	2	2	0	4	0	0

# HONORS & AWARDS

\* ACC Academic Honor Roll (2012-13).

# BAKOWSKA-MATHEWS' CAREER-HIGHS

Points
Goals1 (Twice)
last: Texas Tech, 11/16/12
Assists3 (Jackson State, 9/21/12)
Shots2 (Jackson State, 9/21/12)
SOG1 (Five Times)
last: Texas Tech, 11/16/12

during the summer of 2011.

\* Placed fifth at North American Final in 2009 with West Coast Capital of the Super Y Club.

### HIGH SCHOOL:

\* Named MVP as a senior in 2011 at the AA Provincial BC Tournament.

\* Earned Golden Boot honors at the AA Provincial BC Tournament in 2010 guiding her team to a third place finish.

\* Honor Roll student from 2008-2011.

#### PERSONAL:

\* Daughter of Anthony Mathews and Dobrogniewa Bakowska.

- \* Has three brothers Neil, Mark and Clive.
- \* Majoring in physics.



# PAGE 18 💉

# SEMINOLE JUNIORS



# 7 • DAGNY BRYNJARSDOTTIR

MIDFIELDER • 5-11 • JUNIOR Hella, Iceland • Garoabaer HS

• Returns as leading scorer from last year with 27 points (9G, 9A).

• Competed at the 2013 Euro Championships in Sweden as a member of the Icelandic Full National Team.

### 2012 HIGHLIGHTS:

\* Appeared in 18 matches making 17 starts in helping FSU to its second straight College Cup appearance and sixth trip overall.

\* Had a breakout sophomore season posting single-season career-highs in every offensive category including goals (9), assists (9), points (27), shots (40), game-winning goals (5) and game-winning assists (2).

\* Finished the season with 13 points on four goals and five assists over her final seven matches as two goals and one assist went down as game-winners.

\* Ranked second on the team in points, goals and assists and tied for first in game-winning goals.

\* Finished ranked in the top 10 in the ACC in four offensive categories including game-winning goals (t-2nd), assists per game (4th - 0.50), points per game (7th -1.50) and goals per game (10th - 0.50).

\* Ranked nationally in game-winning goals (t-17th) and assists per game (t-20th).

\* Registered four multi-point performances in 2012 including a career-high four points on a goal and two assists in the ACC Tournament Quarterfinal match against Boston College.

\* Led all Seminoles with two multi-assist games – the first two-assist games of her career...assisted on both goals in FSU's 2-1 victory over Cal State Fullerton... followed with her second two-assist game in the quarterfinals of the ACC Tournament against BC.

\* Opened the season with goals in FSU's first two games, both on the road, in wins over Minnesota and UCF.

\* Scored a goal in three straight games including the game-winners in back-to-back road contests at North Carolina and NC State en route to being named National and ACC Player of the Week.

\* Started all five games in the NCAA Tournament and finished second on the team with seven points on two goals and three assists...first career multi-point performance in the NCAA Tournament came against Texas A&M as she recorded a goal and an assist.

\* Tallied the game-winning goal in the NCAA Tournament first round match against Mississippi Valley State and assisted on the game-winner in the quarterfinals against Notre Dame.

\* Played every minute in nine matches including three in the NCAA Tournament.

#### 2011 HIGHLIGHTS:

\* Appeared in 21 matches making 20 starts as a freshman. \* Ranked fifth on the team with 13 points on five goals and three assists.

\* Led all Seminole freshmen in points, goals and game-

winning goals (2), while pacing all freshmen in the ACC in goals per game (0.40) and points per game (1.20) against league opponents.

\* First career points came on the road against intra-state rival Florida – tallied a goal and an assist including the game-winning assist in the 72nd minute to pace FSU to a 3-2 victory.

\* Game-winning goals came against Boston College and in the NCAA Tournament against Portland.

\* Started all five games in the NCAA Tournament and registered four points on two goals – scored against Portland and Virginia.

\* Recorded five points in three games against the Cavaliers tallying two goals and an assist.

\* Registered 28 shots on the year with 16 on frame good for a .571 shots on goal percentage – third highest among Seminoles with at least 20 starts.

#### ICELAND NATIONAL TEAM:

\* Earned 34 caps as a member of the Full National Team while tallying four goals.

\* Made the Full National Team roster for the 2013 Euro Women's Championship in Sweden...scored the gamewinning goal in 1-0 victory over the Netherlands to lead Iceland into the quarterfinals of the championship for the first time in her country's history.

\* Played with the U-23 squad for one game in 2012.

\* Played with the Full National Team at the 2010 and 2011 Algarve Cup.

\* Member of the U-17 and U-19 Icelandic National Team.

# HONORS & AWARDS

- \* 2012 NSCAA Southeast All-Region First Team.
- \* 2012 All-ACC Second Team.
- \* 2012 ACC All-Tournament Team.
- \* 2011 Soccer America Freshman All-American First Team.
- \* 2011 All-ACC Freshman Team.
- \* 10/2/12 ACC Player of the Week
- \* 10/2/12 Soccer America Player of the Week.
- \* 10/29/12 TopDrawerSoccer Team of the Week.
- \* 10/20/11, 10/2/12 Soccer America Team of the Week.
- \* ACC Academic Honor Roll (2011-12, 2012-13).
- \* FSU Dean's List (Spring 2012).

# BRYNJARSDOTTIR'S CAREER-HIGHS

Points 4 (Boston College, 10/28/12)	
Goals1 (14 Times)	
last: Texas A&M, 11/18/12	
Assists	
last: Boston College, 10/28/12	
Shots9 (Mississippi Valley State, 11/9/12)	
SOG5 (Mississippi Valley State, 11/9/12)	

#### CLUB:

\* Played for Valur.

\* Named Most Promising Player in Pepsi division of Iceland during the summer of 2010.

\* Earned Most Promising Player in Valur 2010.

\* Garnered top athlete of the year in 2009 in her hometown of Hella.

#### PERSONAL:

\* Daughter of Sigrun Anna Olafsdottir and Brynjar Svansson.

\* Majoring in sport management.

OVERA	LL CAREE	R					
	MP/MS	SHOTS	GOALS	ASSISTS	POINTS	GWG	GWA
2011	21/20	28	5	3	13	2	1
2012	18/17	43	9	9	27	5	2
TOTAL	39/37	71	14	12	40	7	3
ACC GA	MES ONLY	ζ					
	MP/MS	SHOTS	GOALS	ASSISTS	POINTS	GWG	GWA
2011	5/5	10	2	2	6	1	0
2012	5/5	9	3	1	7	2	0
TOTAL	10/10	19	5	3	13	3	0
			5	3	13	3	0
	10/10 OURNAM		5	3	13	3	0
			5 GOALS	3 ASSISTS	13 POINTS	3 GWG	0 GWA

# MP/MS SHOTS GOALS ASSISTS POINTS GWG GWA 2011 5/5 9 2 0 4 1 0 2012 5/5 19 2 3 7 1 7 TOTAL 10/10 28 4 3 11 2 7

# **SEMINOLE JUNIORS**



# 4 • JAMIA FIELDS

Midfielder/Forward • 5-5 • Junior Alta Loma, California • Los Osos HS

• Eight career assists in ACC play ranks tied for fourth in the FSU record books.

#### 2012 HIGHLIGHTS:

\*Appeared in all 24 games making 21 starts in helping FSU to its second straight College Cup appearance and sixth trip overall...finished the season starting 20 consecutive games.

\* Posted single-season career-highs in every offensive category finishing her sophomore season tied for fourth on the team in points with 14 on three goals and eight assists...registered 48 shots including 17 on goal.

\* First point of the season came against the College of Charleston as she assisted on Tiffany McCarty's second goal of the game...the point began a string of three straight games with an assist.

\* Followed with assists against Cal State Fullerton and the game-winner on the road at Arkansas.

\* Finished the season with four game-winning assists including wins at Arkansas, at North Carolina, at NC State and against Virginia Tech...three of her four game-winning assists came on the road.

\* Assisted on both goals in FSU's 2-0 road win against NC State...marked her second career two-assist game and second career multi-point performance.

\* Scored her first goal of the season in the 24th minute against No. 2 Duke...stood as the lone goal of the match and her first career game-winning goal...onetimed the shot with her left foot from just outside the 18-yard box into the upper right corner of the net for the goal...score was the first of her career against an ACC opponent.

\* Tied a career-high with three points on a goal and an assist in FSU's first round NCAA Tournament victory over Mississippi Valley State – marked her first career points in the postseason.

\* Matched her career-high in shots with five in the season opener at Minnesota...recorded at least one shot in a game 21 times while tallying 15 multi-shot games... posted a shot in 12 straight games to close out the season.

\* Tallied five points in the NCAA Tournament with two goals and an assist...second goal of the postseason came in the 76th minute of a 4-0 third round victory over Texas A&M.

\* Played every minute in the quarterfinals against Notre Dame and in the national semifinal against Penn State.

#### 2011 HIGHLIGHTS:

\* Appeared in all 26 games in her first season at Florida State making 13 starts.

\* Finished the year ranked seventh on the team in points with 10 on two goals and six assists - one of three Seminoles that finished the season tied for second on the team with six assists. \* Four of her six assists came against league foes to lead all Seminoles during the regular season...the four league assists are tied for the third most in a single-season in school history.

\* One of two freshmen in the ACC to lead the league in assists, while ranking second in assists per game (0.40) in conference competition.

\* The six assists were the most by a freshman since 2008 when Tiffany McCarty, Jessica Price and Casey Short each had six.

\* Tied for second on the team with two game-winning assists – the assists came in wins over Mercer and Clemson.

\* Earned her first collegiate start in the season opener at Oregon State and recorded a season-high five shots in the win over the Beavers.

\* First collegiate point came on an assist in a 5-0 win over North Florida...scored her first goal on the road at UAB.

\* Tallied a season-high three points on a goal and an assist against Mercer.

\* Registered two assists on the road at Clemson – one of only four Seminoles on the year to record a multiassist game.

#### U.S. NATIONAL TEAM:

\* Called into camp with the U-20 team during the summer of 2011.

\* Member of the 2010 U-17 National Team camp.

\* Pool player for the 2008 U-15 National Team - invited to participate at the 2008 U-15 National Team camp.

# HONORS & AWARDS

\* 2011 - All-ACC Freshman Team. \* 2011, 2012 - ACC All-Academic Team. \* ACC Academic Honor Roll (2011-12, 2012-13).

# FIELDS' CAREER-HIGHS

### ODP:

\* 2009 United States Youth Soccer Olympic Development Program (ODP) Champion (1993's).

- \* 2009 USYS ODP National Champ Golden Boot award winner.
- \* Invited to attend a 2009 Region IV ODP.
- \* 2009 ODP Thanksgiving Interregional member.
- \* 2010 Region IV Portugal Trip, 2010 Region IV ODP.

#### PERSONAL:

\* Daughter of Arby and Josetti Fields.

\* Brother Arby played baseball at LSU and is playing professionally in the Chicago White Sox organization.

- \* Majoring in psychology with a minor in biology.
- \* Arrived on campus in January 2011 enrolling at FSU for spring semester.

<b>OVERA</b>	LL CAREE	R					
	MP/MS	SHOTS	GOALS	ASSISTS	POINTS	GWG	GWA
2011	26/13	30	2	6	10	0	2
2012	24/21	48	3	8	14	1	4
TOTAL	50/34	78	5	14	24	1	6
ACC GA	MES ONLY	ľ					
	MP/MS	SHOTS	GOALS	ASSISTS	POINTS	GWG	GWA
2011	10/7	11	0	4	4	0	1
2012	10/10	14	1	4	6	1	3
TOTAL	20/17	25	1	8	10	1	4
NCAA T	OURNAM	ENT					
	MP/MS	SHOTS	GOALS	ASSISTS	POINTS	GWG	GWA
2011	5/2	3	0	0	0	0	0
2012	5/5	11	2	1	5	0	0
TOTAL	10/7	14	2	1	5	0	0

# **SEMINOLE JUNIORS**



# 13 • KRISTIN GRUBKA

Defender/Midfielder • 5-10 • Junior Melbourne, Florida • Melbourne HS

• Garnered National & ACC Player of the Week honors after scoring back-toback GWG's against Florida and the College of Charleston in 2012.

### 2012 HIGHLIGHTS:

\* Started all 24 games in helping FSU to its second straight College Cup appearance and sixth trip overall... one of just four Seminoles to start every game in 2012. \* Twenty-three of her 24 starts came in the backline.

\* Key component of the 24 starts canle in the backnile. \* Key component of the Seminole defense that set school records for shutouts (17), GAA (0.62) and fewest goals allowed in ACC play (4), while tying the program record for the fewest goals allowed in a season with 15. \* Seminole defense ranked in the top 40 nationally in shutout percentage (2nd - 0.708), GAA (12th – 0.619) and save percentage (36th – 0.839).

\* Helped FSU string together nine straight shutouts – a school record and tied for the 13th longest streak in NCAA history – and a consecutive minute shutout streak that lasted 934:09 (school record).

\* The Seminoles blanked their first eight ACC opponents en route to claiming the conference regular season title for the second time in school history.

\* Posted single-season career-highs in every offensive category during her sophomore season including goals (5), assists (6), points (16), shots (30) and game-winning assists (2)...tied a single-season high with two gamewinning goals.

\* Ranked third on the team in goals scored and points and fourth in assists and shots.

\* Garnered National & ACC Player of the Week honors after tallying both game-winning goals in wins over Florida and the College of Charleston...was instrumental in leading the Seminoles to back-to-back shutouts as she played all 90 minutes in the backline.

\* First multi-goal game came against Jackson State on September 21...finished the match with a career-high five points on two goals and an assist.

\* Registered her first goal in ACC play on the road at Boston College scoring the first goal of the game on a header in the 37th minute putting away a corner kick from Carson Pickett.

\* Tallied an assist in three straight matches including both games of the ACC Tournament – quarterfinals at home against Boston College and in the semifinals against Virginia.

\* Finished the NCAA Tournament with two assists...assisted on the first and last goals during FSU's five-game postseason run...part of a double assist combination that found Dagny Brynjarsdottir for the eventual gamewinner in a 6-0 first round victory over Mississippi Valley State.

\* Made an outstanding individual effort to gain possession of the ball in FSU's offensive third which led to the game-tying goal against Penn State in the national semifinal...after battling with two Nittany Lion players for the ball, emerged with possession before lofting a cross inside the box that Tiffany McCarty flicked a header inside the left post for the score to tie the game at 1-1 with 41 seconds left in regulation.

\* Led the team in minutes played (2,180) and was the only Seminole to play every minute of every game.

#### 2011 HIGHLIGHTS:

\* Appeared in all 26 games and made 12 starts including 11 straight to close out the season.

\* Tied for the eighth-most points on the team with nine on three goals and three assists.

\* Scored the game-winning goals against North Florida and Mercer – tied for second on the team with two game-winning goals.

\* Posted a season-high three points on a goal and an assist in a 4-0 win over Mercer.

\* Assisted on two goals in a road victory at Clemson... was one of four Seminoles to record a multi-assist game on the year.

\* Started and played every minute in the final 10 games of the season including all three games in FSU's run to its first ACC Championship and in all five games as the Seminoles advanced to the College Cup.

\* Recorded a season-high four shots in back-to-back NCAA Tournament wins over Samford and Portland.
\* Scored in the second half of FSU's NCAA Tourna-

ment second round game against Portland in Memphis...goal gave the Seminoles a commanding 3-0 lead.

#### HIGH SCHOOL:

\* Led Melbourne High School to back-to-back 6A state

			1	for spring series	ster.		
OVERA	LL CAREE	R					
	MP/MS	SHOTS	GOALS	ASSISTS	POINTS	GWG	GWA
2011	26/12	22	3	3	9	2	0
2012	24/24	30	5	6	16	2	2
TOTAL	50/36	52	8	9	25	4	2
ACC GA	MES ONLY	Y					
	MP/MS	SHOTS	GOALS	ASSISTS	POINTS	GWG	GWA
2011	10/4	6	0	2	2	0	0
2012	10/10	12	1	0	2	0	0
TOTAL	20/14	18	1	2	4	0	0
NCAA T	'OURNAM	ENT					
	MP/MS	SHOTS	GOALS	ASSISTS	POINTS	GWG	GWA
2011	5/5	9	1	0	2	0	0
2012	5/5	7	0	2	2	0	1
TOTAL	10/10	16	1	2	4	0	1

# HONORS & AWARDS

\* 9/4/12 - ACC Player of the Week.

- \* 9/3/12 TopDrawerSoccer Player of the Week.
- \* 9/3/12 NSCAA Player of the Week.
- \* 9/3/12 Soccer America Player & Team of the Week.
- \* ACC Academic Honor Roll (2012-13).

# GRUBKA'S CAREER-HIGHS

Points
Goals2 (Jackson State, 9/21/12)
Assists2 (at Clemson, 9/22/11)
Shots
last: vs. Portland, 11/18/11
SOG2 (Three Times)
last: Jackson State, 9/21/12

titles as a sophomore and junior...tallied 64 points during her freshman year scoring 28 goals and eight assists in leading the Bulldogs to the state semifinals.

\* Dairy Farmers Girls Soccer 6A Player of the Year and the Florida Girls High School 6A Player of the Year for the 2008-09 season.

\* In her four years at Melbourne, scored 112 goals and 54 assists.

\* Selected to the ESPN RISE All-America team in 2008-2009.

\* Served as President of the National Honor Society, Student Body Vice-President...graduated high school with a 4.1 GPA.

#### PERSONAL:

\* Daughter of Dinah and Mike Grubka.

- \* Has a sister Michelle.
- \* Major is business.

\* Arrived on campus in January 2011 enrolling at FSU for spring semester.

# **SEMINOLE JUNIORS**



#### 2012 HIGHLIGHTS:

\* Made 23 appearances during her sophomore campaign with three starts...first career start came on the road at Miami playing all 90 minutes.

\* Finished the season with two points all coming on her first career goal.

\* Found the back of the net in the 27th minute scoring the only goal – her first career game-winner – in a 1-0 victory over Virginia Tech...finished the match against the Hokies with two shots as both were fired on goal. \* Made an outstanding play to win possession of the ball in the first overtime period against Virginia which led to a penalty kick opportunity for FSU.

Registered a career-high three shots twice in games against Jackson State and in the first round of the NCAA Tournament against Mississippi Valley State.
Finished the season with a career-high 13 shots as

eight went on goal.

\* Closed out the season recording double-digit minutes in the last 15 games...tallied a career-high 104 minutes on the pitch in FSU's second round NCAA Tournament match-up against Texas Tech.

\* Collected back-to-back starts for the first time in her career in the NCAA Tournament starting against Mississippi Valley State and Texas Tech in the first two rounds...played over 260 minutes in the postseason



18 • HIKARU MURAKAMI

Midfielder • 5-2 • Junior Nagoya, Japan • Tomioka HS

• First career goal proved to be the game-winner in a 1-0 victory over Virginia Tech on October 11.

> tournament...saw action against Penn State in the national semifinal in San Diego.

#### 2011 HIGHLIGHTS:

\* Appeared in 20 games during her first year at Florida State.

\* Tallied two points on the year with both coming on assists...assisted on goals in back-to-back ACC games against NC State and Virginia.

\* Assisted on the eventual game-winning goal finding Ines Jaurena in the first half of a 2-0 victory over NC State...marked her first career collegiate point and assist.

\* Found Tiffany McCarty for a goal in the waning minutes of the first half to tie the match going into the locker room at Virginia.

\* Registered her first career shot on the road at Portland...tallied seven shots on the year with one going on goal at Clemson.

\* Played a season-high 46 minutes against North Florida...tallied over 20 minutes a contest eight times in 2011.

\* Saw action in both the ACC Tournament semifinal match against Virginia and the championship game against Wake Forest.

\* Came up big for the Seminoles in the ACC Championship game against Wake Forest...led the team off in the penalty kick shootout converting on FSU's first attempt en route to claiming their first league title.

OVERA	LL CAREE	R					
	MP/MS	SHOTS	GOALS	ASSISTS	POINTS	GWG	GWA
2011	20/0	7	0	2	2	0	1
2012	23/3	13	1	0	2	1	0
TOTAL	43/3	20	1	2	4	1	1
ACC GA	MES ONLY	Ύ					
	MP/MS	SHOTS	GOALS	ASSISTS	POINTS	GWG	GWA
2011	8/0	3	0	2	2	0	1
2012	9/1	4	1	0	2	1	0
TOTAL	17/1	7	1	2	4	1	1
NCAAT		TAT					
NCAA I	'OURNAM	ENI					
	MP/MS	SHOTS	GOALS	ASSISTS	POINTS	GWG	GWA
2011	4/0	1	0	0	0	0	0
2012	5/2	4	0	0	0	0	0
TOTAL	9/2	5	0	0	0	0	0

# **HONORS & AWARDS**

\* 10/18/12 - Soccer America Team of the Week.

# MURAKAMI'S CAREER-HIGHS

Points 2	(Virginia Tech, 10/11/12)
Goals 1	(Virginia Tech, 10/11/12)
Assists	1 (Twice)
last: at Virginia, 10/8/11	
Shots	3 (Twice)
Shots last: Mississippi Valley State, 7	
	11/9/12

\* Appeared in four NCAA Tournament matches including the national semifinal game against Stanford at KSU Stadium in Kennesaw, Ga.

#### CLUB:

\* Member of the JFA Fukushima.

\* Participated in the JFA National Tournament, representing all ages, for three years from 2008-10.

#### PERSONAL:

\* Daughter of Toshio and Aiko Murakami.

\* Majoring in social sciences.

# SEMINOLE SOPHOMORES



# 8 • MICHAELA HAHN

MIDFIELDER/FORWARD • 5-4 • SOPHOMORE TITUSVILLE, FLORIDA • TITUSVILLE HS

2012 HIGHLIGHTS:

\* Appeared in all 24 games in her first season at Florida State...one of just two freshmen (Carson Pickett) to see playing time in every game.

\* Earned her first career start at Maryland and played a season-high 86 minutes in a 1-0 victory for FSU...second career start also came on the road at Miami.

\* Recorded at least 30 minutes on the pitch in 12 games including a stretch of five straight games.

\* First collegiate goal came against the College of Charleston finding the back of the net in the 84th minute of a 4-0 victory...goal was also the first two points of her career.

\* Tallied a career-high five shots in 73 minutes of action against Jackson State...recorded two shots on goal twice in wins over the Lady Tigers and Texas Tech.

\* Registered double-digit playing minutes in all five NCAA Tournament games...finished postseason play with six shots including three against Mississippi Valley State.

\* Both shots in the second round match-up against Texas Tech were on frame.

#### HIGH SCHOOL:

\* Two-time Florida Today All-Space Coast first team honoree (2009-10 & 2010-11)...named to All-Cape Coast conference team as a freshman.

\* Scored her 100th career goal at Titusville during her junior year (2010-11).

\* Graduated with a weighted GPA of 3.72.

#### CLUB/ODP:

\* Member of the Florida state ODP team 2007-09.

\* Participated in regional ODP camp in 2008 & 2009.

\* Played for the Space Coast United club team...member of the U-19 elite Florida State Cup championship team.

#### PERSONAL:

\* Daughter of Jim and Debbie Hahn.

\* Arrived on campus in January 2012 enrolling at FSU for spring semester.

\* Majoring in sport management.



# HONORS & AWARDS

\* FSU Dean's List (Spring 2013). \* ACC Academic Honor Roll (2012-13).

# HAHN'S CAREER-HIGHS

Points 2 (Co	lege of Charleston, 9/2/12)
Goals 1 (Co	lege of Charleston, 9/2/12)
Assists	0
Shots	5 (Jackson State, 9/21/12)
SOG	2 (Twice)
last: Texas Tech, 11/16/12	



<b>OVERA</b>	LL CAREE	R					
	MP/MS	SHOTS	GOALS	ASSISTS	POINTS	GWG	GWA
2012	24/2	22	1	0	2	0	0
TOTAL	24/2	22	1	0	2	0	0
ACC GA	MES ONLY	Y					
	MP/MS	SHOTS	GOALS	ASSISTS	POINTS	GWG	GWA
2012	10/2	5	0	0	0	0	0
TOTAL	10/2	5	0	0	0	0	0
NCAA T	<b>OURNAM</b>	ENT					
	MP/MS	SHOTS	GOALS	ASSISTS	POINTS	GWG	GWA
2012	5/0	6	0	0	0	0	0
TOTAL	5/0	6	0	0	0	0	0

SEMINOLES.COM

# 2013 SEMINOLE SOCCER

# 2011 ACC CHAMPIONS ~ 2009 & 2012 ACC REGULAR SEASON CHAMPIONS

# SEMINOLE SOPHOMORES



7 • KAHLIA HOGG

Defender/Midfielder • 5-7 • Sophomore Canberra, Australia • Merici College HS

### 2012 HIGHLIGHTS:

\* Appeared in 10 games making two starts in her first season at Florida State...first career start came against the College of Charleston with her second against Virginia in the semifinals of the ACC Tournament.

\* Made her first collegiate appearance at home against Florida and played 21 minutes.

\* Finished the season with one point and four shots as three of those shots came against the College of Charleston.

\* First collegiate point came on an assist against Clemson as she found Rylee Hart for a goal in the 86th minute of a 7-0 victory.

\* Played a season-high 66 minutes against Jackson State and recorded a shot on goal.

\* Tallied 45 minutes of action at Miami and 20 minutes against Virginia in the ACC Tournament semifinal contest in Cary, N.C.

\* Saw action against Mississippi Valley State in the first round of the NCAA Tournament.

### AUSTRALIAN NATIONAL TEAM:

\* Member of the U-17 & U-20 national teams.

\* Recipient of the Pierre de Coubertin Award – presented by the Australian Olympic Committee.

#### CLUB:

\* Played three seasons with Canberra United in the Westfield W-League in Australia.

\* Earned the Rising Star award following the 2009-10 season.

\* Participated in the ACT Academy of Sport (2008-11).
\* Member of the Chelsea U-14 Centre of Excellence team in England (2006-08).

#### PERSONAL:

\* Daughter of Steve and Andrea Hogg.

\* Father Steve played soccer for the Socceroos – Australian National Team.

\* Majoring in engineering.



# HONORS & AWARDS

\* FSU President's List (Spring 2013). \* FSU Dean's List (Fall 2012).

\* ACC Academic Honor Roll (2012-13).

# HOGG'S CAREER-HIGHS

Points 1 (Clemson, 10/4/12)
Goals0
Assists 1 (Clemson, 10/4/12)
Shots
SOG1 (Jackson State, 9/21/12)



<b>OVERA</b>	LL CAREE	R					
	MP/MS	SHOTS	GOALS	ASSISTS	POINTS	GWG	GWA
2012	10/2	4	0	1	1	0	0
TOTAL	10/2	4	0	1	1	0	0
ACC GA	MES ONLY	Y					
	MP/MS	SHOTS	GOALS	ASSISTS	POINTS	GWG	GWA
2012	3/0	0	0	1	1	0	0
TOTAL	3/0	0	0	1	1	0	0
NCAA T	OURNAM	ENT					
	MP/MS	SHOTS	GOALS	ASSISTS	POINTS	GWG	GWA
2012	1/0	0	0	0	0	0	0
TOTAL	1/0	0	0	0	0	0	0

# Seminole Sophomores



# 20 • NORA KERVROEDAN

# Midfielder • 5-8 • Sophomore Maurepas, France • Lycee Louis Bascan

#### PERSONAL:

- \* Daughter of Jean-Claude Kervroëdan and Rowena Trimmel.
- \* Both parents played basketball, sister is a professional contemporary dancer.
- \* Majoring in creative writing.

# HONORS & AWARDS

\* FSU Dean's List (Spring 2013). \* ACC Academic Honor Roll (2012-13).

# \_\_\_\_\_

# KERVROEDAN'S CAREER-HIGHS

Points
last: Cal State Fullerton, 9/7/12
Goals1 (Twice)
last: Cal State Fullerton, 9/7/12
Assists1 (Twice)
last: Clemson, 10/4/12
Shots
SOG 3 (Jackson State, 9/12/12)



OVERA	LL CAREE	R					
	MP/MS	SHOTS	GOALS	ASSISTS	POINTS	GWG	GWA
2012	20/4	13	2	2	6	1	0
TOTAL	20/4	13	2	2	6	1	0
ACC GA	MES ONLY	ζ.					
	MP/MS	SHOTS	GOALS	ASSISTS	POINTS	GWG	GWA
2012	10/0	1	0	1	1	0	0
TOTAL	10/0	1	0	1	1	0	0
NCAA T	OURNAM	ENT					
	MP/MS	SHOTS	GOALS	ASSISTS	POINTS	GWG	GWA
2012	2/0	2	0	0	0	0	0
TOTAL	2/0	2	0	0	0	0	0

#### 2012 HIGHLIGHTS:

\* Appeared in 20 games making four starts in her first season at Florida State.

\* Finished with six points on two goals and two assists in over 590 minutes on the pitch.

\* Started in FSU's first two games of the season at Minnesota and at UCF...played 54 minutes in her first collegiate game tallying a goal on two shots against the Golden Gophers.

\* Helped the Seminoles erase a two-goal deficit in the season opener at Minnesota one-timing a shot from just outside the 18-yard box to tie the match at 2-2 in the 62nd minute...goal was the first of her college career. \* Second goal of the season proved to be the game-winner against Cal State Fullerton putting the Seminoles ahead 2-1 in the 24th minute.

\* Found Michaela Hahn for a goal against the College of Charleston for her first career assist...added her second assist of the season in a victory over Clemson.

\* Registered 13 shots in her first season firing five shots on goal.

\* Posted career-highs of six shots, three shots on goal and 82 minutes of action in a start against Jackson State.
\* Tallied over 20 minutes a contest 11 times in 2012.

\* Appeared in two of FSU's NCAA Tournament games playing against Mississippi Valley State and Texas A&M...recorded two shots against the Devilettes.

#### FRENCH NATIONAL TEAM:

\* Member of the U-19 French National Team in 2011 and 2012 playing in five friendlies.

\* Played against Romania and Iceland in qualification action of the European Championships with U-19s.
\* Made four appearances with the U-17 French Na-

tional Team in 2009 and two appearances with the U-16 French National Team also in 2009.

#### CLUB:

\* Played with Gif Section Foot O.C. (2000-01), Rambouillet Yvelines F.C. (2001-04), Montigny le Bretonneux AS (2004-06, 2009-10), Yvelines US (2006-08), Maurepas AS (2006-09), Paris Saint Germain F.C. (2010-12).

\* Winner of the U-15 national cup with Paris of the Ile de France League in 2009.

\* Member of Clairefontaine (2009-12) - the national training center that specializes in training French soccer players.

# 2013 SEMINOLE SOCCER

# 2011 ACC CHAMPIONS ~ 2009 & 2012 ACC REGULAR SEASON CHAMPIONS

# SEMINOLE SOPHOMORES



# 16 · CARSON PICKETT

Defender/Midfielder • 5-8 • Sophomore Fleming Island, Florida • St. Johns Country Day School

#### 2012 HIGHLIGHTS:

\* Appeared in all 24 games in her first season at Florida State...one of just two freshmen (Michaela Hahn) to see playing time in every game.

\* First career start came on the road at Arkansas in a 1-0 victory...started at left outside back and played the entire 90 minutes.

\* Tallied double-digit minutes in all 24 games including 20 matches with at least 30 minutes on the pitch...finished the season playing over 1,000 minutes.

\* Led all Seminole freshmen and ranked seventh on the team with nine points on two goals and five assists... registered 28 shots with 10 shots on goal.

\* Recorded a career-high four shots three times – at Minnesota in the season opener, Jackson State and Virginia Tech.

\* First career point came against No. 2 Duke assisting on the game-winning goal scored by Jamia Fields in the 24th minute of a 1-0 victory.

\* Scored her first collegiate goal against Jackson State and added her second goal of the season in a win over Clemson.

\* Posted a career-high three points in a home victory over Clemson tallying a goal and an assist for her first career multi-point performance.



\* Five of her nine points came against ACC opponents as she finished with a goal and three assists – the third coming off a corner kick at Boston College.

\* Appeared in all five NCAA Tournament games and recorded two assists in 184 minutes...first postseason assist came against Mississippi Valley State and her second in the third round against Texas A&M...played 32 minutes against Penn State in the semifinals of the 2012 College Cup.

#### HIGH SCHOOL:

\* Seven year varsity letterwinner in soccer at St. Johns Country Day School (2006-12).

\* School's all-time assists leader with 152, ranks second in goals (150) and points (452).

\* Member of St. Johns 2A state championship team in 2007 and 2009 and 1A state championship team in 2012...2A state semifinalists in 2006, 2008 and 2010...2A regional finalists in 2011.

\* Named 2012 Gatorade State Player of the Year... added 2012 Dairy Farmers 1A State Player of the Year and Dairy Farmers "Miss Florida" Soccer Player of the Year...named 2A Player of the Year in 2009.

\* Earned All-State recognition in 2012 and was honored as a high school All-American by the NSCAA in 2009. \* Also competed in track and field at St. Johns Country Day School.

#### U.S. NATIONAL TEAM:

\* 2010 U-17 National Team pool member

#### **OVERALL CAREER** MP/MS SHOTS GOALS ASSISTS POINTS GWG GWA 2012 24/128 5 9 0 TOTAL 9 0 24/128 5 1 ACC GAMES ONLY MP/MS SHOTS GOALS ASSISTS POINTS GWG GWA 2012 10/011 5 0 1 TOTAL 11 3 5 0 10/01 1 NCAA TOURNAMENT MP/MS SHOTS GOALS ASSISTS POINTS GWG GWA 2012 5/00 0 6 TOTAL 5/0 6 0 0 0

# HONORS & AWARDS

\* 2012 - ACC All-Freshmen Team.

# PICKETT'S CAREER-HIGHS

Points	
Goals1 (Twice)	
last: Clemson, 10/4/12	
Assists1 (Five Times)	
last: Texas A&M, 11/18/12	
Shots4 (Three Times)	
last: Virginia Tech, 10/11/12	
SOG 2 (Twice)	
last: Jackson State, 9/21/12	

#### **ODP/CLUB**:

\* Region III ODP member (2009, 2010 & 2011)

- \* Participated in the Region III Denmark/Sweden trip
- in 2009 and Region III Costa Rica trip in 2011.
- \* Played at the ODP Thanksgiving Interregional in 2009 & 2010.

\* Participated in ODP Interregional camp in 2011 and 2010 Portugal/Spain ODP trip.

\* Member of the Creeks Clash Club team.

#### PERSONAL:

\* Daughter of Mike and Treasure Pickett

\* Dad played soccer in college at Northeast Louisiana and USC-Spartanburg; mom played basketball at Centenary and Northeast Louisiana.

\* Majoring in sport management.

# SEMINOLE SOPHOMORES



# 11 • ISABELLA SCHMID

### MIDFIELDER • 5-6 • SOPHOMORE

WANGEN, GERMANY • ST. URSULA SCHULEN FREIBURG

#### CLUB:

\* Played with SV Karsee (1997-2005), TSV Tettnang (2005-2009) and SC Freiburg (2009-12).

\* Named best scorer in the Verbandsliga (TSV Tettnang) in 2009.

#### PERSONAL:

\* Daughter of Sylvia and Erwin Schmid.

\* Majoring in psychology.

# HONORS & AWARDS

- \* 2012 ACC All-Freshmen Team.
- \* 2012 Soccer America All-Freshmen First Team.
- \* FSU Dean's List (Spring 2013).
- \* ACC Academic Honor Roll (2012-13).

# SCHMID'S CAREER-HIGHS

Points
Goals 1 (Texas A&M, 11/18/12)
Assists1 (Clemson, 10/4/12)
Shots3 (Twice)
last: at Arkansas, 9/9/12
SOG 1 (Seven Times)
last: Notre Dame, 11/23/12



OVERA	LL CAREEI	R					
	MP/MS	SHOTS	GOALS	ASSISTS	POINTS	GWG	GWA
2012	19/19	25	1	1	3	1	1
TOTAL	19/19	25	1	1	3	1	1
ACC GA	MES ONLY	ł					
	MP/MS	SHOTS	GOALS	ASSISTS	POINTS	GWG	GWA
2012	9/9	11	0	1	1	0	1
TOTAL	9/9	11	0	1	1	0	1
NCAA T	OURNAM	ENT					
	MP/MS	SHOTS	GOALS	ASSISTS	POINTS	GWG	GWA
2012	3/3	3	1	0	2	1	0
TOTAL	3/3	3	1	0	2	1	0

#### 2012 HIGHLIGHTS:

\* Led all Seminole freshmen with 19 starts while tallying over 1,500 minutes on the pitch.

\* First career start came in the season opener at Minnesota as she played all 90 minutes...registered 11 starts in which she played every minute.

\* Assisted on the eventual game-winner scored by Ines Jaurena in a 7-0 victory over Clemson...assist was her first collegiate point.

\* First career goal came in the third round of the NCAA Tournament against Texas A&M scoring the first goal of the game in the 17th minute of a 4-0 shutout...score also stood as her first career game-winning goal.

\* Finished the season with 25 shots including seven SOG...recorded a career-high three shots twice in wins over Florida and at Arkansas.

\* Tallied at least one shot in her first eight games.

\* Played and started in three of FSU's five NCAA Tournament games...tallied a goal and three shots over the three games...played every minute of every game against Notre Dame and in the College Cup semifinals against Penn State.

#### GERMAN NATIONAL TEAM:

 $\ast$  Member of the U-15, U-16, U-17, U-19 and U-20 teams.

\* Participated on the U-17 European Championship team that finished third.

\* Played in all four games of the 2010 FIFA U-17 World Cup in Trinidad and Tobago that advanced to the quarterfinals...scored the game-winning goal against Korea Republic in pool play competition.

\* Appeared in five games with four starts for the German U-19 squad that won the European Championship in 2011...scored three goals, all against Norway, with the first coming in the opening game...added two more in the finals including the game-winner in the 50th minute of action.

\* Called into training camp with the U-20 team in May, June and July of 2012 in preparation for the FIFA World Cup in Japan.

# SEMINOLE REDSHIRT FRESHMEN



# 22 • KIRSTEN CROWLEY

CLUB/ODP:

with Bay United.

PERSONAL:

member of the Anchor Club.

\* Member of the Florida ODP state team 94

\* Daughter of Steve and Kathy Crowley.

at Rochester Institute of Technology.

\* Majoring in business marketing.

Defender/Midfielder • 5-5 • R-Freshman PANAMA CITY, FLORIDA • J.R. ARNOLD HS

### 2012 HIGHLIGHTS:

\* Redshirted the 2012 season.

### HIGH SCHOOL:

\* Led J.R. Arnold to the state playoffs in her final three years including a berth in the Regional

Semifinals as a sophomore (2009-10) and a junior (2010-11).

- \* Tallied 116 career goals...named team MVP as a sophomore and junior, earned Best
- Offensive Player accolades as a freshman.
- \* Named All-State as a senior and All-County all four years.
- \* Served as team captain as a senior.

\* Also competed in track and field for two years running a leg on the 4x400 relay team that set a school record.

\* Four-year member of the National Honor Society earning the Academic Achieve-



# KACY SCARPA Defender • 5-5 • R-Freshman

# LAKELAND, FLORIDA • GEORGE JENKINS HS

2012 HIGHLIGHTS: \* Redshirted the 2012 season.

### HIGH SCHOOL:

\* Helped lead George Jenkins to the 5A state finals as a freshman, 5A state semifinals as a sophomore, 5A regional finals as a junior and 4A

state finals as a senior.

- \* Garnered first team All-County and first team All-State accolades in each of her four years at George Jenkins as a defender (2009-12).
- \* Named Polk County Player of the Year in 2010 & 2012.
- \* Earned team MVP honors as a junior and senior in 2011 & 2012.
- \* Two-year team captain (2011 & 2012).

\* Also competed in volleyball and track and field...two-time first team All-County honoree in volleyball (2010 & 2011) and three-time first team All-County honoree in track and field (2009, 2010 & 2011).



# 10 • BERGLIND THORVALDSDOTTIR

# Forward/Midfielder • 5-9 • R-Freshman Vestmannaeyjar, Iceland • Menntaskolinn i Kopavogi

### 2012 HIGHLIGHTS:

\* Redshirted the 2012 season.

### **ICELAND NATIONAL TEAM:**

\* Earned seven caps as a member of the Full National Team.

\* Played with the Full National team at the 2010 and 2011 Algarve Cup.

\* Member of the U-17 and U-19 teams.

- \* Holds the record for the most goals scored at the U-19 level tallied 17 goals in 25 games.
- CLUB:
- \* Played for IBV and formerly Breidablik.
- \* Earned the Most Promising Player in Breidablik in 2010.
- \* Awarded the Golden Boot in Breidablik in 2010 and in IBV in 2011.
- \* Scored 14 goals in the Pepsi League in 2011 the third most goals tallied in the Icelandic league that year.

#### PERSONAL:

- \* Daughter of Thorvaldur Heidarsson and Solveig Anna Gunnarsdottir.
- \* Majoring in psychology.

### \* Appeared in 13 games with the U-17 team and scored 11 goals.

# PAGE 28

# **HONORS & AWARDS**

**HONORS & AWARDS** 

\* ACC Academic Honor Roll (2012-13)

ment Award for accumulating a GPA of 3.5 or higher for three years...two-year

\* Played club soccer with Bay United Soccer Club and Creeks Clash Soccer Club.

\* Served several years as captain, named MVP and earned the Sportsmanship Award

\* Father Steve holds the school record in track as a member of the 4x100 relay team

\* FSU President's List (Spring 2013). \* FSU Dean's List (Fall 2012). \* ACC Academic Honor Roll (2012-13).

\* Placed eighth at the 4A state championships in the triple jump in 2011...named volleyball Defensive Player of the Year in 2010 & 2011.

\* Graduated with honors and ranked 14th in her class, while achieving above a 4.0 GPA all four years.

### CLUB/ODP:

- \* Played with the Lakeland Futbol Club.
- \* Member of the ODP state team in 2008 & 2010.

### PERSONAL:

- \* Daughter of Glenn and Karyn Scarpa.
- \* Father Glenn played baseball at Florida Southern College, mom Karyn is a world champion barefoot water skier.
- \* Majoring in exercise science.



# SEMINOLE NEUCOMERS



# 6 • MEGAN CAMPBELL

# Defender • 5-8 • Junior

# Louth, Ireland • Institute of Technology Carlow

### IRISH NATIONAL TEAM:

\* Earned 17 caps playing with the Irish Full National Team (Republic of Ireland) and has scored one goal.

\* Recorded over 35 underage caps with the U-17 and U-19 Irish National Teams scoring a combined five goals.

\* Earned a U-17 European silver medal with Ireland in 2010...scored the only goal of the game in the semifinal against Germany from 45 yards to advance Ireland to the World Cup.

\* Competed at the 2010 FIFA U-17 Women's World Cup leading the Republic of Ireland to the quarterfinals...scored a goal, the game-winner, against Ghana in group play to advance the Irish into the knockout stage.

#### CLUB

- \* Played with Raheny United for four seasons.
- \* Captured the 2013 Women's National League title and FAI Cup with Raheny United in 2013.
- \* Participated in two championship league tournaments with Saint Francis FC.

#### PERSONAL

\* Daughter of Eamon and Suzanne Campbell...has three sisters Jaymee, Dawn and Jade.

\* Has a cousin who plays professionally with the West Ham United Football Club... granddad Eamonn Campbell is a famous musician from 'The Dubliners'.

\* Majoring in social sciences.



# **3 • NICKOLETTE DRIESSE**

# Midfielder • 5-5 • Freshman Wayne, New Jersey • Wayne Hills HS

#### HIGH SCHOOL:

- \* Garnered all-League, all-County and all-State accolades in each of her four years at Wayne Hills High School.
- \* Named All-County Player of the Year as a sophomore.

\* Earned All-State Player of the Year honors as a junior, while claiming a spot on the first team ESPN High School All-America team (2012).

\* Finished her high school career with 222 points on 88 goals and 46 assists.

\* Member of the 2011 ECNL/id2 International Tour Team that traveled to England...claimed MVP honors during the tour...also toured England as a member of the 2012 ECNL/id2 Tour Team presented by Nike's The Chance.

- \* Also played basketball at Wayne Hills earing first team all-County and first team all-
- League honors as a sophomore and junior.
- \* Tallied 782 total points on the hardwood.

#### U.S. NATIONAL TEAM:

\* Called into camp with the U-18 U.S. National Team in 2012 at Chula Vista, Calif.

#### ODP/CLUB:

\* Participated in the Player Development Academy (PDA) 2004-13.

\* Played on the Region I & II ODP teams (2007-08)...participated in winter camps in 2007.

\* Played with the North Jersey Valkyries of the W-League for two seasons.

### PERSONAL:

\* Daughter of Michael and Giselle Driesse...has two older brothers – one plays football at the University of New Haven and the other is playing basketball at Passaic County Community College (PCCC).

\* Currently enrolled as an exploratory major.

SEMINOLES.COM

# SEMINOLE NEUCOMERS



# **50 • YULIE LOPEZ**

# Midfielder • 5-7 • Freshman

# West Palm Beach, Florida • Palm Beach Central HS

### HIGH SCHOOL:

\* Two-time Florida High School Sports Player of the Year (2011-12 & 2012-13).

\* Garnered High School All-America honors for the 2012-13 season.

\* Named Class 5A Player of the Year by the

Florida Dairy Farmers and Florida high school sports writers as a senior (2012-13)... finished second in the voting for Miss Florida Soccer Player of the Year (2012-13)... scored 100 goals in her last two years of high school.

\* Broke the Palm Beach Central HS record for goals in a season (38) scoring 48 goals during her senior campaign...finished the year with 117 points (48G, 21A).

\* Garnered the Palm Beach Post's Large Schools Player of the Year (2012-13) and Small Schools Player of the Year (2011-12) awards.

\* Helped lead Palm Beach Central to its first 5A state semifinal appearance in 2013.

\* Led American Heritage to two 2A state championships...scored the game-winning goal in a 4-1 victory over Trinity Prep in 2011...found the back of the net twice in a 5-0 victory over The Bolles School in Jacksonville in 2012.

\* Claimed 2A Player of the Year honors at American Heritage after tallying 137 points on 52 goals and 33 assists.

#### U.S. NATIONAL TEAM:

- \* U-14, U-18 and U-20 National Team pool member.
- \* Attended camp with the U-14 & U-18 squads.

#### ODP/CLUB:

- \* Member of Coral Spring United (U-14-U-18).
- \* Participated in the Florida ODP team for three years.
- \* Member of the ODP Region III team (U-14-U-16).

#### PERSONAL:

\* Daughter of Juan Carlos and Yuleima Lopez...has two brothers Albert and Juan.

\* Earned a tryout to play for the Full Colombian National Team at the 2012 Olympics in London.

\* Currently enrolled as an exploratory major.



# GATE CITY, VIRGINIA • GATE CITY HS

### HIGH SCHOOL:

\* Three year letterwinner at Gate City High School and a three-time First Team All-State honoree (2010, 2011, 2012).

Forward • 5-10.5 • Freshman

\* Led the nation in goals with 88 in 2012, fourth in the nation in goals in 2011 with 62 and second

in the nation in goals in 2010 with 65.

\* Holds Virginia high school records in five categories: career goals (215), goals in a season (88), career points (462), points in a season (192) and career hat tricks (43).
\* Named to the NSCAA High School All-America team as a junior in 2012 and earned

ESPN RISE First Team All-America honors as a sophomore in 2011.

\* A two-time Virginia Gatorade Player of the Year (2011 & 2012)...named Virginia High School Player of the Year in 2012.

\* Rated by TopDrawer.com as the nation's third best recruit for the 2013 season and the No. 1 forward.

\* Graduated in the top 10 of her class with a 3.9 GPA at Gate City High...earned the American Character Award...member of the National Honor Society.

### U.S. NATIONAL TEAM:

\* Member of the U-18 U.S. Women's National Team (2011-2012).

### CLUB/ODP:

37 • ANNA McCLUNG

\* Played on the ODP Region III Team from 2008 to 2012...member of the Eclipse Soccer Club and Virginia Soccer Association.

\* Participated with Brentwood (2007-09) and GSA (2010-12).

### PERSONAL:

\* Daughter of Marcus and Lenoir McClung...has a younger brother Mac.

\* Comes from an athletic family (father, uncle and grandfather played collegiate football, uncle played in the MLB and aunts played collegiate hockey).

\* Volunteered as a local participant for the Special Olympics.

\* Has aspirations of playing for the U.S. Women's National Team and in the professional leagues.

- \* Arrived on campus in January 2013 enrolling at FSU for the spring semester.
- \* Currently enrolled as an exploratory major.



# SEMINOLE NEWCOMERS



38 • CASSIE MILLER

GOALKEEPER • 5-11 • FRESHMAN

CAVE CREEK, ARIZONA • CACTUS SHADOWS HS

### HIGH SCHOOL:

\* Two-time NSCAA Youth All-American (2011 & 2012).

\* Earned Arizona Division II First Team honors in 2011-12.

\* 2011-12 AIA Division II Section 1: All-Section

First Team & Section Player of the Year.

\* Member of the All-Arizona Girls Soccer Team (2012-13).

\* Named to the 2010 ECNL PDA All-Event Team...member of the 2011 ECNL International Tour Team...honored on the 2012 ECNL New Jersey All-Event Team and 2012 ECNL Phoenix All-Event Team.

\* Named to the ECNL/id2 National camps in 2011, 2012, 2013.

#### U.S. NATIONAL TEAM:

\* 2010 U-15 National Team, 2010, 2011, 2012 U-17 National Team & 2013 U-20 National Team pool member.

\* Member of the U-15 (2010), U-17 (201, 2011 & 2012) and U-20 (2013) camps.

\* Participated in the 2010 Nordic Cup and 2012 La Manga, Spain U-19 Tournament both with the U-17 U.S. Women's National Team.

\* Member of the U-17 WNT that captured the gold medal at the 2012 CONCACAF Qualifier...also participated at the 2012 U-17 World Cup.

#### ODP/CLUB:

- \* 2007 NSA EuroTour Dana Cup (Norway) & Gothia Cup Finalist (Sweden).
- \* 2008 Arizona ODP Donasti Cup Finalist (Spain).
- \* Member of the 2008, 2009, 2010 & 2012 Region IV ODP.

\* Five-time state champs with the Sereno Soccer Club (2006-10)...served as captain from 2006-12.

\* Played three seasons with Gilbert Soccer Club, one season with Tempe Pros Soccer Club and a half a season with SC del Sol.

\* Coached younger keepers at Arizona Soccer Academy-Renegades.

#### PERSONAL:

- \* Daughter of Kim Von Dran...has one brother Andrew.
- \* Mother played collegiate basketball and was a member of the equestrian team at Oklahoma State ...was the national No. 1 BMX racer in 11-12 girls division as a 10-year old.
- \* Brother attended Embry-Riddle Aeronautical University as a freshman and is now majoring in the professional flight program at Arizona State.
- \* 2009 & 2010 NFL Punt, Pass & Kick Champion (14/15 girls division).
- \* Has aspirations of playing professional soccer and competing in the Olympics.
- \* Has NSCAA level 1 goalkeeper diploma.
- \* Arrived on campus in January 2013 enrolling at FSU for the spring semester.
- \* Majoring in sport psychology.



# 12 • ANI SARKISIAN

### MIDFIELDER • 5-8.5 • FRESHMAN Cresskill, New Jersey • Cresskill HS

#### HIGH SCHOOL:

\* Two star athlete at Cresskill High School as she played soccer and ran track

\* Four-year starter in soccer recording 109 career goals.

\* Named to the NJGSCA North 1 All-State

Team all four years (2009-12)...a three-time first team All-County and All-League honoree (2009, 2010 & 2012)...garnered Star-Ledger All-Bergen County first team accolades in 2010.

\* Led her team to the state finals as a freshman in 2009 after tallying 24 goals and seven assists...returned to the state semi-finals as a junior in 2011.

\* Earned the All-State Top Twenty recognition in 2010.

\* Finished her sophomore season with a high school record 64 points on 29 goals and six assists.

\* Impressive track athlete making First Team All-League (2010 & 2012), First Team All-County (2010) and First Team All-State (201) in the 400 meter hurdles...was also a First Team All-League in the 4x400m relay.

\* Won the county championship in the 400m as a sophomore in 2011.

#### U.S. NATIONAL TEAM:

\* Participated at U.S. Soccer Training Centers in Orangeburg, N.Y. in 2011.

#### ODP/CLUB:

\* Member of the NJ State team (2008-09 & 2010-11).

\* Earned All-Tournament team honors at the Disney Showcase (2009-10) after recording three goals and two assists.

#### PERSONAL:

\* Daughter of Vazgen and Camette Sarkisian...has an older brother Sevak and older sister Arenae.

- \* Arrived on campus in January 2013 enrolling at FSU for the spring semester.
- \* Currently enrolled as an exploratory major.

# SEMINOLE NEWCOMERS



# 14 · MARLO SUEATMAN

# Midfielder • 5-8 • Freshman Herndon, Virginia • Flint Hill HS

### HIGH SCHOOL:

\* Led Flint Hill High School in scoring and assists in each of her four years.

\* Garnered All-MET first team honors as a senior...and All-MET honorable mention accolades as a freshman, sophomore and junior.

\* Earned All-ISL first team honors all four years at Flint Hill.

\* Named school MVP all four years, while serving as team captain as a sophomore, junior and senior.

\* Recipient of the NSCAA Senior Excellence Award.

### U.S. NATIONAL TEAM:

\* Called into camp with the U-18 U.S. National Team in 2012.

### JAMAICAN NATIONAL TEAM:

\* Member of the Jamaican U-20 National Team in 2012.

- \* Served as captain and starter at the center midfield position in every match in 2012.
- \* Played in the CONCACAF U-20 World Cup qualifier.
- \* Scored twice for the Jamaican squad in the Caribbean Cup.

### ODP/CLUB:

\* Member of the McLean ECNL '94 club team.

\* Named to the All-Tournament team at Disney and PDA.

#### PERSONAL:

\* Daughter of Edward and Beverley Sweatman...has an older sister Brittany and two older brothers Ryan and Kyle.

\* Currently enrolled as an exploratory major.

**2013 SEMINOLE SOCCER** 

# 6 COLLEGE CUPS (2003, 2005, 2006, 2007, 2011, 2012) ~ 2007 NATIONAL FINALISTS

# **2013 PHOTO ROSTER**





Nickolette Driesse  $\mathrm{FR} \bullet 5\text{-}5 \bullet \mathrm{MF}$ Wayne, N.J.



Jamia Fields JR • 5-5 • MF/F Alta Loma, Calif.



Kacy Scarpa R-FR • 5-5 • D Lakeland, Fla.



Megan Campbell JR • 5-8 • D Louth, Ireland



Dagny Brynjarsdottir JR • 5-11 • MF Hella, Iceland



Michaela Hahn SO • 5-4 • MF/F Titusville, Fla.



Kassey Kallman SR • 5-8 • D Woodbury, Minn.



Berglind Thorvaldsdottir R-FR • 5-9 • F/MF Vestmannaeyjar, Iceland



Isabella Schmid SO • 5-6 • MF Wangen, Germany



Ani Sarkisian FR • 5-8.5 • MF Cresskill, N.J.



Kristin Grubka JR • 5-10 • D/MF Melbourne, Fla.



Marlo Sweatman FR • 5-8 • MF Herndon, Va.



**Carson Pickett** SO • 5-8 • D/MF Fleming Island, Fla.



Kahlia Hogg SO • 5-7 • D/MF Canberra, Australia



Hikaru Murakami JR • 5-2 • MF Nagoya, Japan



Kelsey Wys R-SR • 5-9 • GK Coral Springs, Fla.



Nora Kervroedan SO • 5-8 • MF Maurepas, France



Marta **Bakowska-Mathews** JR • 5-9 • MF Herne Bay, Kent, England



**Kirsten Crowley** R-FR • 5-5 • D/MF Panama City Beach, Fla.



Anna McClung FR • 5-10.5 • F Gate City, Va.

Wes Hart

Assistant Coach

First Season



**Cassie Miller** FR • 5-11 • GK Cave Creek, Ariz.



Yulie Lopez FR • 5-7 • MF West Palm Beach, Fla.





Armand Dikranian Volunteer Assistant Coach First Season



Nathan Minion Director of Soccer Ops. Second Season



Mark Krikorian Head Coach Ninth Season



Mike Bristol Assistant Coach Fifth Season



















# SEMINOLE COACHING STAFF



# MARK KRIKORIAN

Head Coach • Ninth Season at FSU FSU Record: 146-39-14 (.769) 19th College Season: 314-88-20 (.768) St. Anselm College • 1983

Florida State head coach Mark Krikorian took over the Seminole women's soccer program in 2005 and has proven to the nation that FSU soccer will be a national title contender on an annual basis. Through his first eight seasons in Tallahassee, Krikorian has led FSU to five College Cup appearances, including a string of three straight trips from 2005 to 2007 followed by back-to-back appearances in 2011 and 2012, the school's first appearance in a national championship game in 2007, a pair of ACC regular season titles in 2009 and 2012 and the school's first league championship in 2011.

To further prove the model of consistency that Krikorian continues to provide, Florida State is the only school in the country that has finished a season ranked in the top 10 of the final NSCAA poll over the last eight years. In fact, the Seminoles have been ranked in the top 25 of the NSCAA poll for 105 straight weeks - a streak spanning back to September 6, 2005. That streak hit an all-time high in 2012 when Florida State took over the top spot in the NSCAA top 25 poll on August 28. The Seminoles would maintain that No. 1 ranking for a school record eight consecutive weeks posting a record of 7-1-0 against ranked opponents during that run including three wins over teams ranked in the top 10. FSU's climb to the top spot marked a first for the Seminoles in the NSCAA poll and a first since 2006 when Soccer America had the Noles at No. 1 for four consecutive weeks.

Krikorian has registered at least 16 wins in each of his first eight seasons while finishing no lower than second place a total of seven times in the Atlantic Coast Conference, the nation's premier soccer conference. In 2009, Krikorian led the Seminoles to a share of the ACC regular season title and the No. 1 seed in the ACC Tournament for the first time in school history. Two years later he guided the Seminoles to their first ACC Championship as Florida State defeated Wake Forest 3-1 in penalty kicks. And just last year, the Seminoles reigned supreme in the ACC once again winning the outright regular season title with an 8-2-0 record.

Not only has Krikorian accomplished things that had never been done at Florida State, but he has also achieved what has yet to be accomplished by head coaches on the national level. Since the NCAA Tournament expanded to 64 teams in 2001, Krikorian is the first coach to take over a program and lead that team to three consecutive College Cups. He is also the first coach to advance through 13 rounds of the NCAA Tournament in his first three seasons at a school and is the first FSU coach to ever lead the program to a spot in the national finals. In eight years, Krikorian has led the Seminoles to a 29-8-1

mark in NCAA Tournament play while claiming an overall winning percentage of .768.

The 2012 season marked the 12th straight year Krikorian led a team to the NCAA Women's Soccer Tournament and the ninth time he guided a Division I squad to the quarterfinals. He took Hartford to the NCAA Tournament from 1997-2000 including trips to the quarterfinals and two appearances in the round of 16. He has guided FSU to a berth in the quarterfinals in each of his first eight seasons, good for the longest active streak in the nation. Krikorian has a lifetime winning percentage of .734 (34-12-1) in the NCAA Division I Women's Soccer Tournament, while he has captured two Division II National Championships with Franklin Pierce. FSU's run to the 2007 national title game against Southern California represented Krikorian's third all-time appearance in an NCAA soccer championship game.

Since Krikorian's arrival in 2005, Florida State has produced 20 All-ACC first team selections, 19 NSCAA All-Americans, 11 Soccer America Freshman All-Americans, 10 players that have either earned NSCAA Scholar All-America honors or Capital One/CoSIDA Academic All-America accolades, nine MAC Hermann Trophy Semifinalists and three Honda Award finalists.

During Florida State's run to the national championship game in 2007, three athletes were honored at the national level for their outstanding season. Mami Yamaguchi became the most decorated soccer player to come out of Tallahassee claiming the MAC Hermann Trophy, presented to the top female player in NCAA Division I soccer. After rewriting the Seminole single-season record books and finishing the season as the national leader in points (66), Yamaguchi added NSCAA Player of the Year and ACC Offensive Player of the Year to her list of accolades while becoming FSU's first consensus first team All-American. Amanda DaCosta and Sanna Talonen were named National Freshman of the Year by Soccer Buzz and Soccer America, respectively, the first recipients of such an award in the history of the program.

Four student-athletes received All-America accolades from the NSCAA in 2008 for the first time in school history. Tiffany McCarty became the first Seminole to earn ACC Freshman of the Year honors, while a school record seven student-athletes earned All-ACC recognition including three first team All-ACC honorees which tied a school mark.

In 2011, the Seminoles completed a series of firsts en route to the first ACC Championship in school

# **HONORS & AWARDS**

* 2005, 2009, 2012ACC Coach of the Year
* 2012 NSCAA Southeast Region Coach of the Year
* 2005Soccer America National Coach of the Year
* 2005 Soccer Buzz National Coach of the Year
* 2005NSCAA South Region Coach of the Year
* 2002 WUSA Coach of the Year
* 1997 NSCAA Northeast Coach of the Year
* 1995NSCAA D-II National Coach of the Year
* 1995Northeast Region Coach of the Year
* 1995NECC Coach of the Year
* 1994NECC Coach of the Year
* 1993NSCAA D-II New England Coach of the Year
* 1992NSCAA D-II National Coach of the Year
* 1992Northeast Region Coach of the Year
* 1990NSCAA D-II New England Coach of the Year

history. As the sixth-seed in the tournament, Florida State became the lowest seeded team to win the league title as FSU defeated Wake Forest 3-1 in penalty kicks. FSU added to its series of firsts in the quarterfinals by going on the road and handing North Carolina its first-ever loss in the ACC Tournament and then defeating Virginia (semifinals) for the first time in school history.

The Seminoles have flourished both offensively and defensively under Krikorian's guidance. In 2005, Florida State finished with a +43 goal differential, 11 points better than the previous school record, en route to establishing single-season records for goals (65) and points (188). Those records were shattered two years later as the 2007 squad became the highest scoring team in school history. The Seminoles tallied 233 points on 81 goals and 71 assists, good for a +55 goal differential. FSU went on to set school records for points per game (8.63), goals per game (3.00), assists per game (2.63) and shots on goal (202). The offensive production also made ACC history marking the first time that a school other than North Carolina led the league in every major offensive category. The offense was at it again in 2008 as the Seminoles finished the year with 194 points on 64 goals and 66 assists good for eighth in the nation in scoring offense averaging 2.78 goals per contest. The Garnet and Gold finished the season establishing school records for assists per game (2.87), shots attempted (471), shots per game (20.48) and shots on goal (228). In 2009, scoring was once again at a premium as the Seminoles reached the 200-point plateau for just the second time in school history finishing the season with 204 points on 67 goals and 70 assists. Florida State led the ACC in points, goals, goals per game (2.68) and assists per game (2.80) that year, while ranking eighth nationally in scoring offense. To show just how potent the Seminole offense has been under Krikorian, the four highest scoring seasons at Florida State have all come under his watch.

Defensively, Krikorian's teams have been just as good registering sub-1.00 goals against average in each of his first six seasons for the first time in school history. In eight years at the helm, the Seminole defense has posted a 0.81 GAA yielding just over 20 goals a season. Goals have certainly been hard to come

# SEMINOLE COACHING STAFF

by for opponents since Krikorian's arrival as the Seminoles have posted a shutout in over half of their total games he has coached - 103 shutouts in 199 games (51.8%). In 2008, FSU set the school record for the fewest goals allowed (15) and the lowest goals against average in a season, while tying the record for shutouts with 14, a mark previously set in 2006. Those records were shattered in 2012 as Florida State established new defensive records with 17 shutouts, a GAA of 0.62 and the fewest goals allowed in ACC play with four, while tying the school mark for wins (20) and the fewest goals allowed in a single season (15). FSU strung together a school record nine straight shutouts while blanking its first seven ACC opponents. The Seminoles went on to finish the year as the league leader in GAA, shutouts and the fewest goals allowed. Nationally, the Florida State defense closed out the 2012 campaign ranked in the top 40 in shutout percentage (2nd - 0.708), GAA (12th - 0.619) and save percentage (36th - 0.839). With 17 shutouts in 2012, FSU extended the school's streak of reaching double-digit shutouts to eight consecutive years. In the postseason, Florida State has posted 18 shutouts since 2005 including a school record three shutouts over four different seasons (2007-08, 2011-12).

His first year on the job was nothing short of magnificent leading the Seminoles to their first 20-win season and second College Cup in 2005. In his second year at the helm, the Seminoles continued their dominance reaching the College Cup for the third time in the program's 12th year. The 2008 season was no different as he directed the Seminoles to an 8-1-1 record in the ACC, their highest winning percentage (.850) in league play in school history, and to just three losses all year, the fewest recorded since the program's inception in 1995. In 2012, the Seminoles tied the school record for victories (20) while winning their first outright regular season ACC title with an 8-2-0 record.

In all eight seasons at FSU, Krikorian has earned at least three NCAA Tournament wins and reached the tournament quarterfinals, a feat that had only occurred once in program history. It should not be surprising when examining Krikorian's past. He won two National Championships following undefeated seasons at Franklin Pierce. He then built Hartford into a national power before coming to FSU. Krikorian has never posted a winning percentage below .700 at any of his collegiate head coaching positions. With that kind of success it is easy to see why he is one of the most successful coaches of all-time.

After what Krikorian has done at Florida State, it would be hard not to argue that he is one of the best coaches in Division I. In 2012, he led FSU to its best start in school history as the Seminoles won its first 14 matches outscoring the opposition 31-3. The 14-game win streak was five better than the previous win streak set in 2005 and one better than the 13-game unbeaten streak orchestrated by the 2008 squad. The seven longest win streaks in school history have all come under Krikorian's guidance.

Eight seasons ago, Krikorian became just the second coach in ACC history to lead his team to seven consecutive wins in conference play. He tied the mark in 2008 with a string of seven straight wins against league opponents. Both marks fell after the Seminoles won 10 straight ACC games over two seasons from 2011 to 2012 including eight consecutive league wins to open 2012. The Seminole boss also led FSU to a school record 24-game home unbeaten streak (22-0-2), a feat covering three seasons, and will enter the 2013 season having won 18 consecutive matches at home, tying the school record originally over two seasons (2008-09).

Krikorian's impact at FSU was immediate. In his first 30 games, Krikorian posted a .850 winning percentage, 300 percentage points higher than any previous coach in FSU history. With a 2-1 victory over Stetson in 2006, he became the fastest FSU coach to earn 30 wins, reaching it in just 38 matches. He also established a new record when his 2006 squad had just one loss after 15 matches (a feat matched in 2012). No previous FSU team had ever played more than 10 games without suffering multiple losses. In 2010, Krikorian reached yet another milestone at Florida State claiming victory number 100 with a dramatic 1-0 overtime victory over Wake Forest in Tallahassee. And in 2012, Krikorian recorded career college win No. 300 with a 1-0 victory at Arkansas to become the 25th coach across all divisions to reach the historic milestone.



KRIKORIAN YEAR-BY-YEAR				
1990	Franklin Pierce	10-6-2		
1991	Franklin Pierce	8-9-1		
1992	Franklin Pierce	20-1-0		
1993	Franklin Pierce	16-3-0		
1994	Franklin Pierce*	19-0-0		
1995	Franklin Pierce*	20-0-0		
		93-19-3 (.809)		
1996	Hartford	4-14-0		
1997	Hartford	19-2-1		
1998	Hartford	17-5-0		
1999	Hartford	18-5-2		
2000	Hartford	17-4-0		
		75-30-3 (.708)		
2001	Philadelphia Charge	11-5-6		
2002	Philadelphia Charge	11-3-8		
2003	Philadelphia Charge	5-11-5		
		27-19-19 (.546)		
2005	Florida State	20-4-1		
2006	Florida State	18-4-4		
2007	Florida State	18-6-3		
2008	Florida State	17-3-3		
2009	Florida State	19-5-1		
2010	Florida State	16-6-1		
2011	Florida State	18-7-1		
2012	Florida State	20-4-0		
		146-39-14 (.769)		
CAREER RECORD 341-107-39 (.740)				
CAREER COLLEGIATE RECORD 314-88-20 (.768)				
	tional Champions			

Krikorian hasn't just produced wins; he has secured big wins as well. In the first 10 years and 206 games of FSU soccer history, the Seminoles recorded seven wins over top 10 teams. In 199 games under Krikorian, Florida State has recorded 24 top 10 victories including four each in 2011 and 2012. In addition to the win streaks, wins over top teams and trips to the College Cup, Krikorian led FSU to its highest ranking ever in all four college soccer polls including the first No. 1 ranking in school history. After downing Portland 2-1 to kick-off the 2006 season, the Seminoles jumped to the top spot in the nation in the Soccer America top 25 poll, a spot they held for four consecutive weeks. Following its run to the national championship game in 2007, the Seminoles finished the season ranked as high as number two in a pair of national polls.

In Krikorian's first year at the helm of the Seminole program, FSU established new records for overall wins, winning percentage, fewest losses, most ACC wins, the best ACC winning percentage and longest win streak both in and out of the conference. Krikorian's 2005 squad was the first in school history to reach 20 wins and they matched the highest finish ever by an FSU team in ACC play as they tied for second. He led Florida State to a school-record seven wins over NSCAA top 25 teams and for the first time in program history, FSU spent a month ranked among the nation's top 10 teams in every soccer poll.

Krikorian took a Seminole team that was eliminated in the first round of the NCAA Tournament in 2004 and led them to the College Cup the very next season. He was just the sixth coach in the history of DI women's soccer to lead his team to the national semifinals in his first season at a school. At the time, FSU was one of six schools who had gone to the College Cup under the direction of two different coaches.

SEMINOLES.COM

# SEMINOLE COACHING STAFF

For his efforts, Krikorian was honored both regionally and nationally in his first season. He was named the first ACC Coach of the Year in Seminole soccer history, the 2005 Soccer America National Coach of the Year, the 2005 Soccer Buzz National Coach of the Year, Soccer Buzz's Southeast Region Coach of the Year and the NSCAA's South Region Coach of the Year.

On top of his impressive resume in coaching the top talent at the collegiate level, Krikorian has worked with the world's best players during his stops as the head coach of the U.S. U-19 National Team and his three years with the Philadelphia Charge. Florida State's head coach has worked with soccer greats from all over the world including U.S. National Team stars Brandi Chastain, Kristine Lilly, Tiffeny Milbrett, Heather Mitts and Lorie Fair, English National Team player Kelly Smith, French National Marinette Pichon and Brazilian National Team players Sissi and Katia.

Florida State players haven't only been recognized for their success on the field, but in the classroom as well. Over the last eight years, Florida State has earned regional/district academic awards 41 times. Katrin Schmidt and Kirsten van de Ven were named first team Scholar All-Americans by the NSCAA, marking the first distinction of its kind at FSU. Becky Edwards followed suit in 2008 earning a spot as a first team Scholar All-American. In 2009, Edwards was named a third team Academic All-American by CoSIDA/ESPN the Magazine and in 2012 Kassey Kallman earned recognition as a second team Capital One Academic All-American. Additionally, FSU soccer players have been named to the ACC All-Academic Team 45 times including 22 times over the last three years with a school record eight named to the team in 2011. Tori Huster led the team in 2011 becoming the first Seminole soccer player to earn ACC Scholar-Athlete of the Year honors.

A three-time ACC Coach of the Year (2005, 2009 & 2012), Krikorian has been at the helm of a college team for a total of 19 seasons now and has recorded 18+ wins 11 times during that span. The 2005 season bettered his first year coaching at Franklin Pierce and Hartford for wins, fewest losses and highest winning percentage.

К	<b>RIKORIAN'</b>	S WINNI	NG PERCEN	TAGE
YEAR	SCHOOL	RECORD	WINNING %	NCAA
1990	Franklin Pierce	10-6-2	.611	
1991	Franklin Pierce	8-9-1	.472	
1992	Franklin Pierce	20-1-0	.952	Semifinals
1993	Franklin Pierce	16-3-0	.842	Semifinals
1994	Franklin Pierce	19-0-0	1.000	Nat'l Champ
1995	Franklin Pierce	20-0-0	1.000	Nat'l Champ
1996	Hartford	4-14-0	.222	
1997	Hartford	19-2-1	.886	Sweet 16
1998	Hartford	17-5-0	.773	Sweet 16
1999	Hartford	18-5-2	.760	Elite 8
2000	Hartford	17-4-0	.809	1st Round
2005	Florida State	20-4-1	.820	Semifinals
2006	Florida State	18-4-4	.769	Semifinals
2007	Florida State	18-6-3	.722	Finals
2008	Florida State	17-3-3	.804	Elite 8
2009	Florida State	19-5-1	.780	Elite 8
2010	Florida State	16-6-1	.717	Elite 8
2011	Florida State	18-7-1	.712	Semifinals
2012	Florida State	20-4-0	.833	Semifinals

#### U.S. U-19 NATIONAL TEAM

Prior to taking over the Seminole soccer program, Krikorian came to Florida State fresh off leading the United States U-19 National Team to the bronze medal, while winning the FIFA Fair Play Award at the 2004 U-19 Women's World Cup. As the head coach for the U.S. U-19 National Team, Krikorian was responsible for all technical aspects of the program as the team prepared for the second-ever U-19 FIFA World Championship.

His U-19 squad cruised through group play finishing undefeated beating South Korea, Russia and European Champion Spain. They were the only team to win all three group matches in the tournament, as the U.S. outscored its opponents 8-1. Krikorian then led the U.S. past Australia in the quarterfinals before falling to eventual World Champion Germany in the tournament semifinals. The team responded by beating Brazil 3-0 to secure the bronze medal.

The team not only left Thailand with bronze medals but they also were awarded the FIFA Fair Play Trophy. Individually, U.S. midfielder Angie Woznuk received the Silver Ball as the tournament's second Most Outstanding Player and the Bronze Shoe as the tournament's third-leading scorer. Overall, Krikorian's squad outscored the competition 13-4 during the World Championships.

Krikorian's work with the national program continued at the 2011 FIFA World Cup serving as an advanced scout for the United States Women's National Team. He was one of four scouts that provided expert analysis for Team USA and head coach Pia Sundhage. Krikorian scouted eight teams, in eight games covering six different cities in Germany. He was on hand in Berlin for the opening game featuring Germany and Canada and in the stands for the US.'s amazing comeback in the quarterfinals against Brazil.

#### WUSA

As the head coach of the Philadelphia Charge from 2000-2003, Krikorian had another opportunity to coach the top players in the world and he once again proved he could develop talent and guide players to great heights. Not only did he coach 2002 WUSA MVP and Offensive MVP Pichon, but he also tutored the league's top keeper in Melissa Moore, who led the league with a 1.00 GAA. He coached

the Charge to two playoff berths in his three seasons and was named the league's coach of the year in 2002. Krikorian drafted and coached 10 WUSA All-Stars in just three years on the Charge bench.

In his first season with Philadelphia, Krikorian posted 11 wins in leading the Charge into the playoffs. The team finished the season ranked third in the regular season standings. The next year the Charge once again won 11 games and finished second in the standings, which was an



amazing accomplishment considering Krikorian's top player was lost for the season when Kelly Smith went down with an injury. His squad still finished the regular season 11-4-6.

#### **UNIVERSITY OF HARTFORD**

Krikorian had achieved an equal measure of success on the college level before jumping to the WUSA. He coached the University of Hartford for five seasons from 1996-2000 leading the squad to an Elite Eight and two 'Sweet 16' appearances during his four consecutive trips to the NCAA Tournament. He recruited five NSCAA All-Americans, three academic All-Americans and his squads received the NSCAA Team Academic Award on four occasions. Overall, Krikorian's teams averaged 15 wins per season as he posted a 75-30-3 overall record while winning three conference championships. Three of his squads finished the year ranked in the NSCAA's top 15 and were awarded the NSCAA Team Academic Award four years in a row.

Krikorian wasted little time in turning Hartford into a national power. After going 4-14 in his first season, Krikorian's Hawks won at least 17 and never lost more than five games, while advancing to the NCAA Tournament in each of his next four seasons.

Hartford immediately improved to 19-2-1 in just the second season under Krikorian including a win over national power Connecticut. Hartford also won just the second NCAA Tournament game in school history that year. In 1998, the success continued as the Hawks posted a 17-5 record while advancing to the 'Sweet 16'. That year Krikorian led Hartford to wins over Texas A&M and Harvard in the opening round of the NCAA Tournament.

In 1999, only his third year at the helm of the Hawks program, Krikorian put together the best soccer season in school history. Hartford finished the regular season 15-4-2 and as conference champions for the third straight year. That regular season success was tame compared to the team's magical run through the NCAA Tournament. After opening with a home win over Princeton, Krikorian traveled to Gainesville



to take on the defending National Champions. His Hawks dethroned the Gators on the road and then did the same thing a week later to Virginia in a 3-2 triple overtime win. The victory moved the Hawks into the Elite Eight for the first time in school history.

In his final season at Hartford, Krikorian put together his most impressive regular season as his Hawks went 17-2. They defeated both Virginia and Florida again. The win over Florida was a decisive 3-0 victory. Krikorian also led the Hawks to the school's firstever victory over Dartmouth in the seventh meeting between the programs.

# FRANKLIN PIERCE COLLEGE

Krikorian came to Hartford after spending six years as the head coach at Franklin Pierce College in Rindge, N.H., (1990-1995) where he built one of the most dominant soccer programs in the college game. His teams won two National Championships, both during undefeated seasons, and appeared in two other final fours. His squad's had a remarkable 39game winning streak and his 1995 National Championship team was 20-0. Krikorian's teams compiled a 93-19-3 record in six seasons. He recruited three National Players of the Year, eight All-Americans, five Academic All-Americans and four national scoring champions. His team at Franklin Pierce also garnered the NSCAA Team Academic Award.

In 1990, his first year in New Hampshire, Krikorian went 10-6-2. The school's 10 victories were just four shy of tying the program's total from its first five years of existence. Two seasons later the Ravens went 20-1-0 with a berth in the NCAA semifinals. After a 16-3-0 season in 1993 and another NCAA semifinal appearance, Krikorian completed his reclamation of Franklin Pierce by going a perfect 19-0-0 and winning the school's first-ever NCAA women's soccer championship. What did Krikorian do for an encore? In 1995 he repeated as National Champions, this time with a record of 20-0-0.

After departing for Hartford following the 1995 season, the Ravens went on to capture three more National Championships. Franklin Pierce and North Carolina are still the only two schools in the history of NCAA soccer to win four consecutive NCAA Championships across all divisions.

Before Krikorian arrived at Franklin Pierce, the school had an all-time record of 21-36-4 in five

seasons winning just under 38% of their games. Since arriving on campus in 1990, the Ravens have had just one losing season in 23 years and have won five National Championships. Krikorian helped build the foundation for the Franklin Pierce dynasty in just six years on the job. For his efforts, he was recognized as one of Franklin Pier 10 most in

SEM

people during the school's 50th Anniversary celebration in 2012-13.

#### **HONORS & AWARDS**

Krikorian's two national coach of the year awards in 2005 continued an impressive trend in which the Seminole boss has been honored at every stop of his career. He was named WUSA Coach of the Year in 2002 and received numerous honors and awards throughout his coaching career prior to moving to the professional ranks. He was named the NSCAA's Northeast Division I Coach of the Year in 1997, the NSCAA Division II National Coach of the Year in 1992 and 1995, the NSCAA Division II Northeast Region Coach of the Year in 1992 and 1995 and was a two-time New England Collegiate Conference Coach of the Year in 1994 and 1995. In 1990 and 1993 he was named the Division II New England Coach of the Year as well.

He added his third ACC Coach of the Year award in 2012 after leading the Seminoles to the outright ACC regular season title with an 8-2-0 league record. The Seminole field general led the Garnet and Gold to 14 straight wins to open the season and a No. 1 ranking that covered a nine-week stretch over three different national polls. FSU finished the season 11-3-0 against ranked opponents including a 4-1-0 mark versus teams in the top 10. For his efforts, Krikorian was also recognized as the NSCAA Southeast Coach of the Year for the third time in his career (2005, 2009 & 2012).

Krikorian was a standout player at St. Anselm College in Manchester, N.H. from 1981-1983. He was a two-time captain and team MVP. In 1983, he was a New England Indoor Soccer League (NEISL) All-Star and a first team All-New England selection.

#### PERSONAL

Krikorian graduated with a degree in history from St. Anselm College and he earned his master's degree in education from Keene (N.H.) State College in 1994. Krikorian also served as an assistant men's coach at the University of Maine at Farmington and was a Social Studies teacher at Mt. Abram High School in Maine and Raymond High School in New Hampshire. Krikorian was born in Malden, Mass., on March 28, 1960. He is married to the former Linda Mastrogiovanni. They have two children, Alexandra (12) and Michael (10).



KRIKORIAN ALL-TIME VERSUS D-I OPPONENTS		
	OVERALL	NCAA
Alabama-Birmingham Arizona State		
Arkansas		1.0
Auburn Boston College		
Boston University Brown		
Cal-Berkeley		
UCLA Cal State Northridge		
Canisius		
Central Connecticut UCF		
The Citadel Clemson		1.0
Colgate		
College of Charleston Connecticut		1-2
Cornell		1-2
Dartmouth Delaware		
Drexel		
Duke Fairfield		
Florida		
Florida Atlantic Florida Gulf Coast		
Florida International		
Francis Marion George Mason		
Gonzaga		1.1
Harvard Hofstra		
Holy Cross		• •
Illinois Jackson State		
Jacksonville		
Kennesaw State Louisville		
Loyola (MD)		
Loyola Marymount LSU		
Maine	4-1	
Marquette Maryland		
Maryland-BC		
Massachusetts Mercer		
Miami		1.0
Middle Tennessee Stat Minnesota		
Mississippi		2.0
Mississippi Valley State New Hampshire	e 2-0 5-1	
New Mexico		0.0.1
North Carolina NC State		0-0-1
North Florida		
Northeastern Notre Dame	2-3	
Oregon State Penn State		
Pittsburgh		
Portland		
Princeton Richmond		
Rutgers		1.0
Samford Santa Clara	1-0 0-1	
Siena		
South Alabama South Carolina		
USF SE Louisiana		
SE Louisiana Southern Cal		
Stanford Stetson		
Stetson Texas		
Texas A&M		
Texas Tech Towson		
Troy		
Vermont Virginia		
Virginia Tech		
Wake Forest Washington State		
Yale		34-12-1 (.734)

# SEMINOLE COACHING STAFF



ASSISTANT COACH FIFTH SEASON AT FSU WESTERN ILLINOIS • 1999



Mike Bristol enters his fifth season at Florida State where his primary responsibilities with the Seminoles include the training of the goalkeepers and team defense. He took over as the program's recruiting coordinator in 2012. Bristol joined the Seminole coaching staff after spending five seasons as an assistant coach with the Eclipse Select Soccer Club in Libertyville, Ill.

Since his arrival in Tallahassee, Bristol has helped guide the Seminoles to four consecutive trips to the Elite Eight, including back-to-back appearances in the College Cup, a pair of ACC regular season titles in 2009 and 2012 and the school's first league title in 2011. In his first four years, the Seminoles have compiled an overall record of 73-22-3 while claiming three top two finishes in the ACC with first place finishes in 2009 and 2012 and a tie for second place in 2010. Bristol has coached seven All-Americans, five Freshman All-Americans, four former Seminoles playing in the National Women's Soccer League, the 2011 ACC Tournament Most Valuable Player and a handful of student-athletes who have competed internationally.

In overseeing the team defending, Bristol has led the Seminoles to a goals against average of 0.85 in his first four years. The Seminole backline has averaged 13 shutouts a season under Bristol reaching double-digits all four years. In 2012, Florida State set school records with 17 shutouts, a GAA of 0.62 and the fewest goals allowed in ACC play with four, while tying the school mark for wins (20) and the fewest goals allowed in a single season (15). FSU strung together a school record nine straight shutouts while blanking its first eight ACC opponents en route to claiming the conference regular season title. The Seminoles went on to finish the year as the league leader in GAA, shutouts and the fewest goals allowed. Nationally, the Florida State defense closed out the 2012 campaign ranked in the top 40 in shutout percentage (2nd - 0.708), GAA (12th - 0.619) and save percentage (36th - 0.839).


A combination of great defense and goalkeeping resulted in FSU's first league championship in 2011. Kelsey Wys was named MVP of the ACC Tournament after finishing the championship with a 0.59 GAA and 10 saves as she allowed just two goals in over 300 minutes of action. Wys was outstanding in net in the finals making four saves and then three more in penalty kicks to help FSU secure its first ACC title.

Wys' transition as one of the top goalkeepers in the nation began to take shape during her freshman sea-

son in 2010. The Coral Springs, Fla., native started 22 matches between the posts for the Seminoles tallying 2,004 minutes while registering a 16-5-1 record, 91 saves and 12 shutouts. She allowed just 17 goals including five during the ACC regular season en route to a GAA of 0.76. Wys finished the season leading the ACC in saves, shutouts, shutouts per game and save percentage (.843). She would go on to earn a spot on the All-ACC Second Team, All-ACC Freshman Team and garner second team Freshman All-America honors from Soccer America.

In Bristol's first season at Florida State in 2009, the Seminole defense turned in a GAA of 0.85 allowing 22 goals in over 2,300 minutes of action. FSU closed out the year ranked among the best in the ACC finishing fourth in GAA, tied for fourth in goals allowed and fifth in shutouts. Bristol's work with a very young defensive squad, comprised of two sophomores and two freshmen, was on full display right from the very beginning as the defensive unit opened the season posting three consecutive shutouts. The Seminoles allowed just seven shots through the first three games including three shots on goal. The three shutouts to open the season marked the first time such a feat occurred in school history. The stifling defense was at it again in the ACC Championship in Cary, N.C., with the Seminoles recording consecutive shutouts in the first two matches of the tournament for just the second time in the program's existence.

Florida State has been recognized nationally for their defensive efforts through the first four years under



Bristol with two Seminole defenders being honored as semifinalists for the MAC Hermann Trophy. Ines Jaurena made her first ever appearance on the list in 2011 joining Becky Edwards (2009) as the only defenders in Florida State history to be recognized as Hermann Trophy semifinalists. Jaurena was back on the list as a semifinalist in 2012 for the second year in a row. The French native was also named a finalist for the Honda Award becoming just the third Florida State soccer player to be named a finalist for the award and first since 2007.

During his time with the Eclipse, Bristol led the club team to four national championships; had five goalkeepers selected as pool members of national teams and eight goalkeepers named to regional teams. In 2008, Bristol tutored Alexa Gaul (University of Texas) and Taylor Vancil, a two-year member of the Seminole soccer team (2011-12), who both served as goalkeepers on the United States U-17 National Team that finished second at the 2008 FIFA Youth World Cup in New Zealand. Four of his goalkeepers received the Golden Glove Award at the USYSA National Championships, presented to the tournament's most outstanding goalkeeper. Vancil was one of the Golden Glove Award recipients as she was recognized as the best goalkeeper at the 2008 World Cup.

Bristol has spent part of his coaching career as a goalkeeper coach at the collegiate level as well. He was an assistant coach at Illinois State University from 2002-04 where he was in charge of the goalkeepers and the backs. During his time at Illinois State his goalkeepers ranked in the top 12 nationally in goals against average. Following his time at Illinois State, Bristol served as the goalkeeper coach for the women's program at the University of Maryland.

His coaching background also includes stints with the Region II ODP and Illinois ODP programs. Bristol also traveled to Germany as the goalkeeper coach with the 1992 Regional ODP team. During the 2009-10 season, he was named the Region III ODP Goalkeeping Director. Bristol has earned a level 3 goalkeeping diploma as well as a premier diploma, both from the NSCAA. The Granite City, Ill., native is also on the NSCAA goalkeeping instructional staff for state and regional diplomas. Bristol earned his national goalkeeping license from the United States Soccer Federation (USSF).

As a player, Bristol was a four-year starting goalkeeper at Western Illinois University (1995-99). During his freshman season, he was voted team most valuable player and earned first team All Mid-Continent Conference honors. Bristol served as team captain for three years and was selected to numerous all-tournament teams. Following his collegiate career, Bristol played for the PDL Cocoa Expos soccer team in Cocoa Beach, Fla., during the summer of 1999.

Bristol graduated with a degree in Secondary Education and a master's degree in Sports Management from Western Illinois University.

# SEMINOLE COACHING STAFF



# **WES HART**

Assistant Coach First Season at FSU



Mark Krikorian announced the hiring of Wes Hart as an assistant coach in February of 2013. Hart's primary responsibilities with the Seminoles will include planning the offensive attack, assisting with player development and video analysis along with other recruiting and scouting duties.

Hart replaces former assistant Morinao Imaizumi who returned to Japan and his role with the JFA in January after spending two seasons as an assistant with the Seminoles.

A native of Littleton, Colo., Hart comes to Tallahassee after spending eight years (2005-12) in a variety of roles with the Colorado Rush, one of the premier soccer clubs in the country. In his last three years with the Rush, Hart held the title of Director of Coaching Academy where he oversaw the ECNL teams on the girls side and the US Development Academy teams on the boys side.

During his time with the Rush, Hart was involved in four national championships including three as an assistant and one as head coach. In the summer of 2012, he led the U-15 girls squad to the club's first ever ECNL Championship. Hart has coached several US Youth National Team players including Lindsey Horan, who now plays for PSG in France. He also tutored former Seminole standouts Sarah Wagenfuhr and Erika Sutton.

Before entering the coaching ranks, Hart played six seasons in the MLS (Major League Soccer). He was selected with the seventh overall pick in the 2000 MLS Super Draft by the Colorado Rapids. In four seasons with the Rapids (2000-03), Hart appeared in 68 regular season games making 60 starts. He also started seven of 10 MLS playoff games during that time. His final two seasons in the MLS came with the San Jose Earthquakes as he appeared in 25 games making 14 starts. Hart was honored as the Humanitarian of the Year in the MLS in 2000 and 2001.



Hart began his collegiate career at the University of Wisconsin (1996-97) where he started 36 games over his freshman and sophomore seasons. He was honored as Wisconsin's Freshman of the Year in 1996 and earned a spot on the 1996 All-Big Ten second team. Hart transferred to the University of Washington for his final two seasons (1998-99). With the Huskies, Hart garnered third team All-America accolades in 1998 and second team honors in 1999. He was honored as a first team Scholar All-American by the NSCAA in 1999, was a two-time first team All-Mountain Pacific Sports Federation (MPSF) honoree and was named the MPSF Player of the Year in 1999. Hart served as team captain in 1999 and set the UW single-season assist record in 1998 with 15 - a record that is still intact.

As a youth player, Hart played for the Colorado Rush where he won a USYS National Championship. He attended Columbine High School in Littleton, Colo., where he was a three-time first team All-State selection and a two-time Gatorade High School Player of the Year. Hart added Parade AllAmerica and NSCAA All-America honors during his time at Columbine High School, while leading his squad to a state championship.

Hart is married to the former Jamie Martini, who was a gymnast at the University of Denver. The couple has two children, Dominic (7) and Grace (5).

# SEMINOLE COACHING STAFF



# NATHAN MINION

DIRECTOR OF SOCCER OPERATIONS SECOND SEASON AT FSU

LSU • 2010



Nathan Minion enters his second season at Florida State serving as the Director of Soccer Operations with the Seminoles. Minion is responsible for the day-to-day operations of the Seminole soccer program including team travel, game day operations, soccer camps and community involvement. He will also oversee all aspects of the Seminole Soccer budget. In addition, Minion will communicate with the Garnet and Goal Club and the Seminole Boosters on a regular basis. Prior to his arrival in Tallahassee, Minion spent five seasons as a member of the LSU soccer support staff serving as head manager and Director of Soccer Operations. Minion began his tenure with the Tigers as the team's head manager from 2006-10 during which he graduated with a bachelor's degree in business management in May 2010. He was promoted to Director of Soccer Operations by head coach Brian Lee on July 22, 2010, a position he held for one year before leaving for Florida State. Minion also received his master's degree in sport management from LSU in May 2012.

With the Tigers, Minion spearheaded the day-today operations of the LSU soccer program which included scheduling of team travel and game day operations. His administrative duties also included the scheduling of team meetings and meals, organizing equipment and equipment distribution and coordinating video exchange.

A native of Houston, Texas, Minion was also instrumental in the growth and success of LSU's summer camps serving as assistant director of the Tiger Soccer Camp.



# **ROBIN GIBSON** DIRECTOR OF SPORTS MEDICINE

26th Season at FSU San Diego State • 1985



Director of Sports Medicine Robin Gibson is in her 26th year at Florida State and in her sixth season handling the athletic training duties for the women's soccer team. In her five previous seasons with the soccer team, Florida State has made five straight appearances in the NCAA Tournament Elite Eight including back-to-back trips to the College Cup in 2011 and 2012, claimed ACC regular season titles in 2009 and 2012 and captured their first ACC Championship in 2011.

She joined the soccer program following a successful tenure with the Seminole softball team which covered 20 seasons. During her time with the softball team, Florida State captured 10 ACC Championships including six straight from 1995 to 2000. The Seminole softball team also made 18 NCAA Regional appearances and six trips to the Women's College World Series in Oklahoma City, Okla.

Gibson began her career at Florida State as a graduate assistant and worked her way to her current position of Director of Sports Medicine. Along with maintaining an active role as an athletic trainer for the women's soccer team, Gibson is responsible for the supervision of the athletic training program which involves the evaluation, identification, treatment, care and rehabilitation of the clinical oversight of 12 full-time staff, nine graduate assistant athletic trainers and 50 athletic training students.

She also has had the opportunity to collaborate with several athletes at Florida State who have gone on to play professionally as well as in the Olympics and internationally including Tiffany McCarty, Washington Spirit (2013); Toni Pressley, Washington Spirit (2013); Taylor Vancil, Chicago Red Stars (2013); Becky Edwards, Portland Thorns (2013), NY Western Flash (2011), FC Gold Pride (2010), United States (2008); Amanda DaCosta, magicJack (2011); Erika Sutton, Boston Breakers (2009); Yuruby Alicart, Venezuela (2008); Tiffany McDonald, Great Britain (2006); Veronica Wootson, Akron Racers (2007); Jessica van der Linden, Arizona Heat (2004) and Leslie Malerich, Connecticut Brackettes (2005-06).

Gibson is a 1985 graduate of San Diego State University where she received a Bachelor of Science degree in athletic training. While at San Diego State, she served as an athletic training student for two years.

A native of Buffalo, N.Y., Gibson is a certified member of the National Athletic Trainers Association and a Florida licensed athletic trainer. She also completed her first Ironman competition in Lake Placid, N.Y. in July 2011.

# SEMINOLE COACHING STAFF



# **ARMAND DIKRANIAN**

**VOLUNTEER ASSISTANT COACH** 

FIRST SEASON AT FSU

Fairfield • 2006



Armand Dikranian is the newest member of the Florida State coaching staff joining the Seminoles as the volunteer assistant coach for the 2013 season. Dikranian's primary responsibilities will be to oversee the technical development of the players, while assisting with all aspects of strength and conditioning. He will also help in analyzing practice and game video on a daily basis.

Dikranian comes to Tallahassee from USF where he spent one season as an assistant coach with the Bulls. USF finished the 2012 season with a 10-5-4 record and came within one win from playing in its second BIG EAST Conference championship in the last three years. The Bulls closed out conference play winning six of their last eight matches to finish second in the American Division with a 6-2-2 record.

Prior to arriving at USF, Dikranian served as the top assistant for one season at Southern Connect-


icut State working under head coach Adam Cohen. With SCSU, Dikranian was responsible for on-field and technological instruction, scouting, recruiting and student-athlete academic monitoring.

Before joining the staff at SCSU, Dikranian spent four seasons as an assistant men's soccer coach at the University of Bridgeport, where the program accumulated a 43-22-11 overall record. The Purple Knights recorded at least 10 wins in each of his four seasons, advancing to the conference tournament playoffs every year, and the NCAA Tournament once.

A native of Baldwin, N.Y., Dikranian played collegiately at Fairfield University in 2005, a year that saw the Stags post a 13-4-3 overall record. He went on to help the Stags claim the MAAC regular season championship in 2005, while Fairfield ranked in the top-25 a majority of the season. Dikranian comes from a soccer family as his uncle Bob Dikranian, a two-time National Coach of the Year, is the former men's soccer coach at Southern Connecticut State, where he led the Owls to six NCAA Division II National Championships. Armand's brother Fred enters his 10th season as an assistant coach with the men's program at USF.

Dikranian earned a bachelor's degree in biology with a minor in mathematics from Fairfield in 2006. He then earned a master's degree in secondary education at the University of Bridgeport in 2009.

Additionally, Dikranian taught at Trinity Catholic Middle School in Stamford, Conn. He also served as a coach and instructor for the Connecticut Junior Soccer Association Olympic Development Program and South Central Premier. Dikranian was the director at Victory Soccer School and a former girls' varsity soccer coach at Shepaug Valley High School in Connecticut. He was a member of the Connecticut Junior Soccer Association (CJSA) Coaching Education staff and was named CJSA's Young Coach of the Year in 2011. Dikranian holds a National Youth License and a USSF C License.



2013 FLORIDA STATE SOCCER STAFF (L to R):

ARMAND DIKRANIAN, NATHAN MINION, WES HART, MARK KRIKORIAN, MIKE BRISTOL, MIGUEL MOTOLONGO, ROBIN GIBSON

SEMINOLES.COM

# SOCCER SUPPORT STAFF



**Cathy Badger** Coordinator of Advising/ Soccer Academic Support



Alex Dominato Assistant Athletics Director for Compliance



**Tanya Johnson** Equipment Supervisor



**Chuck Morris** Assistant AD/ Ops & Event Management



Craig Campanozzi Video Coordinator



Brian Donaway Field Supervisor



Casey Kurtz Marketing Assistant



**Miguel Motolongo** Graduate Assistant Athletic Trainer



Amber Cornell Equipment Manager



Courtney Costello Graduate Assistant



Jenn Garye Accounting Specialist Business Office



Jerry Latimer Associate Director of Sports Medicine



Jeremy Williams Graduate Manager



Howard Gray Strength & Conditioning Coach



Jason Leturmy Soccer Sports Information Director



Ryan Zornes Assistant Director of Facilities

**PAGE 42** 

st

# 6 COLLEGE CUPS (2003, 2005, 2006, 2007, 2011, 2012) ~ 2007 NATIONAL FINALISTS

# **2012 SEASON IN REVIEW**



2012 SEMINOLE SOCCER TEAM

## **SEMINOLE QUICK HITS**

\* Florida State wrapped up the 2012 season with an overall record of 20-4-0, tying the school record for wins set in 2005 (20-4-1) - the first season under head coach Mark Krikorian. With Krikorian at the helm, FSU has registered at least 16 wins in each of his eight seasons in Tallahassee.

\* The Seminoles won their first outright regular season title in the Atlantic Coast Conference, and second alltime, finishing league play with an 8-2-0 mark. The eight wins tied a school record for victories in the ACC. FSU opened its conference schedule winning its first seven games without giving up a goal.

\* FSU returned to the College Cup for the second straight year and sixth time in school history. The six College Cup appearances are tied for the seventh most in NCAA Tournament history (Massachusetts & Stanford). Since 2003, FSU's six College Cup appearances are the most of any school in the ACC and tied for the second most nationally - UCLA (7) & Notre Dame (6).

\* Florida State earned an at-large bid into the NCAA Tournament after finishing the season as the regular season champs of the ACC. This year's berth marks the Seminoles' 13th consecutive appearance in the NCAA Tournament. FSU is just one of 10 schools out of 323 playing Division I soccer that have been to 13 consecutive NCAA Tournaments. Of those 10 schools, four are from the ACC (Florida State, North Carolina, Virginia and Wake Forest).

\* Florida State sits at 38-12-2 all-time in the NCAA Tournament, good for a .750 winning percentage. It is the third-best winning percentage among teams that have played 10 or more games. Making their 13th straight NCAA Tournament appearance in 2012, FSU's 38 wins are the eighth most in NCAA history.

\* The 2012 Seminole squad finished the season with 173 points on 55 goals and 63 assists. Tiffany McCarty closed out her Florida State career scoring in double figures for the fourth time in her career finishing with 39 points on 17 goals and five assists. Defensively, the Seminoles set single-season school records for shutouts (17), GAA (0.62) and fewest goals allowed in ACC play (4). The 15 total goals allowed tied the record set in 2008 for the fewest goals given up in a season.

\* Florida State completed a rare feat in 2012 finishing its home schedule with a perfect 14-0-0. The Seminoles outscored the opposition 41-3 inside the friendly confines of the Seminole Soccer Complex. It marked the most wins at home in a single-season and just the second time FSU closed out the year undefeated at home (8-0-0 in 2001). The Seminoles will enter 2013 on the heels of an 18-game home win streak.

\* FSU was one of just three schools nationally to have at least three student-athletes honored as All-Americans by the NSCAA in 2012 joining Stanford (3) and North Carolina (3). Ines Jaurena was named a first team All-American, as well as a semifinalist for the MAC Hermann Trophy. The senior defender became the 12th Seminole to garner first team All-American accolades and the first from the NSCAA since 2009. Tiffany Mc-Carty and Kelsey Wys both earned a spot on the third team.

\* Florida State placed seven players on the 2013 All-ACC Women's Soccer Academic Team. Kassey Kallman and Jessica Price were named to the team for the third time while Kallman earned second team Capital One Academic All-America honors.

# HONORS & AWARDS

	rionau rivara		
nes	Jaurena	Final	i.

MAC He	ermann Trophy
Ines Jaurena	Semifinalist, Watch List
Tiffany McCarty	

#### All-Americans

Ines Jaurena	NSCAA - 1st
Tiffany McCarty	NSCAA - 3rd
Kelsey Wys	NSCAA - 3rd

#### NSCAA Southeast All-Region Honors

Ines Jaurena	First Team
Dagny Brynjarsdottir	First Team
Tiffany McCarty	
Kassey Kallman	Second Team
Casey Short	Second Team
Kelsey Wys	Second Team
Mark Krikorian	

TopDrawerSoccer.com T	eam of the Season
Kassey Kallman	First Team
Ines Jaurena	Second Team

#### All-ACC Accolades

Ines Jaurena	First Team
Kassey Kallman	First Team
Kelsey Wys	
Dagny Brynjarsdottir	Second Team
	All-Tournament Team
Tiffany McCarty	Second Team
	All-Tournament Team
Casey Short	Second Team
Carson Pickett	All-Freshmen Team
Isabella Schmid	All-Freshmen Team
Mark Krikorian	Coach of the Year

Capital One Academic All-American Kassey Kallman...... Second Team

Capital One Academic All-District IV			
Kassey Kallman	First Team		
Casey Short	First Team		

#### NSCAA Scholar All-Americans Kassey Kallman ...... Second Team Casey Short...... Second Team

NSCAA Scholar All-South Region			
Kassey Kallman	First Team		
Casey Short	First Team		
Tiana Brockway			

College Cup All-Tournament Team Tiffany McCarty

Soccer America			
Preseason All-Americans			
Ines Jaurena	Watch List		
Tiffany McCarty	Watch List		

ACC Player of the Week					
Kelsey Wys	Week 2 - Aug. 28				
	Week 5 - Sept. 18				
Kristin Grubka	Week 3 - Sept. 4				
Dagny Brynjarsdottir	Week 7 - Oct. 2				

SA - Soccer America; TDS - TopDrawerSoccer; NSCAA - Nat'l Soccer Coaches Assoc. of America

SEMINOLES.COM

# **2012 SEASON IN REVIEW**

# FINAL RANKING

- Following a second straight trip to the College Cup, Florida State finished the 2012 season ranked No. 4 in the final NSCAA/Continental Tire college rankings.
- Florida State's top four ranking is the program's fifth in the last eight years.
- Since head coach Mark Krikorian arrived on campus in 2005, the Seminoles are the only school in the country to finish ranked in the top 10 of the final NSCAA poll over the last eight years.
- FSU's final NSCAA rankings since 2005: 2012 4; 2011 -3; 2010 - 7; 2009 - 6; 2008 - 6; 2007 - 2; 2006 - 4; 2005 - 4.

# JAURENA LEAVES HER MARK

- Ines Jaurena was honored for an outstanding 2012 season leading the Seminoles with several postseason accolades. The senior defender was the recipient of the following awards:
- Honda Award Finalist joined India Trotter (2006) & Mami Yamaguchi (2007) as finalists for the award.
- NSCAA First Team All-American 12th Seminole to garner first team All-America accolades and the first by the NSCAA since 2009.
- MAC Hermann Trophy Semifinalist became just the second player in FSU history to be named a two-time semifinalist (Tiffany McCarty); one of two defenders (Becky Edwards) in school history to be recognized as a semifinalist.

## **20-WIN SEASON**

- Florida State's victory over Notre Dame in the NCAA Tournament Quarterfinals gave the Seminoles their 20th win of the season to tie a school record.
- The Seminoles' first 20-win season came in 2005 the first year under head coach Mark Krikorian. FSU finished that year with a record of 20-4-1 en route to a spot in the College Cup.

#### **ALL-ACC HONORS**

- ACC regular season champion Florida State was honored with a league-best eight student-athletes on the 2012 All-ACC Women's Soccer teams.
- The Seminoles were the only team in the league to place three student-athletes on both the first and second teams. Highlighting the All-ACC first team were defenders Ines Jaurena and Kassey Kallman and goalkeeper Kelsey Wys. Senior forward Tiffany McCarty, sophomore midfielder Dagny Brynjarsdottir and senior defender Casey Short were honored on the second team. Freshmen Carson Pickett and Isabella Schmid earned a spot on the All-ACC Freshmen Team. The eight all-conference members tied a school record set in 2010.
- Mark Krikorian was tabbed the ACC Coach of the Year for the third time in his career as he was previously honored in 2005 & 2009.

## ACC REGULAR SEASON CHAMPS

- One point was all FSU needed; the Seminoles made it three points following a 1-0 victory over Maryland in College Park on October 21 to clinch the ACC regular season title for the second time in school history and first since 2009 when FSU and BC tied for the top spot with 22 points at 7-2-1.
- In 2012, the Seminoles claimed the outright title just a year after winning the school's first ACC Tournament championship.
- Florida State closed out the regular season at 8-2-0 in the ACC to tie the single-season school record for wins in ACC play for the third time (2005, 2008 & 2012).

## WHAT A START

• Florida State began the 2012 season winners of 14 in a row marking the best start in school history eclipsing the previous record of seven straight wins to start the 2005 season which was the first year under head coach Mark Krikorian. The 14 consecutive victories also stands as the longest win streak of any kind in school history.



## **2012 NCAA STAT LEADERS**

Individual Rankings
<u>Goals Per Game</u> Tiffany McCarty19th (0.708)
<u>Assists Per Game</u> Dagny Brynjarsdottirt-20th (0.50)
Points Per Game Tiffany McCartyt-27th (1.63)
<u>Game Winning Goals</u> Dagny Brynjarsdottir t-17th (5) Tiffany McCarty t-17th (5)
Team Rankings
Scoring Offense Florida State
<u>Goals Against Average</u> Florida State12th (0.619)
<u>Shutout Percentage</u> Florida State2nd (0.708)
2012 ACC STAT LEADERS
Individual Rankings
Points Per Game Tiffany McCarty 5th (1.62)
<u>Goal Per Game</u> Tiffany McCarty4th (0.71)
Assists Per Game Dagny Brynjarsdottir4th (0.50)
<u>Goals Against Average</u> Kelsey Wys2nd (0.69)
<u>Save Percentage</u> Kelsey Wys1st (0.830)
Shutouts Kelsey Wys1st (10)
Team Rankings
<u>Shots Per Game</u> Florida State5th (16.42)
Points Per Game Florida State4th (7.21)
<u>Goals Per Game</u> Florida State5th (2.29)
Assists Per Game Florida State4th (2.62)
<u>Goals Allowed</u> Florida State1st (15)
<u>Goals Against Average</u> Florida State1st (0.62)
<u>Shutouts</u> Florida State1st (17)

# **2012 SEASON IN REVIEW**

# 2012 FINAL NSCAA RANKINGS

Rank	Team Last Week
1.	North Carolina13
2.	Penn State 5
3.	Stanford1
4.	Florida State7
5.	BYU2
6.	UCLA
7.	San Diego State 4
t8.	Florida
t8.	Duke 19
10.	Virginia
11.	Baylor11
12.	Marquette 12
13.	Notre DameNR
14.	Texas A&M 15
15.	Wake Forest
16.	Maryland9
17.	Georgetown14
18.	Santa Clara17
19.	MichiganNR
20.	UCF 18
21.	California 23
22.	DenverNR
23.	Ohio State16
24.	Portland24
25.	Texas Tech NR

# MULTI-POINT PERFORMANCES IN 2012

Tiffany McCarty..2G vs. Col of Charleston, 9/2 ......2G vs. Boston College (ACC), 10/28 ....2G vs. Mississippi Valley State (NCAA), 11/9 ......1G, 1A vs. Texas A&M (NCAA), 11/18 Dagny Brynjarsdottir.. 2A vs. Cal St. Fullerton, 9/7 ......1G, 2A vs. Boston College (ACC), 10/28 ......1G, 1A vs. Texas A&M (NCAA), 11/18 Jamia Fields..... 2A vs. NC State, 9/30 ..1G, 1A vs. Mississippi Valley State (NCAA), 11/9 Marta Bakowska-Mathews 3A vs. Jackson State, 9/21 Kristin Grubka....2G, 1A vs. Jackson State, 9/21 Dria Hampton......1G, 1A vs. Clemson, 10/4 Ines Jaurena ...... 1G, 1A vs. Clemson, 10/4

Carson Pickett ......1G, 1A vs. Clemson, 10/4

SEMINOLES.COM

- During the 14-game win streak, FSU posted nine wins at home and five on the road, while yielding just three goals, good for a GAA of 0.21.
- FSU's victory over Jackson State on September 21 marked the first time since 2006 that FSU went through its regular season non-conference schedule undefeated (9-0-0).
- Florida State was the last remaining undefeated team in the nation at 14-0-0 before dropping its first game of the season at Boston College on October 18.

### **DEFENSIVE STATEMENT**

- Florida State gave up 15 goals to a combined seven teams in 24 matches in 2012.
- FSU's defense concluded the 2012 campaign ranked in the top 40 in shutout percentage (2nd - 0.708), goals against average (12th - 0.619) and save percentage (36th - 0.839).
- After giving up two goals in the first six minutes and 32 seconds of the season opener at Minnesota, the Seminoles allowed just one goal in 13 matches spanning 1,258 minutes and 30 seconds before giving up three goals in a 3-2 loss at Boston College.



KELSEY WYS

- Florida State's consecutive shutout minute streak came to an end at Boston College in the 41st minute as the Eagles scored with 4:30 left in the first half. The consecutive shutout minutes streak came to a close at 934:09 the longest streak in school history surpassing the previous mark of 799:29 set in 2003.
- The goal against the Eagles marked the first goal FSU allowed in the ACC in 2012 and the first since a 2-1 victory over Cal State Fullerton on Sept. 7.
- The goal also brought to a close Kelsey Wys' consecutive minute shutout streak at 788:48 the longest in school history and 18th longest streak in NCAA history.
- FSU went on to register a school record 17 shutouts in 2012 eclipsing the previous record of 14 set in 2006 and then matched in 2008.

## **HOME SWEET HOME**

- Florida State finished 2012 with a perfect 14-0-0 record at home marking just the second time the Seminoles put together an undefeated season at home and the first since 2001 (8-0-0).
- With the win over Notre Dame in the NCAA Quarterfinals, FSU tied the school record for the longest home win streak at 18, a streak that dates back to the 2011 season.
- Since the Seminole Soccer Complex opened in 1999, FSU has posted a home record of 134-24-6 (.835). The Noles have not lost more than two games at home in a single-season since 2004.
- The Garnet & Gold have been even more impressive at home under the watchful eye of head coach Mark Krikorian posting a record of 86-8-3 (.902).

# **RECORDS OF NOTE**

- Tiffany McCarty left Florida State as the school record holder in 14 offensive categories including overall points (150), goals (63), game-winning goals (14), multi-goal games (13) and shots (283).
- Jessica Price concluded her career at Florida State as the school's all-time assist leader with 35 career assists and 12 career game-winning assists.
- After three seasons in Tallahassee, goalkeeper Kelsey Wys is the school record holder for wins (51), starts (67), shutouts (30.0), ACC wins (19), ACC shutouts (19.0) and consecutive shutout minutes in ACC play (621:10). The Coral Springs, Fla., native also holds the school records for wins (11), shutouts (6) and saves (45) in NCAA Tournament play.

## THAT WAS CLOSE

- Florida State had a great deal of success in one-goal games in 2012 posting a record of 12-3-0.
- Eleven of those 15 games resulted in a 1-0 decision with the Seminoles winning 10 of those matches.
- It marked the most 1-0 victories for the Seminoles in a single-season since posting six in 2004.
- FSU has tallied 51 all-time victories by a 1-0 score in its 18-year history.



# FINAL INDIVIDUAL STATS

Overall: 20-4-0; ACC: 8-2-0; Home: 14-0-0; Away: 6-2-0; Neutral: 0-2-0

##	Name	GP-GS	Min	G	Α	Pts	Sh	Shot%	SOG	SOG%	GW	P	K-ATT
14	Tiffany McCarty	24-24	1644	17	5	39	63	.270	35	.556	5		0-0
7	Dagny Brynjarsdottir	18-17	1420	9	9	27	43	.209	19	.442	5		0-0
13	Kristin Grubka	24-24	2180	5	6	16	30	.167	11	.367	2		0-0
4	Jamia Fields	24-21	1583	3	8	14	48	.062	17	.354	1		0-0
6	Jessica Price	24-24	1221	2	10	14	21	.095	9	.429	0		0-0
2	Ines Jaurena	24-24	2114	4	3	11	28	.143	13	.464	3		1-1
16	Carson Pickett	24-1	1010	2	5	9	28	.071	10	.357	0		0-0
21	M. Bakowska-Mathews	11-0	207	2	3	7	5	.400	3	.600	0		0-0
20	Nora Kervroedan	20-4	597	2	2	6	13	.154	5	.385	1		0-0
15	Tiana Brockway	24-23	1739	2	2	6	11	.182	5	.455	1		0-0
9	Kassey Kallman	18-18	1640	2	0	4	15	.133	9	.600	0		0-0
12	Dria Hampton	19-11	753	1	2	4	3	.333	1	.333	0		0-0
3	Casey Short	23-23	2056	0	4	4	16	.000	5	.312	0		0-0
11	Isabella Schmid	19-19	1543	1	1	3	25	.040	7	.280	1		0-0
27	Rylee Hart	4-0	62	1	1	3	3	.333	2	.667	0		0-0
8	Michaela Hahn	24-2	777	1	0	2	22	.045	8	.364	0		0-0
18	Hikaru Murakami	23-3	935	1	0	2	13	.077	8	.615	1		0-0
17	Kahlia Hogg	10-2	240	0	1	1	4	.000	1	.250	0		0-0
19	Kelsey Wys	23-23	1936	0	1	1	1	.000	0	.000	0		0-0
24	Nicole Fischer	4-0	89	0	0	0	2	.000	0	.000	0		0-0
1	Taylor Vancil	7-1	244	0	0	0	0	.000	0	.000	0		0-0
	Total	24	23990	55	63	173	394	.140	168	.426	20		1-1
	Opponents	24	-	15	13	43	197	.076	93	.472	4		0-0
##	Name	GP-GS	Minut	es	GA	Avg	Save	s I	<b>P</b> ct	W	L	Т	Sho
1	Taylor Vancil	7-1	243:4	40	0	0.00		4 1.0	00	1	0	0	1/6
19	Kelsey Wys	23-23	1936:	31	15	0.70	7.	3.8	30	19	4	0	10/6
	Team Saves: 1: Team Sh	utouts: 6											
	Total	24	2180:	11	15	0.62	73	8.8	39	20	4	0	17
	Opponents	24	2180:	11	55	2.27	11.	3.6	73	4	20	0	1

# FINAL TEAM STATS

	FSU	OPP	GOALS BY PERIOD	1st	2nd	ОТ	OT2	Total
SHOT STATISTICS			Florida State	29	24	1	1	55
Goals-Shot attempts	55-394	15-197	Opponents	7	7	1	0	15
Goals scored per game	2.29	0.62						
Shot pct.	.140	.076	SHOTS BY PERIOD	1st	2nd	OT	OT2	Total
Shots on goal-Attempts	168-394	93-197	Florida State	192	198	3	1	394
SOG pct.	.426	.472	Opponents	82	112	3	0	197
Shots/Game	16.4	8.2						
Assists	63	13	SAVES BY PERIOD	1st	2nd	OT	OT2	Total
CORNER KICKS	139	78	Florida State	29	48	1	0	78
PENALTY KICKS	1-1	0-0	Opponents	54	59	0	0	113
PENALTIES								
Yellow cards	5	4	CORNER KICKS BY PRD	1st	2nd	OT	OT2	Total
Red cards	0	0	Florida State	68	70	1	0	139
ATTENDANCE			Opponents	30	48	0	0	78
Total	17088	7974						
Dates/Avg Per Date	14/1221	8/997	FOULS BY PERIOD	1st	2nd	OT	OT2	Total
Neutral Site #/Avg	2/4380		Florida State	68	78	1	2	149
			Opponents	78	91	2	0	171

# **2012 GAME RESULTS**

Date	Opponent	W/L/T	Score	Overall	Conf	Attend	Goals scored (assists)
Aug 17, 2012	at Minnesota	W	3-2	1-0-0	0-0-0	1047	Dagny Brynjarsdottir (Tiffany McCarty)
							Nora Kervroedan (Kristin Grubka)
							Ines Jaurena (Jessica Price)
Aug 24, 2012	at UCF	W	1-0	2-0-0	0-0-0	1310	Dagny Brynjarsdottir (Jessica Price)
Aug 31, 2012	Florida	W	1-0	3-0-0	0-0-0	2243	Kristin Grubka (Jessica Price)
Sep 02, 2012	College of Charleston	W	4-0	4-0-0	0-0-0	697	Kristin Grubka (Tiana Brockway)
							Tiffany McCarty (Dagny Brynjarsdottir)
							Tiffany McCarty (Jamia Fields) Michaela Hahn (Nora Kervroedan)
Sep 07, 2012	Cal State Fullerton	W	2-1	5-0-0	0-0-0	1123	Jessica Price (Dagny Brynjarsdottir;Jamia Fields)
5cp 07, 2012	Gai State I unerton	~~	2-1	5-0-0	0-0-0	1125	Nora Kervroedan (Dagny Brynjarsdottir;Tiffany McCarty)
Sep 09, 2012	at Arkansas	W	1-0	6-0-0	0-0-0	1036	Tiffany McCarty (Jamia Fields)
Sep 13, 2012	Duke	W	1-0	7-0-0	1-0-0	2300	Jamia Fields (Carson Pickett)
Sep 16, 2012	Wake Forest	W	1-0	8-0-0	2-0-0	1308	Tiana Brockway (Jessica Price)
Sep 21, 2012	Jackson State	W	5-0	9-0-0	2-0-0	842	Tiffany McCarty (Dria Hampton)
-							Kassey Kallman (Kristin Grubka;Jessica Price)
							Kristin Grubka (M. Bakowska-Mathews)
							Kristin Grubka (M. Bakowska-Mathews)
							Carson Pickett (M. Bakowska-Mathews;Rylee Hart)
Sep 27, 2012	at North Carolina	W	1-0	10-0-0	3-0-0	1511	Dagny Brynjarsdottir (Tiffany McCarty;Jamia Fields)
Sep 30, 2012	at NC State	W	2-0	11-0-0	4-0-0	689	Dagny Brynjarsdottir (Jamia Fields;Casey Short)
0 . 04 0040	0	<b>XX</b> 7	- 0	40.0.0		1100	Tiffany McCarty (Jamia Fields)
Oct 04, 2012	Clemson	W	7-0	12-0-0	5-0-0	1436	Ines Jaurena (Isabella Schmid;Dria Hampton)
							Dria Hampton (Jessica Price) Dagny Brynjarsdottir (Ines Jaurena)
							Tiffany McCarty (Dagny Brynjarsdottir)
							Kassey Kallman (Carson Pickett;Tiana Brockway)
							Carson Pickett (Nora Kervroedan)
							Rylee Hart (Kahlia Hogg)
Oct 11, 2012	Virginia Tech	W	1-0	13-0-0	6-0-0	1063	Hikaru Murakami (Jamia Fields)
Oct 14, 2012	Virginia	W OT	1-0	14-0-0	7-0-0	1379	Ines Jaurena (penalty kick)
Oct 18, 2012	at Boston College	L	2-3	14-1-0	7-1-0	355	Kristin Grubka (Carson Pickett)
							Jessica Price (unassisted)
Oct 21, 2012	at Maryland	W	1-0	15-1-0	8-1-0	1789	Tiffany McCarty (Ines Jaurena)
Oct 25, 2012	at Miami	L	0-1	15-2-0	8-2-0	237	-
Oct 28, 2012^	Boston College	W	4-0	16-2-0	8-2-0	567	Dagny Brynjarsdottir (Kristin Grubka)
							Tiffany McCarty (Dagny Brynjarsdottir;Kelsey Wys)
							Tiana Brockway (unassisted)
No. 2 201200	Vincinia	т	2.4	16-3-0	0 <b>2</b> 0	1470	Tiffany McCarty (Dagny Brynjarsdottir;Jessica Price)
Nov. 2, 2012^^	vs Virginia	L	2-4	10-3-0	8-2-0	1472	Dagny Brynjarsdottir (Tiffany McCarty;Kristin Grubka) Tiffany McCarty (Casey Short)
Nov 09, 2012*	Mississippi Valley State	W	6-0	17-3-0	8-2-0	520	Dagny Brynjarsdottir (Kristin Grubka;Jessica Price)
1000 00, 2012	wississippi valley state	w	0-0	17-5-0	0-2-0	520	Ines Jaurena (Casey Short)
							Tiffany McCarty (Jamia Fields)
							Jamia Fields (unassisted)
							Tiffany McCarty (unassisted)
							M. Bakowska-Mathews (Carson Pickett)
Nov 16, 2012*	Texas Tech	W O2	3-2	18-3-0	8-2-0	839	M. Bakowska-Mathews (unassisted)
							Tiffany McCarty (Dagny Brynjarsdottir)
							Tiffany McCarty (Casey Short)
Nov 18, 2012*	Texas A&M	W	4-0	19-3-0	8-2-0	752	Isabella Schmid (Jessica Price)
							Dagny Brynjarsdottir (Tiffany McCarty;Ines Jaurena)
							Tiffany McCarty (Dagny Brynjarsdottir)
		117	1.0	00.0.0	0.00	0040	Jamia Fields (Carson Pickett)
Nov 23, 2012*	Notre Dame	W	1-0	20-3-0	8-2-0	2019	Tiffany McCarty (Dagny Brynjarsdottir;Jessica Price)
Nov 30, 2012**	vs Penn State	LOT	1-2	20-4-0	8-2-0	7289	Tiffany McCarty (Kristin Grubka)

Bold denotes ACC regular season match; ^ denotes ACC Tournament First Round match at Tallahassee, Fla.; ^^ denotes ACC Tournament at Cary, N.C.; \* denotes NCAA Tournament match at Tallahassee, Fla.; \*\* denotes College Cup at San Diego, Calif.

# SEMINOLES.COM



# #4 FSU AT MINNESOTA

Aug. 17, 2012 at St. Paul, Minn.					
Goals by period	1	2	Tot		
Florida State	1	2	3		
Minnesota	2	0	2		

#### SCORING SUMMARY:

Goal	Time	Team	Goal Scorer - Assists
1	5:10	MINN	Taylor (1) - unassisted
2	6:32	MINN	Thyken (1) - unassisted
3	13:13	FSU	Brynjarsdottir (1) - McCarty
4	61:22	FSU	Kervroedan (1) - Grubka
5	86:08	FSU	Jaurena (1) - Price

Shots: Florida State 22, Minnesota 10 Saves: Florida State 3, Minnesota 8

#### #4 FSU AT #9 UCF

Aug. 24, 2012 at Orlando, Fla.					
Goals by period	1	2	Tot		
Florida State	1	0	1		
UCF	0	0	0		

#### SCORING SUMMARY:

Goal	Time	Team	Goal Scorer - Assists
1	25:22	FSU	Brynjarsdottir (2) - Price

Shots: Florida State 12, UCF 6 Saves: Florida State 4, UCF 1

## #22 FLORIDA AT #1 FSU

Aug. 31, 2012 at Tallahassee, Fla.					
Goals by period	1	2	Tot		
Florida	0	0	0		
Florida State	1	0	1		

#### SCORING SUMMARY:

Goal	Time	Team	Goal Scorer - Assists
1	9:23	FSU	Grubka (1) - Price

Shots: Florida 12, Florida State 14 Saves: Florida 5, Florida State 5

#### COL. OF CHARLESTON AT #1 FSU ot 2 2012 at Tallaha E1.

Sept. 2, 2012 at Tallanassee, Fla.				
Goals by period	1	2	Tot	
Col of Charleston	0	0	0	
Florida State	1	3	4	

#### SCORING SUMMARY:

Goal	Time	Team	Goal Scorer - Assists
1	41:58	FSU	Grubka (2) - Brockway
2	55:29	FSU	McCarty (1) - Brynjarsdottir
3	56:46	FSU	McCarty (2) - Fields
4	83:07	FSU	Hahn (1) - Kervroedan

Shots: Col. of Charleston 3, Florida State 26 Saves: Col. of Charleston 5, Florida State 2

# CAL STATE FULLERTON AT #1 FSU

## Sept. 7, 2012 at Tallahassee, Fla.

Goals by period	1	2	Tot
Cal State Fullerton	1	0	1
Florida State	2	0	2

## SCORING SUMMARY:

Goal	Time	Team	Goal Scorer - Assists
1	2:55	FSU	Price (1) - Brynjarsdottir; Fields
2	11:22	CSF	Tangorra (2) - Mazeau
3	23:16	FSU	Kervroedan (2) -
			Brynjarsdottir; McCarty

Shots: Cal State Fullerton 5, Florida State 16 Saves: Cal State Fullerton 5, Florida State 3

### **#1 FSU AT ARKANSAS**

#### Sept. 9, 2012 at Fayetteville, Ark.

Goals by period	1	2	Tot
Florida State	1	0	1
Arkansas	0	0	0

#### SCORING SUMMARY:

Goal	Time	Team	Goal Scorer - Assists
1	16:11	FSU	McCarty (3) - Fields

Shots: Florida State 19, Arkansas 8 Saves: Florida State 2, Arkansas 6

# #2 DUKE AT #1 FSU

Sept. 13, 2012 at Tallahassee, Fla.				
Goals by period	1	2	Tot	
Duke	0	0	0	
Florida State	1	0	1	

#### SCORING SUMMARY:

Goal	Time	Team	Goal Scorer - Assists
1	23:28	FSU	Fields (1) - Pickett

Shots: Duke 19, Florida State 14 Saves: Duke 5, Florida State 5

## #14 WAKE FOREST AT #1 FSU

Sept. 16, 2012 at Tallahassee, Fla.				
Goals by period	1	2	Tot	
Wake Forest	0	0	0	
Florida State	1	0	1	

#### SCORING SUMMARY:

Goal	Time	Team	Goal Scorer - Assists
1	22:35	FSU	Brockway (1) - Price

Shots: Wake Forest 9, Florida State 11 Saves: Wake Forest 4, Florida State 4

# **IACKSON STATE AT #1 FSU**

Sept. 21, 2012 at Tallahassee, Fla.				
Goals by period	1	2	Tot	
Jackson State	0	0	0	
Florida State	4	1	5	

### SCORING SUMMARY:

Goal	Time	Team	Goal Scorer - Assists
1	10:42	FSU	McCarty (4) - Hampton
2	17:15	FSU	Kallman (1) - Grubka; Price
3	36:33	FSU	Grubka (3) -
			Bakowska-Mathews
4	37:28	FSU	Grubka (4) -
			Bakowska-Mathews
5	80:55	FSU	Pickett (1) -
			Bakowska-Mathews

Shots: Jackson State 0, Florida State 35 Saves: Jackson State 15, Florida State 0

#### #1 FSU AT #9 NORTH CAROLINA Sept 27 2012 at Chapel Hill N C

Sept. 27, 2012 at Chaper This, 14.C.						
Goals by period	1	2	Tot			
Florida State	0	1	1			
North Carolina	0	0	0			

0

#### SCORING SUMMARY:

North Carolina

Goal	Time	Team	Goal Scorer - Assists
1	60:54	FSU	Brynjarsdottir (3) -
			McCarty; Fields

Shots: Florida State 5, North Carolina 14 Saves: Florida State 7, North Carolina 1

#### #1 FSU AT NC STATE

Sept. 30, 2012 at Raleigh, N.C.					
Goals by period	1	2	Tot		
Florida State	1	1	2		
NC State	0	0	0		

#### SCORING SUMMARY:

Goal	Time	Team	Goal Scorer - Assists
1	14:59	FSU	Brynjarsdottir (4) - Fields;
			Short
2	48:06	FSU	McCarty (5) - Fields

Shots: Florida State 21, NC State 3 Saves: Florida State 1, NC State 7

## **CLEMSON AT #1 FSU**

Oct. 4, 2012 at Tallahassee, Fla.					
Goals by period	1	2	Tot		
Clemson	0	0	0		
Florida State	4	3	7		

#### SCORING SUMMARY:

Goal	Time	Team	Goal Scorer - Assists
1	9:20	FSU	Jaurena (2) - Schmid; Hampton
2	16:19	FSU	Hampton (1) - Price
3	17:16	FSU	Brynjarsdottir (5) - Jaurena
4	21:19	FSU	McCarty (6) - Brynjarsdottir
5	48:14	FSU	Kallman (2) -
			Pickett; Broadway
6	60:36	FSU	Pickett (2) - Kervroedan
7	85:07	FSU	Hart (1) - Hogg

Shots: Clemson 1, Florida State 14 Saves: Clemson 2, Florida State 1

DACE	

# **2012 BOX SCORES**

## #19 VIRGINIA TECH AT #1 FSU

Oct. 11, 2012 at Tallahassee, Fla.					
Goals by period	1	2	Tot		
Virginia Tech	0	0	0		
Florida State	1	0	1		

#### SCORING SUMMARY:

Goal	Time	Team	Goal Scorer - Assists
1	26:18	FSU	Murakami (1) - Fields

Shots: Virginia Tech 3, Florida State 19 Saves: Virginia Tech 3, Florida State 1

#### #13 VIRGINIA AT #1 FSU

Oct. 14, 2012 at Tallahassee, Fla.					
Goals by period	1	2	OT	Tot	
Virginia	0	0	0	0	
Florida State	0	0	1	1	

#### SCORING SUMMARY:

Goal	Time	Team	Goal Scorer - Assists
1	95:02	FSU	Jaurena (3) - penalty kick

Shots: Virginia 12, Florida State 11 Saves: Virginia 3, Florida State 4

# #1 FSU AT #24 BOSTON COLLEGE

Oct	. 18,	2012	at	Newton, Mass.	

Goals by period	1	2	Tot
Florida State	1	1	2
Boston College	1	2	3

#### SCORING SUMMARY:

Goal	Time	Team	Goal Scorer - Assists
1	36:48	FSU	Grubka (5) - Pickett
2	40:30	BC	McCarthy (5) -
			McCaffrey; DiMartino
3	67:00	BC	McCaffrey (9) - DiMartino
4	79:37	BC	Mewis (13) - unassisted
5	82:11	FSU	Price (2) - unassisted
4	79:37	BC	McCaffrey (9) - DiMartino Mewis (13) - unassisted

Shots: Florida State 13, Boston College 12 Saves: Florida State 5, Boston College 3

# #1 FSU AT #5 MARYLAND

Oct. 21, 2012 at C	lollege Pa	ark, Md.	
Goals by period	1	2	Tot
EL 1 0.	0	1	1

Florida State	0	1
Maryland	0	0

#### SCORING SUMMARY:

Goal	Time	Team	Goal Scorer - Assists
1	85:47	FSU	McCarty (7) - Jaurena

1

0

**Shots:** Florida State 15, Maryland 6 **Saves:** Florida State 3, Maryland 4

# #1 FSU AT MIAMI

Oct. 25, 2012 at Coral Gables, Fla.			
Goals by period	1	2	Tot
Florida State	0	0	0
Miami	0	1	1

## SCORING SUMMARY:

Goal	Time	Team	Goal Scorer - Assists
1	88:42	UM	Flinn (3) - Schwitter

Shots: Florida State 4, Miami 9 Saves: Florida State 3, Miami 1

# #21 BOSTON COLLEGE AT #1 FSU

Oct. 28, 2012 at	Tallahassee,	Fla.	- ACC Tournament
Goals by period	1	2	Tot
Boston College	0	0	0
Florida State	2	2	4

#### SCORING SUMMARY:

Goal	Time	Team	Goal Scorer - Assists
1	1:05	FSU	Brynjarsdottir (6) - Grubka
2	5:00	FSU	McCarty (8) -
			Brynjarsdottir; Wys
3	53:49	FSU	Brockway (2) - unassisted
4	70:18	FSU	McCarty (9) -
			Brynjarsdottir; Price

Shots: Boston College 4, Florida State 14 Saves: Boston College 4, Florida State 2

### **#7 VIRGINIA VS. #5 FSU**

Nov. 2, 2012 at Cary, N.C. – ACC Tournament				
Goals by period	1	2	Tot	
Virginia	2	2	4	
Florida State	1	1	2	

#### SCORING SUMMARY:

Goal	Time	Team	Goal Scorer - Assists
1	4:57	UVA	Miller (15) - Douglas
2	9:47	UVA	Brian (1) - Hollenberg
3	11:21	FSU	Brynjarsdottir (7) -
			McCarty; Grubka
4	62:59	FSU	McCarty (10) - Short
5	68:10	UVA	Hollenberg (2) - Brian
6	69:54	UVA	Brian (2) - Roberts

Shots: Virginia 17, Florida State 8 Saves: Virginia 3, Florida State 6

#### MISS. VALLEY ST. AT #4 FSU

Nov. 9, 2012 at Talla	ahassee,	Fla. – NCA	AA Tournament
Goals by period	1	2	Tot
Miss. Valley State	0	0	0
Florida State	3	3	6

#### SCORING SUMMARY:

			•
Goal	Time	Team	Goal Scorer - Assists
1	9:05	FSU	Brynjarsdottir (8) -
			Grubka; Price
2	13:04	FSU	Jaurena (4) - Short
3	22:11	FSU	McCarty (11) - Fields
4	59:27	FSU	Fields (2) - unassisted
5	69:01	FSU	McCarty (12) - unassisted
6	79:25	FSU	Bakowska-Mathews (1) -
			Pickett

Shots: Miss. Valley State 1, Florida State 39Saves: Miss. Valley State 15, Florida State 0

#### TEXAS TECH AT #4 FSU

Nov. 16, 2012 at Tallahassee, Fla NCAA Tournament									
Goals by period	1	2	OT	O2	Tot				
Texas Tech	1	1	0	0	2				
Florida State	1	1	0	1	3				

#### SCORING SUMMARY:

Goal	Time	Team	Goal Scorer - Assists
1	14:45	TTU	Beckie (13) - Fuston
2	39:15	FSU	Bakowska-Mathews (2) -
			unassisted
3	65:05	FSU	McCarty (13) - Brynjarsdottir
4	87:51	TTU	Beckie (14) - Murphy
5	103:57	FSU	McCarty (14) - Short

Shots: Texas Tech 10, Florida State 20 Saves: Texas Tech 5, Florida State 4

#### #15 TEXAS A&M VS. #4 FSU

Nov. 18, 2012 at Tallahassee, Fla. - NCAA Tournament

Goals by period	1	2	Tot
Texas A&M	0	0	0
Florida State	2	2	4

#### SCORING SUMMARY:

Goal	Time	Team	Goal Scorer - Assists
1	16:15	FSU	Schmid (1) - Price
2	21:45	FSU	Brynjarsdottir (9) -
			McCarty; Jaurena
3	70:49	FSU	McCarty (15) - Brynjarsdottir
4	75:48	FSU	Fields (3) - Pickett

Shots: Texas A&M 9, Florida State 13 Saves: Texas A&M 1, Florida State 3

#### #23 NOTRE DAME AT #4 FSU

Nov. 23, 2012 at Tallahassee, Fla. – NCAA Tournament									
Goals by period	1	2	Tot						
Notre Dame	0	0	0						
Florida State	0	1	1						

#### SCORING SUMMARY:

Goal	Time	Team	Goal Scorer - Assists
1	52:03	FSU	McCarty (16) -
			Brynjarsdottir; Price

Shots: Notre Dame 14, Florida State 15 Saves: Notre Dame 4, Florida State 6

# #5 PENN STATE VS. #4 FSU

Nov. 30, 2012 at San Diego, Calif									
NCAA Tournament College Cup									
Goals by period	1	2	OT	Tot					
Penn State	0	1	1	2					
Florida State	0	1	0	1					

#### SCORING SUMMARY:

Goal	Time	Team	Goal Scorer - Assists
1	56:21	PSU	Hayes (16) - Weber
2	89:19	FSU	McCarty (17) - Grubka
3	91:12	PSU	Nairn (17) - Evans

Shots: Penn State 10, Florida State 14 Saves: Penn State 3, Florida State 4



# **2012 FINAL STANDINGS**

	Con	feren	ce						0	verall								
W	L	Т	Pts	Pct.	For	Opp	Hm	Rd	W	L	Т	Pct	For	Opp	Hm	Rd	Neu	Streak
8	2	0	24	.800	17	4	5-0-0	3-2-0	20	4	0	.833	55	15	14-0-0	6-2-0	0-2-0	Lost 1
6	3	1	19	.650	19	11	3-2-0	3-1-1	14	7	2	.652	45	24	7-3-0	6-2-2	1-2-0	Lost 1
6	3	1	19	.650	17	11	3-2-1	3-1-0	14	6	3	.674	36	20	7-3-2	5-1-0	2-2-1	Lost 1
6	3	1	19	.650	24	10	3-2-0	3-1-1	15	5	3	.652	55	17	5-3-2	5-2-1	5-0-0	Won 3
6	3	1	19	.650	23	9	3-1-1	3-2-0	18	5	1	.771	66	21	10-3-1	5-2-0	3-0-0	Lost 1
5	3	2	17	.600	19	13	2-1-2	3-2-0	15	6	2	.696	65	25	7-1-2	6-4-0	2-1-0	Lost 1
4	4	2	14	.500	9	13	1-3-1	3-1-1	9	7	4	.550	24	19	4-3-1	4-4-3	1-0-0	Tied 1
4	5	1	13	.450	21	21	3-1-1	1-4-0	11	8	3	.568	51	39	6-1-2	5-5-1	0-2-0	Lost 1
4	5	1	13	.450	14	14	2-3-0	2-2-1	13	6	1	.675	37	20	6-4-0	4-2-1	3-0-0	Lost 1
1	9	0	3	.100	3	33	1-4-0	0-5-0	6	10	2	.389	17	37	5-4-0	1-6-2	0-0-0	Won 1
0	10	0	0	.000	5	32	0-5-0	0-5-0	5	14	0	.263	23	45	3-7-0	2-7-0	0-0-0	Lost 12
	8 6 6 6 5 4	W         L           8         2           6         3           6         3           6         3           5         3           4         4           5         5           1         9	$\begin{array}{c ccccccccccccccccccccccccccccccccccc$	$\begin{array}{cccccccccccccccccccccccccccccccccccc$	$\begin{array}{c ccccccccccccccccccccccccccccccccccc$													

\* denotes ACC Tournament Champion; Record vs. Non-Conference Opponents: 81-20-11, .775

#### **2012 NCAA TOURNAMENT RESULTS**

#### Final Round - Sunday, December 4

North Carolina d. Penn State 4-1
Semifinal Round - Friday, December 2
North Carolina d. Stanford(ot) 1-0
Penn State d. Florida State(ot) 2-1

#### Quarterfinals - Friday-Sunday, November 25-27

Florida State d. Notre Dame	1-0
North Carolina d. BYU	.(2ot) 2-1
Penn State d. Duke	

#### Third Round - Sunday, November 20

Duke d. Virginia	3-1
Florida State d. Texas A&M	
North Carolina t. Baylor	1-1
(North Carolina advances 4-2 on pks)	

#### Second Round - Friday, November 18

Duke d. Miami, Ohio	
Florida State d. Texas Tech	3-2
North Carolina d. Illinois	
Virginia d. Rutgers	
Penn State d. Boston College	
Denver d. Maryland	
Notre Dame d. Wake Forest	

#### First Round - Friday, November 11

Boston College d. Hofstra	
Duke d. Loyola, Md	6-0
Florida State d. Mississippi Valley State	6-0
Maryland d. Stony Brook	
North Carolina d. Radford	
Virginia d. LaSalle	
Wake Forest d. Georgia Southern	
UCF t. Miami	1-1
(UCF advances 5-3 on pks)	
Georgetown d. Virginia Tech	(ot) 3-2

#### eorgetown d. Virginia Tech.....

# NCAA TOURNAMENT RECORD

(Sine 1982)	
11/1	

	(0)	me 1702)			
School	App.	Won	Lost	Tie	Pct.
North Carolina		115			925
Florida State		38	12	2	
Boston College		19	15	4	553
Maryland		14	11	2	556
Duke	19		17		585
Virginia			23	4	537
NC State	11			1	477
Wake Forest	17			1	500
Clemson		9			426
Virginia Tech	6		6	0	400
Miami	5			1	250
ACC Totals	170	278	136	28	661

#### 2012 ACC TOURNAMENT RESULTS WakeMed Soccer Park Cary, N.C.

## Championship Final - Sunday, November 4

#### Virginia d. Maryland.....

Semifinal Round - Friday, November 2	
Virginia d. Florida State 4-2	2
Maryland d. Wake Forest2-0	0

#### First Round - Sunday, October 28 - Campus sites

#1 Florida State d. #8 Boston College	4-0
#5 Virginia d. #4 North Carolina	
#2 Maryland d. No. 7 Miami (of	
#3 Wake Forest d. Duke	

#### ALL-ACC ACADEMIC TEAM

ALL-ACC ACADEMI	
Zoe Lambard	Boston College
Stephanie McCaffrey	Boston College
McKenzie Meehan	
Madison Meehan	Boston College
Liska Dobberstein	Clemson
Maddy Elder	Clemson
Tara Campbell	
Kim DeCesare	
Maddy Haller	
Erin Koballa	
Kaitlyn Kerr	
Mollie Pathman	
Laura Weinberg	
Cassie Pecht	
Tiana Brockway	
Jamia Fields	
Ines Jaurena	
Kassey Kallman	
Tiffany McCarty	
Jessica Price	
Casey Short	Florida State
Rebecca Kaplan	
Ashley Spivey	
Olivia Wagner	
Kate Howarth	
Emily Lillard	
Jasmine Paterson	
Amber Brooks	
Adelaide Gay	
Kelly McFarlane	
Kealia Ohai	
Caroline Gentry	
Jennie Krauser	
Meagan Proper	
Morgan Brian	
Danielle Colaprico	
Makenzy Doniak Kate Norbo	
Shannon Mayrose Ashley Meier	
Jazmine Reeves Aubrey Bledsoe	
Jackie Logue	
Maria Park	
Katie Stengel	
ivate overiget	wake 1 0105t

# ALL-ACC FIRST TEAM

Vincinio

Morgan Drian, Mr	virginia
Amber Brooks, MF	North Carolina
Crystal Dunn, D	North Carolina
Ines Jaurena, D	Florida State
Kassey Kallman, D	Florida State
Kristen Mewis, MF	Boston College
Caroline Miller, F	Virginia
Kealia Ohai, F	North Carolina
Katie Stengel, F	Wake Forest
Laura Weinberg, F	Duke
Kelsey Wys, GK	Florida State

#### ALL-ACC SECOND TEAM

Natasha Anasi, D	Duke
Aubrey Bledsoe, GK	Wake Forest
Hayley Brock, F	
Dagny Brynjarsdottir, MF	Florida State
Kim DeCesare, F	
Becky Kaplan, F	Maryland
Stephanie McCaffrey, F	
Tiffany McCarty, F	Florida State
Ashley Meier, MF	Virginia Tech
Cassie Pecht, MF	Duke
Casey Short, D	

#### ALL-ACC FRESHMEN TEAM

Makenzy Doniak, F	Virginia
Hannah Gardner, D	North Carolina
Summer Green, F	North Carolina
McKenzie Meeham, F	Boston College
Ashley Meier, MF	Virginia Tech
Jasmine Paterson, F	Miami
Cassie Pecht, MF	Duke
Carson Pickett, MF	Florida State
Isabelle Schmid, MF	Florida State
Emily Sonnett, D	Virginia
Ashley Spivey, MF	Maryland

#### 

#### DEFENSIVE PLAYER OF THE YEAR Crystal Dunn......North Carolina

# FRESHMAN OF THE YEAR

#### Cassie Pecht......Duke

COACH	<b>OF THE</b>	YEAR
rk Krikorian		Florida State

Mark Krikorian	Florida Stat

SCHOLAR-ATHLETE OF THE YEAR Amber Brooks......North Carolina

# ACC PLAYERS OF THE WEEK

WK1	Kim DeCesare	Duke
WK2	Kelsey Wys	Florida State
WK3	Kristin Grubka	Florida State
WK4	Summer Green	North Carolina
WK5	Kelsey Wys	Florida State
	Hayley Brock	Marylamd
WK6	Hayley Brock	Maryland
WK7	Dagny Brynjarsdottir	Florida State
WK8	Laura Weinberg	Duke
WK9	Kim DeCesare	Duke
WK10	Caroline Miller	Virginia
	Stephanie McCaffrey	Boston College
WK11	Caroline Miller	

# **2012 ACC STAT LEADERS**

# **INDIVIDUAL STATISTICS -**

	DIVIDUAL STAT L GAMES	IST	ICS	-	
	TS PER GAME				
3HU ##	Player-Team		GP	No.	Avg/G
1.	Laura Weinberg-DU		23	103	4.48
2.	Caroline Miller-VA		24	95	3.96
3.	Summer Green-NC		17	62	3.65
4.	Kristen Mewis-BC		21	76	3.62
5.	Kealia Ohai-NC		17	60	3.53
6.	Shannon Mayrose-VT		20	64	3.20
7.	Makenzy Doniak-VA		24	74	3.08
8.	Katie Stengel-WF		15	45	3.00
9.	Morgan Brian-VA		15	43	2.87
10.	Kim DeCesare-DU		22	63	2.86
POIN	NTS PER GAME				
##	Player-Team	GF	G	A P	Avg/G
1.	Kristen Mewis-BC	21	16	12 44	2.10
2.	Caroline Miller-VA	24		7 47	1.96
3.	Laura Weinberg-DU	23		12 44	
4.	Kim DeCesare-DU	22		6 38	
5.	Tiffany McCarty-FS	24		5 39	
6.	Hayley Brock-MD	21		6 32	
7.	Dagny Brynjarsdottir-I				
8. 9.	Katie Stengel-WF Kealia Ohai-NC	15 17		4 22 5 23	
9. 10.	Becky Kaplan-MD	22			1.35
	,				
	LS PER GAME		<b>CD</b>		
## 1	Player-Team		GP 24	No. 20	Avg/G
1. 2.	Caroline Miller-VA Kristen Mewis-BC		24 21	20 16	0.83 0.76
2. 3.	Kinstein Mewis-DC Kim DeCesare-DU		21	16	0.78
J. 4.	Tiffany McCarty-FS		24	10	0.75
<b></b> 5.	Laura Weinberg-DU		23	16	0.70
6.	Hayley Brock-MD		21	13	0.62
7.	Katie Stengel-WF		15	9	0.60
8.	Becky Kaplan-MD		22	12	0.55
9.	Kealia Ohai-NC		17	9	0.53
10.	Dagny Brynjarsdottir-	FS	18	9	0.50
1661	STS PER GAME				
##	Player-Team		GP	No.	Avg/G
1.	Cassie Pecht-DU		23	15	0.65
2.	Kristen Mewis-BC		21	12	0.57
3.	Laura Weinberg-DU		23	12	0.52
4.	Dagny Brynjarsdottir-	FS	18	9	0.50
5.	Gilda Doria-DU		23	11	0.48
6.	Summer Green-NC		17	8	0.47
7.	Morgan Brian-VA		15	7	0.47
8.	Jessica Price-FS		24	10	0.42
9.	Ranee Premji-NC		23	9	0.39
10.	Shelli Spamer-ST		13	5	0.38
GAM	E-WINNING GOALS				
##	Player-Team		GP	No.	Avg/G
1.	Becky Kaplan-MD		22	6	0.27
2.	Dagny Brynjarsdottir-	FS	18	5	0.28
3.	Kristen Mewis-BC		21	5	0.24
4.	Hayley Brock-MD		21	5	0.24
5.	Laura Weinberg-DU		23	5	0.22
6.	Tiffany McCarty-FS		24	5	0.21
GOA	LS AGAINST AVG				
##		GP	GA	Minutes	GaAvg
1.	Adelaide Gay-NC	22	11	1599:51	0.62
2.	Kelsey Wys-FS	23	15	1945:19	0.69
3.	Danielle DeLisle-VA	24	17	1809:23	0.85
4. 5	Aubrey Bledsoe-WF	23	20	2126:04	0.85
5.	Emily Lillard-UM Rachalla Baselands MD	18 22	18	1668:34	0.97
6. 7.	Rachelle Beanlands-MD Tara Campbell-DU	22 23	23 24	1928:16 1919:38	1.07 1.13
7. 8.	Dayle Colpitts-VT	15	18	1364:13	1.13
9.	Hunter Rittgers-CU	15	22	1226:03	1.61
10.	Alexa Gaul-BC	22	37	1918:35	1.74

		_			
SAVI	E PERCENTAGE				
##	Player-Team	GP	Save		
1.	Kelsey Wys-FS	23	7.		.830
2. 3.	Emily Lillard-UM	18 22	7.		.802 .766
3. 4.	Adelaide Gay-NC Dayle Colpitts-VT	15	5.		.753
5.	Danielle DeLisle-VA	24	5		.746
6.	Aubrey Bledsoe-WF	23	5		.744
7.	Victoria Hopkins-ST	17	9		.738
8.	Rachelle Beanlands-MD		6		.726
9. 10.	Hunter Rittgers-CU	15 23	5		.725 .688
10.	Tara Campbell-DU	23	5.	5 24	.000
SAVI	ES PER GAME				
##	Player-Team		GP	No.	Avg/G
1.	Victoria Hopkins-ST		17	96	5.65
2.	Emily Lillard-UM		18	73	4.06
3. 4.	Hunter Rittgers-CU Dayle Colpitts-VT		15 15	58 55	3.87 3.67
5.	Kelsey Wys-FS		23	73	3.17
6.	Alexa Gaul-BC		22	62	2.82
7.	Rachelle Beanlands-MD		22	61	2.77
8.	Aubrey Bledsoe-WF		23	58	2.52
9.	Tara Campbell-DU		23	53	2.30
10.	Danielle DeLisle-VA		24	50	2.08
SHU	TOUTS PER GAME				
##	Player-Team		GP Sh	utouts	Sho/G
1.	Dayle Colpitts-VT		15	7	0.47
2.	Emily Lillard-UM		18	8	0.44
3.	Kelsey Wys-FS		23	10	0.43
4. 5.	Aubrey Bledsoe-WF Danielle DeLisle-VA		23 24	8 6	0.35 0.25
5. 6.	Hunter Rittgers-CU		15	3	0.20
7.	Adelaide Gay-NC		22	4	0.18
8.	Rachelle Beanlands-MD		22	4	0.18
9.	Alexa Gaul-BC		22	3	0.14
10.	Tara Campbell-DU		23	3	0.13
TE	AM STATISTICS	- A	LLG	AME	S
SHO		11	LL G		0
##	Team		GP	No.	Avg/G
1.	Virginia		24	453	18.88
2.	Duke		23	450	19.57
3. 4.	North Carolina Florida State		23 24	408 <b>394</b>	17.74 <b>16.42</b>
<b>4.</b> 5.	Boston College		24 22	378	17.18
6.	Maryland		23	338	14.70
7.	Wake Forest		23	313	13.61
8.	Virginia Tech		20	282	14.10
9.	Miami		20	267	13.35
10. 11.	Clemson NC State		18 19	228 214	12.67 11.26
11.	INC State		19	214	11.20
POI	NTS				
##	Team		GP	No.	Avg/G
1.	Duke		23	207	9.00
2.	Virginia		24	196	8.17
3. 4.	North Carolina Florida State		23 24	178 173	7.74 <b>7.21</b>
5.	Boston College		22	142	6.45
6.	Maryland		23	139	6.04
7.	Wake Forest		23	107	4.65
8.	Virginia Tech		20	103	5.15
9. 10.	NC State		19	72	3.79
10.	Miami Clemson		20 18	68 50	3.40 2.78
	Ciemson		10	50	2.70
GOA	LS PER GAME				
##	Team		GP	No.	Avg/G
1.	Duke		23	65	2.83
2. 3.	Virginia North Carolina		24 23	66 55	2.75 2.39
3. 4.	Boston College		23 22	55 51	2.39
5.	Florida State		24	55	2.22
6.	Maryland		23	45	1.96
7.	Virginia Tech		20	37	1.85
8. 9.	Wake Forest		23	36	1.57
9. 10.	NC State Miami		19 20	23 24	1.21 1.20
11.	Clemson		18	17	0.94

ASSI	STS PER GAME				
##	Team		GP	No.	Avg/G
1.	Duke		23	77	3.35
2.	North Carolina		23	68	2.96
3.	Virginia		24	64	2.67
4.	Florida State		24	63	2.62
5. 6.	Maryland Reaton College		23 22	49 40	2.13 1.82
6. 7.	Boston College Wake Forest		22 23	40 35	1.82
8.	Virginia Tech		20	29	1.32
9.	NC State		19	26	1.45
10.	Miami		20	20	1.00
11.	Clemson		18	16	0.89
GOA	LS ALLOWED				
##	Team		GP	No.	Avg/G
1.	Florida State		24	15	0.62
2.	North Carolina		23	17	0.74
3.	Virginia Tech		20	20	1.00
4.	Wake Forest		23	20	0.87
5.	Miami		20	20	1.00
6.	Virginia		24	21	0.88
7.	Maryland		23	24	1.04
8.	Duke		23	25	1.09
9.	Clemson		18	37	2.06
10.	Boston College		22	39	1.77
11.	NC State		19	45	2.37
	LS AGAINST AVERAG				
##	Team	GP	GA	Minutes	GaAvg
1.	Florida State	24	15	2188:59	0.62
2.	North Carolina	23	17	2160:25	0.71
3.	Wake Forest	23	20	2130:52	0.84
4. 5.	Virginia Miami	24 20	21 19	2185:02 1895:36	0.86 0.90
5. 6.	Virginia Tech	20	20	1895.50	0.90
7.	Maryland	23	20	2135:19	1.01
8.	Duke	23	25	2126:54	1.06
9.	Boston College	22	39	2050:00	1.71
10.	Clemson	18	37	1682:03	1.98
11.	NC State	19	45	1710:00	2.37
SAVI	R <b>S</b>				
##	Team		GP	No.	Avg/G
1.	NC State		19	125	6.58
2.	Miami		20	78	3.90
3.	Florida State		24	78	3.25
4.	Maryland		23	75	3.26
5.	Clemson		18	74	4.11
6.	Virginia Tech		20	73	3.65
7.	Boston College		22	70	3.18
8.	Virginia		24	64	2.67
9.	Wake Forest		23	60	2.61
10.	Duke		23	58	2.52
11.	North Carolina		23	52	2.26
	TOUTS				
##	Team			nutouts	Avg/G
1.	Florida State		24	17	0.71
2.	Virginia Tech		20	12	0.60
3.	Virginia Miami		24 20	12	0.50
4.			20	11	0.55 0.43
5			22		0.40
5. 6	North Carolina		23 23	10	
6.	North Carolina Wake Forest		23	9	0.39
6. 7.	North Carolina Wake Forest Duke		23 23	9 6	0.39 0.26
6. 7. 8.	North Carolina Wake Forest Duke Maryland		23	9 6 6	0.39 0.26 0.26
6. 7.	North Carolina Wake Forest Duke Maryland Clemson		23 23 23	9 6	0.39 0.26
6. 7. 8. 9.	North Carolina Wake Forest Duke Maryland		23 23 23 18 22	9 6 5	0.39 0.26 0.26 0.28 0.23
6. 7. 8. 9. 10.	North Carolina Wake Forest Duke Maryland Clemson Boston College		23 23 23 18	9 6 5 5	0.39 0.26 0.26 0.28
6. 7. 8. 9. 10.	North Carolina Wake Forest Duke Maryland Clemson Boston College		23 23 23 18 22	9 6 5 5	0.39 0.26 0.26 0.28 0.23
6. 7. 8. 9. 10.	North Carolina Wake Forest Duke Maryland Clemson Boston College		23 23 23 18 22	9 6 5 5	0.39 0.26 0.26 0.28 0.23
6. 7. 8. 9. 10.	North Carolina Wake Forest Duke Maryland Clemson Boston College		23 23 23 18 22	9 6 5 5	0.39 0.26 0.26 0.28 0.23
6. 7. 8. 9. 10.	North Carolina Wake Forest Duke Maryland Clemson Boston College		23 23 23 18 22	9 6 5 5	0.39 0.26 0.26 0.28 0.23

# **2013 OPPONENT INFO**

Opponents Date, Site	Coach School Rec., Yrs.	2012 Record Overall	2012 Conference Finish, Record	Series Record Last Meeting	Starters Back/Lost	Letterwinners Back/Lost	SID, Telephone, Web Site
Oregon State Aug. 23, Home	Linus Rhode 60-34-10, 5 years	11-6-3	Pac-12 6th, 3-5-3	FSU leads 2-0-1 2011 - FSU 1, OSU 0	7/4	n/a	Matt Franzblau (541) 737-3720 www.osubeavers.com
Auburn Aug. 25, Home	Karen Hoppa 164-111-24, 14 years	13-11-1	Southeastern 2nd West, 7-6-0	FSU leads 8-2-0 2010 - AU 3, FSU 2 (2 OT)	5/6	11/9	Matt Crouch (334) 844-9800 www.auburntigers.com
Florida Aug. 30, Away	Becky Burleigh 319-85-27, 18 years	19-5-1	Southeastern 1st East, 11-2-0	Florida leads 11-9-0 2012 - FSU 1, UF 0	6/5	18/7	Mary Howard (352) 375-4683 x6110 www.gatorzone.com
UCF Sept. 1, Home	Tiffany Roberts Sahaydak First Season	17-5-2	Conference USA 3rd, 8-3-0	FSU leads 9-3-1 2012 - FSU 1, UCF 0	7/4	13/-	Jenna Marina (407) 823-2464 www.ucfathletics.com
Oklahoma State Sept. 6, Home	Colin Carmichael 127-35-22, 8 years	11-6-3	Big 12 7th, 1-4-3	First Meeting	8/3	14/11	Wade McWhorter (405) 744-7853 www.okstate.com
Oklahoma Sept. 8, Home	Matt Potter First Season	7-9-4	Big 12 5th, 3-3-2	First Meeting	5/7	7/10	Makayla Hipke (405) 325-8372 www.soonersports.com
Wake Forest Sept. 12, Away	Tony da Luz 205-114-31, 16 years	14-6-3	Atlantic Coast T-2nd, 6-3-1	WF leads 11-9-4 2012 - FSU 1, WF 0	7/4	16/7	Alex Botoman (336) 758-4196 www.wakeforestsports.com
Duke Sept. 15, Away	Robbie Church 150-87-30, 12 years	15-6-2	Atlantic Coast 6th, 5-3-2	Series tied 8-8-4 2012 - FSU 1, DU 0	7/4	22/7	Lindy Brown (919) 684-2664 www.goduke.com
North Carolina Sept. 18, Home	Anson Dorrance 743-49-29, 34 years	15-5-3	Atlantic Coast T-2nd, 6-3-1	UNC leads 24-4-2 2012 - FSU 1, UNC 0	8/3	22/11	Dave Lohse (919) 962-7257 www.goheels.com
NC State Sept. 22, Home	Tim Santoro First Season	5-14-0	Atlantic Coast 11th, 0-10-0	FSU leads 13-3-2 2012 - FSU 2, NCS 0	9/2	19/8	Mark Kimmel (919) 515-1183 www.gopack.com
Miami Sept. 26, Home	Mary-Frances Monroe First Season	9-7-4	Atlantic Coast 7th, 4-4-2	FSU leads 12-3-0 2012 - UM 1, FSU 0	7/4	n/a	Camron Ghorbi (305) 284-3230 www.hurricanesports.com
Clemson Sept. 29, Away	Eddie Radwanski 12-22-2, 2 years	6-10-2	Atlantic Coast 10th, 1-9-0	FSU leads 14-7-2 2011 - FSU 7, CU 0	9/2	18/4	Libby Kehn (864) 656-4218 www.clemsontigers.com
Boston College Oct. 3, Home	Alison Foley 212-103-32, 15 years	11-8-3	Atlantic Coast T-8th, 4-5-1	FSU leads 9-1-2 2012 - BC 3, FSU 2; FSU 4, BC 0 (ACC)	8/3	n/a	Stephanie Tunnera (617) 552-0524 www.bceagles.com
Syracuse Oct. 10, Away	Phil Wheddon 32-46-15, 5 years	9-7-2	Big East 3rd American, 6-3-1	FSU leads 1-0-0 1998 - FSU 3, SU 2	7/4	10/11	Susie Mehringer (315) 443-2608 www.suathletics.com
Pittsburgh Oct. 13, Home	Greg Miller 7-10-2, 1 year	7-10-2	Big East 6th American, 2-6-2	First Meeting	9/2	9/10	Greg Hotchkiss (412) 648-8240 www.pittsburghpanthers.com
Maryland Oct. 20, Home	Jonathan Morgan 14-7-2, 1 year	14-7-2	Atlantic Coast T-2nd, 6-3-1	FSU leads 12-8-1 2012 - FSU 1, MD 0	n/a	n/a	Patrick Fischer (301) 314-7062 www.umterps.com
Virginia Tech Oct. 24, Away	Charles Adair 27-14-2, 2 years	13-6-1	Atlantic Coast T-8th, 4-5-1	FSU leads 11-0-1 2012 - FSU 1, VT 0	7/4	n/a	Jason Krech (540) 231-1494 www.hokiesports.com
Virginia Oct. 27, Away	Steve Swanson 188-69-34, 13 years	18-5-1	Atlantic Coast T-2nd, 6-3-1	UVa leads 17-3-4 2012 - FSU 1, UVa 0 (OT); UVa 4, FSU 2 (ACC)	8/3	17/7	Steve Kirkland (434) 982-5535 www.virginiasports.com
Notre Dame Oct. 31, Home	Randy Waldrum 279-50-16, 14 years	16-6-2	Big East T-1st National, 8-1-1	ND leads 3-2-0 2012 - FSU 1, ND 0	10/1	18/1	Chris Masters (574) 631-8032 www.und.com

# **ALL-TIME OPPONENT RECORDS**

ALABAMA-BIRMINGHAM
<b>APPALACHIAN STATE</b>
ARIZONA STATE         2-0           Home 1-0 • Away 1-0 • Neutral 0-0         2004 - FLORIDA ST. 3, Arizona State 2           2006 - Florida St. 1, ARIZONA STATE 0 (ot)
ARKANSAS         2-0           Home 1-0 • Away 1-0 • Neutral 0-0         2010 - FLORIDA ST. 1, Arkansas 0 (ot)           2012 - Florida St. 1, ARKANSAS 0
AUBURN         8-2           Home 4-0 • Away 3-1 • Neutral 1-1         1995 - Auburn 1, Florida St. 0 (at Athens, Ga.)           1998 - FLORIDA ST. 6, Auburn 1         1999 - Florida St. 4, AUBURN 0           2001 - Florida St. 1, Auburn 0 (NCAA - Clemson, S.C.)         2002 - FLORIDA ST. 2, Auburn 1 (NCAA)           2003 - FLORIDA ST. 2, Auburn 1 (NCAA)         2007 - FLORIDA ST. 3, Auburn 0           2008 - Florida St. 1, AUBURN 0         2008 - Florida St. 1, AUBURN 0           2008 - Florida St. 1, AUBURN 0 (NCAA)         2010 - AUBURN 3, Florida St. 2 (2ot)
<ul> <li>BOSTON COLLEGE</li></ul>
CALIFORNIA         3-0           Home 3-0 • Away 0-0 • Neutral 0-0         3005 - FLORIDA ST. 2, California 1 (NCAA)           2006 - FLORIDA ST. 3, California 1 (NCAA)         3009 - FLORIDA ST. 3, California 0 (NCAA)
UCLA
CAL STATE FULLERTON
CAL STATE NORTHRIDGE
UCF

2008 - FLORIDA ST. 5, UCF 0 2009 - UCF 1, Florida St. 0 (20t) 2010 - FLORIDA ST. 3, UCF 1 2012 - Florida St. 1, UCF 0

#### **THE CITADEL Home 1-0 • Away 0-0 • Neutral 0-0** 2005 - FLORIDA ST. 5, Citadel 0

CLEMSON ..... Home 7-2-1 • Away 6-5 • Neutral 1-0-1 1995 - CLEMSON 6, Florida St. 0 1996 - FLORIDA ST. 1, Clemson 0 1997 - CLEMSON 2, Florida St. 1 1998 - Clemson 2, FLORIDA ST. 0 1999 - CLEMSON 4. Florida St. 0 2000 - Clemson 3, FLORIDA ST, 2 2000 - CLEMSON 2, Florida St. 0 (NCAA) 2001 - Florida St. 3, CLEMSON 2 2001 - CLEMSON 1, Florida St. 0 (NCAA) 2002 - FLORIDA ST. 4, Clemson 3 (ot) 2003 - Florida St. 1, CLEMSON 0 2004 - FLORIDA ST. 2, Clemson 1 2004 - Clemson 2, Florida St. 2 (2ot ACC - Cary, N.C.) 2005 - Florida St. 3, CLEMSON 0 2005 - Florida St. 4, Clemson 0 (ACC - Cary, N.C.) 2006 - FLORIDA ST. 0, Clemson 0 (2ot) 2006 - FLORIDA ST. 2, Clemson 1 (NCAA) 2007 - Florida St. 2, CLEMSON 0 2008 - FLORIDA ST. 4, Clemson 0 2009 - Florida St. 5, CLEMSON 1 2010 - FLORIDA ST. 3, Clemson 0 2011 - Florida St. 6, CLEMSON 2 2012 - FLORIDA ST. 7, Clemson 0

2012 - FLORIDA ST. 4, College of Charleston 0

#### 

 DARTMOUTH
 1-0

 Home 1-0 • Away 0-0 • Neutral 0-0
 2003 - FLORIDA ST. 5, Dartmouth 0 (NCAA)

 DUKE
 8-8-4, 6-8-4

Home 6-3 • Away 0-5-4 • Neutral 2-0 1995 - Duke 2, FLORIDA ST. 0 1996 - DUKE 3. Florida St. 0 1997 - Duke 3, FLORIDA ST. 2 (ot) 1998 - DUKE 0, Florida St. 0 (2 ot) 1999 - Duke 3, FLORIDA ST. 1 2000 - DUKE 3, Florida St. 2 2001 - FLORIDA ST. 3, Duke 2 (ot) 2002 - DUKE 1, Florida St. 1 (2 ot) 2003 - FLORIDA ST. 3. Duke 0. 2004 - DUKE 2, Florida St. 0 2005 - FLORIDA ST. 2, Duke 1 (20t) 2006 - DUKE 3, Florida St. 1 2006 - Florida St. 2, Duke 0 (ACC - Cary, N.C.) 2007 - Florida St. 1, DUKE 1 (20t) 2008 - FLORIDA ST. 5, Duke 2 2009 - Florida St. 0, DUKE 0 (20t) 2009 - Florida St. 2, Duke 0 (ACC - Cary, N.C.) 2010 - FLORIDA ST. 3, Duke 1 2011 - DUKE 2. Florida St. 1 2012 - FLORIDA ST. 1. Duke 0

EAST CAROLINA ..... Home 0-0 • Away 1-0 • Neutral 0-0

**PAGE 53** 

1996 - Florida St. 1, EAST CAROLINA 0

**ELON COLLEGE** ..... **Home 1-0 • Away 0-0 • Neutral 0-0** 1997 - FLORIDA ST. 3, Elon 0

.....1-0

**2013 SEMINOLE SOCCER** 

.1-0

.....2-1

FLORIDA
Home 4-5 • Away 5-6 • Neutral 0-0
1995 - FLORIDA 4, Florida St. 0
1996 - Florida 3, FLORIDA ST. 0
1997 - FLORIDA 6, Florida St. 0
1998 - Florida 2, FLORIDA ST. 0
1999 - FLORIDA 5, Florida St. 1
2000 - FLORIDA ST. 3, Florida 2
2000 - Florida St. 2, FLORIDA 1 (NCAA)
2001 - FLORIDA 2, Florida St. 0
2002 - FLORIDA ST. 2, Florida 1
2003 - FLORIDA 2, Florida St. 0
2003 - Florida St. 2, FLORIDA 1 (NCAA)
2004 - Florida 2, FLORIDA ST. 1
2005 - Florida St. 4, FLORIDA 2
2006 - FLORIDA ST. 1, Florida 0
2007 - FLORIDA 2, Florida St. 1
2008 - Florida 1, FLORIDA ST. 0
2009 - Florida St. 1, FLORIDA 0 (ot)
2010 - Florida 2, FLORIDA ST. 1 (ot)
2011 - Florida St. 3, FLORIDA 2
2012 - FLORIDA ST. 1, Florida 0
FLORIDA ATLANTIC
Home 1-0 • Away 1-0 • Neutral 1-0
2003 - FLORIDA ST. 7, Florida Atlantic 0
2005 - Florida St. 3, Florida Atlantic 0 (NCAA - Gainesville, Fla.)
2006 - Florida St. 2, FLORIDA ATLANTIC 1
FLORIDA GULF COAST1-0
Home 1-0 • Away 0-0 • Neutral 0-0
2008 - FLORIDA ST. 4, Florida Gulf Coast 0
2008 - FLORIDA ST. 4, Florida Guir Coast 0
FLORIDA INTERNATIONAL
Home 4-0 • Away 2-0 • Neutral 0-0
1998 - FLORIDA ST. 1, Florida International 0 (20t)
1999 - Florida St. 3, FLORIDA INTERNATIONAL 0
2000 - FLORIDA ST. 4, Florida International 1

2000 - FLORIDA ST. 4, Florida International 1 2001 - Florida St. 4, FLORIDA INTERNATIONAL 1 2004 - FLORIDA ST. 1, Florida International 0 2008 - FLORIDA ST. 5, Florida International 0

2007 - FLORIDA ST. 10, Francis Marion 0
FURMAN

Home 2-0 • Away 0-1 • Neutral 0-0 1996 - FLORIDA ST. 4, Furman 0 1997 - FURMAN 2, Florida St. 1 1998 - FLORIDA ST. 4, Furman 2

GEORGE MASON ......2-0 Home 1-0 • Away 1-0 • Neutral 0-0 2001 - FLORIDA ST. 3, George Mason 2 2002 - Florida St. 3, GEORGE MASON 1

...... 1-0

# SEMINOLES.COM

2006 - FLORIDA ST. 2, UCF 0 2007 - Florida St. 3, UCF 3 (20t)

# **ALL-TIME OPPONENT RECORDS**

GONZAGA
ILLINOIS         2-0           Home 1-0 • Away 0-0 • Neutral 1-0         2005 - Florida St. 2, Illinois 1 (NCAA - Gainesville, Fla.)           2006 - FLORIDA ST. 1, Illinois 0 (NCAA)
IOWA STATE
<b>JACKSON STATE</b>
JACKSONVILLE
2009 - FLORIDA ST. 7, Jacksonville 0 JACKSONVILLE STATE
KANSAS       1-1         Home 1-0 • Away 0-1 • Neutral 0-0       2001 - FLORIDA ST. 4, Kansas 1         2003 - KANSAS 3, Florida St. 0       KENNESAW STATE         1-0       1-0
Home 1-0 • Away 0-0 • Neutral 0-0 2007 - FLORIDA ST. 3, Kennesaw St. 0 (NCAA)
LSU
LOUISVILLE
LOYOLA COLLEGE (MD)
LOYOLA MARYMOUNT
MARQUETTE

MARYLAND 12-8-1, 10-7-1
Home 5-5 • Away 5-3-1 • Neutral 2-0
1995 - Maryland 5, FLORIDA ST. 1
1996 - MARYLAND 2, Florida St. 0
1997 - Maryland 4, FLORIDA ST. 0
1998 - Florida St. 3, MARYLAND 2 (ot) 1999 - Maryland 1, FLORIDA ST. 0
2000 - MARYLAND 2, Florida St. 0
2001 - FLORIDA ST. 2, Maryland 0
2001 - Florida St. 7, Maryland 2 (ACC - Winston-Salem, N.C.)
2002 - Florida St. 1, MARYLAND 0
2002 - Maryland 4, FLORIDA ST. 2 (ACC)
2003 - FLORIDA ST. 2, Maryland 1
2003 - Florida St. 1, Maryland 0 (ACC - Cary, N.C.)
2004 - Florida St. 1, MARYLAND 1 (20t)
2005 - FLORIDA ST. 3, Maryland 1
2006 - Florida St. 1, MARYLAND 0
2007 - FLORIDA ST. 2, Maryland 0
2008 - Florida St. 1, MARYLAND 0 (ot)
2009 - FLORIDA ST. 2, Maryland 1
2010 - MARYLAND 2, Florida St. 1
2011 - Maryland 3, FLORIDA ST. 0
2012 - FLORIDA ST. 1, Maryland 0
MEMPHIS 1-0
Home 0-0 • Away 0-0 • Neutral 1-0
1995 - Florida St. 3, Memphis 1 (at Baton Rouge, La.)
MERCER
Home 3-0 • Away 2-0 • Neutral 0-0
1998 - Florida St. 4, MERCER 3
1999 - FLORIDA ST. 4, Mercer 1
2005 - FLORIDA ST. 2, Mercer 0
2010 - Florida St. 3, MERCER 0
2011 - FLORIDA ST. 4, Mercer 0
MIAMI
Home 6-1 • Away 6-2 • Neutral 0-0
1998 - MIAMI 4, Florida St. 2
1999 - Miami 3, FLORIDA ST. 0
2000 - Florida St. 3, MIAMI 1
2001 - FLORIDA ST. 3, Miami 1
2002 - Florida St. 2, MIAMI 1
2003 - FLORIDA ST 7, Miami 1
2004 - Florida St.1, MIAMI 0
2005 - Florida St. 3, MIAMI 1
2006 - FLORIDA ST. 2, Miami 0
2007 - FLORIDA ST. 4, Miami 1
2008 - Florida St. 2, MIAMI 0
2009 - FLORIDA ST. 4, Miami 1
2010 - Florida St. 2, MIAMI 0
2011 - FLORIDA ST. 4, Miami 2
2012 - MIAMI 1, Florida St. 0
MIDDLE TENNESSEE STATE1-0
Home 1-0 • Away 0-0 • Neutral 0-0
2010 - FLORIDA ST. 3, Middle Tennessee St. 0 (NCAA)
2010 TEORIESTOL S, Middle Telliessee St. 6 (TOTH)
MINNESOTA1-0
Home 0-0 • Away 1-0 • Neutral 0-0
2012 - Florida St. 3, MINNESOTA 2
MISSISSIPPI2-0-1
Home 2-0 • Away 0-0 • Neutral 0-0-1
1996 - Florida St. 2, Mississippi 2 (at Atlanta, Ga.)
2002 - FLORIDA ST. 2, Mississippi 0 (NCAA)
2003 - FLORIDA ST. 2, Mississippi 1
- **
MISSISSIPPI VALLEY STATE
Home 1-0 • Away 0-0 • Neutral 1-0
2008 - Florida St. 7, Mississippi Valley St. 0 (NCAA - Auburn, Ala.)
2012 - FLORIDA ST. 6, Mississippi Valley St. 0 (NCAA)
· · ·
MISSOURI0-1-1
Home 0-0-1 • Away 0-1 • Neutral 0-0
2000 - MISSOURI 2, Florida St. 1
2002 - FLORIDA ST. 2, Missouri 2 (2ot)

	NEBRASKA 6, Florida St. 0
NEW	MEXICO1-
	e 1-0 • Away 0-0 • Neutral 0-0
2011 -	FLORIDA ST. 1, New Mexico 0
NOR	ГН CAROLINA 4-24-2, 3-14-
	e 2-7 • Away 2-7-2 • Neutral 0-10
	NORTH CAROLINA 3, Florida St. 1 (ot)
	North Carolina 9, Florida St. 0 (ACC - College Park, Md.)
	North Carolina 9, FLORIDA ST. 0 North Carolina 7, Florida St. 1 (ACC - Clemson, S.C.)
	NORTH CAROLINA 9, Florida St. 0
1997 -	North Carolina 5, Florida St. 0 (ACC - Winston-Salem, N.C.
	North Carolina 7, FLORIDA ST. 0
	North Carolina 9, Florida St. 0 (Winston-Salem, N.C.) NORTH CAROLINA 4, Florida St. 0 (ACC)
	FLORIDA ST. 3, North Carolina 2 (20t)
	North Carolina 3, Florida St. 0 (ACC - Durham, N.C.)
	NORTH CAROLINA 4, Florida St. 1
	North Carolina 4, Florida St. 0 (ACC - Winston-Salem, N.C.
	North Carolina 5, FLORIDA ST. 1 NORTH CAROLINA 1, Florida St. 0
	North Carolina 3, Florida St. 2 (ACC - Cary, N.C.)
	North Carolina 4, FLORIDA ST. 0
	North Carolina 4, FLORIDA ST. 1
	Florida St. 1, NORTH CAROLINA 1 (20t, NCAA) NORTH CAROLINA 2, Florida St. 1
	North Carolina 2, Florida St. 1 (ot, ACC - Cary, N.C.)
	North Carolina 2, FLORIDA ST. 1 (ot)
	North Carolina 1, Florida St. 0 (ACC - Lake Buena Vista, Fla
	Florida St. 2, NORTH CAROLINA 2 (20t)
	FLORIDA ST. 3, North Carolina 2 (20t) North Carolina 3, Florida St. 0 (ACC - Cary, N.C.)
	NORTH CAROLINA 1, Florida St. 0
	North Carolina 2, FLORIDA ST. 0
2011	Florida St. 1, NORTH CAROLINA 0 (20t, ACC 1st Rd)
	Florida St. 1, NORTH CAROLINA 0
2012 -	Florida St. 1, NORTH CAROLINA 0
2012 - UNC Home	Florida St. 1, NORTH CAROLINA 0 CHARLOTTE0- : 0-0 • Away 0-0 • Neutral 0-1
2012 - UNC Home	Florida St. 1, NORTH CAROLINA 0 CHARLOTTE
2012 - UNC Home 2002 -	Florida St. 1, NORTH CAROLINA 0 CHARLOTTE
2012 - UNC Home 2002 - UNC	Florida St. 1, NORTH CAROLINA 0 CHARLOTTE
2012 - UNC Home 2002 - UNC Home	Florida St. 1, NORTH CAROLINA 0 CHARLOTTE
2012 - UNC Home 2002 - UNC Home 1997 -	Florida St. 1, NORTH CAROLINA 0 CHARLOTTE
2012 - UNC Home 2002 - UNC Home 1997 -	Florida St. 1, NORTH CAROLINA 0 CHARLOTTE
2012 - UNC 2002 - UNC Home 1997 - NC S Home 1995 -	Florida St. 1, NORTH CAROLINA 0 CHARLOTTE
2012 - UNC Home 2002 - UNC Home 1997 - NC S Home 1995 - 1996 -	Florida St. 1, NORTH CAROLINA 0 CHARLOTTE
2012 - UNC Home 2002 - UNC Home 1997 - NC S Home 1995 - 1996 - 1997 -	Florida St. 1, NORTH CAROLINA 0 CHARLOTTE
2012 - UNC Home 2002 - UNC Home 1997 - 1996 - 1997 - 1998 -	Florida St. 1, NORTH CAROLINA 0 CHARLOTTE
2012 - UNC Home 1997 - NC S Home 1995 - 1996 - 1997 - 1998 - 1999 -	Florida St. 1, NORTH CAROLINA 0 CHARLOTTE
2012 - UNC Home 2002 - UNC Home 1997 - 1996 - 1997 - 1998 - 1999 - 2000 - 2001 -	Florida St. 1, NORTH CAROLINA 0 CHARLOTTE
2012 - UNC Home 2002 - UNC Home 1997 - 1995 - 1995 - 1996 - 1997 - 1998 - 1999 - 2000 - 2001 - 2002 -	Florida St. 1, NORTH CAROLINA 0 CHARLOTTE
2012 - UNC Home 2002 - UNC Home 1997 - 1995 - 1996 - 1997 - 1998 - 1998 - 2000 - 2001 - 2002 - 2003 -	Florida St. 1, NORTH CAROLINA 0 CHARLOTTE
2012 - UNC Home 2002 - UNC Home 1997 - 1995 - 1996 - 1997 - 1998 - 1999 - 2000 - 2000 - 2000 - 2000 - 2000 - 2000 -	Florida St. 1, NORTH CAROLINA 0 CHARLOTTE
2012 - UNC Home 2002 - UNC Home 1997 - 1995 - 1996 - 1997 - 1998 - 1997 - 1998 - 2000 - 2001 - 2002 - 2001 - 2002 - 2003 - 2004 - 2005 -	Florida St. 1, NORTH CAROLINA 0 CHARLOTTE
2012 - UNC Home 2002 - UNC Home 1997 - 1996 - 1997 - 1998 - 1999 - 2001 - 2000 - 2000 - 2000 - 2003 - 2006 - 2006 - 2006 - 2007 -	Florida St. 1, NORTH CAROLINA 0 CHARLOTTE
2012 - UNC Home 2002 - UNC Home 1997 - 1996 - 1997 - 1998 - 2001 - 2000 - 2000 - 2000 - 2000 - 2004 - 2006 - 2006 - 2006 - 2007 -	Florida St. 1, NORTH CAROLINA 0 CHARLOTTE
2012 - UNC Home 2002 - UNC Home 1997 - 1996 - 1995 - 1997 - 1998 - 1999 - 2001 - 2001 - 2002 - 2002 - 2002 - 2002 - 2002 - 2003 - 2004 - 2005 - 2004 - 2007 - 2007 - 2007 -	Florida St. 1, NORTH CAROLINA 0 CHARLOTTE
2012 - UNC Home 2002 - UNC Home 1997 - NCS Home 1995 - 1996 - 1997 - 1998 - 1999 - 2000 - 2001 - 2003 - 2004 - 2003 - 2004 - 2005 - 2006 - 2007 - 2008 - 200	Florida St. 1, NORTH CAROLINA 0 CHARLOTTE

....0-1

NEBRASKA .....

#### 

# 2013 SEMINOLE SOCCER

# 6 COLLEGE CUPS (2003, 2005, 2006, 2007, 2011, 2012) ~ 2007 NATIONAL FINALISTS

# **ALL-TIME OPPONENT RECORDS**

NOTRE DAME2-3, 0-0	2000 - FLORIDA ST. 2, USF 1 (20t)
Home 1-1 • Away 0-1 • Neutral 1-1	2001 - Florida St. 1, USF 0
2006 - Notre Dame 2, Florida St. 1 (NCAA - Cary, N.C.)	2002 - FLORIDA ST. 3, USF 2
2007 - Florida St. 3, Notre Dame 2 (NCAA - College Station, Texas)	2003 - Florida St. 3, USF 0
2008 - NOTRE DAME, 2, Florida St. 0 (NCAA)	2004 - FLORIDA ST. 2, USF 0
2009 - Notre Dame 2, FLORIDA ST. 0 (NCAA)	2010 - FLORIDA ST. 2, USF 1 (NCAA)
2012 - FLORIDA ST. 1, Notre Dame 0 (NCAA)	
	STANFORD0-2
OHIO STATE0-1	Home 0-0 • Away 0-1 • Neutral 0-1
Home 0-0 • Away 0-0 • Neutral 0-1	2010 - STANFORD 5, Florida St. 0 (NCAA)
2000 - Ohio St. 2, Florida St. 1 (at Columbia, Mo.)	2011 - Stanford 3, Florida St. 0 (NCAA - Kennesaw, Ga.)
OREGON	STETSON
Home 1-0 • Away 1-0 • Neutral 0-0	Home 4-0 • Away 3-0 • Neutral 0-0
2000 - Florida St. 1, OREGON 0	1997 - FLORIDA ST. 3, Stetson 0
2002 - FLORIDA ST. 2, Oregon 1	1998 - Florida St. 4, STETSON 0
	1999 - Florida St. 4, STETSON 0
OREGON STATE	2004 - FLORIDA ST. 1, Stetson 0 (ot)
Home 0-0-1 • Away 2-0 • Neutral 0-0	2006 - FLORIDA ST. 2, Stetson 1
2000 - Florida St. 2, OREGON ST. 1	2009 - Florida St. 3, STETSON 0 2010 - FLORIDA ST. 6, Stetson 0
2002 - FLORIDA ST. 0, Oregon St. 0 (20t) 2011 - Florida St. 1, OREGON ST. 0	2010 - PLOKIDA 31. 0, Stelson 0
corr - Fiolida St. 1, OKESON S1. 0	SYRACUSE1-0, 0-0
PENN STATE	Home 0-0 • Away 0-0 • Neutral 1-0
Home 1-1 • Away 1-0 • Neutral 0-1	1998 - Florida St. 3, Syracuse 2 (at Athens, Ga.)
2003 - Penn St. 2, FLORIDA ST. 1	
2008 - Florida St. 4, PENN ST. 1	TENNESSEE1-1
2009 - FLORIDA ST. 2, Penn St. 1	Home 1-0 • Away 0-1 • Neutral 0-0
2012 - Penn St. 2, Florida St. 1 (ot, NCAA - San Diego, Calif.)	1996 - FLORIDA ST. 5, Tennessee 0
	1997 - TENNESSEE 4, Florida St. 1
PORTLAND2-3	
Home 1-0 • Away 0-2 • Neutral 1-1	TEXAS
2001 - Portland 3, Florida St. 1 (at Winston-Salem, N.C.)	Home 1-0 • Away 0-0 • Neutral 0-0
2006 - FLORIDA ST. 2, Portland 1	2007 - FLORIDA ST. 4, Texas 0 (NCAA)
2007 - PORTLAND 2, Florida St. 1 (ot)	
2011 - PORTLAND 2, Florida St. 1	TEXAS A&M
2011 - Florida St. 3, Portland 1 (NCAA - Memphis, Tenn.)	Home 3-0 • Away 0-1 • Neutral 0-0
	1999 - TEXAS A&M 2, Florida St. 1
SAMFORD	2000 - FLORIDA ST. 4, Texas A&M 1 2009 - FLORIDA ST. 2, Texas A&M 1 (20t, NCAA)
Home 1-0 • Away 0-0 • Neutral 0-0 2011 - FLORIDA ST. 2, Samford 0 (NCAA)	2009 - FLORIDA ST. 2, Texas A&M T (201, NCAA) 2012 - FLORIDA ST. 4, Texas A&M 0 (NCAA)
2011 - FLORIDA ST. 2, Sattilord 0 (INCAA)	2012 - PLOKIDA 31. 4, Texas Adm 0 (NCAA)
SAN DIEGO STATE1-0	TEXAS TECH
Home 0-0 • Away 0-0 • Neutral 1-0	Home 1-0 • Away 0-0 • Neutral 0-0
2003 - Florida St. 6, San Diego St. 1 (at Lawrence, Kan.)	2012 - FLORIDA ST. 3, Texas Tech 2 (2ot, NCAA)
SANTA CLARA0-1	TROY1-0
Home 0-0 • Away 0-0 • Neutral 0-1	Home 1-0 • Away 0-0 • Neutral 0-0
2001 - Santa Clara 4, Florida St. 1 (at Winston-Salem, N.C.)	2007 - FLORIDA ST. 8, Troy 0
SOUTH ALABAMA	VIRGINIA
Home 3-0 • Away 2-0 • Neutral 0-0	Home 2-6-2 • Away 0-8-1 • Neutral 1-3-1
1996 - Florida St. 3, SOUTH ALABAMA 0	1995 - VIRGINIA 6, Florida St. 0
1997 - FLORIDA ST. 2, South Alabama 1	1996 - Virginia 3, FLORIDA ST. 1
1999 - FLORIDA ST. 5, South Alabama 1	1997 - VIRGINIA 2, Florida St. 1 1998 - Virginia 4, ELORIDA ST. 3 (ot)
2000 - Florida St. 2, SOUTH ALABAMA 0	1998 - Virginia 4, FLORIDA ST. 3 (ot) 1998 - Virginia 2, Florida St. 0 (ACC, Orlando, Fla.)
2009 - FLORIDA ST. 8, South Alabama 0	1998 - Virginia 2, Florida St. 0 (ACC - Orlando, Fla.) 1999 - VIRGINIA 1, Florida St. 0
SOUTH CAROLINA0-0-1	2000 - Virginia 1, FLORIDA ST. 0
Home 0-0 • Away 0-0 • Neutral 0-0-1	2000 - Virginia I, Florida St. 0 2001 - VIRGINIA 3, Florida St. 2
2008 - Florida St. 3, South Carolina 3 (20t, at Auburn, Ala.)	2001 - Vikon Vikon S, Fionda St. 2 2001 - Florida St. 0, Virginia 0 (40t, ACC - Winston-Salem, N.C.)
	2002 - Virginia 2, FLORIDA ST. 1
SOUTHEASTERN LOUISIANA 1-0	2003 - VIRGINIA 3, Florida St. 2
Home 1-0 • Away 0-0 • Neutral 0-0	2004 - Virginia 1, FLORIDA ST. 0
2009 - FLORIDA ST. 4, SE Louisiana 1 (NCAA)	2005 - VIRGINIA 1, Florida St. 0
· /	2005 - Virginia 2, Florida St. 0 (ACC - Cary, N.C.)
	2006 - FLORIDA ST. 0, Virginia 0 (20t)
SOUTHERN CALIFORNIA2-2	ACCEPTED AND CONTRACTOR
Home 1-1 • Away 1-0 • Neutral 0-1	2007 - Florida St. 1, VIRGINIA 1 (20t)
	2007 - Florida St. 1, VIRGINIA 1 (20t) 2008 - Virginia 1, FLORIDA ST. 0
Home 1-1 • Away 1-0 • Neutral 0-1	
Home 1-1 • Away 1-0 • Neutral 0-1 2003 - Southern California 2, FLORIDA ST. 1	2008 - Virginia 1, FLORIDA ST. 0 2009 - VIRGINIA 1, Florida St. 0 2010 - FLORIDA ST. 0, Virginia 0 (20t)
H <b>ome 1-1 • Away 1-0 • Neutral 0-1</b> 2003 - Southern California 2, FLORIDA ST. 1 2004 - FLORIDA ST. 2, Southern California 1	2008 - Virginia 1, FLORIDA ST. 0 2009 - VIRGINIA 1, Florida St. 0 2010 - FLORIDA ST. 0, Virginia 0 (20t) 2011 - VIRGINIA 4, Florida St. 3 (ot)
Home 1-1 • Away 1-0 • Neutral 0-1 2003 - Southern California 2, FLORIDA ST. 1 2004 - FLORIDA ST. 2, Southern California 1 2005 - Florida St. 4, SOUTHERN CALIFORNIA 0 2007 - Southern California 2, Florida St. 0 (NCAA - College Station, Texas)	2008 - Virginia 1, FLORIDA ST. 0 2009 - VIRGINIA 1, Florida St. 0 2010 - FLORIDA ST. 0, Virginia 0 (2ot) 2011 - VIRGINIA 4, Florida St. 3 (ot) 2011 - Florida St. 2, Virginia 1 (ACC - Cary, N.C.)
Home 1-1 • Away 1-0 • Neutral 0-1 2003 - Southern California 2, FLORIDA ST. 1 2004 - FLORIDA ST. 2, Southern California 1 2005 - Florida St. 4, SOUTHERN CALIFORNIA 0 2007 - Southern California 2, Florida St. 0 (NCAA - College Station, Texas) USF	2008 - Virginia 1, FLORIDA ST. 0 2009 - VIRGINIA 1, Florida St. 0 2010 - FLORIDA ST. 0, Virginia 0 (2ot) 2011 - VIRGINIA 4, Florida St. 3 (ot) 2011 - Florida St. 2, Virginia 1 (ACC - Cary, N.C.) 2011 - FLORIDA ST. 3, Virginia 0 (NCAA)
Home 1-1 • Away 1-0 • Neutral 0-1 2003 - Southern California 2, FLORIDA ST. 1 2004 - FLORIDA ST. 2, Southern California 1 2005 - Florida St. 4, SOUTHERN CALIFORNIA 0 2007 - Southern California 2, Florida St. 0 (NCAA - College Station, Texas) USF	2008 - Virginia 1, FLORIDA ST. 0 2009 - VIRGINIA 1, Florida St. 0 2010 - FLORIDA ST. 0, Virginia 0 (2ot) 2011 - VIRGINIA 4, Florida St. 3 (ot) 2011 - Florida St. 2, Virginia 1 (ACC - Cary, N.C.) 2011 - FLORIDA ST. 3, Virginia 0 (NCAA) 2012 - FLORIDA ST. 1, Virginia 0 (ot)
Home 1-1 • Away 1-0 • Neutral 0-1 2003 - Southern California 2, FLORIDA ST. 1 2004 - FLORIDA ST. 2, Southern California 1 2005 - Florida St. 4, SOUTHERN CALIFORNIA 0 2007 - Southern California 2, Florida St. 0 (NCAA - College Station, Texas) USF	2008 - Virginia 1, FLORIDA ST. 0 2009 - VIRGINIA 1, Florida St. 0 2010 - FLORIDA ST. 0, Virginia 0 (2ot) 2011 - VIRGINIA 4, Florida St. 3 (ot) 2011 - Florida St. 2, Virginia 1 (ACC - Cary, N.C.) 2011 - FLORIDA ST. 3, Virginia 0 (NCAA)

**PAGE 55** 

SEMINOLES.COM

GINIA TECH . ....11-0-1, 9-0 ne 5-0 • Away 4-0 • Neutral 2-0-1 - Florida St. 1, Virginia Tech 0 (at Miami, Fla.) - FLORIDA ST. 1 Virginia Tech 0 - Florida St. 3, VIRGINIA TECH 0 - FLORIDA ST. 2 Virginia Tech 1 - Florida St. 1, VIRGINIA TECH 0 - FLORIDA ST. 3, Virginia Tech 1 - Florida St. 0, Virginia Tech 0 (2ot, ACC - Cary, N.C.) - Florida St. 2, VIRGINIA TECH 1 - Florida St. 2, Virginia Tech 0 (ACC - Cary, N.C.) - FLORIDA ST. 2, Virginia Tech 0 - Florida St. 2, VIRGINIA TECH 0 - FLORIDA ST. 1, Virginia Tech 0 HINGTON STATE ne 1-0 • Away 1-0 • Neutral 0-0 - FLORIDA ST. 4, Washington St. 1 - Florida St. 1, WASHINGTON ST. 0 E FOREST 9-11-4. 7-10-1 ne 5-3 • Away 1-7-1 • Neutral 2-1-3 - WAKE FOREST 4, Florida St. 1 - Wake Forest 1, FLORIDA ST. 0 - WAKE FOREST 2, Florida St. 1 - Wake Forest 3, FLORIDA ST. 1 - WAKE FOREST 2, Florida St. 1 - FLORIDA ST. 2, Wake Forest 0 - Florida St. 1, Wake Forest 1 (20t, ACC - Durham, N.C.) - WAKE FOREST 4, Florida St. 2 - Wake Forest 3, FLORIDA ST, 2 (2ot) - WAKE FOREST 0, Florida St. 0 (20t) - Florida St. 2, Wake Forest 1 (ACC - Cary, N.C.) - FLORIDA ST. 1, Wake Forest 0 - FLORIDA ST. 4, Wake Forest 1 - Florida St. 3, WAKE FOREST 2 - Florida St. 0, Wake Forest 0 (20t, ACC - Cary, N.C.) - WAKE FOREST 3, Florida St. 2 - Florida St. 5, Wake Forest 2 (ACC - Lake Buena Vista, Fla.) - FLORIDA ST. 5, Wake Forest 0 - WAKE FOREST 3, Florida St. 0 - FLORIDA ST. 1. Wake Forest 0 (ot) - Wake Forest 3, Florida St. 1 (ACC - Cary, N.C.) - WAKE FOREST 2, Florida St. 0 - Florida St. 1, Wake Forest 1 (20t, ACC - Cary, N.C.) - FLORIDA ST. 1, Wake Forest 0 T FLORIDA ..... ne 1-0 • Away 1-0 • Neutral 0-0

**Home 1-0 • Away 1-0 • Neutral 0-0** 1995 - FLORIDA ST. 5, West Florida 1 1996 - Florida St. 4, WEST FLORIDA 1

WEST VIRGINIA ......1-0 Home 0-0 • Away 1-0 • Neutral 0-0 2003 - Florida St. 3, WEST VIRGINIA 2 (NCAA)

 WOFFORD
 1-0

 Home 1-0 • Away 0-0 • Neutral 0-0
 1997 - FLORIDA ST. 5, Wofford 1

.....1-0

WRIGHT STATE ...... Home 1-0 • Away 0-0 • Neutral 0-0 1999 - FLORIDA ST. 3, Wright St. 0

All CAPS denotes home team First record indicates all-time record vs. opponent Second record indicates ACC regular season record vs. opponent





## **CAREER RECORDS**

#### **GAME APPEARANCES**

100	Katrin Schmidt	
98	Tiffany McCarty	
97	India Trotter	
96	Amanda DaCosta	
96	Ines Jaurena	
96	Kelly Rowland	
96	Toni Pressley	
95	Tiana Brockway	
95	Becky Edwards	
95	Amber Tollefson	

# GAME STARTS

100	Katrin Schmidt05-08
96	Kelly Rowland03-06
95	Ines Jaurena
95	Tiffany McCarty
95	India Trotter
94	Tiana Brockway
94	Amanda DaCosta07-10
91	Tori Huster
90	Amber Tollefson 00-03
89	Becky Edwards 06-09

#### POINTS

0111	15
150	Tiffany McCarty (63g, 24a)
102	Cindy Schofield (40g, 22a)
94	Mami Yamaguchi (32g, 30a) 05-07
85	Jessica Price (25g, 35a)
78	Sanna Talonen (34g, 10a)07-08
75	Maren Vik Edvardsen (28g, 19a) 98-01
70	Leah Gallegos (28g, 14a) 02-04
70	Selin Kuralay (29g, 12a) 05-06
69	Camie Bybee (24g, 21a)
66	India Trotter (24g, 18a) 03-06

#### GOALS

0111	
63	Tiffany McCarty
40	Cindy Schofield
34	Sanna Talonen07-08
32	Mami Yamaguchi05-07
29	Selin Kuralay05-06
28	Leah Gallegos
28	Maren Vik Edvardsen
25	Jessica Price
24	Camie Bybee 01-04
24	India Trotter

### ASSISTS

35	Jessica Price
30	Mami Yamaguchi05-07
25	Amber Tollefson 00-03
24	Amanda DaCosta07-10
24	Tiffany McCarty
22	Cindy Schofield
21	Camie Bybee 01-04
20	Becky Edwards 06-09
20	Jez Ratliff01-04
19	Tori Huster
19	Kelly Rowland03-06
19	Lauren Switzer
19	Maren Vik Edvardsen

## **GAME-WINNING GOALS**

14	Tiffany McCarty	08-09, 11-12
12	Sanna Talonen	07-08
11	Leah Gallegos	
11	Selin Kuralay	
11	Jessica Price	08-09, 11-12
11	Cindy Schofield	
8	Amanda DaCosta	
8	Ines Jaurena	
8	Jez Ratliff	
8	Kelly Rowland	
8	India Trotter	
8	Mami Yamaguchi	
5		

#### GAME-WINNING ASSISTS

12	Jessica Price
10	Amber Tollefson
10	Mami Yamaguchi
10	Amanda DaCosta07-10
9	Kelly Rowland03-06
8	Becky Edwards 06-09
8	Tiffany McCarty

Jez Ratliff ......01-04 8

# 

# **MULTI-GOAL GAMES**

13	Tiffany McCarty	
9	Sanna Talonen	
6	Leah Gallegos	
6	Selin Kuralay	
6	Cindy Schofield	

## SHOTS

283	Tiffany McCarty (63 goals)	08-09, 11-12
218	Mami Yamaguchi (32 goals)	
207	Cindy Schofield (40 goals)	
202	Selin Kuralay (29 goals)	
197	Leah Gallegos (28 goals)	
194	India Trotter (24 goals)	
183	Camie Bybee (24 goals)	
161	Tori Huster (20 goals)	

#### **GOALKEEPING** (CAREER) MINUTES

5926	Ali Mims	01, 04-06
5904	Kelsey Wys	
	Melissa Juhl	
4449	Erin McNulty	
	Joy McKenzie	

#### WINS

51	Kelsey Wys	10-12
46	Ali Mims	01, 04-06
36	Erin McNulty	
26	Joy McKenzie	
26	Melissa Juhl	

### SAVES

297	Melissa Juhl (120 GA)	
235	Ali Mims (61 GA)	01, 04-06

225	Kelsey Wys (54 GA)1	10-12
204	Sarah Crawford (50 GA)	9-00

## **SHUTOUTS**

30.0	Kelsey Wys	10-12
	Ali Mims	
13.5	Joy McKenzie	
13.0	Melissa Juhl	
	Erin McNulty	

# **GOALS AGAINST AVERAGE**

0.70	Kate Milstead (17 GA, 2199 min) 07-08
0.82	Kesley Wys (54 GA, 5904 min)10-12
0.91	Erin McNulty (45 GA, 4449 min) 07-09
0.93	Ali Mims (61 GA, 5926 min)01, 04-06
1.06	Joy McKenzie (46 GA, 3923 min) 01-04

#### **STARTS**

68	Kelsey Wys	10-12
61	Ali Mims	01, 04-06
57	Melissa Juhl	
52	Erin McNulty	
41	Joy McKenzie	
41	Kerry York	

#### **INDIVIDUAL SEASON RECORDS** POINTS

	10	
66	Mami Yamaguchi (24g, 18a)	
42	Tiffany McCarty (18g, 10a)	
42	Jessica Price (16g, 10a)	
42	Cindy Schofield (17g, 8a)	
42	Sanna Talonen (18g, 6a)	
41	Selin Kuralay (16g, 9a)	
41	Tiffany McCarty (17g, 7a)	
39	Leah Gallegos (18g, 3a)	
39	Tiffany McCarty (17g, 5a)	
36	Cindy Schofield (15g, 6a)	
36	Sanna Talonen (16g, 4a)	
	( <u></u>	
0.11	C	

### GOALS

24	Mami Yamaguchi	
18	Leah Gallegos	
18	Tiffany McCarty	
18	Sanna Talonen	
17	Tiffany McCarty	2009 & 2012
17	Cindy Schofield	
16	Selin Kuralay	
16	Jessica Price	
16	Sanna Talonen	

#### ASSISTS

18	Mami Yamaguchi	
11	Amber Tollefson	
10	Jessica Price	
10	Katrin Schmidt	
10	Julia Schnugg	
10	Maren Vik Edvardsen	

9 Seven tied with 9 - last: Dagny Brynjarsdottir (2012)

# SHOTS ATTEMPTED

31101	I S AT LEWIF LED		
109	Leah Gallegos (18 goals)	2003	
108	Selin Kuralay (13 goals)	2006	
108	Mami Yamaguchi (24 goals)	2007	
94	Selin Kuralay (16 goals)	2005	
80	Tiffany McCarty (18 goals)	2011	
75	Cindy Schofield (15 goals)	2002	
73	Camie Bybee (8 goals)	2003	
73	Tiffany McCarty (11 goals)	2008	
69	Kelly Rowland (5 goals)	2006	
69	Cindy Schofield (17 goals)	2001	
	, , , , ,		
SHOTS ON GOAL			
60	Leah Gallegos (18 goals)	2003	
60	Leah Gallegos (18 goals)	2003	

60	Leah Gallegos (18 goals)	2003
50	Mami Yamaguchi (24 goals)	2007
49	Tiffany McCarty (18 goals)	2011
48	Tiffany McCarty (17 goals)	2009
47	Cindy Schofield (15 goals)	2002
42	Cindy Schofield (17 goals)	2001
39	Selin Kuralay (16 goals)	2005
39	Tiffany McCarty (11 goals)	2008
38	Selin Kuralay (13 goals)	

# SEMINOLE RECORDS

#### **GAME-WINNING GOALS**

8	Jessica Price	.2009
7	•	
6		
6	5	
6	Cindy Schofield	
6	Sanna Talonen	

#### GAME-WINNING ASSISTS

7	Jessica Price	2012
5	Becky Edwards	2006
5	Amber Tollefson	2002
4	Amanda DaCosta	2008
4	Jamia Fields	2012
4	Jessica Price	2011
4	Kelly Rowland	2004
4	Lauren Switzer	2009
4	Maren Vik Edvardsen	2001
4	Mami Yamaguchi	2005

#### **MULTI-GOAL GAMES**

5	Leah Gallegos	2003
	Selin Kuralay	
	Sanna Talonen	
5	Mami Yamaguchi	

#### **GOALKEEPING** (SEASON) MINUTES

INUIES		
2355:28	Ali Mims	
2309:43	Erin McNulty	
2273:02	Sarah Crawford	
2188:58	Ali Mims	

#### SAVES

2139:29

155	Melissa Juhl	1995
139	Sarah Crawford	
108	Jamie Gurtov	
98	Kerry York	
91	Kelsey Wys	2010

Erin McNulty......2009

#### **SHUTOUTS**

12.0	Kelsey Wys	2010
11.0	Ali Mims	
10.0	Kate Milstead	
10.0	Kelsey Wys	2012
8.0	Erin McNulty	
	Ali Mims	
8.0	Kelsey Wys	2011

## **CONSECUTIVE SHUTOUT MINUTES**

788:48	Kelsey Wys	2012
739:22	Joy McKenzie	
	Kate Milstead	
452:42	Ali Mims	
449:21	Ali Mims	

#### **GOALS AGAINST AVERAGE**

(minimum 1000 minutes)

0.65	Ali Mims (17 GA, 2355 min)	
0.68	Kate Milstead (15 GA, 1992 min)	
0.70	Kelsey Wys (15 GA, 1936 min)	2012
0.76	Kelsey Wys (22 GA 2004 min)	2010

0.70	Keisey wys (22 GA, 2004 IIIII)
0.88	Erin McNulty (21 GA, 2139 min)2009

# MOST WINS

19	Ali Mims	
19	Kelsey Wys	
18	Ali Mims	
18	Erin McNulty	
	Kate Milstead	

#### **MOST LOSSES**

12	Melissa Juhl	1997
11	Jamie Gurtov	1998

- 8

## **MOST TIES**

4	Alı Mıms	
3	Jamie Gurtov	
3	Joy McKenzie	

- 3 Kerry York......2002

#### **FRESHMAN RECORDS** SHOTS

- 68
- 64
- 62
- 53

#### POINTS

- 31 Emma Breland ......2000
- 28
- 27 Camie Bybee......2001

#### GOALS

- 12
- 11
- Camie Bybee.....2001 10 9

## ASSISTS

- 10 Julia Schnugg......2003
- Amanda DaCosta......2007 9
- 8
- 8
- 7
- Camie Bybee.....2001

#### **GAME-WINNING GOALS** nno T-1.

6	Sanna Talonen	2007
5	Emma Breland	2000

- 3 Camie Bybee.....2001
- 3 Amanda DaCosta.....2007

# GAME-WINNING ASSISTS

5	Becky Edwards	
4	Mami Yamaguchi	
3	Leah Gallegos	
	Jez Ratliff	

- 3 Casey Short.....2008 3 Sanna Talonen......2007

# **GOALKEEPING** WINS

18	Erin McNulty	
16	Kelsey Wys	
8	Ali Mims	

7	Kerry York	
---	------------	--

# **GOALS AGAINST AVERAGE**

0.76	Kelsey Wys	
0.94	Erin McNulty	
	Ali Mims	
1.67	Kerry York	

# SHUTOUTS

12.0	Kelsey Wys	
8.0	Erin McNulty	
3.0	Kerry York	
2.5	Ali Mims	

#### SAVES

Moliona Juhl	1005
Kelsey Wys	
Kerry York	
	Melissa Juhl Kelsey Wys Erin McNulty Ali Mims Kerry York

#### **CAREER RECORDS** (ACC GAMES) POINTS

entib		
55	Tiffany McCarty (22g, 11a)	08-09, 11-12
26	Cindy Schofield (11g, 4a)	

- 26 Sanna Talonen (12g, 2a)......07-08
- 24 Mami Yamaguchi (9g, 6a) ...... 05-07

#### GOALS

22	Tiffany McCarty	
12	Sanna Talonen	
11	Cindy Schofield	
10	Selin Kuralay	
9	Janice Cayman	
9	Tori Huster	
9	Mami Yamaguchi	

#### ASSISTS

11	Tiffany McCarty	
11	Casey Short	
9	Jessica Price	
8	Becky Edwards	
8	Jamia Fields	

#### GAME-WINNING GOALS


6	Mami Yamaguchi	
5	Ines Jaurena	
5	Tiffany McCarty	.08-09, 11-12
4	Selin Kuralay	
4	Sanna Talonen	

#### **MULTI-GOAL GAMES**

4	Tiffany McCarty	
2	Janice Cayman	
2	Leah Gallegos	
2	Selin Kuralay	
2	Sanna Talonen	

#### SHOTS

108	Tiffany McCarty	
85	Selin Kuralay	
68	Mami Yamaguchi	
66	Amanda DaCosta	
63	Kelly Rowland	





# **GOALKEEPING** (ACC CAREER)

# WINS

19	Kelsey Wys	
	Ali Mims	
13	Erin McNulty	
9	Joy McKenzie	
8	Kate Milstead	

#### **SHUTOUTS**

14	Kelsey Wys10-12
7	Joy McKenzie
7	Ali Mims01, 04-06
5	Erin McNulty
5	Kate Milstead07-08

# SAVES

95	Melissa Juhl	
93	Kelsey Wys	
81	Ali Mims	
73	Sarah Crawford	
66	Jamie Gurtov	

### **CONSECUTIVE SHUTOUT MINUTES**

621:10	Kelsey Wys	2012
532:29	Joy McKenzie	
469:07	Kate Milstead	
376:24	Erin McNulty	
	Ali Mims	

#### SINGLE SEASON RECORDS (ACC GAMES) POINTS

UIN	15	
20	Tiffany McCarty (8g, 4a)	
19	Sanna Talonen (9g, 1a)	
17	Tiffany McCarty (7g, 3a)	2011
15	Mami Yamaguchi (6g, 3a)	
15	Janice Cayman (6g, 3a)	

#### GOALS

9	Sanna Talonen	
8	Tiffany McCarty	
7		
6	Janice Cayman	
6	Cindy Schofield	
6	Mami Yamaguchi	

#### **GAME-WINNING GOALS**

4	Mami Yamaguchi	
3	Selin Kuralay	
3	Jessica Price	
3	Sanna Talonen	
2	Dagny Brynjarsdottir	
2	Amanda DaĆosta	
2	Ines Jaurena	
2	Tiffany McCarty	
2	Julia Schnugg	
2	Amber Tollefson	

#### ASSISTS

5	Casey Short	
5	Sarah Wagenfuhr	
4	Jamia Fields	
4	Tiffany McCarty	
4	Teresa Rivera	
4	India Trotter	
4	Amber Tollefson	

#### **SHUTOUTS**

6	Kelsey Wys	
	Kate Milstead	
5	Ali Mims	
4	Joy McKenzie	
4	Erin McNulty	

# **CAREER RECORDS**

#### (NCAA TOURNAMENT GAMES) POINTS

- 26 Tiffany McCarty (11g, 4a) ...... 08-09, 11-12
- 22 Sanna Talonen (10g, 2a)......07-08
- 17 India Trotter (8g, 1a) ...... 03-06 16 Mami Yamaguchi (4g, 8a) ..... 05-07

## GOALS

- 10 Sanna Talonen......07-08
- 8 5

#### ASSISTS

8	Mami Yamaguchi	
	Jessica Price	
7	Katrin Schmidt	

- 6 Amanda DaCosta......07-10
- 5 Lauren Switzer......07-09

#### **GAME-WINNING GOALS**

4	Jessica Price08	8-09, 11-12
4	India Trotter	

- 3
- Sanna Talonen......07-08 3
- 2 Dagny Brynjarsdottir ...... 11-12
- 2 Kelly Rowland ...... 03-06

### **GAME-WINNING ASSISTS**

5	Jessica Price	08-09, 11-12
4	Katrin Schmidt	
3	Amanda DaCosta	
3	Selin Kuralay	
2	Leah Gallegos	
2	Tiffany McCarty	08-09, 11-12
2	Jez Ratliff	
2	Sanna Talonen	
2	Amber Tollefson	

# **OVERTIME GOALS**

2	Leah Gallegos	
1	Tiffany McCarty	
1	Jessica Price	
1	Comme Talanan	07.00

# **MULTI-GOAL GAMES**

3	Sanna Talonen	
2	Tiffany McCarty	
1	Camie Bybee	
1	Jessica Price	
1	Katrin Schmidt	
1	Casey Short	
1	India Trotter	
1	Kirsten van de Ven	

### **MULTI-ASSIST GAMES**

2	Jez Ratliff	
2	Mami Yamaguchi	
1	Emma Breland	
1	Amanda DaCosta	
1	Leah Gallegos	
1	Jessica Price	
1	Katrin Schmidt	,
1	Lauren Switzer	

## SHOTS

59	Tiffany McCarty	
37	India Trotter	
37	Mami Yamaguchi	
36	Sanna Talonen	
31	Tori Huster	
31	Kelly Rowland	

# **CAREER GOALKEEPING** (NCAA TOURNAMENT GAMES)

# WINS

11	Kelsey Wys	
8	Erin McNulty	
8	Ali Mims	
4	Joy McKenzie	
3	Kate Milstead	

#### **SHUTOUTS**

6	Kelsey Wys	
	Erin McNulty	
	Joy McKenzie	
	Kate Milstead	
2	Ali Mims	
	Kerry York	,

### **SAVES**

48	Kelsey Wys	
39	Ali Mims	
	Joy McKenzie	
23	Erin McNulty	
20	Sarah Crawford	

**Bold** = Returning Player



In 2011, FSU defeated Wake Forest 3-1 in penalty kicks to claim its first ACC Championship in school history.

ez Ratliff
anna Talonen
Amber Tollefson

# SEMINOLE RECORDS

# **YEARLY LEADERS**

# SHOTS

1995	Lauren Lynch	
1996	Kelley Poole	
1997	Jill Ford	
1998	Jill Ford	
1999	Marte Vik Edvardsen	
2000	Emma Breland	
2001	Cindy Schofield	69
2002	Cindy Schofield	75
2003	Leah Gallegos	
2004	Julia Schnugg	53
2005	Selin Kuralay	94
2006	Selin Kuralay	
2007	Mami Yamaguchi	
2008	Tiffany McCarty	73
2009	Tiffany McCarty	67
2010	Tori Huster	55
2011	Tiffany McCarty	
2012	Tiffany McCarty	63

#### GOALS

1995	Alex Osorio/Lauren Lynch	6
1996	Kelley Poole	14
1997	Janna Walkup/Jill Ford	5
1998	Maren Vik Édvardsen	8
1999	Maren Vik Edvardsen	9
2000	Emma Breland	12
2001	Cindy Schofield	
2002	Cindy Schofield	15
2003	Leah Gallegos	18
2004	Julia Schnugg	
2005	Selin Kuralay	16
2006	Selin Kuralay	13
2007	Mami Yamaguchi	24
2008	Sanna Talonen	16
2009	Tiffany McCarty	17
2010	Janice Cayman	9
2011	Tiffany McCarty	18
2012	Tiffany McCarty	17

## ASSISTS

1995	Alex Osorio
1996	Kasey McCall6
1997	Alex Osorio
1998	Sally Shelgren5
1999	April Murphy/Angela Bonnafino7
2000	Emma Breland/Cindy Schofield
2001	Maren Vik Edvardsen10
2002	Leah Gallegos7
2003	Amber Tollefson
2004	Kelly Rowland7
2005	Selin Kuralay/India Trotter9
2006	Becky Edwards8
2007	Mami Yamaguchi18
2008	Lauren Switzer9
2009	Jessica Price10
2010	Tori Huster7
2011	Jessica Price9
2012	Jessica Price10

### POINTS

1995	Alex Osorio
1996	Kelley Poole
1997	Alex Osorio
1998	Maren Vik Edvardsen
1999	Maren Vik Edvardsen21
2000	Emma Breland
2001	Cindy Schofield
2002	Cindy Schofield
2003	Leah Gallegos
2004	Julia Schnugg17
2005	Selin Kuralay41
2006	Selin Kuralay
2007	Mami Yamaguchi
2008	Sanna Talonen

2009	Incrica	Price
2009	Jessica	Price

2009	Jessica Price	
2010	Janice Cayman	
2011	Tiffany McCarty	
	Tiffany McCarty	
-01-	Initiality info Guilty initiality	

GAM	E-WINNING GOALS
1995	Alex Osorio1
	Kelly McGrath1
	Lizzie Easton
	Kelly Huff1
1996	Kelley Poole
1997	Janna Walkup3
1998	Sally Shelgren
	Alex Osorio1
	Lauren Lynch1
	April Murphy1
	Rachael Watkin1
	Maren Vik Edvardsen1
	Heather Dyche1
1999	Maren Vik Edvardsen4
2000	Emma Breland5
2001	Cindy Schofield
2002	Cindy Schofield 4
2003	Leah Gallegos7
2004	Jez Ratliff
2005	Selin Kuralay6
2006	Selin Kuralay5
2007	Sanna Talonen
2008	Sanna Talonen6
2009	Jessica Price
2010	Amanda DaCosta
	Tori Huster
	Toni Pressley
2011	Tiffany McCarty4
2012	Dagny Brynjarsdottir5
	Tiffany McCarty5
	·

## **GAME-WINNING ASSISTS**

1995	Alex Osorio1
	Erica Shuler1
1996	Kasey McCall2
	Lauren Lynch2
	Alex Osorio
1997	Alex Osorio
1998	Alex Osorio5
1999	April Murphy3
	Angela Bonnafino
2000	Maren Vik Edvardsen4
2001	Maren Vik Edvardsen5
2002	Amber Tollefson5
2003	Kelly Rowland
2004	Kelly Rowland 4
2005	Mami Yamaguchi4
2006	Becky Edwards5
2007	Katrin Schmidt
	Mami Yamaguchi
	Sanna Talonen
2008	Amanda DaCosta4
2009	Lauren Switzer4
2010	Janice Cayman
	Kassey Kallman
	Rachel Lim2
2011	Jessica Price4
2012	Jessica Price7

Italics = Single Season Record

# **FSU INDIVIDUAL** GAME RECORDS

GAME RECORDS
Most Points
(Maren Vik Edvardsen vs Furman 9/1/98;
Leah Gallegos vs FAU 10/27/03)
Most 1st Half Points6
(Camie Bybee vs Miami 9/19/03; Katrin Schmidt
vs Jacksonville 11/10/06; Mami Yamaguchi vs. Troy
9/12/07; Sanna Talonen vs. Kennesaw St. 11/16/07)
Most 2nd Half Points
(Cindy Schofield vs Miami 10/25/01)
Most Goals
(Maren Vik Edvardsen vs Furman 9/1/98;
Leah Gallegos vs FAU 10/27/03) Most 1st Half Goals
Most 1st Half Goals
(Katrin Schmidt vs Jacksonville 11/10/06; Mami
Yamaguchi vs. Troy 9/12/07; Sanna Talonen vs.
Kennesaw State 11/16/07) Most 2nd Half Goals
(Cindy Schofield vs Miami 10/25/01)
Latest Game-Tying Goal
(Tori Huster at Virginia, 3-3, 10/8/11)
Latest Game-Winning Goal
(Jill Ford vs. USF, 1-0, 10/22/97)
Latest Game-Winning Goal in OT
(Ella Stephan vs. UNC, 3-2, 10/22/09)
Most Assists
(Erin Grimsley at Jacksonville 9/15/96;
Mami Yamaguchi vs. Kennesaw State 11/16/07;
Jessica Price vs. South Alabama 8/28/10;
Marta Bakowska-Mathews vs. Jackson St. 9/21/12)
Most 1st Half Assists
(Mami Yamaguchi vs. Kennesaw State 11/16/07)
Most 2nd Half Assists
(Erin Grimsley at Jacksonville 9/15/96)
Most Shots
(Jill Ford vs Stetson 9/10/97; Leah Gallegos vs Jacksonville 9/7/03; Mami Yamaguchi vs
Jacksonville 10/24/07)
Goalie Saves
(Melissa Juhl vs Duke 9/24/95)
Quickest Goal, 1st Half
(Mami Yamaguchi vs. Notre Dame 12/7/07)
Quickest Goal Allowed,1st Half
(Robin Confer, North Carolina 9/26/96)
Quickest Goal, 2nd Half45:10
(Selin Kuralay vs Duke 10/23/05)
Quickest Goal Allowed, 2nd Half46:04
(KayAnne Gummersall vs Duke 10/19/08)
Quickest Goal Scored, Overtime90:17
(Tori Huster vs Arkansas 9/19/10)
Quickest Goal Allowed, Overtime
(Mckenzie Barney for Florida 9/10/10)
Most Consecutive Starts
(Kelly Rowland, began $8/31/05$ to $10/22/06$ )
FSU TEAM
GAME RECORDS
Most Goals Scored
Most Goals Scored, Defeat
(vs Georgia 10/27/95)
Most Goals Allowed
(vs North Carolina, ACC Tourney 11/2/96;
vs North Carolina 9/26/96; vs North Carolina
9/7/97; at North Carolina 9/17/99)
Most Goals Allowed, Victory
(vs Clemson 9/20/02)
Most Goals Scored, Both Teams
I I I I I O (42 (OF I I 'II O (45 (OC)
(vs Jacksonville 9/13/95; vs Jacksonville 9/15/96) Most 1st Half Goals7

- (vs. Troy 9/12/07) Most 2nd Half Goals ...... (vs Jacksonville 9/15/96)
- Latest Game-Tying Goal in Program History.......89:24 (Tori Huster - FSU 3, Virginia 4 (ot) - 10/8/11)

SEMINOLES.COM

**PAGE 59** 



Seminole Records

Largest Margin of Victory11
(vs Jacksonville 9/13/95; vs Jacksonville 9/15/96) Largest Margin of Victory, Shutout
(vs Jacksonville 9/13/95; vs Jacksonville 9/15/96)
Largest Margin of Victory, Home11
(vs Jacksonville 9/13/95)
Largest Margin of Victory, Away7 (vs Mississippi Valley St, NCAA 11/14/08)
Largest Margin of Defeat9
(vs North Carolina, ACC Tourney 11/2/95; vs
North Carolina 9/26/96; vs North Carolina 9/7/97; at North Carolina 9/17/99)
Largest Margin of Defeat, Home
(vs North Carolina 9/26/96)
Largest Margin of Defeat, Away
(vs North Carolina 9/7/97; at North Carolina 9/17/99) Most Shots
(vs Jacksonville 10/24/06)
Most First Half Shots
(vs Mercer 9/3/99)
Most Second Half Shots
Most Shots (ACC games)
(vs NC State 9/25/05; vs Clemson 10/28/06;
vs Virginia Tech 9/28/08)
Most SOG (ACC games)
(vs NC State 11/2/08) Most Shots Allowed
(at Nebraska 10/8/95)
Fewest Shots
(at Clemson 9/29/95; at Virginia 10/13/95)
Fewest Shots Allowed
(vs Citadel 10/25/05; vs Mississippi Valley St, NCAA 11/14/08; vs Stetson 8/29/10;
vs. Jackson St. 9/21/12)
Shortest Span Between Goals Allowed:18
(vs Florida 10/15/97)
Shantart Saan Anarraying An Organizate? Carl 15
Shortest Span Answering An Opponents' Goal:15 (vs Stetson 10/11/06)
Shortest Span Answering An Opponents' Goal:15 (vs Stetson 10/11/06) Shortest Span Between FSU Goals:23
(vs Stetson 10/11/06) Shortest Span Between FSU Goals
(vs Stetson 10/11/06) Shortest Span Between FSU Goals
(vs Stetson 10/11/06) Shortest Span Between FSU Goals23 (vs Miami 9/19/03) Largest Margin Of Defeat, Shutout
<ul> <li>(vs Stetson 10/11/06)</li> <li>Shortest Span Between FSU Goals</li></ul>
<ul> <li>(vs Stetson 10/11/06)</li> <li>Shortest Span Between FSU Goals</li></ul>
<ul> <li>(vs Stetson 10/11/06)</li> <li>Shortest Span Between FSU Goals</li></ul>
<ul> <li>(vs Stetson 10/11/06)</li> <li>Shortest Span Between FSU Goals</li></ul>
<ul> <li>(vs Stetson 10/11/06)</li> <li>Shortest Span Between FSU Goals</li></ul>
<ul> <li>(vs Stetson 10/11/06)</li> <li>Shortest Span Between FSU Goals</li></ul>
<ul> <li>(vs Stetson 10/11/06)</li> <li>Shortest Span Between FSU Goals</li></ul>
<ul> <li>(vs Stetson 10/11/06)</li> <li>Shortest Span Between FSU Goals</li></ul>
<ul> <li>(vs Stetson 10/11/06)</li> <li>Shortest Span Between FSU Goals</li></ul>
<ul> <li>(vs Stetson 10/11/06)</li> <li>Shortest Span Between FSU Goals</li></ul>
<ul> <li>(vs Stetson 10/11/06)</li> <li>Shortest Span Between FSU Goals</li></ul>
<ul> <li>(vs Stetson 10/11/06)</li> <li>Shortest Span Between FSU Goals</li></ul>
<ul> <li>(vs Stetson 10/11/06)</li> <li>Shortest Span Between FSU Goals</li></ul>
<ul> <li>(vs Stetson 10/11/06)</li> <li>Shortest Span Between FSU Goals</li></ul>
<ul> <li>(vs Stetson 10/11/06)</li> <li>Shortest Span Between FSU Goals</li></ul>
<ul> <li>(vs Stetson 10/11/06)</li> <li>Shortest Span Between FSU Goals</li></ul>
<ul> <li>(vs Stetson 10/11/06)</li> <li>Shortest Span Between FSU Goals</li></ul>
<ul> <li>(vs Stetson 10/11/06)</li> <li>Shortest Span Between FSU Goals</li></ul>
<ul> <li>(vs Stetson 10/11/06)</li> <li>Shortest Span Between FSU Goals</li></ul>

# FSU INDIVIDUAL GAME **RECORDS FOR**

# NCAA TOURNAMENT PLAY Most Points .....

(Katrin Schmidt vs Jacksonville 11/10/06; Sanna Talonen vs Kennesaw State 11/16/07 and Connecticut 11/30/07)

....6

#### Most Goals

ost Goals	3
(Katrin Schmidt vs Jacksonville 11/10/06;	Sanna
Talonen vs Kennesaw State 11/16/07 and	
Connecticut 11/30/07)	
	-

Most 1st Half Goals..... ...... 3 (Katrin Schmidt vs Jacksonville 11/10/06; Sanna Talonen vs Kennesaw State 11/16/07)

.2

- Most 2nd Half Goals ..... (Camie Bybee vs Dartmouth11/14/03; Kirsten van de Ven vs LSU 11/18/07; Casey Short vs Middle Tennessee 11/12/10)
- Most OT Goals (Leah Gallegos vs Auburn 11/16/03 and vs West Virginia 11/23/03; Sanna Talonen vs Connecticut 11/30/07; Jessica Price vs Texas A&M, 11/20/09; Tiffany McCarty vs Texas Tech, 11/16/12)
- Most Assists .. 3 (Mami Yamaguchi vs Kennesaw State 11/16/07)
- (Mami Yamaguchi vs Kennesaw State 11/16/07) Most 2nd Half Assists.....
- (Emma Breland vs Jacksonville 11/8/00; Jez Ratliff vs Dartmouth 11/14/03; Mami Yamaguchi vs Texas 11/23/07; Jessica Price vs Miss Valley St. 11/14/08) ....9
- Dagny Brynjarsdottir vs Miss Valley St. 11/09/12)

(Kelsey Wys at Stanford 11/26/10)

## FSU TEAM GAME RECORDS FOR NCAA TOURNAMENT

Most Goals Scored	7
(vs Mississippi Valley St. 11/14/08)	
	1
(vs Notre Dame 12/1/06; vs Penn St 11/30/	12)
Most Goals Allowed, Victory	2
(vs West Virginia 11/23/03; vs Connecticut 11/30	)/07;
vs Texas Tech 11/16/12)	
Most Goals Allowed	5
(at Stanford 11/26/10)	
Most Goals Scored, Both Teams	7
(FSU 7, Mississippi Valley St. 0 - 11/14/08)	
Largest Margin Of Victory	7
(FSU 7, Mississippi Valley St. 0 - 11/14/08)	
Largest Margin Of Defeat	5
(Stanford 5, FSU 0 - 11/26/10)	
Largest Margin Of Defeat, Shutout	5
(Stanford 5, FSU 0 - 11/26/10)	
Largest Margin Of Defeat, Away	5
(Stanford 5, FSU 0 - 11/26/10)	
Most Shots	39
(vs Mississippi Valley State 11/09/12)	
Most Shots Allowed	31
$(\cdot, \mathbf{N}, \cdot) = (1, 1) + (1, 2) + (1, 2)$	

#### (at North Carolina 11/25/05)

Fewest Shots	2
(at Clemson 11/17/00)	
Fewest Shots Allowed	0
(vs Mississippi Valley St. 11/14/08)	

#### **FSU TEAM SEASON RECORDS**

Most Victories
Most Victories
Most Defeats
Most Ties
Most Consecutive Wins To Start A Season14 (2012)
Highest Winning Percentage 833 (2012)
Highest ACC Winning Percentage
Highest ACC Winning Percentage
Fewest Victories 4 (1995)
Fewest Victories         4 (1995)           Fewest Defeats         3 (2008)
Fewest Ties
Most Games Played
Fewest Games Played
Longest Winning Streak
Longest Unbeaten Streak
Longest Unbeaten Streak To Start A Season14 (2012)
Longest Losing Streak
Longest Non-Winning Streak
Longest Non-winning Streak
Most Home Field Victories
Fewest Home Field Defeats
Most Away Victories
Most Consecutive Road Wins To Start A Season
To Start A Season
Longest Unbeaten Streak
Longest Unbeaten Streak In Road Games
Fewest Away Defeats 1 (2002, 04, 05, 08)
Most Neutral-Site Victories
Most Neutral Site Defeats
Most Goals Scored
Goals Per Game
Fewest Goals Scored
Most Assists
Assists Per Game 2.87 (2008)
Fewest Assists
Most Points
Points Per Game
Fewest Points
Most Goals Allowed
Fewest Goals Allowed
Fewest Goals Allowed 15 (2008, 12)
Most Shutouts
Most Consecutive Shutouts
Most Shots
Shots Per Game
Most Shots On Goal 228 (2008)
Fewest Shots Allowed 197 (2012)
Saves
Saves Per Game
Goals Against Average 0.62 (2012)
Most Corner Kicks 175 (2009)
Fewest Corner Kicks Allowed
· · · · · · · · · · · · · · · · · · ·



# SEMINOLE RECORDS

# **MOST IN A SEASON**

# POINTS

233	(81g 71a)	
204	(67g 70a)	
194	(64g 66a)	
188	(65g 58a)	
182	(60g 62a)	
173	(55g 63a)	
172	(55g 62a)	
168	(55g 58a)	
139	(45g 49a)	
130	(45g 40a)	

#### POINTS PER GAME

8.63	(27 games)	
8.43	(23 games)	
8.16	(25 games)	
7.52	(25 games)	
7.21	(24 games)	
7.00	(26 games)	
7.00	(24 games)	
6.62	(26 games)	
6.45	(20 games)	
5.83	(23 games)	

#### GOALS

81	2007
67	2009
65	2005
64	2008
60	2003
55	2001
55	2011
55	2012
51	
46	2002

## **GOALS PER GAME**

3.00	(27 games)	
2.78	(23 games)	
2.68	(25 games)	
2.60	(25 games)	
2.55	(20 games)	
2.31	(26 games)	
2.29	(24 games)	
2.29	(24 games)	
2.12	(26 games)	
2.00	(23 games)	

# ASSISTS

#### **ASSISTS PER GAME**

2.87	(23 games)	
2.80	(25 games)	
2.63	(27 games)	
2.63	(24 games)	
2.42	(24 games)	
2.38	(26 games)	
2.38	(26 games)	
2.32	(25 games)	
2.04	(24 games)	
1.83	(23 games)	

# SHOTS ATTEMPTED

471	(64 goals)	
468	(44 goals)	
446	(60 goals)	
440	(81 goals)	
425	(67 goals)	
407	(65 goals)	
394	(55 goals)	
373	(55 goals)	
352	(46 goals)	
336	(45 goals)	
	(10 8000)	

# **SHOTS PER GAME**

20.48	(23 games)	
18.00	(26 games)	
17.15	(26 games)	
17.00	(25 games)	
16.42	(24 games)	
16.30	(27 games)	
16.28	(25 games)	
15.30	(23 games)	
14.60	(20 games)	
14.35	(26 games)	

### SHOTS ON GOAL

228	(64 goals)	
210	(67 goals)	
202	(81 goals)	
194	(60 goals)	
179		

#### SOG PER GAME

9.91	(23 games)	
8.40	(25 games)	
7.74	(23 games)	
7.48	(27 games)	
7.46	(26 games)	

## **GOALS ALLOWED**

	Season	ACC
2012		4
2011		
2010		5
2009		
2008		
2007		
2006		
2005		
2004		
2003		
2002		
2000		
	35	
- , , , ,		
	<i></i>	

#### **GOALKEEPING** (SEASON) SAVES

197	(61 GA)	1995
145	(31 GA)	
128	(40 GA)	
116	(39 GA)	1999
112	(43 GA)	
106	(37 GA)	
97	(23 GA)	
95	(18 GA)	
94	(26 GA)	
93	(28 GA)	

# SAVES PER GAME

10.37	(19 games)	1995
6.04	(24 games)	
5.80	(20 games)	1999
5.33	(21 games)	1998
5.33	(24 games)	
4.61	(23 games)	
4.22	(23 games)	
3.95	(20 games)	1996
3.80	(20 games)	1997
3.65	(20 games)	2004

## **SHUTOUTS**

17	2012
14	
14	
13	
12	
12	
11	
10	
9	
9	

## **GOALS AGAINST AVERAGE**

008
006
009
010
005
007
004
003
)11
)))))

#### MOST WINS

20	(20-4-1)	
20	(20-4-0)	
19	(19-5-1)	
18	(18-4-4)	
18	(18-6-3)	
18	(18-7-1)	
17	(17-3-3)	
17	(17-8-1)	
16	(16-6-1)	
15	(15-8-1)	

#### **MOST LOSSES**

14	(4-14-1)	
12	(8-12-0)	
11	(7-11-3)	
10	(9-10-1)	
8	(14-8-2)	
8	(15-8-1)	
8	(17-8-1)	
7	(12-7-1)	
7	(13-7-3)	
7	(18-7-1)	

#### **MOST TIES**

4	(18-4-4)	
3	(7-11-3)	
3	(13-7-3)	
	(12-5-3)	
3		
3	(17-3-3)	

SEMINOLES.COM

# 2013 SEMINOLE SOCCER

# 2011 ACC CHAMPIONS ~ 2009 & 2012 ACC REGULAR SEASON CHAMPIONS

# NATIONAL AWARD WINNERS



# MAMI YAMAGUCHI 2007 National Player of the Year

- M.A.C. Hermann Trophy Winner
- SCAA National Player of the Year
- ACC Offensive Player of the Year
- First Team All-ACC
- Consensus First Team All-American
- National leader in points (66)
- Second in nation in goals (24) and assists (18)
- Finished 2007 as only player in nation to rank in top 10 in points/game, goals/game, assists/game
- Set FSU individual season records for points, goals, assists and multi-goal games
- All-time career assists leader at FSU with 30
- First Seminole in school history to record double-digit goals and assists in a single-season
- Recorded five multiple goal games including three hat tricks during her junior season



# BECKY EDWARDS 2009 CoSIDA Academic All-American

- Third team CoSIDA Academic All-American the first by a soccer player in school history
- Two-time, First Team NSCAA Scholar All-American earning the distinction in 2008 & 2009
- Three-time, CoSIDA Academic All-District honoree garnering first team honors in 2007 & 2009
- Four-time member of the ACC All-Academic team
- Three-time member of the ACC Academic Honor Roll
- Finished career ranked in the top 10 in game
- appearances, starts, assists and game-winning assists
   Claimed a gold medal in 2008 as a member of the U.S. U-20 Women's National Team that captured the
- FIFA Youth World Cup in Chile Became the first Seminole drafted in the Women's
- Professional Soccer League selected by the FC Gold Pride in the second round with the 12th overall pick



# KASSEY KALLMAN 2012 Capital One Academic All-American

- Second team Capital One Academic All-American just the second Seminole to earn this honor
- 2012 Second Team NSCAA Scholar All-American
- Two-time, Capital One/CoSIDA Academic All-District IV honoree garnering first team honors in 2011 & 2012
- Three-time member of the ACC All-Academic team
- Two-time member of the ACC Academic Honor Roll
- Part of a defensive unit in 2012 that set the school record for shutouts (17) and lowest GAA (0.62)
- Finished the season with four points on two goals as nine of her 15 shots went on goal.
- Pursuing a bachelor's degree in business
- Claimed a gold medal in 2012 as a member of the U.S. U-20 Women's National Team that captured the FIFA Youth World Cup in Japan



#### AMANDA DACOSTA 2007 National Freshman of the Year

- Soccer Buzz National Freshman of the Year
- Soccer Buzz Second Team All-American
- Soccer Buzz & Soccer America First Team
- Freshman All-American
- Second Team All-ACC & ACC All-Freshman Team
- Became only the second freshman at FSU to garner a spot on both league teams in the same year
- Member of NCAA & ACC All-Tournament teams
- Started all 27 games as a freshman
- Third on team with 21 points on 6 goals and 9 assists
- Nine assists second most all-time among Seminole freshman; tied for seventh in ACC in assists/game
- Recorded three GWGs including the decisive goal against Notre Dame in the College Cup semifinals



# SANNA TALONEN 2007 National Freshman of the Year

- Soccer America National Freshman of the Year
- Soccer America & Soccer Buzz First Team
- Freshman All-American
- Soccer Buzz Freshman of the Year Finalist
- Member of NCAA & ACC All-Tournament teams
- Set FSU freshman single-season records for
- shots (68), points (42), goals (18) and GWG (6)
- Led the ACC with six game-winning goals
- Tied FSU all-time record for postseason points (17) and goals (8) in just one season
- Finished in the top 10 in the ACC in points/game, goals/game and shots/game
- Tallied six multiple point performances and five multi-goal games including two hat tricks in the NCAA Tournament
  - **PAGE 62**

# **HONORS AND AWARDS**

# NATIONAL HONORS

### M.A.C. HERMANN TROPHY

MINICO II LIGHTAININ I KO	1 11 1
Leah Gallegos	
Kelly Rowland	Watch List, 2005
Selin Kuralay Watch I	ist & Semifinalist, 2006
India Trotter Watch I	ist & Semifinalist, 2006
Mami Yamaguchi Semifinalist,	Finalist & Winner, 2007
Sarah Wagenfuhr	
Amanda DaCosta	Watch List, 2008
Becky Edwards	Watch List, 2008
Sanna Talonen	Semifinalist, 2008
Amanda DaCosta	Watch List, 2009
Becky Edwards Watch I	list & Semifinalist, 2009
Tiffany McCarty	
Toni Pressley	Watch List, 2010
Tiffany McCarty	Watch List, 2010
Ines Jaurena	Semifinalist, 2011
Tiffany McCarty Watch I	ist & Semifinalist, 2011
Toni Pressley	
Ines Jaurena Watch I	ist & Semifinalist, 2012
Tiffany McCarty	Watch list, 2012

#### HONDA AWARD

India Trotter	Finalist,	2006
Mami Yamaguchi	Finalist,	2007
Ines Jaurena	Finalist,	2012

#### CoSIDA/CAPITAL ONE ACADEMIC ALL-AMERICAN

Becky Edwards	Third	Team,	2009
Kassey Kallman	Second	Team,	2012

#### NSCAA

<u>PLAYER OF THE YEAR</u>	
Mami Yamaguchi2	007

### ALL-AMERICANS

Leah Gallegos	Third Team, 2003
India Trotter	Second Team, 2005
Kelly Rowland	First Team, 2006
India Trotter	First Team, 2006
Selin Kuralay	Second Team, 2006
Mami Yamaguchi	First Team, 2007
Amanda DaCosta	First Team, 2008
Becky Edwards	First Team, 2008
Sanna Talonen	
Sarah Wagenfuhr	Second Team, 2008
Becky Edwards	
Tiffany McCarty	
Amanda DaCosta	
Toni Pressley	
Ines Jaurena	
Tiffany McCarty	
Tori Huster	
Ines Jaurena	
Tiffany McCarty	
Kelsey Wys	

#### SCHOLAR ALL-AMERICANS

India Trotter	First Team, 2005
Katrin Schmidt	First Team, 2007
Kirsten van de Ven	First Team, 2007
Team Academic Award	Team GPA - 3.03, 2007
Becky Edwards	First Team, 2008
Becky Edwards	First Team, 2009
Tori Huster	First Team, 2011
Kassey Kallman	Second Team, 2012
Casey Short	Second Team, 2012

WEEKLY HONORS

Sanna Talonen	Player of the Week $(10/20/08)$
Sanna Talonen	Player of the Week $(11/3/08)$
Jessica Price	Player of the Week (9/9/09)
Tiffany McCarty	Player of the Week (9/30/09)
Ella Stephan	Player of the Week $(10/28/09)$
Kristin Grubka	Player of the Week $(9/3/12)$

#### SOCCER AMERICA INDIVIDUAL ACCOLADES

Selin Kuralay	Team MVP, 2005
India Trotter	Team MVP, 2006
Mami Yamaguchi	First Team MVP, 2007
Sanna Talonen	First Team MVP, 2008
Amanda DaCosta	Second Team MVP, 2008
Tiffany McCarty	First Team MVP, 2009
Becky Edwards	Second Team MVP, 2009
	First Team MVP, 2010
Tiffany McCarty	First Team MVP, 2011
Ines Jaurena	First Team MVP, 2012
Tiffany McCarty	Second Team MVP, 2012
Sanna Talonen	Freshman of the Year, 2007
Patrick Baker	Coach of the Year, 2003
Mark Krikorian	Coach of the Year, 2005

#### FRESHMAN ALL-AMERICANS

Emma Breland	All-Freshman Team, 2000
India Trotter	Freshman All-American, 2003
Kelly Rowland	Freshman All-American, 2003
Becky Edwards	Second Team, 2006
Amanda DaCosta	First Team, 2007
Sanna Talonen	First Team, 2007
Erin McNulty	Second Team, 2007
Tiffany McCarty	First Team, 2008
Casey Short	Second Team, 2008
Ines Jaurena	Second Team, 2009
Kassey Kallman	First Team, 2010
Kelsey Wys	Second Team, 2010
Dagny Brynjarsdottir	First Team, 2011
Isabella Schmid	First Team, 2012

#### WEEKLY HONORS

Melissa Juhl Team of the Week (10/21/96)
Kelly Poole Team of the Week (10/28/96)
Heather Dyche Team of the Week (8/31/00)
April Murphy Team of the Week (8/31/00)
Emma Breland Team of the Week (9/14/00)
Camie Bybee Team of the Week (9/26/01)
Amber Tollefson Team of the Week (9/26/01)
Leah Gallegos Team of the Week (9/25/02)
Cindy Schofield Team of the Week (10/30/02)
Katie Beal Team of the Week (9/15/03)
Kelly Rowland Team of the Week (9/30/03)
Leah Gallegos Team of the Week (10/15/03)
Kelly Rowland Team of the Week (10/29/03)
Team of the Week $(11/12/03)$
Camie Bybee Team of the Week (9/01/04)
Kelly Rowland Team of the Week (9/21/04)
Team of the Week $(10/12/04)$
Mami Yamaguchi Player/Team of the Week (8/30/06)
Kelly RowlandTeam of the Week (9/5/06)
Tiffany McCartyTeam of the Week (8/25/08)
Sarah WagenfuhrTeam of the Week (9/29/08)
Sanna TalonenPlayer/Team of the Week (11/3/08)
Becky Edwards Team of the Week (8/24/09)
Jessica PriceTeam of the Week (9/8/09)
Toni Pressley Team of the Week (9/22/09)
Tiffany McCartyTeam of the Week (9/29/09)
Ella Stephan Team of the Week (10/26/09
Jessica PriceTeam of the Week (9/7/11)
Tiffany McCartyTeam of the Week (9/13/11)
Dagny BrynjarsdottirTeam of the Week (10/20/11)
Tiana BrockwayTeam of the Week (11/1/11)

Kelsey Wys......Team of the Week (8/28/12) Team of the Week (9/19/12) Kristin Grubka......Player/Team of the Week (9/3/12) Dagny Brynjarsdottir..Player/Team of the Week (10/2/12) Hikaru Murakami.......Team of the Week (10/18/12)

# TOPDRAWERSOCCER.COM

LADES
Team of Season - Second, 2008
Team of Season - First, 2009
Team of Season - First, 2009
Team of Season - Third, 2010
Team of Season - First, 2012
Team of Season - Second, 2012

#### ALL-ROOKIE TEAM

Tiffany McCarty	
Kassey Kallman	
Kelsey Wys	Second Team, 2010

#### WEEKLY HONORS

Tiffany McCartyTeam of the Week (8/31/08)
Jessica Price Team of the Week (9/7/09)
Tiffany McCartyTeam of the Week (9/28/09)
Team of the Week (10/19/09)
Ella StephanTeam of the Week (10/26/09)
Jessica PriceTeam of the Week (12/16/09)
Kelsey Wys Team of the Week (8/23/10)
Rachel Lim Team of the Week (10/4/10)
Toni PressleyTeam of the Week (12/15/10)
Kassey KallmanTeam of the Week (12/22/10)
Kassey KallmanTeam of the Week (8/29/11)
Tiffany McCartyTeam of the Week (9/12/11)
Team of the Week (9/26/11) & (11/29/11)
Kelsey Wys Team of the Week (11/7/11)
Tiana BrockwayTeam of the Week (11/14/11)
Janice CaymanTeam of the Week (11/21/11)
Dagny BrynjarsdottirTeam of the Week (11/29/11)
Ines JaurenaTeam of the Week (11/29/11)
Kristin Grubka Player/Team of the Week (9/3/12)
Tiana BrockwayTeam of the Week (9/17/12)
Kassey KallmanTeam of the Week (9/17/12)
Ines JaurenaTeam of the Week (9/17/12)
Team of the Week $(10/15/12)$
Casey Short Team of the Week (9/17/12)
Kelsey Wys Team of the Week (10/3/12)
Dagny BrynjarsdottirTeam of the Week (10/29/12)
Tiffany McCartyTeam of the Week (11/19/12)

#### SOCCER BUZZ

INDIVIDUAL ACCOLADES
Selin Kuralay Player of the Year Finalist, 2005
Viola Odebrecht Player of the Year Finalist, 2005
Selin Kuralay Player of the Year Finalist, 2006
Katrin Schmidt Player of the Year Finalist, 2006
Mami Yamaguchi Player of the Year Finalist, 2007
Sanna TalonenPlayer of the Year Finalist, 2008
Amanda DaCosta Player of the Year Finalist, 2008
Amanda DaCosta Freshman of the Year, 2007
Emma Breland Freshman of the Year Finalist, 2000
Katrin Schmidt Freshman of the Year Finalist, 2005
Sanna Talonen Freshman of the Year Finalist, 2007
Tiffany McCarty Freshman of the Year Finalist, 2008
Mark Krikorian Coach of the Year, 2005
Patrick Baker Runner-Up Coach of the Year, 2000
Patrick Baker Runner-Up Coach of the Year, 2003

# ALL-AMERICANS

Emma Breland	
Cindy Schofield	Honorable Mention, 2001
Amber Tollefson	Honorable Mention, 2001
Cindy Schofield	
Leah Gallegos	First Team, 2003

SEMINOLES.COM

# **HONORS AND AWARDS**

Katie Beal	Third Team, 2003
Kelly Rowland	Second Team, 2004
Viola Odebrecht	First Team, 2005
India Trotter	Second Team, 2005
Selin Kuralay	Third Team, 2005
Selin Kuralay	First Team, 2006
Katrin Schmidt	Second Team, 2006
India Trotter	Second Team, 2006
Mami Yamaguchi	First Team, 2007
Amanda DaCosta	Second Team, 2007
Becky Edwards	Fourth Team, 2007
Amanda DaCosta	First Team, 2008
Sanna Talonen	First Team, 2008
Sarah Wagenfuhr	Second Team, 2008

#### FRESHMAN ALL-AMERICANS

Emma Breland	First Team, 2000
Katie Beal	First Team, 2001
Camie Bybee	Second Team, 2001
India Trotter	
Julia Schnugg	First Team, 2003
Kelly Rowland	
Sarah Wagenfuhr	First Team, 2005
Katrin Schmidt	Second Team, 2005
Mami Yamaguchi	Honorable Mention, 2005
Amanda DaCosta	First Team, 2007
Sanna Talonen	First Team, 2007
Marissa Kazbour	Fourth Team, 2007
Erin McNulty	Fourth Team, 2007
Tiffany McCarty	First Team, 2008
Tori Huster	

#### WEEKLY HONORS

Marte Vik EdvardsenTeam of the Week (9/05/01)
Camie Bybee Team of the Week (9/26/01)
Cindy SchofieldTeam of the Week (10/10/01)
Leah GallegosTeam of the Week (9/25/02)
Cindy SchofieldTeam of the Week (10/30/02)
Julia Schnugg Team of the Week (9/24/03)
Leah GallegosTeam of the Week (10/15/03)
Kelly Rowland Team of the Week (11/12/03)
Camie BybeeTeam of the Week (9/01/04)
Kelly RowlandTeam of the Week (9/21/04)
Team of the Week $(10/13/04)$
Mami YamaguchiTeam of the Week (8/30/06)
Katrin SchmidtTeam of the Week (10/10/06)
Ali MimsTeam of the Week (11/7/06)
Becky EdwardsTeam of the Week $(10/1/07)$
Katrin Schmidt Team of the Week (10/8/07)
Mami YamaguchiTeam of the Week (10/29/07)
Amanda DaCostaTeam of the Week (11/5/07)
Tiffany McCartyTeam of the Week (8/25/08)
Team of the Week $(10/13/08)$
Sarah WagenfuhrTeam of the Week (9/29/08)
Sanna Talonen Team of the Week (10/27/08)

#### NCAA - COLLEGE CUP

India Trotter All-Tourn	ament Team, 2003, 2005, 2006
Kelly Rowland	All-Tournament Team, 2006
Mami Yamaguchi	All-Tournament Team, 2007
Amanda DaCosta	All-Tournament Team, 2007
Sanna Talonen	All-Tournament Team, 2007
Tori Huster	All-Tournament Team, 2011
Tiffany McCarty	All-Tournament Team, 2012

# **REGIONAL HONORS**

#### NSCAA SOUTH ALL-REGION

Melissa Juhl	Second Team, 1996
Emma Breland	Second Team, 2000
Sarah Crawford	Third Team, 2000
Rachael Watkin	Third Team, 2000
Cindy Schofield	Second Team, 2001
Amber Tollefson	Second Team, 2001
Cindy Schofield	Second Team, 2002

#### NSCAA SOUTHEAST ALL-REGION

Leah Gallegos First Team, 2003
Katie Beal Second Team, 2003
Kristin Boyce
Joy McKenzie Third Team, 2003
Kelly Rowland Second Team, 2004
Julia Schnugg Third Team, 2004
Joy McKenzie Third Team, 2004
India Trotter
Viola Odebrecht
Selin Kuralay
India TrotterFirst Team, 2005
Kelly RowlandSecond Team, 2005
Sarah Wagenfuhr Second Team, 2005
Selin Kuralay First Team, 2006
Kelly RowlandFirst Team, 2006
India TrotterFirst Team, 2006
Katrin Schmidt Second Team, 2006
Sarah Wagenfuhr Second Team, 2006
Mami Yamaguchi First Team, 2007
Becky Edwards First Team, 2007
Amanda DaCosta Second Team, 2007
Amanda DaCostaFirst Team, 2008
Becky Edwards First Team, 2008
Sanna Talonen First Team, 2008
Sarah Wagenfuhr First Team, 2008
Tiffany McCarty Second Team, 2008
Becky Edwards First Team, 2009
Tiffany McCarty First Team, 2009
Amanda DaCosta Second Team, 2009
Toni Pressley Second Team, 2009
Jessica Price
Amanda DaCostaFirst Team, 2010
Toni PressleyFirst Team, 2010
Tori Huster
Tori Huster
Ines JaurenaFirst Team, 2011
Tiffany McCarty First Team, 2011
Dagny Brynjarsdottir First Team, 2012
Ines Jaurena
Kassey Kallman
Tiffany McCarty
Casey Short
Kelsey Wys
reaction reality 2012

#### INDIVIDUAL ACCOLADES

Mark Krikorian	SE Coach of the Year, 2005
Mick Statham	Assistant Coach of the Year, 2005
Mark Krikorian	SE Coach of the Year, 2009
Mark Krikorian	SE Coach of the Year, 2012

## ACADEMIC ALL-REGION

India Trotter	First Team, 2005
Katrin Schmidt	First Team, 2007
Kirsten van de Ven	First Team, 2007
Becky Edwards	First Team, 2008
Katrin Schmidt	
Becky Edwards	First Team, 2009
Marissa Kazbour	Honorable Mention, 2009
Casey Short	First Team, 2010
Janice Cayman	Second Team, 2010

Second Team, 2010
Second Team, 2010
First Team, 2011
Second Team, 2011
Second Team, 2011
Third Team, 2011
First Team, 2012
First Team, 2012
Third Team, 2012

#### SOCCER BUZZ SOUTHEAST ALL-REGION

#### INDIVIDUAL ACCOLADES

Patrick Baker	Coach of the Year, 2000
Emma Breland	Freshman of the Year, 2000
Patrick Baker	Runner-Up Coach of the Year, 2003
Mark Krikorian	Coach of the Year, 2005
Mami Yamaguchi	Player of the Year, 2007
Amanda DaCosta	Freshman of the Year, 2007
Tiffany McCarty	Freshman of the Year, 2008

# SOUTHEAST ALL-REGION

Emma Breland First-Team, 2000
Sarah Crawford
Sarah Grawford
Rachael Watkin
Cindy Schofield First Team, 2001
Amber Tollefson First Team, 2001
Katie Beal Third Team, 2001
Kristin Boyce
Cindy Schofield First Team, 2002
Kristin Boyce Third Team, 2002
Amber Tollefson Third Team, 2002
Leah Gallegos First Team, 2003
Katie Beal First Team, 2003
Joy McKenzie Second Team, 2003
India Trotter Second Team, 2003
Kelly Rowland First Team, 2004
Joy McKenzie Second Team, 2004
India Trotter Second Team, 2004
Julia Schnugg Second Team, 2004
Sara Wagenfuhr Second Team, 2005
Kelly Rowland Third Team, 2005
Katrin Schmidt Third Team, 2005
Selin Kuralay First Team, 2006
Katrin Schmidt First Team, 2006
India Trotter First Team, 2006
Ali Mims Second Team, 2006
Kelly Rowland Second Team, 2006
Mami Yamaguchi Third Team, 2006
Mami Yamaguchi First Team, 2007
Amanda DaCostaFirst Team, 2007
Becky Edwards First Team, 2007
Katrin Schmidt Second Team, 2007
Sanna Talonen Second Team, 2007
Amanda DaCosta First Team, 2008
Becky Edwards First Team, 2008
Sanna TalonenFirst Team, 2008
Sarah Wagenfuhr First Team, 2008
,,,,,,,,,,,,,,,,,,,,,,,,,,,,,,,,,,,,,,,

## ALL-FRESHMAN

Danielle Foard All-Freshman Team, 1997
Emma Breland All-Freshman Team, 2000
Katie Beal All-Freshman Team, 2001
Camie Bybee All-Freshman Team, 2001
Leah Gallegos All-Freshman Team, 2002
Kelly Rowland All-Freshman Team, 2003
India Trotter All-Freshman Team, 2003
Julia Schnugg All-Freshman Team, 2003
Becky Edwards All-Freshman Team, 2006
Amanda DaCostaAll-Freshman Team, 2007
Sanna Talonen All-Freshman Team, 2007
Marissa Kazbour All-Freshman Team, 2007

# **HONORS AND AWARDS**

Erin McNulty	All-Freshman Team, 2007
Tori Huster	All-Freshman Team, 2008
Tiffany McCarty	All-Freshman Team, 2008
Casey Short	All-Freshman Team, 2008
Ella Stephan	All-Freshman Team, 2008

# CoSIDA/ESPN THE MAGAZINE ACADEMIC ALL-DISTRICT

nend bance nub biorn.	
India Trotter	First Team, 2005
Kelly Rowland	Third Team, 2005
Holly Peltzer	Third Team, 2005
Katrin Schmidt	
Mami Yamaguchi	
Becky Edwards	First Team, 2007
Katrin Schmidt	
Kirsten van de Ven	Second Team, 2007
Becky Edwards	Second Team, 2008
Sanna Talonen	Second Team, 2008
Marissa Kazbour	
Katrin Schmidt	
Lauren Switzer	
Becky Edwards	First Team, 2009
Tori Huster	Second Team, 2009
Marissa Kazbour	Third Team, 2009
Erin McNulty	Third Team, 2009
Tori Huster	Second Team, 2010
Tori Huster	First Team, 2011
Kassey Kallman	First Team, 2011
Janice Cayman	Second Team, 2011
Kassey Kallman	First Team, 2012
Casey Short	First Team, 2012

## SOCCERFLA.COM

India Trotter .... Florida Player of the Year - 2005, 2006

#### WEEKLY HONORS

Tiffany McCarty......Player of the Week (8/31/08)

# **COLLEGE SPORTS TELEVISION**

Leah Gallegos Second	Team All-American, 2003
----------------------	-------------------------

# SOCCER TIMES

ALL-AMERICANS	
Leah Gallegos	Second Team, 2003
Katie Beal	Honorable Mention, 2003
India Trotter	Honorable Mention, 2003

# ACC HONORS

ACC OFFENSIVE PLAYER OF THE YEAR		
Mami Yamaguchi		
Tiffany McCarty		
ACC FRESHMAN OF THE YEAR		
Tiffany McCarty		
ACC COACH OF THE YEAR		
Mark Krikorian		
ACC TOURNAMENT MVP		
Kelsey Wys2011		
ACC SCHOLAR-ATHLETE OF THE YEAR		
Tori Huster		
ALL-ACC		
Melissa Juhl, Second1996		
Emma Breland, First		
Cindy Schofield, First		
Amber Tollefson, Second		
Cindy Schofield, First		

Leah Gallegos, First	3
Joy McKenzie, First	4
India Trotter, First	4
Kelly Rowland, Second	4
Julia Schnugg, Second	4
Selin Kuralay, First	5
Viola Odebrecht, First	5
India Trotter, First	5
Selin Kuralay, First	5
Katrin Schmidt, First	5
India Trotter, First	5
Kelly Rowland, Second	5
Mami Yamaguchi, First	
Amanda DaCosta, Second	7
Amanda DaCosta, First	3
Sanna Talonen, First	3
Sarah Wagenfuhr, First	
Becky Edwards, Second	3
Becky Edwards, First	)
Tiffany McCarty, First	)
Amanda DaCosta, Second2009	)
Toni Pressley, Second	
Jessica Price, Second	
Toni Pressley, First	
Amanda DaCosta, First2010	)
Tori Huster, Second	)
Ines Jaurena, Second2010	
Kassey Kallman, Second2010	)
Kelsey Wys, Second	
Casey Short, Second2010	
Tori Huster, First	
Ines Jaurena, First2011	
Tiffany McCarty, First	
Ines Jaurena, First	
Kassey Kallman, First	
Kelsey Wys, First	
Dagny Brynjarsdottir, Second	
Tiffany McCarty, Second2012	
Casey Short, Second	2

#### **ALL-ACC FRESHMAN TEAM**

Emma Breland	2000
Katie Beal	2001
Camie Bybee	2001
Jez Ratliff	2001
Leah Gallegos	2002
Julia Schnugg	2003
India Trotter	2003
Libby Gianeskis	2004
Sara Wagenfuhr	2005
Katrin Schmidt	2005
Mami Yamaguchi	2005
Becky Edwards	2006
Amanda DaCosta	
Tori Huster	2008
Tiffany McCarty	2008
Casey Short	
Ines Jaurena	
Kassey Kallman	
Dagny Brynjarsdottir	2011
Jamia Fields	
Carson Pickett	
Isabella Schmid	2012

## ACC ALL-TOURNAMENT TEAM

Sarah Crawford	2000
Rachael Watkin	2000
Katie Beal	2001
Heather Dyche	2001
Amber Tollefson	2001
Katie Beal	2003
Joy McKenzie	2003
Kelly Rowland	



Tiffany McCarty is one of just six players in ACC history to earn both Player & Freshman of the Year accolades.

Leah Gallegos	2003
Holly Peltzer	
Ali Mims	
Kelly Rowland	
India Trotter	
Mami Yamaguchi	
Amanda DaCosta	
Katrin Schmidt	
Lauren Switzer	
Mami Yamaguchi	
Amanda DaCosta	
Becky Edwards	
Tiffany McCarty	
Jessica Price	
Janice Cayman	
Tiffany McCarty	
Toni Pressley	
Jessica Price	
Kelsey Wys	
Dagny Brynjarsdottir	
Tiffany McCarty	2012

#### ACC STATISTICAL LEADERS

Leah Gallegos	7 GWG, 2003
Mami Yamaguchi	
Mami Yamaguchi	
Mami Yamaguchi	
Mami Yamaguchi	
Sanna Talonen	
Jessica Price	
Jessica Price	
Tiffany McCarty	
Jessica Price	
Kelsey Wys	
Kelsey Wys	0.55 shutouts per game, 2010
Kelsey Wys	
Kelsey Wys	



# **HONORS AND AWARDS**

# ACC PLAYER OF THE WEEK

ACC PLAYER OF THE WEEK	
Oct. 21, 1996	Melissa Juhl
Oct. 19, 1998	Jill Ford
Sept. 24, 2001	Amber Tollefson
Oct. 8, 2001	Cindy Schofield
Nov. 5, 2001	Cindy Schofield
Sept. 23, 2002	Leah Gallegos
Oct. 14, 2003	Leah Gallegos
Sept. 20, 2004	Julia Schnugg
Oct. 11, 2004	Joy McKenzie
Sept. 12, 2005	Selin Kuralay
Sept. 19, 2005	Holly Peltzer
Oct. 31, 2005	Selin Kuralay
Aug. 28, 2006	Mami Yamaguchi
Oct. 21, 2008	Sanna Talonen
Nov. 4, 2008	Sanna Talonen
Sept. 8, 2009	Jessica Price
Sept. 22, 2009	Toni Pressley
Sept. 29, 2009	Tiffany McCarty
Oct. 20, 2009	Tiffany McCarty
Oct. 27, 2009	Ella Stephan
Oct. 4, 2010	Rachel Lim
Sept. 6, 2011	Jessica Price
Sept. 13, 2011	Tiffany McCarty
Aug. 28, 2012	Kelsey Wys
Sept. 4, 2012	Kristin Grubka
Sept. 18, 2012	Kelsey Wys
Oct. 2, 2012	Dagny Brynjarsdottir

#### ACC ALL-ACADEMIC TEAM

By Year:	
2005	
2006	4
2007	6
2008	4
2009	6
2010	7
2011	8
2012	7

#### By Name:

Becky Edwards (4)2006, 2007, 2008, 2009
Katrin Schmidt (4)2005, 2006, 2007, 2008
Tori Huster (3)
Kassey Kallman (3) 2010, 2011, 2012
Marissa Kazbour (3) 2007, 2008, 2009
Jessica Price (3)
Tiana Brockway (2)
Janice Cayman (2)2010, 2011
Jamia Fields (2)
Ines Jaurena (2)
Tiffany McCarty (2)
Erin McNulty (2)
Casey Short (2)
Sanna Talonen (2)
Kirsten van de Ven (2)2006, 2007
Kelsey Wys (2)
Amanda DaCosta (1)2010
Ali Mims (1)
Viola Odebrecht (1)
Kelly Rowland (1)
Ella Stephan (1)

## ACC ACADEMIC HONOR ROLL Six-Time Honoree

# 

Five-Time Honoree	
	1 2012
Casey Short2008, 2009, 2010, 201	1,2012

2006, 2007, 2008, 2009
1998, 1999, 2000, 2001
1999, 2000, 2001, 2002
1997, 1998, 1999, 2000
2008, 2009, 2010, 2011
1995, 1996, 1997, 1998
2007, 2008, 2009, 2010
1997, 1998, 1999, 2000
2005, 2006, 2007, 2008
2008, 2009, 2010, 2011

### Three-Time Honoree

Kristin Boyce	
Tiana Brockway	
Jessica Driscoll	1995, 1996, 1997
Becky Edwards	
Ines Jaurena	
Marissa Kazbour	
Lauren Lynch	1995, 1996, 1998
Tiffany McCarty	
Jez Ratliff	
Amber Tollefson	
Janna Walkup	1995, 1997, 1998
Rachael Watkin	1997, 1998, 2000

----

## Two-Time Honoree

Two-Time Honoree	
Katie Beal	
Jessica Bell	2002, 2003
Jordan Bryant	
Dagny Brynjarsdottir	2011, 2012
CC Cobb	2010, 2011
Sarah Crawford	1999, 2000
Sarah Deacon	1999, 2000
Maren Vik Edvardsen	1999, 2001
Jamia Fields	2011, 2012
Tori George	2000, 2001
Libby Gianeskis	2004, 2005
Jamie Gurtov	1998, 1999
Meredith Jones	1999, 2000
Kassey Kallman	2010, 2012
Rachel Lim	2007, 2009
Katie Lunn	1996, 1997
Margo McAuley	2007, 2008
Rachel McDowell	2003, 2004
Ali Mims	2001, 2004
Tifani Mullen	2009, 2010
Molly Nye	1996, 1998
Christy Peacock	1999, 2001
Holly Peltzer	2004, 2007
Erin Preston	2002, 2003
Kelly Rowland	2004, 2006
Melissa Samokishyn	2004, 2005
Nicole Sedgwick	
Sally Shelgren	1997, 1998
Jacki Stradtman	
Lauren Switzer	
Jessica Vaccaro	2004, 2005
Kirsten van de Ven	2005, 2006
Kelsey Wys	2009, 2010
Kerry York	
Susanna Zorn	2008, 2009

One-Time Honoree	
Tori Abnathy	2012
Marta Bakowska-Mathews	
Katie Bolinsky	
Erin Brown	2000
Camie Bybee	2002
Marion Cagle	
Janice Cayman	
Taryn Cervi	
Kirsten Crowley	2012
Amanda DaCosta	2009
Leslie Del Rio	
Stephanie Dietrich	
Marte Vik Edvardsen	
Danielle Foard	
Ashlee Fontes	
Jill Ford	
Ansley Gascoigne	
Katya Gokhman	
Kristin Grubka	
Michaela Hahn	2012
Janey Hallberg	1999
Kahlia Hogg	
Kelly Huff	1995
Iraia Iturregi	2006
Jordan Johnson	
Kim Johnson	1998
Melissa Juhl	1998
Nora Kervroedan	2012
Selin Kuralay	
Julie Lancos	2008
Erica Lewis	2002
Brittany Marriott	2007
Trish Martin	1999
Helena Mastrogianis	2004
Joy McKenzie	2001
Niki Mercier	2009
Kate Milstead	2007
Viola Odebrecht	2005
Alexandra Osorio	1998
Kelley Poole	1996
Toni Pressley	2011
Natalie Punal	2011
Katie Riley	
Kelly Robinson	
Kacy Scarpa	
Isabella Schmid	
Cindy Schofield	
Maike Seuren	
Katherine Spicer	
Colette Swensen	
Katie Talley	
Sanna Talonen	
India Trotter	
Sarah Wagenfuhr	
Melissa Wheeler	
Mami Yamaguchi	
Jennifer Yocca	

#### ACC WEAVER-JAMES-CORRIGAN POSTGRADUATE SCHOLARSHIP AWARD RECIPIENTS lez Ratliff

Jez Ratliff	2005
Kelly Rowland	2006
Tiana Brockway	2012

# **FIRST TEAM ALL-AMERICANS**



#### **LEAH GALLEGOS** 2003 - SOCCER BUZZ

Leah Gallegos made Florida State history in 2003 becoming the first Seminole to garner first team All-America honors. The distinction was well deserved as she played a vital role in leading Florida State to its first College Cup appearance scoring golden goals in back-to-back overtime victories over Auburn and West Virginia in the second and third rounds, respectively. Gallegos started all 26 games for the Garnet

and Gold in 2003 finishing her sophomore campaign with 39 points on 18 goals and three assists. It was a record breaking season for the Los Angeles, Calif., native as she established single-season school records for goals (18), game-winning goals (7), multi-goal games (5), shots (109) and shots on goal (60). She tied an FSU single-game record on October 27 with four goals and eight points in a win over Florida Atlantic. Following her second year at Florida State, Gallegos had scored more goals in her first two seasons (25) than any other player in school history. She went on to garner first team All-ACC accolades, while becoming the first Florida State player to receive All-America honors from the NSCAA (Third Team).



### VIOLA ODEBRECHT 2005 - SOCCER BUZZ

In just one season, Viola Odebrecht made a lasting impression at Florida State joining former Seminole Leah Gallegos as the only Seminole to be named a first team All-American by any organization. Odebrecht started 24 games in 2005 finishing second on the team in game-winning goals (5), third in goals (9), points (26) and shots (50) and tied for third in assists with eight. It did not take long for the German junior

midfielder to make herself feel at home scoring the first goal of the 2005 season, the game-winner, in a 4-0 victory over Southern California in what was her first collegiate game. Odebrecht tallied three multi-point games including her first career hat trick as Florida State defeated Virginia Tech 3-0. She led a Seminole offensive attack that established new single-season marks for goals and points. Along with Selin Kuralay and India Trotter, Odebrecht formed the first Seminole trio to tally nine or more goals in one season for the first time in program history. Odebrecht earned a spot on the All-ACC first team and was a Soccer Buzz Player of the Year finalist. She also performed in the classroom as a member of the ACC All-Academic Team and ACC Honor Roll honoree.



## **SELIN KURALAY** 2005 - SOCCER AMERICA 2006 - SOCCER BUZZ

Selin Kuralay earned the distinction as Florida State's first two-time, first team All-American claiming such honors from Soccer America and Soccer Buzz in 2005 and 2006, respectively. Kuralay had the most productive offensive season of any first-year Seminole in team history in 2005 with 41 points on 16 goals and nine assists. The Australian

**PAGE 67** 

native recorded either a game-winning goal (6) or game-winning assist (3) in nine of Florida State's school record 20 wins in 2005. She tallied five multi-goal games as a sophomore, while becoming the quickest player in FSU history to reach 10 goals doing so in the ninth game of the season. Kuralay finished the season becoming just the second player at Florida State to lead the team in every offensive category including points, goals, assists, game-winning goals, shots and shots on goal. In 2006, Kuralay led FSU in goals (13), points (29), shots (108) and game-winning goals (5) in 26 games. She began the season registering either a goal or an assist in the first five games. Kuralay was a two-time, first team All-ACC honoree. In 2006, Kuralay joined teammate India Trotter as FSU's first semifinalists for the MAC Hermann Trophy presented to the nation's top collegiate player. The Seminole forward was also a two-time Soccer Buzz Player of the Year finalist.



## KELLY ROWLAND 2006 - NSCAA

Kelly Rowland earned first team All-America honors from the NSCAA in her final season at Florida State. She finished her Seminole career appearing in 95 games while establishing a school record for consecutive starts with 87, a mark that stands to this day. Rowland led the Seminoles to three College Cup appearances including trips in her final two seasons. During her senior campaign, Rowland tallied 14 points on

five goals and four assists in over 2,200 minutes of action. She finished second on the team with four game-winning goals including the lone tally in a 1-0 shutout victory over Illinois in the third round of the NCAA Tournament. Rowland will forever be part of Florida State history as she assisted on the first Seminole goal in College Cup play finding India Trotter for a goal against Notre Dame in 2006. The Seminole defender was a two-time, second team All-ACC honoree and was named to the 2006 ACC and NCAA All-Tournament teams. Rowland earned a spot on the 2006 ACC All-Academic Team and was a two-time ACC Academic Honor Roll honoree. The Wallingford, Pa., native was the recipient of the ACC Weaver-James-Corrigan Postgraduate Scholarship in 2006.



# INDIA TROTTER 2006 - NSCAA & SOCCER AMERICA

India Trotter garnered first team All-America honors from the NSCAA and Soccer America as a senior in 2006. After receiving second team NSCAA All-America honors in 2005, Trotter became the first two-time NSCAA All-American in

school history. In her final season at Florida State, Trotter registered 19 points on eight goals and three assists in 26 games. She led the Seminoles to three appearances in the

College Cup including trips in her final two seasons and was named to the NCAA All-Tournament team in 2003, 2005 and 2006. Among her eight goals during her senior year, two came against 2006 National Champion North Carolina. Trotter will forever be part of Florida State history as she scored the first Seminole goal in College Cup play finding the back of the net against Notre Dame in 2006. She finished her career as Florida State's all-time leader in games played and the leading scorer in the NCAA Tournament tallying more goals, points and game-winning goals than any Seminole in postseason play. In 2006, Trotter joined teammate Selin Kuralay as FSU's first semifinalists for the MAC Hermann Trophy presented to the nation's top collegiate player. As a member of the All-ACC first team in 2006, the Ft. Lauderdale, Fla., native became FSU's first three-time All-ACC honoree. Trotter was also named one of four finalists for the Honda Award in 2006.



### MAMI YAMAGUCHI\* 2007 - NATIONAL PLAYER OF THE YEAR; SOCCER BUZZ, SOCCER AMERICA, NSCAA

Mami Yamaguchi became the most decorated player in Florida State soccer history in 2007 as the winner of the M.A.C. Hermann Trophy, presented to the top female player in NCAA Division I soccer, and the school's first consensus first team All-American. Yamaguchi claimed the top individual honor after leading the country in points (66), while finishing second

in goals (24) and assists (18). She concluded the season as the only student-athlete in the nation to rank in the top 10 in three major offensive categories including points per game, goals per game and assists per game. In the 2007 NCAA Tournament, she paced the Seminoles with three goals and eight assists as her assist total set the all-time postseason school mark. The junior forward played a vital role in leading the Seminoles to their first appearance in the national championship game that same year. Yamaguchi began the 2007 season registering a point in her first 10 games, while setting the school record by scoring at least one goal in seven consecutive contests. She finished the season registering a point in 22 of 26 games for the Seminoles. By year's end, Yamaguchi held the FSU single-season records for points, goals and assists. She also set the school record for points in ACC play with 15. During the 27-game schedule in 2007, Yamaguchi registered 12 multi-point performances to lead the ACC. She tallied three hat tricks that year to become the first Seminole to register three three-goal games in a career. In 2007, the Tokyo, Japan native was also recognized as the NSCAA Player of the Year and the ACC Offensive Player of the Year as well as earning first team All-ACC recognition.





#### AMANDA DACOSTA 2008 - NSCAA & SOCCER BUZZ

Amanda DaCosta joined Leah Gallegos and Sanna Talonen as the only student-athletes in Florida State history to earn All-America honors as a sophomore. DaCosta finished the season fifth on the team in points with four goals and six assists. The Katonah, N.Y., native was involved in six gamewinning situations in 2008 with two game-winning goals and a team-high four game-winning assists. She notched the first

multi-goal game of her career in the season opener against UCF scoring two first half goals, while tying a career-high with four points. The sophomore midfielder finished the season with three multi-point performances. She was fourth on the team in shots with 43 as she tallied at least one shot in 18 straight contests. DaCosta went on to receive first team All-ACC accolades in 2008 marking the only Seminole to repeat as an all-conference honoree from 2007. She was also named a MAC Hermann Trophy Watch List candidate and a finalist for Soccer Buzz Player of the Year, while adding second team MVP honors to her list of accolades in 2008.



## SANNA TALONEN 2008 - SOCCER AMERICA & SOCCER BUZZ

Sanna Talonen joined Leah Gallegos and Amanda DaCosta as the only student-athletes in Florida State history to earn All-America honors as a sophomore. Talonen had a stellar season in 2008 finishing the year as the team leader in points (36), goals (16) and game-winning goals (6) en route to earning first team All-ACC accolades. At one point during the year, Talonen registered a goal in six straight games, the second

longest streak in school history. She wreaked havoc away from home in her two seasons at Florida State notching 32 career points on the road, while 11 of her 16 goals in 2008 came away from home. On the career charts, Talonen sits first all-time at FSU in game-winning goals (12) and multi-goal games (9). She also set the single-season school record for points and goals in ACC play with 19 and nine, respectively. With two goals and an assist against Mississippi Valley State in the first round of the NCAA Tournament, Talonen became the all-time leader at Florida State for points (22) and goals (10) in postseason play. The Finnish native was named a semifinalist for the MAC Hermann Trophy and finalist for Soccer Buzz Player of the Year in 2008, while being named a first team MVP and a second team All-American by Soccer America and the NSCAA, respectively.



### BECKY EDWARDS 2008 & 2009 - NSCAA

Becky Edwards became FSU's second two-time, first team All-American by the NSCAA. The Downingtown, Pa., native had a breakout year in her final season at Florida State in 2009 starting all 25 games for the Seminoles in 2009. Edwards finished third on the team in points (18) recording careerhighs in points, goals (5) and shots (46). She tied a careerhigh with eight assists, a mark she established as a freshman

back in 2006. The senior captain finished her Seminole career tied for fifth all-time in appearances with 95, while sitting sixth in career starts with 89. Edwards tallied 20 assists over her four year career, tied for sixth all-time at FSU, including eight game-winners. She earned first team All-ACC accolades as a senior and became the school's first CoSIDA Academic All-American earning third team honors in 2009. In 2008, Edwards appeared in 17 games while making 12 starts and tallied three points on a goal and an assist in over 1,300 minutes of action. Edwards played an integral role in the Seminole backline which gave up just 15 goals all season, the fewest allowed in school history. She was also part of the defensive unit that put together four consecutive shutout victories in league play for the first time in school history. The Seminole defense finished the 2008 season ranked ninth nationally in shutout percentage (.609) and 18th in goals against average (0.632). Edwards went on to claim a gold medal in 2008 as a member of the U.S. U-20 Women's National Team that captured the FIFA Youth World Cup in Chile.



### **TIFFANY McCARTY\*** 2009 - NSCAA, SOCCER AMERICA & TOPDRAWERSOCCER; 2011 - SOCCER AMERICA

Tiffany McCarty was named a consensus first team All-American by the NSCAA, Soccer Amercia and TopDrawerSoccer.com in 2009 following an outstanding sophomore campaign. The Laurel, Md., native finished the season with 41 points on 17 goals and seven assists. She led

the team in goals, shots (67) and a shots on goal percentage of .716, while closing out the year as the ACC leader in goals scored and second in points. She set the singleseason record for points in ACC play in 2009 with 20 on eight goals and four assists. McCarty was tabbed ACC Offensive Player of the Year joining Mami Yamaguchi as the only two Seminole student-athletes to earn the honor. At the time, she became just the sixth player in conference history to earn both Freshman of the Year and Player of the Year accolades and is just the second player in the ACC to win Player of the Year accolades and is just the second player in the ACC to win Player of the Year honors a year after being named Freshman of the Year (Lindsay Tarpley, North Carolina, 2002-03). In 2011, McCarty set career-highs for points (42), goals (18), shots (80) and GWGs (4), while becoming the school's all-time career leader in points, goals and shots. The speedy forward finished ranked in the top 10 in the ACC in four offensive categories. She started all 26 games in 2011 and played a key role in leading FSU to its fifth College Cup appearance and its first ACC Championship.



### TONI PRESSLEY 2010 - SOCCER AMERICA

Toni Pressley earned first team All-America distinction by Soccer America in 2010. The Melbourne, Fla., native finished the season with 10 points on four goals and two assists, while serving as the leader on the Seminole backline. Pressley kicked a team high three game-winning goals, including the game-winning goal against USF in the second round of the NCAA Tournament. She finished the year as

an All-ACC first team member, while garnering third team All-America honors from the NSCAA and fourth team accolades from TopDrawerSoccer.com. Pressley helped lead the Seminoles to the top ranked defense in the ACC allowing a conference low 14 goals during the regular season including five against league foes. After making it to the NCAA Quarterfinals for the third time in her career, the Seminole defense finished the season with the third lowest goals against average in school history at 0.85 allowing only 20 goals in 23 games of action.



# INES JAURENA 2012 - NSCAA & SOCCER AMERICA

Ines Jaurena became the 12th Seminole to earn first team All-America accolades as she earned the honor from both the NSCAA and Soccer America in 2012. The French native started all 24 games in the backline for Florida State in leading the Seminoles to the College Cup for the second consecutive year and sixth time overall. FSU's defense ranked as one of the nation's best in 2012 finishing the year ranked in the top

40 in shutout percentage (2nd - 0.708), goals against average (12th - .619) and save percentage (36th - .839). The Seminoles set the school-record for shutouts (17) and the lowest goals against average (0.62), while tying the record for the fewest goals allowed with 15. Offensively, Jaurena ranked sixth on the team with 11 points on four goals and three assists including a career-high three game-winning goals. She tallied the second most minutes played on the team with 2,114. The senior defender wrapped up a stellar playing career at Florida State as a three-time all-conference honoree earning first team All-ACC accolades in 2011 and 2012. Along with her first team All-America recognition, Jaurena was named a finalist for the Honda Award and a semifinalist for the MAC Hermann Trophy in 2012.

\* denotes consensus first team All-American





### ALL-TIME WINNING STREAKS

- 2012 Began with a 3-2 win 8/17 at Minnesota; ended with a 3-2 loss 10/28 at BC. 14 2005 Began with a 3-0 win 10/2 vs. Virginia Tech; ended with a 2-0 loss 11/4 9 to Virginia.
- Began with a 4-0 win 8/26 vs. Southern Cal; ended with a 4-1 loss 9/22 to 2005 North Carolina.
- Began with a 3-1 win 9/28 vs.. Virginia Tech; ended with a 2-2 tie 10/30 at 2008 7 North Carolina.
- 2006 Began with a 2-1 win 8/27 vs. Portland; ended with a 2-1 loss 9/21 at 6 North Carolina
- Began with a 3-1 win 9/12 vs. UCF; ended with a 1-0 loss 10/14 at 2010 6 North Carolina.
- 6 2011 Began with a 1-0 win 8/26 vs. New Mexico ended; with a 2-0 loss 9/15 at WF. Began with a 3-1 victory on 9/22 vs. UCF; ended with a 0-0 tie 10/14 at 5 2000 NC State.
- 2003 Began with a 6-1 win 9/14 vs. San Diego State; ended with a 3-2 loss 10/4 at UVa. 5
- Began with a 7-0 win 8/21 vs. JU; ended with a 1-0 (ot) loss 9/10 at UCF; 5 (2) 2009 Began with a 8-0 win 9/13 vs. UAB; ended with a 3-0 loss 10/8 at Wake Forest.

#### ALL-TIME UNBEATEN STREAKS

- 2012 Began with a 3-2 win 8/17 at Minnesota; ended with a 3-2 loss 10/28 at BC. 14 Began with a 3-1 win 9/28 vs. Virginia Tech; ended with a 2-0 loss 11/28 at 13 2008
- Notre Dame in NCAA Quarterfinals. Began with a 1-0 win 10/16 vs. Boston College; ended with a 3-0 loss 12/2 in 10 2011 College Cup Semifinals vs. Stanford.
- 9 2005 Began with a 3-0 win 10/2 vs. Virginia Tech; ended with a 2-0 loss 11/4 to Virginia.
- 8 2006 Began with a 2-0 win 9/24 at NC State; ended with a 3-1 loss 10/22 at Duke.

# ALL-TIME WINNING STREAKS

- (START OF A SEASON)
- Began with a 3-2 win 8/17 at Minnesota; ended with a 3-2 loss 10/28 at BC. 14 2012 7 2005 Began with a 4-0 win 8/26 vs. Southern Cal; ended with a 4-1 loss 9/22 to North Carolina.
- 6 2006 Began with a 2-1 win 8/27 vs. Portland; ended with a 2-1 loss 9/21 at North Carolina. 2009 Began with a 7-0 win 8/21 vs. JU; ended with a 1-0 (ot) loss 9/10 at UCF. 5

#### ALL-TIME UNBEATEN STREAKS (START OF A SEASON)

- 2012 Began with a 3-2 win 8/17 at Minnesota; ended with a 3-2 loss 10/28 at BC. 14 2005 Began with a 4-0 win 8/26 vs. Southern Cal; ended with a 4-1 loss 9/22 to North Carolina
- 6 2006 Began with a 2-1 win 8/27 vs. Portland; ended with a 2-1 loss 9/21 at North Carolina.
- Began with a 7-0 win 8/21 vs. JU; ended with a 1-0 (ot) loss 9/10 at UCF. 5 2009

# CONSECUTIVE HOME VICTORIES

- 18 2011-12 Began with a 1-0 win 10/16/11 vs BC; still active...
- 18 2008-09 Began with a 3-1 win 9/28/08 vs. VT; ended with a 2-0 loss 11/27/09 in NCAA Quarterfinals to Notre Dame.
- 11 2003-04 Began with a 7-1 win 9/19 vs. Miami: ended with a 2-1 loss 9/14 to Florida.
- 10 2005-06 Began with a 3-1 win 9/25 vs. NC State; ended with a 0-0 (20t) tie 9/28 to Virginia.
- 2007-08 Began with a 4-1 win 9/30 vs. NC State; ended with a 1-0 loss 9/7 vs. Florida. 10

#### HOME UNBEATEN STREAKS

- 24 2005-07 Began with a 3-1 win 9/25/05 vs. NC State; ended with a 2-1 (ot) 9/27/07 to North Carolina
- 18 2011-12 Began with a 1-0 win 10/16/11 vs BC; still active...
- 2008-09 Began with a 3-1 win 9/28/08 vs. VT; ended with a 2-0 loss 11/27/09 18 in NCAA Ouarterfinals to Notre Dame.
- 2010-11 Began with a 3-1 win 9/12/10 vs. UCF; ended with a 2-0 loss 9/29/11 to UNC. 14 Began with a 4-1 win 11/8 vs. Jacksonville in the NCAA Regional; ended with 12 2000-02 2-1 loss 9/8 to LSU.

## **CONSECUTIVE ROAD VICTORIES**

- 5 2012 Began with a 3-2 win 8/17 at Minnesota; ended with a 3-2 loss 10/18 at BC.
- 5 2005 Began with a 4-0 win 8/26 vs. Southern Cal; ended with a 1-0 loss 9/29 to Virginia.
- 1996 Began with a 4-1 win 8/31 at West Florida; ended with a 3-0 loss 9/22 at Duke. 5

# ROAD UNBEATEN STREAKS

- Began with a 4-1 win 8/29 at Penn State; ended with a 2-0 loss 11/28 at 12 2008 Notre Dame in NCAA Quarterfinals.
- 2004-05 Began with a 3-2 win 10/17 vs. NC State: ended with a 1-0 loss 9/29 to Virginia. 9 Began with a 2-0 win 10/27 at Virginia Tech; ended with a 3-0 loss 12/2 in 2011 6 College Cup Semifinals vs. Stanford.
- 2012 Began with a 3-2 win 8/17 at Minnesota; ended with a 3-2 loss 10/18 at BC. 5
- Began with a 2-1 win 9/11 at Miami; ended with a 1-0 loss 11/24 at Connecticut. 5 2002
- 1996 Began with a 4-1 win 8/31 vs. West Florida: ended with a 3-0 loss 9/22 at Duke. 5

# ACC WIN STREAKS

10	2011-12	Began with a 1-0 win 10/16/11 vs BC; ended with a 3-2 loss at BC 10/18/12.
7	2008	Began with a 3-1 win 9/28 vs. Virginia Tech; ended with a 2-2 tie 10/30 at UNC.
7	2005	Began with a 3-0 win 10/2 vs. Virginia Tech; ended with a 2-1 loss 9/21 at UNC.
5	2009-10	Began with a 2-1 win 11/1 at Virginia Tech; ended with a 1-0 loss 10/14 at
		North Carolina.

#### ACC UNBEATEN STREAKS

- 08-09 Began with a 3-1 win 9/28 vs. Virginia Tech; ended with a 3-0 loss 10/8 at 12 Wake Forest.
- 10 2011-12 Began with a 1-0 win 10/16/11 vs BC; ended with a 3-2 loss at BC 10/18/12. 05-06 Began with a 3-0 win 10/2 vs. Virginia Tech; ended with a 2-1 loss 9/21 at North Carolina
- 2006 Began with a 2-0 win 9/24 at NC State; ended with a 3-0 loss 10/22 at Duke. 7

### **CONSECUTIVE SHUTOUTS (TEAM)**

-		
9	2012	Began with a 1-0 9/9 at Arkansas; ended with a 3-2 loss 10/18 at BC.
6	2003	Began with a 3-0 win 10/7 at UCF; ended with a 1-0 loss 10/31 at North Carolina.
4	(2) 2008	Began with 1-0 win 10/2 at Maryland; ended with a 5-2 win 10/19 vs Duke;
		Began with 0-0 tie 11/5 vs. Virginia Tech; ended with 2-0 loss 11/28 at Notre Dame.
4	2006	Began with a 3-0 win 10/24 vs. Jacksonville; ended with a 2-1 loss 11/5 to UNC.
4	2005	Began with a 7-0 win 9/1 vs. Jacksonville; ended with a 4-2 win 9/16 at Florida.
		C V

# **CONSECUTIVE SHUTOUTS (INDIVIDUAL)**

CONDLC		<b>VLO</b>	
Kelsey Wys	6	2012	Began with a 1-0 win 9/9 at Arkansas; end with a 3-2 loss 10/18 at BC.
Joy McKenzie	6	2003	Began with a 3-0 win 10/7 at UCF; ended with a 1-0 loss 10/31 at UNC.
Kate Milstead	4	2008	Began with a 1-0 win $10/2$ at Maryland; ended with a 5-2 win $10/19$ vs. Duke.
Ali Mims	4	2005	Began with a 7-0 win 9/1 vs. Jacksonville; ended with a 4-2 win 9/16 at Florida.
Erin McNulty	3	2007	Began with a 1-0 win 10/7 at Virginia Tech; ended with a 4-1 win 10/21 vs. Miami.
Ali Mims	3	2006	Beganwitha0-0tie10/28vs.Clemson;endedwitha2-1loss11/5toUNC.
Ali Mims	3	2005	Began with a $5-0 \sin 10/25$ vs. The Citadel; ended with a $2-0 \log 11/4$ to Virginia.
Sarah Crawford	3	2000	Beganwitha1-0win10/1atOregon;endedwitha3-2win10/17vs.UNC.
Jamie Gurtov	3	1999	Began with a 1-0 win 9/7 at USF; ended with a 9-0 loss 9/17 at UNC.
Melissa Juhl	3	1997	Began with a 3-0 win $10/5$ at Elon; ended with a 6-0 loss $10/15$ at Florida.
Kelsey Wys	3	2010	Began with a 1-0 win 9/19 vs Arkansas; ended with a 3-1 win 10/3 vs. Duke.

### **CONSECUTIVE SHUTOUT MINUTES (TEAM)**

034:09	2012	Began with a 2-1 win 9/7 vs Cal St Fullerton; end with a 3-2 loss 10/18 at BC.
799:29	2003	Began with a 3-2loss 10/4 at Virginia; ended with a 1-0loss 10/31 at North Carolina.
69:07	2008	Began with a 3-1 win 9/28 vs. Virginia Tech; ended with a 5-2 win 10/19 vs. Duke
460:51	2006	Began with a 3-1 loss $10/22$ at Duke; ended with a 2-1 loss $11/5$ to North Carolina.
139:51	2008	Began with a 5-2 win 11/2 at NC State; ended with a 2-0 loss 11/28 at
		Notre Dame in NCAA Quarterfinals

#### **CONSECUTIVE ACC SHUTOUTS**

8	2011-12	Began with a 1-0 win 10/27/11 at VT; ended with a 3-2 loss 10/18 at BC.
4	2003	Began with a 3-0 win 10/10 vs. Duke; ended with a 1-0 loss 10/31 at
		North Carolina.

2008 Began with a 1-0 win 10/2 at Maryland; ended with a 5-2 win 10/19 vs. Duke. 4

#### **CONSECUTIVE GAMES** WITH A GOAL SCORED (TEAM)

Began with a 2-1 (ot) loss 11/5/06 vs. North Carolina at ACC Tournament; 26 06-07 ended with a 1-0 loss 11/11/07 vs. North Carolina at ACC Tournament. Began with a 2-1 win over Oregon 9/1; ended with a 1-0 loss to Connecticut 11/24. 2002 21 Began with a 3-2 win 8/17 at Minnesota; ended with a 1-0 loss 10/25 at Miami. 16 2012 14 2000 Began with a 3-2 win over Florida 8/25; ended with a 0-0 tie at NC State 10/14. Began with a 3-2 win over Louisville; ended with a 0-0 tie vs. Virginia 11/9. 12 2001 12 2010 Began with a 1-0 win over Wash State 8/20; ended with a 1-0 loss at North Carolina 10/14.

## **CONSECUTIVE GAMES** WITH A GOAL SCORED (INDIVIDUAL)

Tiffany McCarty	7	2012	Began 10/28 vs BC - ACC Tourney; ended 11/30 vs Penn State.
Mami Yamaguchi	7	2007	Began 9/3 vs. Cal State Northridge; ended 9/22 at UCF.
Sanna Talonen	6	2008	Began 10/12 at Miami; ended 11/2 at NC State.
Cindy Schofield	5	2001	Began 10/19 vs. NC State; ended 11/7 vs. Maryland.
Selin Kuralay	4	2006	Began 9/1 at Arizona State; ended 9/14 at FAU.
India Trotter	4	2005	Began 11/11 vs. FAU; ended 12/2 to UCLA.
Emma Breland	4	2000	Began 9/24 vs. FIU; ended 10/14 at NC State.
Kelley Poole	4	1996	Began 9/29 against Furman; ended 10/13 vs. Maryland.

SEMINOLES.COM

# **SCORING RECORDS & RANKINGS**

# ALL-TIME HAT TRICKS

9/22/11at Clemson, Tiffany McCarty (3), Jr.
8/21/09vs Jacksonville, Becky Edwards (3), Sr.
11/30/07vs Connecticut, Sanna Talonen (3), Fr.
11/16/07 vs Kennesaw St., Sanna Talonen (3), Fr.
9/18/07 vs North Florida, Mami Yamaguchi (3), Jr.
9/12/07vs Troy, Mami Yamaguchi (3), Jr.
9/3/07.vs Cal St. Northridge, Mami Yamaguchi (3), Jr.
11/10/06vs Jacksonville, Katrin Schmidt (3), So.
10/2/05at Virginia Tech, Viola Oderecht (3), Jr.
10/27/03 vs FAU, Leah Gallegos (4), So.
9/20/02vs Clemson, Leah Gallegos (3), Fr.
10/23/01vs Miami, Cindy Schofield (3), Jr.
9/01/98vs Furman, Maren Vik Edvardsen (4), Fr.
9/15/96at Jacksonville, Kasey McCall (3), Fr.
10/27/95at Georgia, Alex Osorio (3), Fr.
9/13/95vs Jacksonville, Kelly McGrath (3), Sr.
9/13/95vs Jacksonville, Alex Osorio (3), Fr.

# ALL-TIME MULTI-GOAL GAMES

ALL-TIME MULTI-GUAL GAMES
2012 Tiffany McCarty (CoC, BC, MVSU, TTU)
Kristin Grubka (JSU)
2011 Tiffany McCarty (CLEM, UF)
2010Janice Cayman (NCSU, VT)
Casey Short (NCSU, MTSU)
2009Becky Edwards (JU)
Rachel Lim (USA, UAB)
Jessica Price (STET, WSU, CLEM, SELA)
Tiffany McCarty (WSU, UAB, CLEM VT)
Katie Bolinsky (UAB)
2008 Amanda DaCosta (UCF)
Casey Short (UCF)
Tiffany McCarty (PSU, USC, Duke)
Sanna Talonen (UConn, Auburn, UNC, MVSU)
Marissa Kazbour (WF)
Sarah Wagenfuhr (NCSU)
2007Sanna Talonen (FMU, Troy, UM, KSU, UConn)
Mami Yamaguchi (CSNU, Troy, UNF, CLEM, WF)
Becky Edwards (Troy)
Erika Sutton (FMU)
Lauren Switzer (WF)
Kirsten van de Ven (LSU)
2006Katrin Schmidt (JU)
Selin Kuralay (WF)
2005India Trotter (JU, FAU)
Selin Kuralay (UCF, UF, CLEM)
Holly Peltzer (UF, CLEM)
Viola Odebrecht (VT)
Alli Ferreri (Citadel)
2004Julia Schnugg (ASU)
2003Leah Gallegos (JU, USF, WF, Duke, FAU)
Katie Beal (SDSU)
Camie Bybee (UM)
Julia Schnugg (UM)
2002Leah Gallegos (CLEM)
Cindy Schofield (WF, GMU, JU)
Erica Lewis (NCSU)
2001Cindy Schofield (GMU, UCF, UM)
Amber Tollefson (CLEM, MD)
Jez Ratliff (NCSU)
Camie Bybee (MD)
2000 Emma Breland (JU, Ore St, TX A&M)
Marte Vik Edvardsen (UM)
1999 Maren Vik Edvardsen (Mercer, STET)
1998Danielle Foard (MD)

Maren Vik Edvardsen (Furman, Syracuse) 1996......Kasey McCall (App ST, JU) Erin Grimsley (UNF) Kelly Poole (Furman) 1995.....Alex Osorio (JU) Kelly McGrath (JU) Jessica Driscoll (JU)

# FSU'S ALL-TIME GOLDEN GOALS

Date	Player	Team
Nov. 16, 2012	. Tiffany McCarty	^Texas Tech
Oct. 14, 2012	Ines Jaurena	Virginia
Oct. 30, 2011	Jessica Price ^^at N	lorth Carolina
Sept. 30, 2010	Rachel Lim	Wake Forest
Sept. 19, 2010	Tori Huster	Arkansas
Nov. 20, 2009	Jessica Price	.^Texas A&M
Oct. 22, 2009	. Ella Stephan N	lorth Carolina
Sept. 18, 2009	. Toni Pressley	at Florida
Oct. 2, 2008	Sanna Talonen	at Maryland
Nov. 30, 2007	Sanna Talonen	^Connecticut
Sept. 1, 2006	. Selin Kuralay at	Arizona State
Oct. 23, 2005	. Mami Yamaguchi	Duke
Aug. 28, 2005	Selin Kuralayat Loyol	la Marymount
Sept. 12, 2004	. Leah Gallegos	Stetson
Nov. 23, 2003	. Leah Gallegos^at	West Virginia
Nov. 16, 2003	. Leah Gallegos	^Auburn
Sept. 21, 2003	. Julia Schnugg	Ole Miss
Sept. 20, 2002	. Leah Gallegos	Clemson
Oct. 7, 2001	. Jez Ratliff	Duke
Sept. 23, 2001	. Cindy Schofield	NC State
Oct. 17, 2000	. Kristin Boyce N	lorth Carolina
Aug. 27, 2000	. Marte Vik Edvardsen	USF
Oct. 18, 1998	Alex Osorio	at Maryland
· · ·	. Sally ShelgrenFlorida	International
^ denotes NCAA	A Tournament Match	
^^ denotes ACC	Tournament Match	

# FSU'S ALL-TIME COMEBACK WINS

F50 5 ALL-TIME COMEDACK WIN5			
Date	Team (Rank)	Deficit Final	
Nov. 16, 2012	Texas Tech	1-0 (2ot) 3-2	
Aug. 17, 2012	Minnesota	2-0 3-2	
Nov. 6, 2011	Wake Forest (9)*	1-0 (2ot) 1-1	
Nov. 4, 2011	Virginia (5)	1-0 2-1	
Oct. 23, 2011	Miami	2-1 4-2	
Oct. 3, 2010	Duke (16)	1-0 3-1	
Nov. 20, 2009	Texas A&M (23)	1-0 (2ot) 2-1	
Oct. 22, 2009	North Carolina (2)	2-1 (2ot) 3-2	
Nov. 2, 2008	NC State	2-0 5-2	
Nov. 30, 2007	Connecticut (24) 1-	-0 & 2-1 (2ot) 3-2	
Sept. 30, 2007	NC State	1-0 4-1	
Nov. 24, 2006	Clemson (23)	1-0 2-1	
Oct. 19, 2006	Wake Forest (9) 1	-0 & 2-1 3-2	
Oct. 11, 2006	Stetson	1-0 2-1	
Oct. 1, 2006	Virginia Tech	1-0 2-1	
Aug. 27, 2006	Portland (1)	1-0 2-1	
Oct. 21, 2005	Wake Forest	1-0 4-1	
Sept. 16, 2005	Florida	2-1 4-2	
Aug. 28, 2005	Loyola Marymount	1-0 (2ot) 2-1	
Aug. 29, 2004	Southern Cal	1-0 2-1	
Aug. 27, 2004	Arizona State	1-0 3-2	
Nov. 16, 2003	Auburn (16)	1-0 (ot) 2-1	
Sept. 26, 2003	Maryland (14)	1-0 2-1	
Sept. 27, 2002	Florida (21)	1-0 2-1	
Sept. 20, 2002	Clemson (17)	3-2 (ot) 4-3	
Nov. 4, 2001	Jacksonville	1-0 5-1	

Oct. 7, 2001	Duke	2-0	3-2	
Sept. 30, 2001	Louisville	1-0	3-2	
Sept. 21, 2001	Kansas	1-0	4-1	
Sept. 17, 2001	Clemson (7)	2-1	3-2	
Oct. 17, 2000	North Carolina (2)	1-0 (2	ot) 3-2	
Sept. 29, 2000	Oregon State	1-0	2-1	
Aug. 27, 2000	South Florida	1-0 (2	ot) 2-1	
Aug. 25, 2000	Florida (6)	2-1	3-2	
Oct. 18, 1998	Maryland	1-0 (	ot) 3-2	
Sept. 5, 1998	Syracuse	2-1	3-2	
Sept. 11, 1997	South Alabama	1-0	2-1	
Oct. 27, 1996	NC State	2-1	4-2	
BOLD denotes home game				

\*denotes ACC Championship game won in pks (3-1)

# **HIGHEST RANKING BY POLL**

NSCAA	
SoccerBuzz	
Soccer America	
	8/27/06 - 9/18/06)
CollegeSoccer.com	

# FINAL NSCAA RANKINGS

NR
NR
NR
NR
NR
NR
2
6
6
7

#### ALL-TIME NSCAA RANKINGS 2000 (Ranked: 10 Weeks; High: 14)

-000 (Italinear 10 110010)	<u></u>
Sept. 1121	Oct. 1623
Sept. 1818	Oct. 2317
Sept. 2521	Oct. 3016
Oct. 222	Nov. 6
Oct. 919	Dec. 6 - Final14

# 2001 (Ranked: 9 Weeks; High: 12)

Aug. 15 - Preseason16	Oct. 1519
Sept. 313	Nov. 519
Sept. 24t-12	Nov. 1216
Oct. 120	Nov. 26 - Final20
Oct. 816	

#### 2002 (Ranked: 9 Weeks; High: 15)

Aug. 21 - Preseason17	Oct. 2815
Sept. 217	Nov. 4
Sept. 2325	Nov. 11
Sept. 3021	Dec. 16 - Final19
Oct. 719	

# NATIONAL RANKINGS

#### 2003 (Ranked: 5 Weeks; High: 4)

Aug. 18 - Preseason15	Nov. 1012
Oct. 27	Dec. 8 - Final4
Nov. 319	

## 2004 (Ranked: 11 Week; High: 6)

Aug. 24 - Preseason7	Oct. 1214
Sept. 66	Oct. 1914
Sept. 1418	Oct. 2616
Sept. 2112	Nov. 2
Sept. 2814	Nov. 9
Oct. 517	

### 2005 (Ranked: 11 Weeks; High: 4)

Sept. 6*16	Oct. 189
Sept. 1316	Oct. 256
Sept. 2012	Nov. 1 t-6
Sept. 2714	Nov. 8
Oct. 417	Dec. 6 - Final 4
Oct. 119	

#### 2006 (Ranked: 12 Weeks; High: 2 - 3 Weeks)

Aug. 15 - Preseason6	Oct. 106
Sept. 52	Oct. 175
Sept. 122	Oct. 247
Sept. 192	Oct. 316
Sept. 264	Nov. 75
Oct. 35	Dec. 5 - Final4

#### 2007 (Ranked: 12 Weeks; High: 2)

Aug. 14 - Preseason6	Oct. 915
Sept. 49	Oct. 1612
Sept. 1113	Oct. 2310
Sept. 1811	Oct. 3015
Sept. 2514	Nov. 614
Oct. 217	Dec. 12 - Final2

#### 2008 (Ranked: 14 Weeks: High: 4 - 2 Weeks)

Aug. 12 - Preseason4	Oct. 79
Aug. 265	Oct. 14
Sept. 24	Oct. 216
Sept. 97	Oct. 286
Sept. 169	Nov. 45
Sept. 238	Nov. 116
Sept. 3011	Dec. 9 - Final 6

## 2009 (Ranked: 14 Weeks; High: 4 - 2 Weeks)

Aug. 11 - Preseason6	Oct. 65
Aug. 255	Oct. 139
Sept. 15	Oct. 207
Sept. 84	Oct. 274
Sept. 155	Nov. 36
Sept. 225	Nov. 106
Sept. 295	Dec. 8 - Final6

#### 2010 (Ranked: 14 Weeks; High: 5)

Aug. 10 - Preseason6	Oct. 512
Aug. 246	Oct. 1210
Aug. 315	Oct. 1910
Sept. 710	Oct. 269
Sept. 1414	Nov. 29
Sept. 2113	Nov. 9 11
Sept. 2814	Dec. 7 - Final7
-	

# 2011 (Ranked: 14 Weeks; High: 3 - 2 Weeks)

Aug. 9 - Preseason5	Oct. 413
Aug. 239	Oct. 1117
Aug. 307	Oct. 1819
Sept. 65	Oct. 2517
	Nov. 1
Sept. 2010	Nov. 89
	Dec. 6 - Final3

#### 2012 (Ranked: 14 Weeks: High 1 - 8 Weeks)

Aug. 7 - Preseason4	Oct. 21
Aug. 213	Oct. 91
Aug. 281	Oct. 161
Sept. 41	Oct. 23
Sept. 111	Oct. 305
Sept. 181	Nov. 6
Sept. 251	Dec. 4 - Final 4
* denotes start of streak ranked in	n consecutive polls

# WINS OVER RANKED TEAMS

NSCAA Ranking At Time of the Game

NSCAA Ranking At Time of the Game			
Date	Site	Team, Score	
Nov. 18, 2012	H^	No. 15 Texas A&M, 4-0	
Oct. 28, 2012	H^^	No. 21 Boston College, 4-0	
Oct. 21, 2012		No. 5 Maryland, 1-0	
Oct. 14, 2012	Н	No. 13 Virginia, 1-0 (ot)	
Oct. 11, 2012	Н	No. 19 Virginia Tech, 1-0	
Sept. 27, 2012	Α	No. 9 North Carolina, 1-0	
Sept. 16, 2012	Н	No. 14 Wake Forest, 1-0	
Sept. 13, 2012	Н	No. 2 Duke, 1-0	
Aug. 31, 2012	Н	No. 22 Florida, 1-0	
Aug. 24, 2012	Α	No. 9 UCF, 1-0	
Nov. 8, 2011	H^	No. 8 Virginia, 3-0	
Nov. 4, 2011	N^^	No. 5 Virginia, 2-1	
Oct. 30, 2011		11 North Carolina, 1-0 (20t)	
Oct. 16, 2011		No. 9 Boston College, 1-0	
Sept. 9, 2011	Α	No. 9 Florida, 3-2	
Sept. 2, 2011	Н	No. 11 Marquette, 3-1	
Aug. 19, 2011	Α	No. 19 Oregon State, 1-0	
Nov. 20, 2010		No. 12 Marquette, 3-0	
Nov. 14, 2010		No. 25 South Florida, 2-1	
Oct 31, 2010	A	No. 11 Boston College, 1-0	
Oct 3, 2010	Н	No. 16 Duke, 3-1	
Sept. 30, 2010	Н	No. 19 Wake Forest, 1-0	
Aug. 20, 2010	ANe	o. 18 Washington State, 1-0	
Nov. 20, 2009	H^Ne	o. 22 Texas A&M, 2-1 (20t)	
Nov. 6, 2009	N^^	No. 14 Virginia Tech, 2-0	
Nov. 1, 2009	Α	No. 17 Virginia Tech, 2-1	
Oct. 22, 2009	HNo.	2 North Carolina, 3-2 (20t)	
Sept. 27, 2009	Н	No. 3 Boston College, 3-2	
Sept. 24, 2009	Н	No. 9 Maryland, 2-1	
Sept. 18, 2009	Α	No. 7 Florida, 1-0 (ot)	
Sept. 13, 2009	Н	No. 24 UAB, 8-0	
Sept. 4, 2009		No. 10 Penn State, 2-1	
Nov. 22, 2008	H^	No. 10 Boston College, 1-0	
Oct. 19, 2008	Н	No. 9 Duke, 5-2	
Oct. 16, 2008	Н	No. 16 Wake Forest, 5-0	
Oct. 5, 2008	Α	No. 14 Boston College, 1-0	
Aug. 31, 2008	N	No. 12 Connecticut, 3-0	
Aug. 29, 2008		No. 9 Penn State, 4-1	
Dec. 7, 2007	N^	No. 11 Notre Dame, 3-2	
Nov. 30, 2007		o. 24 Connecticut, 3-2 (2ot)	
Nov. 23, 2007		No. 7 Texas, 4-0	
Nov. 9, 2007	N^^	No. 22 Wake Forest, 5-2	
Nov. 7, 2007	N^^	No. 15 Boston College, 1-0	

Nov. 1, 2007	ANo. 25 Clemson, 2-0
Oct. 14, 2007	HNo. 7 Boston College, 1-0
Nov. 24, 2006	H^No. 21 Clemson, 2-1
Nov. 19, 2006	H^No. 15 Illinois, 1-0
Nov. 12, 2006	H^No. 24 California, 3-1
Oct. 19, 2006	A No. 19 Wake Forest, 3-2
Aug. 27, 2006	HNo. 1 Portland, 2-1
Nov. 20, 2005	H^No. 6 California, 2-1
Nov. 2, 2005	N^^No. 23 Clemson, 4-0
Oct. 29, 2005	ANo. 23 Clemson, 3-0
Oct. 23, 2005	HNo. 6 Duke, 2-1 (20t)
Oct. 21, 2005	H No. 23 Wake Forest, 4-1
Oct. 9, 2005	HNo. 10 Boston College, 3-0
Sept. 16, 2005	ANo. 13 Florida, 4-2
Sept. 17, 2004	HNo. 10 Clemson, 2-1
Aug. 27, 2004	HNo. 16 Arizona State, 3-2
Nov. 28, 2003	A^No. 8 Florida, 1-0
Nov. 23, 2003	A^No. 10 West Virginia, 3-2 (20t)
Nov. 7, 2003	N^^ No. 25 Maryland, 1-0
Oct. 10, 2003	HNo. 15 Duke, 3-0
Oct. 25, 2002	A No. 22 Maryland, 1-0
Oct. 18, 2002	ANo. 20 NC State, 5-1
Sept. 17, 2001	ANo. 9 Clemson, 3-2
Nov. 12, 2000	A^No. 11 Florida, 2-1
Oct. 17, 2000	HNo. 3 North Carolina, 3-2 (20t)
Oct. 7, 2000	H No. 20 Wake Forest, 2-0
Sept. 10, 2000	HNo. 7 Texas A&M, 4-1
Aug. 25, 2000	HNo. 10 Florida, 3-2
Oct. 27, 1996	HNo. 18 NC State, 4-2
Oct. 20, 1996	HNo. 10 Clemson, 1-0
^ denotes NCAA T	

^^ denotes ACC Tournament Match

## **ENDOWED SCHOLARSHIPS**

Enthusiastic Tallahassee business leaders formed the first Seminole Boosters organization in the summer of 1951. Their purpose was to support an ambitious Seminole football program rapidly growing in popularity. A brand new stadium and increasing program costs motivated the Boosters to make fundraising their first priority, a priority that remains their primary purpose.

The Seminole Boosters experienced great success through Head Football Coach Bill Peterson's tenure (1960-1970). From 1971 through 1973 Boosters served as the reorganized National Seminole Club. In the winter following the winless 1973 season, local leaders again responded to the challenge of University President Dr Stan Marshall, and re-incorporated the Seminole Boosters. In March, 1975 Andy Miller became chief operating officer of the organization, the post he still holds.

Today, Seminole Boosters, Inc. is one of the leading collegiate athletic fundraising organizations in America. Contributors account for more than \$13 million in annual funds, plus at least \$10 million per year in capital gifts. The Seminole Boosters Scholarship Endowment has nearly \$50 million under management, and the Boosters are involved with a wide range of enterprises including affinity programs, logos & licensing, gameday parking, concessions, the University Center Club, skybox management and the construction of athletic facilities.



#### TALBOT "SANDY" D'ALEMBERTE SCHOLARSHIP

Former Florida State University President Talbot "Sandy" D'Alemberte appreciates the contribution that competitive sports can make to strengthen the intellect as well as the body. A classic Renaissance Man, President D'Alemberte enhanced the entire range of University initiatives through his own personal generosity. With a major gift, he propelled the Seminole Boosters Dynasty Campaign forward by establishing a fully endowed Scholarship for Seminole Women's Soccer.



#### BRENT SEMBLER "GOALKEEPER POSITION" SCHOLARSHIP

Vice Chairman of the Sembler Company, one of the country's most recognized shopping center development and management companies, Brent Sembler is among the most familiar names and faces in the highest echelons of Florida politics and finance. As renowned philanthropists, Brent and Debbie Sembler are relentless fundraisers for a range of charitable causes. Brent played Club Soccer for the Seminoles as a student in the late 1970s and has continued to follow and

encourage support for the sport among young people. Brent has expressed his love for the sport and for his University by endowing a Named Position Scholarship for Seminole Women's Soccer. The starting goalkeeper at FSU will now carry the Brent Sembler Scholarship.



#### **CHARLES & DIANE MORRIS SCHOLARSHIP**

A 1970 West Point graduate, Colonel Charles A. Morris, Ed.D., FSU 1994, honorably served our nation over a distinguished 27-year Army career. Diane faithfully served FSU from 1990-94 as an honored academic advisor in the Department of Psychology while Chuck commanded the Army ROTC Seminole Battalion. The Morris' returned to FSU in 1997 and Chuck began work in the Department of Athletics. Chuck and Diane became fans

of Florida State soccer and recognized the importance of providing scholarships for future generations of student-athletes. As an expression of their loyalty, commitment and admiration for FSU, they have endowed the outside right forward position.



#### LES & RUTH AKERS SCHOLARSHIP

Successful businessman, tireless fundraiser for Seminole Athletics and leader in all areas of FSU alumni involvement, Les Akers and his wife Ruth, holder of a graduate degree in music, have expressed their love for the University by endowing a scholarship for soccer.



### HUNTER MCINTOSH

After playing professional tennis for several years, former FSU student-athlete Hunter McIntosh decided to endow an athletic scholarship for soccer to show his support for women's athletics here at Florida State. Throughout his lifetime, he never lost his love or commitment to Seminole Athletics. Hunter's feeling for FSU can be summed up in his own words of "Once a Nole, always a Nole". From Miami to Minneapolis, and from Warsaw to Walla Walla, young men and women come to Florida State University to embrace its educational excellence and to compete as a Seminole. Many would not have the opportunity to receive that college education without their athletic scholarship. These young people work hard and proudly represent Florida State as a winner on the national stage, attracting the attention to our University that winners bring.

Florida State Athletics provides each of our men's and women's teams with the maximum number of scholarships allowed by the NCAA. In addition to the field competitors, scholarships are also provided to student trainers, managers and graduate assistants who are vital to an athletic program.

The last 17 years have seen a threefold rise in the cost of athletic scholarships at Florida State. Today, more than \$350,000 is needed to permanently endow a Florida State athletic scholarship. Most of the top public universities with whom Florida State competes and to whom we are compared, have endowed all of their athletic scholarships.

Established in 1986 under the direction of William M. Parker of Clearwater, the Seminole Boosters Endowed Scholarship Program is the final step toward perpetual funding of all scholarships for student-athletes at Florida State. Those individuals who contribute to the endowment fund for athletic scholarships at Florida State University gain membership in the Seminole Heritage Foundation.

Thanks to the efforts of former FSU President Talbot "Sandy" D'Alemberte, Les and Ruth Akers, Charles and Diane Morris, Hunter McIntosh and Brent Sembler an effort has now begun to ensure the endowment of the Florida State soccer program.



SEMINOLES.COM

## **ALL-TIME LETTERUINNERS**

R

#### А Courtney Asbra ..... 1999

В	
Marta Bakowska-Mathews	2011-12
Katie Beal	
Jessica Bell	. 2002-03
Katie Bolinsky	2009
Angela Bonaffino	. 1996-99
Kristin Boyce	
Emma Breland	2000
Tiana Brockway	2009-12
Erin Brown	2003
Micah Brown	2010
Rachel Brown	2007
Jordan Bryant	2005
Dagny Brynjarsdottir	2011-12
Kara Buono	2011
Janet Burke	. 2000-01
Camie Bybee	. 2001-04
Stephanie Byrd	1995

#### С

0	
Marion Cagle	2001-04
Abby Carr	
Monterae Carter	
Janice Cayman	
Taryn Cervi	
Christina (CC) Cobb	
Shannon Coe	
Summer Corum	2000-02
Sarah Crawford	1999-00
Marisha Crowe	
Alex Crown	

#### D

Amanda DaCosta	2007-10
Stephanie Dame	2002
Victoria Damren	2006-07
Sarah Deacon	1998-00
Leslie Del Rio	1996-99
Dana Denker	2001
Kimmy Diaz	2006, 08-09
Stephanie Dietrich	1997-00
Jessica Driscoll	1995-98
Kelly Duffek	1995-96
Sara Dunlap	2000
Heather Dyche	

#### Е

Lizzie Easton	1995
Maren Vik Edvardsen	1998-01
Marte Vik Edvardsen	1998-01
Becky Edwards	2006-09
Becky Edwards	

#### F

Alli Ferreri	
Jamia Fields	2011-12
Nicole Fischer	
Danielle Foard	1997-00
Ashlee Fontes	
Jill Ford	

#### G

U	
Leah Gallegos	2002-04
Shane Gallo	
Jenny Garcia	
Ansley Gascoigne	1999
Tori George	
Libby Gianeskis	
Katya Gokhman	
Amanda Green	
Erin Grimsley	1996-97
Kristin Grubka	
Jamie Gurtov	1997-99

H Michaela Hahn ......2012 Janey Hallberg ..... 1999 Ashley Halter ..... 1997-00 Allison Hogan ..... 1995-97 Kahlia Hogg......2012 I 

J	
Ines Jaurena	2009-12
Jordan Johnson	
Kim Johnson	1998
Meredith Jones	
Melissa Juhl	

## K

Kassey Kallman	2010-12
Marissa Kazbour	
Nora Kervroedan	
Eirin Kleppa	
Selin Kuralay	

#### L

Casey Lademann	2007
Julie Lancos	
Janine Lavoie	1995-98
Erica Lewis	
Rachel Lim	2007-10
Katie Lunn	1995-97
Lauren Lynch	1995-98

#### ЪΛ

M	
Brittney Marriott	
Trish Martin	1999
Margo McAuley	
Kasey McCall	1996-97
Tiffany McCarty	
Rachel McDowell	2003-05
Kelly McGrath	1995
Joy McKenzie	
Erin McNulty	
Nichole Mercier	
Kate Milstead	
Ali Mims	
Tifani Mullen	
Hikaru Murakami	2011-12
April Murphy	1997-00
Paige Murray	
0 ,	

N Molly Nye	1995-98
0	

Viola Odebrecht	2005
Alexandra Osorio	1995-98

#### Р Christy Peacock ...... 1998-01 Holly Peltzer ...... 2004-07 Kelley Poole ...... 1996 Jessica Poppel ..... 1999 Natalie Punal......2011

R
Toby Ranck
Jez Ratliff
Armani Rice
Lindsey Rice
Katie Riley
Teresa Rivera
Jenni Roberts
Kelly Robinson
Sarah Rosseau 2003-05
Kelly Rowland 2003-06
_
S
Melissa Samokishyn 2004-06
Isabella Schmid2012
Katrin Schmidt 2005-08
Julia Schnugg 2003-04
Cindy Schofield
Erica Schuler
Nicole Sedgwick 1996-97
Maike Seuren
Jenni Sharpe
Sally Shelgren 1997-98
Ceci Shell 2005
Casey Short2008-10, 12
Jordan Sims 1998
Sage Sizemore
Shannon Smith 1995
Annie Stalzer
Ella Stephan
Shannon Stoutamire
Jacki Stradtman
Erika Sutton
Colette Swensen
Lauren Switzer
Autumn Swofford 1996
Katie Talley       1999-02         Sanna Talonen       2007-08         Becky Thompson       2006         Amber Tollefson       2000-03         Justina Torres       1996-97         India Trotter       2003-06         Onnie Trusty       2006         V       Jessica Vaccaro         Justin van de Ven       2005-07         Erin Vester       1995         W       Sarah Wagenfuhr
Janna Walkup         1995-98           Rachael Watkin         1997-00           Melissa Wheeler         2006           Madison Winter         2010           Kelsey Wys         2010-12
Janna Walkup

SEMINOLES.COM

## **ALL-TIME CAREER PLAYER STATS**

	ey Asbra						Camie	Bybee						Sarah	Deacon					Alli Ferreri
ear	GP-GS	Sh	G	Α	Р	GW	Year	GP-GS	Sh	G	Α	Р	GW	Year	GP-GS	Sh	G	Α	P GV	
999	20-20	3	0	0	0	0	2001	24-22	49	10	7	27	2	1998	20-12	9	0	0		2002 $23-0$ $8$ $1$ $1$ $3$
otal	20-20	3	0	0	0	0	2002	23-23	39	5	5	15	0	1999	20-19	21	2	1		0 2003 21-1 3 1 0 2
oun	20 20	5	v	Ŭ	Ŭ	0	2003	26-25	73	8	6	22	ŏ	2000	22-5	10	0	3		2004  16-3  7  1  0  2204  20
atie Be	eal						2003	15-11	22	1	2	5	0	Total	62-36	40	2	4		2005 13-1 11 3 0 0
ear	GP-GS	Sh	G	Α	Р	GW	Total	88-81	183	24	21	68	2	Iotai	02-50	10	-	1	0	Total 73-5 29 6 1 13
001	23-23	5	0	1	1	0	Iotai	00.01	105	21	21	00	-	Leslie	Del Rio					
	17-9	7	0	3	3	0	Stepha	unie Byrd						Year	GP-GS	Sh	G	Α	P GV	7 Danielle Foard
	26-25	28	6	7	19	0	Year	GP-GS	Sh	G	Α	Р	GW	1996	3-2	5	0	0		Year GP-GS Sh G A F
003	20-23	20	2	1	5	0	1995	3-0	0	0	0	0	0	1990	9-0	6	1	0		1997 19-12 3 0 1 1
			0	12	28				0	0	0		0							
otal	<b>86-</b> 77	61	8	12	28	0	Total	3-0	0	0	0	0	0	1998 1999	3-2	2 17	0	0		$\begin{array}{cccccccccccccccccccccccccccccccccccc$
	5.11						M	C I							20-12		2		_	
essica E		61	C		п	CW		n Cagle	<b>C1</b>	C		п	CW	Total	35-16	35	2	0	4	$\begin{array}{c ccccccccccccccccccccccccccccccccccc$
	GP-GS	Sh	G	A	P	GW	Year	GP-GS	Sh	G	A	P	GW	D						Total 48-30 10 0 2 2
002	9-0	2	1	0	2	0	2001	23-0	2	0	0	0	0		Denker	01	~		D ()	
003	7-0	0	0	0	0	0	2002	18-0	1	0	0	0	0	Year	GP-GS	Sh	G	A		
otal	16-0	2	1	0	2	0	2003	23-21	1	0	0	0	0	2001	8-0	1	0	0		Year GP-GS Sh G A F
							2004	20-20	2	0	1_	1	0	Total	8-0	1	0	0	0	<b>)</b> 1999 12-0 0 0 0 0
	olinsky		-		_		Total	84-41	4	0	2	2	0							2000 24-24 0 0 0 0
ear	GP-GS	Sh	G	Α	Р	GW		_							nie Diertr				_	2001 24-17 2 0 0 1
009	17-0	7	2	0	4	0	Abby C							Year	GP-GS	Sh	G		P GV	
otal	17-0	7	2	0	4	0	Year	GP-GS	Sh	G	Α	Р	GW	1997	11-7	6	1	1		Total 83-63 4 0 0 1
							2010	6-1	0	0	0	0	0	1998	18-12	10	0	0	0	)
ngela I	Bonaffino						Total	6-1	0	0	0	0	0	<u>1999</u>	16-12	7	2	0		j Jill Ford
ear	GP-GS	Sh	G	Α	Р	GW	1							Total	45-31	23	3	1	7	) Year GP-GS Sh G A F
996	20-20	30	4	4	12	1	Janice	Cayman						1						1997 20-18 31 5 1 11
97	13-6	13	2	1	5	1	Year	GP-GS	Sh	G	Α	Р	GW	Jessica	Driscoll					1998 21-20 44 5 0 10
	19-17	30	0	3	3	0	2010	22-22	40	9	5	23	2	Year	GP-GS	Sh	G	Α	P GV	
999	20-18	35	_1	7	9	1	2011	26-25	37	7	6	20	2	1995	14-6	8	3	2		)
	72-61	108	7	15	29	3	Total	48-47	77	16	11		4	1996	9-0	1	1	0		Leah Gallegos
				-		-						-	-	1997	14-0	6	3	1		Year GP-GS Sh G A F
ristin	Bovce						Taryn	Cervi						1998	8-1	2	0	0		2002 23-4 64 7 7 21
ear	GP-GS	Sh	G	Α	Р	GW	Year	GP-GS	Sh	G	Α	Р	GW	Total	45-7	17	7			$\frac{1}{2}$ 2002 254 04 7 7 21 1 2003 26-26 109 18 3 39
<b>ar</b> 000	22-18	<b>3n</b> 9	2	л. 1	<b>r</b> 5	<b>Gw</b>	1997	15-12	2	0	1	1	<b>Gw</b> 0	Total	-J*/	1/	/	5	./	$\begin{array}{cccccccccccccccccccccccccccccccccccc$
		30				1		15-12 15-12	2	0	1	1	0	Kaller	Duffect					
001	24-24		5	1	11		Total	1)-12	2	U	1	1	U			61	C	٨	D CT	
002	23-23	19	1	1	3	0	000							Year	GP-GS	Sh	G		P GV	
003	14-14	14	3	2	8	0	CC Co		<b>C</b> 1	6		-		1995	18-16	6	1	0		) Shane Gallo
otal	83-78	72	11	5	27	3	Year	GP-GS	Sh	G	Α	Р	GW	<u>1996</u>	10-0	1	0	0		Year GP-GS Sh G A F
							2010	18-1	5	1	0	2	0	Total	28-6	7	1	0	2	<b>)</b> $2001$ 12-0 2 0 1 1
	Breland						2011	7-1	0	0	1	1	0	1						Total 12-0 2 0 1 1
ear	GP-GS	Sh	G	Α	Р	GW	Total	25-2	5	1	1	3	0	Sara D						
000	24-24	62	12	7	31	5	1							Year	GP-GS	Sh	G	Α	P GV	7 Jenny Garcia
otal	24-24	62	12	7	31	5	Shann	on Coe						2000	1-0	0	0	0	0	Year GP-GS Sh G A F
							Year	GP-GS	Sh	G	Α	Р	GW	Total	1-0	0	0	0	0	<b>)</b> 2000 20-0 4 0 0 0
iana B	rockway						2002	22-3	3	0	1	1	0	1						2001 24-12 15 3 0 0
ear	GP-GS	Sh	G	Α	Р	GW	Total	22-3	3	0	1	1	0	Heath	er Dyche					2002 23-23 23 0 2 2
009	25-25	4	0	2	2	0	1							Year	GP-GS	Sh	G	Α	P GV	7 Total 67-35 42 3 2 8
010	20-20	5	0	3	3	0	Summ	er Corum						1998	11-3	2	1	0		1
011	26-26	22	2	4	8	0	Year	GP-GS	Sh	G	Α	Р	GW	1999	1-0	0	0	0	0	Ashley Gascoigne
)12	24-23	11	2	2	6	1	2000	24-23	16	4	5	13	1	2000	17-5	5	1	0	2	Year GP-GS Sh G A F
otal	95-94	42	4	11	19	1	2001	24-24	7	0	7	7	0	2001	23-23	13	_1		13	1 1999 5-0 0 0 0
					-		2002	21-16	8	3	2	8	2	Total	52-31	20	3	5		2 Total 5-0 0 0 0
rin Bro	own						Total	69-63	31	7	14		3				-	-		
ear	GP-GS	Sh	G	Α	Р	GW				'			5	Lizzie	Easton					Tori George
003	6-0	1	0	0	0	0	Mariel	na Crowe						Year	GP-GS	Sh	G	Α	P GV	
otal	6-0	1	0	0	0	0	Year		Sh	G	Α	Р	GW		17-9	8	1	2		$\begin{array}{c ccccccccccccccccccccccccccccccccccc$
- 141	0.0	1	0	0	0	0	2000	14-0	2	0	0	<b>r</b> 0	<b>Gw</b> 0	Total	17-9 17-9	8	1	2		$\begin{array}{c ccccccccccccccccccccccccccccccccccc$
licah B	Reowe						Total	14-0 14-0	2	0	0	0	0	Total	1/-J	0	1	4	•	$\begin{array}{c ccccccccccccccccccccccccccccccccccc$
lican r ear	GP-GS	Sh	G	A	Р	GW	Total	1-1-0	2	U	0	0	U	Marca	Vik Edvar	deer				10tai 30-4 3 1 0 2
	GP-GS 6-0	<b>5n</b> 0	0	- <b>A</b> 0	0 P	<b>GW</b>	Alex C	rown						Year	GP-GS		G	Α	P GV	7 Libby Gianeskis
									C1	C		п	CW			Sh				
otal	6-0	0	0	0	0	0	Year	GP-GS	Sh	G	A	P	GW	1998	20-8	33	8			Year GP-GS Sh G A F
							<u>2009</u>	21-1	13	1	2	4	0	1999	20-20	30	9			4 2004 19-4 2 0 1 1
	Brown		~		_		Total	21-1	13	1	2	4	0	2000	23-0	24	5			1 2005 19-5 6 0 1 1
ar	GP-GS	Sh	G	Α	Р	GW	I							2001	24-23	50	6			<u>)</u> 2006 24-24 3 1 0 2
	17-0	9	0	0	0	0	· ·	nie Dame						Total	87-51	137	28	19	75	<b>5</b> <u>2007</u> <u>27-27</u> 0 0 0 0
07	17-0	9	0	0	0	0	Year	GP-GS	Sh	G	Α		GW	1						Total 89-60 11 1 2 4
007	1/-0						2002	6-0	1	0	0	0	0	Marte	Vik Edvaro	dsen				
007	1/-0						Total	6-0	1	0	0	0	0	Year	GP-GS	Sh	G	Α	P GV	7 Katya Gokhman
007 otal	Bryant				Р	GW	1							1998	20-2	23	3	1		Year GP-GS Sh G A F
007 otal ordan I		Sh	G	Α			Amano	da DaCosta						1999	20-20	35	4	3	11	0 2010 12-2 6 1 1 3
07 otal rdan I ar	Bryant	<b>Sh</b> 0	<b>G</b> 0	A 0	- 0	0		GP-GS	Sh	G	Α	Р	GW	2000	24-24	56	5			2 2011 7-1 0 0 0 0
otal otal ordan I car	Bryant GP-GS				0	0	Year	Gr-G5						2000	13-13	18	1	3		
otal otal ordan I car	Bryant GP-GS 2-0	0	0	0			<b>Year</b> 2007			6	9	21	3						5	1 Total 19-3 6 1 1 3
007 otal ordan H ear 005 otal	Bryant GP-GS 2-0 2-0	0	0	0			2007	27-27	34				3			132	13			
otal ordan I ear 005 otal	Bryant GP-GS 2-0 2-0	0	0	0	0	0	2007 2008	27-27 23-23	34 43	4	6	14	2	Total	77-59	132	13	11		3
007 otal ear 005 otal ara Bu ear	Bryant GP-GS 2-0 2-0 iono GP-GS	0 0 Sh	0 0 G	0 0 A	0 P	0 GW	2007 2008 2009	27-27 23-23 24-22	34 43 33	4 3	6 7	14 13	2 0	Total	77-59	132	13			3 Amanda Green
007 otal ordan H ear 005 otal otal ara Bu ear 011	Bryant GP-GS 2-0 2-0 2-0 tono GP-GS 3-0	0 0 Sh 0	0 0 G 0	0 0 A 0	0 P 0	0 GW 0	2007 2008 2009 2010	27-27 23-23 24-22 22-22	34 43 33 33	4 3 4	6 7 2	14 13 10	2 0 3	Total Becky	77-59 Edwards			11	37	3 Amanda Green Year GP-GS Sh G A F
007 otal ordan H ear 005 otal ara Bu ear 011	Bryant GP-GS 2-0 2-0 iono GP-GS	0 0 Sh	0 0 G	0 0 A	0 P	0 GW	2007 2008 2009	27-27 23-23 24-22	34 43 33	4 3	6 7	14 13 10	2 0	Total Becky Year	77-59 Edwards GP-GS	Sh	G	11 A	37 P GV	Amanda Green           Year         GP-GS         Sh         G         A         F           7         1999         11-0         3         1         0         2
007 otal ordan H ear 005 otal ara Bu ear 011 otal	Bryant GP-GS 2-0 2-0 6000 GP-GS 3-0 3-0	0 0 Sh 0	0 0 G 0	0 0 A 0	0 P 0	0 GW 0	2007 2008 2009 <u>2010</u> <b>Total</b>	27-27 23-23 24-22 22-22 <b>96-94</b>	34 43 33 33	4 3 4	6 7 2	14 13 10	2 0 3	Total Becky Year 2006	77-59 Edwards GP-GS 26-25	<b>Sh</b> 13	<b>G</b> 1	11 A 8	<b>P GV</b> 10	Amanda Green           Year         GP-GS         Sh         G         A         F           7         1999         11-0         3         1         0         2           1         Total         11-0         3         1         0         2
007 otal otal ear 005 otal cara Bu cara Bu car 011 otal otal	Bryant GP-GS 2-0 2-0 2-0 GP-GS 3-0 3-0 3-0 urke	0 0 Sh 0 0	0 0 G 0 0	0 0 A 0 0	0 P 0 0	0 GW 0 0	2007 2008 2009 <u>2010</u> <b>Total</b> <b>Victori</b>	27-27 23-23 24-22 22-22 96-94 ia Damren	34 43 33 <u>33</u> <b>143</b>	4 3 4 17	6 7 2 24	14 13 10 <b>58</b>	2 0 <u>3</u> 8	<b>Total</b> Becky Year 2006 2007	77-59 Edwards GP-GS 26-25 27-27	<b>Sh</b> 13 15	<b>G</b> 1 3	11 A 8 3	<b>P G</b> 10 9	Amanda Green           Year         GP-GS         Sh         G         A         Ff           7         1999         11-0         3         1         0         2           1         Total         11-0         3         1         0         2
007 otal ordan I ear 005 otal ara Bu ear 011 otal unet Bu ear	Bryant GP-GS 2-0 2-0 GP-GS 3-0 3-0 3-0 urke GP-GS	0 0 Sh 0 0 Sh	0 0 G 0 0 G	0 0 A 0 0 A	0 P 0 0	0 GW 0 0 GW	2007 2008 2009 <u>2010</u> Total Victori Year	27-27 23-23 24-22 22-22 96-94 ia Damren GP-GS	34 43 33 33 143 Sh	4 3 4 17 G	6 7 2 24 A	14 13 10 58 P	2 0 3 8 GW	<b>Total</b> Becky Year 2006 2007 2008	77-59 Edwards GP-GS 26-25 27-27 17-12	<b>Sh</b> 13 15 14	<b>G</b> 1 3 1	<b>A</b> 8 3 1	<b>P GV</b> 10 9 3	3       Amanda Green         Year       GP-GS       Sh       G       A         7       1999       11-0       3       1       0       2         1       Total       11-0       3       1       0       2         0       Erin Grimsley
007 otal ordan I ear 005 otal ara Bu ear 011 otal unet Bu ear 000	Bryant GP-GS 2-0 2-0 3-0 3-0 3-0 3-0 3-0 urke GP-GS 23-0	0 0 Sh 0 0 Sh 14	0 0 G 0 0 G 0	0 0 A 0 0 0 A 3	0 P 0 0 P 3	0 GW 0 0 GW 0	2007 2008 2009 <u>2010</u> <b>Total</b> <b>Victori</b> <b>Year</b> 2006	27-27 23-23 24-22 22-22 96-94 ia Damren GP-GS 6-0	34 43 33 33 143 Sh 4	4 3 4 17 G 0	6 7 2 24 <b>A</b> 1	14 13 10 58 P 1	2 0 3 8 <b>GW</b> 0	<b>Total</b> Becky Year 2006 2007 2008 2009	77-59 Edwards GP-GS 26-25 27-27 17-12 25-25	<b>Sh</b> 13 15 14 46	<b>G</b> 1 3 1 5	<b>A</b> 8 3 1 8	<b>P G</b> 10 9 3 18	3       Amanda Green         Year       GP-GS       Sh       G       A       F         7       1999       11-0       3       1       0       2         1       Total       11-0       3       1       0       2         0       Erin Grimsley
007 otal otal ear 005 otal cara Bu ear 011 otal unet Bu ear 000 000	Bryant GP-GS 2-0 2-0 GP-GS 3-0 3-0 3-0 urke GP-GS	0 0 Sh 0 0 Sh	0 0 G 0 0 G	0 0 A 0 0 A	0 P 0 0	0 GW 0 0 GW	2007 2008 2009 <u>2010</u> Total Victori Year	27-27 23-23 24-22 22-22 96-94 ia Damren GP-GS	34 43 33 33 143 Sh	4 3 4 17 G	6 7 2 24 A	14 13 10 58 P	2 0 3 8 GW	<b>Total</b> Becky Year 2006 2007 2008	77-59 Edwards GP-GS 26-25 27-27 17-12	<b>Sh</b> 13 15 14	<b>G</b> 1 3 1 5	<b>A</b> 8 3 1	<b>P G</b> 10 9 3 18	3       Amanda Green         Year       GP-GS       Sh       G       A         7       1999       11-0       3       1       0       2         1       Total       11-0       3       1       0       2         0       Erin Grimsley

## SEMINOLES.COM

## 6 COLLEGE CUPS (2003, 2005, 2006, 2007, 2011, 2012) ~ 2007 NATIONAL FINALISTS

## **ALL-TIME CAREER PLAYER STATS**

Janey I Year													
Year	Hallberg						Eirin F						
	GP-GS	Sh	G	Α	Р	GW	Year	GP-GS	Sh	G	Α	Р	GW
<u>1999</u> Total	14-1 14-1	12 12	1	0	2 2	0	<u>2010</u> Total	19-2 19-2	7	0	1	1	0
		12	1	v	2	Ū			/	Ū	1	1	v
	7 Halter						Selin K						
Year	GP-GS	Sh	G	Α	Р	GW	Year	GP-GS	Sh	G	Α	Р	GW
1997	19-5	10	1	1	3	0	2005	24-23	94	16	9	41	6
1998	16-2	8	0	0	0	0	2006	26-24	108	13	3	29	5
1999	19-12	9	3	2	8	2	Total	50-47	142	29	12	70	11
2000	24-21	7	1	2	4	0							
Total	78-40	34	5	5	15	2		Lademann	CI	~		D	CW
4 11 -	**						Year	GP-GS	Sh	G	A	P	GW
	n Hogan	61	C		р	CW	2007	10-0	3	1	0	2	0
Year	GP-GS	Sh	G	A	P	GW	Total	10-0	3	1	0	2	0
1995	11-1	5	0	0	0	0	<b>T</b> 10 <b>T</b>						
1996	19-5	13	3	1	7	1	Julie L		<b>C1</b>	0		D	CW
1997	4-0	0	0	0	0	0	Year	GP-GS	Sh	G	A	P	GW
Total	34-6	18	3	1	7	1	2008	9-1	4	1	1	3	0
2.11	u. a						Total	9-1	4	1	1	3	0
Kelly l		61	C		р	CW	T	T					
Year	GP-GS	Sh	G	A	P	GW	Janine		C1	C		п	CW
1995	19-11	12	1	2	4	1	Year	GP-GS	Sh	G	A	P	GW
1996 Fatal	13-0	9	2	0 2	4	0	1995	19-19	5	3	1	7	0
Fotal	32-11	21	3	2	8	1	1996	20-20	15 0	0	1	1 1	0
Rea	- Uun-						1997	18-5 21-19	0				0
Breezy Year		CL.	C	A	Р	GW	<u>1998</u> Total			0	0	0 9	0
	GP-GS	<b>Sh</b>	G	A 1			Total	78-63	21	3	3	9	0
2009	22-1	18 38	2 5	1	5 12	0	E-i ····································	and					
2010 Total	23-9 45-10	<u>38</u> 56	7	3	12 17	<u>1</u>	Erica I	GP-GS	Sh	G	A	Р	GW
Fotal	43-10	50	/	э	1/	1	Year 2002	GP-GS 21-0	5h 27	4	A 0	P 8	
Fori H	Instar						2002	21-0 5-0	2/	4	0	8 0	0
Iori H Year	GP-GS	Sh	G	Α	Р	GW	Total	<u>26-0</u>	28	4	0	8	0
<b>Year</b> 2008	GP-GS 22-22	<b>Sh</b> 34	4	А 5	13	<b>GW</b> 2	Total	20-0	۷ð	4	U	õ	0
2008	22-22	54 31	4	3	13	2	Rachel	Lim					
	23-22 21-21	55	4	3 7	11	3	Year	GP-GS	Sh	G	A	Р	GW
2010	21-21 26-26	55 41	6	4	19	0	2007	GP-GS 23-0	<b>Sh</b> 11	4	А 3	11	<b>GW</b> 1
2011 Total	<u>92-20</u>	41 161	20	19	<u>59</u>	5		23-0 23-10	31	4		11	0
Total	74-71	101	20	19	37	3	2008 2009	23-10 24-21	31	3 5	6	12	2
Gina I	acovella						2009	24-21 19-15	30 12	3	4	12	2
Gina I Year	GP-GS	Sh	G	Α	Р	GW	Total	89-46	<u> </u>	15	15	45	5
<b>Year</b> 1999	GP-GS 18-9	5h 17	0	А 7	Р 9	<b>GW</b>	Total	07-40	90	13	13	4)	2
<b>Fotal</b>	18-9 18-9	17	0	7	9	1	Katie I	une					
ai	10.9	1/	v	/	,		Year	GP-GS	Sh	G	Α	Р	GW
Iraia I	turregi						1995	19-12	38	6	2	14	0
Year	GP-GS	Sh	G	Α	Р	GW	1996	18-7	22	4	2	10	1
2006	23-16	27	1	4	6	0	1997	5-1	1	0	0	0	0
Fotal	23-16	27	1	4	6	0	Total	42-20	61	10	4	24	1
	-5 10	-/	1		5	3	10.00					- 1	
Ines Ia	urena						Lauren	Lynch					
Year	GP-GS	Sh	G	Α	Р	GW	Year	GP-GS	Sh	G	Α	Р	GW
2009	25-25	15	3	3	9	2	1995	19-12	38	6	2	14	0
2010	21-20	9	1	4	6	0	1996	18-17	22	4	2	10	1
2011	26-26	27	4	3	11	3	1997	20-16	13	0	4	4	0
2012	24-24	28	4	3	11	3	1998	21-19	20	4	3	11	1
Total	96-95	79	12	13	37	8	Total	78-64	93	14	11	39	2
					27	0		, - • •	10			57	-
lordar	1 Johnson						Brittne	y Marriott					
lear	GP-GS	Sh	G	Α	Р	GW	Year	GP-GS	Sh	G	Α	Р	GW
2010	19-5	4	0	1	1	0	2006	5-0	4	1	0	2	0
2011	3-0	1	0	2	2	0	Total	5-0	4	1	0	2	0
Total	22-5	5	0	3	3	0	1.5141				v	-	5
~ ••••1		,		5	5		Trish N	Aartin					
	ohnson						Year	GP-GS	Sh	G	Α	Р	GW
Kim L		Sh	G	Α	Р	GW	1999	5-0	1	0	0	0	0
	GP-GN		0	0	0	0	Total	5-0	1	0	0	0	0
Year	GP-GS 0-0	()			0	0	1.5141			v	v	v	5
<b>lear</b>	0-0	0	0	0				McCall					
<b>lear</b>		0	0	0	-	-	Kasev						
lear 1998 Fotal	0-0 <b>0-0</b>		0	0	-	-			Sh	G	Α	р	GW
Year 1998 Total Mered	0-0 0-0 lith Jones	0					Year	GP-GS	<b>Sh</b> 38	<b>G</b> 9	<b>A</b> 6	<b>P</b> 24	GW 1
Year 1998 Fotal Mered Year	0-0 <b>0-0</b> lith Jones GP-GS	0 Sh	G	A	Р	GW	<b>Year</b> 1996	<b>GP-GS</b> 19-18	38	9	6	24	1
<b>lear</b> 1998 <b>Fotal</b> Mered lear	0-0 0-0 lith Jones GP-GS 18-6	0 Sh 4	<b>G</b> 1	<b>A</b> 0	<b>P</b> 2	<b>GW</b> 0	Year 1996 <u>1997</u>	<b>GP-GS</b> 19-18 12-7	38 16	9 1	6 0	24 2	1 0
Year 1998 Total Mered Year 1999 2000	0-0 0-0 lith Jones GP-GS 18-6 24-24	0 Sh 4 8	<b>G</b> 1 0	<b>A</b> 0 4	<b>P</b> 2 4	<b>GW</b> 0 0	<b>Year</b> 1996	<b>GP-GS</b> 19-18	38	9	6	24	1
<b>Vear</b> 1998 <b>Fotal</b> <b>Vered</b> Vear 1999 2000 2001	0-0 0-0 lith Jones GP-GS 18-6 24-24 24-9	0 Sh 4 8 10	<b>G</b> 1 0 1	<b>A</b> 0 4 2	<b>P</b> 2 4 4	<b>GW</b> 0 0	Year 1996 <u>1997</u> Total	GP-GS 19-18 12-7 31-25	38 16	9 1	6 0	24 2	1 0
Year 1998 Total Mered Year 1999 2000 2001 2002	0-0 0-0 lith Jones GP-GS 18-6 24-24 24-9 23-22	0 Sh 4 8 10 19	<b>G</b> 1 0 1 1	<b>A</b> 0 4 2 1	<b>P</b> 2 4 4 3	<b>GW</b> 0 0 0 0	Year 1996 <u>1997</u> Total Tiffany	GP-GS 19-18 12-7 31-25	38 16 <b>54</b>	9 1 <b>10</b>	6 0 6	24 2 26	1 0 1
Year 1998 Total Mered Year 1999 2000 2001 2002	0-0 0-0 lith Jones GP-GS 18-6 24-24 24-9	0 Sh 4 8 10	<b>G</b> 1 0 1	<b>A</b> 0 4 2	<b>P</b> 2 4 4	<b>GW</b> 0 0	Year 1996 <u>1997</u> Total Tiffany Year	GP-GS 19-18 12-7 31-25 McCarty GP-GS	38 16 54 Sh	9 1 10 G	6 0 6 A	24 2 26 P	1 0 1 GW
Year 1998 Total Mered Year 1999 2000 2001 2002 Total	0-0 0-0 lith Jones GP-GS 18-6 24-24 24-9 23-22 89-61	0 Sh 4 8 10 19	<b>G</b> 1 0 1 1	<b>A</b> 0 4 2 1	<b>P</b> 2 4 4 3	<b>GW</b> 0 0 0 0	Year 1996 <u>1997</u> Total Tiffany Year 2008	GP-GS 19-18 12-7 <b>31-25</b> McCarty GP-GS 23-20	38 16 54 Sh 73	9 1 10 G 11	6 0 6 A 6	24 2 26 P 28	1 0 1 GW 2
Year 1998 Total Mered Year 1999 2000 2001 2002 Total Mariss	0-0 0-0 lith Jones GP-GS 18-6 24-24 24-9 23-22 89-61 sa Kazbour	0 Sh 4 8 10 19 41	G 1 0 1 1 3	<b>A</b> 0 4 2 1 7	P 2 4 4 3 13	<b>GW</b> 0 0 0 0 <b>0</b> <b>0</b>	Year 1996 <u>1997</u> Total Tiffany Year 2008 2009	GP-GS 19-18 12-7 <b>31-25</b> / McCarty GP-GS 23-20 25-25	38 16 54 54 Sh 73 67	9 10 G 11 17	6 0 6 A 6 7	24 2 26 P 28 41	1 0 1 GW 2 3
Year 1998 Total Mered Year 1999 2000 2001 2002 Total Mariss Year	0-0 0-0 lith Jones GP-GS 18-6 24-24 24-9 23-22 89-61 sa Kazbour GP-GS	0 Sh 4 8 10 19 41 Sh	G 1 1 1 3 G	A 0 4 2 1 7 A	P 2 4 4 3 13 P	GW 0 0 0 0 0 GW	Year 1996 <u>1997</u> Total Tiffany Year 2008 2009 2011	GP-GS 19-18 12-7 <b>31-25</b> <b>McCarty</b> GP-GS 23-20 25-25 26-26	38 16 54 Sh 73 67 80	9 10 G 11 17 18	6 0 6 A 6 7 6	24 2 26 P 28 41 42	1 0 1 GW 2 3 4
Year 1998 Total Mered Year 1999 2000 2001 2002 Total Mariss Year 2007	0-0 0-0 ith Jones GP-GS 18-6 24-24 24-9 23-22 89-61 sa Kazbour GP-GS 27-19	0 Sh 4 8 10 19 41 41 Sh 18	G 1 1 3 G 3	<b>A</b> 0 4 2 1 7 <b>A</b> 5	P 2 4 4 3 13 P 11	GW 0 0 0 0 0 0 0 0 0 0 0 0	Year 1996 <u>1997</u> Total Tiffany Year 2008 2009 2011 <u>2012</u>	GP-GS 19-18 12-7 <b>31-25</b> <b>McCarty</b> GP-GS 23-20 25-25 26-26 24-24	38 16 54 54 8h 73 67 80 63	9 1 10 G 11 17 18 17	6 0 6 A 6 7 6 5	24 26 P 28 41 42 39	1 0 1 GW 2 3 4 5
Year 1998 Total Mered Year 1999 2000 2001 2002 Total Mariss Year 2007 2008	0-0 0-0 ith Jones GP-GS 18-6 24-24 24-9 23-22 89-61 sa Kazbour GP-GS 27-19 21-6	0 Sh 4 8 10 19 41 41 Sh 18 17	G 1 0 1 1 3 G 3 4	A 0 4 2 1 7 7 A 5 3	<b>P</b> 2 4 3 <b>13</b> <b>P</b> 11 11	GW 0 0 0 0 0 0 0 0 0 1	Year 1996 <u>1997</u> Total Tiffany Year 2008 2009 2011	GP-GS 19-18 12-7 <b>31-25</b> <b>McCarty</b> GP-GS 23-20 25-25 26-26	38 16 54 Sh 73 67 80	9 10 G 11 17 18	6 0 6 A 6 7 6 5	24 2 26 P 28 41 42	1 0 1 GW 2 3 4
Kear           .998           Fotal           Wered           .999           .000           .001           .002           Fotal           Wariss           Kariss           .007	0-0 0-0 ith Jones GP-GS 18-6 24-24 24-9 23-22 89-61 sa Kazbour GP-GS 27-19	0 Sh 4 8 10 19 41 41 Sh 18	G 1 1 3 G 3	<b>A</b> 0 4 2 1 7 <b>A</b> 5	P 2 4 4 3 13 P 11	GW 0 0 0 0 0 0 0 0 0 0 0 0	Year 1996 <u>1997</u> Total Tiffany Year 2008 2009 2011 <u>2012</u>	GP-GS 19-18 12-7 <b>31-25</b> <b>McCarty</b> GP-GS 23-20 25-25 26-26 24-24	38 16 54 54 8h 73 67 80 63	9 1 10 G 11 17 18 17	6 0 6 A 6 7 6 5	24 26 P 28 41 42 39	1 0 1 GW 2 3 4 5

<b>Year</b> 2003	McDowell						Jessica	Price					
	GP-GS	Sh	G	Α	Р	GW	Year	GP-GS	Sh	G	Α	Р	G
	26-2	5	1	2	4	0	2008	22-6	32	3	6	12	u
			-										
004	16-10	10	1	2	4	1	2009	25-24	59	16	10	42	
005	11-1	2	0	0	0	0	2011	24-12	22	4	9	17	
otal	53-13	17	2	4	8	1	2012	24-24	21	2	10	14	
otai	JJ-1J	1/	2	4	0	1	Total	<u>95-66</u>	134	25	35	85	1
Cellv I	McGrath						IOtal	99-00	134	23	55	6)	
lear	GP-GS	Sh	G	Α	Р	GW	Natalie	Punal					
995	18-11	14	5	2	12	1	Year	GP-GS	Sh	G	Α	Р	G
<b>fotal</b>	18-11	14	5	2	12	1	2011	7-0	1	0	0	0	
	10 11	••		-		-	Total	7-0	1	Ő	0	0	
Niki N	lercier						Iotai	/-0	1	v	v	U	
Year	GP-GS	Sh	G	Α	Р	GW	Toby R	anck					
2010	5-1	2	0	0	0	0	Year	GP-GS	Sh	G	Α	Р	G
Total		2		0									u
Iotai	5-1	2	0	0	0	0	2003	22-2	5	0	0	0	
							2004	20-9	10	1	2	4	
April N	Murphy						2005	16-3	7	1	1	3	
lear	GP-GS	Sh	G	Α	Р	GW	2006	26-13	4	0	3	3	
1997	20-13	26	3	6	6	0	Total	64-27	26	2	6	10	
1998	21-4	28	4	2	10	1							
1999	20-19	28	6	7	19	1	Jez Rat	liff					
									61	0		D	0
2000	24-6	20	2	2	6	2	Year	GP-GS	Sh	G	Α	Р	G
Total	85-42	102	14	11	41	3	2001	24-7	26	5	6	16	
							2002	23-17	32	6	5	17	
	Marine												
0	Murray						2003	26-26	37	5	7	17	
Year	GP-GS	Sh	G	Α	Р	GW	2004	20-20	28	6	2	14	
2005	3-0	2	0	0	0	0	Total	73-60	123	22	20	64	
lotal	3-0	2	0	0	0	0							
							Arman						
Molly	Nye						Year	GP-GS	Sh	G	Α	Р	G
lear	GP-GS	Sh	G	Α	Р	GW	2004	16-1	5	0	0	0	
1995	17-15	0	0	0	0	0		16-1	5	Ő	Ő	Ő	
							Total	10-1	2	U	0	0	
1996	18-7	1	0	- 0	- 0	0							
1997	11-0	0	0	0	0	0	Lindse	v Rice					
1998	1-1	0	0	0	0	0	Year	GP-GS	Sh	G	Α	Р	G
													G
Fotal	47-23	1	0	0	0	0	2010	7-2	3	1	0	2	
							Total	7-2	3	1	0	2	
	Odebrecht	C1	0		D	CIVI	TZ T						
Year	GP-GS	Sh	G	Α	Р	GW	Katie I			_		_	-
2005	24-24	50	9	8	26	5	Year	GP-GS	Sh	G	Α	Р	G
Total	24-24	50	9	8	26	5	2011	25-2	2	0	4	4	
		5.				-	Total	25-2	2	0	4	4	
Alexan	dra Osorio												
Year	GP-GS	Sh	G	Α	Р	GW	Teresa	Rivera					
1995	19-19	31	6	3	15	1	Year	GP-GS	Sh	G	Α	Р	G
													u
1996	20-20	31	3	3	9	1	2002	21-12	1	0	1	1	
1997	17-12	23	3	6	12	1	2003	24-16	6	0	3	3	
1998	21-20	23	4	4	12	1	2004	20-17	2	1	1	3	
Total			16	16	48	4			4	0	6	6	
Iotai	77-71	108	10	10	48	4	<u>2005</u> Total	25-25 90-70	13	1	11		
							Total	JU-/U	13	1	11		
	v Peacoch											13	
Christ	y Peacock	CL.	C	٨	D	CW/	Keller T	Pohinson				13	
Christ Year	GP-GS	Sh	G	A	Р	GW	-	Robinson					_
<b>Christ</b> Year 1999	<b>GP-GS</b> 7-0	0	0	0	0	0	Year	GP-GS	Sh	G	A	Р	G
Christ Year 1999	GP-GS						-		<b>Sh</b> 2	<b>G</b> 1	<b>A</b> 1		G
Christ Year 1999 2000	<b>GP-GS</b> 7-0	0	0	0	0	0	Year	GP-GS				Р	G
Christ Year 1999 2000 2001	<b>GP-GS</b> 7-0 11-1	0 0	0 0	0 0	0 0	0 0	<b>Year</b> 1999	<b>GP-GS</b> 9-0	2	1	1	<b>Р</b> 3	G
Christ Year 1999 2000 2001	<b>GP-GS</b> 7-0 11-1 18-1	0 0 0	0 0 0	0 0 0	0 0 0	0 0 0	Year 1999 Total	GP-GS 9-0 9-0	2	1	1	<b>Р</b> 3	G
Christ Year 1999 2000 2001 Total	<b>GP-GS</b> 7-0 11-1 18-1 <b>36-2</b>	0 0 0	0 0 0	0 0 0	0 0 0	0 0 0	Year <u>1999</u> Total Sarah I	GP-GS 9-0 9-0 Rosseau	2 2	1 1	1 1	P 3 3	
Christ Year 1999 2000 2001 Total Holly	GP-GS 7-0 11-1 <u>18-1</u> <b>36-2</b> Peltzer	0 0 0 0	0 0 0 0	0 0 0 0	0 0 0 0	0 0 0 0	Year 1999 Total Sarah I Year	GP-GS 9-0 9-0 Rosseau GP-GS	2 2 Sh	1 1 G	1 1 A	P 3 3	
Christ Year 1999 2000 2001 Total Holly I Year	GP-GS 7-0 11-1 18-1 36-2 Peltzer GP-GS	0 0 0 0 Sh	0 0 0 0 G	0 0 0 0 A	0 0 0 0 P	0 0 0	Year <u>1999</u> Total Sarah I Year 2003	GP-GS 9-0 9-0 9-0 Rosseau GP-GS 14-0	2 2 Sh 3	1 1 G 0	1 1 A 0	<b>P</b> 3 <b>3</b> <b>P</b> 0	
Christ Year 1999 2000 2001 Total Holly I Year	GP-GS 7-0 11-1 <u>18-1</u> <b>36-2</b> Peltzer	0 0 0 0	0 0 0 0	0 0 0 0	0 0 0 0	0 0 0 0	Year 1999 Total Sarah I Year	GP-GS 9-0 9-0 Rosseau GP-GS	2 2 Sh	1 1 G	1 1 A	P 3 3	
<b>Christ</b> Year 1999 2000 2001 <b>Total</b> Holly Year 2004	GP-GS 7-0 11-1 18-1 36-2 Peltzer GP-GS 13-0	0 0 0 0 5h 7	0 0 0 0 G 0	0 0 0 0 0 <b>0</b> <b>0</b> <b>0</b> <b>0</b> <b>1</b>	0 0 0 0 <b>P</b> 1	0 0 0 0 GW 0	Year <u>1999</u> Total Sarah I Year 2003 2004	GP-GS 9-0 9-0 8-0 8-0 8-0 9-0 9-0 9-0 9-0 9-0 9-0 9-0 9-0 9-0 9	2 2 Sh 3 10	1 1 G 0 1	1 1 A 0 0	<b>P</b> 3 3 <b>P</b> 0 2	
Christ Year 1999 2000 2001 Total Holly Year 2004 2005	GP-GS 7-0 11-1 18-1 36-2 Peltzer GP-GS 13-0 23-6	0 0 0 0 Sh 7 26	0 0 0 0 <b>G</b> 7	0 0 0 <b>0</b> <b>0</b> <b>A</b> 1 1	0 0 0 <b>0</b> <b>0</b> <b>1</b> 15	0 0 0 0 0 GW 0 1	Year <u>1999</u> Total Sarah I Year 2003 2004 <u>2005</u>	GP-GS 9-0 9-0 Rosseau GP-GS 14-0 15-6 13-3	2 2 Sh 3 10 1	1 1 G 0 1 0	1 1 A 0 0 2	<b>P</b> 3 <b>3</b> <b>P</b> 0 2 7	
Christ Year 1999 2000 2001 Total Holly Year 2004 2005 2006	GP-GS 7-0 11-1 18-1 36-2 Peltzer GP-GS 13-0 23-6 19-4	0 0 0 <b>0</b> <b>0</b> <b>8</b> <b>8</b>	0 0 0 <b>0</b> <b>G</b> 0 7 0	0 0 0 0 <b>0</b> <b>0</b> <b>0</b> <b>1</b> 1 1	0 0 0 <b>0</b> <b>0</b> <b>1</b> 15 1	0 0 0 0 0 6 W 0 1 0	Year <u>1999</u> Total Sarah I Year 2003 2004	GP-GS 9-0 9-0 8-0 8-0 8-0 9-0 9-0 9-0 9-0 9-0 9-0 9-0 9-0 9-0 9	2 2 Sh 3 10	1 1 G 0 1	1 1 A 0 0	<b>P</b> 3 3 <b>P</b> 0 2	
Christy Year 1999 2000 2001 Total Holly Year 2004 2005 2006	GP-GS 7-0 11-1 18-1 36-2 Peltzer GP-GS 13-0 23-6 19-4 27-23	0 0 0 <b>0</b> <b>0</b> <b>0</b> <b>0</b> <b>0</b> <b>0</b> <b>0</b> <b>0</b> <b>0</b>	0 0 0 0 <b>G</b> 0 7 0 3	0 0 0 0 <b>0</b> <b>0</b> <b>0</b> <b>0</b> <b>1</b> 1 1 1 1	0 0 0 0 <b>0</b> <b>0</b> <b>1</b> 15 1 7	0 0 0 0 0 0 0 1 0 1 0	Year 1999 Total Sarah I Year 2003 2004 2005 Total	GP-GS 9-0 9-0 Rosseau GP-GS 14-0 15-6 13-3 32-9	2 2 Sh 3 10 1	1 1 G 0 1 0	1 1 A 0 0 2	<b>P</b> 3 <b>3</b> <b>P</b> 0 2 7	
Christ Year 1999 2000 2001 Total Holly Year 2004 2005 2006 2007	GP-GS 7-0 11-1 18-1 36-2 Peltzer GP-GS 13-0 23-6 19-4	0 0 0 <b>0</b> <b>0</b> <b>8</b> <b>8</b>	0 0 0 <b>0</b> <b>G</b> 0 7 0	0 0 0 0 <b>0</b> <b>0</b> <b>0</b> <b>1</b> 1 1	0 0 0 <b>0</b> <b>0</b> <b>1</b> 15 1	0 0 0 0 0 6 W 0 1 0	Year 1999 Total Sarah I Year 2003 2004 2005 Total	GP-GS 9-0 9-0 Rosseau GP-GS 14-0 15-6 13-3	2 2 Sh 3 10 1	1 1 G 0 1 0	1 1 A 0 0 2	<b>P</b> 3 <b>3</b> <b>P</b> 0 2 7	
Christ Year 1999 2000 2001 Total Holly Year 2004 2005 2006 2007	GP-GS 7-0 11-1 18-1 36-2 Peltzer GP-GS 13-0 23-6 19-4 27-23	0 0 0 <b>0</b> <b>0</b> <b>0</b> <b>0</b> <b>0</b> <b>0</b> <b>0</b> <b>0</b> <b>0</b>	0 0 0 0 <b>G</b> 0 7 0 3	0 0 0 0 <b>0</b> <b>0</b> <b>0</b> <b>0</b> <b>1</b> 1 1 1 1	0 0 0 0 <b>0</b> <b>0</b> <b>1</b> 15 1 7	0 0 0 0 0 0 0 1 0 1 0	Year 1999 Total Sarah I Year 2003 2004 2005 Total Kelly F	GP-GS 9-0 9-0 Rosseau GP-GS 14-0 15-6 13-3 32-9 Rowland	2 2 Sh 3 10 1 14	1 1 6 0 1 0 1 1	1 1 A 0 0 2 2 2	<b>P</b> 3 <b>3</b> <b>P</b> 0 2 7 <b>9</b>	G
Christ Year 1999 2000 2001 Total Holly Year 2004 2005 2006 2007 Total	GP-GS 7-0 11-1 18-1 <b>36-2</b> Peltzer GP-GS 13-0 23-6 19-4 27-23 <b>82-33</b>	0 0 0 <b>0</b> <b>0</b> <b>0</b> <b>0</b> <b>0</b> <b>0</b> <b>0</b> <b>0</b> <b>0</b>	0 0 0 0 <b>G</b> 0 7 0 3	0 0 0 0 <b>0</b> <b>0</b> <b>0</b> <b>0</b> <b>1</b> 1 1 1 1	0 0 0 0 <b>0</b> <b>0</b> <b>1</b> 15 1 7	0 0 0 0 0 0 0 1 0 1 0	Year           1999           Total           Sarah I           Year           2003           2004           2005           Total           Kelly F           Year	GP-GS 9-0 9-0 Rosseau GP-GS 14-0 15-6 13-3 32-9 Rowland GP-GS	2 2 Sh 3 10 1 14 Sh	1 1 0 1 0 1 6	1 1 A 0 2 2 2 A	P 3 3 P 0 2 7 9 P	G
Christ Year 1999 2000 2001 Total Holly Year 2004 2005 2006 2007 Total Kelley	GP-GS 7-0 11-1 18-1 36-2 Peltzer GP-GS 13-0 23-6 19-4 27-23 82-33 Poole	0 0 0 <b>Sh</b> 7 26 8 17 <b>60</b>	0 0 0 0 0 6 0 7 0 3 10	0 0 0 <b>0</b> <b>0</b> <b>0</b> <b>0</b> <b>0</b> <b>0</b> <b>1</b> 1 1 1 1 <b>4</b>	0 0 0 <b>0</b> <b>0</b> <b>0</b> <b>0</b> <b>1</b> 15 1 7 <b>24</b>	0 0 0 0 0 0 0 1 0 1 2	Year <u>1999</u> <b>Total</b> <b>Sarah I</b> Year 2003 2004 <u>2005</u> <b>Total</b> <b>Kelly F</b> Year 2003	GP-GS 9-0 9-0 8-0 6P-GS 14-0 15-6 13-3 32-9 8-0 8-0 6P-GS 26-26	2 2 Sh 3 10 1 14 Sh 31	1 1 G 0 1 0 1 G 6	1 1 A 0 0 2 2 2 A 4	<b>P</b> 3 <b>3</b> <b>P</b> 0 2 7 <b>9</b> <b>P</b> 16	G
Christ Year 1999 2000 2001 Total Holly Year 2004 2005 2006 2007 Total Kelley Year	GP-GS 7-0 11-1 18-1 <b>36-2</b> Peltzer GP-GS 13-0 23-6 19-4 27-23 <b>82-33</b>	0 0 0 <b>0</b> <b>0</b> <b>0</b> <b>0</b> <b>0</b> <b>0</b> <b>0</b> <b>0</b> <b>0</b>	0 0 0 0 6 0 7 0 3 10 6	0 0 0 0 <b>0</b> <b>0</b> <b>0</b> <b>0</b> <b>1</b> 1 1 1 1	0 0 0 0 <b>0</b> <b>0</b> <b>1</b> 15 1 7	0 0 0 0 0 0 0 1 0 1 0	Year           1999           Total           Sarah I           Year           2003           2004           2005           Total           Kelly F           Year	GP-GS 9-0 9-0 Rosseau GP-GS 14-0 15-6 13-3 32-9 Rowland GP-GS	2 2 Sh 3 10 1 14 Sh	1 G 0 1 0 1 G 6 3	1 1 A 0 0 2 2 2 A	P 3 3 P 0 2 7 9 P	G
Christ Year 1999 2000 2001 Total Holly Year 2004 2005 2006 2007 Total Kelley Year	GP-GS 7-0 11-1 18-1 36-2 Peltzer GP-GS 13-0 23-6 19-4 27-23 82-33 Poole	0 0 0 <b>Sh</b> 7 26 8 17 <b>60</b>	0 0 0 0 0 6 0 7 0 3 10	0 0 0 <b>0</b> <b>0</b> <b>0</b> <b>0</b> <b>0</b> <b>0</b> <b>1</b> 1 1 1 1 <b>4</b>	0 0 0 <b>0</b> <b>0</b> <b>0</b> <b>0</b> <b>1</b> 15 1 7 <b>24</b>	0 0 0 0 0 0 0 1 0 1 2	Year <u>1999</u> <b>Total</b> <b>Sarah I</b> Year 2003 2004 <u>2005</u> <b>Total</b> <b>Kelly F</b> Year 2003	GP-GS 9-0 9-0 8-0 6P-GS 14-0 15-6 13-3 32-9 8-0 8-0 6P-GS 26-26	2 2 Sh 3 10 1 14 Sh 31	1 1 G 0 1 0 1 G 6	1 1 A 0 0 2 2 2 A 4	<b>P</b> 3 <b>3</b> <b>P</b> 0 2 7 <b>9</b> <b>P</b> 16	G
Christ; Year 1999 2000 2001 Total Fotal 2004 2005 2006 2007 Total Kelley Year 1996	GP-GS 7-0 11-1 18-1 36-2 Peltzer GP-GS 13-0 23-6 19-4 27-23 82-33 Poole GP-GS 20-20	0 0 0 <b>0</b> <b>0</b> <b>0</b> <b>0</b> <b>0</b> <b>0</b> <b>0</b> <b>0</b> <b>0</b>	0 0 0 0 0 7 0 3 10 G 14	0 0 0 <b>0</b> <b>0</b> <b>0</b> <b>0</b> <b>0</b> <b>1</b> 1 1 1 1 <b>4</b> <b>4</b> <b>A</b> 1	0 0 0 <b>0</b> <b>0</b> <b>0</b> <b>1</b> 15 1 7 <b>24</b> <b>P</b> 29	0 0 0 0 0 0 1 0 1 2 3 6 W 6	Year 1999 Total Sarah I Year 2003 2004 2005 Total Kelly F Year 2003 2004 2003 2004 2003	GP-GS 9-0 9-0 Rosseau GP-GS 14-0 15-6 13-3 32-9 Rowland GP-GS 26-26 20-20 24-24	2 2 Sh 3 10 1 14 Sh 31 39 15	1 G 0 1 0 1 G 6 3 3	1 <b>A</b> 0 0 2 <b>2</b> <b>A</b> 4 7 4	<b>P</b> 3 <b>3</b> <b>P</b> 0 2 7 <b>9</b> <b>P</b> 16 13 10	G
Christ; Kear 1999 2000 2001 Fotal Fotal 2004 2005 2006 2007 Fotal Kelley Kear 1996	GP-GS 7-0 11-1 18-1 36-2 Peltzer GP-GS 13-0 23-6 19-4 27-23 82-33 Poole GP-GS	0 0 0 <b>0</b> <b>0</b> <b>0</b> <b>0</b> <b>0</b> <b>0</b> <b>0</b> <b>0</b> <b>0</b>	0 0 0 0 6 0 7 0 3 10 6	0 0 0 <b>0</b> <b>0</b> <b>0</b> <b>0</b> <b>0</b> <b>1</b> 1 1 1 1 <b>4</b> <b>A</b>	0 0 0 <b>0</b> <b>0</b> <b>1</b> 15 1 5 1 7 <b>24</b> <b>P</b>	0 0 0 0 0 0 1 0 1 2 6W	Year <u>1999</u> Total Sarah I Year 2003 2004 <u>2005</u> Total Kelly F Year 2003 2004	GP-GS 9-0 9-0 Rosseau GP-GS 14-0 15-6 13-3 32-9 Rowland GP-GS 26-26 20-20	2 2 Sh 3 10 1 14 Sh 31 39	1 G 0 1 0 1 G 6 3	1 <b>A</b> 0 0 2 <b>2</b> <b>2</b> <b>A</b> 4 7	<b>P</b> 3 <b>3</b> <b>P</b> 0 2 7 <b>9</b> <b>P</b> 16 13 10 14	G
Christ, Year 1999 2000 2001 Total Holly : Year 2004 2005 2006 2007 Total Kelley Year 1996 Total	GP-GS 7-0 11-1 18-1 36-2 Peltzer GP-GS 13-0 23-6 19-4 27-23 82-33 Poole GP-GS 20-20	0 0 0 <b>0</b> <b>0</b> <b>0</b> <b>0</b> <b>0</b> <b>0</b> <b>0</b> <b>0</b> <b>0</b>	0 0 0 0 0 7 0 3 10 G 14	0 0 0 <b>0</b> <b>0</b> <b>0</b> <b>0</b> <b>0</b> <b>1</b> 1 1 1 1 <b>4</b> <b>4</b> <b>A</b> 1	0 0 0 <b>0</b> <b>0</b> <b>0</b> <b>1</b> 15 1 7 <b>24</b> <b>P</b> 29	0 0 0 0 0 0 1 0 1 2 3 6 W 6	Year 1999 Total Sarah I Year 2003 2004 2005 Total Kelly F Year 2003 2004 2005 2006 2005 2006 2005 2006 2005 2006 2005 2006 2005 2006 2005 2006 2005 2006 2005 2006 2006 2005 2006 2005 2006 2005 2006 2005 2006 2005 2006 2005 2006 2005 2006 2005 2006 200	GP-GS 9-0 9-0 8-0 8-0 8-0 9-0 8-0 8-0 9-0 15-6 13-3 32-9 8-0 8-0 8-0 8-0 9-0 9-0 9-0 8-0 8-0 8-0 8-0 8-0 8-0 8-0 8	2 2 Sh 3 10 1 14 Sh 31 39 15 69	1 G 0 1 0 1 G 6 3 3 5	1 <b>A</b> 0 0 2 <b>2</b> <b>A</b> 4 7 4 4 4	<b>P</b> 3 <b>3</b> <b>P</b> 0 2 7 <b>9</b> <b>P</b> 16 13 10	G
Christy Year 1999 2000 Cotal Fotal 2004 2005 2006 2007 Total Kelley Year 1996 Total Igssica	GP-GS 7-0 11-1 18-1 36-2 Peltzer GP-GS 13-0 23-6 19-4 27-23 82-33 Poole GP-GS 20-20 20-20	0 0 0 <b>0</b> <b>0</b> <b>0</b> <b>0</b> <b>0</b> <b>0</b> <b>0</b> <b>0</b> <b>0</b>	0 0 0 0 0 7 0 3 10 G 14	0 0 0 <b>0</b> <b>0</b> <b>0</b> <b>0</b> <b>0</b> <b>1</b> 1 1 1 1 <b>4</b> <b>4</b> <b>A</b> 1	0 0 0 <b>0</b> <b>0</b> <b>0</b> <b>1</b> 15 1 7 <b>24</b> <b>P</b> 29	0 0 0 0 0 0 1 0 1 2 3 6 W 6	Year 1999 Total Sarah I Year 2003 2004 2005 Total Kelly F Year 2003 2004 2005 2006 Total	GP-GS 9-0 9-0 8-0 8-0 8-0 9-0 8-0 8-0 9-0 15-6 13-3 32-9 8-0 8-0 8-0 8-0 9-0 9-0 9-0 8-0 8-0 8-0 8-0 8-0 8-0 8-0 8	2 2 Sh 3 10 1 14 Sh 31 39 15 69 154	1 G 0 1 0 1 G 6 3 3 5	1 <b>A</b> 0 0 2 <b>2</b> <b>A</b> 4 7 4 4 4	<b>P</b> 3 <b>3</b> <b>P</b> 0 2 7 <b>9</b> <b>P</b> 16 13 10 14	G
Christy Year 1999 2000 2001 Total Holly : Year 2004 2006 2007 Total Scelley Year 1996 Total Jessica Year	GP-GS 7-0 11-1 18-1 36-2 Peltzer GP-GS 13-0 23-6 19-4 27-23 82-33 Poole GP-GS 20-20 20-20 Poppel GP-GS	0 0 0 <b>Sh</b> 7 26 8 17 <b>60</b> <b>Sh</b> 56 <b>56</b>	0 0 0 <b>0</b> <b>0</b> <b>0</b> <b>0</b> <b>0</b> <b>0</b> <b>0</b> <b>7</b> <b>0</b> <b>3</b> <b>10</b> <b>G</b> <b>G</b> <b>14</b> <b>14</b> <b>14</b>	0 0 0 0 0 0 0 0 0 0 0 0 0 0 0 0 0 0 0	0 0 0 <b>0</b> <b>1</b> 15 1 7 <b>24</b> <b>P</b> 29 <b>29</b> <b>29</b> <b>P</b>	0 0 0 <b>GW</b> 1 0 1 2 <b>GW</b> <b>GW</b> 6 6 6	Year 1999 Total Sarah I Year 2003 2004 2005 Total Kelly F Year 2003 2004 2005 2004 2005 2004 2005 2004 2005 Total Kelly F Year 2003 2004 2005 Total Kelly F Year 2003 2004 2005 Total Kelly F Year 2005 2004 2005 Total Kelly F Year 2005 2004 2005 Total Kelly F Year 2005 2004 2005 Total Kelly F Year 2005 2004 2005 Total Kelly F 2005 2004 2005 2006 Total Kelly F Year Xear 2006 Total Kelly F Xear	GP-GS 9-0 9-0 Rosseau GP-GS 14-0 15-6 13-3 32-9 Rowland GP-GS 26-26 20-20 24-24 25-25 95-95	2 2 3 10 1 14 31 39 15 69 154 ayn	1 1 G 0 1 0 1 G 6 3 3 5 17	1 1 0 0 2 2 2 8 4 4 7 4 4 4 19	<b>P</b> 3 <b>3</b> <b>P</b> 0 2 7 <b>9</b> <b>P</b> 16 13 10 14 <b>53</b>	G
Christy Year 1999 2000 Total Holly : Year 2004 2005 2006 2007 Total 996 Total Jessicaa Year 1999	GP-GS 7-0 11-1 18-1 36-2 Peltzer GP-GS 13-0 23-6 19-4 27-23 82-33 Poole GP-GS 20-20 20-20 Poppel GP-GS 2-0	0 0 0 <b>0</b> <b>0</b> <b>0</b> <b>0</b> <b>0</b> <b>0</b> <b>0</b> <b>0</b> <b>0</b>	0 0 0 <b>0</b> <b>0</b> <b>0</b> <b>0</b> <b>0</b> <b>0</b> <b>0</b> <b>0</b> <b>0</b>	0 0 0 0 0 0 0 0 0 0 0 0 0 0 0 0 0 0 0	0 0 0 <b>0</b> <b>1</b> 15 1 7 <b>24</b> <b>P</b> 29 <b>29</b> <b>29</b> <b>29</b> <b>P</b> 0	0 0 0 0 0 0 1 0 1 2 6 W 6 6 6 6 6 0 0	Year           1999         Total           Sarah I         Year           2003         2004           2005         Total           Kelly F         Year           2003         2004           2005         Total           Kelly F         Year           2005         2006           Total         Melissa           Year         Year	GP-GS 9-0 9-0 Rosseau GP-GS 14-0 15-6 13-3 32-9 Rowland GP-GS 26-26 20-20 24-24 25-25 95-95 a Samokish GP-GS	2 2 3 10 1 14 30 154 59 154 sh	1 1 G 0 1 0 1 1 G 6 3 3 5 17 G	1 1 1 0 0 2 2 2 8 4 4 7 4 4 4 19 8	P 3 3 P 0 2 2 7 9 9 9 9 9 9 9 9 9 9 9 9 9 9 9 9 9	G
Christy Year 1999 2000 Total Holly : Year 2004 2005 2006 2007 Total 996 Total Jessicaa Year 1999	GP-GS 7-0 11-1 18-1 36-2 Peltzer GP-GS 13-0 23-6 19-4 27-23 82-33 Poole GP-GS 20-20 20-20 Poppel GP-GS	0 0 0 <b>Sh</b> 7 26 8 17 <b>60</b> <b>Sh</b> 56 <b>56</b>	0 0 0 <b>0</b> <b>0</b> <b>0</b> <b>0</b> <b>0</b> <b>0</b> <b>0</b> <b>7</b> <b>0</b> <b>3</b> <b>10</b> <b>G</b> <b>G</b> <b>14</b> <b>14</b> <b>14</b>	0 0 0 0 0 0 0 0 0 0 0 0 0 0 0 0 0 0 0	0 0 0 <b>0</b> <b>1</b> 15 1 7 <b>24</b> <b>P</b> 29 <b>29</b> <b>29</b> <b>P</b>	0 0 0 <b>GW</b> 1 0 1 2 <b>GW</b> <b>GW</b> 6 6 6	Year 1999 Total Sarah I Year 2003 2004 2005 Total Kelly F Year 2003 2004 2005 Total Melissa Year 2004	GP-GS 9-0 9-0 Rosseau GP-GS 14-0 15-6 13-3 32-9 Rowland GP-GS 26-26 20-20 24-24 25-25 95-95 x Samokish GP-GS 17-17	2 2 3 10 1 14 31 39 15 69 154 9 154 9 154 9 4	1 1 G 0 1 0 1 1 G 6 3 3 5 17 G 0 0 1 1 1 1 1 1 1 1 1 1 1 1 1	1 1 A 0 0 2 2 A 4 4 7 4 4 19 A 3	<b>P</b> 3 <b>3</b> <b>P</b> 0 2 7 <b>9</b> <b>P</b> 16 13 10 14 <b>53</b> <b>P</b> 3	G
Christy Year 1999 2000 Total Holly : Year 2004 2005 2006 2007 Total 996 Total Jessicaa Year 1999	GP-GS 7-0 11-1 18-1 36-2 Peltzer GP-GS 13-0 23-6 19-4 27-23 82-33 Poole GP-GS 20-20 20-20 Poppel GP-GS 2-0	0 0 0 <b>0</b> <b>0</b> <b>0</b> <b>0</b> <b>0</b> <b>0</b> <b>0</b> <b>0</b> <b>0</b>	0 0 0 <b>0</b> <b>0</b> <b>0</b> <b>0</b> <b>0</b> <b>0</b> <b>0</b> <b>0</b> <b>0</b>	0 0 0 0 0 0 0 0 0 0 0 0 0 0 0 0 0 0 0	0 0 0 <b>0</b> <b>1</b> 15 1 7 <b>24</b> <b>P</b> 29 <b>29</b> <b>29</b> <b>29</b> <b>P</b> 0	0 0 0 0 0 0 1 0 1 2 6 W 6 6 6 6 6 0 0	Year           1999         Total           Sarah I         Year           2003         2004           2005         Total           Kelly F         Year           2003         2004           2005         Total           Kelly F         Year           2005         2006           Total         Melissa           Year         Year	GP-GS 9-0 9-0 Rosseau GP-GS 14-0 15-6 13-3 32-9 Rowland GP-GS 26-26 20-20 24-24 25-25 95-95 a Samokish GP-GS	2 2 3 10 1 14 30 154 59 154 sh	1 1 G 0 1 0 1 1 G 6 3 3 5 17 G	1 1 1 0 0 2 2 2 8 4 4 7 4 4 4 19 8	P 3 3 P 0 2 2 7 9 9 9 9 9 9 9 9 9 9 9 9 9 9 9 9 9	G
Christ; Year 1999 2000 2001 Total Holly 3 2004 2005 2006 2007 Total Kelley Year 1996 Total Jessica Year Total Total	GP-GS 7-0 11-1 18-1 36-2 Peltzer GP-GS 13-0 23-6 19-4 27-23 82-33 Poole GP-GS 20-20 20-20 Poppel GP-GS 2-0	0 0 0 <b>0</b> <b>0</b> <b>0</b> <b>0</b> <b>0</b> <b>0</b> <b>0</b> <b>0</b> <b>0</b>	0 0 0 <b>0</b> <b>0</b> <b>0</b> <b>0</b> <b>0</b> <b>0</b> <b>0</b> <b>0</b> <b>0</b>	0 0 0 0 0 0 0 0 0 0 0 0 0 0 0 0 0 0 0	0 0 0 <b>0</b> <b>1</b> 15 1 7 <b>24</b> <b>P</b> 29 <b>29</b> <b>29</b> <b>29</b> <b>P</b> 0	0 0 0 0 0 0 1 0 1 2 6 W 6 6 6 6 6 0 0	Year 1999 Total Sarah I Year 2003 2004 2005 Total Kelly F Year 2003 2004 2005 Total Melissa Year 2004	GP-GS 9-0 9-0 Rosseau GP-GS 14-0 15-6 13-3 32-9 Rowland GP-GS 26-26 20-20 24-24 25-25 95-95 x Samokish GP-GS 17-17	2 2 3 10 1 14 31 39 15 69 154 9 154 9 154 9 4	1 1 G 0 1 0 1 1 G 6 3 3 5 17 G 0 0 1 1 1 1 1 1 1 1 1 1 1 1 1	1 1 A 0 0 2 2 A 4 4 7 4 4 19 A 3	<b>P</b> 3 <b>3</b> <b>P</b> 0 2 7 <b>9</b> <b>P</b> 16 13 10 14 <b>53</b> <b>P</b> 3	G
Christy Year 1999 2000 2001 Total Holly 3 2004 2005 2006 2007 Total Kelley Year 1996 Total Jessica Year Total Jessica Year Total	GP-GS 7-0 11-1 18-1 36-2 Peltzer GP-GS 13-0 23-6 19-4 27-23 82-33 Poole GP-GS 20-20 20-20 Poppel GP-GS 2-0 2-0 ressley	0 0 0 <b>0</b> <b>0</b> <b>0</b> <b>0</b> <b>0</b> <b>1</b> <b>7</b> <b>2</b> <b>6</b> <b>6</b> <b>6</b> <b>5</b> <b>6</b> <b>5</b> <b>6</b> <b>5</b> <b>6</b> <b>5</b> <b>6</b> <b>5</b> <b>6</b> <b>5</b> <b>6</b> <b>5</b> <b>6</b> <b>6</b> <b>1</b> <b>1</b> <b>1</b> <b>1</b> <b>1</b> <b>1</b> <b>1</b> <b>1</b> <b>1</b> <b>1</b>	0 0 0 0 0 0 7 0 3 10 10 6 14 14 14 0 0 0	0 0 0 <b>0</b> <b>0</b> <b>0</b> <b>0</b> <b>0</b> <b>0</b> <b>0</b> <b>1</b> 1 1 1 1 <b>1</b> <b>1</b> <b>1</b> <b>1</b> <b>1</b> <b>1</b> <b>1</b>	0 0 0 <b>0</b> <b>0</b> <b>0</b> <b>0</b> <b>0</b> <b>1</b> 15 1 1 7 <b>24</b> <b>P</b> 29 <b>29</b> <b>29</b> <b>29</b> <b>0</b> 0	0 0 0 0 0 0 1 0 1 0 1 2 2 GW 6 6 6 6 0 0 0	Year 1999 Total Sarah I Year 2003 2004 2005 Total Kelly F Year 2003 2004 2005 2006 Total Melissa Year 2004 2005 2004 2005 2006	GP-GS 9-0 9-0 Rosseau GP-GS 14-0 15-6 13-3 32-9 Rowland GP-GS 20-20 24-24 25-25 95-95 a Samokish GP-GS 17-17 23-9 6-0	2 2 3 3 10 1 14 3 15 3 15 4 3 9 15 4 4 6 0	1 1 G 0 1 0 1 G 6 3 3 5 5 17 G 0 0 0 0 0 0 0 0 0 0 0 0 0	1 1 A 0 0 2 2 A 4 4 7 4 4 4 19 A 3 2 0	<b>P</b> <b>3</b> <b>3</b> <b>P</b> <b>0</b> 2 7 <b>9</b> <b>P</b> <b>16</b> 13 10 <b>14</b> <b>53</b> <b>P</b> <b>9</b> <b>9</b> <b>9</b> <b>9</b> <b>16</b> <b>13</b> <b>10</b> <b>14</b> <b>53</b> <b>1</b> <b>1</b> <b>1</b> <b>1</b> <b>1</b> <b>1</b> <b>1</b> <b>1</b>	G
Christ, Year 1999 2000 2001 Total Holly : Year 2004 2005 2007 Total Kelley Year 1996 Total Year 1999 Total Total	GP-GS 7-0 11-1 18-1 36-2 Peltzer GP-GS 13-0 23-6 19-4 27-23 82-33 Poole GP-GS 20-20 20-20 Poppel GP-GS 2-0 2-0 ressley GP-GS	0 0 0 <b>Sh</b> 7 266 8 8 17 <b>60</b> <b>Sh</b> 566 <b>56</b> <b>56</b> <b>56</b> <b>56</b> <b>56</b> <b>56</b> <b>56</b>	0 0 0 0 0 0 0 7 0 3 10 10 6 4 14 14 14 0 0 0 6 6	0 0 0 <b>0</b> <b>0</b> <b>0</b> <b>0</b> <b>0</b> <b>0</b> <b>1</b> 1 1 1 <b>1</b> <b>1</b> <b>1</b> <b>1</b> <b>1</b> <b>1</b> <b>1</b>	0 0 0 <b>0</b> <b>1</b> 15 1 1 7 <b>24</b> <b>P</b> 29 <b>29</b> <b>29</b> <b>29</b> <b>0</b> 0 <b>0</b>	0 0 0 0 0 0 0 0 0 0 0 0 0 0 0 0 0 0 0	Year           1999         Total           Sarah I         Year           2003         2004           2005         Total           Kelly F         Year           2003         2004           2005         Total           Kelly F         Year           2004         2005           2004         Year           2004         2005	GP-GS 9-0 9-0 8	2 2 3 3 10 1 14 3 4 39 15 5 69 154 154 9 154 4 6	1 1 G 0 1 0 1 1 G 6 3 3 5 17 G 0 0 0	1 1 A 0 0 2 2 A 4 4 7 7 4 4 19 A 3 2	<b>P</b> 3 <b>3</b> <b>P</b> 0 2 7 <b>9</b> <b>9</b> <b>P</b> 16 13 10 14 <b>53</b> <b>P</b> <b>3</b> <b>3</b> <b>4</b> <b>5</b> <b>4</b> <b>5</b> <b>5</b> <b>5</b> <b>5</b> <b>1</b> <b>1</b> <b>1</b> <b>1</b> <b>1</b> <b>1</b> <b>1</b> <b>1</b>	G
Christ; Year 1999 2000 2001 Fotal Holly : Year 2004 2005 2006 2007 Fotal Kelley Year Fotal	GP-GS 7-0 11-1 18-1 36-2 Peltzer GP-GS 13-0 23-6 19-4 27-23 82-33 Poole GP-GS 20-20 20-20 Poppel GP-GS 2-0 2-0 ressley	0 0 0 <b>0</b> <b>0</b> <b>0</b> <b>0</b> <b>0</b> <b>1</b> <b>7</b> <b>2</b> <b>6</b> <b>6</b> <b>6</b> <b>5</b> <b>6</b> <b>5</b> <b>6</b> <b>5</b> <b>6</b> <b>5</b> <b>6</b> <b>5</b> <b>6</b> <b>5</b> <b>6</b> <b>5</b> <b>6</b> <b>6</b> <b>1</b> <b>1</b> <b>1</b> <b>1</b> <b>1</b> <b>1</b> <b>1</b> <b>1</b> <b>1</b> <b>1</b>	0 0 0 0 0 0 7 0 3 10 10 6 14 14 14 0 0 0	0 0 0 <b>0</b> <b>0</b> <b>0</b> <b>0</b> <b>0</b> <b>0</b> <b>0</b> <b>1</b> 1 1 1 1 <b>1</b> <b>1</b> <b>1</b> <b>1</b> <b>1</b> <b>1</b> <b>1</b>	0 0 0 <b>0</b> <b>0</b> <b>0</b> <b>0</b> <b>0</b> <b>1</b> 15 1 1 7 <b>24</b> <b>P</b> 29 <b>29</b> <b>29</b> <b>29</b> <b>0</b> 0	0 0 0 0 0 0 1 0 1 0 1 2 2 GW 6 6 6 6 0 0 0	Year 1999 Total Sarah I Year 2003 2004 2005 Total Kelly F Year 2003 2004 2005 2006 Total Melissa Year 2004 2005 2004 2005 2006	GP-GS 9-0 9-0 Rosseau GP-GS 14-0 15-6 13-3 32-9 Rowland GP-GS 20-20 24-24 25-25 95-95 a Samokish GP-GS 17-17 23-9 6-0	2 2 3 3 10 1 14 3 15 3 15 4 3 9 15 4 4 6 0	1 1 G 0 1 0 1 G 6 3 3 5 5 17 G 0 0 0 0 0 0 0 0 0 0 0 0 0	1 1 A 0 0 2 2 A 4 4 7 4 4 4 19 A 3 2 0	<b>P</b> <b>3</b> <b>3</b> <b>P</b> <b>0</b> 2 7 <b>9</b> <b>P</b> <b>16</b> 13 10 <b>14</b> <b>53</b> <b>P</b> <b>9</b> <b>9</b> <b>9</b> <b>9</b> <b>16</b> <b>13</b> <b>10</b> <b>14</b> <b>53</b> <b>1</b> <b>1</b> <b>1</b> <b>1</b> <b>1</b> <b>1</b> <b>1</b> <b>1</b>	G
Christy (ear 999) (000 fotal 401y: (otal 0004 0005 0006 0007 fotal Cotal	GP-GS 7-0 11-1 18-1 36-2 Peltzer GP-GS 13-0 23-6 19-4 27-23 82-33 Poole GP-GS 2-0 20-20 Poppel GP-GS 2-0 2-0 ressley GP-GS 2-3-4	0 0 0 <b>Sh</b> 7 266 8 17 <b>60</b> <b>Sh</b> 56 <b>56</b> <b>56</b> <b>56</b> <b>56</b> <b>56</b> <b>56</b> <b>56</b>	0 0 0 0 0 0 0 7 0 3 10 10 6 4 14 14 14 0 0 0 6 6	0 0 0 <b>0</b> <b>0</b> <b>0</b> <b>0</b> <b>0</b> <b>0</b> <b>1</b> 1 1 1 <b>1</b> <b>1</b> <b>1</b> <b>1</b> <b>1</b> <b>1</b> <b>1</b>	0 0 0 <b>0</b> <b>1</b> 15 1 7 <b>24</b> <b>29</b> <b>29</b> <b>29</b> <b>29</b> <b>0</b> <b>0</b> <b>0</b> <b>0</b> <b>0</b>	0 0 0 0 0 0 0 0 0 0 0 0 0 0 0 0 0 0 0	Year 1999 Total Sarah I Year 2003 2004 2005 Total Kelly F Year 2003 2004 2005 2006 Total Melissa Year 2004 2005 2004 2005 2006	GP-GS 9-0 9-0 Rosseau GP-GS 14-0 15-6 13-3 32-9 Rowland GP-GS 20-20 24-24 25-25 95-95 a Samokish GP-GS 17-17 23-9 6-0	2 2 3 3 10 1 14 3 10 1 14 3 3 9 15 5 9 154 4 6 0	1 1 G 0 1 0 1 G 6 3 3 5 5 17 G 0 0 0 0 0 0 0 0 0 0 0 0 0	1 1 A 0 0 2 2 A 4 4 7 4 4 4 19 A 3 2 0	<b>P</b> <b>3</b> <b>3</b> <b>P</b> <b>0</b> 2 7 <b>9</b> <b>P</b> <b>16</b> 13 10 <b>14</b> <b>53</b> <b>P</b> <b>9</b> <b>9</b> <b>9</b> <b>9</b> <b>16</b> <b>13</b> <b>10</b> <b>14</b> <b>53</b> <b>1</b> <b>1</b> <b>1</b> <b>1</b> <b>1</b> <b>1</b> <b>1</b> <b>1</b>	G
Christy (ear 999 0000 0001 Fotal Fotal Cot	GP-GS 7-0 11-1 18-1 36-2 Peltzer GP-GS 13-0 23-6 19-4 27-23 82-33 Poole GP-GS 20-20 20-20 Poppel GP-GS 2-0 2-0 2-0 2-0 2-0 2-0 2-0 2-0 2-0 2-0	0 0 0 <b>0</b> <b>0</b> <b>0</b> <b>0</b> <b>0</b> <b>0</b> <b>1</b> <b>7</b> <b>7</b> <b>6</b> <b>0</b> <b>0</b> <b>0</b> <b>5</b> <b>6</b> <b>5</b> <b>6</b> <b>5</b> <b>6</b> <b>5</b> <b>6</b> <b>5</b> <b>6</b> <b>5</b> <b>6</b> <b>5</b> <b>6</b> <b>5</b> <b>6</b> <b>1</b> <b>1</b> <b>1</b> <b>1</b> <b>1</b> <b>1</b> <b>1</b> <b>1</b> <b>1</b> <b>1</b>	0 0 0 <b>0</b> <b>0</b> <b>0</b> <b>0</b> <b>0</b> <b>0</b> <b>0</b> <b>0</b> <b>0</b>	0 0 0 <b>0</b> <b>0</b> <b>0</b> <b>0</b> <b>0</b> <b>0</b> <b>0</b> <b>1</b> 1 <b>1</b> <b>1</b> <b>1</b> <b>1</b> <b>1</b> <b>1</b> <b>1</b> <b>1</b>	0 0 0 <b>0</b> <b>1</b> 15 1 1 5 1 7 <b>24</b> <b>P</b> 29 <b>29</b> <b>29</b> <b>29</b> <b>0</b> 0 <b>0</b> <b>0</b>	0 0 0 0 0 0 0 0 1 0 1 0 1 2 2 6 W 6 6 6 6 6 0 0 0 0 0 0 0 0 0 0 0 0 0	Year 1999 Total Sarah I Year 2003 2004 2005 Total Kelly F Year 2003 2004 2005 2006 Total Melissa Year 2004 2005 2004 2005 2006	GP-GS 9-0 9-0 Rosseau GP-GS 14-0 15-6 13-3 32-9 Rowland GP-GS 20-20 24-24 25-25 95-95 a Samokish GP-GS 17-17 23-9 6-0	2 2 3 3 10 1 14 3 10 1 14 3 3 9 15 5 9 154 4 6 0	1 1 G 0 1 0 1 G 6 3 3 5 5 17 G 0 0 0 0 0 0 0 0 0 0 0 0 0	1 1 A 0 0 2 2 A 4 4 7 4 4 4 19 A 3 2 0	<b>P</b> <b>3</b> <b>3</b> <b>P</b> <b>0</b> 2 7 <b>9</b> <b>P</b> <b>16</b> 13 10 <b>14</b> <b>53</b> <b>P</b> <b>9</b> <b>9</b> <b>9</b> <b>9</b> <b>16</b> <b>13</b> <b>10</b> <b>14</b> <b>53</b> <b>1</b> <b>1</b> <b>1</b> <b>1</b> <b>1</b> <b>1</b> <b>1</b> <b>1</b>	G
Christ; (ear 999 1000 1001 1014 1004 1005 100	GP-GS 7-0 11-1 18-1 36-2 Peltzer GP-GS 13-0 23-6 19-4 27-23 82-33 Poole GP-GS 20-20 20-20 20-20 Poppel GP-GS 2-0 2-0 ressley GP-GS 2-0 2-0	0 0 0 <b>0</b> <b>0</b> <b>1</b> <b>7</b> <b>6</b> <b>6</b> <b>5</b> <b>6</b> <b>5</b> <b>6</b> <b>5</b> <b>6</b> <b>5</b> <b>6</b> <b>5</b> <b>6</b> <b>5</b> <b>6</b> <b>5</b> <b>6</b> <b>5</b> <b>6</b> <b>5</b> <b>6</b> <b>5</b> <b>6</b> <b>5</b> <b>6</b> <b>5</b> <b>6</b> <b>5</b> <b>6</b> <b>5</b> <b>6</b> <b>5</b> <b>6</b> <b>5</b> <b>6</b> <b>5</b> <b>6</b> <b>5</b> <b>6</b> <b>5</b> <b>6</b> <b>5</b> <b>6</b> <b>5</b> <b>6</b> <b>5</b> <b>6</b> <b>5</b> <b>6</b> <b>5</b> <b>6</b> <b>6</b> <b>5</b> <b>6</b> <b>6</b> <b>5</b> <b>6</b> <b>6</b> <b>5</b> <b>6</b> <b>6</b> <b>5</b> <b>6</b> <b>6</b> <b>5</b> <b>6</b> <b>5</b> <b>6</b> <b>6</b> <b>5</b> <b>6</b> <b>6</b> <b>5</b> <b>6</b> <b>6</b> <b>5</b> <b>6</b> <b>6</b> <b>6</b> <b>5</b> <b>6</b> <b>6</b> <b>5</b> <b>6</b> <b>6</b> <b>6</b> <b>5</b> <b>6</b> <b>6</b> <b>6</b> <b>6</b> <b>5</b> <b>6</b> <b>6</b> <b>6</b> <b>6</b> <b>6</b> <b>6</b> <b>7</b> <b>7</b> <b>6</b> <b>7</b> <b>6</b> <b>7</b> <b>6</b> <b>7</b> <b>6</b> <b>7</b> <b>6</b> <b>7</b> <b>6</b> <b>7</b> <b>6</b> <b>7</b> <b>6</b> <b>7</b> <b>6</b> <b>7</b> <b>6</b> <b>7</b> <b>7</b> <b>6</b> <b>7</b> <b>7</b> <b>6</b> <b>7</b> <b>7</b> <b>6</b> <b>7</b> <b>7</b> <b>6</b> <b>7</b> <b>7</b> <b>6</b> <b>7</b> <b>7</b> <b>6</b> <b>7</b> <b>7</b> <b>7</b> <b>6</b> <b>7</b> <b>7</b> <b>7</b> <b>6</b> <b>7</b> <b>7</b> <b>7</b> <b>7</b> <b>7</b> <b>7</b> <b>7</b> <b>7</b> <b>7</b> <b>7</b>	0 0 0 <b>G</b> <b>G</b> <b>G</b> <b>G</b> <b>G</b> <b>14</b> <b>14</b> <b>14</b> <b>14</b> <b>14</b> <b>6</b> <b>6</b> <b>6</b> <b>6</b> <b>6</b> <b>6</b> <b>7</b> <b>7</b> <b>7</b> <b>10</b> <b>10</b> <b>10</b> <b>10</b> <b>10</b> <b>10</b> <b>10</b> <b>10</b>	0 0 0 <b>0</b> <b>0</b> <b>0</b> <b>0</b> <b>0</b> <b>0</b> <b>0</b> <b>1</b> 1 <b>1</b> <b>1</b> <b>1</b> <b>1</b> <b>1</b> <b>1</b> <b>1</b> <b>1</b>	0 0 0 <b>P</b> 1 15 1 7 <b>24</b> <b>P</b> 29 <b>29</b> <b>29</b> <b>29</b> <b>0</b> 0 <b>0</b> <b>0</b> <b>0</b>	0 0 0 0 0 0 0 0 1 0 0 1 2 2 6 W 6 6 6 6 6 0 0 0 0 0 0 0 0 0 0 0 0 0	Year 1999 Total Sarah I Year 2003 2004 2005 Total Kelly F Year 2003 2004 2005 2006 Total Melissa Year 2004 2005 2004 2005 2006	GP-GS 9-0 9-0 Rosseau GP-GS 14-0 15-6 13-3 32-9 Rowland GP-GS 20-20 24-24 25-25 95-95 a Samokish GP-GS 17-17 23-9 6-0	2 2 3 3 10 1 14 3 10 1 14 3 3 9 15 5 9 154 4 6 0	1 1 G 0 1 0 1 G 6 3 3 5 5 17 G 0 0 0 0 0 0 0 0 0 0 0 0 0	1 1 A 0 0 2 2 A 4 4 7 4 4 4 19 A 3 2 0	<b>P</b> <b>3</b> <b>3</b> <b>P</b> <b>0</b> 2 7 <b>9</b> <b>P</b> <b>16</b> 13 10 <b>14</b> <b>53</b> <b>P</b> <b>9</b> <b>9</b> <b>9</b> <b>9</b> <b>16</b> <b>13</b> <b>10</b> <b>14</b> <b>53</b> <b>1</b> <b>1</b> <b>1</b> <b>1</b> <b>1</b> <b>1</b> <b>1</b> <b>1</b>	G
Christ; Year 1999 2000 2001 Fotal Fotal Year 2005 2006 2007 Fotal Kelley Year 1996 Fotal Kelley Year Fotal Fo	GP-GS 7-0 11-1 18-1 36-2 Peltzer GP-GS 13-0 23-6 19-4 27-23 82-33 Poole GP-GS 2-0 20-20 Poppel GP-GS 2-0 2-0 2-0 2-0 2-0 2-0 2-0 2-0 2-0 2-0	0 0 0 <b>0</b> <b>0</b> <b>0</b> <b>0</b> <b>0</b> <b>0</b> <b>1</b> <b>7</b> <b>7</b> <b>6</b> <b>0</b> <b>0</b> <b>0</b> <b>5</b> <b>6</b> <b>5</b> <b>6</b> <b>5</b> <b>6</b> <b>5</b> <b>6</b> <b>5</b> <b>6</b> <b>5</b> <b>6</b> <b>5</b> <b>6</b> <b>5</b> <b>6</b> <b>1</b> <b>1</b> <b>1</b> <b>1</b> <b>1</b> <b>1</b> <b>1</b> <b>1</b> <b>1</b> <b>1</b>	0 0 0 <b>0</b> <b>0</b> <b>0</b> <b>0</b> <b>0</b> <b>0</b> <b>0</b> <b>0</b> <b>0</b>	0 0 0 <b>0</b> <b>0</b> <b>0</b> <b>0</b> <b>0</b> <b>0</b> <b>0</b> <b>1</b> 1 <b>1</b> <b>1</b> <b>1</b> <b>1</b> <b>1</b> <b>1</b> <b>1</b> <b>1</b>	0 0 0 <b>0</b> <b>1</b> 15 1 1 5 1 7 <b>24</b> <b>P</b> 29 <b>29</b> <b>29</b> <b>29</b> <b>0</b> 0 <b>0</b> <b>0</b>	0 0 0 0 0 0 0 0 1 0 1 0 1 2 2 6 W 6 6 6 6 6 0 0 0 0 0 0 0 0 0 0 0 0 0	Year 1999 Total Sarah I Year 2003 2004 2005 Total Kelly F Year 2003 2004 2005 2006 Total Melissa Year 2004 2005 2004 2005 2006	GP-GS 9-0 9-0 Rosseau GP-GS 14-0 15-6 13-3 32-9 Rowland GP-GS 20-20 24-24 25-25 95-95 a Samokish GP-GS 17-17 23-9 6-0	2 2 3 3 10 1 14 3 10 1 14 3 3 9 15 5 9 154 4 6 0	1 1 G 0 1 0 1 G 6 3 3 5 5 17 G 0 0 0 0 0 0 0 0 0 0 0 0 0	1 1 A 0 0 2 2 A 4 4 7 4 4 4 19 A 3 2 0	<b>P</b> <b>3</b> <b>3</b> <b>P</b> <b>0</b> 2 7 <b>9</b> <b>P</b> <b>16</b> 13 10 <b>14</b> <b>53</b> <b>P</b> <b>9</b> <b>9</b> <b>9</b> <b>9</b> <b>16</b> <b>13</b> <b>10</b> <b>14</b> <b>53</b> <b>1</b> <b>1</b> <b>1</b> <b>1</b> <b>1</b> <b>1</b> <b>1</b> <b>1</b>	G

SEMINOLES.COM



Katrin	Schmidt						Ella Ste	phan	
Year	GP-GS	Sh	G	Α	Р	GW	Year	GP-GS	
2005	24-24	11	1	3	5	0	2008	21-21	
2006	26-26	34	5	3	13	1	2009	16-14	
2007	27-27	36	1	10	12	1	2010	20-18	
2007	23-23	19	2	2	6	0	2010	20-15	
	100-100		9	18		2		77-68	
Total	100-100	100	9	10	36	2	Total	//-00	
Lalia C							<u>Channa</u>	n Stoutam	•
Julia So Year	GP-GS	61	G	Α	Р	GW	Year	GP-GS	ire
		Sh							
2003	26-25	53	6	10	22	2	<u>1995</u>	5-0	
2004	20-19	53	7	3	17	3	Total	5-0	
Total	46-44	106	13	13	39	5	x 1.0		
<b>CI I</b>								radtman	
	Schofield		~		n	OW	Year	GP-GS	
Year	GP-GS	Sh	G	Α	Р	GW	<u>1995</u>	16-5	
1999	18-1	19	3	1	7	1	Total	16-5	
2000	24-19	44	5	7	17	0			
2001	24-18	69	17	8	42	6	Erika Sı		
2002	23-23	75	15	6	36	4	Year	GP-GS	
Total	79-61	207	40	22	102	11	2007	27-23	
							2008	19-19	
Erica S	chuler						Total	46-42	
Year	GP-GS	Sh	G	Α	Р	GW			
1995	19-9	8	1	2	4	0	Colette	Swensen	
Total	19-9	8	1	2	4	0	Year	GP-GS	
							2003	6-0	
Nicole	Sedgwick						2004	3-1	
Year	GP-GS	Sh	G	Α	Р	GW	2005	17-0	
1996	20-20	26	3	3	9	1	2006	10-2	
1997	15-12	11	0	1	1	0	Total	36-3	
Total	35-22	37	3	4	10	1		000	
Iotui	<i>33</i> <b>22</b>	57	5	-	10	-	Lauren	Switzer	
Maike	Seuren						Year	GP-GS	
Year	GP-GS	Sh	G	Α	Р	GW	2007	24-4	
2006	4-0	2	0	0	0	0	2008	23-4	
Total	4-0	2	0	0	0	0	2009	25-6	
10121	4-0	2	0	0	U	U	Total	72-14	-
T	1						Iotai	/2-14	
Jenni S Year		61	G	А	Р	GW		c . m . 1	
	GP-GS	Sh						1 Swofford	
<u>1995</u>	14-5	2	0	0	0	0	Year	GP-GS	
Total	14-5	2	0	0	0	0	<u>1996</u>	10-1	
C 11 C							Total	10-1	
	helgren		~		n	OW			
Year	GP-GS	Sh	G	Α	Р	GW	Katie Ta		
1997	16-4	10	0	0	- 0	0	Year	GP-GS	
1998	17-14	15	3	5	11	0	1999	18-4	
<u>1998</u> Total	17-14 23-18				11 11	0	2000	8-0	
Total	23-18	15	3	5			2000 2001	8-0 24-0	
Total Ceci Sł	23-18 nell	15 25	3 3	5 5	11	0	2000 2001 <u>2002</u>	8-0 24-0 23-1	
Total	23-18	15	3	5			2000 2001	8-0 24-0	
Total Ceci Sł	23-18 nell	15 25	3 3	5 5	11	0	2000 2001 <u>2002</u>	8-0 24-0 23-1	
Total Ceci Sł Year	23-18 nell GP-GS	15 25 Sh	3 3 G	5 5 A	11 P	0 GW	2000 2001 <u>2002</u>	8-0 24-0 23-1 7 <b>3-5</b>	
Total Ceci Sh Year 2005	23-18 nell GP-GS 8-0	15 25 Sh 7	3 3 G 1	5 5 A 1	11 P 3	0 GW 0	2000 2001 <u>2002</u> Total	8-0 24-0 23-1 7 <b>3-5</b>	
Total Ceci Sh Year 2005	23-18 nell GP-GS 8-0 8-0	15 25 Sh 7	3 3 G 1	5 5 A 1	11 P 3	0 GW 0	2000 2001 <u>2002</u> Total Sanna T	8-0 24-0 23-1 73-5	
Total Ceci Sł Year 2005 Total	23-18 nell GP-GS 8-0 8-0	15 25 Sh 7	3 3 G 1	5 5 A 1	11 P 3	0 GW 0	2000 2001 <u>2002</u> Total Sanna T Year	8-0 24-0 23-1 73-5 Falonen GP-GS	
Total Ceci Sł Year 2005 Total Casey S	23-18 nell GP-GS <u>8-0</u> 8-0	15 25 Sh 7 7	3 3 G 1 1	5 5 A 1 1	11 P 3 3	0 GW 0 0	2000 2001 2002 <b>Total</b> Sanna T Year 2007	8-0 24-0 23-1 73-5 <b>Calonen</b> <b>GP-GS</b> 25-25	1
Total Ceci Sh Year 2005 Total Casey S Year 2008	<b>23-18</b> nell GP-GS 8-0 <b>8-0</b> <b>8-0</b> <b>8-0</b> <b>8-0</b> <b>8-0</b> <b>8-0</b> <b>8-0</b> <b>8-0</b> <b>8-0</b> <b>8-0</b> <b>8-0</b> <b>8-0</b> <b>8-0</b> <b>8-0</b> <b>8-0</b> <b>8-0</b> <b>8-0</b> <b>8-0</b> <b>8-0</b> <b>8-0</b> <b>8-0</b> <b>8-0</b> <b>8-0</b> <b>8-0</b> <b>8-0</b> <b>8-0</b> <b>8-0</b> <b>8-0</b> <b>8-0</b> <b>8-0</b> <b>8-0</b> <b>8-0</b> <b>8-0</b> <b>8-0</b> <b>8-0</b> <b>8-0</b> <b>8-0</b> <b>8-0</b> <b>8-0</b> <b>8-0</b> <b>8-0</b> <b>8-0</b> <b>8-0</b> <b>8-0</b> <b>8-0</b> <b>8-0</b> <b>8-0</b> <b>8-0</b> <b>8-0</b> <b>8-0</b> <b>8-0</b> <b>8-0</b> <b>8-0</b> <b>8-0</b> <b>8-0</b> <b>8-0</b> <b>8-0</b> <b>8-0</b> <b>8-0</b> <b>8-0</b> <b>8-0</b> <b>8-0</b> <b>8-0</b> <b>8-0</b> <b>8-0</b> <b>8-0</b> <b>8-0</b> <b>8-0</b> <b>8-0</b> <b>8-0</b> <b>8-0</b> <b>8-0</b> <b>8-0</b> <b>8-0</b> <b>8-0</b> <b>8-0</b> <b>8-0</b> <b>8-0</b> <b>8-0</b> <b>8-0</b> <b>8-0</b> <b>8-0</b> <b>8-0</b> <b>8-0</b> <b>8-0</b> <b>8-0</b> <b>8-0</b> <b>8-0</b> <b>8-0</b> <b>8</b> <b>8</b> -0 <b>8</b> <b>8</b> -0 <b>8</b> <b>8</b> -0 <b>8</b> <b>8</b> -0 <b>8</b> <b>8</b> -18 <b>8</b> -18-18 <b>8</b>	15 25 Sh 7 7 Sh	3 3 G 1 1 G	5 5 A 1 1 A 6	11 P 3 3 P 10	0 GW 0 GW	2000 2001 2002 <b>Total</b> Sanna T Year 2007 2008	8-0 24-0 23-1 <b>73-5</b> <b>Falonen</b> <b>GP-GS</b> 25-25 21-18	1
Total Ceci Sh Year 2005 Total Casey S Year	23-18 nell GP-GS 8-0 8-0 Short GP-GS	15 25 Sh 7 7 Sh 39	3 3 G 1 1 G 2	5 5 A 1 1 A	11 P 3 3	0 GW 0 0 GW 0	2000 2001 2002 Total Sanna T Year 2007 2008 Total	8-0 24-0 23-1 <b>73-5</b> <b>Falonen</b> <b>GP-GS</b> 25-25 21-18	1
Total Ceci SH Year 2005 Total Casey S Year 2008 2009	<b>23-18</b> <b>ability of the second secon</b>	15 25 Sh 7 7 7 8 h 39 14	3 3 G 1 1 G 2 0	5 5 A 1 1 A 6 5	11 P 3 3 P 10 5	0 GW 0 0 GW 0 0	2000 2001 2002 Total Sanna T Year 2007 2008 Total	8-0 24-0 23-1 <b>73-5</b> <b>Calonen</b> <b>GP-GS</b> 25-25 21-18 <b>46-43</b>	1
Total           Ceci SI           Year           2005           Total           Casey S           Year           2008           2009           2010	23-18 mell GP-GS 8-0 8-0 8-0 8-0 8-0 8-0 8-0 8-0	15 25 Sh 7 7 7 8 h 39 14 38	3 3 G 1 1 G 2 0 5	5 5 A 1 1 A 6 5 3	11 P 3 3 P 10 5 13	0 GW 0 GW 0 1	2000 2001 2002 Total Sanna T Year 2007 2008 Total Amber 7	8-0 24-0 23-1 <b>73-5</b> <b>Calonen</b> <b>GP-GS</b> 25-25 21-18 <b>46-43</b> <b>Tollefson</b>	1
Total           Ceci Sł           2005           Total           Casey S           Year           2008           2009           2010           2012	23-18 hell GP-GS 8-0 8-0 8-0 8-0 8-0 8-0 8-0 8-0	15 25 Sh 7 7 Sh 39 14 38 16	3 3 G 1 1 G 2 0 5 0	5 5 A 1 1 A 6 5 3 4	11 P 3 3 P 10 5 13 4	0 GW 0 0 GW 0 1 0	2000 2001 2002 <b>Total</b> <b>Sanna T</b> Year 2007 2008 <b>Total</b> <b>Amber 7</b> Year	8-0 24-0 23-1 73-5 Falonen GP-GS 25-25 21-18 46-43 Tollefson GP-GS	1
Total           Ceci SI           2005           Total           Casey S           Year           2008           2009           2010           2012           Total	23-18 GP-GS 8-0 8-0 8-0 Short GP-GS 23-18 13-7 22-22 23-23 81-70	15 25 Sh 7 7 Sh 39 14 38 16	3 3 G 1 1 G 2 0 5 0	5 5 A 1 1 A 6 5 3 4	11 P 3 3 P 10 5 13 4	0 GW 0 0 GW 0 1 0	2000 2001 2002 Total Sanna T Year 2007 2008 Total Amber ' Year 2000 2001	8-0 24-0 23-1 <b>73-5</b> <b>Talonen</b> <b>GP-GS</b> 25-25 21-18 <b>46-43</b> <b>Tollefson</b> <b>GP-GS</b> 22-19 24-24	1
Total           Ceci Sł           2005           Total           Casey S           Year           2008           2009           2010           2012	23-18 mell GP-GS 8-0 8-0 Short GP-GS 23-18 13-7 22-22 23-23 81-70 Sims	15 25 Sh 7 7 Sh 39 14 38 16 107	3 3 G 1 1 C 2 0 5 0 7	5 5 A 1 1 1 A 6 5 3 4 18	11 P 3 3 P 10 5 13 4	0 GW 0 0 GW 0 1 0	2000 2001 2002 Total Sanna T Year 2007 2008 Total Amber 7 Year 2000	8-0 24-0 23-1 <b>73-5</b> <b>Calonen</b> <b>GP-GS</b> 25-25 21-18 <b>46-43</b> <b>Follefson</b> <b>GP-GS</b> 22-19	1
Total Ceci SI Year 2005 Total Casey S Year 2008 2009 2010 2012 Total Jordan Year	23-18 mell GP-GS 8-0 8-0 8-0 8-0 8-0 8-0 23-18 13-7 22-22 23-23 81-70 Sims GP-GS	15 25 Sh 7 7 Sh 39 14 38 16 107 Sh	3 3 G 1 1 1 G 2 0 5 5 0 7 7 G	5 5 A 1 1 1 A 6 5 3 4 4 18 A	11 P 3 3 P 10 5 13 4 32 P	0 GW 0 0 0 1 0 1 0 0 1 0 0 0 0 0 0 0 0 0 0	2000 2001 2002 <b>Total</b> <b>Sanna T</b> 2007 2008 <b>Total</b> <b>Amber</b> <sup>7</sup> <b>Year</b> 2000 2001 2002 2003	8-0 24-0 23-1 <b>73-5</b> <b>Calonen</b> <b>GP-GS</b> 25-25 21-18 <b>46-43</b> <b>Follefson</b> <b>GP-GS</b> 22-19 24-24 23-21 26-26	
Total           Ceci SI Year           2005           Total           Casey S           Year           2008           2009           2010           2012           Total           Jordan           Year           1998	23-18 mell GP-GS 8-0 8-0 Short GP-GS 23-18 13-7 22-22 23-23 81-70 Sims GP-GS 8-0	15 25 Sh 7 7 7 Sh 39 14 38 16 107 Sh 3	3 3 G 1 1 1 G 2 0 5 0 7 7 G 0	5 5 A 1 1 1 A 6 5 3 4 4 18 A 0	<ul> <li>11</li> <li>P</li> <li>3</li> <li>3</li> <li>3</li> <li>P</li> <li>10</li> <li>5</li> <li>13</li> <li>4</li> <li>32</li> <li>P</li> <li>0</li> </ul>	0 GW 0 0 0 0 1 0 1 GW 0 0 0 1 0 0 0 0 0 0 0 0 0 0 0 0 0	2000 2001 2002 Total Sanna T Year 2008 Total Amber ' Year 2000 2001 2002	8-0 24-0 23-1 <b>73-5</b> <b>Calonen</b> <b>GP-GS</b> 25-25 21-18 <b>46-43</b> <b>Tollefson</b> <b>GP-GS</b> 22-19 24-24 23-21	1
Total Ceci SI Year 2005 Total Casey S Year 2008 2009 2010 2012 Total Jordan Year	23-18 mell GP-GS 8-0 8-0 8-0 8-0 8-0 8-0 23-18 13-7 22-22 23-23 81-70 Sims GP-GS	15 25 Sh 7 7 Sh 39 14 38 16 107 Sh	3 3 G 1 1 1 G 2 0 5 5 0 7 7 G	5 5 A 1 1 1 A 6 5 3 4 4 18 A	11 P 3 3 P 10 5 13 4 32 P	0 GW 0 0 0 1 0 1 0 0 1 0 0 0 0 0 0 0 0 0 0	2000 2001 2002 Total Sanna T Year 2008 Total Amber ' Year 2000 2001 2002 2003 Total	8-0 24-0 23-1 <b>73-5</b> <b>alonen</b> <b>GP-GS</b> 25-25 25-25 21-18 <b>46-43</b> <b>Tollefson</b> <b>GP-GS</b> 22-19 24-24 23-21 26-26 <b>95-90</b>	
Total           Ceci Sł           Year           2005           Total           Casey S           2008           2009           2010           2012           Total           Jordan           Year           1998           Total	23-18 hell GP-GS 8-0 8-0 8-0 8-0 23-18 13-7 22-22 22-22 23-23 81-70 Sims GP-GS 8-0 8-0 8-0 8-0 8-0 8-0 8-0 8-0	15 25 Sh 7 7 7 Sh 39 14 38 16 107 Sh 3	3 3 G 1 1 1 G 2 0 5 0 7 7 G 0	5 5 A 1 1 1 A 6 5 3 4 4 18 A 0	<ul> <li>11</li> <li>P</li> <li>3</li> <li>3</li> <li>3</li> <li>P</li> <li>10</li> <li>5</li> <li>13</li> <li>4</li> <li>32</li> <li>P</li> <li>0</li> </ul>	0 GW 0 0 0 0 1 0 1 GW 0 0 0 1 0 0 0 0 0 0 0 0 0 0 0 0 0	2000 2001 2002 <b>Total</b> Sanna T Year 2007 2008 <b>Total</b> Amber ' Year 2000 2001 2002 2003 <b>Total</b> Justina'	8-0 24-0 23-1 73-5 Calonen GP-GS 25-25 21-18 46-43 Tollefson GP-GS 22-19 24-24 23-21 26-26 95-90 Torres	
Total Ceci Sł Year 2005 Total Casey S Year 2008 2009 2010 2012 Total Jordan Year 1998 Total	23-18 mell GP-GS 8-0 8-0 Short GP-GS 23-18 13-7 22-22 23-23 81-70 Sims GP-GS 8-0 8-0 8-0 23-23 81-70 Short Short GP-GS 8-0 8-0 8-0 8-0 8-0 8-0 8-0 8-0	15           25           Sh           7           7           8h           39           14           38           16           107           Sh           3           3           3	3 3 G 1 1 1 G 2 0 5 0 7 7 G 0 0 0	5 5 A 1 1 1 A 6 5 3 4 4 18 A 0 0 0	<ul> <li>11</li> <li>P</li> <li>3</li> <li>3</li> <li>P</li> <li>10</li> <li>5</li> <li>13</li> <li>4</li> <li>32</li> <li>P</li> <li>0</li> <li>0</li> </ul>	0 GW 0 0 0 1 0 1 GW 0 0 0 0 1 0 0 0 0 0 0 0 0 0 0 0 0 0	2000 2001 2002 <b>Total</b> Sanna T Year 2007 2008 <b>Total</b> Amber ' Year 2000 2001 2002 2003 <b>Total</b> Justina'	8-0 24-0 23-1 73-5 <b>Calonen</b> <b>GP-GS</b> 25-25 21-18 <b>46-43</b> <b>Follefson</b> <b>GP-GS</b> 22-19 24-24 23-21 26-26 <b>95-90</b> <b>Torres</b> <b>GP-GS</b>	
Total Ceci Sł Year 2005 Total Casey S Year 2008 2009 2010 2012 Total Jordan Year 1998 Total Sage Si Year	23-18 mell GP-GS 8-0 8-0 Short GP-GS 23-18 13-7 22-22 23-23 81-70 Sims GP-GS 8-0 8-0 8-0 8-0 8-0 8-0 8-0 8-0	15 25 Sh 39 14 38 16 107 Sh 3 3 3 Sh	3 3 G 1 1 1 G 2 0 5 0 7 7 G G 0 0 G	555 A 1 1 A 6 5 3 4 18 A 0 0 A	11 P 3 3 P 10 5 13 4 32 P 0 0 P	0 GW 0 0 0 1 0 1 0 0 1 0 0 0 1 0 0 0 0 0 0 0 0 0 0 0 0 0	2000 2001 2002 <b>Total</b> <b>Sanna T</b> 2007 2008 <b>Total</b> <b>Amber</b> <b>Year</b> 2000 2001 2000 2001 2002 2003 <b>Total</b> <b>Justina</b> <sup>2</sup> <b>Year</b> 1996	8-0 24-0 23-1 73-5 <b>alonen</b> GP-GS 25-25 21-18 46-43 <b>Tollefson</b> GP-GS 22-19 24-24 23-21 26-26 95-90 <b>Torres</b> GP-GS 20-20	
Total Ceci SI Year 2005 Total Casey S Year 2008 2010 2010 2012 Total Jordan Year 1998 Total Sage Si Year 2004	23-18 hell GP-GS 8-0 8-0 Short GP-GS 23-18 13-7 22-22 23-23 81-70 Sims GP-GS 8-0 8-0 2-25 23-23 81-70 Sims GP-GS 2-25 8-1-0 8-0 8-0 8-0 8-0 8-0 8-0 8-0 8	15 25 Sh 7 7 7 Sh 39 14 38 16 107 Sh 3 3 3 Sh 0	3 3 G 1 1 1 G 2 0 5 0 7 7 G 0 0 0 G 0 0	555 A 1 1 A 6 5 3 4 18 A 0 0 0 A 1 1 1 1 1 1 1 1 1 1 1 1 1	<ul> <li>11</li> <li>P</li> <li>3</li> <li>3</li> <li>P</li> <li>10</li> <li>5</li> <li>13</li> <li>4</li> <li>32</li> <li>P</li> <li>0</li> <li>0</li> <li>P</li> <li>0</li> </ul>	0 GW 0 0 0 1 1 GW 0 0 0 0 0 1 0 0 0 0 0 0 0 0 0 0 0 0 0	2000 2001 2002 <b>Total</b> Sanna T Year 2007 2008 <b>Total</b> Amber ' Year 2000 2001 2002 2003 <b>Total</b> Justina' Year 1996	8-0 24-0 23-1 73-5 <b>Falonen</b> <b>GP-GS</b> 25-25 21-18 <b>46-43</b> <b>Tollefson</b> <b>GP-GS</b> 22-19 24-24 23-21 26-26 <b>95-90</b> <b>Torres</b> <b>GP-GS</b> 20-20 20-16	
Total           Ceci Sł           Year           2005           Total           Casey S           Year           2008           2010           2012           Total           Jordan           Year           1998           Total           Sage Si           Year           2004           2005	23-18 hell GP-GS 8-0 8-0 Short GP-GS 23-18 13-7 22-22 23-23 81-70 Sims GP-GS 8-0 8-0 2-0 2-0	15 25 Sh 7 7 7 8 h 39 14 38 16 107 8 h 3 3 Sh 0 0	3 3 G 1 1 1 G 2 0 5 0 7 7 G 0 0 0 0 0 0 0 0	5 5 7 8 4 1 1 8 8 8 8 9 0 0 0 8 4 1 0 0 0 8 8 1 0 0 0 8 8 1 0 0 0 8 8 1 0 0 0 0	<pre>11     P     3     3     P     10     5     13     4     32     P     0     0     P     0     0 </pre>	0 GW 0 0 0 1 1 GW 0 0 0 0 0 0 0 0 0 0 0 0 0	2000 2001 2002 <b>Total</b> Sanna T Year 2008 <b>Total</b> Amber ' Year 2000 2001 2000 2001 2002 2003 <b>Total</b> Justina' Year	8-0 24-0 23-1 73-5 <b>alonen</b> GP-GS 25-25 21-18 46-43 <b>Tollefson</b> GP-GS 22-19 24-24 23-21 26-26 95-90 <b>Torres</b> GP-GS 20-20	
Total           Ceci SI           Year           2005           Total           Casey S           Year           2008           2010           2012           Total           Jordan           Year           1998           Total           Sage Si           Year           2005           2005	23-18 mell GP-GS 8-0 8-0 Short GP-GS 23-28 81-70 Sims GP-GS 8-0 8-0 2-0 2-0 2-0	15 25 Sh 7 7 7 8 h 39 14 38 16 107 0 8 h 3 3 3 Sh 0 0 0 0 0	3 3 G 1 1 1 C 2 0 5 0 7 7 G 0 0 0 0 0 0 0 0 0 0	5 5 7 8 4 1 1 8 8 8 0 0 0 8 4 1 8 0 0 0 0	<pre>11     P     3     3     P     10     5     13     4     32     P     0     0     0     0     0 </pre>	0 GW 0 0 0 1 1 GW 0 0 0 0 0 0 0 0 0 0 0 0 0	2000 2001 2002 Total Sanna T Year 2007 2008 Total Amber ' Year 2000 2001 2002 2003 Total Justina' Year 1996 1997 Total	8-0 24-0 23-1 73-5 <b>alonem</b> GP-GS 25-25 21-18 46-43 <b>Follefson</b> GP-GS 22-19 24-24 23-21 26-26 95-90 <b>Torres</b> GP-GS 20-20 20-16 40-36	
Total           Ceci Sł           Year           2005           Total           Casey S           Year           2008           2010           2012           Total           Jordan           Year           1998           Total           Sage Si           Year           2004           2005	23-18 hell GP-GS 8-0 8-0 Short GP-GS 23-18 13-7 22-22 23-23 81-70 Sims GP-GS 8-0 8-0 2-0 2-0	15 25 Sh 7 7 7 8 h 39 14 38 16 107 8 h 3 3 Sh 0 0	3 3 G 1 1 1 G 2 0 5 0 7 7 G 0 0 0 0 0 0 0 0	5 5 7 8 4 1 1 8 8 8 8 9 0 0 0 8 4 1 0 0 0 8 8 1 0 0 0 8 8 1 0 0 0 8 8 1 0 0 0 0	<pre>11     P     3     3     P     10     5     13     4     32     P     0     0     P     0     0 </pre>	0 GW 0 0 0 1 1 GW 0 0 0 0 0 0 0 0 0 0 0 0 0	2000 2001 2002 Total Sanna T Year 2008 Total Amber ' Year 2000 2001 2002 2003 Total Justina' Year 1996 1997 Total India Ti	8-0 24-0 23-1 <b>73-5</b> <b>alonen</b> <b>GP-GS</b> 25-25 21-18 <b>46-43</b> <b>Follefson</b> <b>GP-GS</b> 22-19 24-24 23-21 26-26 <b>95-90</b> <b>Torres</b> <b>GP-GS</b> 20-20 20-16 <b>40-36</b> <b>rorres</b>	
Total           Ceci Sł           Year           2005           Total           Casey S           Year           2008           2009           2010           2012           Total           Jordan           Year           1998           Total           Sage Si           Year           2004           2005           2006           Total	23-18 hell GP-GS 8-0 8-0 Short GP-GS 23-18 13-7 22-22 23-23 81-70 Sims GP-GS 8-0 8-0 2-0 14-0	15 25 Sh 7 7 7 8 h 39 14 38 16 107 0 8 h 3 3 3 Sh 0 0 0 0 0	3 3 G 1 1 1 C 2 0 5 0 7 7 G 0 0 0 0 0 0 0 0 0 0	5 5 7 8 4 1 1 8 8 8 0 0 0 8 4 1 0 0 0	<pre>11     P     3     3     P     10     5     13     4     32     P     0     0     0     0     0 </pre>	0 GW 0 0 0 1 1 GW 0 0 0 0 0 0 0 0 0 0 0 0 0	2000 2001 2002 Total Sanna T Year 2007 2008 Total Amber ' Year 2000 2001 2002 2003 Total Justina' Year 1996 1997 Total India Ti Year	8-0 24-0 23-1 73-5 Falonen GP-GS 25-25 21-18 46-43 Tollefson GP-GS 22-19 24-24 23-21 26-26 95-90 Torres GP-GS 20-10 40-36 Fotter GP-GS	
Total           Ceci Sł           Year           2005           Total           Casey S           Year           2008           2010           2012           Total           Jordan           Year           1998           Total           Sage Si           Year           2005           2006           Total	23-18 mell GP-GS 8-0 8-0 Short GP-GS 23-18 13-7 22-22 23-23 81-70 Sims GP-GS 8-0 8-0 2-0 2-0 2-0 14-0 on Smith	15 25 Sh 7 7 7 Sh 39 14 38 16 107 07 Sh 3 3 Sh 0 0 0 0 0	3 3 G 1 1 1 C 2 0 5 0 7 7 G 0 0 0 0 0 0 0 0 0 0 0	5 5 A 1 1 A 6 5 3 4 4 1 8 A 0 0 0 0 A 1 0 0 1	11 P 3 3 P 10 5 13 4 32 P 0 0 0 0 0 0 0	0 GW 0 0 0 1 1 GW 0 0 0 0 0 0 0 0 0 0 0 0 0	2000 2001 2002 Total Sanna T Year 2007 2008 Total Amber ' Year 2000 2001 2002 2003 Total Justina' Year 1996 1997 Total India Ti Year 2003	8-0 24-0 23-1 73-5 <b>Falonen</b> <b>GP-GS</b> 25-25 21-18 <b>46-43</b> <b>Tollefson</b> <b>GP-GS</b> 20-20 20-12 20-16 20-16 <b>GP-GS</b> 20-25	
Total           Ceci SI           Year           2005           Total           Casey S           Year           2008           2009           2010           2012           Total           Jordan           Year           1998           Total           Sage Si           Year           2005           2006           Total	23-18 mell GP-GS 8-0 8-0 8-0 8-0 23-18 13-7 22-22 23-23 81-70 Sims GP-GS 8-0 8-0 2-0 14-0 on Smith GP-GS	15 25 Sh 7 7 7 Sh 39 14 38 16 107 107 Sh 3 3 Sh 0 0 0 0 0 0	3 3 G 1 1 1 G 2 0 5 0 7 7 G 0 0 0 0 0 0 0 0 0 0 0 0 0 0 0 0 0 0 0	5 5 A 1 1 1 A 6 5 3 3 4 1 8 A 0 0 0 0 A 1 0 0 0 1 1 A	11 P 3 3 P 10 5 13 4 32 P 0 0 0 0 0 P P P P	0 GW 0 0 0 1 1 GW 0 0 0 0 0 0 0 0 0 0 0 0 0	2000 2001 2002 Total Sanna T Year 2007 2008 Total Amber ' Year 2000 2001 2002 2003 Total Justina' Year 1996 1997 Total India Ti Year 2003 2004	8-0 24-0 23-1 73-5 <b>Calonen</b> <b>GP-GS</b> 25-25 21-18 <b>46-43</b> <b>Follefson</b> <b>GP-GS</b> 23-21 26-26 <b>95-90</b> <b>Torres</b> <b>GP-GS</b> 20-20 20-16 <b>40-36</b> <b>corres</b> <b>GP-GS</b> 26-25 20-29	
Total           Ceci SI           Year           2005           Total           Casey S           Year           2008           2009           2010           Total           Jordan           Year           1998           Total           Sage Si           Year           2004           2006           Total           Shannot           Year           1995	23-18 GP-GS 8-0 Short GP-GS 23-18 13-7 22-22 23-23 81-70 Sims GP-GS 8-0 8-0 8-0 2-0 14-0 on Smith GP-GS 19-18	15 25 Sh 7 7 7 Sh 39 14 38 16 107 0 8 Sh 0 0 0 0 0 0 0 0 0 0 0 0	3 3 G 1 1 1 C 2 0 5 0 7 7 G 0 0 0 0 0 0 0 0 0 0 0 0 0	5 5 A 1 1 1 A 6 5 3 4 4 18 A 0 0 0 0 A 1 0 0 0 A A 0 0 0 1 1 0 0 0 0	11 P 3 3 P 10 5 13 4 32 P 0 0 0 0 0 0 0 0 0 0 0 0 0	0 GW 0 0 0 0 1 1 GW 0 0 0 0 0 0 0 0 0 0 0 0 0	2000 2001 2002 Total Sanna T Year 2008 Total Amber ' Year 2000 2001 2002 2003 Total Justina' Year 1996 1997 Total India Ti Year 2000 2001 2002 2003 Total	8-0 24-0 23-1 <b>73-5</b> <b>alonen</b> <b>GP-GS</b> 25-25 21-18 <b>46-43</b> <b>Follefson</b> <b>GP-GS</b> 22-19 24-24 23-21 26-26 <b>95-90</b> <b>Torres</b> <b>GP-GS</b> 20-20 20.16 <b>40-36</b> <b>rotter</b> <b>GP-GS</b> 26-25 20.19 25-25	
Total           Ceci SI           Year           2005           Total           Casey S           Year           2008           2009           2010           2012           Total           Jordan           Year           1998           Total           Sage Si           Year           2005           2006           Total	23-18 mell GP-GS 8-0 8-0 8-0 8-0 23-18 13-7 22-22 23-23 81-70 Sims GP-GS 8-0 8-0 2-0 14-0 on Smith GP-GS	15 25 Sh 7 7 7 Sh 39 14 38 16 107 107 Sh 3 3 Sh 0 0 0 0 0 0	3 3 G 1 1 1 G 2 0 5 0 7 7 G 0 0 0 0 0 0 0 0 0 0 0 0 0 0 0 0 0 0 0	5 5 A 1 1 1 A 6 5 3 3 4 1 8 A 0 0 0 0 A 1 0 0 0 1 1 A	11 P 3 3 P 10 5 13 4 32 P 0 0 0 0 0 P P P P	0 GW 0 0 0 1 1 GW 0 0 0 0 0 0 0 0 0 0 0 0 0	2000 2001 2002 <b>Total</b> Sanna T Year 2007 2008 <b>Total</b> Amber' Year 2000 2001 2002 2003 <b>Total</b> Justina' Year 1996 1997 <b>Total</b> India Ti Year 2003 2003 2003	8-0 24-0 23-1 73-5 Falonen GP-GS 25-25 21-18 46-43 Follefson GP-GS 22-19 24-24 23-21 26-26 95-90 Torres GP-GS 20-10 40-36 Fotter GP-GS 20-20 20-10 40-36	1
Total           Ceci Sł           Year           2005           Total           Casey S           Year           2008           2010           2012           Total           Jordan           Year           1998           Total           Sage Si           Year           2005           2006           Total           Shanno           Year           1995           Total	23-18 GP-GS 8-0 8-0 Short GP-GS 23-18 13-7 22-22 23-23 81-70 Sims GP-GS 8-0 2-0 2-0 2-0 14-0 on Smith GP-GS 19-18 19-18	15 25 Sh 7 7 7 Sh 39 14 38 16 107 0 8 Sh 0 0 0 0 0 0 0 0 0 0 0 0	3 3 G 1 1 1 C 2 0 5 0 7 7 G 0 0 0 0 0 0 0 0 0 0 0 0 0	5 5 A 1 1 1 A 6 5 3 4 4 18 A 0 0 0 0 A 1 0 0 0 A A 0 0 0 1 1 0 0 0 0	11 P 3 3 P 10 5 13 4 32 P 0 0 0 0 0 0 0 0 0 0 0 0 0	0 GW 0 0 0 0 1 1 GW 0 0 0 0 0 0 0 0 0 0 0 0 0	2000 2001 2002 Total Sanna T Year 2008 Total Amber ' Year 2000 2001 2002 2003 Total Justina' Year 1996 1997 Total India Ti Year 2000 2001 2002 2003 Total	8-0 24-0 23-1 <b>73-5</b> <b>alonen</b> <b>GP-GS</b> 25-25 21-18 <b>46-43</b> <b>Follefson</b> <b>GP-GS</b> 22-19 24-24 23-21 26-26 <b>95-90</b> <b>Torres</b> <b>GP-GS</b> 20-20 20.16 <b>40-36</b> <b>rotter</b> <b>GP-GS</b> 26-25 20.19 25-25	
Total           Ceci Sl           Year           2005           Total           Casey S           Year           2008           2009           2010           2012           Total           Jordan           Year           1998           Total           Sage Si           Year           2006           Total           Shannot           Year           1995           Total	23-18 mell GP-GS 8-0 8-0 Short GP-GS 23-28 22-22 23-23 81-70 Sims GP-GS 8-0 8-0 2-0 14-0 on Smith GP-GS 19-18 19-18 Stalzer	15 25 Sh 7 7 7 8 h 39 14 38 16 107 8 h 3 3 3 8 h 0 0 0 0 0 0 0 0	3 3 G 1 1 1 G 2 0 5 0 7 7 G 0 0 0 0 0 0 0 0 0 0 0 0 0	5 5 A 1 1 1 A 6 5 3 4 18 A 0 0 0 A 1 0 0 0 1 1 A 0 0 0 0	11 P 3 3 P 10 5 13 4 4 32 P 0 0 0 0 0 0 0 0 0 0 0 0 0	0 GW 0 0 0 1 1 GW 0 0 0 0 0 0 0 0 0 0 0 0 0	2000 2001 2002 Total Sanna T Year 2007 2008 Total Amber ' Year 2000 2001 2002 2003 Total Justina' Year 1996 1997 Total India Ti Year 2003 2004 2003 2004 2005 2006 Total	8-0 24-0 23-1 73-5 alonem GP-GS 25-25 21-18 46-43 Follefson GP-GS 22-19 24-24 23-21 26-26 95-90 Torres GP-GS 20-20 20-16 40-36 voter GP-GS 20-20 20-16 40-36 voter GP-GS 20-20 20-16 40-36 voter GP-GS 20-20 20-16 40-36 voter GP-GS 20-20 20-16 40-36 voter GP-GS 20-20 20-16 40-36 voter GP-GS 20-20 20-20 20-21 97-95 voter SC 20-20 20	1
Total Ceci Sł Year 2005 Total Casey S Year 2008 2010 2012 Total Jordan Year 1998 Total Sage Si Year 2004 2005 2004 2005 2006 Total Staan Staan Staan Total	23-18 mell GP-GS 8-0 8-0 8-0 Short GP-GS 23-28 81-70 Sims GP-GS 8-0 2-0 2-0 14-0 on Smith GP-GS 19-18 19-18 Stalzer GP-GS	15 25 Sh 7 7 7 Sh 39 14 38 16 107 8 h 3 3 Sh 0 0 0 0 0 0 0 0 0 0 0 0 0 0 0	3 3 6 1 1 1 2 0 5 5 0 7 7 6 0 0 0 0 0 0 0 0 0 0 0 0 0 0 0 0	5 5 4 1 1 1 8 4 6 5 3 3 4 1 8 0 0 0 0 1 1 1 0 0 0 1 1 1 0 0 0 0 0	11 P 3 3 P 10 5 13 4 32 P 0 0 0 0 0 0 0 0 P 0 0 0 0 P P 0 0 0 0 0 0 0 0 0 0 0 0 0	0 GW 0 0 1 1 0 1 0 0 0 0 0 0 0 0 0 0 0 0 0	2000 2001 2002 Total Sanna T Year 2007 2008 Total Amber ' Year 2000 2001 2002 2003 Total Justina' Year 1996 1997 Total India Ti Year 2003 2004 2005 2006 Total	8-0 24-0 23-1 73-5 Falonen GP-GS 25-25 21-18 46-43 Tollefson GP-GS 22-19 24-24 23-21 26-26 95-90 Torres GP-GS 20-20 20-16 40-36 rotter GP-GS 20-20 20-16 40-36 rotter GP-GS 26-25 20-19 40-36 rotter GP-GS 26-25 20-19 40-36	1
Total           Ceci Sł           Year           2005           Total           Casey S           Year           2008           2009           2010           2012           Total           Jordan           Year           1998           Total           Sage Si           Year           2004           2005           2006           Total           Shanne           Year           1995           Total	23-18 mell GP-GS 8-0 8-0 Short GP-GS 23-18 13-7 22-22 23-23 81-70 Sims GP-GS 8-0 8-0 2-0 2-0 2-0 14-0 Don Smith GP-GS 10-18 10-18 10-18 Stalzer GP-GS 11-0	15 25 Sh 7 7 7 8 h 39 14 38 16 107 107 Sh 0 0 0 0 0 0 0 0 0 0 0 0 0 0 0 0 0 5 5 5	3 3 G 1 1 1 C 2 0 5 0 0 5 0 0 7 7 7 G 0 0 0 0 0 0 0 0 0 0 0 0 0	5 5 4 1 1 1 8 4 6 5 3 4 4 1 8 8 0 0 0 0 1 1 0 0 0 1 1 8 0 0 0 0 0	11 P 3 3 P 10 5 13 4 32 32 P 0 0 0 0 0 0 0 0 0 0 0 0 0	0 GW 0 0 0 1 1 GW 0 0 0 0 0 0 0 0 0 0 0 0 0	2000 2001 2002 Total Sanna T Year 2007 2008 Total Amber ' Year 2000 2001 2002 2003 Total Justina' Year 2000 2001 2002 2003 Total Justina' Year 2000 2001 2002 2003 Total Justina' Year 2000 2001 2002 2003 Total Justina' Year 2000 2001 2002 2003 Total Justina' Year 2000 2001 2002 2003 Total 3002 2004 2002 2006 Total 3002 7002 2007 2008 7007 2008 7007 2008 7007 2008 7007 2008 7007 2008 7007 2008 7007 2008 7007 2008 7007 2009 2007 2000 2001 2007 2000 2001 2002 7007 2008 7007 2008 7007 2000 2001 2000 2001 2002 2003 7004 2004 2004 2004 2004 2004 2004 2004	8-0 24-0 23-1 73-5 Falonen GP-GS 25-25 21-18 46-43 Follefson GP-GS 22-19 24-24 23-21 26-26 95-90 Torres GP-GS 20-20 20-10 40-36 Fotter GP-GS 26-25 20-19 25-25 20-20 20-19 25-25 20-20 97-95 Frusty GP-GS	1
Total           Ceci Sł           Year           2005           Total           Casey S           Year           2008           2010           2012           Total           Jordan           Year           1998           Total           Sage Si           Year           2005           2006           Total           Shanne           Year           1995           Total	23-18 GP-GS 8-0 8-0 Short GP-GS 23-18 13-7 22-22 23-23 81-70 Sims GP-GS 8-0 2-0 2-0 2-0 14-0 19-18 19-18 Stalzers GP-GS 10-0 2-0 2-1 14-0 18-10 18-0	15 25 Sh 7 7 7 Sh 39 14 38 16 107 07 Sh 0 0 0 0 0 0 0 0 0 0 0 0 0 0 0 0 0 0	3 3 G 1 1 1 G 2 0 5 0 7 7 G 0 0 0 0 0 0 0 0 0 0 0 0 0	5 5 A 1 1 1 A 6 5 3 4 4 5 3 4 1 8 B A 0 0 0 0 A 1 0 0 0 0 A 0 0 0 A 0 0 0 0	11 P 3 3 P 10 5 13 4 32 P 0 0 0 0 0 0 P 0 0 0 0 P 2 8	0 GW 0 0 1 1 GW 0 0 0 0 0 0 0 0 0 0 0 0 0	2000 2001 2002 Total Sanna T Year 2007 2008 Total Amber ' Year 2000 2001 2002 2003 Total Justina' Year 1996 1997 Total India Ti Year 2003 2004 2005 2006 Total	8-0 24-0 23-1 73-5 Kalonen GP-GS 25-25 21-18 46-43 Follefson GP-GS 22-19 24-24 23-21 26-26 95-90 Torres GP-GS 20-10 20-16 COP-GS 26-25 20.19 25-25 20.19 25-25 20.19 25-25 20.19 25-25 20.19 25-25 20.19 25-25 20.19 25-25 20.19 25-25 20.19 25-25 20.19 25-25 20.10 20.16 5 5 5 5 5 5 5 5 5 5 5 5 5 5 5 5 5 5 5	1
Total           Ceci SI Year           2005           Total           Casey S           Year           2008           2009           2010           2012           Total           Jordan           Year           1998           Total           Sage Si           Year           2006           Total           Sage Si           Year           2006           Total           Shanno           Year           2005           2006           Total	23-18 mell GP-GS 8-0 8-0 Short GP-GS 23-18 13-7 22-22 23-23 81-70 Sims GP-GS 8-0 8-0 2-0 14-0 n Smith GP-GS 19-18 19-18 Stalzer GP-GS 11-0 18-0 6-0 0 0	15 25 Sh 7 7 7 Sh 39 14 38 16 107 Sh 0 0 0 0 0 0 0 0 0 0 0 0 0 0 0 0 0 0	3 3 G 1 1 1 G 2 0 5 0 7 7 G 0 0 0 0 0 0 0 0 0 0 0 0 0	5 5 4 1 1 1 8 4 6 5 3 3 4 1 8 0 0 0 1 1 1 0 0 0 1 1 1 0 0 0 0 1 1 1 0 0 0 0 1 1 1 1 0 0 0 0 0 0 0 0 1 1 1 0	11 P 3 3 P 10 5 13 4 32 P 0 0 0 0 0 0 P 2 8 1	0 GW 0 0 0 1 1 GW 0 0 0 0 0 0 0 0 0 0 0 0 0	2000 2001 2002 Total Sanna T Year 2007 2008 Total Amber ' Year 2000 2001 2002 2003 Total Justina' Year 2000 2001 2002 2003 Total Justina' Year 2000 2001 2002 2003 Total Justina' Year 2000 2001 2002 2003 Total Justina' Year 2000 2001 2002 2003 Total Justina' Year 2000 2001 2002 2003 Total 3002 2004 2002 2006 Total 3002 7002 2007 2008 7007 2008 7007 2008 7007 2008 7007 2008 7007 2008 7007 2008 7007 2008 7007 2008 7007 2009 2007 2000 2001 2007 2000 2001 2002 7007 2008 7007 2008 7007 2000 2001 2000 2001 2002 2003 7004 2004 2004 2004 2004 2004 2004 2004	8-0 24-0 23-1 73-5 Falonen GP-GS 25-25 21-18 46-43 Follefson GP-GS 22-19 24-24 23-21 26-26 95-90 Torres GP-GS 20-20 20-10 40-36 Fotter GP-GS 26-25 20-19 25-25 20-20 20-19 25-25 20-20 97-95 Frusty GP-GS	1
Total           Ceci Sł           Year           2005           Total           Casey S           Year           2008           2010           2012           Total           Jordan           Year           1998           Total           Sage Si           Year           2005           2006           Total           Shanne           Year           1995           Total	23-18 GP-GS 8-0 8-0 Short GP-GS 23-18 13-7 22-22 23-23 81-70 Sims GP-GS 8-0 2-0 2-0 2-0 14-0 19-18 19-18 Stalzers GP-GS 10-0 2-0 2-1 14-0 18-10 18-0	15 25 Sh 7 7 7 Sh 39 14 38 16 107 07 Sh 0 0 0 0 0 0 0 0 0 0 0 0 0 0 0 0 0 0	3 3 G 1 1 1 G 2 0 5 0 7 7 G 0 0 0 0 0 0 0 0 0 0 0 0 0	5 5 A 1 1 1 A 6 5 3 4 4 5 3 4 1 8 B A 0 0 0 0 A 1 0 0 0 0 A 0 0 0 0 A 0 0 0 0	11 P 3 3 P 10 5 13 4 32 P 0 0 0 0 0 0 P 0 0 0 0 P 2 8	0 GW 0 0 1 1 GW 0 0 0 0 0 0 0 0 0 0 0 0 0	2000 2001 2002 Total Sanna T Year 2007 2008 Total Amber ' Year 2000 2001 2002 2003 Total Justina' Year 1996 1997 Total India Ti Year 2003 2004 2005 2006 Total	8-0 24-0 23-1 73-5 Kalonen GP-GS 25-25 21-18 46-43 Follefson GP-GS 22-19 24-24 23-21 26-26 95-90 Torres GP-GS 20-10 20-16 COP-GS 26-25 20.19 25-25 20.19 25-25 20.19 25-25 20.19 25-25 20.19 25-25 20.19 25-25 20.19 25-25 20.19 25-25 20.19 25-25 20.19 25-25 20.10 20.16 5 5 5 5 5 5 5 5 5 5 5 5 5 5 5 5 5 5 5	1

Ella Ste			~			~~~~
Year	GP-GS	Sh	G	Α	Р	GW
2008	21-21	3	0	0	0	0
2009	16-14	9	3	1	7	1
2010	20-18	6	1	1	3	0
2011	20-15	13	0	1	1	0
Total	77-68	31	4	3	11	1
10141	//-00	51	т	5	11	1
Shanno	on Stoutam	ire				
Year	GP-GS	Sh	G	Α	Р	GW
1995	5-0	0	0	0	0	0
Total	5-0	0	0	0	0	0
Jacki St	tradtman					
Year	GP-GS	Sh	G	Α	Р	GW
1995	16-5	11	1	2	4	0
Total	16-5	11	1	2	4	0
Erika S	utton					
Year	GP-GS	Sh	G	Α	Р	GW
2007	27-23	32	5	3	13	0
2008	19-19	17	0	1	1	0
Total	46-42	49	5	4	14	0
	Swensen	C1	C		D	CW
Year	GP-GS	Sh	G	A	Р	GW
2003	6-0	2	0	1	1	0
2004	3-1	0	0	0	0	0
2005	17-0	7	1	1	3	0
2006	10-2	8	0	1	1	0
Total	36-3	17	1	3	5	0
Lauren	Switzer					
Year	GP-GS	Sh	G	Α	Р	GW
2007	24-4	11	2	1	5	0
2008	23-4	25	5	9	19	1
2009	25-6	26	2	9	13	0
Total	72-14	62	9	19	37	1
	n Swofford					
Year	GP-GS	Sh	G	Α	Р	GW
1996	10-1	0	0	0	0	0
Total	10-1	0	0	0	0	0
Katie T			~			<b>C</b> 111
Year	GP-GS	Sh	G	Α	Р	GW
1999	18-4	3	1	2	4	0
2000	8-0	1	0	0	- 0	0
2001	24-0	2	0	0	0	0
2002	23-1	6	1	0	2	0
Total	73-5	12	2	2	6	0
Sanna 🛛	Falonen					
Year	GP-GS	Sh	G	Α	Р	GW
2007	25-25	68	18	6	42	6
2007	21-18	50	16	4	36	6
Total	46-43	118	34	10	78	12
Ioral	10-13	110	J*1	10	/0	14
Amber	Tollefson					
Year	GP-GS	Sh	G	Α	Р	GW
2000	22-19	20	3	2	8	<b>Gw</b>
						3
2001	24-24	24	6	6	18	
2002	23-21	28	0	6	6	0
2003	26-26	29	4	11	19	2
Total	95-90	101	13	25	51	6
Justina	Torres					
<i>.</i>		C1	C		р	CW/
Year	GP-GS	Sh	G	A	P	GW
1996	20-20	2	0	0	0	0
1997	20-16	1	0	1	1	0
	40-36	3	0	1	1	0
Total			C		P	CW
Total India T		C1	G	Α	P	GW
Total India T Year	GP-GS	Sh				0
Total India T Year 2003	<b>GP-GS</b> 26-25	40	2	6	10	
Total India T Year 2003 2004	<b>GP-GS</b> 26-25 20-19	40 29	2 1	0	2	1
<b>Total</b> <b>India T</b> <b>Year</b> 2003 2004 2005	<b>GP-GS</b> 26-25 20-19 25-25	40 29 59	2 1 13	0 9	2 35	1 4
<b>Total</b> <b>India T</b> <b>Year</b> 2003 2004 2005 2006	<b>GP-GS</b> 26-25 20-19 25-25 26-26	40 29 59 66	2 1 13 8	0 9 3	2 35 19	1 4 3
Total India T Year 2003 2004	<b>GP-GS</b> 26-25 20-19 25-25	40 29 59	2 1 13	0 9	2 35	1 4
Total India T Year 2003 2004 2005 2006 Total	GP-GS 26-25 20-19 25-25 26-26 97-95	40 29 59 66	2 1 13 8	0 9 3	2 35 19	1 4 3
Total India T Year 2003 2004 2005 2006 Total Onnie '	GP-GS 26-25 20-19 25-25 26-26 97-95 Trusty	40 29 59 66 <b>194</b>	2 1 13 8 <b>24</b>	0 9 3	2 35 19 <b>66</b>	1 4 <u>3</u> 8
Total India T Year 2003 2004 2005 2006 Total	GP-GS 26-25 20-19 25-25 26-26 97-95 Trusty GP-GS	40 29 59 66	2 1 13 8	0 9 3	2 35 19 66 P	1 4 3
Total India T Year 2003 2004 2005 2006 Total Onnie ' Year 2006	GP-GS 26-25 20-19 25-25 26-26 97-95 Trusty	40 29 59 66 <b>194</b>	2 1 13 8 <b>24</b>	0 9 3 18	2 35 19 <b>66</b>	1 4 <u>3</u> 8
Total India T Year 2003 2004 2005 2006 Total Onnie ' Year	GP-GS 26-25 20-19 25-25 26-26 97-95 Trusty GP-GS	40 29 59 66 <b>194</b> Sh	2 1 13 8 24 G	0 9 3 18 A	2 35 19 66 P	1 4 3 8 GW

-	-	_		-		
	1.37					
Kirsten Year	van de V GP-GS	en Sh	G	Α	Р	GW
2005	18-17	29	5	3	13	<b>Gw</b>
2005	24-19	32	1	3	5	0
2000	26-26	49	7	4	18	0
Total	68-62	120	13	10	36	1
Erin Ve	ster					
Year	GP-GS	Sh	G	Α	Р	GW
1995	19-5	0	0	0	0	0
Total	19-5	0	0	0	0	0
Sarah V	Wagenfuh					
Year	GP-GS	Sh	G	Α	Р	GW
2005	25-25	12	1	0	2	1
2006	23-23	8	0	1	1	0
2007	10-10	3	1	3	5	Ő
2008	23-23	19	4	8	16	1
Total	81-81	42	6	12	24	2
	Walkup					
Year	GP-GS	Sh	G	Α	Р	GW
1995	17-15	10	3	0	6	0
1996	17-17	7	2	0	4	0
1997	17-12	23	3	6	11	1
1998 Tatal	21-15	5	0	0	0	0
Total	72-58	23	2	4	8	1
Mel:	wheeler					
Vielissa Year	GP-GS	Sh	G	A	Р	GW
1ear 2006	GP-GS 3-1	<b>3n</b> 1	0	A 0	<b>P</b> 0	<b>GW</b>
Total	3-1 3-1	1	0	0	0	0
		1	v	v	v	5
Rachae	l Watkin					
Year	GP-GS	Sh	G	Α	Р	GW
1997	19-19	6	1	1	3	0
1998	21-21	7	1	2	4	1
1999	20-20	7	0	0	0	0
2000	23-23	32	5	4	14	1
Total	83-83	52	7	7	21	2
	Yamaguch		6			0
Year	GP-GS	Sh	G	A	P	GW
2005	24-24	46	2	8	12	1
2006 2007	26-25 27-27	64 108	6 24	4 18	16 66	2
Total	79-78	218	32	<b>30</b>	<u>94</u>	8
10141	/ )-/0	210	52	50	74	0
lennife	r Yocca					
Year	GP-GS	Sh	G	Α	Р	GW
1995	16-11	3	0	0	0	0
1996	16-7	7	1	2	4	0
Total	32-18	10	1	2	4	0
	a Zorn					
Year	GP-GS	Sh	G	Α	Р	GW
2008	5-0	0	0	0	0	0
	15-0				1	0
Iotal	20-0	0	0	1	1	0
601	LKEEI	DING	стлт	<b>'</b> S		
	ILNEEI rae Carter		<b>71</b> /1			
Year	GP-GS	W-L-T	GAA	Sv	GA	Sho
2011	<b>GP-GS</b> 2-0	0-0-0	0.00	1	0	0.0
Total	2-0	0-0-0	0.00	1	0	0.0
Sarah (	Crawford					
Year	GP-GS	W-L-T	GAA	Sv	GA	Sho
	11-10	4-5-1	1.90	65	19	1.0
1999	24-24	14-8-2	1.23	139	31	6.0
1999 2000			1.40	204	50	7.0
1999 2000	35-34	18-13-3				
1999 2000 <b>Total</b>	35-34	18-13-3				
1999 <u>2000</u> Total Kimmy	35-34 7 Diaz			-	<i></i>	
1999 <u>2000</u> Total Kimmy Year	35-34 7 Diaz GP-GS	W-L-T	GAA	Sv	GA	
1999 <u>2000</u> Total Kimmy Year 2006	<b>35-34</b> <b>Diaz</b> <b>GP-GS</b> 2-0	<b>W-L-T</b> 0-0-0	0.00	1	- 0	0.0
1999 2000 <b>Total</b> Kimmy Year 2006 2008	<b>35-34</b> <b>Diaz</b> <b>GP-GS</b> 2-0 5-0	<b>W-L-T</b> 0-0-0 0-0-0	0.00	1 2	0	0.0 0.0
1999 2000 <b>Total</b> Kimmy Year 2006 2008 2009	<b>35-34</b> <b>Diaz</b> <b>GP-GS</b> 2-0 5-0 6-0	W-L-T 0-0-0 0-0-0 1-0-0	0.00 0.00 0.48	1 2 4	0 0 1	0.0 0.0 0.0
1999 2000 <b>Total</b> Kimmy Year 2006 2008 2009	<b>35-34</b> <b>Diaz</b> <b>GP-GS</b> 2-0 5-0	W-L-T 0-0-0 0-0-0 1-0-0	0.00 0.00 0.48	1 2 4	0 0 1	0.0 0.0
1999 2000 Total Kimmy Year 2006 2008 2009 Total	<b>35-34</b> <b>Diaz</b> <b>GP-GS</b> 2-0 5-0 6-0 <b>13-0</b>	W-L-T 0-0-0 0-0-0 1-0-0 1-0-0	0.00 0.00 0.48	1 2 4	0 0 1	0.0 0.0 0.0
1999 2000 Total Kimmy Year 2006 2008 2009 Total Libby (	<b>35-34</b> <b>Diaz</b> <b>GP-GS</b> 2-0 5-0 6-0 <b>13-0</b> <b>Gianeskis</b>	W-L-T 0-0-0 0-0-0 1-0-0 1-0-0	0.00 0.00 0.48 <b>0.25</b>	1 2 4 7	0 0 1 1	0.0 0.0 <u>0.0</u> <b>0.0</b>
1999 2000 Total Kimmy Year 2006 2008 2009 Total Libby (	<b>35-34</b> <b>Diaz</b> <b>GP-GS</b> 2-0 5-0 6-0 <b>13-0</b> <b>Gianeskis</b>	W-L-T 0-0-0 0-0-0 1-0-0 1-0-0	0.00 0.00 0.48 <b>0.25</b>	1 2 4 7	0 0 1 1	0.0 0.0 <u>0.0</u> <b>0.0</b>
1999 2000 Total Kimmy Year 2006 2008 2009 Total Libby ( Year 2006	<b>35-34</b> <b>Diaz</b> <b>GP-GS</b> 2-0 5-0 6-0 <b>13-0</b>	W-L-T 0-0-0 1-0-0 1-0-0 <b>1-0-0</b> W-L-T 0-0-0	0.00 0.00 0.48 0.25 GAA 0.00	1 2 4 7 <b>Sv</b> 1	0 0 1 1 GA 0	0.0 0.0 0.0 0.0 Sho 0.0

#### Jamie Gurtov Year GP-GS W-L-T GAA Sv GA Sho 1996 4-0 0-0-0 1.83 3 3 0.5 1997 7-0 0-0-0 1.30 14 4 2.0 1998 20-20 6-11-3 2.01 108 42 1.5 1999 13-10 5-5-0 1.94 51 20 5.0 Total 44-30 11-16-3 2.20 176 69 9.0 Melissa Juhl Year GP-GS W-L-T GAA Sv GA Sho 1995 15-15 4-11-1 3.06 155 43 1.0 1996 20-20 12-7-1 1.68 76 32 7.5 1997 20-20 8-12-0 2.58 62 44 4.0 1998 2-1 1-0-0 0.67 4 1 0 5 Total 57-56 25-30-2 2.10 297 120 13.0 Joy McKenzie Year GP-GS W-L-T GAA Sv GA Sho 2001 2-0 0-0-0 0.00 2 0 0.0 4-0 0-1-0 2.94 4 4 0.0 2002 4-0 2003 23-22 15-6-1 0.92 78 21 7.0 2004 20-19 11-5-3 1.09 68 21 6.0 Total 49-41 26-12-4 1.10 152 46 13.0 Erin McNulty Year GP-GS W-L-T GAA Sv GA Sho 27-27 18-6-3 0.94 84 24 8 2007 2009 25-25 18-5-1 0.88 58 21 5 Total 52-52 36-11-4 0.91 142 45 13 Kate Milstead Year GP-GS W-L-T GAA Sv GA Sho 7-0 0-0-0 0.87 4 2 0.0 23-23 17-3-3 0.68 74 15 10.0 2007 7-0 2008 Total 30-23 17-3-3 0.70 78 17 10.0 Ali Mims Year GP-GS W-L-T GAA Sv GA Sho 18-10 8-5-1 1.59 62 22 1.0 2001 2004 3-1 1-0-0 0.00 5 0 0.0 2005 24-24 19-4-1 0.90 79 22 8.0 2006 26-26 18-4-4 0.65 89 17 11.0 Total 71-61 46-13-6 0.92 235 61 20.0 Minna Pvvkko Year GP-GS W-L-T GAA Sv GA Sho 2005 3-1 1-0-0 0.00 1 0 1.0 Total 3-1 1-0-0 0.00 1 0 1.0 Jenni Roberts Year GP-GS W-L-T GAA Sv GA Sho 1995 9-3 0-3-0 3.42 42 18 0.0 Total 9-3 0-3-0 3.42 42 18 0.0 Becky Thompson Year GP-GS W-L-T GAA Sv GA Sho 2-0 0-0-0 0.00 0 0 0.0 2006 Total 2-0 0-0-0 0.00 0 0 0.0 Jessica Vaccaro Year GP-GS W-L-T GAA Sv GA Sho 2005 1-0 0-0-0 0.00 0 0.00 Total 1-0 0-0-0 0.00 0 0 0.0 Tavlor Vancil GP-GS W-L-T GAA Sv GA Sho Year 2011 7-3 2-1-0 1.33 15 6 2.0 2012 7-1 1-0-0 0.00 4 0 1.6 Total 14-4 3-1-0 0.83 19 6 3.6 Madison Winter Year GP-GS W-L-T GAA Sv GA Sho 0-1-0 2.48 1 3 0.0 0-1-0 2.48 1 3 0.0 2010 3-1 Total 3-1 Kerry York

Year	GP-GS	W-L-T	GAA	Sv	GA	Sho
2001	14-14	7-3-0	1.67	54	18	4.0
2002	23-23	13-6-3	1.46	98	33	4.0
2003	6-4	2-2-0	1.79	12	7	0.0
Total	43-41	22-11-3	1.50	164	58	8.0

#### PAGE 76

1

SEASON RECAPS

1995 ...... (4-14-1, 0-7) H 2-3 , A 0-8-1 , N 2-3 HEAD COACH HEATHER KERBY-NELSON





DATE	W/L/T	FSU	OPP	SITE
09/02	FloridaL	0	4	А
09/07	West FloridaW	5	1	Н
09/10	MarylandL	1	5	н
09/13	JacksonvilleW	11	0	Н
09/16	MemphisW	3	1	N
09/17	LSU T (2ot)	1	1	А
09/24	DukeĹ	0	2	н
09/25	Georgia Southern L	1	2	Н
09/29	Clemson L	0	6	Α
09/30	Marquette L	0	1	Ν
10/07	Iowa StateW	4	1	N
10/08	Nebraska L	0	6	А
10/13	VirginiaL	0	6	Α
10/20	North Carolina L (2ot)	1	3	Α
10/23	NC StateĹ	0	3	Α
10/27	Georgia L	4	5	А
10/29	Auburn L	0	1	Ν
10/30	Wake Forest L	1	4	Α
11/02	North Carolina* I	0	0	N

11/02 North Carolina\* ..... L 0 BOLD = ACC Regular Season Opponent; \*ACC Tournament, College Park, MD

## TEAM STATISTICS

SHOT STATISTICS		
Goals-Shot attempts Shot pct		61-451
Shot pct.		
Goals/Game	1.7	
Shots/Game		
Assists		
GOAL BREAKDOWN		
Total Goals		
Penalty		
Unassisted		
Overtime		
CORNER KICKS		
PENALTIES		
Fouls		
Yellow Cards		
Red Cards		

## 1996 ...... (12-7-1, 2-5) H 6-4 · A 6-2 · N 0-1-1 HEAD COACH HEATHER KERBY-NELSON

# Fear the spear the spear



DATE	W/L/T	FSU	OPP	SITE
08/31	West FloridaW	4	1	А
09/06	Appalachian StateW	4	0	Н
09/08	VirginiaL	1	3	н
09/13	South AlabamaW	3	0	А
09/15	JacksonvilleW	11	0	А
09/17	North FloridaW	4	1	А

09/20	East CarolinaW	1	0	А
09/22	Duke L	0	3	Α
09/26	North Carolina L	0	9	н
09/29	FurmanW	4	0	Н
10/01	TennesseeW	5	0	Н
10/04	Mississippi T (2ot)	2	2	Ν
10/05	Georgia StateŴ	2	1	А
10/13	Maryland L (20t)	0	2	Α
10/18	Jacksonville StateW	4	0	Н
10/20	ClemsonW	1	0	н
10/23	Florida L	0	3	Н
10/27	NC StateW	4	2	н
11/03	Wake Forest L	0	1	н
11/07	North Carolina* L	1	7	Ν

11/0/ North Carolina\* ...... L 1 BOLD = ACC Regular Season Opponent; \*ACC Tournament, Clemson, SC

#### TEAM STATISTICS

I EAWI SIAIISIICS		
SHOT STATISTICS	FSU	OPP
Goals-Shot attempts		
Shot pct.		
Goals/Game	2.6	1.8
Shots/Game		
Assists		
GOAL BREAKDOWN		
Total Goals	51	
Penalty		
Unassisted		
Overtime	0	2
CORNER KICKS	69	
PENALTIES		
Fouls		
Yellow Cards	10	
Red Cards		

#### 1997.....(8-12-0, 0-7) H 4-2 , A 4-9 , N 0-1

## HEAD COACH HEATHER KERBY-NELSON





DATE	W/L/T	FSU	OPP	SITE
08/29	Wake ForestL	1	2	Α
08/31	Appalachian StateW	2	0	А
09/05	WoffordW	5	1	Н
09/07	North Carolina L	0	9	Α
09/11	South AlabamaW	2	1	Н
09/14	NC State L	1	4	Α
09/21	MarylandL	0	4	н
09/26	Clemson L	1	2	Α
09/28	Furman L	1	2	А
10/03	UNC Greensboro L	2	3	А
10/05	Elon CollegeW	3	0	А
10/10	StetsonW	3	0	Н
10/12	LSUW	3	0	Н
10/15	FloridaL	0	6	А
10/18	VirginiaL	1	2	Α
10/22	South FloridaW	1	0	А
10/26	DukeL (ot)	2	3	н
10/31	Alabama-BirminghamW	1	0	А
11/02	Tennessee L	1	4	А
11/06	North Carolina* L	0	5	Ν
OID = 4C	C Regular Season Opponent: * ACC Tournament W	inston Salem N	IC	

BOLD = ACC Regular Season Opponent; \*ACC Tournament, Winston-Salem, NC

SEMINOLES.COM

## 2011 ACC CHAMPIONS ~ 2009 & 2012 ACC REGULAR SEASON CHAMPIONS



#### TEAM STATISTICS

SHOT STATISTICS	FSU	OPP
Goals-Shot attempts Shot pct		
Shot pct.		
Goals/Game	1.5	
Shots/Game	11.0	
Assists		
GOAL BREAKDOWN		
Total Goals		
Penalty		
Unassisted		11
Overtime		
CORNER KICKS		
PENALTIES		
Fouls		
Yellow Cards		
Red Cards	0	

## 1998 ...... (7-11-3, 1-5-1) H 3-6-2 · A 3-4-1 · N 1-1 HEAD COACH HEATHER KERBY-NELSON





DATE	W/L/T	FSU	OPP	SITE
09/01	FurmanW	4	2	Н
09/05	SyracuseW	3	2	Ν
09/07	GeorgiaL	0	2	А
09/11	Virginia L (ot)	3	4	н
09/14	MercerW	4	3	А
09/18	Wake ForestL	1	3	н
09/20	North Carolina L	0	7	н
09/23	Central Florida L	0	1	А
09/27	ClemsonL	0	2	н
09/28	Georgia State T (2ot)	1	1	Н
10/02	Miami Ĺ	2	4	А
10/06	Florida International W (2ot)	1	0	Н
10/09	South Florida T (20t)	1	1	Н
10/10	JacksonvilleĹ	1	2	Н
10/13	Florida L	0	2	Н
10/15	StetsonW	4	0	А
10/18	MarylandW (ot)	3	2	Α
10/23	Duke T (20t)	0	0	Α
10/25	NC StateĹ	1	2	Α
11/01	AuburnW	6	1	Н
11/05	Virginia* L	0	2	N


11/05 Virginia\* ..... L 0 BOLD = ACC Regular Season Opponent; \*ACC Tournament, Orlando, FL

#### TEAM STATISTICS

SHOT STATISTICS		
Goals-Shot attempts Shot pct Goals/Game		
Shot pct.		
Goals/Game	1.7	
Shots/Game		10.8
Assists		
GOAL BREAKDOWN		
Total Goals		
Penalty		
Unassisted		
Overtime		
CORNER KICKS		
PENALTIES		
Fouls		232
Yellow Cards		6
Red Cards	0	

## 1999 ...... (9-10-1, 0-6-1) H 4-3-1 , A 5-6 , N 0-1

## HEAD COACH PATRICK BAKER





DATE	W/	L/T	FSU	OPP	SITE
08/27	Florida	L	1	5	А
08/29	Miami	L	0	3	Н
09/03	Mercer	W	4	1	Н
09/07	South Florida	W	1	0	А
09/09	Stetson	W	4	0	А
09/11	Florida International	W	3	0	А
09/17	North Carolina	L	0	9	Α
09/19	Wake Forest	L	1	2	Α
09/24	Clemson	L	0	4	Α
10/01	Georgia	W	2	0	Н
10/03	South Alabama		5	1	Н
10/06	Jacksonville	W	4	1	А
10/10	Wright State		3	0	Н
10/15	Virginia	L	0	1	Α
10/17	Texas A&M		1	2	А
10/22	NC State T (2	2ot)	2	2	Н
10/24	Duke		1	3	Н
10/28	Auburn	W	4	0	А
10/31	Maryland	L	0	1	Н
11/04	North Carolina*		0	4	Ν
BOLD = AC	C Regular Season Opponent; *ACC Tourna	ment, Ch	apel Hill, NC		

#### TEAM STATISTICS

I LAWI SIAIISIICS		
SHOT STATISTICS	FSU	OPP
Goals-Shot attempts		
Shot pct		1.48
Goals/Game	1.8	1.9
Shots/Game	12.7	13.2
Assists		
GOAL BREAKDOWN		
Total Goals		
Penalty	1	
Unassisted		
Overtime	0	
CORNER KICKS		
PENALTIES		
Fouls		
Yellow Cards		
Red Cards		



FLORIDA STATE IN SAN DIEGO, CALIF., AT 2012 COLLEGE CUP



2000 ...... (14-8-2, 2-4-1) H 9-2 , A 5-4-1 , N 0-2-1 HEAD COACH PATRICK BAKER FINAL RANKING: NSCAA-20; SB-12





DATE	W/L/T	FSU	OPP	SITE
08/25	FloridaW	3	2	Н
08/27	South Florida W (20t)	2	1	Н
08/30	JacksonvilleW	3	0	Н
09/01	Missouri L	1	2	А
09/03	Ohio State L	1	2	Ν
09/08	Texas A&MW	4	1	Н
09/10	Clemson L	2	3	н
09/13	South AlabamaW	2	0	А
09/17	Duke L	2	3	Α
09/22	UCFW	3	1	Н
09/24	Florida InternationalW	4	1	Н
09/29	Oregon StateW	2	1	Ν
10/01	OregonW	1	0	А
10/05	Wake ForestW	2	0	н
10/14	NC State T (2ot)	0	0	Α
10/17	North CarolinaW (2ot)	3	2	н
10/20	MarylandL	0	2	Α
10/25	MiamiW	3	1	А
10/28	VirginiaL	0	1	н
11/02	Wake Forest* T (2ot)	1	1	Ν
	(advanced on pks, 5-4)			
11/03	North Carolina* L	0	3	Ν
11/08	Jacksonville#W	4	1	Н
11/12	Florida@W	2	1	А
11/17	Clemson^ L	0	2	А
POID =	ACC P I C OUL INACC T	D / N/	2 HNC 4 4 5	r ,

BOLD = ACC Regular Season Opponent; \*ACC Tournament, Durham, NC; #NCAA Tournament, Tallahassee, FL; @NCAA Tournament, Gainesville, FL; ^NCAA Tournament, Clemson, SC

## TEAM STATISTICS

SHOT STATISTICS	FSU	OPP
Goals-Shot attempts	45-336	
Goals scored average	1.78	
Shot pct.		
Shots on goal-attempts	176-336	151-345
SOG pct.		
Goals/Game	1.9	1.3
Shots/Game	14.0	
Assists	49	
GOAL BREAKDOWN		
Total Goals	45	
Penalty		
Unassisted	10	
Overtime		
CORNER KICKS	123	
PENALTY KICKS	2-5	
OFFSIDES	57	
PENALTIES		
Fouls	254	
Yellow Cards		
Red Cards	0	

2001 ......(15-8-1, 4-3) H 8-0 · A 5-5-0 · N 2-3-1

## HEAD COACH PATRICK BAKER FINAL RANKING: NSCAA-20; SB-17; ST-18; SA-18





DATE	W/L/T	FSU	OPP	SITE
08/31	George MasonW	3	2	Н
09/02	Loyola CollegeW	2	0	Н
09/07	Portland L	1	3	Ν
09/09	Santa Clara L	1	4	Ν
09/17	ClemsonW	3	2	Α
09/21	KansasW	4	1	Н
09/23	NC StateW (ot)	2	1	н
09/26	Florida Ĺ	0	2	А
09/30	LouisvilleW	3	2	Н
10/02	South FloridaW	1	0	А
10/05	UCFW	5	0	А
10/07	DukeW (ot)	3	2	н
10/12	North CarolinaĹ	1	4	Α
10/16	Florida InternationalW	4	1	А
10/20	Wake ForestL	2	4	Α
10/25	MiamiW	3	1	Н
10/28	VirginiaL	2	3	Α
11/02	MarylandW	2	0	н
11/04	JacksonvilleW	5	1	А
11/08	Maryland*W	7	2	Ν
11/09	Virginia* T (4ot) (advanced on pks, 3-2)	0	0	Ν
11/12	North Carolina* L	0	4	Ν
11/16	Auburn^W	1	0	Ν
11/18	Clemson^ L	0	1	А
BOLD = ACC	Regular Season Opponent; *ACC Tournament,	Winston-Salem	NC; ^NCA	A Tournament,
Clemson, SC				

#### TEAM STATISTICS

SHOT STATISTICS		Орр
Goals-Shot attempts		
Goals scored average	2.20	1.60
Shot pct.		
Shots on goal-attempts	178-329	
SOG pct.		
Shots/Game		
Assists	58	
GOAL BREAKDOWN		
Total Goals	55	
Penalty		
Unassisted		
Overtime		
CORNER KICKS		
PENALTY KICKS	2-3	
OFFSIDES		11
PENALTIES		
Fouls		
Yellow Cards	6	
Red Cards		

### 2011 ACC CHAMPIONS ~ 2009 & 2012 ACC REGULAR SEASON CHAMPIONS



2002 ...... (13-7-3, 3-3-1) H 8-5-2 , A 4-1-1 , N 1-1-0 HEAD COACH PATRICK BAKER FINAL RANKING: NSCAA-19; SB-14





DATE	W/L/T	FSU	OPP	SITE
08/30	Oregon State T (2ot)	0	0	Н
09/01	OregonW	2	1	Н
09/06	Missouri T (20t)	2	2	Н
09/08	LSU L	1	2	Н
09/11	MiamiW	2	1	А
09/13	Virginia TechW	1	0	Ν
09/15	Charlotte L	3	4	Ν
09/20	ClemsonW (ot)	4	3	н
09/22	South FloridaW	3	2	Н
09/27	FloridaW	2	1	Н
10/04	UCFW	3	1	Н
10/08	Duke T (20t)	1	1	Α
10/12	Wake Forest L (2ot)	2	3	н
10/15	North Carolina L	1	5	н
10/18	NC StateW	5	1	Α
10/22	JacksonvilleW	3	1	Н
10/25	MarylandW	1	0	Α
10/27	George MasonW	3	1	А
11/02	VirginiaL	1	2	н
11/07	Maryland* L	2	4	Н
11/15	Ole Miss#W	2	0	Н
11/17	Auburn#W	2	1	Н
11/24	Connecticut@ L	0	1	А

BOLD = ACC Regular Season Opponent; \*ACC Tournament, Tallabassee, FL; #NCAA Tournament, Tallabassee, FL; @NCAA Tournament, Storrs, CT

#### TEAM STATISTICS

SHOT STATISTICS	FSU	OPP
Goals-Shot attempts		
Goals scored average	1.92	1.55
Shot pct.		
Shots on goal-attempts	178-352	143-277
SOG pct.		
Shots/Game		
Assists		
GOAL BREAKDOWN		
Total Goals		
Penalty		
Unassisted		
Overtime		
CORNER KICKS		
PENALTY KICKS		1-1
OFFSIDES		
PENALTIES		
Fouls		
Yellow Cards		
Red Cards		0

## 2003 ...... (17-8-1, 4-2-1)

## H 8-2 · A 6-4-1 · N 3-2 Head Coach Patrick Baker Final Ranking: NSCAA-4; SB-5; ST-5; SA-6





DATE	W/L/T	FSU	OPP	SITE
08/29	Southern Cal L	1	2	Н
08/31	Penn State L	1	2	Н
09/05	FloridaL	0	2	А
09/07	JacksonvilleW	3	1	А
09/12	Kansas L	1	3	А
09/14	San Diego StateW	6	1	Ν
09/19	MiamiW	7	1	Н
09/21	Ole Miss W (ot)	2	1	Н
09/26	MarylandW	2	1	н
10/01	USFW	3	0	А
10/04	VirginiaL	2	3	Α
10/07	UCFW	3	0	А
10/10	DukeW	3	0	н
10/14	ClemsonW	1	0	Α
10/18	Wake Forest T (2ot)	0	0	Α
10/24	NC StateW	1	0	н
10/27	Florida AtlanticW	7	0	Н
10/31	North Carolina L	0	1	Α
11/05	Wake Forest*W	2	1	N
11/07	Maryland*W	1	0	Ν
11/09	North Carolina* L	2	3	N
11/14	Dartmouth#W	5	0	Н
11/16	Auburn# W (20t)	2	1	Н
11/23	West Virginia <sup>^</sup> W (2ot)	3	2	А
11/28	Florida@Ŵ	2	1	А
12/05	Connecticut% L	0	2	Ν
D = ACC	Regular Season Opponent * ACC Tournament Cary	NC·#NCA	A Tournament	Tallahassee

BOLD = ACC Regular Season Opponent; \*ACC Tournament, Cary, NC; #NCAA Tournament, Tallabassee, FL; ^NCAA Tournament, Morgantown, WV; @NCAA Tournament, Gainesville, FL; %College Cup, Cary, NC

#### TEAM STATISTICS

SHOT STATISTICS	FSU	OPP
Goals-Shot attempts		
Goals scored average		
Shot pct.		
Shots on goal-Atts		121-294
SOG pct		
Shots/Game		
Assists		
GOAL BREAKDOWN		
Total Goals		
Penalty		
Unassisted		
Overtime		
CORNER KICKS		
PENALTY KICKS	1-1	1-1
OFFSIDES		
PENALTIES		
Fouls		
Yellow cards		
Red cards	0	



2004 ...... (12-5-3, 5-3-1) H 10-4 , A 2-1-1 , N 0-0-2 HEAD COACH PATRICK BAKER FINAL RANKING: NSCAA-24; SB-18; SA-24





DATE	W/L/T	FSU	OPP	SITE
08/27	Arizona StateW	3	2	Н
08/29	Southern CalW	2	1	Н
09/03	GeorgiaW	1	0	Н
09/10	Florida L	1	2	Н
09/12	Stetson W (ot)	1	0	Н
09/14	JacksonvilleW	5	0	Н
09/17	ClemsonW	2	1	н
09/19	Florida InternationalW	1	0	Н
09/24	VirginiaL	0	1	н
10/01	Duke L	0	2	Α
10/05	USFW	2	0	Н
10/08	Wake ForestW	1	0	н
10/10	Virginia TechW	1	0	н
10/13	Maryland T (2ot)	1	1	Α
10/17	NC StateW	3	2	Α
10/19	MiamiW	1	0	Α
10/22	North Carolina L	0	4	н
10/28	UCF L	2	3	Н
11/03	Clemson* T (20t) (lost on pks, 4-3)	2	2	Ν
11/12	Boston College@ T (20t) (lost on pks, 3-1)	0	0	Ν

BOLD = ACC Regular Season Opponent; \*ACC Tournament, Cary, NC; @NCAA Tournament, Gainesville, FL

#### TEAM STATISTICS

SHOT STATISTICS	FSU	OPP
Goals-Shot attempts		
Goals scored average		
Shot pct.		
Shots on goal-Attempts	122-274	
SOG pct.		
Shots/Game		
Assists		
GOAL BREAKDOWN		
Total Goals		
Penalty		
Unassisted		
Overtime	1	
CORNER KICKS		
Goals off corners		
PENALTY KICKS	1-1	
OFFSIDES	61	
PENALTIES		
Fouls		
Yellow cards		
Red cards		

2005 ...... (20-4-1, 8-2-0) H 9-1-0 · A 8-1-1 · N 3-2-0

## HEAD COACH MARK KRIKORIAN FINAL RANKING: NSCAA-4; ST-4; SB-5; SA-7





DATE	W/L/T	FSU	OPP	SITE
08/26	Southern CalW	4	0	А
08/28	Loyola Marymount W (20t)	2	1	А
09/01	JacksonvilleW	7	0	Н
09/03	MercerW	2	0	Н
09/07	UCFW	3	0	А
09/11	Ole MissW	1	0	А
09/16	FloridaW	4	2	А
09/22	North Carolina L	1	4	н
09/25	NC StateW	3	1	н
09/29	VirginiaL	0	1	Α
10/02	Virginia TechW	3	0	Α
10/06	MarylandW	3	1	н
10/09	Boston CollegeW	3	0	н
10/16	MiamiW	3	1	Α
10/21	Wake ForestW	4	1	н
10/23	Duke W (2ot)	2	1	н
10/25	The CitadelŴ	5	0	Н
10/29	ClemsonW	3	0	Α
11/02	Clemson*W	4	0	Ν
11/04	Virginia* L	0	2	Ν
11/11	Florida Atlantic~W	3	0	Ν
11/13	Illinois~W	2	1	Ν
11/20	California#W	2	1	Н
11/25	North Carolina <sup>^</sup> T (20t) (advanced on pks, 5-4)	1	1	А
12/02	UCLA%L	0	4	Ν

BOLD = ACC Regular Season Opponent; \*ACC Tournament, Cary, NC; ~NCAA Tournament, Gainesville, FL; #NCAA Tournament, Tallabassee, FL; ^NCAA Tournament, Chapel Hill, NC; %College Cup, College Station, TX

#### TEAM STATISTICS

SHOT STATISTICS	FSU	OPP
Goals-Shot attempts	65-407	
Goals scored average		
Shot pct		
Shots on goal-Attempts	179-407	
SOG pct.		
Shots/Game		
Assists		
GOAL BREAKDOWN		
Total Goals		
Penalty		
Unassisted	15	
Overtime		
CORNER KICKS		
Goals off corners		
PENALTY KICKS	1-1	
OFFSIDES		
PENALTIES		
Yellow cards		11
Red cards		

### 2011 ACC CHAMPIONS ~ 2009 & 2012 ACC REGULAR SEASON CHAMPIONS



2006 ...... (18-4-4, 5-2-3) H 11-0-2 , A 5-2-1 , N 2-2-1 HEAD COACH MARK KRIKORIAN FINAL RANKING: NSCAA-4; ST-5; SB-4; SA-7





DATE	W/L/T	FSU	OPP	SITE	DATI
08/27	PortlandW	2	1	Н	09/01
09/01	Arizona State W (ot)	1	0	А	09/03
09/03	Loyola (MD)W	3	1	Ν	09/07
09/08	FloridaW	1	0	Н	09/09
09/13	UCFW	2	0	Н	09/12
09/17	Florida AtlanticW	2	1	А	09/15
09/21	North CarolinaL	1	2	Α	09/18
09/24	NC StateW	2	0	Α	09/22
09/28	VirginiaT (2ot)	0	0	н	09/27
10/01	Virginia TechŴ	2	1	н	09/30
10/05	MarylandW	1	0	Α	10/04
10/08	Boston CollegeT (2ot)	0	0	Α	10/07
10/11	StetsonW	2	1	Н	10/11
10/15	MiamiW	2	0	н	10/14
10/19	Wake ForestW	3	2	Α	10/21
10/22	DukeL	1	3	Α	10/25
10/24	JacksonvilleW	3	0	Н	10/27
10/27	ClemsonT (2ot)	0	0	н	11/01
11/01	Duke^W	2	0	Ν	11/07
11/03	Wake Forest <sup>^</sup> T (20t) (advanced on pks, 4-2)	0	0	Ν	11/09 11/11
11/05	North Carolina <sup>^</sup> L (ot)	1	2	Ν	11/16
11/10	Jacksonville*W	6	0	Н	11/18
11/12	California*W	3	1	Н	11/23
11/19	Illinois*W	1	0	Н	11/30
11/24	Clemson*W	2	1	Н	12/07
12/01	Notre Dame%L	1	2	N	12/09

BOLD = ACC Regular Season; ^ACC Tournament, Cary, NC; \*NCAA Tournament, Tallabassee, FL; % College Cup, Cary, NC

#### TEAM STATISTICS

SHOT STATISTICS	FSU	OPP
Goals-Shot attempts		
Goals scored average		0.67
Shot pct.		
Shots on goal-Attempts		113-274
SOG pct		
Shots/Game		
Assists		
GOAL BREAKDOWN		
Total Goals		
Penalty		0
Unassisted		8
Overtime		1
CORNER KICKS	115	
Goals off corners	0	
PENALTY KICKS	1-1	
OFFSIDES		
PENALTIES		
Yellow cards		
Red cards	0	1

2007 ...... (18-6-3, 6-2-2) H 12-1-0 , A 2-3-3 , N 4-2-0 HFAD COACH MARK KRIKORIANI

## HEAD COACH MARK KRIKORIAN FINAL RANKING: NSCAA – 2; ST – 2; SB – 3; SA – 14





DATE	W/L/T	FSU	OPP	SITE
09/01	PortlandL (ot)	1	2	А
09/03	Cal State Northridge#W	6	1	N
09/07	Francis MarionW	10	0	Н
09/09	FloridaL	1	2	А
09/12	TroyW	8	0	Н
09/15	AuburnW	3	0	Н
09/18	North FloridaW	7	0	Н
09/22	UCF T (2ot)	3	3	А
09/27	North Carolina L (ot)	1	2	н
09/30	NC State W	4	1	н
10/04	VirginiaT (2ot)	1	1	Α
10/07	Virginia TechW	1	0	Α
10/11	Maryland W	2	0	н
10/14	Boston College W	1	0	н
10/21	MiamiW	4	1	н
10/25	Wake ForestL	2	3	Α
10/27	DukeT (2ot)	1	1	Α
11/01	ClemsonW	2	0	Α
11/07	Boston College^W	1	0	N
11/09	Wake Forest^W	5	2	Ν
11/11	North Carolina^L	0	1	Ν
11/16	Kennesaw State*W	3	0	Н
11/18	LSU*W	4	0	Н
11/23	Texas*W	4	0	Н
11/30	Connecticut* W (2ot)	3	2	Н
12/07	Notre Dame%Ŵ	3	2	Ν
12/09	Southern Cal%L	0	2	Ν
# at Portland	$OR \cdot BOID = ACC Regular Season: ^ACC Tours$	nament I ake F	uena Vista F	I · *NCAA

# at Portland, OR; BOLD = ACC Regular Season; ^ACC Tournament, Lake Buena Vista, FL; \*NCAA Tournament, Tallabassee, FL; % College Cup, College Station, TX

#### TEAM STATISTICS

SHOT STATISTICS	FSU	OPP
Goals-Shot attempts		
Goals scored average		
Shot pct		
Shots on goal-Attempts		
SOG pct		
Shots/Game		
Assists		
GOAL BREAKDOWN		
Total Goals		
Penalty		
Unassisted		
Overtime		
CORNER KICKS		
Goals off corners		1
PENALTY KICKS		
OFFSIDES		
PENALTIES		
Yellow cards		
Red cards		0

**SEASON RECAPS** 

2008 ...... (17-3-3, 8-1-1) H 8-2-0 , A 7-1-1 , N 2-0-2 HEAD COACH MARK KRIKORIAN FINAL RANKING: NSCAA-6; ST-6; SB-6; SA-6





DATE	W/L/T	FSU	OPP	SITE	DA
08/25	UCFW	5	0	Н	08/2
08/29	Penn StateW	4	1	А	08/2
08/31	Connecticut#W	3	0	Ν	08/3
09/05	Florida InternationalW	5	0	Н	09/0
09/07	FloridaL	0	1	Н	-09/0
09/12	AuburnW	3	0	А	09/1
09/14	South Carolina~ T (2ot)	3	3	Ν	09/1
09/21	Florida Gulf CoastW	4	0	Н	09/1
09/25	VirginiaL	0	1	н	09/2
09/28	Virginia TechW	3	1	н	09/2
10/02	MarylandW (ot)	1	0	Α	10/0
10/05	Boston CollegeW	1	0	Α	10/0
10/12	MiamiW	2	0	Α	10/1
10/16	Wake ForestW	5	0	н	10/1
10/19	DukeW	5	2	н	10/2
10/23	ClemsonW	4	0	н	10/2
10/30	North CarolinaT (2ot)	2	2	Α	10/3
11/02	NC StateW	5	2	Α	11/0
11/05	Virginia Tech <sup>^</sup> T (20t) (lost on pks, 4-2)	0	0	Ν	11/0 11/0
11/14	Mississippi Valley State*W	7	0	Ν	11/0
11/16	Auburn*W	1	0	А	11/1
11/22	Boston College**W	1	0	Н	11/1
11/28	Notre Dame%L	0	2	А	11/2
					· · · ·

# at State College, PA; ~ at Auburn, AL; BOLD = ACC Regular Season; ^ACC Tournament, Cary, NC; \*NCAA Tournament, Auburn, SC; \*\*NCAA Tournament, Tallabassee, FL; %NCAA Tournament, South Bend, IN

#### TEAM STATISTICS

SHOT STATISTICS	FSU	OPP
Goals-Shot attempts		
Goals scored average		
Shot pct.		
Shots on goal-Attempts		
SOG pct		
Shots/Game		
Assists		
GOAL BREAKDOWN		
Total Goals		
Penalty		1
Unassisted		
Overtime		0
CORNER KICKS		
Goals off corners		
PENALTY KICKS		
OFFSIDES		
PENALTIES		
Yellow cards		
Red cards		0

2009 ..... (19-5-1, 7-2-1) H 13-1-0 · A 4-3-1 · N 2-1-0 HEAD COACH MARK KRIKORIAN FINAL RANKING: NSCAA-6; ST-6; SA-6



08/21 JacksonvilleW 7 0	H H A
08/28 South AlabamaW 8 0	Α
08/30 StetsonW 3 0	11
09/04 Penn StateW 2 1	Н
09/06 Washington StateW 4 1	Н
09/10 UCFL (20t) 0 1	А
09/13 UABW 8 0	Н
09/18 FloridaW (ot) 1 0	А
09/24 MarylandW 2 1	Н
09/27 Boston CollegeW 3 2	Н
10/04 MiamiW 4 1	Н
10/08 Wake ForestL 0 3	Α
10/11 DukeT (20t) 0 0	Α
10/15 Clemson	Α
10/22 North CarolinaW (20t) 3 2	Н
10/25 NC StateW 2 0	Н
10/30 VirginiaL 0 1	Α
11/01 Virginia TechW 2 1	Α
11/04 Duke^W 2 0	Ν
11/06 Virginia Tech^W 2 0	Ν
11/08 North Carolina <sup>^</sup> L 0 3	Ν
11/13 Southeastern Louisiana*W 4 1	Н
11/15 California*W 3 0	Н
11/20 Texas A&M* W (2ot) 2 1	Н
11/27 Notre Dame* L 0 2	Н

BOLD = ACC Regular Season; ^ACC Tournament, Cary, NC; \*NCAA Tournament, Tallahassee, FL

#### TEAM STATISTICS

SHOT STATISTICS	FSU	OPP
Goals-Shot attempts		
Goals scored average		
Shot pct.		
Shots on goal-Attempts		
SOG pct		
Shots/Game		
Assists		
GOAL BREAKDOWN		
Total Goals		
Penalty		1
Unassisted		
Overtime		
CORNER KICKS		
Goals off corners		1
PENALTY KICKS	1-1	1-1
OFFSIDES		
PENALTIES		
Yellow cards		
Red cards		0

### 2011 ACC CHAMPIONS ~ 2009 & 2012 ACC REGULAR SEASON CHAMPIONS

SEASON RECAPS

2010 ...... (16-6-1, 7-2-1) H 10-1-1 , A 5-4-0 , N 1-1-0 HEAD COACH MARK KRIKORIAN FINAL RANKING: NSCAA - 7; ST - 8; SA - 15 






DATE	W/L/T	FSU	OPP	SITE
08/20	Washington State#W	1	0	А
08/22	Gonzaga#W	2	0	Ν
08/29	StetsonW	6	0	Н
09/03	AuburnL (20t)	2	3	А
09/05	MercerW	3	0	А
09/10	FloridaL (ot)	1	2	Н
09/12	UCFW	3	1	Н
09/19	Arkansas W (ot)	1	0	Н
09/26	MiamiW	2	0	Α
09/30	Wake ForestW (ot)	1	0	н
10/03	DukeW	3	1	н
10/07	ClemsonW	3	0	н
10/14	North CarolinaL	0	1	Α
10/17	NC StateW	4	1	Α
10/21	VirginiaT (2ot)	0	0	н
10/24	Virginia TechW	2	0	н
10/28	MarylandL	1	2	Α
10/31	Boston CollegeW	1	0	Α
11/03	Wake Forest^L	1	3	Ν
11/12	Middle Tennessee State*W	3	0	Н
11/14	South Florida*W	2	1	Н
11/20	Marquette*W	3	0	Н
11/26	Stanford%L	0	5	А

# at Pullman, WA; BOLD = ACC Regular Season; ^ACC Tournament, Cary, NC; \*NCAA Tournament, Tallahassee, FL; %NCAA Tournament, Palo Alto, California

### TEAM STATISTICS

SHOT STATISTICS	FSU	OPP
Goals-Shot attempts		
Goals scored average		
Shot pct.		
Shots on goal-Attempts		
SOG pct.		
Shots/Game		
Assists		
GOAL BREAKDOWN		
Total Goals		
Penalty		0
Unassisted		
Overtime		2
CORNER KICKS		
Goals off corners		0
PENALTY KICKS		
OFFSIDES		
PENALTIES		
Yellow cards	6	
Red cards		0

## H 9-2-0 , A 6-4-0 , N 3-1-1 HEAD COACH MARK KRIKORIAN FINAL RANKING: NSCAA - 3; SA - 6; ST - 7



		3 48	1 <b>-</b>	- <b>6</b> 6	9
DATE		W/L/T	FSU	OPP	SITE
08/19	Oregon State	W	1	0	А
08/21	Portland	L	1	2	А
08/26	New Mexico	W	1	0	Н
08/28	North Florida	W	5	0	Н
09/02	Marquette	W	3	1	Н
09/04	UAB	W	4	0	А
09/09	Florida	W	3	2	А
09/11	Mercer	W	4	0	Н
09/15	Wake Forest	L	0	2	Α
09/18	Duke	L	1	2	Α
09/22	Clemson	W	6	2	Α
09/29	North Carolina	L	0	2	н
10/02	NC State	W	2	0	н
10/08	Virginia	L (ot)	3	4	Α
10/13	Maryland	L	0	3	н
10/16	Boston College	W	1	0	н
10/23	Miami	W	4	2	н
10/27	Virginia Tech	W	2	0	Α
10/30	North Carolina^	W (20t)	1	0	А
11/04	Virginia^^	W	2	1	N
11/06	Wake Forest^^	T (20t)	1	1	Ν
	(won ACC title on pks 3-1)				
11/11	Samford**	W	2	0	Н
11/18	Portland***	W	3	1	Ν
11/20	Louisville***	W	2	0	Ν
11/25	Virginia*	W	3	0	Н
12/02	Stanford%		0	3	Ν
BOLD = A	CC Regular Season; ^ACC Tournament	- First Round	l; ^^ACC Tour	nament, Cary,	NC;

BOLD 4CC Regular S - First Round eason; ^ACC Tourne ent, Cary, NC, \*\*NCAA Tournament, Tallahassee, FL; \*\*\*NCAA Tournament, Memphis, TN; %College Cup, Kennesaw, GA

#### TEAM STATISTICS

SHOT STATISTICS	FSU	OPP
Goals-Shot attempts		
Goals scored average		
Shot pct.		
Shots on goal-Attempts		
SOG pct		
Shots/Game		
Assists		
GOAL BREAKDOWN		
Total Goals		
Penalty		3
Unassisted		
Overtime		1
CORNER KICKS		
Goals off corners		2
PENALTY KICKS		
OFFSIDES		
PENALTIES		
Yellow cards		
Red cards		0

\* denotes ACC Champions







DATE	W/L/T	FSU	OPP	SITE
08/17	MinnesotaW	3	2	А
08/24	UCFW	1	0	А
08/31	FloridaW	1	0	Н
09/02	College of CharlestonW	4	0	Н
09/07	Cal State FullertonW	2	1	Н
09/09	ArkansasW	1	0	А
09/13	DukeW	1	0	н
09/16	Wake ForestW	1	0	н
09/21	Jackson StateW	5	0	Н
09/27	North CarolinaW	1	0	Α
09/30	NC StateW	2	0	Α
10/04	ClemsonW	7	0	н
10/11	Virginia TechW	1	0	н
10/14	VirginiaW (ot)	1	0	н
10/18	Boston CollegeL	2	3	Α
10/21	MarylandW	1	0	Α
10/25	MiamiL	0	1	Α
10/28	Boston College^W	4	0	Н
11/02	Virginia^^L	2	4	N
11/09	Miss. Valley State*W	6	0	Н
11/16	Texas Tech*W (2ot)	3	2	Н
11/18	Texas A&M*W	4	0	Н
11/23	Notre Dame*W	1	0	Н
11/30	Penn State%L (ot)	1	2	Ν

BOLD = ACC Regular Season; ^ACC Tournament - First Round; ^^ACC Tournament, Cary, NC;

\*NCAA Tournament, Tallahassee, FL; %College Cup, San Diego, CA

#### TEAM STATISTICS

SHOT STATISTICS	FSU	OPP
Goals-Shot attempts		
Goals scored average		
Shot pct		
Shots on goal-Attempts		
SOG pct		
Shots/Game		
Assists		
GOAL BREAKDOWN		
Total Goals		
Penalty		0
Unassisted		3
Overtime		1
CORNER KICKS		
Goals off corners		
PENALTY KICKS		
OFFSIDES		
PENALTIES		
Yellow cards		4
Red cards		0

KEY: NSCAA = National Soccer Coaches Association of America; ST = Soccer Times; SA = Soccer America

# NCAA TOURNAMENT HISTORY

2000 JACKSONVILI #14 FLORIDA Nov. 8, 2000, Tall ATTENDANCE:	STATEahassee, FL		
Goals by period	<b>1</b> 0	<b>2</b> 1	Tot 1
Jacksonville Florida State	0	4	4
	ADV		
SCORING SUMN 1 49:20 FSU			
1 49:20 FSU	Amber Tollefson (A	April Murphy	;
2 54:33 FSU	Emma Breland) Emma Breland (Ra	shool Watkin	<u>،</u>
3 71:20 FSU	Kristin Boyce (unas		9
4 71:42 JU	Erika Chapman (un		
5 82:29 FSU	Cindy Schofield (Er		4)
Shots: Jacksonville 7			/
Saves: Jacksonville (Sarah Crawford 5) NOTES: Florida St win. #14 FLORIDA #11 FLORIDA Nov. 12, 2000, Ga ATTENDANCE:	ate records first-ever STATE	NCAA Tou	rnament
Goals by period	1	2	Tot
<b>Goals by period</b> Florida State	1	<b>2</b> 1	2
<b>Goals by period</b> Florida State Florida	-	<b>2</b> 1 0	
Florida State	1 1 MARY Rachael Watkin (Cir	0	2 1
Florida State Florida SCORING SUMN 1 4:55 FSU	1 1 MARY Rachael Watkin (Cir Summer Corum)	0 ndy Schofield	2 1
Florida Stafe Florida SCORING SUMN 1 4:55 FSU 2 6:29 UF	1 1 MARY Rachael Watkin (Cir Summer Corum) Robin Fulton (unass	0 ndy Schofield sisted)	2 1
Florida State Florida SCORING SUMN 1 4:55 FSU 2 6:29 UF 3 47:55 FSU	1 1 MARY Rachael Watkin (Cir Summer Corum) Robin Fulton (unass Summer Corum (M	0 ndy Schofield sisted)	2 1
Florida Stafe Florida SCORING SUMN 1 4:55 FSU 2 6:29 UF	1 1 MARY Rachael Watkin (Cir Summer Corum) Robin Fulton (unass Summer Corum (M 8, Florida 16	0 ndy Schofield sisted) arte Vik Edv	2 1 l; vardsen)

Saves: Florida State 6 (Sarah Crawford 6), Florida 2 (Jordan Kellgren 2; TEAM 1)

**NOTES:** Florida State advance to first ever Sweet 16 with second win of the year against UF.



FSU DEFEATS JACKSONVILLE FOR THE SCHOOL'S FIRST VICTORY IN THE NCAA TOURNAMENT IN 2000.

#14 FLORIDA S #5 CLEMSON Nov. 17, 2000, Cler ATTENDANCE: 1,	mson, SC		
<b>Goals by period</b> Florida State Clemson	<b>1</b> 0 1	<b>2</b> 0 1	<b>Tot</b> 0 2 C
2 63:48 CU	Tatum Clowney (Ju Allison Mitchell (He Leigh Clark) , Clemson 21 9 (Sarah Crawford 9 nds in Sweet 16	eather Been 9), Clemson	n; S 2 (Katie M a State's
2001 #16 FLORIDA S AUBURN Nov. 16, 2001, Clea ATTENDANCE: 7	mson, SC		1
<b>Goals by period</b> Florida State Auburn	<b>1</b> 0 0	<b>2</b> 1 0	$ \begin{array}{c} \mathbf{Tot} \\ 1 \\ 0 \\ 1 \\ 1 \\ 1 \\ 1 \end{array} \right) \mathbf{S} $
SCORING SUMM 1 58:01 FSU Shots: Auburn 9, Flor	Camie Bybee (10) Maren Vik Edvard		2 S S Y Y

Saves: Auburn 5 (Megan Rivera 4; TEAM 1), Florida State 2 (Kerry York 2)

**NOTES:** Florida State wins opening round NCAA Tournament game for second straight year.



PAGE 86

## 6 COLLEGE CUPS (2003, 2005, 2006, 2007, 2011, 2012) ~ 2007 NATIONAL FINALISTS

## **NCAA TOURNAMENT HISTORY**

2003 DARTMOUTH #6 FLORIDA ST/ Nov. 14, 2003, Tallal ATTENDANCE: 1,0	ATE hassee, FL		•••••		0 5
<b>Goals by period</b> Dartmouth Florida State	<b>1</b> 0 1		<b>2</b> 0 4		<b>Tot</b> 0 5
2 63:19 FSU C 3 71:05 FSU I 4 74:32 FSU C 5 76:53 FSU F	ulia Schnugg (6 Leah Gallegos) Camie Bybee (7 India Trotter (2) Camie Bybee (8 Rachel McDow Amber Tollefso orida State 18	) (una ) (Lea ) (Jez ell (1) n)	h Gall Ratliff (Jez R	l) egos) ) atliff;	4 (Joy
NOTES: The five goal State in an NCAA Tourr #16 AUBURN	nament game.			·	
#6 FLORIDA STA Nov. 16, 2003, Tallal ATTENDANCE: 1,0	hassee, FL	•••••	•••••	•••••	2
<b>Goals by period</b> Auburn Florida State	<b>1</b> 1 0	<b>2</b> 0 1	<b>OT</b> 0 0	<b>O2</b> 0 1	<b>Tot</b> 1 2
Lin 2 45:34 FSU Am	ah Steinmann ( Idsay Giblin) hber Tollefson ( hh Gallegos (17 ida State 18 Rivera 5), Florida en goal is the fri ht and ties Galle	(4) (Ir ) (Arr a State rst ev	ndia T nber To e 3 (Joy er for I	rotter) ollefso: McKer Florida	nzie 3) State
#6 FLORIDA STA #9 WEST VIRGIN Nov. 23, 2003, Morg ATTENDANCE: 842	NIA gantown, WV	•••••	•••••		3 2
<b>Goals by period</b> Florida State West Virginia	<b>1</b> 2 0	<b>2</b> 0 2	<b>OT</b> 0 0	<b>O2</b> 1 0	<b>Tot</b> 3 2
Jez	<b>RY</b> lly Rowland (5) Ratliff) tie Beal Penalty		hel Mc	Dowe	11;
3 46:32 WVU Lis 4 87:21 WVU Les 5 109:39 FSU Lee <b>Shots:</b> Florida State 20, <b>Saves:</b> Florida State 4 (J Bannerman 8)	a Zanti (5) (Lis slie Barden (6) ( ah Gallegos (18 West Virginia 2 oy McKenzie 4	a Stoi (Ashle ) (Kat 20 4), We	eý Weii tie Bea est Virg	l; Jez R ginia 8	(Lana
<b>NOTES:</b> Gallegos' sec its first ever Elite Eight.	ond straight go	laen	goal se	enas F	SU to



2003 SEMINOLES AT THE COLLEGE CUP IN CARY, N.C.

<b>1</b> 0 0	<b>2</b> 2 1	<b>Tot</b> 2 1
iff (5) (Àm McMillan (4 ida 8 McKenzie	ber Tollefson) 4) (Melanie Bo e 2), Florida 5	5 (Brittni
E		
<b>1</b> 0 0	<b>2</b> 2 0	<b>Tot</b> 2 0
Graczyk (2 en Frank) ida State 20 Rice 4; TE Florida State	20) (Jessica Gjo ) 2AM 1), Florid e's season for th	ertsen; la State 2 ne second
		0
	Ile, FL I 0 0 0 owland (6) iff (5) (Am McMillan ( ida 8 McKenzia its fourth g I I 0 0 Graczyk ( Graczyk ( Graczyk ( Cen Frank) ida State 20 Rice 4; TE Florida Stata am other th	Ile, FL 1 2 0 2 0 1 owland (6) (Katie Beal) iff (5) (Amber Tollefson) McMillan (4) (Melanie Be ida 8 McKenzie 2), Florida 3 its fourth game against Ul T Sollege Cup) 1 2 0 2 0 0 1 Graczyk (19) (Jessica Gi Graczyk (20) (Jessica Gi

Florida State Boston College	$\begin{array}{c} 0 \\ 0 \end{array}$				
Shots: Boston College 12, Flor	rida Sta	ate 10			

Saves: Boston College 2 (Katie Taylor 2), Florida State 5 (Joy McKenzie 5)

NOTES: Boston College advances on pk's, 3-1

2005 #7 FLORIDA S FLORIDA ATI Nov. 11, 2005, GA ATTENDANCE:	ANTIC				
<b>Goals by period</b> Florida State Florida Atlantic	<b>1</b> 1 0	<b>2</b> 2 0	<b>Tot</b> 3 0		
SCORING SUMMARY         1       43:01       FSU       India Trotter (Katrin Schmidt; Colette Swensen)         2       85:51       FSU       Holly Peltzer (Melissa Samokishyn)         3       89:31       FSU       India Trotter (Viola Odebrecht)         Shots: Florida Atlantic 6, Florida State 10       Saves: Florida Atlantic 2 (Coyne, Megan 2), Florida State 0 (Ali Mims 0)         NOTES: NCAA Tournament Opening Round       1         #7 FLORIDA STATE       2         Nov. 13, 2005, Gainesville, FL       1         ATTENDANCE: 248       248					
<b>Goals by period</b> Illinois Florida State	<b>1</b> 0 1	<b>2</b> 1 1	<b>Tot</b> 1 2		
SCORING SUMMARY         1       29:21       FSU       Sel Kuralay (Kelly Rowland)         2       63:56       FSU       India Trotter (unassisted)         3       75:43       ILL       Ella Masar (Laura Redmond)         Shots: Illinois 8, Florida State 20       Saves: Illinois 4 (Rachel Frank 4), Florida State 5 (Ali Mims 5)         NOTES: NCAA Tournament Second Round       1         #10       FLORIDA STATE       2         Nov. 20, 2005, Tallahassee, FL       ATTENDANCE: 802					

Goals by period California	1	2	Tot
California	0	1	1
Florida State	0	2	2

#### SCORING SUMMARY

JU	UNIN	JUN				
1	49:48	FSU	Kelly Rowland (3) (unassisted)			
2	85:23	FSU	India Trotter (12) (Sel Kuralay)			
3	89:23	CAL	Katie Ratican (3) (Tracy Hamm; Nkechi Kanu)			
Shots: California 11, Florida State 8						
Saves: California 3 (Ashley Sulprizio 3), Florida State 6 (Ali						
Mie	00.6					

Notes: NCAA Tournament Round of 16. FSU advances to

**INOTES:** INCAA Tournament Round of 10, FSU advances to quarterfinals for second time in three years. India Trotter becomes all-time leading goal scorer in NCAA play for the Seminoles.



#### #7 FLORIDA STATE ..... 1 #2 NORTH CAROLINA..... 1 Nov. 25, 2005, Chapel Hill, NC ATTENDANCE: 2,518 Goals by period 2 OT O2 Tot Florida State 0 0 0 North Carolina 0 0 0 1 SCORING SUMMARY 8:25 FSU India Trotter (13) (unassisted) 56:26 Kendall Fletcher (5) (Lindsay Tarpley; Heather O'Reilly) 2 NC Shots: Florida State 7, North Carolina 31 Saves: Florida State 18 (Ali Mims 13; Team 5), North Carolina 2 (Anna Rodenbough 2) NOTES: NCAA Tournament Quarterfinals. FSU advances to College Cup on penalty kicks 5-4 # 7 FLORIDA STATE ...... 0 #4 UCLA ...... 4 Dec. 2. 2005, College Station, TX (College Cup) ATTENDANCE: 6,701 Tot Goals by period 2 $\overline{0}$ Florida State 0 0 UCLA 4 2 2 SCORING SUMMARY 38:08 UCLA Christina DiMartino (4) (unassisted) UCLA 42:49 Danesha Adams (21) (Iris Mora) 3 58:35 UCLA Christina DiMartino (5) (McCall Zerboni) 77:44 UCLA Kara Lang (17) (Stephanie Kron) Shots: Florida State 9, UCLA 20 Saves: Florida State 3 (Ali Mims 3), UCLA 2 (Valerie Henderson 2) **NOTES:** NCAA Division I Women's Soccer Championships Semifinal. FSU's second College Cup appearance in last three seasons. 2006 JACKSONVILLE .....0 #5 FLORIDA STATE ......6 Nov. 10, 2006, Tallahassee, FL **ATTENDANCE: 1,076** 1 Tot Goals by period 2 0 0 Jacksonvill 0 Florida State 6 SCORING SUMMARY Kelly Rowland (4)

1	5:09	FSU	Kelly Kowland (4)	
			(Selin Kuralay; Becky Edwards)	
2	22:40	FSU	Katrin Schmidt (3) (Kelly Rowland)	
3	36:38	FSU	Katrin Schmidt (4) (Iraia Iturregi)	
4	43:02	FSU	Katrin Schmidt (5) (Kirsten van de Ven)	
5	47:42	FSU	Brittney Marriott (1) (unassisted)	
6	66:28	FSU	Annie Stalzer (1) (Victoria Damren)	
Shots: Jacksonville 5, Florida State 36				

Saves: Jacksonville 9 (Michelle Kmiotek 9), Florida State (Ali

Mims 0; Kimmy Diaz 0; Becky Thompson 0) NOTES: FSU improves to 7-0 all-time at home in NCAA Tourney

#21 CALIFORNIA					
Cal	<b>als by p</b> ifornia rida State		<b>1</b> 0 3	<b>2</b> 1 0	<b>Tot</b> 1 3
SCORING SUMMARY       1     6.52     FSU     Selin Kuralay (12)(unassisted)       2     10:55     FSU     India Trotter (7) (Selin Kuralay)       3     26:27     FSU     Mami Yamaguchi (6) (Toby Ranck)       4     48:14     CAL     Katie Ratican (6)(unassisted)					
Sav	ves: Calif	fornia 2 (N	Florida State 16 icole Jarbo 2), Flori		

**NOTES:** FSU moves to round of 16 for third time in four years

## 

Goals by period	1	2	Tot
Illinois	0	0	0
Florida State	1	0	1

#### SCORING SUMMARY

1 19:08 FSU Kelly Rowland (5) (Katrin Schmidt) Shots: Illinois 6, Florida State 9

Saves: Illinois 4 (Lindsey Carstens 4), Florida State 1 (Ali Mims 0; Team 1)

**NOTES:** FSU moves to quarterfinals for 3rd time in four years; Seminoles improve to 9-0 all-time at home in NCAA's

#23 CLEMSON1
#5 FLORIDA STATE2
Nov. 19, 2006, Tallahassee, FL
ATTENDANCE: 1,754

Goals by period	1	2	Tot
Clemson	1	0	1
Florida State	0	2	2

#### SCORING SUMMARY

 1
 30:27
 CU
 Molly Franklin (6) (unassisted)

 2
 49:17
 FSU
 Selin Kuralay (13) (Sarah Wagenfuhr)

 3
 62:43
 FSU
 Becky Edwards (1) (unassisted)

Shots: Clemson 11, Florida State 25

Saves: Clemson 5 (Ashley Phillips 5), Florida State 3 (Ali Mims 3) NOTES: FSU goes to back-to-back College Cups; Seminoles have been to three of the last four College Cups



2005 SEMINOLES AT THE COLLEGE CUP IN COLLEGE STATION, TEXAS

#5 FLORIDA ST #1 NOTRE DAN Dec. 1, 2006, Cary, N ATTENDANCE: 8	AE C (College Cup)		
<b>Goals by period</b> Florida State Notre Dame	<b>1</b> 0 2	<b>2</b> 1 0	<b>Tot</b> 1 2
SCORING SUMM 1 35:32 ND 2 38:21 ND 3 51:22 FSU Shots: Florida State 19 Saves: Florida State 8 Dame 1 (Lauren Karas NOTES: NCAA Div Semifinal; FSU's third score first-ever College	Courtney Rosen Jill Krivacek (5) Kerri Hanks) India Trotter (8) 0, Notre Dame 15 (Ali Mims 7; Libb 1) ision I Women's S College Cup appe	(Brittany Bo (Kelly Rowl y Gianeskis occer Charr	ck; land) 1), Notre npionship
2007 KENNESAW ST #14 FLORIDA S Nov. 16, 2007, Tall ATTENDANCE: 9	TATEahassee, FL		
<b>Goals by period</b> Kennesaw State Florida State	<b>1</b> 0 3	<b>2</b> 0 0	<b>Tot</b> 0 3
SCORING SUMM 1 11:03 FSU 2 14:52 FSU 3 26:43 FSU Shots: Kennesaw Statt Saves: Kennesaw Statt State 3 (Erin McNulty	Sanna Talonen (1 Sanna Talonen (1 Sanna Talonen ( Yamaguchi; Mar e 6, Florida State 2 e 10 (Katie Piotrow	12) (Mami Ya 13) (Mami issa Kazbou: 6	maguchi) r)
LSU #14 FLORIDA S Nov. 18, 2007, Tall ATTENDANCE: 8	ahassee, FL		
<b>Goals by period</b> LSU Florida State	<b>1</b> 0 1	<b>2</b> 0 3	<b>Tot</b> 0 4
SCORING SUMM 1 20:24 FSU 2 66:43 FSU 3 73:27 FSU 4 74:36 FSU Shots: LSU 10, Florid Saves: LSU 6 (Valerie 1 (Erin McNulty 1) NOTES: Florida State Tournament and will fa	Holly Peltzer (3 Kirsten van de Kirsten van de Yamaguchi; Rac Mami Yamaguch a State 30 Vogler 6; Jackie Mc advances to the thir	Ven (6) (unas Ven (7) (Mar chel Lim) ni (22) (Katrin oseley 0), Flo	ssisted) ni Schmidt) rida State
#10 TEXAS #14 FLORIDA S Nov. 23, 2007, Tall ATTENDANCE: 1	TATEahassee, FL		
Goals by period	1	2	Tot

Goals by period	1	2	Tot
Texas	0	0	0
Florida State	1	3	4

#### SCORING SUMMARY

JU	UNING	1 301	
1	37:54	FSU	Sanna Talonen (14) (Katrin Schmidt)
2	46:47	FSU	Mami Yamaguchi (23) (Holly Peltzer)
3	67:35	FSU	Marissa Kazbour (3) (Mami Yamaguchi)
4	69:53	FSU	Rachel Lim (4) (Mami Yamaguchi;
			Lauren Switzer)

Shots: Texas 5, Florida State 29

Saves: Texas 7 (Dianna Pfenninger 4), Florida State 2 (Erin McNulty 2) NOTES: Florida State advances to NCAA Quarterfinals for third straight year

## **NCAA TOURNAMENT HISTORY**



2007 SEMINOLES AT THE COLLEGE CUP IN COLLEGE STATION, TEXAS

#24 CONNECTICUT       2         #14 FLORIDA STATE       3         Nov. 30, 2007, Tallahassee, FL       4         ATTENDANCE: 1,703       4				
<b>Goals by period</b> Connecticut Florida State	<b>1</b> 1 1	<b>2 C</b> 1 0 1 0	<b>DT O2</b> 0 1	$ \begin{array}{c c} \mathbf{Tot} & \mathbf{A} \\ & 2 \\ & 3 & \mathbf{C} \\ & \mathbf{A} \end{array} $
SCORING SUMMARY       N         1       3:51       UConn       Brittany Tegeler (3) (Meghan Schnur)         2       17:41       FSU       Sanna Talonen (15) (Mami Yamaguchi)         3       57:47       UConn       Annie Yi (7) (unassisted)         4       81:38       FSU       Sanna Talonen (16) (Katrin Schmidt)         5       103:56       FSU       Sanna Talonen (17) (Katrin Schmidt)         2       Shots: Connecticut 12, Florida State 23         Saves: Connecticut 10 (Stephanie Labbe 10), Florida State 4 (Erin McNulty 3; Team 1)       3         NOTES: Florida State advances to third straight College Cup and fourth in last five years.       6         #11 NOTRE DAME       2       5         #14 FLORIDA STATE       3       5				
Dec. 7, 2007, Colleg ATTENDANCE: 7,5 Goals by period Notre Dame Florida State			2	<b>Tot</b> 2 3 4
SCORING SUMMARY         1       0:15       FSU       Marri Yamaguchi (24) (Amanda DaCosta)         2       14:16       ND       Carrie Dew (2) (Kerri Hanks)         3       32:22       FSU       Sanna Talonen (18) (Marri Yamaguchi)         4       55:32       ND       Elise Weber (3) (unassisted)         5       71:30       FSU       Amanda DaCosta (6) (Sanna Talonen)         Shots: Notre Dame 16, Florida State 7       Saves: Notre Dame 2 (Lauren Karas 2), Florida State 5 (Erin McNulty 5)         NOTES: FSU wins first College Cup game in school history       14				
#14 FLORIDA STATE0#9 SOUTHERN CAL2Dec. 9, 2007, College Station, TX (College Cup)ATTENDANCE: 8,255				
<b>Goals by period</b> Florida State Southern Cal	<b>1</b> 0 1	(	<b>2</b> ) 1	<b>Tot</b> # <sup>0</sup> <sup>2</sup> <b>N</b> A
SCORING SUMMA 1 24:45 USC 2 75:02 USC Shots: Florida State 11, Saves: Florida State 4 (E NOTES: NCAA Divis Final; FSU plays in first-	Marihelen T Janessa Cur USC 8 rin McNulty 4 sion I Women	rier (5) (u ), USC 2 ( i's Soccer	nassisted) Kristin O Champic	rd) <b>C</b> E F Isen 2) <b>S</b> onship 1

		and a set			
CUP	IN CO	LLEGE STA	TION, TEXAS		
	008		I I EX OTATI	F	0
			LLEY STAT		
		008, Aubi		•••••	•••••• /
		ANCE: 39			
Go	als by p	oeriod	1	2	Tot
Mis Flo	sissippi rida State	<b>valley State</b>	0 3	0 4	0 7
50	ODING		DV		
1	6:55	<b>G SUMMA</b> FSU		y (11) (Aman	da
2	10:56	FSU	Tiffany McCart DaCosta; Sanna Sanna Talonen	(15) (Rachel I	.im;
3	25:51	FSU	Katrin Schmidt Sanna Talonen		ncos)
4	49:25	FSU	Julie Lancos (1)	(Lauren Swit	zer)
5 6	61:00	FSU	Lauren Switzer	(5) (Jessica Pi	rice)
7	62:12 64:01	FSU FSU	Toni Pressley (4 Marissa Kazbor Jessica Price)	ur (4) (Toni P	ressley;
Sh	ots: Miss	sissippi Valle	y State 0, Florida	1 State 28	
<b>Sav</b> Flo	<b>res:</b> Miss rida State	issippi Valle e 0 (Kate Mi	y State 12 (Kristin lstead 0; Kimmy	n Swanson 11; Diaz 0)	
NC reco	<b>DTES:</b> 1 ord for g	NCAA Tour oals in an N	nament Openin CAA Tournamer	g Round; FS 1t game	U school
AU	#6 FLORIDA STATE1 AUBURN0				
	Nov. 16, 2008, Auburn, AL ATTENDANCE: 345				
Go	als by p	period	1	2	Tot
	rida State		1	0	1
Aul	ourn		0	0	0
<b>SC</b>	ORINO 38:46	<b>SUMMA</b> FSU		(Amanda Da	Coata
~ *	1 38:46 FSU Jessica Price (3) (Amanda DaCosta) Shots: Florida State 26, Auburn 10				
Sav	ves: Flor	ida State 6	(Kate Milstead (	5), Auburn 12	2 (Allison
NC	Whitworth 12) NOTES: FSU advances to third round of NCAA Tournament for fourth consecutive year and for seventh time since 2000				
#6	#10 BOSTON COLLEGE0 #6 FLORIDA STATE1				
	Nov. 22, 2008, Tallahassee, FL ATTENDANCE: 1140				
Go	als by p	eriod	1	2	Tot
Bos	ston Coll	ege	0	0	0
	rida State		0	1	1
<b>SC</b> 1	ORINO 64:32	<b>SUMMA</b> FSU	<b>RY</b> Tori Huster (4)	(Sarah Wager	ifuhr)
			( )	. 0	'

Shots: Boston College 10, Florida State 27

Saves: Boston College 10 (Jillian Mastroianni 9; Team 1), Florida State 3 (Kate Milstead 3)

**NOTES:** FSU remains undefeated all-time at home in postseason play running record to 15-0-0; advances to quarterfinals for fourth consecutive year and for fifth time in school history

#6 FLORIDA STATE0
#1 NOTRE DAME
Nov. 28, 2008, South Bend, IN
ATTENDANCE: 2332

Goals by period	1	2	Tot
Florida State	0	0	0
Boston College	1	1	2

#### SCORING SUMMARY

1 18:10 ND Jessica Schuveiller (1) (Kerri Hanks)
 2 76:06 ND Taylor Knaack (5) (Kerri Hanks)
 Shots: Florida State 11, Notre Dame 12
 Saves: Florida State 3 (Kate Milstead 3), Notre Dame 3 (Kelsey Lysander 2, Team 1)

**NOTES:** NCAA Quarterfinals

### 2009

SOUTHEASTERN LOUISIANA1
#6 FLORIDA STATE
Nov. 13, 2009, Tallahassee, FL
ATTENDANCE: 807

Goals by period	1	2	Tot
Southeastern Louisiana	1	0	1
Florida State	4	0	4

#### SCORING SUMMARY

1	0:57	FSU	Jessica Price (13) (Lauren Switzer)
2	13:39	FSU	Jessica Price (14) (Lauren Switzer)
3	19:16	SLU	Maiya Cooper (14) (unassisted)
4	27:46	FSU	Ella Stephan (3) (Becky Edwards)
5	43:21	FSU	Breezy Hupp (2) (Alex Crown)

Shots: SE Louisiana 5, Florida State 22

**Saves:** SE Louisiana 4 (Lacey Bockhaus 2; Team 2), Florida State 1 (Erin McNulty 1)

CALIFORNIA				
<b>Goals by period</b> California Florida State	<b>1</b> 0 2	<b>2</b> 0 1	<b>Tot</b> 0 3	
SCORING SUMMARY				

1	33:03	FSU	Jessica Price (15) (Amanda DaCosta)
2	40:18	FSU	Tiffany McCarty (17) (A. DaCosta)
3	73:12	FSU	Toni Pressley (2) (Becky Edwards;
			Lauren Switzer)

Shots: California 8, Florida State 8

 ${\bf Saves:}$  California 2 (Gina Pellegrini 2), Florida State 5 (Erin McNulty 5

#### #22 TEXAS A&M......1 #6 FLORIDA STATE .......2 Nov. 20, 2009, Tallahassee, FL ATTENDANCE: 1659

<b>Goals by period</b> Texas A&M	1	2	OT	02	Tot
Texas A&M	0	1	0	0	1
Florida State	0	1	0	1	2

#### SCORING SUMMARY

1	54:49	TAMU	Rachel Shipley (unassisted)
2	64:48	FSU	Lauren Switzer (2) (Casey Short)
3	107:59	FSU	Jessica Price (16) (Tiffany McCarty)
She	ots: Texa	s A&M 8,	Florida State 21

**Saves:** Texas A&M 8 (Kristin Arnold 7; Team 1), Florida State 1 (Erin McNulty 1)

**NOTES:** Advances to quarterfinals for fifth consecutive year and for sixth time in school history.

## SEMINOLES.COM

# NCAA TOURNAMENT HISTORY

#5 NOTRE DAME			
<b>Goals by period</b> Notre Dame Florida State	<b>1</b> 2 0	<b>2</b> 0 0	<b>Tot</b> 2 0
SCORING SUMMA 1 38:35 ND 2 39:26 ND Shots: Notre Dame 14, Saves: Notre Dame 5 McNulty 1) NOTES: FSU falls for ending a streak of 18 co	Melissa Henders Haley Ford (3) (1 , Florida State 14 (Nikki Weiss 5), the first time at ho	Rosè Áugust Florida State ome in postse	in) e 1 (Erin
2010 MIDDLE TENN #15 FLORIDA ST Nov. 12, 2010, Talla ATTENDANCE: 83	FATE hassee, FL		
<b>Goals by period</b> Middle Tennessee State Florida State	<b>1</b> 0 1	<b>2</b> 0 2	<b>Tot</b> 0 3
SCORING SUMMA           1         44:58         FSU           2         50:28         FSU           3         59:32         FSU           Shots:         Middle Tenness           Saves:         Middle Teness           State 4 (Kelsey Wys 4)	Breezy Hupp (4) Casey Short (4) Casey Short (5) ee State 5, Florida	(unassisted) (Amanda Da State 15	Costa)
#25 SOUTH FLO #15 FLORIDA S' Nov. 12, 2010, Tallal ATTENDANCE: 7	TATE hassee, FL		
Goals by period South Florida Florida State SCORING SUMMA 1 23:59 FSU 2 44:45 USF 3 59:47 FSU Shots: USF 5, Florida Saves: USF 4 (Nicole M	Kassey Kallman Sharla Passariello Toni Pressley (4) State 12	o (4) (unassis ) (Penalty Kie	ted) ck)
#12 MARQUET #11 FLORIDA S Nov. 20, 2010, Tallal ATTENDANCE: 9	ГАТЕ hassee, FL		
<b>Goals by period</b> Marquette Florida State	<b>1</b> 0 1	<b>2</b> 0 2	<b>Tot</b> 0 3
SCORING SUMMA           1         7:51         FSU           2         54:37         FSU           3         83:18         FSU           Shots: Marquette 16, F         Saves: Marquette 4 (NWys 5, Team 2)	Rachel Lim (3) ( Ella Stephan (1) Breezy Hupp (5) lorida State 12	(Pressley, Hi (Ines Jaurer	uster) na)
#11 FLORIDA ST #1 STANFORD Nov. 26, 2010, Palo ATTENDANCE: 2	Alto, CA		
<b>Goals by period</b> Florida State Stanford	<b>1</b> 0 1	<b>2</b> 0 4	<b>Tot</b> 0 5

SCORING SUMMA 1 30:44 STAN 2 55:35 STAN 3 59:25 STAN 4 77:34 STAN 5 85:14 STAN Shots: Stanford 22, Fle Saves: Stanford 0 (Emily 2011	Mariah Nogueria Alina Garciamer Lindsay Taylor ( Christen Press (2 Teresa Noyola (1 Marjani Hing-Glov orida State 6	ndez) 10) (Camille 1 26) (Annie Ca 0) (Kristy Zu ver (4) (Morgan	Levin) ase) rmuhlen) a Redman)
SAMFORD #9 FLORIDA ST Nov. 11, 2011, Talla ATTENDANCE: 10	ATE hassee, FL		
Goals by period	1	2	Tot
Samford Florida State	0	0 2	$\frac{0}{2}$
i ionuu ouuto		-	
SCORING SUMMA 1 57:34 FSU	ARY Janice Cayman (	о <i>(</i> Т' <i>б</i> с М	Contra
2 64:58 FSU Shots: Samford 1, Flor Saves: Samford 11 (Aly 0 (Kelsey Wys 0)	Jessica Price) Tiana Brockway ida State 28	(2) (unassiste	ed)
PORTLAND #9 FLORIDA ST Nov. 18, 2011, Men ATTENDANCE: 16	ATE nphis, TN		
Goals by period	1	2	Tot
Portland Florida State	0 2	1 1	1 3
SCORING SUMMA 1 8:30 FSU	_	-	
2 15:01 FSU 3 58:44 FSU	Dagny Brynjarsdo Kristin Grubka (	(3) (Katie Ril	
4 84:25 POR	Tiana Brockway) Taylor Brooke (1		
Shots: Portland 8, Flor		, (	/
Saves: Portland 4 (Hailee		a State 4 (Kels	ey Wys 4)

	LOUISVILLE #9 FLORIDA ST Nov. 20, 2011, Mer ATTENDANCE: 1	FATE mphis, TN		
ı) 1)	<b>Goals by period</b> Louisville Florida State	<b>1</b> 0 1	<b>2</b> 0 1	<b>Tot</b> 0 2
0	SCORING SUMM           1         23:56         FSU           2         76:48         FSU           Shots:         Louisville 11, I           Saves:         Louisville 4 (Chl	Kassey Kallman Tiffany McCarty Florida State 12	(17) (Janice	Cayman)
<b>t</b> 0 2	#8 VIRGINIA #9 FLORIDA ST Nov. 25, 2011, Tall ATTENDANCE: 1	FATE lahassee, FL		
	<b>Goals by period</b> Virginia Florida State	<b>1</b> 0 1	<b>2</b> 0 2	<b>Tot</b> 0 3
e 1 3	SCORING SUMM           1         34:45         FSU           2         70:56         FSU           3         75:14         FSU           Shots:         Virginia 15, FM           Saves:         Virginia 5 (Char           NOTE:         FSU advances	Ines Jaurena (4) Dagny Brynjarsdo Tiffany McCarty orida State 13 ntel Jones 5), Florida	ttir (5) (Kassey (18) (unassi State 6 (Kels	(Kallman) sted)
<b>t</b> 1 3	#9 FLORIDA ST #1 STANFORD Dec. 2, 2011, Kenn ATTENDANCE: 9	FATE		
	<b>Goals by period</b> Florida State Stanford	<b>1</b> 0 2	<b>2</b> 0 1	<b>Tot</b> 0 3
1)	<b>SCORING SUMM</b> 1 21:13 STAN 2 23:44 STAN	Chioma Ubogag Kristy Zurmuhle	en (6)	
I)	3 63:45 STAN	(Chioma Uboga Alina Garciamer (Madeleine Thor	ndez (1)	l aylor)

Shots: Florida State 12, Stanford 9
Saves: Florida State 0 (Kelsey Wys 0, Taylor Vancil 0), Stanford 6 (Emily Oliver 6)

SEMINOLES.COM



2011 SEMINOLES AT THE COLLEGE CUP IN KENNESAW, GA.





2012 SEMINOLES AT THE COLLEGE CUP IN SAN DIEGO, CALIF.

2012 MISS. VALLEY S #4 FLORIDA ST Nov. 9, 2012, Tallah	ТАТЕ АТЕ		0	#15 TEXAS A& #4 FLORIDA S Nov. 18, 2012, Tal ATTENDANCE: 7	M TATE llahassee, FL		
ATTENDANCE: 52			-	Goals by period Texas A&M	<b>1</b> 0	<b>2</b> 0	Tot 0
Goals by period Miss. Valley State Florida State SCORING SUMMA 1 9:05 FSU 2 13:04 FSU	Brynjarsdottir (8 Jessica Price) Ines Jaurena (4)	(Casey Short)	ŗ	Florida State <b>SCORING SUMN</b> 1 16:15 FSU 2 21:45 FSU 3 70:49 FSU	Isabella Schmid Dagny Brynjars (Tiffany McCar Tiffany McCart (Dagny Brynjar	dottir (9) ty, Ines Jaurer y (15) sdottir)	na)
3     22:11     FSU     Tiffany McCarty (11) (Jamia Fields)     4       4     59:27     FSU     Jamia Fields (2) (unassisted)     4       5     69:01     FSU     Tiffany McCarty (12) (unassisted)     SI       6     70:25     FSU     Mathema (1)     SI				4 75:48 FSU Shots: Texas A&M 9 Saves: Texas A&M 1 ( Taylor Vancil 0)	Team 1), Florida Stat		,
<ul> <li>Shots: Miss. Valley State 1, Florida State 39</li> <li>Saves: Miss. Valley State 15 (Shelby Willcocks 12, Team 3), Florida State 0 (Kelsey Wys 0, Taylor Vancil 0)</li> <li>TEXAS TECH</li></ul>				#23 NOTRE DA #4 FLORIDA S Nov. 23, 2012, Tal ATTENDANCE: 2	TATE llahassee, FL		
#4 FLORIDA ST Nov. 16, 2012, Talla ATTENDANCE: 83	ATE hassee, FL			<b>Goals by period</b> Notre Dame Florida State	<b>1</b> 0 0	<b>2</b> 0 1	<b>Tot</b> 0 1
<b>Goals by period</b> Texas Tech Florida State	<b>1 2</b> 1 1 1 1	<b>OT O2</b> 0 0 0 1	<b>Tot</b> 2 3	SCORING SUMN 1 52:03 FSU	MARY Tiffany McCart (Dagny Brynjar		a Price)
SCORING SUMM.           1         14:45         TTU           2         39:15         FSU           3         65:05         FSU           4         87:51         TTU           5         103:57         FSU	ARY Janine Beckie (1 Marta Bakowska (unassisted) Tiffany McCarty (Dagny Brynjars Janine Beckie (1 Tiffany McCarty	-Mathews (2) (13) dottir) 4) (Alli Murphy	<i>r</i> )	Shots: Notre Dame Saves: Notre Dame 4 ( NOTE: FSU advance	Elyse Hight 4), Florid	la State 6 (Kels	sey Wys 6)
Shots: Texas Tech 10, Saves: Texas Tech 5 (Vic Florida State 4 (K	ctoria Esson 4, Tean	n 1),					

#5 PENN STATE	 2
#4 FLORIDA STATE	
Nov. 30, 2012, San Diego, Calif.	
ATTENDANCE: 7289	

Goals by period	1	2	OT	Tot
Penn State	0	1	1	2
Florida State	0	1	0	1

#### SCORING SUMMARY

1	56:21	PSU	Maya Hayes (16) (Mallory Weber)
2	89:19	FSU	Tiffany McCarty (17) (Kristin Grubka)
3	91:12	PSU	Christine Nairn (17) (Maddy Evans)

Shots: Penn State 10, Florida State 14

Saves: Penn State 3 (Erin McNulty 3), Florida State 4 (Kelsey Wys 4)

**PAGE 91** 

## 2011 ACC CHAMPIONS ~ 2009 & 2012 ACC REGULAR SEASON CHAMPIONS



#### A NOTE TO THE MEDIA, FANS AND OPPONENTS

Assistant Sports Information Director Jason Leturmy of the Florida State Sports Information Office is ready to assist you with any questions or requests you may have regarding the 2013 Women's Soccer program, alamanac, coaches and student-athletes. Please do not hesitate to phone - (850) 644-3920, cell - (850) 228-7568, fax – (850) 644-3820, email – jleturmy@fsu.edu or write a letter to the sports information office at PO Drawer 2195, Tallahassee, FL 32316. All package shipments should be sent to Florida State Sports Information, 403 Stadium Drive West, Room D0107, Tallahassee, Fla., 32306.

#### PLAYERS AND COACHES INTERVIEWS

All player and coach interviews must be arranged through the Florida State Sports Information Office by contacting Jason Leturmy at (850) 644-3920 or via cell at (850) 228-7568. Player's home phone numbers and cell phone numbers will not be given to members of the media. Players and coaches should not be called directly under any circumstances including contact through Facebook, Twitter or any other social media outlet.

## HOW TO COVER THE SEMINOLES

Members of the media will be provided with weekly releases and games notes, while the alamanac will be available online at www.seminoles.com. Updated individual and team stats will be available immediately following every match and games stories with a box score will be emailed and posted to the official athletic department website at www.seminoles.com following each match. If you would like to be included on an email list, please contact Jason Leturmy. Media wishing to report on the game from the press box or the stands do not need to request credentials for regular season home matches and seating will be provided for any media covering FSU women's soccer games on a first come basis. Credentials are required for all photographers wishing to gain field access during the game. Credentials are also required if Florida State hosts any ACC and/or NCAA Tournament matches. All home matches are played at the Seminole Soccer Complex (2,000). The complex is located just north of the Al Dunlap Athletic Training Facility off of Spirit Way. Guests may park in the Spirit Way parking lot located to the northeast of the Softball Complex or the parking garage located to the north of the Seminole Soccer Complex.

#### FSU ON THE WEB

All the game stories, updated stats, weekly releases, photo galleries, live stat links and Seminole soccer news you could ever ask for is available 24 hours a day, seven days a week at www.seminoles.com, the official athletic website for Florida State University. Be sure to make Seminoles.com your first stop for all Florida State women's soccer information.

## SPORTS INFORMATION DIRECTORY



Jason Leturmy Assistant SID/Soccer



Kerwin Lonzo Associate SID



Steve Stone Assistant SID



**Elliott Finebloom** Asst. AD/SID & Digital Media



Bob Thomas Associate SID



Maryjane Gardner Assistant SID



Zach Stipe Assistant SID



Christa Salerno SID Assistant

**Contact Us At:** Phone: 850-644-1403 / Fax: 850-644-3820

> Address Inquiries To: Florida State Sports Information PO Drawer 2195 Tallahassee, FL 32316

Ship Overnight Packages To: Florida State Sports Information 403 Stadium Drive West, Room D0107 Tallahassee, FL 32306

## **DIGITAL MEDIA DIRECTORY**

PAGE 92



Scott Kotick Assistant Director



Layne Herdt Assistant Director



Brandon Mellor Senior Writer



Jonathan Schillace Assistant Director