

## TABLE OF CONTENTS



### 2011 FLORIDA STATE SEMINOLES

#### Table of Contents.....1

### FSU SOCCER

This Is FSU Soccer	2
University & Athletic Administration	4
Soccer Quick Facts	
2011 Roster	
Roster Breakdown	
Season Outlook	8

### PLAYERS

Janice Cayman	10
Katya Gokhman	11
Tori Huster	12
Toni Pressley	14
Casey Short	
Ella Stephan	
Tiffany McCarty	
Jessica Price	22
Tiana Brockway	
Ines Jaurena	
Kelsey Wys	
CC Cobb	27
Jordan Johnson	
Kassey Kallman	
Newcomers	
2011 Photo Roster	
2011 1 11010 1000001	

### COACHING STAFF

Head Coach Mark Krikorian	34
Associate Head Coach Eric Bell	38
Assistant Coach Mike Bristol	39
Director of Soccer Ops. Joshua S. Walters, Sr	
Support Staff	

### 2010 REVIEW

2010 Season In Review	42
2010 Final Stats	44
2010 Game Results	45
2010 Box Scores	46
2010 ACC Season In Review	48
2010 ACC Stat Leaders	49

### **OPPONENTS**

2011 Opponent Info	50
All-Time Opponent Series Records	51

### THE RECORD BOOK

Florida State Record Book	53
Seminole Soccer Complex	59
Seminole Streaks	60
Honors & Awards	61
First Team All-Americans	66
Endowed Scholarships	68
All-Time Letterwinners	69
All-Time Career Player Stats	70
Season Recaps (1995-2010)	73
NCAA Tournament Box Scores	81

### MEDIA INFORMATION

Florida State Media Information......86

### MISSION STATEMENT

The mission of the Department of Intercollegiate Athletics at The Florida State University shall be to produce National Collegiate Athletic Association (NCAA) Division I programs for men and women that are characterized by excellence. In addition, the Department strives to be recognized as a campus leader in terms of its ethics, nondiscrimination, and unquestioned fiscal integrity.

Excellence in intercollegiate athletic programs is determined by academic achievement; and the development of character, maturity, and a sense of fair play in athletic programs. It, moreover, engenders support for the University among its many constituent groups, including students, faculty, alumni, and friends at the local, state, and national levels. In striving to become a leader among our peers, the Department subscribes fully to the philosophy and regulations set forth by the National Collegiate Athletic Association and operates within the fiscal regulations and non-discriminatory procedures established by the Florida State University Board of Trustees and the Florida Legislature.

n

ŋ

N N

0

-

(T)

S

It is the explicit philosophy of the Department that our student-athletes will be strongly encouraged and supported in their endeavors to progress toward a degree while simultaneously participating in an intercollegiate athletic program whose environment is consistent with the highest standards of academic scholarship, sportsmanship, ethics, and institutional loyalty. Finally, the decisions and priorities of the Department should always focus on our student-athletes—first, as individuals; second, as students; and third, as athletes.

### SEMINOLE SOCCER CAMPS

The primary focus of the Seminole Soccer camps will be on the technical application of the sport with dedicated training in specific areas including passing, shooting techniques, receiving, dribbling and team tactics.

It is Florida State's goal that every player leaves camp with a feeling of accomplishment, a better understanding of the game and an intensified passion for soccer.

To learn more information about Seminole Soccer Camps and the dates and times of when the camps are offered, please go to www.seminolesoccercamps.com



### MEDIA GUIDE CREDITS

The 2011 Seminole Almanac is a publication of the Florida State University Sports Information Office. Written and edited by Jason Leturmy, editing and research assistance by Elliott Finebloom, Zach Mendelson and Brett Brecheisen. Covers designed by Old Hat. Page template designed by Grant Hawkins Design, Bryan, Texas. Page layout designed by Jason Leturmy. Featured Photograhers: Ryals Lee, Larry Novey, Ross Obley and Mike Olivella. Contributing Photographers: Don Feria - isiphotos, isiphotos, U.S. Soccer and Tom Casazza. Printing by the FSU UPS Store.

## THIS IS FSU SOCCER



### ONE OF THE NATION'S BEST PROGRAMS

- Florida State soccer has come a long way since the program played its first game in 1995 blossoming into one of the top collegiate powers in the nation.
- Entering its 17th season as a varsity sport, Florida State has become one of the premiere destinations for many of the best women's soccer players in the United States and throughout the world.
- With College Cup appearances in 2003, 2005, 2006 & 2007, FSU is one of only four programs in the nation to play in soccer's version of the 'Final Four' four times in the last eight seasons.
- Since 2000, the Seminoles have made 11 straight NCAA Tournament appearances, played in nine 'Sweet 16's', four College Cups and have played for the ACC Championship five times.
- In 2007, Florida State played in the national championship game for the first time in school history.

- The Seminoles boast an all-time postseason record of 30-10-2, good for a .738 winning percentage, the fifth highest winning percentage and eighth most wins all-time in NCAA Tournament history.
- Over the last eight years, Florida State has turned out 13 first team All-Americans from 11 different student-athletes, two National Freshman of the Year, a CoSIDA Academic All-American and MAC Hermann Trophy winner.
- Six former Seminoles have gone on to play in the Women's Professional Soccer League, while Becky Edwards became the first Seminole drafted by the league since its inception in 2009. Edwards was taken by FC Gold Pride with the 12th overall pick in the 2010 draft.

### ACC POWERHOUSE

- Florida State and North Carolina are the only teams in the ACC to play in multiple College Cups since 1992. Both schools are tied with four College Cup appearances since 2003.
- Over the last 11 seasons only one school in the ACC has more overall wins and has won more games against conference foes than Florida State.

ACC WINS SINCE 2003	ACC WINS SINCE 2001	ACC FINALS SINCE 2000	SWEET 16'S SINCE 2000	OVERALL WINS SINCE 2000
UNC68	UNC79	UNC 10	UNC11	UNC249
FSU 50	FSU57	FSU 5	FSU9	FSU 179
UVA44	UVA53	UVA2	UVA 9	UVA153
WF36	WF41	CLEM1	BC 6	BC152
DUKE 35	DUKE 39	DUKE1	DUKE 4	WF133
BC32	BC32	MD1	CLEM 3	DUKE127
MD24	MD30	VT1		CLEM113
VT23	CLEM 28	WF1		MD106

- FSU has registered 10 top four finishes in the ACC since 2000 and has finished in the top four of the league standings in each of the last 10 seasons.
- In 2009, Florida State captured its first ACC regular season title finishing league play with a record of 7-2-1 en route to earning the No. 1 seed in the conference tournament.
- Among the other schools in the ACC, Florida State is second all-time in College Cup appearances (4), has the second highest all-time postseason winning percentage (.738) and is tied for the second most appearances (9) in the NCAA Round of 16 since 2000.

### PLAYING ON THE BIGGEST STAGE

- At the 2007 College Cup in College Station, Texas, FSU and Southern California squared off in the national championship game in front of a sold out crowd of 8,225 fans.
- The Tallahassee community continually fills the Seminole Soccer Complex with an energy unlike any in the nation as single-game attendance has surpassed stadium capacity on 15 different occasions since 2000 including a school-record crowd of 4,582 on September 8, 2006 to watch Florida State defeat intra-state rival Florida.
- The Seminoles have ranked among the nation's attendance leaders for 11 consecutive years drawing more than 10,000 fans to the Seminole Soccer Complex five times in the last nine years including a school record 17,399 fans in 13 games in 2006.



BECKY EDWARDS WITH FC GOLD PRIDE

Z

Σ

£1

## THIS IS FSU SOCCER

### ACC TEAMS ALL-TIME College Cup Appearances

North Carolina	25
Florida State	4
NC State	2
Boston College	1
Duke	1
Virginia	1

### NCAA TOURNAMENT Round of 16 Since 2000

ROOND OF TO SHIEL 200	U
UCLA	11
UNC	11
Portland	10
Florida State	9
Notre Dame	9
Virginia	9
Texas A&M	8
Penn State	7
Santa Clara	7
Stanford	7

### ONCE IN A LIFETIME OPPORTUNITIES

- In the summer of 2004, the Seminole soccer team spent two weeks traveling through Australia playing three games against the Australian Olympic team while visiting the Sydney Opera House, surfing the waters of the Gold Coast, hanging out with the koala bears and kangaroos and exploring the waterfalls of Springbrook National Park.
- During the summer months, many Seminoles continue to hone their skills in leagues across the country playing for a variety of teams in the W-League and the Women's Premier Soccer League.
- Many Seminoles have gone on to represent their country at the international level including 2007 MAC Hermann Trophy winner and

consensus All-American Mami Yamaguchi (Japan), Becky Edwards winning gold with the U.S. U-20 squad at the 2008 FIFA World Cup, Erin McNulty playing in goal for Team Canada as they captured the gold medal at the 2008 CONCACAF Qualifier and Tiffany McCarty, Toni Pressley and Casey Short winning gold for the U.S. U-20 team at the 2010 CONCA-CAF championship.

• Playing soccer at Florida State also means making memories on the field that will last a lifetime...

-- Remembering the game-winner scored on a diving header at home in double overtime to defeat Connecticut in 2007 sending FSU to its third consecutive College Cup...

-- Remembering what it felt like as you counted off the last five seconds at Percy Beard Stadium, knowing you just defeated the Gators on their home turf to advance to the school's first ever College Cup in 2003...

-- Taking the field for the national championship game in 2007, a game televised to millions of homes on ESPN...

### NATION'S BEST FACILITIES

- The Mary Ann Stiles & Barry Smith team building is the home of the Florida State Soccer and Softball teams. The recently renovated building (completed in July of 2009) houses coaches' offices, locker rooms for both players and coaches, visiting team locker rooms, and training and equipment rooms, as well as a "Tradition Room,' video edit suite and a 598 square foot classroom complete with the latest electronic equipment.
- The Moore Athletics Center is home to the Florida State Athletic Department housing all of FSU's support services under one roof



TONI PRESSLEY, TIFF MCCARTY AND CASEY SHORT WON GOLD WITH U.S. U-20 TEAM IN 2010

from Academic Support to Student Services, allowing Seminole student-athletes a central location where they can get the help they need to thrive in all aspects of life.

- The Roger Holler Champions Training Center is a 15,000 square foot training room with custom-built equipment, platforms and weights.
- Academic Support includes a computer lab equipped with 47 PC compatible computers, 10 private tutorial rooms and a five-station "Learning Center" for student-athletes with learning deficiencies and/or disabilities.
- The Don Fauls Athletic Training Room is used by all 20 Seminole varsity teams and features a 4,000 square foot rehabilitation room, an 8' x 40' in-ground workout pool, a 9' x 16' inground warm and cold whirlpool and nine extremity whirlpools.

#### 

ALL-ACC FRESHMEN TEAM SELECTIONS (since 2000)

Maryland.....

North Carolina	23
Florida State	
Duke	
Virginia	16
Wake Forest	12
Boston College	
Virginia Tech	

### ALL-TIME NCAA TOURNAMENT WINNING PERCENTAGE

North Carolina	927
Florida State	
Boston College	
Maryland	545
Duke	
Virginia	511
NC State	
Wake Forest	
Clemson	
Virginia Tech	
Miami	
Virginia Tech	

### TOP FOUR FINISHES IN THE

<b>ACC</b> (since 2000)	
North Carolina	11
Florida State	
Virginia	
Clemson	
Duke	4
Boston College/Wake Forest	

(T)

₹

2

-

n

S

### 2003, 2005, 2006, 2007 COLLEGE CUP ~ 2009 ACC REGULAR SEASON CHAMPS

# 20 UNIVERSITY & ATHLETIC ADMINISTRATION



DR. ERIC J. BARRON PRESIDENT



**RANDY SPETMAN** DIRECTOR OF ATHLETICS



PAMELA L. PERREWE' FACULTY ATHLETICS REPRESENTATIVE







ALLAN

BENSE



2011-12 FLORIDA STATE **BOARD OF TRUSTEES** 



EDWARD E. "ED" SUSIE BURR BUSCH-TRANSOU



JOSEPH L.

CAMPS



EMILY

FLEMING DUDA

JAMES E.



**JOSEPH** 

**G**RUTERS

SANDRA



WM. ANDREW HAGGARD, CHAIR



MARGARET A. "PEGGY" ROLANDO







BRENT W. SEMBLER







MONK BONASORTE SENIOR ASSOCIATE ATHLETICS DIRECTOR




ALLISON RICH SENIOR ASSOCIATE ATHLETICS DIRECTOR/SWA



**KEVIN TERRY** SENIOR ASSOCIATE ATHLETICS DIRECTOR/CFO



**BRANDI STUART** ASSOCIATE ATHLETICS DIRECTOR WOMEN'S SOCCER OVERSIGHT



2011 FLORIDA STATE SOCCER ALMANAC ~ SEMINOLES.COM

# **OLLE**

## Soccer Quick Facts

### **SID INFORMATION**

Soccer SID	Jason Leturmy
Phone Number	
Fax Number	
Cell Phone	
Press Box Number	
Email Address	jleturmy@fsu.edu
Mailing Address	Florida State Sports Information
	403 Stadium Drive West Room D0107
	Tallahassee, FL 32306
Athletic Website	www.seminoles.com
Soccer Twitter	@FSU_Soccer
Conference Soccer SID	Steve Phillips
Email Address	sphillips@theacc.org
Conference Website	www.theacc.com

### **UNIVERSITY INFORMATION**

Location	Loca
Symbol Seminoles	Syml
ColorsGarnet and Gold	Colo
Enrollment	Enro
PresidentDr. Eric J. Barron	Presi
Athletic Director Randy Spetman	Athl
Associate Athletics Director Student Services/Soccer OversightBrandi Stuart	Asso
Conference Atlantic Coast Conference	Conf
National Affiliation (Division) Division I	Nati

### **SOCCER INFORMATION**

Home Field/Capacity	Seminole Soccer Complex/1,500
Head Coach	Mark Krikorian
Alma Mater	St. Anselm College (1983)
Record at Florida State	
Career Coaching Record	276-77-19 (.767 win % in 17 Seasons)
National Championships	1994 & 1995 (Franklin Pierce)
Associate Head Coach	Eric Bell (Sixth Season)
Assistant Coach	Mike Bristol (Third Season)
Director of Soccer Operations	Josh Walters (Second Season)
Graduate Assistant	Jean Rettig (Fourth Season)
Soccer Office Phone Number	

### **TEAM INFORMATION**

2010 Overall Record	
2010 Conference Record/Finish	7-2-1/t-2nd
2010 ACC Tournament	First Round
Lost to Wake Forest 3-1	
2010 NCAA Tournament	Quarterfinals
Defeated Middle Tennessee State 3	3-0
Defeated USF 2-1	
Defeated Marquette 3-0	
Lost to Stanford 5-0	
Letterwinners Returning/Lost	
Starters Returning/Lost	
All-Time School Record (Yrs)	219-118-29/.638 (16)
All-Time ACC Record (Yrs)	62-56-14/.523 (16)
All-Time NCAA Record (Yrs)	30-10-2/.738 (11)

### 2011 SCHEDULE

	<u>2011 SCHEDULE</u>	
Aug. 19	at Oregon State	10:00 p.m.
Aug. 21	at Portland	8:00 p.m.
Aug. 26	New Mexico	7:00 p.m.
Aug. 28	North Florida	2:00 p.m.
Sept. 2	Marquette	7:00 p.m.
Sept. 4	at UAB	2:00 p.m.
Sept. 9	at Florida	7:00 p.m.
Sept. 11	Mercer	1:00 p.m.
Sept. 15	at Wake Forest (RSN)	8:00 p.m.
Sept. 18	at Duke	1:00 p.m.
Sept. 22	at Clemson	7:00 p.m.
Sept. 29	North Carolina (ESPN3.com)	7:00 p.m.
01	NIC State	1.00
Oct. 8		
Oct. 13	Maryland	7:00 p.m.
Oct. 16	Boston College	1:00 p.m.
Oct. 23	Miami	1:00 p.m.
Oct. 27	at Virginia Tech	7:00 p.m.
Oct. 30	ACC Tournament First Round*	TBA
	Aug. 21 Aug. 26 Aug. 28 Sept. 2 Sept. 2 Sept. 4 Sept. 9 Sept. 11 Sept. 15 Sept. 18 Sept. 22 Sept. 29 Oct. 2 Oct. 8 Oct. 13 Oct. 16 Oct. 23 Oct. 27	Aug. 19at Oregon StateAug. 21at PortlandAug. 26New MexicoAug. 28North Florida

#### ACC Tournament - Carv, N.C. (SAS Soccer Complex) Nov. 4-6

\* denotes ACC Tournament first round hosted by higher seeded team

All Match Times EST; (bold denotes home match)

Fri-Sun

### 2010 ACC TEAM STATS

ACC Tournament......TBA

Goals	45 (5th)
Assists	
Shots	
Points	. ,
Saves	. ,
Goals Against Average	0.85 (3rd)
Goals Allowed	
Shutouts	( /

### **RETURNING STAT LEADERS**

Goals	Tiffany McCarty (17) - 2009
Assists	Jessica Price (10) - 2009
Points	Jessica Price (42) - 2009
Shots	Tiffany McCarty (67) - 2009
Saves	Kelsey Wys (91)
Goals Against Average	Kelsey Wys (0.76)

### **2011 TOP RETURNEES**

Janice Cayman	Senior	Forward
Tori Huster	Senior	Midfielder
Kassey Kallman	Sophmore	Defender
Tiffany McCarty	Redshirt Junior	Forward
Jessica Price	Redshirt Junior	Forward
	Senior	
	Senior	
Kelsey Wys	Sophomore	Goalkeeper

2003, 2005, 2006, 2007 COLLEGE CUP ~ 2009 ACC REGULAR SEASON CHAMPS

## **2011 ROSTER**

### NUMERICAL ROSTER

20

No.	Name	Pos.	Ht.	Yr.	Hometown/Last School
1	Monterae Carter	GK		FR	Boca Raton, Fla./St. Thomas Aquinas HS
2	Ines Jaurena	D/MF		JR	Charenton le Pont, France/Lycée Louis Bascan HS
3	Casey Short	MF		ŚR	Naperville, Ill./Naperville Central HS
4					Alta Loma, Calif./Los Osos HS
6					Libertyville, Ill./Vernon Hills HS
7					Hella, Iceland/Garðabaer College
8	Katya Gokhman	MF		SR	Atlanta, Ga./Furman
9					Woodbury, Minn./Woodbury HS
10					Cincinnati, Ohio/Saint Ursula Academy HS
11					Manteca, Calif./Stanford
12					Youngsville, N.C./Louisville
13					Melbourne, Fla./Melbourne HS
14					Laurel, Md./St. John's College HS
15					
16					Delray Beach, Fla./American Heritage HS
17					Indian Harbour Beach, Fla./Satellite HS
18					Nagoya, Japan/Tomioka HS
19					Coral Springs, Fla./Marjory Stoneman Douglas HS
20	Janice Cayman	MF/F		SR	Brasschaat, Belgium/Catholic University Leuven
21					Herne Bay, Kent, England/St. Michaels University
23	Toni Pressley	D		SR	Melbourne, Fla./West Short HS
24					Valrico, Fla./Appalachian State
25					Wellington, Fla./Wellington HS
26	Jordan Johnson	MF		SO	Brandon, Fla./Bloomingdale HS

### COACHING STAFF

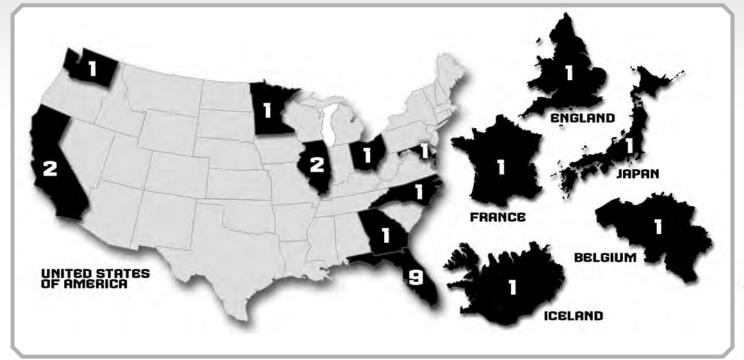
SEMINOLES W

Head Coach: Mark Krikorian (7th Season)	St. Anselm College (1983)
Associate Head Coach: Eric Bell (6th Season)	College of Wooster (1992)
Assistant Coach: Mike Bristol (3rd Season)	
Volunteer Assistant: Morinao Imaizumi (1st Season)	Tsukuba University (1983)
Director of Operations: Joshua Walters (2nd Season)	Columbia Southern (2004)
Team Manager: Jean Rettig (4th Season)	

### ALPHABETICAL ROSTER

No.	Name	Pos.	Ht.	Yr.	Hometown/Last School
21					Herne Bay, Kent, England/St. Michaels University
15					
7	Dagny Brynjarsdottir	MF	5-10.5	FR	Hella, Iceland/Garðabaer College
24	Kara Buono	MF		SO	Valrico, Fla./Appalachian State
1					Boca Raton, Fla./St. Thomas Aquinas HS
20	Janice Cayman	MF/F		SR	Brasschaat, Belgium/Catholic University Leuven
16					Delray Beach, Fla./American Heritage HS
4					
8	Katya Gokhman	MF		SR	Atlanta, Ga./Furman
13	Kristin Grubka	F/D		FR	
10	Tori Huster	MF		SR	Cincinnati, Ohio/Saint Ursula Academy HS
2					Charenton le Pont, France/Lycée Louis Bascan HS
26					Brandon, Fla./Bloomingdale HS
9	Kassey Kallman	D		SO	
14					Laurel, Md./St. John's College HS
18	Hikaru Murakami	MF		FR	Nagoya, Japan/Tomioka HS
23	Toni Pressley	D		SR	
6					Libertyville, Ill./Vernon Hills HS
25					
11					Manteca, Calif./Stanford
3	Casey Short	MF		SR	Naperville, Ill./Naperville Central HS
17					Indian Harbour Beach, Fla./Satellite HS
12					Youngsville, N.C./Louisville
19	Kelsey Wys	GK		R-SO	Coral Springs, Fla./Marjory Stoneman Douglas HS

## **ROSTER BREAKDOWN**



### POSITION BREAKDOWN

- Goalkeepers (3):.....Carter, Vancil, Wys
- Defenders (6):..... Brockway, Jaurena, Kallman, Pressley, Riley, Stephan

Midfielders (9): ...... Bakowska-Mathews, Brynjarsdottir, Buono, Cobb, Gokhman, Huster, Johnson, Murakami, Short

Forwards (6): .....Cayman, Fields, Grubka, McCarty, Price, Punal

### **EXPERIENCE BREAKDOWN**

Seniors	
	Riley, Short, Stephen
Redshirt Juniors	

- Juniors ...... 3 Brockway, Jaurena, Vancil
- Sophomores......4 Buono, Cobb, Johnson, Kallman

### <u>WHERE ARE THEY FROM</u>

Florida (9):	Buono, Carter, Cobb, Grubka, Johnson, Pressley,
	Punal, Stephan, Wys
California (2):	Fields, Riley
Illinois (2):	Price, Short
Belgium (1):	
England (1):	Bakowska-Matthews
0 ()	Jaurena
	Gokhman
	Brynjarsdottir
	(1):Vancil
	Huster
	Brockway

### **PRONUNCIATION GUIDE**

Marta Bakowska-Mathews	Buh-cow-skuh
Tiana Brockway	Tee-ah-nah
	Dag-knee Brin-yas-daughter
Kara Buono	Bo-No
Monterae Carter	Mon-ah-ray
	Jah-MEE-uh
	Cot-ya Gauk-men
Kristin Grubka	Grr-rub-kah
	HUE-ster
Ines Jaurena	EE-nis Jah-REE-nuh
Kassey Kallman	Kass-E
Mark Krikorian	kri-core-EE-an
Imaizumi Morinao	uh-Mize-uh-may
	HE-kah-ROO Muor-AH-kah-MÉ
Natalie Punal	Poon-Yow
Kelsey Wys	Wise

7

2003, 2005, 2006, 2007 COLLEGE CUP ~ 2009 ACC REGULAR SEASON CHAMPS

## **2011 SEASON OUTLOOK**

### **GENERAL OUTLOOK**

- The Florida State soccer program enters its 17th season as a varsity sport in 2011 posting an all-time record of 219-118-29. The Seminoles have registered a mark of 30-10-2 good for a .738 winning percentage in 11 trips to the NCAA Tournament. FSU sits with the fifth highest winning percentage and eighth most wins all-time in NCAA Tournament history.
- The Seminoles return nine starters and 14 letterwinners from last year's squad that advanced to the quarterfinals of the NCAA Tournament for the sixth consecutive year and for the seventh time in the last eight seasons.
- Florida State has appeared in the College Cup four times since 2003, while playing for the national championship in 2007. The Seminoles are one of 10 schools to make four or more trips to the College Cup. For the first time in NCAA Tournament history, the 2011 College Cup will be played at the KSU Soccer Stadium in Kennesaw, Ga.
- FSU returns its top three scorers from last year including Janice Cayman (23 points), Tori Huster (19) and Casey Short (13), while Tiffany McCarty and Jessica Price, one of the most prolific scoring duos to take the field under the direction of head coach Mark Krikorian, return to the pitch after missing the entire 2010 campaign due to injuries.
- The Seminoles welcome nine newcomers to Tallahassee in 2011. Seven of the nine student-athletes come in as freshmen including two who enrolled at FSU back in the spring of 2011 (Jamia Fields and Kristin Grubka) and a trio of international standouts (Marta Bakowska-Matthews, England; Dagny Brynjarsdottir, Iceland; Hikaru Murakami, Japan).
- Mark Krikorian enters his seventh year as head coach of the Florida State soccer program amassing a record of 108-28-13. Krikorian led the Seminoles to three straight College Cup appearances (2005-07) and a berth in their first national title game in 2007. He claimed a share of the ACC regular season title in 2009 and his Seminoles have finished no lower than fourth place in the ACC since his arrival on campus in 2005. Among active Division I coaches, Krikorian has the fifth highest winning percentage (.767) and ranks 14th in wins.

Krikorian on the upcoming season: "The expectations are high for this year's squad. We are always expecting to have good seasons and to compete for national championships. The return of Jess Price and Tiffany McCarty will be very important to us. They scored 33 goals between the two of them in 2009, two offensive threats that we did not have last year. But you have to credit the rest of the team for finding different ways to remain competitive. The loss of (Amanda) DaCosta and the loss of (Rachel) Lim are big losses much like a couple years ago with the loss of Becky Edwards and her senior class. Those are seasoned players; they are players that have helped to establish the playing style that we have, control the tempo of games and dictate play. As I look at the collection of players coming back, having Kelsey (Wys) back in goal, having our entire back four intact from last year, to know that we have experience in those positions is very comforting. Then you look at the careers of Tori Huster and Casey Short and with Janice Cayman back, I feel that we have a very good collection of talent returning for this year. At the end of the day, it will be different since our central midfield will be without DaCosta, who filled that role for the last four years. I am excited for this year and I know the entire coaching staff is looking forward to the challenge and trying to put these pieces together in a fashion that will enable us to continue to be successful."

#### LEADERSHIP & EXPERIENCE

- This year's Seminole squad will have a wealth of experience as more than half of the 23-person roster are upperclassmen, including a six-member senior class. This year's seniors have combined for 136 points on 45 goals and 46 assists in 285 career appearances.
- Junior forward Tiffany McCarty was named team captain for the 2011 season. After missing the entire 2010 season due to injury, McCarty returns to the pitch with 45 career starts under her belt. She is tied for seventh in the Seminole record books with 69 career points and tied for fifth with 28 career goals. McCarty is already the school's all-time leader in points (31) and goals (12) in ACC games.
- Of the 14 letterwinners returning for the Seminoles in 2011, each has made at least one career start. Nine started at least 18 or more games a season ago, while Janice Cayman (22), Kassey Kallman (22), Toni Pressley (22), Casey Short (22), Kelsey Wys (22), Tori Huster (21) and Tiana Brockway (20) started every game they played in 2010.
- A program record seven student-athletes were named to the ACC All-Academic Team in 2010. Fourteen Seminoles went on to earn ACC Academic Honor Roll accolades during the 2010-11 school year maintaining a 3.0 overall GPA as well as a 3.0 GPA each semester. Redshirt junior Jessica Price became just the ninth Seminole to be named to the ACC Academic Honor Roll four times.

Krikorian on the overall experience of this year's team: "We have a lot of players that have a great deal of different experiences; kids that have played in youth World Cups, we have kids that have played with the U-23's, we have kids that have played with their senior national teams. Overall, I feel we have a very wide variety of players that have a wide range of experiences. In terms of the quality of depth, I feel we have a seasoned group that should be mature in both their play and their behavior. As for leadership, we feel that it should be a shared responsibility. When you have so many players with so much experience, it is certainly a good thing to have. When we look from top to bottom, we think that we have a lot of kids that will be able to assume a leadership role. The best part is that if the expectations and standards are set high by the staff as well as the veteran players on the team, the rest of the team will follow."

### ТНЕ АТТАСК

Florida State returns 71.5 percent (93 of the 130 points) of its total scoring from last year including four student-athletes who registered double-digit points and five who recorded a game-winning goal. Senior Janice Cayman returns after leading the team a year ago in goals (9) and points (23), while the Seminoles welcome back its two leading scorers from 2009 in Jessica Price and Tiffany McCarty, who missed the 2010 season due to injuries.

- McCarty and Price combined for 83 points in 2009 as they combined for 33 goals and 17 assists making them the second highest scoring tandem in school history. Together the duo represented 40.7 percent of the team's total scoring in 2009.
- Tori Huster and Casey Short are coming off a productive junior campaign after ranking second (19) and third (13), respectively in points. Huster posted career-highs in points, goals (6), assists (7), gamewinning goals (3) and shots (55), while Short registered career-highs in points and goals scored with five.
- Seventeen different Seminoles contributed with at least one point in 2010, while 13 Seminoles scored at least one goal. Seven Seminoles finished the season with double-digit points with four returning for the 2011 season.
- Last year, the Seminoles finished the season with 130 points on 45 goals and 40 assists. It marked the second lowest scoring campaign in the Mark Krikorian era, but tied for the eighth most points in program history. The four most productive offensive seasons have come under the watchful eye of Krikorian (2007 233 points; 2009 204 points; 2008 194 points; 2005 188 points). Over the last four seasons, the Seminoles are averaging over 64 goals and 61 assists.

Krikorian on the attack: "We will be more dynamic in the attack this year in comparison to last year certainly with the return of Jess and Tiff as well as with Janice back for another season. We will have more options especially when you add Jamia Fields to the mix. She enrolled for the spring semester and scored four goals in five games. She is a powerful, strong kid who strikes the ball very well with both feet and she has a very good nose for the goal. When you are talking about Price, McCarty, Cayman, Fields, Tori Huster and Casey Short, you have a lot of different attacking weapons. My expectation is that we will be creating a lot of chances; then it's a matter of putting the ball in the net. Fortunately these players are experienced players around the goal and I'm hoping that we will be able to finish a little bit more than we did last season."

#### THE MIDFIELD

- The Florida State midfield will look a little different in 2011 without the services of four-time All-ACC honoree and four-year starter Amanda DaCosta and three-year starter Rachel Lim. But Tori Huster and Casey Short, who have played significant minutes in the midfield throughout their first three years in Tallahassee, will look to fill that void.
- Huster and Short have combined for 29 assists in their first three seasons and will look to add to those numbers with an array of scoring options in 2011. Huster is coming off her junior year in which she led the team in assists with a career-high seven, while Short is the school's all-time assist leader in ACC games with 10.
- CC Cobb, Katya Gokhman and Jordan Johnson also played valuable minutes in the midfield for the Seminoles last year. The trio appeared in a combined 49 games making eight starts while seeing over 1300 minutes of action on the pitch in 2010. Look for international newcomers Marta Bakowska-Mathews, Dagny Brynjarsdottir and Hikaru Murakami to see action as well in the midfield this year.

8

## **2011 SEASON OUTLOOK**

Krikorian on the midfield: "We have a great deal of talent that is very versatile, so we are going to have to figure out how we want to play. It is clear to us that Casey Short and Tori Huster, even Janice Cayman, are all capable of giving us significant minutes in the midfield. The big question becomes what is the best shape for us to play in. You add in some of the new players and then look and see how we are going to find balance. But at the same time, we realize that we have to have depth in the midfield. Casey and Tori are our most experienced players in the midfield. They are equally dynamic whether they are playing in the middle of the midfield or wider in the midfield. But until we get all the players on the field and see their qualities playing together, it is hard to judge where someone will play."

#### THE DEFENSE

- When it comes to depth, look no further than the Seminole defense where the Garnet and Gold return five student-athletes (Tiana Brockway, Ines Jaurena, Kassey Kallman, Toni Pressley and Ella Stephan) with tremendous playing experience in the backline including all four starters from 2010.
- Toni Pressley and Kassey Kallman are coming off All-American campaigns in 2010 with Pressley garnering first team accolades and Kallman earning first team Freshman honors both from Soccer America and TopDrawerSoccer.com. Ines Jaurena (second team) joined Pressley (first team) and Kallman (second team) as All-ACC honorees in 2010. Pressley led all Seminole defenders in scoring a year ago with 10 points on four goals and two assists. Kallman also contributed from the backline with nine points on three goals and three assists. Four of the seven goals scored between Pressley and Kallman went down as game-winners in 2010.
- Along with Pressley and Kallman, Brockway, Jaurena and Stephan have combined to appear in 240 games with a majority of their combined 216 starts in the backline.
- The Florida State defense allowed a goal or less in 18 of 23 games last year. The Seminoles were stingy on the defensive end giving up 20 goals on the season including a school record five during the ACC regular season. FSU finished the year as the ACC leader in shutouts with 13 and ranked second in fewest goals allowed (20) and saves (91). The 13 shutouts fell one shy of the school record set twice in 2006 and 2008.

Krikorian on the defense: "We feel very good about our backline. Our collective defending is a priority. We want to limit team's chances against us and I think over the six years I have been here we have done a pretty good job of being a good, strong unit in defending and that certainly starts with having very good players. We have those players. We think our organization is good, we think that their positioning is good and we think that their athletic quality is good. But the other side is that if we have the ball, we won't have to defend as much. The good news is that our back players are all quite good with the ball. Our style here has been a position oriented style and that will continue to be the case this year. (Associate Head Coach) Eric (Bell) leads the defending and has done a great job of that throughout his time here at Florida State."

### THE GOALKEEPING

• Kelsey Wys returns for her sophomore campaign a year after leading the ACC in saves (91), shutouts (12), shutouts per game (0.55) and save percentage

(.843). She set the FSU freshman record for goals against average (0.76) and shutouts and ranked second in wins (16) and saves. Wys also has a wealth of international playing experience to look back on as she played for the U.S. in the 2008 CONCACAF U-17 National Tournament in Trinidad and Tobago and is a pool player for the U.S. U-20 team.

- Junior transfer Taylor Vancil comes to Florida State after spending her first two seasons as the starting goalkeeper for the University of Louisville. In her two seasons with the Cardinals, Vancil appeared in 36 games making 35 starts. She posted a record of 15-20-1 with eight shutouts, 183 saves and a 1.56 GAA. Vancil has also seen playing time with the U.S. U-20 and U-17 National Teams and was a finalist for the Golden Glove award for U.S. U-17 team at the 2008 Women's Youth World Cup.
- Incoming freshman Montarae Carter was a standout in goal for Team Boca where she led her club team to the Region III championship and a second place finish in the state finals in 2011. She was the recipient of the Golden Glove award following the Region III Championships.

Krikorian on the goalkeepers: "I think we have a very good core of goalkeepers. (Assistant Coach) Mike (Bristol) is very excited about the goalkeeping group that we have. We know that in both Kelsey and Taylor that we have two very experienced goalkeepers and with Rae Carter coming in, she is a very good athlete that we believe will learn very quickly. In terms of goalkeeping, we are in a situation where we are as good as or better than we have ever been. The quality of the goalkeepers and the depth we have along with their training habits are all very good. Now it's a matter of going out, working and getting better every day."

#### THE NEWCOMERS

- Florida State adds nine new players in 2011 including seven freshmen and two transfers. Two studentathletes joined the Seminoles a semester early enrolling during the spring 2011 semester, while this year's class also includes a trio of international players in Marta Bakowska-Mathews from England, Dagny Brynjarsdottir from Iceland and Hikaru Murakami from Japan.
- Jamia Fields and Kristin Grubka got an early start to their collegiate career arriving on campus in January enrolling at Florida State for the spring semester. Both took part in off-season conditioning while collecting valuable minutes on the pitch during the Seminole spring season. Fields made a big impact during the spring season scoring four goals in five games including all three goals in a 3-2 win over intra-state rival Florida.
- Taylor Vancil and Kara Buono are the two transfers in this year's batch of newcomers. Vancil spent her first two seasons as the starting goalkeeper at the University of Louisville. She made 35 starts for the Cardinals and has a great deal of international experience playing with the U.S. U-17 and U-20 Women's National teams. Buono appeared in 15 games making nine starts at Appalachian State during her freshman campaign in 2010. She tallied three points on one goal and one assist for the Mountaineers.

Krikorian on the newcomers: "Once again, we are very pleased with this year's incoming class of newcomers. We have a lot of players who represent a lot of different playing styles, but all of them are quality, elite level players that we expect can and will contribute right away. I feel our entire coaching staff did a tremendous job of increasing our pool of depth for competition within the team."

### THE SCHEDULE

- Fourteen teams on the 2011 schedule recorded 10 or more wins a season ago. Thirteen schools earned a bid to participate in the 2010 NCAA Tournament, while five of those teams played into the third round of the tournament. This year's opponents posted a combined record of 233-120-34 in 2010 good for a .646 winning percentage.
- Of the eight non-conference games slated for the Seminoles in 2011, six of those teams participated in the NCAA Tournament last year, while five recorded at least 12 wins. FSU will face tough non-conference road tests when the Seminoles open the season on the west coast with matches against Oregon State and Portland and then on September 9 against intrastate rival Florida.
- Florida State will open its ACC schedule on the road against defending league champion Wake Forest and at Duke on September 15th and 18th, respectively. The Seminoles host league matches against nationally ranked North Carolina, Maryland and Boston College, along with Miami and NC State.
- The Garnet and Gold will open the 2011 season on the road at Oregon State followed two days later with a match against the Portland Pilots. This marks the second straight year Florida State has opened its season away from the friendly confines of the Seminole Soccer Complex as last year FSU defeated Washington State in Pullman, Wash. FSU is 3-4-0 when beginning the season on the road and are a perfect 2-0-0 when opening the year on the road against a school from the Pac-12 Conference (defeated Southern Cal in 2005 and Washington State in 2010).

Krikorian on the schedule: "We are going to compete with the best teams that we can. The opportunity to go out and play at both Oregon State and Portland is a great start to the season. We are going out there, playing in their back yard and they are going to have great crowds and a great environment and it will be a great test for us early in the season. We always play a very good non-conference schedule and I feel it will prepare us for what's in store for when conference play rolls around. We want to challenge this group and put them in uncomfortable, challenging situations so that there are no surprises when we move into ACC play and hopefully the NCAA Tournament. The way our schedule shapes up this year I feel is very good for our players. We are going to learn a lot of lessons and controlling the tempo of the game is going to be important for us.'



n

(1)

Ζ

Z

0

-

(1)

S

## SEMINOLE SENIORS

EMINOLE

## **20 · JANICE CAYMAN**



CLASS: SENIOR

Hometown: Brasschaat, Belgium

LAST SCHOOL: CATHOLIC UNIVERSITY LEUVEN

Height: 5-5

**POSITION:** MIDFIELDER/FORWARD

### ACCOLADES

- \* NSCAA Southeast Academic All-Region (2010 - Second Team).
- \* ACC All-Academic Team (2010).
- \* ACC Academic Honor Roll (2010-11).
- \* FSU Dean's List (Fall 2009, Spring 2010, Fall 2010, Spring 2011).

### 2010 HIGHLIGHTS:

(L)

Z

Σ

(L)

(n

- \* Played in and started 22 games in 2010.
- \* Tallied 1446 minutes on the pitch during her first season with the Garnet and Gold
- \* Finished the season first on the team in points (23) and goals scored with nine.
- \* Ranked second on the team in assists (5), shots (40) and shots on goal with 40.
- \* Registered the second highest shots on goal percentage among Seminole players with 20 or more starts at .625
- \* Tallied two multi-goal games on the year scoring twice against Virginia Tech and at NC State
- \* Scored two game-winning goals against Stetson and Virginia Tech
- \* Completed the game-winning assist to Tori Huster (with Amanda DaCosta) against Arkansas in a 1-0 overtime victory at home.
- \* Ranked fourth in points (15), points per game (1.50), goals (6) and goals per game (0.60) in conference games only.
- \* Tied for seventh in assists per game (0.30) and tied for eighth in assists (3) against league foes.\* One of six Seminoles that started and played in
- every game during the regular season and NCAA Tournament.
- \* One of a school-record seven Seminoles named to the ACC All-Academic Team
- \* Enrolled at FSU for the fall 2009 semester.

### CLUB:

- \* Played for the club side KVK Tienen.
- \* Named MVP of the Belgian Competition for the First Division in 2007 and 2008.

### NATIONAL TEAM:

\* Member of the Belgium Full National Team. \* Represented her country at the European U-19 Championships in Switzerland in 2006.

### CAYMAN'S CAREER-HIGHS

Points
last: Virginia Tech, 10/24/10
Goals2 (Twice)
last: Virginia Tech, 10/24/10
Assists1 (Five Times)
last: Duke, 10/3/10
Shots5 (at Maryland, 10/28/10)
SOG3 (Four Times)
last: at Maryland, 10/28/10

### PERSONAL:

- \* Daughter of Michel Cayman and Hilde Gommeren.
- \* Majoring in international affairs.



### **OVERALL CAREER**

O V LI	VILL UN	ILLI					
	MP/MS	SHOTS	GOALS	ASSISTS	POINTS	GWG	GWA
2010	22/22	40	9	5	23	2	2
TOTAL	22/22	40	9	5	23	2	2
100	<b></b>	<u></u>					
ACC (	GAMES	ONLY					
	MP/MS	SHOTS	GOALS	ASSISTS	POINTS	GWG	GWA
2010	10/10	19	6	3	15	1	1
TOTAL	10/10	19	6	3	15	1	1
NTO A	TOUD						
NCAA	A TOUR	NAME	NT				
	MP/MS	SHOTS	GOALS	ASSISTS	POINTS	GWG	GWA
2010	4/4	3	0	0	0	0	0
TOTAL	4/4	3	0	0	0	0	0

2011 FLORIDA STATE SOCCER ALMANAC ~ SEMINOLES.COM

# Seminole seniors

## 8 - KATYA GOKHMAN



**CLASS:** SENIOR

HOMETOWN: ATLANTA, GA

Seminole Soccer

LAST SCHOOL: FURMAN UNIVERSITY

HEIGHT: 5-4

### **POSITION:** MIDFIELDER

### ACCOLADES:

\* ACC Academic Honor Roll (2010-11).

\* FSU's Dean List (Fall 2010, Spring 2011).

### 2010 HIGHLIGHTS:

\* Played in 12 games in 2010 making a pair of starts against Gonzaga on the road in Pullman, Wash. and in the ACC Tournament against Wake Forest.

\* Tallied 383 minutes on the pitch in her first season with the Garnet and Gold

\* Posted her first career goal at Florida State in the ACC Tournament against Wake Forest, scoring the lone goal in a first round defeat.

\* First career start came against Gonzaga

\* First point as a Seminole came on an assist against Stetson finding CC Cobb in a 6-0 win over.

\* Recorded six shots, four of which were on goal.
\* Earned Dean's List honors during the Spring 2010 semester.

### 2008-09 FURMAN UNIVERSITY:

\* Two year starter at Furman.

\* Made 18 appearances with 16 starts as a sophomore, while appearing in 19 games with 16 starts in the midfield during her freshman campaign in 2008.

\* Tallied 11 points on four goals and three assists in 2009 in leading Furman to a 10-8-0 record.

\* Finished second on the team in points and game-winning goals (2) and tied for second in assists following the 2009 season.

\* Registered a shots on goal percentage of .514
in 2009 as 18 of her 35 shots were put on frame.
\* Received Second Team All-SoCon accolades in 2009.

\* Earned a spot on the All-SoCon Tournament Team in 2008.

\* Scored one goal and added four assists while appearing 19 times and registering 16 starts as a freshman.

\* Netted the game-winning goal in the 89th minute as Furman downed Davidson 1-0 in the Southern Conference Tournament quarterfinals.

### NATIONAL TEAM:

\* Member of the U-19 Russian National team.

\* Captained the U-19 squad that competed at the U-19 UEFA Championships - scored goals versus Israel, Bosnia-Herzegovina and Slovakia to help advance Russia into the second round of qualifying; found the back of the net against Germany in the second round of group play.

### CLUB:

\* Member of Atlanta Fire United.

\* Played with Region III in the Premier League East Division.

\* Helped her team to a Georgia State title and semifinal finish.

\* Member of Georgia ODP and Region III pool. \* Played with the Atlanta Silverbacks of the W-

League during the summer of 2010.

### HIGH SCHOOL:

\* Three-year starter at Milton High School.

\* Helped Milton to a 14-5-0 overall record and 9-2-0 mark in 2008 en route to claiming the Region 6-5A title and reaching the second round of the AAAAA playoffs.

\* Earned All-Northside honors as a senior.

\* Guided Milton to a state semifinal finish as a freshman and state playoff berth as a sophomore. \* Member of the French National Honor Society.

### GOKHMAN'S Career-Highs

### PERSONAL:

\* Daughter of Alex Gokhman and Olga Lazareva.

- \* Majoring in sociology, minor in communications
- \* Arrived on campus in January of 2010 enrolling at FSU for the spring semester.



### **OVERALL CAREER**

O V LI	ULL UP	ILLI					
	MP/MS	SHOTS	GOALS	ASSISTS	POINTS	GWG	GWA
2010	12/2	6	1	1	3	0	0
TOTAL	12/2	6	1	1	3	0	0
100	<u></u>	01111					
ACC (	GAMES	ONLY					
	MP/MS	SHOTS	GOALS	ASSISTS	POINTS	GWG	GWA
2010	2/0	1	0	0	0	0	0
TOTAL	2/0	1	0	0	0	0	0
NICA	TOUD		NTT.				
NCAA	A TOUR						
	MP/MS	SHOTS	GOALS	ASSISTS	POINTS	GWG	GWA
2010	2/0	1	0	0	0	0	0
TOTAL	2/0	1	0	0	0	0	0

2003, 2005, 2006, 2007 COLLEGE CUP ~ 2009 ACC REGULAR SEASON CHAMPS

₹

2

(1)

## **SEMINOLE SENIORS 10 - TORI HUSTER**



**CLASS:** SENIOR

HOMETOWN: CINCINNATI, OH

LAST SCHOOL: SAINT URSULA ACADEMY

HEIGHT: 5-5

**POSITION:** MIDFIELDER

### ACCOLADES:

\* All-ACC Second Team (2010).

\* NSCAA Southeast All-Region Third Team (2010).

\* WSU Invitational All-Tournament Team (2010).
\* Finished 2010 season as the as 88th ranked player on the Top Drawer Soccer's National Top 100 Women.

\* All-ACC Freshman Team (2008).

\* Soccer Buzz Freshman All-American (2008 -Third Team).

\* Soccer Buzz Southeast Region All-Freshman Team (2008).

\* NSCAA Southeast Academic All-Region (2010 - Second Team).

\* Two-time CoSIDA Academic District III Second Team honoree (2009, 2010).

\* All-ACC Academic Team (2009, 2010).

\* Three-time ACC Academic Honor Roll honoree (2008-09, 2009-10, 2010-11).

\* Recipient of the Golden Torch Award at Florida
State for achieving the highest GPA among all female student-athletes during 2009-10 semester.
\* Four-time FSU Dean's List honoree (Fall 2008,

Fall 2009, Spring 2010, Spring 2011).

\* FSU President's List - 4.0 GPA (Spring 2009).

### 2010 HIGHLIGHTS:

\* Started and played in 21 games in 2010.

\* Finished first on the team in assists with seven, shots (55) and shots on goal (28), while tied for the team lead in game-winning goals with three.

\* Ranked second on the team in points with 19 and goals scored (6).

\* Scored the game winning goal in matches against Gonzaga, Arkansas and Miami.

\* Game-winner against Arkansas was her first career golden goal in a 1-0 overtime victory

\* Two multi-point performances on the year including wins over Gonzaga and Mercer - both matches on the road.

\* In the win over Gonzaga, posted the game-winning goal and an assist to Janice Cayman.

\* Against Mercer, all three points came in the second half with a goal and an assist. \* Tied for second on the team with six points during the ACC regular season scoring two goals and adding two assists while taking 18 shots.

\* Record a career-high seven shots three times in matches against Gonzaga, Mercer and Wake Forest. \* Credited with the game-winning assist on

Breezy Hupp's game-winner against Middle Tennessee State in the first round of the NCAA Tournament.

\* Finished the season posting season career-highs for shots, goals, assists, points and game-winning goals.

\* Led all players with 11 shots over four games

### HUSTER'S CAREER-HIGHS

EMINOLE

Points
last: at Mercer, 9/5/10
Goals1 (14 Times)
last: Clemson, 10/7/10
Assists1 (15 Times)
last: Marquette, 11/20/10
Shots7 (Three Times)
last: Wake Forest, 9/30/10
SOG7 (Wake Forest, 9/30/10)

in leading FSU to the Elite Eight of the NCAA Tournament for the sixth year in a row.

\* One of seven Seminoles named to the 2011 ACC All-Academic Team.

#### 2009 HIGHLIGHTS:

\* One of eight Seminoles to finish the season with double-digit points notching 11 points on four goals and three assists.

\* Appeared in 23 games starting 22...played over 1,400 minutes on the pitch.

\* Finished with a shots on goal percentage of .452 as 14 of her 31 shots were fired on net.



## SEMINOLE SENIORS

\* First goal of the season came in the second half against South Alabama, one of five goals scored by the Seminoles in less than nine minutes.

\* Broke a scoreless tie against Penn State scoring the game's first goal in the 58th minute of play.

\* Scored the first goal in FSU's 3-2 victory over Boston College - three career goals against the Eagles as she scored both goals in a pair of 1-0 victories in 2008.

\* Recorded goals in back-to-back ACC contests scoring the first goal of the game in wins over Boston College and Miami - surpassed her freshman league totals in goals (1) and points (3) over just a two game span.

\* Tallied assists in back-to-back games on the road against Clemson and at home against North Carolina...assisted on the game's first goal in the seventh minute of action to give FSU an early 1-0 lead over UNC - a game won by FSU 3-2 in overtime.

### 2008 HIGHLIGHTS:

\* Named to the All-ACC Freshman Team - one of three Seminole freshmen named to the All-ACC Freshman Team tying a school record set twice before in 2001 and 2005.

\* Started 22 games tallying 1,610 minutes on the field in her first season in Tallahassee...one of only two Seminole freshmen (Ella Stephan) in 2008 to start every game she played.

\* Led all Seminole freshmen in starts and minutes played - played all 90 minutes in nine starts including the final three games of the season.

\* Joined Casey Short as the only two freshmen to start all 10 ACC regular season games...registered 1,276 minutes in league play to pace all first year players.

\* First collegiate point came on an assist in a 4-1 win over Penn State...notched her first career game-winning assist the following game against Connecticut.

\* Recorded assists in three straight games in wins over Penn State, Connecticut and Florida International.

\* Scored first collegiate goal in FSU's 5-0 win over the Golden Panthers.

\* Finished the year with two multi-point games tying a career-high with three points on a goal and an assist in wins versus FIU and Florida Gulf Coast.

\* Tied for second on the team with two gamewinning goals and tied for fourth with two gamewinning assists...both game-winning goals came against Boston College in a pair of 1-0 victories over the Eagles.

\* Finished the ACC regular season with three points on a goal and an assist...assisted on the first goal of the game in a 5-2 victory over Duke.

\* Fired 34 shots on the year including a careerhigh five against FGCU. \* Started all four games in the Seminoles' postseason run to the NCAA Quarterfinals...played all 90 minutes in the final three postseason games.

\* Provided the game-winning goal in a 1-0 victory over Boston College in the third round...scored the lone goal in the 65th minute, her second game-winner of the season and second against the Eagles.

\* Finished the NCAA Tournament with five shots including three shots on goal.

### U.S. NATIONAL TEAM:

\* Invited to U.S. U-23 National Team camp April 18-25, 2010 at Oregon State...played in a pair of friendly matches including starting and playing all 90 minutes against the University of Portland.

\* Member of the U-23 squad that participated in the Four Nations Tournament in Leicester, England, July 7-12, 2010...helped the U.S. to tournament victory posting a 2-1-0 record...saw playing time against England and Norway.

\* Invited to U-23 camp in December of 2010 at the Home Depot Center and then again on April 24-May 1, 2011 and May 15-21, 2011

\* Participated with the U-23's at the Three Nations Tournament in Falun, Sweden, June 12-22, 2011.

### ODP:

\* A Region II ODP member from 2003-2007. \* Played with the SYL ODP National Select team for four years.

### CLUB:

\* Captured the Super Y League North American Championship in 2007 with Ohio Elite Soccer Academy. \* Member of the All-North American final select team in 2007.

\* Played with the Boston Renegades of the W-League during the summer of 2008 and 2009.

\* Played with the Colorado Rush of the W-League during the summer of 2010.

### HIGH SCHOOL:

\* Named an NSCAA/adidas Youth All-American in 2006 and 2007.

\* Led Saint Ursula Academy to the 2007 High School State Championship defeating Strongsville 2-1 in the finals...connected on the game-winner in the 75th minute to give Saint Ursula the lead for good.

\* Earned first team All-State in 2007.

\* A three-time All-GGCL First Team and a twotime All-Southwest Ohio honoree.

\* Named a top 50 recruit by Soccer Buzz.

\* NSCAA Scholar All-America accolades in 2007.

\* Named GGCL Scholar Athlete in 2007 while garnering All-Southwest Scholar accolades from 2005-2007.

\* Earned first honors every quarter in high school and participated in the honors and AP programs at Saint Ursula.

\* Member of the Spanish Honor Society for two years and the GAA (Girls' Athletic Association) Club for four years.

### PERSONAL:

\* Daughter of Steve and Laura Huster.

\* Major is exercise science.

OVER	ALL CA	REER					
	MP/MS	SHOTS	GOALS	ASSISTS	POINTS	GWG	GWA
2008	22/22	34	4	5	13	2	2
2009	23/22	31	4	3	11	0	0
2010	21/21	55	6	7	19	3	1
TOTAL	66/65	120	14	15	43	5	3
100	0 4 4 T 0	01111					
ACC (	GAMES	ONLY					
	MP/MS	SHOTS	GOALS	ASSISTS	POINTS	GWG	GWA
2008	10/10	13	1	1	3	1	0
2009	10/10	13	2	2	6	0	0
2010	10/10	15	2	2	6	1	0
TOTAL	30/30	41	5	5	15	2	0
NICA	TOUD		N 1775				
NCAA	A TOUR	NAME	NI				
	MP/MS	SHOTS	GOALS	ASSISTS	POINTS	GWG	GWA
2008	4/4	5	1	0	2	1	0
2009	4/3	4	0	0	0	0	0
2010	4/4	11	0	2	2	0	1
TOTAL	12/11	20	1	2	4	1	1

2003, 2005, 2006, 2007 COLLEGE CUP ~ 2009 ACC REGULAR SEASON CHAMPS

## SEMINOLE SENIORS

geminole

SOCCE

## 23 · TONI PRESSLEY



**CLASS:** SENIOR

HOMETOWN: MELBOURNE, FL

LAST SCHOOL: WEST SHORT HS

**HEIGHT:** 5-10

### **POSITION: DEFENDER**

### ACCOLADES:

(L)

Z

Σ

(L)

C/I

\* Soccer America MVP: First-Team All-American (2010).

\* TopDrawerSoccer.com Team of the Season -Third Team (2010).

\* NSCAA All-American Fourth Team (2010). \* NSCAA Southeast Region First Team honors

(2010); Second Team honors (2009). \* All-ACC First Team (2010); All-ACC Second Team (2009).

\* MAC Hermann Trophy Watch List candidate (2010).

\* Ranked as high as No. 41 on the Top Drawer National Top 100 Women (2010).

\* Soccer America Preseason All-American (2010).
\* Weekly honors: TDS Team of the Week (11/15/10); ACC Player of the Week (9/22/09); Soccer America Team of the Week (9/22/09).

### 2010 HIGHLIGHTS:

\* One of a school record seven Seminoles named to the All-ACC first or second team.

\* Started 22 games for the Seminoles in 2010.

\* One of six Seminoles that started and played in every game during the regular season and NCAA Tournament.

\* Finished the season tied for a team-high three game-winning goals netting the winning goals against Mercer, Boston College and USF.

\* Helped lead the Seminoles to the top-ranked defense in the ACC during the regular season allowing a league-low five goals against conference foes and 14 goals during the regular season.

\* Leader of a defensive unit that opened the season posting three consecutive shutouts only the second time it has happened in school history.

\* Part of a defensive unit that posted an ACCbest 13 shutouts including a league best six shutouts in ACC play en route to a conference best 0.49 goal against average in ACC action.

\* For the second straight year finished the season with double-digit points (10) on four goals and two assists.

\* Made the most of her shot selection taking just

19 shots with 12 shots on goal.

\* Recorded the highest SOG percentage on the team at .632 among Seminole players with at least 20 starts.

\* Tied for fifth on the team in goals with four which tied a season-high (set in 2008 as a freshman).

\* Finished her junior season with 1966 minutes on the pitch for the third-most minutes played on the team.

\* The final GWG of the season came in the second round of the NCAA Tournament against USF - connecting on a penalty kick to advance FSU into the third round for the sixth straight year.

\* Credited with an assist (to Breezy Hupp) in the home opener against Stetson.

### 2009 HIGHLIGHTS:

\* Started all 25 games for the Seminoles in the backline tallying over 2300 minutes on the pitch as a sophomore...one of five Florida State players to start every game in 2009.

\* Led all Seminole defenders with 10 points scoring two goals and six assists...set season-highs for points and assists while tying a season-high for game-winning goals.

\* Finished the season with five assists more than her total from her freshman campaign.

\* Part of a defensive unit that opened the season posting three consecutive shutouts while allowing just seven shots through the first three games including just three shots on goal...the three shutouts to open the season marked the first time it had happened in school history.

\* Part of a defensive unit that posted consecutive shutouts in the ACC Tournament for just the second time in school history.

\* Recorded first multi-assist game of the season with two in FSU's victory over South Alabama... the first assist went down as her first career gamewinning assist...doubled her career assist total in just one game (had just one assist all of 2008).

\* Assisted on the game-winning goal in a 4-1 victory over Washington State...her second game-

### PRESSLEY'S CAREER-HIGHS

Points 3 (Mississippi Valley St, 11/14/08)
Goals 1 (10 Times)
last: USF, 11/14/10
Assists2 (Twice)
last: UAB, 9/13/09
Shots
SOG4 (Virgina Tech, 09/28/08)

winning assist of the season.

\* Added to her season assist total with her second, two-assist game of the season in FSU's 8-0 win over UAB...second on the team with six assists. \* Scored her first goal of the season, a golden goal in FSU's 1-0 overtime victory at Florida...led the team in shots with three against the Gators as all three shots were fired on goal - game-winner was the first of the season and second of her career. \* Completed the scoring against California in the second round of the NCAA Tournament scoring on a header off a corner in the 74th minute - sec-

2008 HIGHLIGHTS:

ond goal of season.

\* Appeared in all 23 games for Florida State in her first season with the Seminoles...made four starts on the year including her first collegiate start at home against Florida International.

\* Netted her first collegiate goal against the Golden Panthers scoring on a header in the 66th minute...finished the game with a season-high six shots in 57 minutes of action.

\* Earned back-to-back starts on the road in Auburn against the Tigers and South Carolina.

\* Ranked third on the team in shots with 45, while finishing the year with nine points on four goals and an assist.

\* Scored in consecutive games for the first time in her career posting goals against Wake Forest and Duke...registered the game-winner against the Demon Deacons as her header in the 32nd minute made ESPN's Top 10 Plays.

\* Played in all 10 ACC regular season games posting a pair of goals, while taking 13 shots.

\* Saw significant time in all four games in the Seminoles' postseason run to the NCAA Quarterfinals.

\* Recorded a career-high three points on a goal and an assist, her first multi-point game of her career, in a first round victory over Mississippi Valley State...played a season-high 62 minutes against the Devilettes.

\* Set the offensive tempo for FSU in the second



half against Boston College in the third round taking three of the first four shots before Tori Huster connected on the game-winner in the 65th minute.

### U.S. NATIONAL TEAM:

\* Member of the U-17 and U-18 U.S. National Teams...invited to participate in the U-20 camp in Chula Vista, Calif., in 2009.

\* Member of the 2009 U-20 squad that played in the 10 Nations Tournament in LaManga, Spain played in all three games with two starts.

\* Called into U-20 training camp in late May of 2009 in Carson, Calif.... participated in U-20 camp at the University of Colorado in July of 2009.

\* Participated in U-20 camp at the University of Colorado in July of 2009...guided the U.S. to a 2-0-0 record in a pair of friendly competitions against the Canadian U-20 team...scored two goals in an 8-0 victory over Canada - one of two players to score twice for the U.S.

\* Called into camp with the U-20 squad in Sunrise, Fla., in late December of 2009.

\* Member of the U.S. U-20 team that captured gold at the CONCACAF Qualifier thus earning an automatic berth in the FIFA World Cup... played every minute of every game in the tournament as a member of Team USA's backline.

\* Led the U.S. U-20 squad to the Four Nations Cup title in La Manga, Spain in February of 2010...started and played all 90 minutes as the U.S. went 2-0-1.

\* Participated in U-20 training camp in Gainesville, Fla., from March 14-21, 2010, in Carson, Calif., from April 11-17, 2010 and in German in early June in preparation for the FIFA World Cup. \* Member of the U.S. U-20 squad that made it to the quarterfinals of the 2010 FIFA World Cup...started all four matches and played every minute...registered an assist in a 5-0 victory over Switzerland.

\* Invited to U-23 camp twice in 2011 - April 24-May 1 and May 15-21 - both in California.

\* Participated with the U-23's at the Three Nations Tournament in Falun, Sweden, June 12-22, 2011.

### ODP:

\* Region III pool member for three years (2006-2008)

\* Leading scorer in the Region III league in 2006 and 2007.

\* Member of the Florida ODP team in 2006 and 2007.

### CLUB:

\* Participated with Space Coast United.

\* Played with the Boston Renegades of the W-League during the summer of 2008 and with the Washington Freedom of the W-League during the summer of 2009.

#### HIGH SCHOOL:

\* Team captain at West Shore Jr/Sr High School as a senior leading her team to the Class 3A Regional finals.

\* Named a 2008 PARADE All-American


\* Garnered a spot on the NSCAA/adidas Youth All-America Team and received first team All-Space Coast honors in 2007.

\* Competed on the track and field team at West Shore claiming a district and regional championship in 2005 as a member of the 4x100m relay while winning the 2007 district championship in the shot put.

\* Named a top 50 recruit by Soccer Buzz.

#### PERSONAL:

- \* Daughter of Diane Sedlak
- \* Major is criminology, minor in sociology.



### OVERALL CAREER

20 20

	MP/MS	SHOTS	GOALS	ASSISTS	POINTS	GWG	GWA
008	23/4	45	4	1	9	1	0
009	25/25	31	2	6	10	1	2
010	22/22	19	4	2	10	3	0
TOTAL	70/51	95	10	9	29	5	2
	GAMES	ONIX					

	MP/MS	SHOTS	GOALS	ASSISTS	POINTS	GWG	GWA
2008	10/1	13	2	0	4	1	0
2009	10/10	9	0	1	1	0	0
2010	10/10	8	1	0	2	1	0
TOTAL	30/21	30	3	1	7	2	0
NCA	A TOUR	NAME	NT				
	MP/MS	SHOTS	GOALS	ASSISTS	POINTS	GWG	GWA
2008	4/0	12	1	1	3	0	0
2009	4/4	(	1	0	2	0	0
2007	4/4	6	1	0	2	0	0

3

2

8

1

2003, 2005, 2006, 2007 COLLEGE CUP ~ 2009 ACC REGULAR SEASON CHAMPS

12/8

20

TOTAL

0

(1)

Ζ

2

0

ŋ

S

# **SEMINOLE SENIORS 3 - CASEY SHORT**



**CLASS:** SENIOR

HOMETOWN: NAPERVILLE, IL

LAST SCHOOL: NAPERVILLE CENTRAL HS

**HEIGHT:** 5-6

### **POSITION: MIDFIELDER**

### ACCOLADES:

\* All-ACC Second Team (2010).

\* All-ACC Academic Team (2010). \* Three-time ACC Academic Honor Roll honoree

(2008-09, 2009-10, 2010-11).

\* NSCAA Southeast Academic All-Region First Team (2010).

\* All-ACC Freshman Team (2008).

\* Soccer America Freshman All-American Second Team (2008).

\* Soccer Buzz Southeast Region All-Freshman Team (2008).

\* Finished 2010 season as the as 87th ranked player on the Top Drawer Soccer's National Top 100 Women.

\* School's all-time leader in assists in ACC play with 10.

\* FSU's Dean's List (Fall 2008, Spring 2009, Fall 2009, Spring 2010, Fall 2010, Spring 2011)

### 2010 HIGHLIGHTS:

\* One of a school record seven Seminoles named to the All-ACC first or second teams.

\* Also one of a school record seven Seminoles named to the ACC Academic Team.

\* One of six Seminoles to start every game during the regular season and NCAA Tournament..

\* Tallied 1839 minutes on the pitch, which was the fourth most of any Seminole.

\* Ranked third on the team in shots (38), shots on goal (18) and goals (5).

\* Finished the season fourth on the team in assists (3).

\* Recorded season-highs in points (13) and goals with five.

\* Led Florida State in the season opener vs. Washington State with four shots including three shots on goal.

\* Scored her first goal of the 2010 season in the 6-0 victory over Stetson victory.

\* Tallied two multi-goal games on the year scoring twice at NC State and against Middle Tennessee State in the first round of the NCAA Tournament.

\* One of her two goals against NC State went

down as the game-winner her only GWG of the season.

\* Assisted on Kassey Kallman's goal in the 89th minute to push FSU into overtime against rival Florida in Tallahassee.

\* Delivered an assist to Janice Cayman against No. 3 Maryland, while notching her third assist of the season on a goal by Tori Huster in the 3-0 victory over Clemson.

\* Recorded a career-high six shots in a 4-1 win at NC State.

\* Tied for second on the team with six points during the ACC regular season scoring two goals and adding two assists while taking 17 shots.

\* Two goals against Middle Tennessee State in the first round of the NCAA Tournament served as her first goals in postseason play.

### 2009 HIGHLIGHTS:

\* Made her first appearance of the season against UAB; started the second half and played 15 minutes...missed the first six games of the season due to injury.

\* First start of the season came in the ACC opener at home against Maryland

\* Finished the season appearing in 13 matches, while making seven starts.

\* Tallied assists in her first three ACC games in wins over Maryland, Boston College and Miami - notched the game-winner against the Hurricanes...dating back to her freshman campaign recorded assists in six of her last seven conference games.

\* Assist against Miami made her the all-time leader at FSU for assists in ACC play with her eighth - a feat performed in just 13 career ACC games.

\* Nine of her 11 career assists have come against league opponents.

\* Played in all three games in the ACC Tournament in Cary making two starts...finished the tournament with four shots, one on goal and one assist, while playing a tournament-high 65 minutes in the finals against North Carolina.

\* Started FSU's first round NCAA Tournament match-up against SE Louisiana - recorded two

### SHORT'S CAREER-HIGHS

Seminole

OCC

Points
last: Middle Tennessee St., 11/12/10
Goals2 (Three Times)
last: Middle Tennessee St., 11/12/10
Assists1 (14 Times)
last: at Maryland, 10/28/10
Shots 6 (at NC State, 10/17/10)
SOG3 (Five Times)
last: at Boston College, 10/31/10

shots including a shot on goal in 44 minutes of action.

\* Brought the Seminoles back from a one-goal, second-half deficit in the third round against Texas A&M...recorded her fifth assist of the season finding Lauren Switzer on a header off a long pass to the far post to even the game at a goal a piece.

\* Finished the season ranked sixth in the ACC in assists per game (0.40).

### 2008 HIGHLIGHTS:

\* One of three Seminole freshmen named to the All-ACC Freshman Team tying a school record set twice before in 2001 and 2005.

\* Appeared in 23 games making 18 starts while playing over 1,500 minutes in her first collegiate season.

\* One of three freshmen to play in every game... joined Tori Huster as the only two freshmen to start all 10 ACC regular season games.

\* Finished her freshman campaign with 10 points on two goals and six assists.

\* Tied for third on the team in assists and fifth in shots with 39.

\* Five of her six assists came in league play, tying the single-season school record for assists during the ACC regular season with Sarah Wagenfuhr... went a stretch of recording an assist in three straight games.

\* Tied for third in assists (5) and assists per game (0.50) in the ACC in conference games only.

\* Got her collegiate career off to a fine start scoring two goals in 45 minutes of action on opening day against UCF..became just the third Seminole freshman to score a goal on opening day while her point total was the second most all-time among Seminole freshmen.

\* Recorded a season-high five shots on the road against Connecticut...matched that mark with five shots on the road at Maryland.

\* Notched her first career assist finding Sanna Talonen for her second goal of the game in the 64th minute against the Huskies.

\* Tallied her first assist in league play finding Ra-



chel Lim for the game's first goal in a 3-1 victory over Virginia Tech.

\* Found Talonen for the equalizer against North Carolina to erase a two-goal deficit on the road against the Tar Heels.

\* Earned her first career game-winning assist finding Tiffany McCarty for a goal against Miami...finished the season tied for second on the team with three game-winning assists...posted consecutive game-winning assists against Duke and Clemson.

\* Finished the season starting 18 consecutive games averaging 73 minutes of action during that stretch...played every minute in two consecutive games (Maryland, Boston College) and four overall.

\* Started all four games in the Seminoles' postseason run to the NCAA Quarterfinals averaging more than 70 minutes of action during the NCAA Tournament.

\* Played all 90 minutes in the quarterfinals at Notre Dame - led the team with three shots.
\* Wrapped up the postseason tournament with 10

shots including five shots on goal.

### U.S. NATIONAL TEAM:

\* Pool player for the U-14 U.S. National Team... participated with the U-15, U-16, U-17 and U-18 U.S. National Teams...participated in the U-20 camp in Chula Vista, Calif., in 2009.

\* Member of the 2009 U-20 squad that played in the 10 Nations Tournament in LaManga, Spain - started all three games for Team USA tallying three points on a goal and an assist...scored the only goal in a 1-1 tie against France.

\* Led the U.S. U-20 team to a 1-0-1 record during a two-game road trip in Germany in June of 2009...played in both games against England and Germany.

\* Participated in U-20 camp at the University of Colorado in July of 2009...guided the U.S. to a 2-0-0 record in a pair of friendly competitions against the Canadian U-20 team.

\* Called into camp with the U-20 squad in Sunrise, Fla., in late December of 2009.

\* Member of the U.S. U-20 team that captured gold at the CONCACAF Qualifier thus earning an automatic berth in the FIFA World Cup... started two matches for the U.S. playing the full 90 minutes against Trinidad & Tobago and getting the starting nod in the finals against Mexico.

\* Led the U.S. U-20 squad to the Four Nations Cup title in La Manga, Spain in February of 2010...started two matches, while appearing in all three.

\* Participated in U-20 training camp in Gainesville, Fla., from March 14-21, 2010, in Carson, Calif., from April 11-17, 2010 and in German in early June in preparation for the FIFA World Cup... registered an assist in a friendly match against the University of Florida.

\* Member of the U.S. U-20 squad that made it to the quarterfinals of the 2010 FIFA World Cup... started the quarterfinal match against Nigeria and played 65 minutes.

\* Invited to U-23 camp twice in 2011 - April 24-May 1 and May 15-21 - both in California.

\* Participated with the U-23's at the Three Nations Tournament in Falun, Sweden, June 12-22, 2011.

### CLUB:

\* Participated with the Chicago Magic '89-'90 squad.

\* Played with the Chicago Red Eleven of the W-League during the summer of 2009.

#### HIGH SCHOOL:

\* 2008 PARADE All-American...two-time NSCAA/adidas Youth All-American.

\* Four-time Illinois state cup champion...former Chicago Tribune Toyota Athlete of the Week.

\* Top rated soccer recruit in 2008 as ranked by the Chicago Sun Times.

\* Two-time state champion in the 800m run and a state champion in the 400m dash.

\* Garnered 4.0 High Honor Roll accolades since her freshman year at Naperville Central...named an Illinois State Scholar.

\* Named a top 25 recruit by Soccer Buzz.

#### PERSONAL:

\* Daughter of Kerrwin and LeeShelle Short. \* Major is criminology, minor in sociology.





OVEF	ALL CA	REER					
	MP/MS	SHOTS	GOALS	ASSISTS	POINTS	GWG	GWA
2008	23/18	39	2	6	10	0	3
2009	13/7	14	0	5	5	0	1
2010	22/22	38	5	3	13	1	0
TOTAL	58/47	91	7	14	28	1	4
	CALATC	ONIN					
ACC	GAMES						
	MP/MS	SHOTS	GOALS	ASSISTS	POINTS	GWG	GWA
2008	10/10	14	0	5	5	0	3
2009	4/4	7	0	3	3	0	1
2010	10/10	17	2	2	6	1	0
TOTAL	24/24	38	2	10	14	1	4
NCA	A TOUR		NT				
INCIU				A COLOTO	DODITO	OWO	CIV/A
	· ·			A551515	POINTS	GWG	
2008	4/4	10	0	0	0	0	0
2009	4/1	3	0	1	1	0	0
2010	4/4	7	2	0	4	0	0
TOTAL	12/9	20	2	1	5	0	0
2010	4/4	7	0 0	ASSISTS 0 1 0 1 1	<b>POINTS</b> 0 1 4 5	0 0	<b>GWA</b> 0 0 0 <b>0</b>

Un.

17

## SEMINOLE SENIORS

geminole

SOCCE

### 17 · ELLA STEPHAN



**CLASS:** SENIOR

HOMETOWN: INDIAN HARBOUR BEACH, FL

LAST SCHOOL: SATELLITE HS

HEIGHT: 5-7

### POSITION: DEFENDER

### ACCOLADES:

\* NSCAA Southeast Academic All-Region (2010 - Second Team).

\* Three-time ACC Academic Honor Roll honoree (2008-09, 2009-10, 2010-11).

\* Soccer Buzz Southeast Region All-Freshman Team (2008).

\* Weekly honors: ACC Player of the Week (10/27/09); Soccer America Team of the Week (10/26/09); TopDrawerSoccer.com Team of the Week (10/26/09); NSCAA Player of the Week (10/28/09).

\* FSU Dean's List (Fall 2009, Spring 2010, Fall 2010).

\* FSU President's List - 4.0 GPA (Spring 2008).

### 2010 HIGHLIGHTS:

\* Participated in 20 matches, starting 18 as a junior in 2010

\* Totaled 1,272 minutes on the pitch.

\* Scored her first and only goal of the season in the Seminoles big win against Marquette in the Sweet 16 to advance FSU into the NCAA Tournament Elite Eight for the sixth year in a row.

\* Started in the ACC Tournament first round game against Wake Forest and was credited with an assist on FSU's lone goal.

\* Finished the season with three points on a goal and an assist, while recording six shots including three on goal.

\* Helped lead the Seminoles to the top ranked defense in the ACC during the regular season allowing a league-low five goals against conference foes and 14 goals during the regular season.

\* Leader of a defensive unit that opened the season posting three consecutive shutouts only the second time it has happened in school history.

\* Part of a defensive unit that posted an ACC best 13 shutouts including a league best six shutouts in ACC play en route to a conference best 0.49 goal against average in ACC action.

\* Her goal in the postseason against Marquette marked the second straight year that she has recorded a goal in the NCAA Tournament. \* Started all four games in the NCAA Tournament and the last 12 played by the Seminoles dating back to the 2008 season.

### 2009 HIGHLIGHTS:

\* Played in 16 games making 14 starts after missing the first half of the season due to injury.

\* Finished her sophomore campaign establishing career-highs for points, goals, assists, shots, game-winning goals and game-winning assists.

\* Tallied seven points on three goals and one assist in over 1300 minutes of action.

\* Had a career night recording her first collegiate goal and assist in the season opener against Jacksonville...picked up an assist on Becky Edwards first goal of the evening and scored the first goal of the second half.

\* Returned to the starting line-up at Duke tallying a season-high 110 minutes on the pitch in a scoreless tie against the Blue Devils.

### STEPHAN'S Career-Highs

Points	
Goals	1 (Four Times)
last: M	arquette, 11/20/10
Assists	
last: W	ake Forest, 11/3/10
Shots	
last: So	outheastern Louisiana, 11/13/09
SOG	2 (at Duke, 10/11/09)

\* Tied a career-high with two shots against Duke as both shots were on goal...marked her first career shots against an ACC opponent.

\* First career game-winning goal came in FSU's double-overtime victory over North Carolina... scored the golden goal on a header off a corner with 12 seconds remaining in double overtime to complete the Seminoles come-from-behind victory at home.

\* Goal against UNC was her first career point against a league opponent.

\* Finished the season playing every minute of every game after returning to the starting line-up against Duke on Oct. 11.

\* Part of a defensive unit that posted consecutive shutouts in the ACC Tournament for just the second time in school history.

\* Scored her third goal of the season in a 4-1 victory over SE Louisiana in the first round of the NCAA Tournament...scored on a header off a corner.



## **SEMINOLE SENIORS**

### 2008 HIGHLIGHTS:

\* Ranked fourth on the team in minutes played with 1,820 averaging over 86 minutes a game.

\* Played every minute in 14 of 21 starts as a freshman including a season-high 110 minutes twice against South Carolina and Virginia Tech in the ACC Tournament.

\* One of only two Seminole freshmen (Tori Huster) in 2008 to start every game she played.

\* Led all FSU freshmen in minutes played and second in games started.

\* Part of a defensive unit that put together four consecutive shutout victories in league play for the first time in school history.

\* Seminole defense finished the season ranked ninth nationally in shutout percentage and 18th in goals against average.

\* Helped Florida State lead the ACC in fewest goals allowed with 15, while ranking second in goals against average (0.63) and shutouts (14)...14 shutouts tied the school record set in 2006.

\* Limited the opposition to a goal or less in 18 of 23 games.

\* First shot of her career came in the opening round of the ACC Tournament in the final minutes of the second overtime against Virginia Tech...finished the year with three shots.

\* Started all four games in the Seminoles' postseason run to the NCAA Quarterfinals...played all 90 minutes in the first three games of the tournament.

\* Recorded a season-high two shots in the Seminoles' third round match-up against Boston College.

\* Led a Florida State defense that opened NCAA Tournament play by posting three consecutive shutouts for the second year in a row - tied the school record for shutouts in postseason play.

\* Arrived on campus in January of 2008 enrolling at FSU for the spring semester.

### U.S. NATIONAL TEAM:

\* Member of the U.S. U-17 National Team in 2006 earning a starting spot in a friendly against Argentina's World Cup team in Argentina.
\* 2008 U-20 National Team pool member.
\* Competed with the U-20 team at the Four Na-

\* Competed with the U-20 team at the Four Nations Tournament in LaSerena, Chile in February of 2008...started against Chile and played all 90 minutes in a 5-1 victory for the United States. \* Member of the U.S. U-23 National Team that

traveled to play a pair of matches in England in July of 2009.

### ODP:

\* Started for the ODP Region III team in 2004 and 2005.

### CLUB:

\* Played with Space Coast United...named cocaptain and member of the state champion squad in 2007.

\* Started for the Cocoa Expos of the W-League in 2006...co-captain of the Indialantic Force state champion team in 2005 and 2006.

\* Continued her W-League experience playing for the Boston Renegades in the summer of 2008... earned a spot on the W-League Team of the Week for her defensive performance against Jersey in week one.

\* Played for the Pali Blues of the W-League during the summer of 2009 and 2010...named to the W-League Team of the Week in 2009 as a member of the Blues for the second time in her career.

### HIGH SCHOOL:

\* 2007 & 2008 PARADE All-American...named to the 2008 Central Florida All-Area Soccer Team. \* Earned NSCAA/adidas High School All-America and All-Region honors in 2007...garnered NSCAA/adidas Youth All-American accolades in 2006 and 2007...as a senior (2006-07) at Satellite was named Gatorade Player of the Year, All-Space Coast Player of the Year, NSCAA/adidas High School Player of the Year and received the Wendy's High School Heisman Award...five-time All-Space Coast Team honoree while earning a spot on the All-State second team in 2005.

\* Six-year varsity starter for Satellite High...served as captain guiding her squad to the state champi-

OVEF	ALL CA	REER					
	MP/MS	SHOTS	GOALS	ASSISTS	POINTS	GWG	GWA
2008	21/21	3	0	0	0	0	0
2009	16/14	9	3	1	7	1	1
2010	20/18	6	1	1	3	0	0
TOTAL	57/53	18	4	2	10	1	1
ACC	CANATS	ONIX					
ACC	GAMES						
	MP/MS	SHOTS	GOALS	ASSISTS	POINTS	GWG	GWA
2008	8/8	0	0	0	0	0	0
2009	8/6	5	1	0	2	1	0
2010	10/10	4	0	0	0	0	0
TOTAL	26/24	9	1	0	2	1	0
NICA			NTT.				
NCA	A TOUR	INAME	NI				
	MP/MS	SHOTS	GOALS	ASSISTS	POINTS	GWG	GWA
2008	4/4	2	0	0	0	0	0
2009	4/4	2	1	0	2	0	0
2010	4/4	1	1	0	2	0	0
TOTAL	12/12	5	2	0	4	0	0

#### onship in 2007.

\* 2005 National Latin Examination Magna Cum Laude...2007 Brevard Public Schools Award of Excellence.

\* Named a top 25 recruit by Soccer Buzz.

### PERSONAL:

- \* Daughter of Cassie Hefenfinger.
- \* Majoring in nutrition.





14 · TIFFANY MCCARTY



**CLASS:** REDSHIRT JUNIOR

HOMETOWN: LAUREL, MD

LAST SCHOOL: ST. JOHN'S COLLEGE

HEIGHT: 5-4

**POSITION:** FORWARD

### ACCOLADES:

\* MAC Hermann Trophy Watch List (2010).

\* Top Drawer Soccer Preseason Top 100 Women - ranked #9 overall (2010).

\* ACC Offensive Player of the Year (2009).

\* NSCAA First Team All-American (2009); Soccer America First Team MVP (2009); TopDrawerSoccer.com First Team, Team of Season (2009). \* MAC Hermann Trophy Semifinalist (2009).

\* All-ACC First Team (2009).

\* ACC All-Tournament Team (2009).

\* ACC Freshman of the Year (2008).

\* NSCAA Southeast All-Region First Team (2009); Second Team (2008)

\* NSCAA Freshman All-American First Team (2008); Soccer America Freshman All-American First Team (2008); TopDrawerSoccer.com All-Rookie First Team (2008); Soccer Buzz Freshman All-American First Team (2008).

\* Soccer Buzz National Freshman of the Year Finalist (2008).

\* Soccer Buzz Southeast All-Region Freshman of the Year (2008).

\* Soccer Buzz Southeast Region All-Freshman Team (2008).

\* All-ACC Freshman Team (2008).

\* ACC All-Academic Team (2009).

\* ACC Academic Honor Roll (2008-09, 2009-10). \* ESPN's All-Decade Girls' Soccer Team (2009).

\* Weekly honors: ACC Player of the Week (9/29/09, 10/20/09); NSCAA National Player of the Week (9/30/09); Soccer American National Team of the Week (8/25/08, 9/29/09); TDS Team of the Week (8/31/08, 9/28/09, 10/19/09); Soccer Buzz Team of the Week (8/25/08, 10/13/08); SoccerFLA.com Player of the Week (8/31/08).

### 2010 HIGHLIGHTS:

\* Received a redshirt due to injury.

### 2009 HIGHLIGHTS:

\* Finished the season as the ACC leader in goals (17) and goals per game (0.68)...ranked second in

points with 41 (17G, 7A).

\* Ranked nationally in goals per game (23rd) and points per game (26th).

\* Started all 25 games in 2009 playing over 1,800 minutes on the pitch.

\* Became the second Seminole in school history to be named ACC Offensive Player of the Year joining Mami Yamaguchi who won the award in 2007.

\* Became just the second player in the ACC to win POY honors a year after being named Freshman of the Year (North Carolina's Lindsay Tarpley 2002-03).

\* Seventeen goals tied for the fourth most in a single-season at Florida State.

\* Partnered with Jessica Price as the fifth duo in school history to record double-digit goals in a single-season...combined with Price to score 33 goals in 2009, second highest scoring combination in one season in school history.

\* With 11 goals as a freshman and 17 as a sophomore, became the fourth Seminole to record double-digit goals in back-to-back seasons (Cindy Schofield, Selin Kuralay and Sanna Talonen).

\* FSU Single-season record holder for points in ACC play with 20 (8G, 4A)...FSU's all-time career leader in points in ACC contests as she has 31 points on 12 goals and 7 assists in just two seasons...12 career goals in ACC play ranks tied for first all-time.

\* Tied for 5th place all-time at FSU for career goals (28) and tied for seventh place with 69 points.

\* Had a career night against Clemson establishing a career-high in points (6) while tying career-highs for goals (2) and assists (2).

\* Four multi-goal games on the year scoring two goals in wins over Washington State, UAB, Clemson and Virginia Tech - second all-time at FSU with seven career multi-goal games.

\* Very accurate in her shot selection in 2009 as she led the team in SOG% at .716...eight times in 2009 shots she recorded in a game were all on goal...recorded a season-high six shots twice (vs.

### McCARTY'S CAREER-HIGHS

Seminole

SOCCE

Points
Goals2 (Seven Times)
last: at Virginia Tech, 11/1/09
Assists
last: at Clemson, 10/15/09
Shots
SOG4 (Five Times)
last: Texas A&M, 11/20/09

Jacksonville & Texas A&M).

\* Opened ACC play with eight points on three goals and two assist in wins over Maryland, Boston College and Miami...scored the first goal in a 2-1 victory over Maryland, assisted on the gamewinner against the Eagles, posted a goal and an assist in a win over the Hurricanes - finished league play with 20 points on 8 goals and 4 assists.

\* Scored a goal against Duke in a first round victory in the ACC Tournament.

\* Added her third game-winning assist on the year as she found Jessica Price for a goal as FSU defeated Texas A&M in double overtime in the third round of the NCAA Tournament...finished the postseason with three points scoring a goal in a second round victory over California.

#### 2008 HIGHLIGHTS:

\* ACC Freshman of the Year - first Seminole in school history to win top freshman honors in the league

\* Named to the All-ACC Freshman Team - one of three Seminole freshmen named to the All-ACC Freshman Team tying a school record set twice before in 2001 and 2005.

\* Recorded an outstanding freshman campaign leading the team in shots (73) and shots on goal (39), while ranking second in points (28) and goals (11) in 20 starts...tied for second on the team with two game-winning goals.

\* Ranked in the top 10 in the ACC in shots (3rd), shots per game (3rd), points (6th), points per game (7th), goals (7th) and goals per game (7th).

\* Led all freshmen in the ACC in goals, goals per game, shots, shots per game, points and points per game.

\* Set the freshman school record for shots in a season, ranked third in points and goals.

\* Tallied a career-high five points on two goals and an assist in just the second game of the season and on her first collegiate road trip in a 4-1 victory over Penn State.

\* Matched her career-high in points with two goals and an assist in a win at home against Duke.

## **SEMINOLE JUNIORS**

\* Tallied four multi-point performances on the year including three two-goal games.

\* Registered a career-high two assists including her first game-winning assist in a 5-2 come-frombehind victory in the regular season finale at NC State.

\* Credited with game-winning goals against Miami and Mississippi Valley State in the first round of the NCAA Tournament.

\* Notched a career-high eight shots in a regular season victory over Virginia Tech.

\* Started all four games in the Seminoles' postseason run to the NCAA Quarterfinals.

\* Scored the first goal of the postseason for Florida State in a 7-0 victory over Mississippi Valley State...found the back of the net in the seventh minute of action for her first postseason goal... the goal would go down as the eventual gamewinner.

\* Finished the NCAA Tournament with 13 shots including seven shots on goal...averaged 48.5 minutes on the pitch during postseason play.

### U.S. NATIONAL TEAM:

\* Played for the U-16, U-17 and U-18 U.S. National Teams and was the leading goal scorer for the U-16 team in 2006 and the U-17 team in 2007. \* Invited to participate in the U-20 camp in Chula Vista, Calif., in 2009...member of the 2009 U-20 squad that played in the 10 Nations Tournament in LaManga, Spain - played in all three games with two starts.

\* Called into U-20 training camp in late May of 2009 in Carson, Calif...led the U.S. U-20 team to a 1-0-1 record during a two-game road trip in Germany in June of 2009...tallied two goals one each against England and Germany.

\* Participated in U-20 camp at the University of Colorado in July of 2009...guided the U.S. to a 2-0-0 record in a pair of friendly competitions against the Canadian U-20 team.

\* Called into camp with the U-20 squad in Sunrise, Fla., in late December of 2009.

\* Member of the U.S. U-20 team that captured gold at the CONCACAF Qualifier thus earning an automatic berth in the FIFA World Cup... played a full 90 minutes in games vs. Jamaica and Mexico...added a goal in USA's opening round victory over Jamaica...also got the start in the semifinal match against Costa Rica.

\* Led the U.S. U-20 squad to the Four Nations Cup title in La Manga, Spain in February of 2010...played in all three matches as the U.S. went 2-0-1.

\* Participated in U-20 training camp in Gainesville, Fla., from March 14-21, 2010, in Carson, Calif., from April 11-17, 2010 and in German in early June in preparation for the FIFA World Cup.

#### ODP:

\* Member of the Maryland state ODP squad (2002-07) and a member of the Region I Regional Team (2003-07).

\* Captain of the ODP Regional championship team in 2005...helped the Maryland squad to the 2006 ODP national championship.

### CLUB:

\* Striker for the Washington Freedom of the W-League for three seasons in 2007, 2008 and 2009 capturing the league championship in 2007... scored a goal in the championship match against the Atlanta Silverbacks.

\* Played for the Pali Blues of the W-League during the summer of 2011.

\* Earned W-League Team of the Week Honorable Mention honors in 2009.

\* Also played with the Freestate Shooters since 2004...served as captain for the Freestate Shooters in 2007...captured the 2004 Maryland state cup championship, the 2007 Region I Premier League championship and the 2007 US Club Soccer national championship with Freestate.

### HIGH SCHOOL:

\* Finished her high school career at St. John's College as the all-time leading scorer in goals (191) and assists (74)...her 191 goals broke the Washington Metro area (including Washington D.C., Maryland and Virginia) scoring record held by Laurie Schwoy (188 goals).

\* Led the WCAC Conference in scoring for four straight years while guiding St. Johns to two of the last three WCAC Conference Championships.
\* 2008 PARADE All-American...a three-time

OVERALL CAREER							
	MP/MS	SHOTS	GOALS	ASSISTS	POINTS	GWG	GWA
2008	23/20	73	11	6	28	2	1
2009	25/25	67	17	7	41	3	3
2010	R	edshirt Seaso	on				
TOTAL	48/45	140	28	13	69	5	4
	GAMES	ONIV					
ACC							
	, -	SHOTS	GOALS	ASSISTS	POINTS	GWG	GWA
2008	10/9	35	4	3	11	1	1
2009	10/10	24	8	4	20	1	2
2010	R	edshirt Seaso	on				
TOTAL	20/19	59	12	7	31	2	3
NICA	TOUR		NTT				
INCA/	A TOUR						
	MP/MS	SHOTS	GOALS	ASSISTS	POINTS	GWG	GWA
2008	4/4	13	1	0	2	1	0
2009	4/4	10	1	1	3	0	1
2010	R	edshirt Seaso	on				
TOTAL	8/8	23	2	1	5	1	1

NSCAA/adidas High School All-American and a two-time NSCAA/adidas Youth All-American... NSCAA/adidas South Regional All-American (2005-07) and State Player of the Year in the District of Columbia (2005-07)...named Gatorade Player of the Year in the District of Columbia in 2005, 2006 and 2007.

\* Was also a stand out track star at St. Johns College High School competing in a combination of sprint, hurdle and jump events.

\* Named a top 25 recruit by Soccer Buzz.

\* Earned first quarter achievement with honors (2004-05) and third quarter achievement with honors (2006-07)...was awarded achievement with honors in 2007.

### PERSONAL:

- \* Daughter of Vinson and Gloria McCarty.
- \* Major is psychology, minor in child development \* Brother Ian played soccer at Hofstra.



2

0

n

un



### **CLASS: REDSHIRT JUNIOR**

HOMETOWN: LIBERTYVILLE, IL

LAST SCHOOL: VERNON HILLS HS

HEIGHT: 5-5

**POSITION: FORWARD** 

### ACCOLADES:

Ē

C

Z

Σ

(L)

C/

\* All-ACC Second Team (2009).

\* NSCAA Southeast All-Region Third Team (2009)

\* ACC All-Tournament Team (2009).

\* Four-time ACC Academic Honor Roll honoree (2007-08, 2008-09, 2009-10, 2010-11) - only the ninth four-time honoree in program history. \* ACC All-Academic Team (2009).

\* Weekly honors: ACC Player of the Week (9/8/09); NSCAA Player of the Week (9/9/09); Soccer America Team of the Week (9/8/09); Top-DrawerSoccer.com Team of the Week (9/7/09, 11/16/09).

\* FSU Dean's List (Spring 2011).

### 2010 HIGHLIGHTS:

\* Received a redshirt due to injury.

### 2009 HIGHLIGHTS:

\* Finished the season as the ACC leader in scoring with 42 points (16G, 10A), second in goals and tied for second in assists...led the league with eight game-winning goals.

\* One of only three players in the ACC to rank in the top 10 in all three major offensive categories (points, goal, assists).

\* Ranked nationally in points per game (24th).

\* Became just the second player in FSU history to record double-digit goals and assists in a singleseason joining Mami Yamaguchi (24G, 18A) in 2007.

\* Sixteen goals and 10 assists tied for the sixth and third most, respectively, in a single-season at Florida State.

\* Became just the sixth player in school history and third in the last three years (Miami Yamaguchi & Katrin Schmidt in 2007) to reach double-digit assists in a single-season.

\* Partnered with Tiffany McCarty as the fifth duo in school history to record double-digit goals in a single-season...combined with McCarty to score 33 goals in 2009, second highest scoring combination in one season in school history.

\* Incredible run during the NCAA Tournament with four goals in three games accounting for all three game-winning goals...opened the tournament with three goals in two games and followed with the golden goal in double overtime in the third round against Texas A&M.

\* Moved into sixth place all-time for points (12) and tied for third in goals (5) in the postseason... active postseason leader in points and goals.

\* Registered eight game-winning goals on the year, an FSU single-season record (previously held by Leah Gallegos with 7 in 2003)

\* Recorded four game-winning goals in her last six games including three in her last four...tallied three game-winning goals in league play.

\* Registered her first career multi-goal game scoring twice in a 3-0 victory at Stetson...broke a scoreless tie during the early portion of the second half scoring in the 47th minute, the goal was the eventual game-winner.

\* Four multi-goal games on the year scoring twice in wins against Stetson, Washington State, Clemson and SE Louisiana.

\* Led the team with nine multi-point performances on the year including six games with at least one goal and one assist (South Alabama, Washington State UAB, Miami, NC State and Virginia Tech in the ACC Tournament).

\* Three assists against South Alabama tied a school record for assists in a single-game...became just the third player in school history to record three assists in a game joining Erin Grimsley (1996) and Mami Yamaguchi (2007).

#### 2008 HIGHLIGHTS:

\* Saw action in 22 games including six starts in her first collegiate season...started the first four games of the season earning her first collegiate start against UCF playing 53 minutes in the season opener.

\* Registered a career-day in Florida State's first road game of the season tallying career-highs in shots (6) and points (3) in a 4-1 win at Penn State...registered her first career goal and first ca-

### PRICE'S CAREER-HIGHS

geminole

SOCCE

Points
last: Washington State, 9/6/09
Goals2 (Four Times)
last: Southeastern Louisiana, 11/13/09
Assists
Shots
SOG 4 (Washington State, 9/6/09)

reer assist against the Nittany Lions - scored just over two minutes into the start of the game while assisting on Tiffany McCarty's goal to give FSU a 3-0 first half lead.

\* Tallied a season-high 80 minutes against Penn State and played 50+ minutes in five of 22 games in 2008...closed out the season playing over 900 minutes on the pitch.

\* Finished the year with 12 points on three goals and six assists...tied for third on the team in assists and seventh in points.

\* Recorded two assists in league play...collected her first point against an ACC opponent with an assist against Duke followed with an assist in a 4-0 win over Clemson...recorded an assist in consecutive games twice in 2008 (Penn State/Connecticut & Duke/Clemson).

\* Finished the season with 32 shots and 16 shots on goal, good for a .500 shots on goal percentage.



## **SEMINOLE JUNIORS**

\* Played in all four games in the Seminoles' postseason run to the NCAA Quarterfinals.

\* Notched four points in the first weekend of the NCAA Tournament tallying a career-high two assists against Mississippi Valley State and the game-winning goal against Auburn in the first and second rounds of action, respectively.

\* Second assist against the Devilettes came off a header by Marissa Kazbour following a near side throw-in.

\* Lone goal of the NCAA Tournament came in the 39th minute against Auburn in a 1-0 second round victory...the goal marked her first career game-winner.

\* Tallied nine shots in postseason play including five shots on goal...averaged 39.5 minutes per game.

### 2007 HIGHLIGHTS:

\* Received a redshirt due to injury.

### ODP:

\* Member of the Illinois ODP state team in 2003 and 2005.

\* 2005 Region II ODP team member.

\* Played in the 2005 ODP Thanksgiving Intercollegiate Regional event in Boca Raton, Fla.

### CLUB:

\* Played for the Eclipse Select 88/89 in 2007 which ranked as the number one club team in the nation. \* Scored three goals in the finals in leading the Chicago based Eclipse Select Club team to the U-17 USYA national title in 2006.

\* Moved up an age class during the summer of 2008 playing with the Eclipse Select 89/90...advanced to the national tournament in Arkansas finishing third overall...notched three goals during the national competition.

\* Garnered six Illinois State Cup Championships, while helping her teams capture the 2005 Puma Gold Cup Championship, the 2003 Disney Championship, the 2003 Region II Championship and the U-17 National Championship.

\* Recipient of the adidas Golden Boot Award in 2006 while playing for the USYS U-17 national championship team.

\* Captured the U-17 Regional Championship UYSA in 2003 and 2006.

\* Played with the Chicago Red Eleven of the W-League during the summer of 2009.

\* Was a member of the Pali Blues of the W-League during the summer of 2011.

### HIGH SCHOOL:

\* Voted one of Illinois top 20 recruits by the Chicago Sun-Times.

\* Three-year varsity starter for Vernon Hills High School.

\* Single-season leading scorer in 2005 registering 21 goals and 14 assists on her way to earning allconference and all-sectional honors...earned allstate special mention accolades as a forward.

\* Named to the 2005 Daily Herald All-Area team, while earning Pioneer Press Rookie of the Year accolades.

\* Earned high school varsity letters in soccer, basketball and volleyball.

\* Three-time letter winner in varsity track and field competing in the 100m dash and long jump events. \* Listed as a top 150 recruit in America by Soccer Buzz in 2007. \* An Honor Roll student at Vernon Hills High School.

### PERSONAL:

- \* Daughter of Kevin and Minnie Price.
- \* Graduated in the spring of 2011 with a B.S. in sport management; pursuing a Master's degree in sport psychology.
- \* Grandfather played in the Negro Baseball League.
- \* Active member in Fellowship of Christian Athletes and Adopt-A-Family.
- \* Volunteered at the Inner-City Soccer Program.



### OVERALL CAREER

	MP/MS	SHOTS	GOALS	ASSISTS	POINTS	GWG	GWA
2008	22/6	32	3	6	12	1	0
2009	25/24	59	16	10	42	8	1
2010	Re	edshirt Seaso	on				
TOTAL	47/30	91	19	16	54	9	1
ACC 0	GAMES	ONLY					
	MP/MS	SHOTS	GOALS	ASSISTS	POINTS	GWG	GWA
2008	10/2	11	0	2	2	0	0
2009	10/10	21	5	3	13	3	0
2010	Re	edshirt Seaso	on				
TOTAL	20/12	32	5	5	15	3	0
NCAA	A TOUR	NAME	NT				
	MP/MS	SHOTS	GOALS	ASSISTS	POINTS	GWG	GWA
2008	4/0	9	1	2	4	1	0
2009	4/4	11	4	0	8	3	0
2010	Re	edshirt Seaso	on				
TOTAL	8/4	20	5	2	12	4	0

2003, 2005, 2006, 2007 COLLEGE CUP ~ 2009 ACC REGULAR SEASON CHAMPS

n

Ζ

2

## **SEMINOLE JUNIORS**

### **15 - TIANA BROCKUAY**



**CLASS:** JUNIOR

HOMETOWN: TACOMA, WA

LAST SCHOOL: STADIUM HS

HEIGHT: 5-6

### **POSITION:** DEFENDER

### ACCOLADES:

Ē

Z

Σ

£1

m

\* ACC Academic Honor Roll (2010-11).

\* FSU Dean's List (Fall 2010, Spring 2011).

### 2010 HIGHLIGHTS:

\* Played and started in 20 games during her sophomore campaign in 2010.

\* Tallied 1777 minutes on the pitch - the fifthmost turned in by a Seminole in 2010.

\* Finished the season establishing career-highs for points (3), assists (3) and shots (5).

\* Two of her three assists came in ACC play assisting on goals against Duke and at NC State.

\* First point of the season came on an assist as she found Breezy Hupp for the final Seminoles goal against Duke in the 69th minute.

\* Tied for fifth on the team in assists with three.

\* Registered the game-winning assist to Kassey Kallman in the NCAA Tournament second round victory over South Florida

\* Served as the team's corner specialist throughout the 2010 season.

\* Helped lead the Seminoles to the top ranked defense in the ACC during the regular season allowing a league-low five goals against conference foes and 14 goals during the regular season.

\* Leader of a defensive unit that opened the season posting three consecutive shutouts only the second time it has happened in school history.

\* Part of a defensive unit that posted an ACC best 13 shutouts including a league best six shutouts in ACC play en route to a conference best 0.49 goal against average in ACC action.

### 2009 HIGHLIGHTS:

\* Played every minute of every game in her first season at Florida State, a span of 25 consecutive games...one of only two Seminoles to perform such a feat joining fellow freshman Ines Jaurena... started in the backline in each of those 25 games. \* Part of a defensive unit that opened the season posting three consecutive shutouts while allowing just seven shots through the first three games including just three shots on goal...the three shutouts to open the season marks the first time it has happened in school history.

\* Part of a defensive unit that posted consecutive

shutouts in the ACC Tournament for just the second time in school history.

\* Recorded her first collegiate point assisting on a goal by Rachel Lim, the eventual game-winner, in the second minute of play against UAB...it also marked her first career game-winning assist.

\* Registered her first career shot late in the second half against Florida...tallied a career-high two shots at Virginia back on October 30.

\* Played every minute in all 10 ACC contests including a season-high 110 minutes of action at Durham against Duke.

\* Helped the Seminoles stage a double overtime victory over North Carolina assisting on Amanda DaCosta's game-tying goal in the 85th...marked her first career points in ACC play.

### ODP:

\* A Region IV ODP member in 2005, participated in Region IV regional camp for five years (2004-08).

\* Invited to U-14 ODP national camp in 2004 in Boston, Massachusetts and U-16 ODP national camp in Houston, Texas in 2006.

\* Member of the Washington State ODP (2004-08).

### BROCKWAY'S Career-Highs

Points	1 (Five Times)
last: USF, 11/14/10	
Goals	0
Assists	1 (Five Times)
last: USF, 11/14/10	
Shots	2 (Twice)
last: at Auburn, 9/3/10	
SOG	1 (Twice)
last: USF, 11/14/10	

### CLUB:

EMINOLE

\* Member of Emerald City 89 and FC Royals 89 teams.

\* Played with the Pali Blues of the W-League during the summer of 2010 and the Seattle Sounders in 2011.

### HIGH SCHOOL:

\* A four-year varsity player for Stadium High School...served as team captain for three years.

\* Garnered Team MVP accolades all four years... three-time Narrows League first team honoree... garnered Narrows League Player of the Year and first team 4A All-State accolades her senior season...named an ESPN Rise Fall All-America second team member in 2008...a four-time All-Area League first team honoree.

\* Honor Roll student all four years at Stadium High School and a member of the National Honors Society.

\* Student Athlete of the Month in Nov. of 2006.

### PERSONAL:

\* Daughter of Robert and Beth Horne.

\* Majoring in psychology, minor in family sciences.

OVER	RALL CA	REER					
	MP/MS	SHOTS	GOALS	ASSISTS	POINTS	GWG	GWA
2009	25/25	4	0	2	2	0	1
2010	20/20	5	0	3	3	0	1
TOTAL	45/45	9	0	5	5	0	2
ACC	GAMES	ONLY					
	MP/MS	SHOTS	GOALS	ASSISTS	POINTS	GWG	GWA
2009	10/10	2	0	1	1	0	0
2010	8/8	1	0	2	2	0	1
TOTAL	18/18	3	0	3	3	0	1
NCA	A TOUR	NAME	NT				
	MP/MS	SHOTS	GOALS	ASSISTS	POINTS	GWG	GWA
2009	4/4	1	0	0	0	0	0
2010	4/4	1	0	1	1	0	0
TOTAL	8/8	2	0	1	1	0	0

# **SEMINOLE JUNIORS**

## 2 · INES JAURENA



**CLASS:** JUNIOR

HOMETOWN: CHARENTON LE PONT, FRANCE

LAST SCHOOL: LYCEE LOUIS BASCAN HS

EMINDLE

Height: 5-3

POSITION: DEFENDER/MIDFIELDER

### ACCOLADES:

\* All-ACC Second Team (2010).

\* Ranked on the TopDrawerSoccer Top 100 Women at #73 (2010).

\* ACC All-Academic Team (2010).

\* ACC Academic Honor Roll (2009-10, 2010-11). \* Soccer America Freshman All-American Second Team (2009).

\* All-ACC Freshman Team (2009).

\* FSU Dean's List (Spring 2010).

### 2010 HIGHLIGHTS:

\* Played in 21 games with 20 starts.

\* Registered 1737 minutes of action on the pitch sixth-most minutes played on the team.

\* Scored six points on a goal and four assists - tied for third on the team in assists.

\* Recorded first goal of the season against Auburn on a penalty kick to give the Seminoles a 1-0 lead.

\* Assisted Kassey Kallman during the 89th minute to push FSU into overtime against rival Florida in Tallahassee.

\* Two assists came in ACC play - found Janice Cayman in the second half of a 4-1 win at NC State and found Cayman again for a goal in a 3-0 victory over Clemson.

\* Final assist came during the NCAA Tournament in a 3-0 victory over Marquette in the third round. \* Helped lead the Seminoles to the top ranked defense in the ACC during the regular season allowing a league-low five goals against conference foes and 14 goals during the regular season.

\* Leader of a defensive unit that opened the season posting three consecutive shutouts only the second time it has happened in school history.

\* Part of a defensive unit that posted an ACC best 13 shutouts including a league best six shutouts in ACC play en route to a conference best 0.49 goal against average in ACC action.

### 2009 HIGHLIGHTS:

\*Played every minute of every game in her first season at FSU, a span of 25 consecutive games... only one of two Seminoles to perform such a feat joining fellow freshman Tiana Brockway. \* Started in the backline in each of those 25

games...collegiate debut came in the season opener against Jacksonville. \* Part of a defensive unit that opened the season posting three consecutive shutouts while allowing just seven shots through the first three games including just three shots on goal...the three shutouts to open the season marks the first time it has happened in school history.

\* Part of a defensive unit that posted consecutive shutouts in the ACC Tournament for just the second time in school history.

\* Finished the season leading all Seminole freshmen with nine points on three goals and three assists.

\* Six of her nine points in 2009 resulted in the game-winning play - two game-winning goals (South Alabama and Miami) and two game-winning assists (Washington State and NC State).

\* Played every minute in all 10 ACC contests including a season-high 110 minutes against Duke.
\* Notched the game-winner in FSU's 4-1 victory over Miami.

\* Recorded a career-high three shots twice vs. South Alabama (8/28) and in the NCAA Quarterfinals against Notre Dame (11/27).

### FRENCH NATIONAL TEAM:

\* Member of the French U-17 Women's National Team that competed in the 2008 FIFA U-17

OVER	ALL CA	REER					
	MP/MS	SHOTS	GOALS	ASSISTS	POINTS	GWG	GWA
2009	25/25	15	3	3	9	2	2
2010	21/20	9	1	4	6	0	0
TOTAL	46/45	24	4	7	15	2	2
ACC		ONIX					
ACC	GAMES						
	MP/MS	SHOTS	GOALS	ASSISTS	POINTS	GWG	GWA
2009	10/10	3	2	1	5	1	1
2010	10/10	6	0	2	2	0	0
TOTAL	20/20	9	2	3	7	1	1
NCA	TOUR	NAME	NT				
	MP/MS	SHOTS	GOALS	ASSISTS	POINTS	GWG	GWA
2009	4/4	3	0	0	0	0	0
2010	4/4	0	0	1	1	0	0
TOTAL	8/8	3	0	1	1	0	0

### JAURENA'S Career-Highs

Ontelle inono
Points2 (Four Times)
last: at Auburn, 9/3/10
Goals1 (Four Times)
last: at Auburn, 9/3/10
Assists1 (Seven Times)
last: Marquette, 11/20/10
Shots
last: Notre Dame, 11/27/09
SOG

Women's World Cup in New Zealand...started all three matches for France in leading her country to a 1-1-1 record in pool play.

\* Participated in the U-17 European Championship in 2007 and 2008...played for France in the U-18 World Cup in 2008.

\* Member of the U-19 French Women's National Team that went 3-0-0 in second qualifying round to clinch spot in finals of '09 U-19 European Championship held in Belarus in July...started in all three games in the qualifying round.

\* Participated with the French U-19 squad at the UEFA Championships that finished in first place with a 2-0-1 record...played in all three games to help France qualify for the FIFA World Cup.

\* Represented France at FIFA U-20 World Cup... led the French to a third place finish in Group A... played in all three matches during pool play making starts against Colombia and Germany.

### CLUB:

\* Played for Vga Saint-Maur.

### PERSONAL:

\* Daughter of Christian Jaurena and Yolande Gabelus.

\* Majoring in international affairs, minor in spanish.

2003, 2005, 2006, 2007 COLLEGE CUP ~ 2009 ACC REGULAR SEASON CHAMPS



EMINOLE

HH

## 19 · Kelsey Wys



CLASS: REDSHIRT SOPHOMORE

HOMETOWN: CORAL SPRINGS, FL

LAST SCHOOL: STONEMAN DOUGLAS HS

HEIGHT: 5-9

**POSITION:** GOALKEEPER

### ACCOLADES:

\* All-ACC Second Team (2010).

\* ACC All-Academic Team (2010).

\* ACC Academic Honor Roll (2009-10, 2010-11).
 \* Soccer America Freshman All-American Second Team (2010); TopDrawerSoccer.com All-Rookie Second Team (2010).

\* Ranked #28 on TopDrawerSoccer.com National Top 100 Freshmen (2010).

\* Weekly Honor: TopDrawerSoccer.com Team of the Week (8/23/10).

### 2010 HIGHLIGHTS:

(L)

Z

Σ

(L)

m

\* One of a school record seven Seminoles named to All-ACC first or second teams.

\* Finished her freshman campaign starting 22

matches between the posts.

\* Recorded an outstanding 16-5-1 record.

\* Ranked second on the team in minutes played with 2004 minutes.

\* One of six Seminoles that started and played in every game during the regular season and NCAA Tournament.

\* Led the ACC in shutouts (12), shutouts per game (0.55), save percentage (.843) and saves (91). \* Finished second in the ACC in goals against average (0.76), while posting the top GAA during the league regular season at 0.49.

\* Set the FSU freshman mark for GAA and shutouts, while her wins and saves ranked second.

\* Helped lead the Seminoles to the top ranked defense in the ACC during the regular season allowing a league-low five goals against conference foes and 14 goals during the regular season.

\* Leader of a defensive unit that opened the season posting three consecutive shutouts only the second time it has happened in school history.

\* Part of a defensive unit that posted an ACC best 13 shutouts including a league best six shutouts in ACC play en route to a conference best 0.49 goal against average in ACC action.

\* One of a school record seven Seminoles named to the All-ACC Academic Team

### 2009 HIGHLIGHTS:

\* Redshirted the 2009 season.

### U.S. NATIONAL TEAM:

\* U.S. U-20 National Team pool player...participated in training camp with the U.S. U-18 squad in July of 2009.

\* Played for the United States in the 2008 CON-CACAF U-17 National Tournament in Trinidad and Tobago.

\* Called into camp with the U-20 squad, March 14-21, 2010, in Gainesville, Fla...played 45 minutes in goal for the U.S. in a 3-0 victory over the University of Florida.

### CLUB:

\* Played for the Parkland Predators (2006-09).

\* Member of the Coral Springs Renegades squad that captured the state championship in 2005.

\* Played with the Colorado Rush of the W-League during the summer of 2010.

### HIGH SCHOOL:

\* 2009 PARADE All-American...2009 Sun-Sentinel Class 6A-5A Player of the Year...2009 Miami Herald Player of the Year...2008 NSCAA Florida Player of the Year.

\* Received All-County first team honors from the Miami Herald and Sun-Sentinel in 2006, 2007 and 2008.

\* Claimed the Class 6A State Championship with Douglas High School in back-to-back seasons (2006 & 2007).



### WYS' CAREER-HIGHS

Minutes 110 (Virginia, 10/21/10)
Saves15 (Duke, 10/3/10)
Fewest Goals Against
last: Marquette, 11/20/10
Goals Allowed 5 (at Stanford, 11/26/10)

\* Played for the Class 6A state finals in 2009.
\* Set the Broward County record and tied the state record for most shutouts in a season with 22 during her senior campaign in 2009.
\* Honor Roll student throughout high school.

### PERSONAL:

\* Daughter of Richard and Gay Wys.

\* Majoring in family and child sciences, minor in sociology.



# Seminole Sophomores

### 16 · CC COBB



**CLASS: SOPHOMORE** 

HOMETOWN: DELRAY BEACH, FL

seminole

LAST SCHOOL: AMERICAN HERITAGE HS

HEIGHT: 5-4

### **POSITION: MIDFIELDER**

### ACCOLADES:

\* ACC Academic Honor Roll (2010-11).

\* FSU Dean's List (Spring 2011).

### 2010 HIGHLIGHTS:

\* Played in 18 games, starting one match in 2010. \* Recorded the final goal, her first collegiate point, in a 6-0 shutout over Stetson

\* Started against Wake Forest during the first round of the ACC Tournament and played all 90 minutes while recording a shot.

\* Registered a career-high two shots in the win over Stetson.

\* Ranked second among the freshmen class in points with five.

\* Recorded five shots on the year, two of which were on goal.

### CLUB:

\* Member of the ODP state team in 2007 and 2008.

\* Played with the Coral Springs Renegades for two seasons (2009-10).

\* Played with the Parkland Predators from 2007-09...led Parkland to the Final Four in 2008 and the Elite 8 in 2009.

### **HIGH SCHOOL:**

\* Played five seasons of varsity soccer at American Heritage.

\* Claimed the Class 2A State Championship with American Heritage in 2006 and 2010...registered a goal and an assist in the championship game in 2010 notching the game-winner in the 70 minute en route to being named Playoff MVP.

\* Played for the Class 2A state finals in 2005, 2006, 2008 and 2009.

\* Served as team captain for three years during her sophomore, junior and senior seasons.

\* Garnered first team All-County and All-State honors as a senior...earned second team All-County honors in 2007, 2008 and 2009.

\* Named Most Improved on the team following her freshman year in 2007.

\* ESPN Rise Magazine Prime Time Player for 2009-2010.

\* Guided American Heritage to a final ranking of No. 10 in the nation following the 2010 season. \* Named to the 2010 Palm Beach Post All-Aca-

demic Team.

\* Member of the National Honor Society, National Spanish Honor Society and National English Honor Society...served as president of the National English Honor Society and treasurer of the National Honor Society.

\* Earned the Dean's List all four years...finished her high school career ranked ninth overall in her class.

### **PERSONAL:**

- \* Full name is Christina Cobb
- \* Daughter of Geoff and Michelle Cobb.
- \* Majoring in business.

### COBB'S CAREER-HIGHS

Points	2 (Stetson, 8/29/10)
Goals	.1 (Stetson, 8/29/10)
Assists	0
Shots	2 (Stetson, 8/29/10)
SOG	1 (Twice)
last: UCF, 9/12/10	



#### **OVERALL CAREER** MP/MS GWG **GWA** SHOTS GOALS ASSISTS POINTS 2010 18/15 0 2 0 0 2 TOTAL 18/15 1 0 ACC GAMES ONLY SHOTS GOALS ASSISTS POINTS GWG **GWA** MP/MS 2010 7/00 0 0 0 0 TOTAL 7/00 0 0 0 0 NCAA TOURNAMENT

	MP/MS	SHOTS	GOALS	ASSISTS	POINTS	GWG	GWA
2010	4/0	0	0	0	0	0	0
TOTAL	4/0	0	0	0	0	0	0

2003, 2005, 2006, 2007 COLLEGE CUP ~ 2009 ACC REGULAR SEASON CHAMPS

0

0

0

SEMINOLE SOPHOMORES

SEMINOLE HH

1

**26 - JORDAN JOHNSON** 



**CLASS: SOPHOMORE** 

HOMETOWN: BRANDON, FL

LAST SCHOOL: BLOOMINGDALE HS

HEIGHT: 5-3

**POSITION: MIDFIELDER** 

## JOHNSON'S Career-Highs

Points	1 (Stetson, 8/29/10)
Goals	0
Assists	1 (Stetson, 8/29/10)
Shots	1 (Four Times)
last: Duke, 10/3/10	
SOG	1 (Duke, 10/3/10)

### ACCOLADES:

\* ACC Academic Honor Roll (2010-11).

#### 2010 HIGHLIGHTS:

\* Appeared in 19 games, starting five including the season opener at Washington State, against Florida, UCF, Arkansas and Wake Forest at the ACC Tournament in Cary, N.C.

\* Played over 600 minutes in her first year as a Seminole

\* Recorded a season-high 90 minutes for the Garnet and Gold in the ACC Tournament first round game against Wake Forest.

\* Finished the season with one point on an assist, while recording four shots.

\* Assisted on the game-winning goal in the 2010 home opener against Stetson finding Janice Cayman for the first goal of the game.

\* Appeared in eight game during the ACC regular season and recorded two shots - one each against Duke and Wake Forest.

Saw action during the NCAA Tournament against Middle Tennessee St. and Stanford.

#### CLUB:

(L)

Z

Σ

ω

(n

\* Member of the ODP state team (2004-10) and ODP Region III squad.

\* Traveled to Portugal with the ODP Region III team in 2009.

\* Participated in the Interregional ODP event in 2007 and 2008.

\* Played with RSL Florida (2008-10).

\* Reached state finals with Valrico Fury in 2008.

### **HIGH SCHOOL:**

\* Earned second team All-County as a freshman in 2007...honorable mention accolades in 2008 and 2009.

\* Recipient of the 110% Award in 2007, '08, '09. \* Honor Roll student.

\* Member of FCA, Sophomore Steering and the Caribbean Culture Club.

### **PERSONAL:**

\* Daughter of Michael and Beth Johnson.

\* Majoring in communications.



OVERALL CAREER							
	MP/MS	SHOTS	GOALS	ASSISTS	POINTS	GWG	GWA
2010	19/5	4	0	1	1	0	1
TOTAL	19/5	4	0	1	1	0	1
ACC	GAMES	ONLY					
	MP/MS	SHOTS	GOALS	ASSISTS	POINTS	GWG	GWA
2010	8/0	2	0	0	0	0	0
TOTAL	8/0	2	0	0	0	0	0
NCA	A TOUR	NAME	NT				
	MP/MS	SHOTS	GOALS	ASSISTS	POINTS	GWG	GWA
2010	2/0	0	0	0	0	0	0
TOTAL	2/0	0	0	0	0	0	0

# SEMINOLE SOPHOMORES

## 9 - KASSEY KALLMAN



CLASS: SOPHOMORE

HOMETOWN: WOODBURY, MN

LAST SCHOOL: WOODBURY HS

HEIGHT: 5-8

**POSITION:** DEFENDER

### ACCOLADES:

- \* All-ACC Second Team (2010).
- \* All-ACC Freshman Team (2010).
- \* ACC All-Academic Team (2010).
- \* ACC Academic Honor Roll (2010-11).

\* Soccer America Freshman All-American First Team (2010); TopDrawerSoccer.com All-Rookie Second Team (2010).

- \* Ranked #28 on TopDrawerSoccer.com National Top 100 Freshmen (2010).
- \* Weekly Honor: TopDrawerSoccer.com Team of the Week (11/22/10).
- \* WSU Invistional All-Tournament Team (2010). \* FSU Dean's List (Spring 2011).

### 2010 HIGHLIGHTS:

\* The only true freshman to start every game during the 2010 regular season and lead the team in minutes played with 2022 minutes on the pitch. \* One of six Seminoles who started and played in every game during the regular season and in the NCAA Tournament.

\* Led all freshmen with nine points on three goals and three assists.

\* Three of her six tallies went as game-winners as she posted a GWG and two game-winning assists. \* Against Stetson, recorded the first shot, shot on goal, and assist of her collegiate career.

\* Recorded the first goal of her career in the 89th minute against Florida to push the game into overtime.

\* Posted her second career goal, which also marked her first game-winning goal against UCF. \* Credited with a game winning assist to Tori Huster against Miami and then again against Marquette in the Sweet 16.

\* Scored her first career postseason goal against USF in the second round of the NCAA Tournament and then delivered the game winning assist to Rachel Lim in the first half against Marquette in the Sweet 16 to advance the Seminoles to their sixth straight Elite Eight.

\* Finished the season with 13 shots including seven shots on goal for a .538 shots on goal percentage.\* Helped lead the Seminoles to the top ranked defense in the ACC during the regular season allowing a league-low five goals against conference foes and 14 goals during the regular season.

\* Leader of a defensive unit that opened the season posting three consecutive shutouts only the second time it has happened in school history.

\* Part of a defensive unit that posted an ACC best 13 shutouts including a league best six shutouts in ACC play en route to a conference best 0.49 goal against average in ACC action.

### U.S. NATIONAL TEAM:

\* Called up to the U.S U-20 National Team training camp in February of 2010...competed with the team in Spain in March.

\* Participated in U-20 camp twice in 2011 practicing in California on Feb. 13-21 & June 4-12.

\* Member of the U-20 squad that traveled to La-Manga, Spain for friendly matches.

### CLUB:

\* Participated with the Woodbury Inferno (2001-2010)...claimed five state championships with the Inferno.

\* Played with the Region II ODP team `92 for three years (2006-08).

### HIGH SCHOOL:

OVERALL CAREER							
	MP/MS	SHOTS	GOALS	ASSISTS	POINTS	GWG	GWA
2010	22/22	13	3	3	9	1	2
TOTAL	22/22	13	3	3	9	1	2
ACC GAMES ONLY							
	MP/MS	SHOTS	GOALS	ASSISTS	POINTS	GWG	GWA
2010	10/10	3	0	1	1	0	1
TOTAL	10/10	3	0	1	1	0	1
NCAA TOURNAMENT							
	MP/MS	SHOTS	GOALS	ASSISTS	POINTS	GWG	GWA
2010	4/4	3	1	1	3	0	1
TOTAL	4/4	3	1	1	3	0	1

### KALLMAN'S Career-Highs

Points	2 (Three Times)
last: USF, 11/14/10	
Goals	1 (Three Times)
last: USF, 11/14/10	
Assists	1 (Three Times)
last: Marquette, 11/20/	10
Shots	2 (Three Times)
last: Arkansas, 9/19/10	)
SOG2	(Florida, 9/10/10)

\* 2009 NSCAA /adidas High School All-American. \* Named All-State as a senior and All-Conference as a junior and senior.

\* Earned All-Conference honorable mention as a sophomore and a freshman.

\* Received Ms. Hustle accolades at Woodbury following her sophomore and junior campaigns.

\* Two-time state champions at Woodbury in 2006 and 2008...led Woodbury to a third place at states as a sophomore in 2007...finished in second place at state playoffs in 2009.

\* A basketball standout earning All-Conference honors as a junior and honorable mention All-Conference accolades as a sophomore...named Ms. Hustle as a sophomore and a junior.

\* Honor Roll student all four years of high school.

### PERSONAL:

\* Daughter of Rich and Laura Kallman.



CIV/A	
GWA 2	
2 2	
CIWA	

S

(T)

Ξ

2

0

(1)

S





### 21 • MARTA BAKOWSKA = MATHEWS

CLASS: FRESHMAN Hometown: Herne Bay, Kent, England Last School: St. Michaels Univ. Height: 5-9 Position: Midfielder

### ODP/CLUB:

\* Was a member of the National ODP select team in 2009...participated in the National ODP select team camp in 2009.

\* Played with the Victoria Highlanders of the W-League during the summer of 2011.

\* Placed fifth at North American Final in 2009 with West Coast Capital of the Super Y Club.

### HIGH SCHOOL:

\* Named MVP as a senior in 2011 at the AA Provincial BC Tournament.
\* Earned Golden Boot honors at the AA Provincial BC Tournament in 2010 guiding her team to a third place finish.
\* Honor Roll student from 2008-2011.

PERSONAL:

Daughter of Anthony Mathews and Dobrogniewa Bakowska Majoring in physical sciences.



24 • KARA BUONO

CLASS: SOPHOMORE Hometown: VALRICO, FL LAST School: Appalachian State Height: 5-2 Position: Defender

### **APPALACHIAN STATE (2010):**

\* Appeared in 15 matches, making nine starts for the Mountaineers during her freshman campaign

\* Finished the season with three points on a goal and an assist - both went as game-winners for ASU...tallied 12 shots including nine shots on goal.

### HIGH SCHOOL:

- \* Earned All-County honors as a junior at Bloomingdale High School.
- \* Lettered in track & field...state qualifier in 800m run as a sophomore.

### CLUB/ODP:

\* Played on Real Salt Lake Florida Elite...state champion U-16 and U-18 \* Super-Y ODP U-18 member - national runner-up, Adidas Cup champions

### PERSONAL:

Daughter of Tom and Debra Buono Majoring in interior design and advertising



EMINOLE

### 7 • DAGNY Brynjarsdottir

CLASS: FRESHMAN Hometown: HELLA, ICELAND LAST School: GARÐABAER COLLEGE Height: 5-10.5 Position: MIDFIELDER

### ICELAND NATIONAL TEAM:

- \* Earned 13 caps as a member of the Full National Team.
- \* Played with the Full National Team at the 2010 and 2011 Algarve Cup.
- \* Member of the U-17 and U-19 Icelandic national team.

### CLUB:

- \* Played for Valur
- \* Named Most Promising player in Pepsi division of Iceland during the summer of 2010
- \* Earned Most Promising Player in Valur 2010
- \* Garnered top athlete of the year in 2009 in her hometown of Hella.

### PERSONAL:

Daughter of Sigrun Anna and Brynjar Svansson Majoring in exercise science



### CLUB:

- \* Played with Team Boca
- \* Helped her club team to a second place finish in the Region III premier league in 2010.
- \* Placed second at the state finals in 2011 and finished first in the Region III Championships
- \* Received the Golden Glove Award for her play at the Region III Championships in 2011.

### HIGH SCHOOL:

- \* Ran track and served as the varsity football equipment manager (2005-11) at Saint Thomas Aquinas High School.
- \* Member of the Principal's Honor Roll 2005-11.

### PERSONAL:

Daughter of Melanie Carter. Majoring in communications

## SEMINOLE NEUGOMERS



4 • JAMIA FIELDS

CLASS: FRESHMAN Hometown: ALTA LOMA, CA LAST School: LOS OSOS HS Height: 5-4 Position: FORWARD

### U.S. NATIONAL TEAM:

\* Called into camp with the U-20 team during the summer of 2011.

\* Member of the 2010 U-17 National Team camp.

\* Pool player for the 2008 U-15 National Team - invited to participate at the 2008 U-15 National Team camp.

### ODP:

\* 2009 United States Youth Soccer Olympic Development Program (ODP) Champion (1993's)

- \* 2009 USYS ODP National Champ Golden Boot award winner
- \* Invited to attend a 2009 Region IV ODP
- \* 2009 ODP Thanksgiving Interregional member
- \* 2010 Region IV Portugal Trip, 2010 Region IV ODP

### PERSONAL:

Daughter of Arby and Josetti Fields Majoring in exercise science Arrived on campus in January 2009 enrolling at FSU for spring semester.



### 18 • Hikaru Murakami

CLASS: FRESHMAN Hometown: NAGOYA, JAPAN Last School: Tomioka High School Height: 5-1 Position: MIDFIELDER

#### CLUB:

\* Member of the JFA Fukushima

\* Participated in the JFA National Tournament, representing all age, for three years from 2008-10.

### PERSONAL:

Daughter of Toshio and Aiko Murakami Currently enrolled in undergraduate studies



### 13 • KRISTIN GRUBKA

CLASS: FRESHMAN Hometown: MELBOURNE, FL LAST SCHOOL: MELBOURNE HS Height: 5-10 Position: Forward/defender

### HIGH SCHOOL:

\* Led Melbourne High School to back-to-back 6A state titles as a sophomore and junior...tallied 64 points during her freshman year scoring 28 goals and eight assists in leading the Bulldogs to the state semifinals.

- \* Dairy Farmers Girls Soccer 6A Player of the Year and the Florida Girls High School 6A Player of the Year for the 2008-09 season.
- \* In her four years at Melbourne, scored 112 goals and 54 assists.
- \* Selected to the ESPN RISE All-America team in 2008-2009.
- \* Served as President of the National Honor Society, Student Body Vice-President...graduated high school with a 4.1 GPA.

### PERSONAL:

Daughter of Dinah and Mike Grubka Currently enrolled in undergraduate studies

Arrived on campus in January 2009 enrolling at FSU for spring semester.



### 25 • NATALIE PUNAL

CLASS: FRESHMAN HOMETOWN: WELLINGTON, FL LAST SCHOOL: WELLINGTON HS HEIGHT: 5-8 POSITION: FORWARD

### HIGH SCHOOL:

\* Four-year starter at Wellington High School helping her team to the 6A State Championship in 2008...school's second all-time leading scorer with 109 goals.
\* Four-time All-County honoree by the Palm Beach Post & Sun-Sentinel, garnered All-State accolades all four years of high school.

\* Named team MVP 2009-11, ESPN Rise National Player of the Week in 2011.
\* Honor Roll student (2009-10); 2011 Pathfinder Award nominee for Best Academic Student-athlete.

### CLUB:

\* Played with Team Boca U-18 White and was the leading scorer during the 2009 Premier League with 26 goals

\* Second leading scorer at Regional Tournament and scored the game-winning goal in overtime to help team advance to Nationals in 2011.

### PERSONAL:

Daughter of Frank and Lourdes Punal Majoring in psychology

### 2003, 2005, 2006, 2007 COLLEGE CUP ~ 2009 ACC REGULAR SEASON CHAMPS

S

(T)

N N

0

ŋ

S





### 11 • Katie Riley

CLASS: SENIOR Hometown: Manteca, CA Last School: Stanford University Height: 5-6.5 Position: Defender

### STANFORD UNIVERSITY (2006-10):

\* Made 32 appearances at Stanford making 14 starts for the Cardinal.
\* Played 20 matches with 12 starts as a freshman in 2006...helped the defense to 15 shutouts and a 0.55 GAA...first career start came against Wake Forest.
\* Both starts in 2009 came at left outside back in the first two rounds of the NCAA Tournament - shutout victories over Northern Arizona and BYU.

### HIGH SCHOOL/CLUB:

\* A 2006 graduate of St. Mary's High School in Stockton, Calif.
\* SchoolSports.com California state D1 Player of the Year after scoring 31 goals with 40 assists as a senior - three year captain and four-year letterwinner.
\* All-League honors all four seasons - led team in scoring as a freshman and senior and to four league championships and two Sac-Joaquin Section D1 finals.
\* Region IV ODP player and member of Super Y Division ODP team.

#### PERSONAL:

Daughter of Brian and Lori Riley. Earned a B.S. in psychology and relgious studies at Stanford; pursuing a master's degree in sports psychology.



seminole Soccep

### 12 • TAYLOR VANCIL

CLASS: JUNIOR Hometown: YOUNGSVILLE, NC LAST SCHOOL: UNIVERSITY OF LOUISVILLE HEIGHT: 5-7 Position: GOALKEEPER

#### UNIVERSITY OF LOUISVILLE (2009-10):

\* Started 35 games in her first two years at Louisville recording over 3200 minutes in goal and posting a record of 15-20-1.

\* Made 183 saves in two seasons including 125 stops in 2010...posted a career .766 save percentage with eight shutouts.

### U.S. NATIONAL TEAM/ODP/CLUB:

\* Member of the U.S. U-20 and U-17 National Teams...recipient of the Golden Glove award at the U-17 Women's World Cup - led U.S. to the finals. \* Played with the Illinois State team (2006-08), Region II team (2007-08), Eclipse Select (2005-08) and Real Colorado Cougars in 2009.

\* 2007 ODP Region 2 Camp Golden Glove, 2006 US Youth Soccer National Championships Golden Glove

#### **PERSONAL:**

Daughter of Rick and Becky Vancil. Majoring in social sciences.



2011 SEMINOLE NEWCOMERS

Û NIW ω

# 2011 PHOTO ROSTER





**Monterae Carter** FR • 5-8 • GK Boca Raton, Fla.



eminole

**Ines Jaurena** JR • 5-3 • D/MF Charenton le Pont, France



**Casey Short** SR • 5-6 • MF Naperville, Ill.



**Jamia Fields** FR • 5-4 • F Alta Loma, Calif.



**Jessica Price** R-JR • 5-5 • F Libertyville, Ill.



Dagny Brynjarsdottir FR • 5-10.5 • MF Hella, Iceland



Katya Gokhman SR • 5-4 • MF Atlanta, Ga.



Kassey Kallman SO • 5-8 • D Woodbury, Minn.



**Tori Huster** SR • 5-5 • MF Cincinnati, Ohio



**Katie Riley** SR • 5-6.5 • D Manteca, Calif.



**Taylor Vancil** JR • 5-7 • GK Youngsville, N.C.

Sex

Z

E

S



**Kristin Grubka** FR • 5-10 • F/D Melbourne, Fla.



**Tiffany McCarty** R-JR • 5-4 • F Laurel, Md.



**Tiana Brockway** JR • 5-6 • D Tacoma, Wash.



**CC Cobb** SO • 5-4 • MF Delray Beach, Fla.



**Ella Stephan** SR • 5-7 • D Indian Harbour Beach, Fla.



Hikaru Murakami FR • 5-1 • MF Nagoya, Japan



**Kelsey Wys** R-SO • 5-9 • GK Coral Springs, Fla.

Jordan Johnson

SO • 5-3 • MF

Brandon, Fla.



**Janice Cayman** SR • 5-5 • MF/F Brasschaat, Belgium



Mark Krikorian Head Coach Seventh Season



Marta Bakowska-Mathews FR • 5-9 • MF Herne Bay, Kent, England



Eric Bell Associate Head Coach Sixth Season



**Toni Pressley** SR • 5-10 • D Melbourne, Fla.



Mike Bristol Assistant Coach Third Season



Kara Buono SO • 5-2 • D Valrico, Fla.



Morinao Imaizumi Volunteer Coach First Season



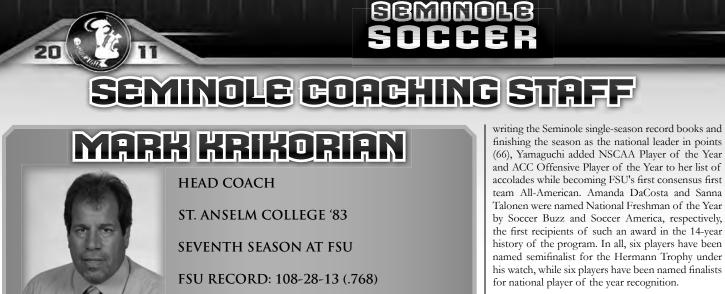
**Natalie Punal** FR • 5-8 • F Wellington, Fla.



Joshua Walters Director of Soccer Ops. Second Season

33

2003, 2005, 2006, 2007 COLLEGE CUP ~ 2009 ACC REGULAR SEASON CHAMPS 🧪



The Seminoles have flourished both offensively and defensively under Krikorian's guidance. In 2005, Florida State finished with a +43 goal differential, 11 points better than the previous school record, en route to establishing single-season records for goals (65) and points (188). Those records were shattered two years later as the 2007 squad became the highest scoring team in school history. The Seminoles tallied 233 points on 81 goals and 71 assists, good for a +55 goal differential. FSU went on to set school records for points per game (8.63), goals per game (3.00), assists per game (2.63) and shots on goal (202). The offensive production also made ACC history marking the first time that a school other than North Carolina led the league in every major offensive category. The offense was at it again in 2008 as the Seminoles finished the year with 194 points on 64 goals and 66 assists good for eighth in the nation in scoring offense averaging 2.78 goals per contest. The Garnet and Gold finished the season establishing school records for assists per game (2.87), shots attempted (471), shots per game (20.48) and shots on goal (228). In 2009, scoring was once again at a premium as the Seminoles reached the 200-point plateau for just the second time in school history finishing the season with 204 points on 67 goals and 70 assists. Florida State led the ACC in points, goals, goals per game (2.68) and assists per game (2.80), while ranking eighth nationally in scoring offense. The points, goals and assists recorded by the Seminoles all sit as the second most in school history. To show just how potent the Seminole offense has been under Krikorian, the four highest scoring seasons at Florida State have all come under his watch.

Defensively, Krikorian's teams have been just as good registering sub-1.00 goals against average in each of his six seasons for the first time in school history. During that span, the Seminole defense has posted a 0.79 goals against average yielding just over 20 goals a season. Goals have certainly been hard to come by for opponents since Krikorian's arrival as the Seminoles have posted a shutout in just under half of their total games he has coached - 74 shutouts in 149 games (49.6%). In 2008, FSU set the school record for the fewest goals allowed (15) and the lowest goals against average in a season, while tying the record for shutouts with 14, a mark previously set in 2006. In 2010, the Seminoles led the ACC in shutouts with 13 to extend the school's streak of reaching doubledigit shutouts to six. The defense has been equally impressive in the postseason recording consecutive seasons of at least three shutouts, a school record, in 2007 and 2008. The previous school record for

**18TH COLLEGE SEASON** Florida State head coach Mark Krikorian took over the Seminole women's soccer program in 2005 and has proven to the nation that FSU soccer will be a national title contender on an annual basis. In his first three years in Tallahassee, Krikorian guided the Seminoles to three straight College Cup appearances and the school's first appearance in the national championship game in 2007. He has registered at least 16 wins in each of his first six seasons while finishing no lower than second place in the Atlantic Coast Conference, the nation's premier soccer conference. In 2009, Krikorian led the Seminoles to a share of the ACC regular season title and the No. 1 seed in the ACC Tournament for the first time in school history after wrapping up the regular season with a 7-2-1 league mark. Krikorian followed that

Not only has Krikorian accomplished things that had never been done at Florida State, but he has also achieved what has yet to be accomplished by head coaches on the national level. Since the NCAA expanded to 64 teams in 2001, Krikorian is the first coach to take over a program and lead that team to three consecutive College Cups. He is also the first coach to advance through 13 rounds of the NCAA Tournament in his first three seasons at a school and is the first FSU coach to ever lead the program to

with another 7-2-1 record and a second place finish

### **CAREER HIGHS**

Most Wins:	
Best Record:	
NCAA Finish:	Nat'l Champs (1994, 1995)
Conference Finish:	Champions (1994, 1997, 1998, 1999)
Conference Finish:	ACC Regular Season Champs (2009)

### AWARDS

2009ACC Coach of the Year
2005 Soccer America National Coach of the Year
2005 Soccer Buzz National Coach of the Year
2005ACC Coach of the Year
2005NSCAA South Region Coach of the Year
2002WUSA Coach of the Year
1997NSCAA Northeast Coach of the Year
1995NSCAA D-II National Coach of the Year
1995 Northeast Region Coach of the Year
1995NECC Coach of the Year
1994NECC Coach of the Year
1993 NSCAA D-II New England Coach of the Year
1992 NSCAA D-II National Coach of the Year
1992 Northeast Region Coach of the Year
1990 NSCAA D-II New England Coach of the Year

a spot in the national finals. In six years, Krikorian has led the Seminoles to a 21-6-1 mark in NCAA Tournament play while claiming an overall winning percentage of .767.

The 2010 season marked the 10th straight year Krikorian led a team to the NCAA Women's Soccer Tournament and the seventh time he guided a Division I squad to the quarterfinals. He took Hartford to the NCAA Tournament from 1997-2000 including trips to the quarterfinals and two appearances in the round of 16. He has also guided FSU to a berth in the quarterfinals in each of his first six seasons. Krikorian has a lifetime winning percentage of .716 (26-10-1) in the NCAA Division I Women's Soccer Tournament and also captured two Division II National Championships with Franklin Pierce. FSU's run to the 2007 national title game against Southern California represented Krikorian's third all-time appearance in an NCAA soccer championship game.

In six seasons as FSU's field general, Krikorian's players have been honored more than 100 times at the conference, regional and national levels including 14 All-ACC first team selections, which is the second most in the league since 2005. In 2010, Florida State set a pair of school records as seven players were named to the All-ACC teams, the most of any school, and seven on the ACC All-Academic team. In 2009 Krikorian was honored as Coach of the Year in the ACC for the second time in his career. Becky Edwards became the Seminoles' first two-time, first-team Scholar All-American from the NSCAA and at the same time earned the distinction of becoming FSU's first Academic All-American at the national level.

Four student-athletes received All-America accolades from the NSCAA in 2008 for the first time in school history. Tiffany McCarty became the first Seminole to earn ACC Freshman of the Year honors, while a school record seven student-athletes earned All-ACC recognition including three first team All-ACC honorees which tied a school mark.

Florida State was at it again in 2007 as three athletes were honored at the national level for their outstanding season. Mami Yamaguchi became the most decorated soccer player to come out of Tallahassee claiming the MAC Hermann Trophy, presented to the top female player in NCAA Division I soccer. After re-

Z

Σ

(L)

in the ACC in 2010.

## SEMINOLE COACHING STAFF

postseason shutouts was two set in 2006. Prior to Krikorian coming to Tallahassee, the most shutouts recorded in a season were nine set twice in 2003 and 2004.

His first year on the job was nothing short of magnificent leading the Seminoles to their first 20-win season and second College Cup in 2005. In his second year at the helm, the Seminoles continued their dominance reaching the College Cup for the third time in the program's 12th year. The 2008 season was no different as he directed the Seminoles to an 8-1-1 record in the ACC, their highest winning percentage (.850) in league play in school history, and to just three losses all year, the fewest recorded since the program's inception in 1995. In all six seasons, Krikorian has earned at least three NCAA Tournament wins and reached the tournament quarterfinals, a feat that had only occurred once in program history. It shouldn't be surprising when examining Krikorian's past. He won two National Championships following undefeated seasons at Franklin Pierce. He then built Hartford into a national power before coming to FSU. Krikorian has never posted a winning percentage below .700 at any of his collegiate head coaching positions. With that kind of success it is easy to see why he is one of the most successful coaches of all-time. Krikorian currently ranks 24th on the all-time list for winningest coaches across all divisions and is the fifth winningest active head coach in Division I. The Seminole coach is one of only two members of that top 20 list that coached in two divisions of the NCAA.

After what Krikorian has done in six seasons at Florida State, it would be hard not to argue that he is one of the best coaches in Division I. What the Seminole head coach is doing when it comes to consecutive victories is unprecedented in FSU soccer history. Krikorian's teams have the two best win streaks to open a season at seven (2005) and six (2006) games. In 2005, he led FSU to nine and seven-game streaks, while matching the seven-game win streak in 2008. With a 6-0 start in 2006, and a six game winning streak in 2010, the five longest win streaks in school history have all come under Krikorian's guidance. Six seasons ago, he became just the second coach in ACC history to lead his team to seven consecutive wins in conference play. He tied the mark in 2008 with a string of seven straight wins against league opponents. The Seminole boss led FSU to a school record 24-game home unbeaten streak (22-0-2), a feat covering three seasons. In 2008, the streaks continued as the Seminoles set school records for alltime unbeaten streaks (13) and road unbeaten streaks (12). Krikorian's impact at FSU was immediate. In his first 30 games, Krikorian posted a .850 winning percentage, 300 percentage points better than any previous coach. With a 2-1 victory over Stetson in 2006, he became the fastest FSU coach to earn 30 wins, reaching it in just 38 matches. He also established a new record three seasons ago when his 2006 squad had just one loss after 15 matches. No previous FSU team had ever played more than 10 games without suffering multiple losses. In 2010, Krikorian reached yet another mileston claiming victory number 100 as Seminole head coach with a dramatic 1-0 overtime victory over Wake Forest in Tallahassee.

Krikorian hasn't just produced wins; he has secured big wins as well. In the first 10 years and 206 games of FSU soccer history, the Seminoles recorded seven wins over top 10 teams. In 149 games under Krikorian, Florida State has recorded 16 top 10 victories including five in 2009. In addition to the win streaks, wins over top teams and trips to the College Cup, Krikorian led FSU to its highest ranking ever in all four college soccer polls including the first No. 1 ranking in school history. After downing Portland 2-1 to kickoff the 2006 season, the Seminoles jumped to the top spot in the nation in the Soccer America top 25 poll, a spot they held for four consecutive weeks. Following its run to the national championship game in 2007, the Seminoles finished the season ranked as high as number two in a pair of national polls.

In Krikorian's first year at the helm of the Seminole program, FSU established new records for overall wins, winning percentage, fewest losses, most ACC wins, the best ACC winning percentage and longest win streak both in and out of the conference. Krikorian's 2005 squad was the first in school history to



### KRIKORIAN YEAR-BY-YEAR

1990	Franklin Pierce	10-6-2
1991	Franklin Pierce	8-9-1
1992	Franklin Pierce	20-1-0
1993	Franklin Pierce	16-3-0
1994	Franklin Pierce*	19-0-0
1995	Franklin Pierce*	20-0-0
		93-19-3 (.809)
1996	Hartford	4-14-0
1997	Hartford	19-2-1
1998	Hartford	17-5-0
1999	Hartford	18-5-2
2000	Hartford	17-4-0
		75-30-3 (.708)
2001	Philadelphia Charge	11-5-6
2002	Philadelphia Charge	11-3-8
2003	Philadelphia Charge	5-11-5
	1 0	27-19-19 (.546)
2005	Florida State	20-4-1
2006	Florida State	18-4-4
2007	Florida State	18-6-3
2008	Florida State	17-3-3
2009	Florida State	19-5-1
2010	Florida State	16-6-1
		108-28-13 (.768)

#### 108-28-13 (./68

#### CAREER RECORD 303-96-38 (.737) CAREER COLLEGIATE RECORD 276-77-19 (.767) \* = National Champions

reach 20 wins and they matched the highest finish ever by an FSU team in ACC play as they tied for second. He led Florida State to a school-record seven wins over NSCAA top 25 teams and for the first time in program history, FSU spent a month ranked among the nation's top 10 teams in every soccer poll.

Krikorian took a Seminole team that was eliminated in the first round of the NCAA Tournament in 2004 and led them to the College Cup the very next season. He is just the sixth coach in the history of DI women's soccer to lead his team to the national semifinals in his first season at a school. FSU is now one of six schools who have gone to the College Cup under the direction of two different coaches.

For his efforts, Krikorian was honored both regionally and nationally in his first season. He was named the first ACC Coach of the Year in Seminole soccer history, the 2005 Soccer America National Coach of the Year, the 2005 Soccer Buzz National Coach of the Year, Soccer Buzz's Southeast Region Coach of the Year and the NSCAA's South Region Coach of the Year.

On top of his impressive resume in coaching the top talent at the collegiate level, Krikorian has worked with the world's best players during his stops as the head coach of the U-19 National Team and his three years with the Philadelphia Charge. Florida State's head coach has coached soccer greats from all over the world including U.S. National team stars Brandi Chastain, Kristine Lilly, Tiffeny Milbrett, Heather Mitts and Lorie Fair, English National team player Kelly Smith, French National Marinette Pinchon and Brazilian National Team players Sissi and Katia.

Florida State players haven't only been recognized for their success on the field, but in the classroom as well. Over the last six years, Florida State has earned regional/district academic awards 38 times. Katrin Schmidt and Kirsten van de Ven were named first



35

# 

# EMINOLE COACHING STAFF



team Scholar All-Americans by the NSCAA, marking the first distinction of its kind at FSU. Becky Edwards followed suit in 2008 earning a spot as a first team Scholar All-American. In 2009, Edwards was named a third team Academic All-American by CoSIDA/ESPN the Magazine. Additionally, FSU soccer players have been named to the ACC All-Academic Team 30 times including a school record seven in 2010 and six in 2007 and 2009. During the 2009-10 school year, 15 student-athletes made the Dean's List while one earned President's List honors achieving a perfect 4.0 GPA. The Seminoles finished the 2009-10 academic year with a team GPA over 3.0

The FSU coach has been at the helm of a college team for a total of 17 seasons now and he has recorded 18+ wins nine times in that span. The 2005 season bettered his first year coaching at Franklin Pierce and Hartford for wins, fewest losses and highest winning percentage.

The 2008 season got off to a fabulous start as Soccer Buzz awarded Florida State with the nation's top recruiting class - the first of its kind in the program's 16-year history. The publication ranked six freshmen in the top 40 with five receiving PARADE All-American honors. The ranking is a year removed from the 2007 class that Soccer Buzz rated second nationally and first in the Southeast Region.

KRIKORIAN'S WINNING PERCENTAGE				
YEAR	SCHOOL	RECORD	WINNING %	NCAA
1990	Franklin Pierce	10-6-2	.611	
1991	Franklin Pierce	8-9-1	.472	Semifinals
1992	Franklin Pierce	20-1-0	.952	Semifinals
1993	Franklin Pierce	19-0-0	1.000	Nat'l Champ
1994	Franklin Pierce	20-0-0	1.000	Nat'l Champ
1996	Hartford	4-14-0	.222	·
1997	Hartford	19-2-1	.886	Sweet 16
1998	Hartford	17-5-0	.773	Sweet 16
1999	Hartford	18-5-2	.760	Elite 8
2000	Hartford	17-4-0	.809	1st Round
2005	Florida State	20-4-1	.820	Semifinals
2006	Florida State	18-4-4	.769	Semifinals
2007	Florida State	18-6-3	.722	Finals
2008	Florida State	17-3-3	.804	Elite 8
2009	Florida State	19-5-1	.780	Elite 8
2010	Florida State	16-6-1	.717	Elite 8

#### U.S. U-19 NATIONAL TEAM

Prior to taking over the Seminole soccer program, Krikorian came to Florida State fresh off leading the United States U-19 National Team to the bronze medal, while winning the FIFA Fair Play Award at the 2004 U-19 Women's World Cup. As the head coach for the U.S. U-19 National Team, Krikorian was responsible for all technical aspects of the program as the team prepared for the second-ever U-19 FIFA World Championship.

His U-19 squad cruised through Group C play finishing undefeated beating South Korea, Russia and European Champion Spain. They were the only team to win all three group matches in the tournament, as the U.S. outscored its opponents 8-1. Krikorian then led the U.S. past Australia in the quarterfinals before falling to eventual World Champion Germany in the tournament semifinals. The team responded by beating Brazil 3-0 to secure the bronze medal. The win kept the U.S.'s streak alive as the only country to secure a top-three finish in all nine FIFA World Championships for women.

The team not only left Thailand with bronze medals but they also were awarded the FIFA Fair Play Trophy. Individually, U.S. midfielder Angie Woznuk received the Silver Ball as the tournament's second Most Outstanding Player and the Bronze Shoe as the tournament's third-leading scorer. Overall, Krikorian's squad outscored the competition 13-4 in the World Championships.

> Krikorian's work with the national program continued at the 2011 FIFA World Cup as he served as an advanced for the opening game fea-

turing Germany and Canada and in the stands for the U.S.A.'s amazing comeback in the quarterfinals against Brazil.

#### WUSA

As the head coach of the Philadelphia Charge from 2000-2003, Krikorian had another opportunity to coach the top players in the world and he once again proved he could develop talent and guide players to great heights. Not only did he coach 2002 WUSA MVP and Offensive MVP Pichon, but he also tutored the league's top keeper in Melissa Moore, who led the league with a 1.00 GAA. He coached the Charge to two playoff berths in his three seasons and was named the league's coach of the year in 2002. Krikorian drafted and coached 10 WUSA All-Stars in just three years on the Charge bench.

In his first season with Philadelphia, Krikorian posted 11 wins in leading the Charge into the playoffs. The team finished the season ranked third in the regular season standings. The next year the Charge once again won 11 games and finished second in the standings, which was an amazing accomplishment considering Krikorian's top player was lost for the season when Kelly Smith went down with an injury. His squad still finished the regular season 11-4-6.

#### UNIVERSITY OF HARTFORD

Krikorian had achieved an equal measure of success on the college level before jumping to the WUSA. He coached the University of Hartford for five seasons from 1996-2000 leading the squad to an Elite Eight and two Sweet Sixteen appearances during his four consecutive trips to the NCAA Tournament. He recruited five National Soccer Coaches Association of America (NSCAA) All-Americans, three academic All-Americans and his squads received the NSCAA Team Academic Award on four occasions. Overall, Krikorian's teams averaged 15 wins per season as he posted a 75-30-3 overall record while winning three conference championships. Three of his squads finished the year ranked in the NSCAA's top 15 and they were awarded the NSCAA Team Academic Award for four straight seasons.

Krikorian wasted little time in turning Hartford into a national power. After a 4-14 first season, Krikorian's Hawks won at least 17 and never lost more than five games, while advancing to the NCAA Tournament in each of his next four seasons.

Hartford immediately improved to 19-2-1 in just the second season under Krikorian including a win over national power Connecticut. Hartford also won just the second NCAA Tournament game in school history that year. In 1998, the success continued as the Hawks posted a 17-5 record while advancing to the Sweet 16. That year Krikorian led Hartford to wins over Texas A&M and Harvard in the opening round of the NCAA Tournament.

In 1999, only his third year at the helm of the Hawk program, Krikorian put together the best soccer season in school history. Hartford finished the regular season 15-4-2 and as conference champions for the third straight year. That regular season success was tame compared to the team's magical run through

scout for the United States Women's National Team. He was one of four scouts that provided expert analysis for Team USA and head coach Pia Sundhage. Krikorian scouted eight teams, in eight games covering six different cities in Germany. He was on hand in Berlin

Z

Σ

(L)

m

### seminole Soccer

# SEMINOLE COACHING STAFF

the NCAA Tournament. After opening with a home win over Princeton, Krikorian traveled to Gainesville to take on the defending National Champions. His Hawks dethroned the Gators on the road and then did the same thing a week later to Virginia in a 3-2 triple overtime win. The victory moved the Hawks into the Elite Eight for the first time in school history.

In his final season at Hartford, Krikorian put together his most impressive regular season as his Hawks went 17-2. They defeated both Virginia and Florida again. The win over Florida was a decisive 3-0 victory. Krikorian also led the Hawks to the school's firstever victory over Dartmouth in the seventh meeting between the programs.

#### FRANKLIN PIERCE COLLEGE

Krikorian came to Hartford after spending six years as the head coach at Franklin Pierce College in Rindge, NH (1990-1996) where he built one of the most dominant soccer programs in the college game. His teams won two National Championships, both during undefeated seasons, and appeared in two other final fours. His squad's had a remarkable 39-game winning streak and his 1995 National Championship team was 20-0. Krikorian's teams compiled a 93-19-3 record in six seasons. He recruited three National Players of the Year, eight All-Americans, five academic All-Americans and four national scoring champions. His team at Franklin Pierce also garnered the NSCAA Team Academic Award.

Before Krikorian arrived at Franklin Pierce, the school had an all-time record of 21-36-4 in five seasons winning just under 38% of their games. After he arrived on campus, the Ravens have had just one losing season in 14 years and have won five National Championships. Since Krikorian became the head coach and rejuvenated the program, Franklin Pierce has won almost 89% of their matches. Krikorian built the foundation for the Franklin Pierce dynasty in just six years on the job.

In 1990, his first year in New Hampshire, Krikorian went 10-6-2. The school's 10 victories were just four shy of tying the program's total from its first five years of existence. Two seasons later the Raven's were 20-1 and finished in the NCAA semifinals. After a 16-3 season in 1993 and another NCAA

semifinal, Krikorian completed his reclamation of Franklin Pierce by going a perfect 19-0 and winning the school's first-ever NCAA women's soccer championship. What did Krikorian then do for an encore? In 1995 he repeated as National Champions, this time with a record of 20-0.

After departing for Hartford after the 1995 season, the Ravens went on to capture two more National Championships and five in a six-year span. Franklin Pierce and North Carolina are still the only two schools in the history of NCAA soccer to win four consecutive NCAA Championships.

#### HONORS & AWARDS

Krikorian's two national coach of the year awards in 2005 continued an impressive trend in which the Seminole boss has been honored at every stop of his career. He was named WUSA Coach of the Year in 2002 and received numerous honors and awards throughout his coaching career prior to moving to the professional ranks. He was named the NSCAA's Northeast Division I Coach of the Year in 1997, the NSCAA Division II National Coach of the Year in 1992 and 1995, the NSCAA Division II Northeast Region Coach of the Year in 1992 and 1995 and was a two-time New England Collegiate Conference Coach of the Year in 1994 and 1995. In 1990 and 1993 he was named the Division II New England Coach of the Year as well.

He added his second ACC Coach of the Year award in 2009 after leading the Seminoles to a share of the ACC regular season title and the top seed in the league tournament for the first time in school history. The Seminole field general led the Garnet and Gold to a 14-3-1 regular season record including a mark of 7-2-1 in the ACC. His Seminoles finished the season 9-3-0 against ranked opponents.

Krikorian was a standout player at St. Anselm College in Manchester, N.H. from 1981-1983. He was a two-time captain and team MVP. In 1983, he was a New England Indoor Soccer League (NEISL) All-Star and a first team All-New England selection.

#### PERSONAL

Krikorian graduated with a degree in history from St. Anselm College and he earned his master's degree in education from Keene (NH) State College in 1994. Krikorian also served as an assistant men's coach at the University of Maine at Farmington and was a Social Studies teacher at Mt. Abram High School in Maine and Raymond High School in New Hampshire. Krikorian was born in Malden, Mass. on March 28, 1960. He is married to the former Linda Mastrogiovanni. They have two children Alexandra (10) and Michael (8).



#### KRIKORIAN ALL-TIME Versus D-i opponents

OVERALL	NCAA
Alabama-Birmingham 1-0	
Arizona State	
Arkansas	1-0
Boston College	
Boston University 5-2	
Brown	
Cal-Berkley	
UCLA	
Canisius	
Central Connecticut 1-0	
UCF	
The Citadel	1.0
Colgate	
Connecticut	
Cornell	
Dartmouth1-3-1 Delaware	
Detaware	
Duke	
Fairfield1-0	
Florida	
Florida Atlantic	
Florida Guir Coast	
Francis Marion 1-0	
George Mason 1-0	
Gonzaga	
Harvard4-2-1 Hofstra	
Holy Cross	
Illinois	
Jacksonville 4-0	
Kennesaw State	
Loyola (MD) 1-0 Loyola Marymount 1-0	
LSU	
Maine 4-1	
Marquette 1-0	
Maryland RC 1.0	
Maryland-BC 1-0 Massachusetts 0-1	
Mercer	
Miami 6-0	
Middle Tennessee State 1-0	
Mississippi	1-0
New Hampshire	
North Carolina1-9-2	0-0-1
NC State 6-0	
North Florida	
Notre Dame	1-3
Penn State	
Pittsburgh 1-0	
Portland 1-1	
Princeton	
Rutgers	
Santa Clara	
Siena 1-0	
South Alabama 1-0	
South Carolina0-0-1 USF1-0	1.0
USF	
Southern Cal 1-1	
Stanford	
Stetson	1.0
Texas	
Towson	1-0
Troy 1-0	
Vermont	
Virginia2-5-3 Virginia Tech7-0-1	
Virginia Tech	
Wake Forest5-3-1	
Yale	
184-58-16 (.744)	26-10-1 (.716)



# Seminole Coaching Staff

Seminole

SOCCE



ERIC BELL

ASSOCIATE HEAD COACH College of Wooster '92

SIXTH SEASON AT FSU

Eric Bell enters his sixth season with the Seminole soccer program and fourth as associate head coach. He spent his first two years as an assistant coach earning a promotion to associate head coach in the spring of 2008. Bell has also served as recruiting coordinator since coming to Florida State in 2006.

Since his arrival in Tallahassee, Bell has helped guide the Seminoles to back-to-back College Cup appearances in 2006 and 2007 including a berth in the school's first national championship game in 2007. In his first five years, the Seminoles have compiled an overall record of 88-24-12 while finishing no lower than second place in the Atlantic Coast Conference. Bell has coached the 2007 MAC Hermann Trophy winner, a pair of national Freshman of the Year, 15 All-Americans, the 2008 ACC Freshman of the Year, 2007 and 2009 ACC Offensive Players of the Year and a handful of student-athletes who have competed internationally.

In overseeing the defensive scheme, Bell has led the Seminoles to a sub-1.00 goals against average in each of his five seasons en route to a 0.79 GAA during that span. The Seminole backline has averaged over 12 shutouts a season under Bell reaching double-digits all five years, while posting a school-record 14 shutouts in both 2006 and 2008. In 2008, FSU set the school record for the fewest goals allowed (15) and the lowest goals against average (0.63). In 2010, the Seminoles gave up a league-low five goals during conference play, while leading the ACC in shutouts with 13.

As recruiting coordinator, Bell made school history as the 2007 class earned its highest national ranking. The Seminoles were recognized by Soccer Buzz with the nation's second-best recruiting class, while grabbing the top spot in the Southeast Region. At the time, both rankings were the highest garnered in program history. Of the 11 freshman, five ranked in the top 150 by Soccer Buzz while Erin McNulty and Sanna Talonen ranked among the nation's top international recruits.

The 2007 class made major contributions on the offensive side becoming the highest scoring team in school history as the Seminoles tallied 233 points on 81 goals and 71 assists. The mark shattered the previous record of 188 points (65 goals, 58 assists) set in 2005. Four freshman including Sanna Talonen, Amanda DaCosta, Marissa Kazbour and Rachel Lim finished among the top scorers on the team while Talonen and DaCosta were named National Freshman of the Year by Soccer America and Soccer Buzz, respectively. The freshmen class was responsible for 88 of the 233 points registered in 2007 contributing to 37 percent of the total scoring.

Defensively, Erin McNulty set a trio of freshman single-season records for wins (18), shutouts (8.0) and goals against average (0.94) as the Winnipeg, Manitoba, Canada native started all 27 games in goal.

In 2008, Bell once again made school history as Soccer Buzz awarded Florida State with the top recruiting class in the nation. The publication ranked six freshmen in the top 40 with five receiving PARADE All-American honors. Tiffany McCarty was recognized for her outstanding season becoming the first Seminole in school history to earn ACC Freshman of the Year honors. The accolades continued to pour in as Tori Huster and Casey Short joined McCarty as Freshman All-Americans.

The 2009 class was ranked as the fourth-best recruiting class in the Atlantic Coast Conference by TopDrawerSoccer.com. Bell's 2011 class features 10 newcomers including eight freshmen and two transfers that bring a combination of success at the international, club and high school levels.

Prior to his arrival in Tallahassee, Bell spent four years as an assistant coach and recruiting coordinator at the University of Illinois. In 2005, he was named NSCAA Central Region Assistant Coach of the Year while working at one of the top soccer programs in the Big Ten. For the past decade, Bell has been an assistant and head coach on both the men's and women's side of the college game. He is a member of the coaching staff for Region II of the Olympic Development Program.

With Bell on staff at Illinois, the Fighting Illini had tremendous success on the field and on the recruiting trail. After going 9-11-1 in 2002, his first year with the Illini, the team went 16-4-2 the very next season en route to posting an overall record of 44-17-7 from 2003-2005. During that span, the Fighting Illini advanced to three straight NCAA Tournaments. In 2004, Illinois made school history advancing to the national quarterfinals of the NCAA Tournament for the first time ever.

As recruiting coordinator, Bell attracted some of the nation's top talent to Champaign. His 2005 recruiting class was ranked 23rd by SoccerBuzz and his 2006 class was ranked ninth with six signees among the top 200 in the nation. Bell comes from a strong academic background as well. As the head coach at Indiana University of Pennsylvania his team compiled a GPA of 3.43 in 2000, the third-highest team GPA in Division II that year. Three years ago, senior Christen Karniski was named an NSCAA/adidas first team scholar All-American at Illinois. Florida State has also seen academic success under Bell over the last four years posting an overall team GPA above a 3.0. Katrin Schmidt and Kristen van de Ven became the school's first Scholar All-Americans earning first team honors by the NSCAA in 2007. Becky Edwards added to the growing list of Scholar All-Americans at Florida State receiving first team honors in 2008 and 2009. Also in 2009, Edwards became the first Seminole soccer player to be recognized as an Academic All-American at the national level as she was named to the third team by CoSIDA/ESPN the Magazine.

Before coming to Illinois, Bell spent 2001 as an assistant coach for Minnesota's women's soccer team. He organized and directed the soccer booster club for the Golden Gopher program in addition to his regular coaching and recruiting duties. Bell was also involved with the Minnesota Youth Soccer Association as the ODP state team head coach in 2001. Prior to heading to Minnesota, Bell was the head coach at Indiana University of Pennsylvania for the 2000 season.

From 1997-2000, Bell was an assistant coach for both the men's and women's soccer teams at Ashland University in Ohio. While there, he helped the women's team to three consecutive conference titles from 1997-99 and to the NCAA Division II national semifinals in 1998.

Bell is a United States Soccer Federation A Licensed coach and a member of the National Soccer Coaches Association of America. He attended the College of Wooster where he earned a B.A. in 1992. As a player, he led his team to two NCAA Division III tournament appearances in 1989 and 1990 and to a North Coast Athletic Conference title in 1989. He was voted the team's best offensive player following the 1991 season. Bell and his wife, April, were married in May of 2001. They have two children, Malena, 9, and Cameron, 7.



### Seminole Soccer

# SEMINOLE COACHING STAFF



ASSISTANT COACH WESTERN ILLINOIS '99 THIRD SEASON AT FSU

Mike Bristol enters his third season at Florida State where his primary responsibilities with the Seminoles include the training of the goalkeepers and team defense, as well as recruiting and scouting duties. Bristol joined the Seminole coaching staff after spending five seasons as an assistant coach with the Eclipse Select Soccer Club in Libertyville, Ill.

Following his first season in Tallahassee, the Seminole defense turned in the third lowest goals against average in school history at 0.85 allowing 22 goals in over 2,300 minutes of action. Under the direction of Bristol, Florida State reached double figures in shutouts for the fifth straight year blanking opponents 10 times in 2009. In the ACC, the Seminoles finished the year fourth in GAA, tied for fourth in goals allowed and fifth in shutouts.

Bristol's work with a very young defensive squad, comprised of two sophomores and two freshmen, was on full display right from the very beginning as the defensive unit opened the season posting three consecutive shutouts. The Seminoles allowed just seven shots through the first three games including three shots on goal. The three shutouts to open the season marked the first time such a feat occurred in school history. The stifling defense was at it again in the ACC Championship in Cary, N.C., with the Seminoles recording consecutive shutouts in the first two matches of the tournament for just the second time in the 15 years of the program's existence.

His second season in Tallahassee was just as impressive transitioning Kelsey Wys into one of the most dominant goalkeepers in the nation during her freshman campaign in 2010. Wys started 22 matches between the posts for the Seminoles tallying over 2004 minutes while registering a 16-5-1 record, 91 saves and 12 shutouts. She allowed just 17 goals on the year including five during the ACC regular season en route to a goals against average of 0.76 on the year. Wys finished the season leading the ACC in saves, shutouts, shutouts per

game and save percentage (.843). She would go on to earn a spot on the All-ACC Second Team, All-ACC Freshman Team and garner second team Freshman All-America honors from Soccer America. The Seminole defense went on to lead the ACC in shutouts (13), while ranking second in saves and goals allowed with 20.

During his time with the Eclipse, Bristol led the club team to four national championships; had five goalkeepers selected as pool members of national teams and eight goalkeepers named to regional teams. In 2008, Bristol tutored Alexa Gaul (University of Texas) and Taylor Vancil, a member of the Seminole squad in 2011, who both served as goalkeepers on the United States U-17 National Team that finished second at the 2008 FIFA Youth World Cup in New Zealand. Four of his goalkeepers received the Golden Glove Award at the USYSA National Championships, presented to the tournaments most outstanding goalkeeper. Vancil was one of the Golden Glove Award recipients as she was recognized as the best goalkeeper at the 2008 World Cup.

Bristol has spent part of his coaching career as a goalkeeper coach at the collegiate level as well. He was an assistant coach at Illinois State University

from 2002-04 where he was in charge of the goalkeepers and the backs. During his time at Illinois State his goalkeepers ranked in the top 12 nationally in goals against average. Following his time at Illinois State, Bristol served as the goalkeeper coach for the women's program at the University of Maryland.

His coaching background also includes stints with the Region II ODP and Illinois ODP programs. Bristol also traveled to Germany as the goalkeeper coach with the 1992 Regional ODP team. During the 2009-10 season, he was named the Region III ODP Goalkeeping Director. Bristol has earned a level 3 goalkeeping diploma as well as a premier diploma both from the NSCAA. The Granite City, Ill., native is also on the NSCAA goalkeeping instructional staff for state and regional diplomas. Bristol earned his national goalkeeping license from the United States Soccer Federation (USSF).

As a player, Bristol was a four-year starting goalkeeper at Western Illinois University (1995-99). During his freshman season, he was voted team most valuable player and earned first team All Mid-Continent Conference honors. Bristol served as team captain for three years and was selected to numerous all-tournament teams. Following his collegiate career, Bristol played for the PDL Cocoa Expos soccer team in Cocoa Beach, Fla., during the summer of 1999.

Bristol graduated with a degree in Secondary Education and a master's degree in Sports Management from Western Illinois University.



S

(7)

Ξ

z

0

-

m

S

# SEMINOLE COACHING STAFF

EMINDLE



Joshua S. Walters, Sr.

DIRECTOR OF SOCCER OPERATIONS

COLUMBIA SOUTHERN '04

SECOND SEASON AT FSU

Joshua Walters is in his second season at Florida State serving as the Director of Soccer Operations. Walters is responsible for the day to day operations of the Seminole soccer program including team travel, game day operations and community involvement. He will also oversee all aspects of the Seminole Soccer budget. In addition, Walters will communicate with the Garnet and Goal Club and the Seminole Boosters on a regular basis.

Prior to his arrival in Tallahassee, Walters spent three years as an assistant coach with the women's soccer program at Utah State. With the Aggies, Walters served as the recruiting coordinator and first assistant responsible for general attacking shape, set pieces, recruiting visits, team travel, video analysis, camps and scheduling opponents. Along with his duties for Utah State, Walters earned positions on both the Region IV and Utah Olympic Development Program (ODP) staffs.

In his first two years at Utah State, Walters was instrumental in helping the Aggies increase their goal total from 18 in 2006 to 40 in 2007. USU scored a solid 32 goals in 2008. On the other side of the ball, goalkeeper Ali Griffin had another strong season earning second-team all-WAC honors. She ended the season with a 1.12 GAA and ended her storied USU career with a 1.00 GAA.

Walters came to Utah State from Houston, Texas where he was an assistant coach for the Univer-

sity of Houston, working primarily with the defenders and goalkeepers. Under his guidance, the UH goalkeepers posted the lowest goals against average in school history of 1.10 GAA and set a school record with five shutouts in 2005, his first season with the Cougars. In 2006, UH goalkeeper Shelby Scott posted four individual shutouts, the second highest single-season total, while earning a spot on the Israeli National Team.

Before his stint at Houston, Walters served 12 months as a First Lieutenant with Brigade S2 (Military Intelligence) of the Florida National Guard during Operation Enduring Freedom V in Bagram, Afghanistan. While in Afghanistan, Walters set up and directed a soccer clinic as well as a series of games for Afghan youths. He later made a presentation on his experiences to the 2005 NSCAA Convention and was awarded the NSCAA Honorary All-American Award.

During his military deployment, Walters received the Bronze Star for Valor and Service, the Global War on Terrorism Expeditionary Medal and the Humanitarian Service Medal.

Prior to his military duties, Walters was the head coach at Lawton Chiles High School in Tallahassee, Fla., from 2000-05. During Walters' first stint in Tallahassee, his teams received the NSCAA/ adidas Team Academic Award for three consecutive seasons. Walters was also head coach of the Tallahassee United Futbol Club in 2002. Walters



received his associate's degree of the arts from Marion Military Institute in 1998. He captained the soccer team and also earned MVP honors.

After graduating from MMI, he was commissioned as a signal officer in the Florida National Guard. Walters' coaching career started in Tallahassee at Godby High School, where he coached from 1998-2000. Additionally, he was the head coach for the Top of Florida Soccer Club until 2001.

A 2004 graduate of Columbia Southern University, Walters received his bachelor of arts in sports management and graduated cum laude. Walters holds an NSCAA Advance National Diploma, as well as NSCAA Goalkeeper Advance National and USSF "C" licenses.

Walters, a native of Winston-Salem, N.C., is married to Amy Lucas, a former Ole Miss soccer player. They have two children, Joshua "J.J." Shawn Walters, Jr. (3) and Rylan Avery (1).



# SOCCER SUPPORT STAFF



Robin Gibson Director of Sports Medicine



Morinao Imaizumi Volunteer Coach



Jean Rettig Graduate Assistant



Melissa Terry Strength & Conditioning Coach



Cathy Badger Soccer Academic Support Specialist



**Greg Beach** Athletic Training Student



Craig Campanozzi Video Coordinator



Amber Cornell Equipment Manager



Courtney Costello Student Manager



Alex Dominato Compliance Coordinator



Brian Donaway Field Supervisor



Nicole Haves Marketing Assistant



**Tanya Johnson** Equipment Supervisor



**Chuck Morris** Assistant AD/ Ops & Event Management



Roger Schmidt Athletic Training Student



Logan Speicher Athletic Training Student



Laurie Swiger Assistant AD/ Ops & Event Management



Mike Traylor Athletic Training Student



Zachary Woodrich Business Office





# 2010 SERSON IN REVIEW



#### 2010 SEMINOLE SOCCER TEAM

#### SEMINOLE QUICK HITS

\* Florida State closed out the season with an overall record of 16-6-1. The Seminoles have finished with at least 16 wins in each of the six seasons under head coach Mark Krikorian. It marked the seventh time in school history the Seminoles have reached the 16-win plateau.

\* The Seminoles finished second in the Atlantic Coast Conference with a league record of 7-2-1 and 22 points, just two points shy of ACC regular season champion North Carolina. FSU has finished in the top four of the league standings in each of the last 10 seasons.

\* Florida State returned to the NCAA Tournament for the 11th consecutive season in 2010. Not too bad for a program that has been in existence for just 16 seasons. After not reaching the postseason in its first five years, the Seminoles are now just one of 11 schools out of 322 playing Division I soccer that have gone to 11 consecutive tournaments. Of those 11 schools, four are from the ACC (Florida State, North Carolina, Virginia and Wake Forest).

\* FSU is 30-10-2 all-time in the NCAA Tournament - good for the fifth best winning percentage and eighth most wins in Division I postseason history. The Seminoles' postseason run resulted in a berth in the quarterfinals for the sixth straight year and seventh time overall. FSU is 3-3-1 all-time in quarterfinal action advancing to the College Cup on four previous occasions.

\* Head Coach Mark Krikorian surpassed 100 career victories at Florida State with Florida State's victory over Wake Forest. Among active Division I coaches, Krikorian has the fifth highest winning percentage (.767) and ranks 14th in wins.

\* Senior Amanda DaCosta was named as a first team member on the ACC All-Conference team, marking a Florida State record as the first ever Seminole to be named an all-conference player four times.

\* Florida State set a school record with seven players named to the ACC All-Conference team, with Amanda DaCosta and Toni Pressley earning first team accolades and Tori Huster, Kelsey Wys, Kassey Kallman, Ines Jaurena and Casey Short making the second team.

\* Junior Tori Huster was named to the CoSida/ESPN Academic All District III team as a second team member.

\* Senior Rachel Lim was named the ACC Women's Soccer Player of the Week on October 4th for her golden goal against Wake Forest in a 1-0 overtime victory. The win was also Mark Krikorian's 100th as head coach at Florida State.

\* The 2010 Seminole squad finished the season with a 10-1-1 home record. Florida State has gone 23-2-1 at the Seminole Soccer Complex over the past two seasons.

\* Defensively, the Seminoles posted an ACC best 14 goals allowed during the regular season, and the third lowest goals against average at 0.85 allowing 20 goals in 23 games of action. For the fifth straight year, Florida State reached double figures in shutouts recording an ACC best 13 shutouts in 2010.

#### HONORS & AWARDS

All-ACC		
First Team		
First Team		
Second Team		
Second Team		
Second Team		
Second Team		
Second Team		

#### ACC All-Academic Team

Janice Cayman	Amanda DaCosta
Tori Huster	
Kassey Kallman	Casey Short
Kelsey Wys	

#### ACC Academic Honor Roll

Tiana Brockway	Janice Cayman
CC Cobb	Katya Gokhman
Tori Huster	Ines Jaurena
Jordan Johnson	Kassey Kallman
Erin McNulty	
Jessica Price	Casey Short
Ella Stephan	Kelsey Wys

#### All-Americans

Amanda DaCosta.....NSCAA - Third Team Toni Pressley......SA - First Team TDS - Third Team....NSCAA - Fourth Team

Freshman	All-Americans

Kassey Kallman	SA - First Team
· · · · · · · · · · · · · · · · · · ·	TDS - Second Team
Kelsey Wys	SA - Second Team
	TDS - Second Team
Kelsey Wys	SA - Second Team

#### MAC Hermann Trophy

Tiffany McCarty	Watch Lis	t
Toni Pressley	Watch Lis	t

#### NSCAA All-Region Accolades

Amanda DaCosta	First Team
Toni Pressley	First Team
Tori Huster	

#### NSCAA Academic All-Region

Casey Short	First Team
Janice Cayman	Second Team
Tori Huster	Second Team
Ella Stephan	

CoSIDA Academic All-District III Tori Huster...... Second Team

Lowe's Senior CLASS Award Amanda DaCosta...... Watch List

ACC Player of the Week Rachel Lim ......(10/4)

Soccer America Preseason All-American Toni Pressley...... Defender

WSU Invitational All-Tournament Team Amanda DaCosta......Tori Huster Kassey Kallman......Toni Pressley Kelsey Wys

SA - Soccer America; TDS - TopDrawerSoccer; NSCAA - Nat'l Soccer Coaches Assoc. of America

Ē

Σ

(L)

m

### seminole Soccer

# **2010 SEASON IN REVIEW**

#### ACC ACCOLADES

- Florida State placed a combined seven studentathletes on the 2010 All-ACC teams - two first team selections (Amanda DaCosta, Toni Pressley), five second team selections (Ines Jaurena, Kassey Kallman, Casey Short, Tori Huster, Kelsey Wys) and one All-ACC Freshman team honoree (Kallman).
- Since 2000, FSU has received 26 first team All-ACC selections, second most in the league behind only North Carolina (33).
- With DaCosta's first team selection, she became the first four-time All-ACC honoree at Florida State surpassing India Trotter, who earned first team All-ACC accolades three times (2004-06).

#### **GOLDEN GOALS**

- FSU's Rachel Lim and Tori Huster scored golden goals in 2010 against Wake Forest and Arkansas.
- The Seminoles have registered a golden goal in each of the last 11 seasons.
- A total of 20 golden goals have been recorded in school history including six on the road.

#### THERE IS NO PLACE LIKE HOME

- Florida State closed out the 2010 season with a home record of 10-1-1. The mark included a perfect 3-0-0 record in the NCAA Tournament and a 4-0-1 ledger against conference foes inside the friendly confines of the Seminole Soccer Complex.
- The Seminoles are unbeaten at home over their last 14 ACC regular season games posting a record of 13-0-1. FSU's last loss at home in league play came at the hands of Virginia, a 1-0 setback on September 25, 2008. The Seminoles and Cavaliers played to a scoreless tie in 2010.
- FSU entered the 2010 season on a 15-game home winning streak, the longest such streak in school history, surpassing the previous record of 11 set over two seasons from 2003 to 2004. The streak was snapped at 16 games in a overtime loss against rival Florida.

#### PRESSLEY EARNS FIRST TEAM ALL-AMERICA HONORS

- Florida State University junior defender Toni Pressley garnered first team All-America honors from Soccer America in 2010 becoming the 11th Seminole in program history to earn first team accolades.
- It marked the sixth straight year that a Seminole has been named a first team All-American.Pressley kicked the game-winning goal against USF in the second round of the NCAA Tournament and was previously selected as a first team All-ACC member.
- Pressley finished the 2010 season with a team high three game-winning goals and helped lead the Seminoles to the top ranked defense in the ACC during

#### **DEFENSIVE SUCCESS**

the regular season.

- Behind a strong defensive front, freshman Kelsey Wys posted a freshman school record for goals against average (0.76) and shutouts (12), while her wins (16) and saves (91) rank as the second most all-time.
- The Seminoles posted the top ranked defense in the ACC during the regular season allowing a league-low five goals against conference foes and 14 goals during the regular season.
- The defensive unit opened the season posting three consecutive shutouts the second time it has happened in school history.
- The Seminole defense posted an ACC best 13 shutouts including a league best six shutouts in ACC play en route to a conference best 0.49 goal against average in ACC action.




2010 NCAA STAT LEADERS		
Individual Rankings Goals Per Game Janice Caymant-109th (0.455)		
<u>Assists Per Game</u> Tori Huster t-130th (0.32)		
<u>Points Per Game</u> Janice Caymant-116th (1.14)		
<u>Goals Against Average</u> Kelsey Wys		
Team Rankings		
<u>Scoring Offense</u> Florida State		
<u>Goals Against Average</u> Florida State57th (.850)		
<u>Shutout Percentage</u> Florida State12th (.565)		
<u>Save Percentage</u> Florida State51st (.829)		
2010 ACC STAT LEADERS		
Individual Rankings		
<u>Goals Against Average</u> Kelsey Wys 2nd (0.76)		
<u>Save Percentage</u> Kelsey Wys1st (.843)		
<u>Saves Per Game</u> Kelsey Wys 4th (4.14)		

<u>Shutouts Per Game</u> Kelsey Wys......1st (0.55)

#### Team Rankings

<u>Snots</u> Florida State	6th (13.04)
Points Florida State	5th (5.65)
<u>Goals Per Game</u> Florida State	5th (1.96)
<u>Assists Per Game</u> Florida State	6th (1.74)
<u>Goals Allowed</u> Flo <del>r</del> ida State	t-2nd (0.87)
<u>Goals Against Average</u> Florida State	3rd (0.85)
<u>Saves</u> Florida State	2nd (4.22)
<u>Shutouts</u> Florida State	1st (0.57)



SEMINDLES

2003, 2005, 2006, 2007 COLLEGE CUP ~ 2009 ACC REGULAR SEASON CHAMPS



nole

#### FINAL INDIVIDUAL STATS

Overall: 16-6-1; ACC: 7-2-1; Home: 10-1-1; Away: 5-4-0; Neutral: 1-1-0

20       Jarice Cayman       22.2       1446       9       5       23       40       225       25       6.25       2       0.0         10       Tori Huster       21-21       1736       6       7       19       55       1.09       28       5.09       3       0.0         12       Breezy Hupp       23-9       1430       5       2       12       38       1.32       16       4.21       1       0.0         13       Amada DaCosta       22-22       1966       4       2       10       19       2.11       12       .563       3       .33         28       Rachel Lim       19       1.5       .251       47       .538       1       0.0         2       Ins Jaurena       21-20       17.3       4       6       9       .111       4.444       0       1.1         17       Ella Stephan       12-2       383       1       3       6       .167       3       .500       0       0.0       0       0       0       0       0       0       0       0       0       0       0       0       0       0       0       0       .500		##	Name	GP-GS	Min	G	Α	Pts	Sh	Shot%	SOG	SOG%	GW	РК-	ATT	
10         Tori Huster         21-21         1736         6         7         19         55         .109         28         .509         3         0.0           3         Casey Short         22-22         1839         5         3         13         38         .132         18         .474         1         0.0           12         Breezy Hupp         23-9         1430         5         2         12         38         .132         18         .474         1         0.0           13         Amanda DaCosta         22-22         1640         4         2         10         13         .121         12         .564         3         .00           21         Ines Jaurena         21-22         1737         1         4         6         9         .111         4         .444         0         1-1           17         Hila Stephan         20-18         1737         1         3         6         .167         4         .667         0         0         0         0         0         0         0         0         0         0         0         0         0         0         0         0         0         0														1 11-		
3       Casey Short       22-22       1839       5       3       13       38       .132       18       .474       1       0.0         12       Breezy Hupp       23-9       1430       5       2       12       38       .132       16       .421       1       0.0         13       Amanda DaCosta       22-22       1966       4       2       10       19       .211       12       .532       3       .33         28       Rachel Lim       19-15       1161       3       4       10       12       .250       4       .333       2       0.0         9       Kassey Kallman       22-22       2022       3       3       9       13       .231       7       .538       1       0.0         17       Ella Stephan       21-20       1737       1       4       6       9       .111       4       .444       0															~ ~	
12       Breey Hupp       23-9       1430       5       2       12       38       .132       16       .421       1       0.0         13       Amanda DaCosta       22-22       1640       4       2       10       33       .121       12       .364       3       0.0         23       Toin Pressley       22-22       1966       4       2       10       19       .211       12       .534       3       2       0.0         9       Kasey Kallman       12-22       2022       3       9       13       .231       7       .538       1       0.0         2       Ines Jaarena       21-20       1737       1       4       6       9       .111       4       .444       0       1-11         17       Ela Stephan       20-18       1272       1       1       3       6       .1677       4       .667       0 <td< td=""><td></td><td></td><td></td><td></td><td></td><td></td><td></td><td></td><td></td><td></td><td></td><td></td><td></td><td></td><td></td><td></td></td<>																
13       Amanda DaCosta       22-22       106       4       2       10       33       .121       12       .364       3       0.0         23       Toni Pressly       22-22       1966       4       2       10       19       .211       12       .632       3       .3.3         28       Rakel Lim       19.1       11       3       4       .0       12       .250       4       .333       2       0.0         9       Kassey Kallman       22-22       20/22       3       3       9       13       .231       7       .538       1       0.0         2       Ines Jaurena       21-20       1737       1       4       6       9       .111       4       .444       0       1-1         17       Bit Stran Brockway       20-20       1777       0       3       3       5       .000       2       .400       0       0.0         15       Tian Brockway       19-2       .232       1       0       2       .333       1       .333       0       0.0       0       .200       .2400       0       0.0       .250       0       0.0       0       .20							-	-								
23       Toni Pressley       22-22       1966       4       2       10       19       2.11       12       6.32       3       3.3         28       Rachel Lim       19-15       1161       3       4       10       12       2.250       4       3.33       2       0.00         9       Kassy Kallman       22-22       2022       3       3       111       4       4444       0       1.11         17       Ella Stephan       20-18       1272       1       1       3       6       1.67       3       .607       0       0.00         15       Tiana Brockway       20-20       1777       0       3       3       5       .000       2       .400       0       0       0.0         16       CC Cobb       18.41       396       1       0       2       5       .200       2       .400       0       0       0       0       0       0.00       0       0.00       0			, ,,													
28       Rachel Lim       19-15       1161       3       4       10       12       .250       4       .333       2       0.0         9       Kassey Kallman       22-22       2022       3       3       9       13       .231       7       .538       1       0.0         2       Ines Jaurena       21-20       1737       1       4       6       9       .111       4       .444       0       1.1         17       Ella Stephan       20-18       1272       1       1       3       6       .167       3       .500       0       0.0         15       Tiana Brockway       20-20       1777       0       3       3       5       .000       2       .400       0       0.0         16       CC cobb       18-1       396       1       0       2       5       .200       2       .400       0       0.0       0       0.0       0.0       0       0.0       0       0.0       0       0       0.0       0       0.0       0.0       0.0       0.0       0       0.0       0.0       0.0       0.0       0.0       0.0       0.0       0.0																
9       Kassey Kallman       22-22       2022       3       3       9       13       .231       7       .538       1       0-0         2       Ines Jaurena       21-20       1737       1       4       6       9       .111       4       444       0       1-1         17       Ella Stephan       20-20       1777       0       3       3       5       .000       2       .400       0       0-0         16       CC Cobb       18-1       396       1       0       2       3.333       1       .333       0       0-0         16       CC Cobb       18-1       396       1       0       2       3       .333       1       .333       0       0-0         16       CC Cobb       18-1       396       0       2       3       .333       1       .333       0       0-0         11       Tifani Mullen       15-3       417       0       1       1       4       .000       1       .250       0       0         24       Niki Mercicer       5-1       106       0       0       0       .000       0       .000       0			2													
2         Ines Jaurena         21-20         1737         1         4         6         9         .111         4         .444         0         1-1           17         Ella Stephan         20-18         1272         1         1         3         6         .167         3         .500         0         0-0           8         Katya Gokhman         12-2         383         1         1         3         6         .167         4         .667         0         0-0           15         Tiana Brockway         20-20         1777         0         3         3         5         .000         2         .400         0         0-00           16         CC Cobb         18-1         .396         1         0         2         5         .200         2         .400         0         0-0           5         Eirin Kleppa         19-2         664         0         1         1         4         .000         1         .500         0         0         0         .000         1         .500         0         0         .000         0         .000         0         .000         0         .000         .000 <t< td=""><td></td><td></td><td></td><td></td><td></td><td>-</td><td></td><td></td><td></td><td></td><td></td><td></td><td></td><td></td><td></td><td></td></t<>						-										
17       Ella Štephan       20-18       1272       1       1       3       6       .167       3       .500       0       0-0         8       Katya Gokhman       12-2       383       1       1       3       6       .167       4       .667       0       0-0         15       Tiana Brockway       20-20       1777       0       3       3       5       .000       2       .400       0       0-0         16       CC Cobb       18-1       396       1       0       2       5       .200       2       .400       0       0-0         7       Lindsey Rice       7-2       232       1       0       2       3       .333       1       .3333       0       0-0         5       Eirin Kleppa       19-2       664       0       1       1       4       .000       1       .250       0       0-0         26       Jordan Johnson       19-5       604       0       1       1       4       .000       1       .250       0       0-0         25       Micah Brown       6-0       135       0       0       0       .000       0 <td></td> <td></td> <td></td> <td></td> <td></td> <td>-</td> <td>-</td> <td></td> <td></td> <td></td> <td></td> <td></td> <td></td> <td></td> <td></td> <td></td>						-	-									
8         Katya Gokhman         12-2         383         1         1         3         6         .167         4         .667         0         0-0           15         Tiana Brockway         20-20         1777         0         3         3         5         .000         2         .400         0         0-0           16         CC Cobb         18-1         396         1         0         2         3         .333         1         .333         0         0-0           7         Lindsey Rice         7-2         232         1         0         2         3         .333         1         .333         0         0-0           5         Eirin Kleppa         19-2         664         0         1         1         5         .000         3         .429         0         0-0           26         Jordan Johnson         19-5         604         0         1         1         4         .000         1         .250         0         0-0           24         Niki Mercier         5-1         106         0         0         0         .000         0         .000         0         .000         .000         .000																
15       Tiana Brockway       20-20       1777       0       3       3       5       .000       2       .400       0       0-0         16       CC Cobb       18-1       396       1       0       2       5       .200       2       .400       0       0-0         7       Lindsey Rice       7-2       232       1       0       2       3       .333       1       .333       0       0-0         5       Eirin Kleppa       19-2       664       0       1       1       7       .000       3       .429       0       0-0         26       Jordan Johnson       19-5       604       0       1       1       4       .000       1       .500       0       0-0         24       Niki Mercier       5-1       106       0       0       0       .000       0       .000       0       0-0       0       .000       0       0.000       0       .000       0       .000       0       .000       0       .000       0       .000       0       .000       0       .000       0       .000       .000       0       .000       .000       .000			-					-								
16       CC Cobb       18-1       396       1       0       2       5       .200       2       .400       0       0-0         7       Lindsey Rice       7-2       232       1       0       2       3       .333       1       .333       0       0-0         5       Eirin Kleppa       19-2       664       0       1       1       7       .000       3       .429       0       0-0         26       Jordan Johnson       19-5       604       0       1       1       4       .000       1       .500       0       0-0         26       Jordan Johnson       19-5       604       0       1       1       4       .000       1       .500       0       0-0         24       Nki Mercier       5-1       106       0       0       0       0       0.000       0       .000       0       0-0         22       Mbby Carr       6-1       145       0       0       0       .000       0       .000       0       0-0       0       .000       0       .000       0       .000       0       .000       .000       .000       .000       <			•													
7       Lindsey Rice       7-2       232       1       0       2       3       .333       1       .333       0       0-0         5       Eirin Kleppa       19-2       664       0       1       1       7       .000       3       .429       0       0-0         11       Tifani Mullen       15-3       417       0       1       1       5       .000       3       .600       0       0-0         26       Jordan Johnson       19-5       604       0       1       1       4       .000       1       .250       0       0-0         24       Niki Mercier       5-1       106       0       0       0       0.000       0       .000       0       0-0         22       Abby Carr       6-1       145       0       0       0       0.000       0       .000       0       0-0         10       Kelsey Wys       22-22       2003       0       0       0       .000       0       .000       0       0       .00       0       .000       0       .000       .000       0       .000       .000       .000       .000       .000       .000<							-									
5         Eirin Kleppa         19-2         664         0         1         1         7         .000         3         .429         0         0-0           11         Tifani Mullen         15.3         417         0         1         1         5         .000         3         .600         0 <td< td=""><td></td><td></td><td></td><td></td><td></td><td></td><td></td><td></td><td></td><td></td><td></td><td></td><td></td><td></td><td></td><td></td></td<>																
11       Tifani Mulen       15-3       417       0       1       1       5       .000       3       .600       0       0-0         26       Jordan Johnson       19-5       604       0       1       1       4       .000       1       .250       0       0-0         24       Niki Mercier       5-1       106       0       0       2       .000       1       .250       0       0-0         25       Micah Brown       6-0       135       0       0       0       0.000       0       .000       0       0-0         22       Abby Carr       6-1       145       0       0       0       0.000       0       .000       0       0-0         19       Kelsey Wys       22-22       2003       0       0       0       0.000       0       .000       0       0-0         0       Madison Winter       3-1       109       0       0       0       0.000       0       0.000       0       0-1         19       Kelsey Wys       22-22       2004:06       17       0.76       91       .843       16       5       1       12       0				19-2	664	0	1	1			3				0-0	
26       Jordan Johnson       19-5       604       0       1       1       4       .000       1       .250       0       0-0         24       Niki Mercier       5-1       106       0       0       2       .000       1       .500       0       0-0         25       Micah Brown       6-0       135       0       0       0       .000       .000       0       .000 <td< td=""><td rowspan="2"></td><td></td><td>11</td><td></td><td></td><td>Ő</td><td></td><td></td><td></td><td></td><td></td><td></td><td></td><td></td><td></td><td></td></td<>			11			Ő										
24       Niki Mercier       5-1       106       0       0       2       .000       1       .500       0       0-0         25       Micah Brown       6-0       135       0       0       0       .000       0       .000       0       .000       0       .000       0       0-0         22       Abby Carr       6-1       145       0       0       0       0.000       0       .000       0       0.000       0 <td>26</td> <td></td> <td>19-5</td> <td>604</td> <td>0</td> <td>1</td> <td>1</td> <td></td> <td></td> <td></td> <td></td> <td></td> <td></td> <td>0-0</td> <td></td>		26		19-5	604	0	1	1							0-0	
25       Micah Brown       6-0       135       0       0       0       0.000       <	ſ		0 0			0	0	0							0-0	
19       Kelsey Wys       22-22       2003       0       0       0       .000       0       .000       0       0       0 </td <td>L</td> <td></td> <td>Micah Brown</td> <td>6-0</td> <td>135</td> <td>0</td> <td>0</td> <td>0</td> <td></td> <td>.000</td> <td>0</td> <td></td> <td>0</td> <td></td> <td>0-0</td> <td></td>	L		Micah Brown	6-0	135	0	0	0		.000	0		0		0-0	
19       Kelsey Wys       22-22       2003       0       0       0       .000       0       .000       0       0       0 </td <td>L</td> <td>22</td> <td>Abby Carr</td> <td>6-1</td> <td>145</td> <td>0</td> <td>0</td> <td>0</td> <td>0</td> <td>.000</td> <td>0</td> <td>.000</td> <td>0</td> <td></td> <td>0-0</td> <td></td>	L	22	Abby Carr	6-1	145	0	0	0	0	.000	0	.000	0		0-0	
0       Madison Winter       3-1       109       0       0       0       0.000       0       0.000       0       0-0         Total       23       23220       45       40       130       300       .150       147       .490       16       4-4         Opponents       23       -       20       19       59       220       .091       117       .532       6       0-1         ##       Name       GP-GS       Minutes       GA       Avg       Saves       Pct       W       L       T       Sho         19       Kelsey Wys       22-22       2004:06       17       0.76       91       .843       16       5       1       12         0       Madison Winter       3-1       108:40       3       2.48       1       .250       0       1       0       0         Team Saves: 5; Team Shutouts: 1       T       Total       23       2112:46       20       0.85       97       .829       16       6       1       13         Opponents       23       2112:46       45       1.92       102       .694       6       16       1       3         <	Ł			22-22		0	0	0	0		0	.000	0		0-0	
Opponents         23         -         20         19         59         220         .091         117         .532         6         0-1           ##         Name         GP-GS         Minutes         GA         Avg         Saves         Pct         W         L         T         Sho           19         Kelsey Wys         22-22         2004:06         17         0.76         91         .843         16         5         1         12           0         Madison Winter         3-1         108:40         3         2.48         1         .250         0         1         0         0           Team Saves: 5; Team Shutouts: 1         T         Total         23         2112:46         20         0.85         97         .829         16         6         1         13           Opponents         23         2112:46         45         1.92         102         .694         6         16         1         3           EINAL         EINAL         EINAL         EINAL         EINAL         Fordiastate         17         26         2         0         45           Goals-Shot attempts         45-300         20-220         Opponents	L			3-1	109	0	0	0	0	.000	0	.000	0		0-0	
##       Name       GP-GS       Minutes       GA       Avg       Saves       Pct       W       L       T       Sho         19       Kelsey Wys       22-22       2004:06       17       0.76       91       .843       16       5       1       12         0       Madison Winter       3-1       108:40       3       2.48       1       .250       0       1       0       0         Team Saves: 5; Team Shutouts: 1       Total       23       2112:46       20       0.85       97       .829       16       6       1       13         Opponents       23       2112:46       45       1.92       102       .694       6       16       1       3         FINAL TEAM STATS         Shot state       17       2.6       2       0       45         GOALS BY PERIOD       1st       2nd       OT       OT2       Total         ShOT STATISTICS       Elorida State       17       2.6       2       0       45         Goals scored per game       1.96       0.87       0.87       5       13       1       1       20         Shot pct.       <	L		Total	23	23220	45	40	130	300	.150	147	.490	16		4-4	
19       Kelsey Wys       22-22       2004:06       17       0.76       91       .843       16       5       1       12         0       Madison Winter       3-1       108:40       3       2.48       1       .250       0       1       0       0         Team Saves: 5; Team Shutouts: 1       Total       23       2112:46       20       0.85       97       .829       16       6       1       13         Opponents       23       2112:46       45       1.92       102       .694       6       16       1       3         FSU       OPP       GOALS BY PERIOD       1st       2nd       OT       OTZ       Total         SHOT STATISTICS         Goals-Shot attempts       45-300       20-220       Opponents       5       13       1       1       20         Goals scored per game       1.96       0.87			Opponents	23	-	20	19	59	220	.091	117	.532	6		0-1	
0       Madison Winter       3-1       108:40       3       2.48       1       .250       0       1       0       0         Team Saves: 5; Team Shutouts: 1       Total       23       2112:46       20       0.85       97       .829       16       6       1       13         Opponents       23       2112:46       45       1.92       102       .694       6       16       1       3         FINAL TEAM STATS         FSU       OPP       GOALS BY PERIOD       1st       2nd       OT       OT2       Total         SHOT STATISTICS         Goals-Shot attempts       45-300       20-220       Opponents       5       13       1       1       20         Goals scored per game       1.96       0.87       .810TS BY PERIOD       1st       2nd       OT       OT2       Total         Shot pct.       .150       .091       SHOTS BY PERIOD       1st       2nd       OT       OT2       Total		##	Name	GP-GS	Minute	es	GA	Avg	Saves	3	Pct	W	L	Т	Sho	
Team Saves: 5; Team Shutouts: 1         Total       23       2112:46       20       0.85       97       .829       16       6       1       13         Opponents       23       2112:46       45       1.92       102       .694       6       16       1       3         FINAL TEAM STATS         FINAL TEAM STATS         SHOT STATISTICS         Goals-Shot attempts       45-300       20-220       Opponents       17       26       2       0       45         Goals scored per game       1.96       0.87       SHOT'S BY PERIOD       1st       2nd       OT       OT2       Total         Shot pct.       1.50       0.91       SHOT'S BY PERIOD       1st       2nd       OT       OT2       Total	Ł	19	Kelsey Wys	22-22	2004:0	)6	17	0.76	91		.843	16	5	1	12	
Total         23         2112:46         20         0.85         97         .829         16         6         1         13           Opponents         23         2112:46         45         1.92         102         .694         6         16         1         3           FINAL TEAM STATS           FSU         OPP         GOALS BY PERIOD         1st         2nd         OT         OT2         Total           SHOT STATISTICS           Goals-Shot attempts         45-300         20-220         Opponents         17         26         2         0         45           Goals scored per game         1.96         0.87         SHOT'S BY PERIOD         1st         2nd         OT         OT2         Total           Shot pct.         1.150         .091         SHOT'S BY PERIOD         1st         2nd         OT         OT2         Total	L	0	Madison Winter	3-1	108:4	40	3	2.48	1		.250	0	1	0	0	
Opponents         23         2112:46         45         1.92         102         .694         6         16         1         3           FINAL TEAM STATS           FSU         OPP         GOALS BY PERIOD         1st         2nd         OT         OT2         Total           SHOT STATISTICS         Florida State         17         26         2         0         45           Goals-Shot attempts         45-300         20-220         Opponents         5         13         1         1         20           Goals scored per game         1.96         0.87         SHOT'S BY PERIOD         1st         2nd         OT         OT2         Total           Shot pct.         1.50         0.91         SHOT'S BY PERIOD         1st         2nd         OT         OT2         Total	L		Team Saves: 5; Tear	n Shutouts: 1												
FINAL TEAM STATSFSUOPPGOALS BY PERIOD1st2ndOTOT2TotalSHOT STATISTICSFlorida State17262045Goals-Shot attempts45-30020-220Opponents5131120Goals scored per game1.960.87	L		Total	23	2112:4	46	20	0.85	97	,	.829	16	6	1	13	
FSUOPPGOALS BY PERIOD1st2ndOTOT2TotalSHOT STATISTICSFlorida State17262045Goals-Shot attempts45-30020-220Opponents5131120Goals scored per game1.960.87Shot pct150.091SHOTS BY PERIOD1st2ndOTOT2Total	Į.		Opponents	23	2112:4	46	45	1.92	102	2	.694	6	16	1	3	
SHOT STATISTICS         Florida State         17         26         2         0         45           Goals-Shot attempts         45-300         20-220         Opponents         5         13         1         1         20           Goals scored per game         1.96         0.87	•						<u>FINAL</u>	TEAM	<u>STATS</u>							
Goals-Shot attempts       45-300       20-220       Opponents       5       13       1       1       20         Goals scored per game       1.96       0.87				F	SU		OPP	G	DALS BY	PERIOI	D 1st	2nd	ОТ	OT2	Total	
Goals scored per game1.960.87Shot pct150.091SHOTS BY PERIOD1st2ndOTOTOT2		SHOT S	STATISTICS					Flo	orida State		17	26	2	0	45	
Shot pct150.091SHOTS BY PERIOD1st2ndOTOT2Total		Goals-S	Shot attempts	45-3	800		20-220	Of	oponents		5	13	1	1	20	
Shot pct150.091SHOTS BY PERIOD1st2ndOTOT2Total		Goals s	cored per game	1	.96		0.87									
			1 0					SH	IOTS BY	PERIO	D 1st	2nd	ОТ	OT2	Total	
		-		147-3	300		117-220	Flo	orida State		141	153	5	1	300	

Shots on goal-Attempts	147-300	117-220	Florida State	141	153	5	1	300
SOG pct.	.490	.532	Opponents	98	116	3	3	220
Shots/Game	13.0	9.6						
Assists	40	19	SAVES BY PERIOD	1st	2nd	OT	OT2	Total
CORNER KICKS	109	80	Florida State	48	45	2	2	97
PENALTY KICKS	4-4	0-1	Opponents	48	52	1	1	102
PENALTIES								
Yellow cards	6	18	CORNER KICKS BY PR	D 1st	2nd	ОТ	OT2	Total
Red cards	0	0	Florida State	56	53	0	0	109
ATTENDANCE			Opponents	29	50	0	1	80
Total	10,824	9,644						
Dates/Avg Per Date	12/902	9/1,072	FOULS BY PERIOD	1st	2nd	ОТ	OT2	Total
Neutral Site #/Avg	2/100		Florida State	70	69	6	2	147
			Opponents	97	111	1	2	211

SEMINOLES

### seminole Soccer

# **2010 GAME RESULTS**

Date	Opponent	W/L/T	Score	Overall	Conf	Attend
Aug. 20, 2010 ~	at Washington State	W	1-0	1-0-0	0-0-0	828
Aug. 22, 2010 ~	vs Gonzaga	W	2-0	2-0-0	0-0-0	200
0	0					
Aug. 29, 2010	Stetson	W	6-0	3-0-0	0-0-0	1073
0 00 0040						1010
Sept. 03, 2010	at Aubu <del>r</del> n	LO2	2-3	3-1-0	0-0-0	1019
Sept. 05, 2010	at Mercer	W	3-0	4-1-0	0-0-0	387
Sept. 05, 2010	at mercer	w	3-0	4-1-0	0-0-0	307
Sept. 10, 2010	Florida	LOT	1-2	4-2-0	0-0-0	2000
Sept, 12, 2010	UCF	W	3-1	5-2-0	0-0-0	527
1						
Sept. 19, 2010	Arkansas	WOT	1-0	6-2-0	0-0-0	767
Sept. 26, 2010	at Miami	W	2-0	7-2-0	1-0-0	1217
Sept. 30, 2010	Wake Forest	W OT	1-0	8-2-0	2-0-0	768
Oct. 03, 2010	Duke	W	3-1	9-2-0	3-0-0	672
Oct. 07, 2010	Clemson	W	3-0	10-2-0	4-0-0	803
· · · · <b>,</b> · · ·						
Oct. 14, 2010	at North Carolina	L	0-1	10-3-0	4-1-0	2356
Oct. 17, 2010	at NC State	W	4-1	11-3-0	5-1-0	403
0 . 01 0010	<b>X</b> 7••••	<b>T</b> 00	0.0	11-3-1		022
Oct. 21, 2010 Oct. 24, 2010	Virginia Virginia Tech	Т О2 W	0-0 2-0	11-3-1 12-3-1	5-1-1 6-1-1	932 682
001. 24, 2010	virginia tech	w	2-0	12-3-1	0-1-1	082
Oct. 28, 2010	at Maryland	L	1-2	12-4-1	6-2-1	642
Oct. 31, 2010	at Boston College	W	1-0	13-4-1	7-2-1	657
Nov. 03, 2010 ^	vs Wake Forest	L	1-3	13-5-1	7-2-1	-
Nov. 12, 2010 *	Middle Tennessee State	W	3-0	14-5-1	7-2-1	834
Nov. 14, 2010 *	USF	W	2-1	15-5-1	7-2-1	785
Nov. 20, 2010 *	Marquette	W	3-0	16-5-1	7-2-1	981
Nov 26 2010 **	at Stanford	т	0.5	16 6 1	7 2 1	2135
Nov. 26, 2010 **	at Stamoru	L	0-5	16-6-1	7-2-1	2155

Goals scored Amanda DaCosta (Rachel Lim) Tori Huster (Eirin Kleppa) Janice Cayman (Tori Huster) Janice Cayman (Jordan Johnson) Tori Huster (Kassey Kallman) Team (unassisted) Casey Short (Janice Cayman) Breezy Hupp (Toni Pressley) CC Cobb (Katya Gokhman) Ines Jaurena (penalty kick) Janice Cayman (Tori Huster) Toni Pressley (penalty kick) Tori Huster (Tifani Mullen) Lindsey Rice (Tori Huster) Kassey Kallman (Ines Jaurena; Casey Short) Toni Pressley (penalty kick) Kassey Kallman (unassisted) Breezy Hupp (Rachel Lim) Tori Huster (Amanda DaCosta; Janice Cayman) Tori Huster (Rachel Lim;Kassey Kallman) Amanda DaCosta (Janice Cayman) Rachel Lim (Janice Cayman) Rachel Lim (Janice Cayman; Tori Huster) Amanda DaCosta (Breezy Hupp) Breezy Hupp (Tiana Brockway) Amanda DaCosta (unassisted) Tori Huster (Casey Short) Janice Cayman (Ines Jaurena) Casey Short (unassisted) Casey Short (Tiana Brockway) Janice Cayman (Ines Jaurena) Janice Cayman (Tori Huster) Janice Cayman (unassisted)

Janice Cayman (Rachel Lim) Janice Cayman (Casey Short) Toni Pressley (unassisted) Katya Gokhman (Ella Stephan;Breezy Hupp) Breezy Hupp (Tori Huster) Casey Short (unassisted) Casey Short (Amanda DaCosta) Kassey Kallman (Tiana Brockway) Toni Pressley (penalty kick) Rachel Lim (Kassey Kallman) Ella Stephan (Toni Pressley;Tori Huster) Breezy Hupp (Ines Jaurena)

**BOLD** denotes ACC regular season match; ~ denotes at Pullman, Wash.; ^ denotes ACC Tournament at Cary, N.C.; \* denotes NCAA Tournament at Tallahassee, Fla.; \*\* denotes NCAA Tournament at Stanford, Calif. S

ŋ

Ζ

z

0

-

n S

### geminole Soccer

# **2010 BOX SCORES**

#### #6 FSU AT #18 WASHINGTON STATE

Aug. 20, 2010, Pullman, Wash.							
Goals by period	1	2	Tot				
Florida State	0	1	1				
Washington State	0	0	0				

#### SCORING SUMMARY:

Goal	Time	Team	Goal Scorer - Assists
1	57:46	FSU	DaCosta (1) - Lim

Shots: Florida State 16, Washington State 13Saves: Florida State 6, Washington State 8

#### #6 FSU vs Gonzaga

#### Aug. 22, 2010, Pullman, Wash.

Goals by period	1	2	Tot
Florida State	1	1	2
Gonzaga	0	0	0

#### SCORING SUMMARY:

Goal	Time	Team	Goal Scorer - Assists
1	1:27	FSU	Huster (1) - Kleppa
2	46:56	FSU	Cayman (1) - Huster

Shots: Florida State 18, Gonzaga 3Saves: Florida State 1, Gonzaga 7

#### STETSON AT FLORIDA STATE

Aug. 29, 2010, Tallahassee, Fla							
Goals by period	1	2	Tot				
Stetson	0	0	0				
Florida State	3	3	6				

#### SCORING SUMMARY:

Goal	Time	Team	Goal Scorer - Assists
1	5:46	FSU	Cayman (2) - J. Johnson
2	12:55	FSU	Huster (2) - Kallman
3	18:42	FSU	OWN GOAL (1)
4	46:01	FSU	Short (1) - Cayman
5	77:38	FSU	Hupp (1) - Pressley
6	87:58	FSU	Cobb (1) - Gokhman

Shots: Stetson 0, Florida State 22Saves: Stetson 5, Florida State 0

#### **#5 FLORIDA STATE AT AUBURN**

Sept.	03, 20	10, Aubi	urn, Ala.
-------	--------	----------	-----------

Goals by period	1	2	OT	O2	Tot
Florida State	1	1	0	0	2
Auburn	0	2	0	1	3

#### SCORING SUMMARY:

Goal	Time	Team	Goal Scorer - Assists
1	28:33	FSU	Jaurena (1) - Penalty kick
2	73:23	AU	Townsend (1) - Frierson
3	83:36	FSU	Cayman (3) - Huster
4	87:14	AU	Rightmer (3) - Coffed
5	107:03	AU	Frierson (3) - Coffed

Shots: Florida State 16, Auburn 10 Saves: Florida State 4, Auburn 6

#### #5 FLORIDA STATE AT MERCER

#### Sept. 05, 2010, Macon, Ga.

Goals by period	1	2	Tot	
Florida State	1	2	3	
Mercer	0	0	0	

#### SCORING SUMMARY:

Goal	Time	Team	Goal Scorer - Assists
1	4:37	FSU	Pressley (1) - Penalty kick
2	59:30	FSU	Huster (3) - Mullen
3	88:43	FSU	Rice (1) - Huster

Shots: Florida State 18, Mercer 12 Saves: Florida State 8, Mercer 3

#### #6 Florida at #8 Florida State

Sept. 10, 2010, Tallahassee, Fla.						
Goals by period	1	2	OT	Tot		
Florida	0	1	1	2		
Florida State	0	1	0	1		

#### SCORING SUMMARY:

Goal	Time	Team	Goal Scorer - Assists
1	61:28	UF	Tymrak (1) - Annis
2	88:57	FSU	Kallman (1) - Jaurena; Short
3	90:15	UF	Barney - Kit

Shots: Florida 14, Florida State 10Saves: Florida 3, Florida State 2

#### UCF AT #8 FLORIDA STATE

Sept. 12, 2010, Tallahassee, Fla.					
Goals by period	1	2	Tot		
UCF	0	1	1		
Florida State	2	1	3		

#### SCORING SUMMARY:

Goal	Time	Team	Goal Scorer - Assists
1	28:35	FSU	Pressley (2) - Penalty kick
2	34:12	FSU	Kallman (1)
3	57:17	FSU	Hupp (2) - Lim
4	70:00	UCF	Newsome (2) - Schooley

Shots: UCF 9, Florida State 13 Saves: UCF 5, Florida State 4

#### ARKANSAS AT #12 FLORIDA STATE Sept. 19, 2010, Tallahassee, Fla.

Sept. 17, 2010, Tananassee, Tha.					
Goals by period	1	2	OT	Tot	
Arkansas	0	0	0	0	
Florida State	0	0	1	1	

#### SCORING SUMMARY:

Goal	Time	Team	Goal Scorer - Assists
1	90:17	FSU	Huster (4) - DaCosta; Cayman

Shots: Arkansas 6, Florida State 19Saves: Arkansas 7, Florida State 6

#### #13 Florida State at Miami

Sept. 26, 2010, Coral Gables, Fla.						
Goals by period	1	2	Tot			
Florida State	1	1	2			
Miami	0	0	0			

#### SCORING SUMMARY:

Goal	Time	Team	Goal Scorer - Assists
1	11:54	FSU	Huster (5) - Lim; Kallman
2	88:58	FSU	DaCosta (2) - Cayman

Shots: Florida State 9, Miami 9 Saves: Florida State 3, Miami 3

#### #19 WAKE FOREST AT #10 FSU

#### Sept. 30, 2010, Tallahassee, Fla.

Goals by period	1	2	OT	Tot
Wake Forest	0	0	0	0
Florida State	0	0	1	1

#### SCORING SUMMARY:

Goal	Time	Team	Goal Scorer - Assists
1	95:11	FSU	Lim (1) - Cayman

Shots: Wake Forest 5, Florida State 17Saves: Wake Forest 10, Florida State 3

#### #16 DUKE AT #10 FLORIDA STATE

Oct.	03.	2010.	Tallahassee,	Fla.
oci.	<i>uJ</i> ,	2010,	rananassec,	1 1a.

Goals by period	1	2	Tot
Duke	1	0	1
Florida State	2	1	3

#### SCORING SUMMARY:

Time	Team	Goal Scorer - Assists
5:15	DUKE	OWN GOAL
17:16	FSU	Lim (2) - Cayman; Huster
37:29	FSU	DaCosta (3) - Hupp
69:03	FSU	Hupp (3) - Brockway
	5:15 17:16 37:29	5:15 DUKE 17:16 FSU 37:29 FSU

Shots: Duke 18, Florida State 14Saves: Duke 4, Florida State 15

#### CLEMSON AT #9 FLORIDA STATE Oct. 07, 2010, Tallahassee, Fla.

		,	
Goals by period	1	2	Tot
Clemson	0	0	0
Florida State	1	2	3

#### SCORING SUMMARY:

Goal	Time	Team	Goal Scorer - Assists
1	29:53	FSU	DaCosta (4)
2	58:57	FSU	Huster (6) - Short
3	76:02	FSU	Cayman (4) - Jaurena

Shots: Clemson 3, Florida State 16 Saves: Clemson 7, Florida State 2

# 2010 BOX SEORES

#### **#7 FSU AT #2 NORTH CAROLINA**

Oct. 14, 2010, Chapel Hill, N.C.					
Goals by period	1	2	Tot		
Florida State	0	0	0		
North Carolina	0	1	1		

#### SCORING SUMMARY:

Goal	Time	Team	Goal Scorer - Assists
1	86:38	UNC	Premji (1) - Jones

Shots: Florida State 4, North Carolina 12 Saves: Florida State 4, North Carolina 1

#### **#8** FLORIDA STATE AT NC STATE

Oct. 17, 2010, Raleigh, N.C.					
Goals by period	1	2	Tot		
Florida State	1	3	4		
NC State	1	0	1		

#### SCORING SUMMARY:

Goal	Time	Team	Goal Scorer - Assists
1	35:08	FSU	Short (2)
2	36:00	ST	Krauser (5) - Santilli
3	50:25	FSU	Short (3) - Brockway
4	61:34	FSU	Cayman (5) - Jaurena
5	78:23	FSU	Cayman (6) - Huster

Shots: Florida State 11, NC State 7

Saves: Florida State 3, NC State 2

#### VIRGINIA AT FLORIDA STATE

Oct. 21, 2010, Tall	ahasse	ee, Fla	ι.	
Goals by period	1	2	OT	02

Goals by period	1	2	OT	02	Tot
Virginia	0	0	0	0	0
Florida State	0	0	0	0	0

#### SCORING SUMMARY:

Goal	Time	Team	Goal Scorer - Assists
None			

Shots: Virginia 9, Florida State 10 Saves: Virginia 6, Florida State 5

#### VIRGINIA TECH AT #8 FSU

Oct. 24, 2010, Tallahassee, Fla.				
Goals by period	1	2	Tot	
Virginia Tech	0	0	0	
Florida State	1	1	2	

#### SCORING SUMMARY:

Goal	Time	Team	Goal Scorer - Assists
1	7:17	FSU	Cayman (7)
2	57:28	FSU	Cayman (8) - Lim

Shots: Virginia Tech 3, Florida State 9 Saves: Virginia Tech 2, Florida State 1

#### #8 FLORIDA STATE AT #3 MARYLAND

Oct. 28, 2010, College Park, Md.					
Goals by period	1	2	Tot		
Florida State	0	1	1		
Marvland	0	2	2		

#### SCORING SUMMARY:

Goal	Time	Team	Goal Scorer - Assists
1	47:43	FSU	Cayman (9) - Short
2	58:53	MD	Deegan (3)
3	61:42	MD	Spencer (9) - Mcdowell

Shots: Florida State 16, Maryland 14 Saves: Florida State 3, Maryland 4

#### **#8 FSU AT #11 BOSTON COLLEGE**

Oct. 31, 2010, Newton, Mass.				
Goals by period	1	2	Tot	
Florida State	0	1	1	
Boston College	0	0	0	

#### SCORING SUMMARY:

Goal	Time	Team	Goal Scorer - Assists
1	53:51	FSU	Pressley (3)

Shots: Florida State 10, Boston College 16 Saves: Florida State 4, Boston College 5

#### WAKE FOREST VS FLORIDA STATE

Nov. 03, 2010, Ca	ry, N.C. ·	- ACC To	urnament
Goals by period	1	2	Tot
Wake Forest	1	2	3
Florida State	0	1	1

#### SCORING SUMMARY:

Goal	Time	Team	Goal Scorer - Assists
1	8:35	WF	D'Agostino (2) - Park
2	48:14	WF	McSally (1) - Stengel; Feger
3	51:53	FSU	Gokhman (1) - Stephan; Hupp
4	60:35	WF	McSally (2) - Logue

Shots: Wake Forest 9, Florida State 7 Saves: Wake Forest 2, Florida State 1

#### MIDDLE TENNESSEE ST. AT #15 FSU

Nov. 12, 2010, Tallaha	assee, Fl	a. – NCAA	Tournament
Goals by period	1	2	Tot
Middle Tennessee St.	0	0	0
Florida State	1	2	3

#### SCORING SUMMARY:

Goal	Time	Team	Goal Scorer - Assists
1	44:58	FSU	Hupp (4) - Huster
2	50:28	FSU	Short (4)
3	59:32	FSU	Short (5) - DaCosta

Shots: Middle Tennessee St. 5, Florida State 15 Saves: Middle Tennessee St. 4, Florida State 4

#### #25 USF AT #15 FLORIDA STATE

Nov. 14, 2010, Tallahassee, Fla NCAA Tournament				
Goals by period	1	2	Tot	
USF	1	0	1	
Florida State	1	1	2	

#### SCORING SUMMARY:

Goal	Time	Team	Goal Scorer - Assists
1	23:59	FSU	Kallman (3) - Brockway
2	44:45	USF	Passariello (3)
3	59:47	FSU	Pressley (4) - Penalty kick

Shots: USF 5, Florida State 12 Saves: USF 4, Florida State 1

#### **#12 MARQUETTE AT #11 FSU**

Nov. 20, 2010, Tall	ahassee,	Fla. – NC/	AA Tournament
Goals by period	1	2	Tot
Marquette	0	0	0
Florida State	1	2	3

#### SCORING SUMMARY:

Goal	Time	Team	Goal Scorer - Assists
1	7:51	FSU	Lim (3) - Kallman
2	54:37	FSU	Stephan (1) - Pressley; Huster
3	83:18	FSU	Hupp (5) - Jaurena

			. ,
2	54:37	FSU	Stephan (1) - Pressley; H
3	83:18	FSU	Hupp (5) - Jaurena

Shots: Marquette 16, Florida State 12 Saves: Marquette 4, Florida State 7

#### FLORIDA STATE AT STANFORD

Nov. 26, 2010, Stanford, Calif NCAA Tournament							
Goals by period	1	2	Tot				
Florida State	0	0	0				
Stanford	1	4	5				

#### SCORING SUMMARY:

Goal	Time	Team	Goal Scorer - Assists
1	30:44	STAN	Nogueira (5) - Press; Garciamendez
2	55:35	STAN	Taylor (10) - Levin
3	59:25	STAN	Press (26) - Case
4	77:34	STAN	Noyola (10) - Zurmuhlen
5	85:14	STAN	Hing-Glover (4) - Redman

Shots: Florida State 6, Stanford 22 Saves: Florida State 10, Stanford 0

### Seminole Soccer

# **2010 ACC SEASON IN REVIEW**

#### 2010 FINAL STANDINGS

		Con	feren	ice						0	verall								
	W	L	Т	Pts	Pct.	For	Opp	Hm	Rd	W	L	Т	Pct	For	Opp	Hm	Rd	Neu	Streak
North Carolina	8	2	0	24	.800	27	10	3-2-0	5-0-0	19	3	2	.833	73	24	7-3-1	8-0-0	4-0-1	Lost 1
Maryland	7	2	1	22	.750	18	10	4-0-1	3-2-0	18	2	3	.848	53	20	10-0-2	5-2-0	3-0-1	Tied 1
Virginia	7	2	1	22	.750	24	9	4-1-0	3-1-1	15	5	2	.727	59	15	11-2-0	3-2-2	1-1-0	Lost 1
Florida State	7	2	1	22	.750	17	5	4-0-1	3-2-0	16	6	1	.717	45	20	10-1-1	5-4-0	1-1-0	Lost 1
*Wake Forest	5	4	1	16	.550	18	14	3-2-0	2-2-1	13	8	3	.604	44	29	5-4-0	5-3-1	3-1-2	Lost 1
Boston College	5	5	0	15	.500	14	15	2-3-0	3-2-0	17	7	7	.700	51	23	10-3-1	6-2-0	1-2-0	Lost 1
Duke	4	5	1	13	.450	18	16	3-2-0	1-3-1	11	8	4	.565	42	24	7-2-2	2-4-2	2-2-0	Lost 1
Virginia Tech	4	5	1	13	.450	14	16	2-2-1	2-3-0	10	10	1	.500	36	37	6-2-1	3-4-0	1-4-0	Lost 2
Miami	4	6	0	12	.400	12	17	2-3-0	2-3-0	10	8	1	.553	31	24	6-3-0	3-4-1	1-1-0	Lost 3
NC State	1	9	0	3	.100	4	22	0-5-0	1-4-0	7	12	0	.368	28	26	5-7-0	2-5-0	0-0-0	Lost 9
Clemson	0	10	0	0	.000	3	36	0-5-0	0-5-0	6	13	0	.316	22	47	3-6-0	3-6-0	0-1-0	Lost 2

\* denotes ACC Tournament Champion; Record vs. Non-Conference Opponents: 85-25-8, .754

#### 2010 NCAA TOURNAMENT RESULTS

#### Semifinal Round - Friday, December 3

25

Stanford d. Boston College	
----------------------------	--

Quarterfinals - Friday-Sunday, November 26-28
Boston College d. Washington(ot) 1-0
Stanford d. Florida State 5-0

#### Third Round - Friday-Sunday, November 19-21

ind nound That build and stranger to the set of the	
Boston College d. West Virginia	4-0
Florida State d. Marquette	3-0
Oklahoma State d. Duke	
Notre Dame d. North Carolina	4-1
Ohio State d. Virginia	3-2
0	

#### Second Round - Sunday, November 14

(n

(L)

Σ

£1

Boston College d. Hofstra	
Florida State d. South Florida	2-1
Duke t. Florida	(2ot) 0-0
(Duke advanced on pks, 4-2)	
North Carolina d. James Madison	
Virginia d. South Carolina	
Georgetown t. Maryland	(2ot) 1-1
(Georgetown advanced on pks, 3-2)	
UC Irvine d. Wake Forest	

#### First Round - Friday, November 12

Boston College d. Boston University	2-1
Florida State d. Middle Tennessee State	3-0
Duke d. California	2-1
Maryland d. High Point	4-1
North Carolina d. Jackson State	5-0
Virginia d. Lehigh	
Wake Forest d. San Diego	1-0
Dayton d. Virginia Tech	

#### NCAA TOURNAMENT RECORD (Sine 1982)

School	App.	Won	Lost	Tie	Pct.
North Carolina		108		1	927
Florida State	11	30	10	2	738
Boston College	14	17		3	561
Maryland	11	11	9	2	545
Duke	17	17	15	6	526
Virginia	22	22		4	511
NC State	11		11	1	477
Wake Forest	15	11	14	1	442
Clemson	14	9		5	426
Virginia Tech	4	2		0	333
Miami	3	0		0	000
ACC Totals	152	237	121	25	651

#### 2010 ACC TOURNAMENT RESULTS WakeMed Soccer Park Cary, N.C.

Championship Final - Sunday, November 7

#### Semifinal Round - Friday, November 5

#### First Round - Wednesday, November 3

North Carolina d. Virginia Tech	4-2
Wake Forest d. Florida State	3-1
Maryland d. Duke	1-0
Boston College d. Virginia	1-0

#### ACC ACADEMIC TEAM

Julia Bouchelle, Jr	Boston College
Amy Caldwell, Sr	Boston College
Hannah Cerrone, Sr	Boston College
Brooke Knowlton, Sr	
Alyssa Pember, Jr	
Maddy Elder, So	
Tara Campbell, So	
Maddy Haller, So	
Kaitlyn Kerr, Fr	
Molly Lester, Sr	
Mollie Pathman, Fr	Duke
Ashley Rape, Jr	
Laura Weinberg, Fr	
Janice Cayman, Sr	Florida State
Amanda DaCosta. Sr	Florida State
Tori Huster, Jr	
Ines Jaurena, So	Florida State
Kassey Kallman, Fr	Florida State
Casey Short, Jr	
Kelsey Wys, So	
Yewande Balogun, Jr	
Colleen Deegan, Sr	
Molly Dreska, Sr	
Caitlin McDowell, Sr	Maryland
Ashlee Burt, Jr	Miami
Brittney Macdonald, Sr	
Brittney Steinbruch, Sr	Miami
Ali Hawkins, Sr	North Carolina
Ranee Premji, So	
Kealia Ohai, Fr	
Tanya Cain, Jr	
Paige Dugal, Jr	
Kim Kern, Jr.	
Colleen Flanagan, Sr	Virginia
Maggie Kistner, Jr	
Meghan Lenczyk, Sr	
Morgan Stith, So	
Dayle Colpitts, Fr	
Jennifer Harvey, Sr	
Brittany Michels, Jr	
Aubrey Bledsoe, Fr	
Bianca D'Agostino, Sr	
Jackie Logue, So	
Casey Luckhurst, Sr	
Katie Stengel, Fr	
0.	

#### ALL-ACC FIRST TEAM

College

Victoria DiMartino, F	Boston College
Kristie Mewis, M	Boston College
Amanda DaCosta, M	Florida State
Toni Pressley, D	Florida State
Jasmyne Spencer, F	Maryland
Crystal Dunn, D	North Carolina
Meghan Klingenberg, M	North Carolina
Kealia Ohai, F	North Carolina
Sinead Farrelly, M	Virginia
Chantel Jones, GK	Virginia
Katie Stengel, F	Wake Forest

#### All-ACC Second Team

Julia Bouchelle, M	Boston College
Mollie Pathman, M	Duke
Laura Weinberg, F	Duke
Tori Huster, F	Florida State
Ines Jaurena, D	Florida State
Kassey Kallman, D	Florida State
Casey Short M	Florida State
Kelsey Wys, GK	Florida State
Amber Brooks, M	North Carolina
Courtney Jones, F	North Carolina
Meghan Lenczyk F	Virginia

<b>ALL-ACC FRESHME</b>	
Patrice Vetorri, M	Boston College
Kaitlyn Kerr, M	Duke
Mollie Pathman, M	Duke
Laura Weinberg, M	Duke
Kassey Kallman, M	Florida State
Crystal Dunn, D	
Meg Morris, D	
Kealia Ohai, F	
Gloria Douglas, F	
Jazmine Reeves, F	
Dayle Colpitts, GK	
Rachel Nuzzolese, F	
Katie Stengel, F	

#### 

DEFENSIVE PLAYER OF THE YEAR

Crystal Dunn......North Carolina

Brian P	COACH OF T	
	ACC PLAYERS OF	F THE WEEK
A24	Meghan Lenczyk	Virginia
A31	Jasmyne Spencer	Maryland
	Kealia Ohai	North Carolina
S7	Katie Stengel	Wake Forest
S14	Sinead Farrelly	Virginia
S21		North Carolina
S28	Kristen Mewis	Boston College
O5		Florida State
	Meghan Lenczyk	Virginia
O12		Maryland
		Virginia Tech
O19	Meghan Lenczyk	Virginia
O25		Maryland
N2		North Carolina

### seminole Soccer

**2010 ACC STAT LEADERS** 

### INDIVIDUAL STATISTICS - ALL GAMES SHOTS PER GAME

	JIVIDUAL SIAII TS PER GAME				Gruntzo
3HU ##	Player-Team	C	3P	No.	Avg/G
1	Brittney Steinbruch-UM		19	90	0.
2	Kristie Mewis-BC		25	101	
3	Courtney Jones-NC		22	87	
4	Meghan Lenczyk-VA		22	82	
5	Kara Blosser-ST		18	64	
6	Kate Howarth-UM		10	34	
7	Victoria DiMartino-BC		25	84	
8	Marika Gray-VT		21	68	
9	Jasmyne Spencer-MD		23	69	
10	Katie Stengel-WF		24	71	
10	Ratic Stellger-W1		27	/ 1	2.70
POI	NTS PER GAME				
##	Player-Team	GP	G	Α	P Avg/G
1	Courtney Jones-NC	22	11		36 1.64
2	Katie Stengel-WF	24	16		37 1.54
3	Kealia Ohai-NC	24	14		36 1.50
4	Victoria DiMartino-BC	25	14		36 1.44
5	Sinead Farrelly-VA	22	12		31 1.41
6	Sade Ayinde-MD	20	10		28 1.40
7	Meghan Lenczyk-VA	22	12		30 1.36
8	Kristie Mewis-BC	25	10		34 1.36
9	Kelsey Billups-VT	11	6		14 1.27
10	Crystal Dunn-NC	23	9		26 1.13
	,				
GOA	LS PER GAME				
##	Player-Team	0	βP	No.	Avg/G
1	Katie Stengel-WF		24	16	0.67
2	Kealia Ohai-NC		24	14	0.58
3	Victoria DiMartino-BC		25	14	0.56
4	Sinead Farrelly-VA		22	12	0.55
	Meghan Lenczyk-VA		22	12	0.55
	Kelsey Billups-VT		11	6	0.55
7	Courtney Jones-NC		22	11	0.50
	Sade Ayinde-MD		20	10	0.50
9	Jasmyne Spencer-MD		23	10	0.43
2	jasinyne openeer mits				
2	Laura Weinberg-DU		23	10	0.43
9					0.43
					0.43
	Laura Weinberg-DU STS PER GAME Player-Team	:			
<b>ASSI</b> ## 1	Laura Weinberg-DU STS PER GAME	c	23	10	Avg/G
<b>ASSI</b> ## 1 2	Laura Weinberg-DU STS PER GAME Player-Team Ali Hawkins-NC Courtney Jones-NC	C	23 SP	10 <b>No</b> .	<b>Avg/G</b> 0.69
<b>ASSI</b> ## 1 2 3	Laura Weinberg-DU STS PER GAME Player-Team Ali Hawkins-NC Courtney Jones-NC Kelly Conheeney-VT	C	23 SP 13	10 <b>No.</b> 9	Avg/G 0.69 0.64
<b>ASSI</b> ## 1 2 3 4	Laura Weinberg-DU STS PER GAME Player-Team Ali Hawkins-NC Courtney Jones-NC	C	23 SP 13 22	10 <b>No</b> . 9 14	Avg/G 0.69 0.64 0.57
<b>ASSI</b> ## 1 2 3 4 5	Laura Weinberg-DU STS PER GAME Player-Team Ali Hawkins-NC Courtney Jones-NC Kelly Conheeney-VT Kristie Mewis-BC Lauren Alwine-VA	C	23 SP 13 22 21 25 19	10 <b>No.</b> 9 14 12 14 10	Avg/G 0.69 0.64 0.57 0.56 0.53
<b>ASSI</b> ## 1 2 3 4 5 6	Laura Weinberg-DU STS PER GAME Player-Team Ali Hawkins-NC Courtney Jones-NC Kelly Conheeney-VT Kristie Mewis-BC Lauren Alwine-VA Caitlin Mcdowell-MD	C	23 <b>SP</b> 13 22 21 25 19 23	10 <b>No.</b> 9 14 12 14 10 12	Avg/G 0.69 0.64 0.57 0.56 0.53 0.52
<b>ASSI</b> ## 1 2 3 4 5 6 7	Laura Weinberg-DU <b>STS PER GAME</b> <b>Player-Team</b> Ali Hawkins-NC Courtney Jones-NC Kelly Conheeney-VT Kristie Mewis-BC Lauren Alwine-VA Caitlin Mcdowell-MD Meghan Klingenberg-N	C	23 <b>SP</b> 13 22 21 25 19 23 24	10 No. 9 14 12 14 10 12 12	Avg/G 0.69 0.64 0.57 0.56 0.53 0.52 0.50
<b>ASSI</b> ## 1 2 3 4 5 6 7 8	Laura Weinberg-DU STS PER GAME Player-Team Ali Hawkins-NC Courtney Jones-NC Kelly Conheeney-VT Kristie Mewis-BC Lauren Alwine-VA Caitlin Mcdowell-MD Meghan Klingenberg-N Sade Ayinde-MD	C	23 <b>SP</b> 13 22 21 25 19 23 24 20	10 <b>No.</b> 9 14 12 14 10 12 12 8	Avg/G 0.69 0.64 0.57 0.56 0.53 0.52 0.52 0.50 0.40
<b>ASSI</b> ## 1 2 3 4 5 6 7 8 9	Laura Weinberg-DU STS PER GAME Player-Team Ali Hawkins-NC Courtney Jones-NC Kelly Conheeney-VT Kristie Mewis-BC Lauren Alwine-VA Caitlin Mcdowell-MD Meghan Klingenberg-N Sade Ayinde-MD Marika Gray-VT	C	23 <b>SP</b> 13 22 21 25 19 23 24 20 21	10 No. 9 14 12 14 10 12 12 8 8 8	Avg/G 0.69 0.64 2.0.57 0.56 0.53 2.0.52 2.0.50 3.0.40 3.0.38
<b>ASSI</b> ## 1 2 3 4 5 6 7 8	Laura Weinberg-DU STS PER GAME Player-Team Ali Hawkins-NC Courtney Jones-NC Kelly Conheeney-VT Kristie Mewis-BC Lauren Alwine-VA Caitlin Mcdowell-MD Meghan Klingenberg-N Sade Ayinde-MD	C	23 <b>SP</b> 13 22 21 25 19 23 24 20	10 <b>No.</b> 9 14 12 14 10 12 12 8	Avg/G 0.69 0.64 2.0.57 0.56 0.53 2.0.52 2.0.50 3.0.40 3.0.38
<b>ASSI</b> ## 1 2 3 4 5 6 7 8 9 10	Laura Weinberg-DU STS PER GAME Player-Team Ali Hawkins-NC Courtney Jones-NC Kelly Conheeney-VT Kristie Mewis-BC Lauren Alwine-VA Caitlin Mcdowell-MD Meghan Klingenberg-N Sade Ayinde-MD Marika Gray-VT Crystal Dunn-NC	C	23 <b>SP</b> 13 22 21 25 19 23 24 20 21	10 No. 9 14 12 14 10 12 12 8 8 8	Avg/G 0.69 0.64 2.0.57 0.56 0.53 2.0.52 2.0.50 3.0.40 3.0.38
<b>ASSI</b> ## 1 2 3 4 5 6 7 8 9 10 <b>GAM</b>	Laura Weinberg-DU STS PER GAME Player-Team Ali Hawkins-NC Courtney Jones-NC Kelly Conheeney-VT Kristie Mewis-BC Lauren Alwine-VA Caitlin Mcdowell-MD Meghan Klingenberg-N Sade Ayinde-MD Marika Gray-VT Crystal Dunn-NC IE-WINNING GOALS	c	23 <b>GP</b> 13 22 21 25 19 23 24 20 21 23	10 No. 9 14 12 14 10 12 12 8 8 8 8	Avg/G 0.69 0.64 0.57 0.56 0.53 0.52 0.50 0.40 0.38 0.35
ASSI ## 1 2 3 4 5 6 7 8 9 10 GAM ##	Laura Weinberg-DU STS PER GAME Player-Team Ali Hawkins-NC Courtney Jones-NC Kelly Conheeney-VT Kristie Mewis-BC Lauren Alwine-VA Caitlin Mcdowell-MD Meghan Klingenberg-N Sade Ayinde-MD Marika Gray-VT Crystal Dunn-NC EE-WINNING GOALS Player-Team	C C	23 <b>GP</b> 13 22 21 25 19 23 24 20 21 23 <b>GP</b>	10 No. 9 14 12 14 10 12 12 8 8 8 8 8 8 8	Avg/G 0.69 0.64 0.57 0.56 0.53 0.52 0.50 0.40 0.38 0.35 Avg/G
<b>ASSI</b> ## 1 2 3 4 5 6 7 8 9 10 <b>GAM</b>	Laura Weinberg-DU STS PER GAME Player-Team Ali Hawkins-NC Courtney Jones-NC Kelly Conheeney-VT Kristie Mewis-BC Lauren Alwine-VA Caitlin Mcdowell-MD Meghan Klingenberg-N Sade Ayinde-MD Marika Gray-VT Crystal Dunn-NC EE-WINNING GOALS Player-Team Meghan Lenczyk-VA	C C	23 <b>GP</b> 13 22 21 225 19 23 24 20 21 23 24 20 21 23 <b>GP</b> 52 52 52 52 52 52 52 52 52 52	10 No. 9 14 12 14 10 12 12 8 8 8 8 8 8 8 8 8 8 8 8 8 8 8 8 8	Avg/G 0.69 0.64 0.57 0.56 0.53 0.52 0.50 0.40 0.38 0.35 0.35 Avg/G 0.27
<b>ASSI</b> ## 1 2 3 4 5 6 7 8 9 10 <b>GAM</b> ## 1	Laura Weinberg-DU STS PER GAME Player-Team Ali Hawkins-NC Courtney Jones-NC Kelly Conheeney-VT Kristie Mewis-BC Lauren Alwine-VA Caitlin Mcdowell-MD Meghan Klingenberg-N Sade Ayinde-MD Marika Gray-VT Crystal Dunn-NC IE-WINNING GOALS Player-Team Meghan Lenczyk-VA Katie Stengel-WF	C C	23 <b>GP</b> 13 22 21 22 23 24 20 21 23 24 20 21 23 <b>GP</b> 23 24 20 21 23 24 20 21 23 24 22 24 25 25 26 27 27 27 27 27 27 27 27 27 27	10 No. 9 14 12 14 10 12 12 8 8 8 8 8 8 8 8 8 8 8 8 8 8 8 8 8	Avg/G 0.69 0.64 0.57 0.56 0.53 0.52 0.50 0.50 0.40 0.38 0.35 Avg/G 0.27 0.25
ASSI ## 1 2 3 4 5 6 7 8 9 10 GAM ##	Laura Weinberg-DU STS PER GAME Player-Team Ali Hawkins-NC Courtney Jones-NC Kelly Conheeney-VT Kristie Mewis-BC Lauren Alwine-VA Caitlin Mcdowell-MD Meghan Klingenberg-N Sade Ayinde-MD Marika Gray-VT Crystal Dunn-NC EI-WINNING GOALS Player-Team Meghan Lenczyk-VA Katie Stengel-WF Brittney Steinbruch-UM	с с с	23 <b>SP</b> 113 222 21 225 119 23 24 20 21 23 <b>SP</b> 22 24 20 <b>SP</b> 22 24 20 21 23 24 20 21 23 24 25 21 25 26 27 27 27 27 27 27 27 27 27 27	10 No. 9 14 12 12 12 8 8 8 8 8 8 8 8 8 8 8 8 8 8 8	Avg/G 0.69 0.64 0.57 0.56 0.53 0.52 0.50 0.40 0.38 0.35 <b>Avg/G</b> 0.27 0.25 0.26
ASSI ## 1 2 3 4 5 6 7 8 9 10 GAM ## 1 3	Laura Weinberg-DU STS PER GAME Player-Team Ali Hawkins-NC Courtney Jones-NC Kelly Conheeney-VT Kristie Mewis-BC Lauren Alwine-VA Caitlin Mcdowell-MD Meghan Klingenberg-N Sade Ayinde-MD Marika Gray-VT Crystal Dunn-NC IE-WINNING GOALS Player-Team Meghan Lenczyk-VA Katie Stengel-WF Brittney Steinbruch-UM Sinead Farrelly-VA	с с с с	23 SP 13 22 21 25 19 23 24 20 21 23 24 20 21 23 SP 23 24 20 21 23 24 22 24 22 24 22 24 22 24 22 24 22 24 22 24 22 24 22 24 22 24 22 24 22 24 22 24 22 24 22 24 22 24 22 24 22 24 22 24 25 24 25 25 25 25 25 25 25 25 25 25	100 No. 9 14 122 14 14 122 122 122 122 8 8 8 8 8 8 8 8 8 8 8 8 8	Avg/G 0.69 0.64 0.57 0.56 0.53 0.52 0.50 0.40 0.38 0.35 <b>Avg/G</b> 0.27 0.25 0.26 0.23
<b>ASSI</b> ## 1 2 3 4 5 6 7 8 9 10 <b>GAM</b> ## 1	Laura Weinberg-DU STS PER GAME Player-Team Ali Hawkins-NC Courtney Jones-NC Kelly Conheeney-VT Kristie Mewis-BC Lauren Alwine-VA Caitlin Mcdowell-MD Meghan Klingenberg-N Sade Ayinde-MD Marika Gray-VT Crystal Dunn-NC EE-WINNING GOALS Player-Team Meghan Lenczyk-VA Katie Stengel-WF Brittney Steinbruch-UM Sinead Farrelly-VA Sade Ayinde-MD	CC CC	23 SP 13 22 21 25 19 23 24 20 21 23 24 20 21 23 SP 22 24 20 21 23 24 20 22 24 22 24 22 24 22 24 22 24 22 24 22 24 22 24 22 24 22 24 22 24 22 24 22 24 22 24 22 24 22 24 22 24 22 24 20 22 24 20 22 24 20 20 20 20 20 20 20 20 20 20	10 99 144 122 122 122 122 122 122 122 12 12 12 12	Avg/G 0.69 0.64 0.57 0.56 0.53 0.52 0.50 0.40 0.38 0.35 Avg/G 0.27 0.25 0.26 0.23 0.20
ASSI ## 1 2 3 4 5 6 7 8 9 10 GAM ## 1 3	Laura Weinberg-DU STS PER GAME Player-Team Ali Hawkins-NC Courtney Jones-NC Kelly Conheeney-VT Kristie Mewis-BC Lauren Alwine-VA Caitlin Mcdowell-MD Meghan Klingenberg-N Sade Ayinde-MD Marika Gray-VT Crystal Dunn-NC <b>EE-WINNING GOALS</b> Player-Team Meghan Lenczyk-VA Katie Stengel-WF Brittney Steinbruch-UM Sinead Farrelly-VA Sade Ayinde-MD Courtney Jones-NC	CC CC	23 <b>GP</b> 113 222 21 225 129 23 24 20 21 23 <b>GP</b> 22 24 19 22 24 19 22 24 20 21 23 24 20 21 23 24 20 21 23 24 20 21 23 24 20 21 23 24 25 26 27 27 27 27 27 27 27 27 27 27	10 No. 9 14 12 14 12 12 12 12 12 12 12 12 12 12 12 12 12	Avg/G 0.69 0.64 0.57 0.56 0.53 0.52 0.50 0.40 0.38 0.35 0.35 Avg/G 0.27 0.25 0.26 0.23 0.20 0.20
ASSI ## 1 2 3 4 5 6 7 8 9 10 GAM ## 1 3	Laura Weinberg-DU STS PER GAME Player-Team Ali Hawkins-NC Courtney Jones-NC Kelly Conheeney-VT Kristie Mewis-BC Lauren Alwine-VA Caitlin Mcdowell-MD Meghan Klingenberg-N Sade Ayinde-MD Marika Gray-VT Crystal Dunn-NC <b>IE-WINNING GOALS</b> Player-Team Meghan Lenczyk-VA Katie Steingel-WF Britney Steinbruch-UM Sinead Farrelly-VA Sade Ayinde-MD Courtney Jones-NC Brooke Knowlton-BC	c c ::	23 <b>FP</b> 13 22 21 25 19 23 24 20 21 23 <b>SP</b> 22 24 19 22 24 19 22 24 20 21 23 24 20 22 22 23 24 20 22 22 22 22 22 24 22 22 22 22	100 No. 9 144 122 124 144 100 122 122 122 128 8 8 8 8 8 8 8 8 8 8 8 8	Avg/G 0.69 0.64 0.57 0.56 0.53 0.52 0.50 0.40 0.38 0.35 0.35 Avg/G 0.27 0.25 0.26 0.23 0.20 0.18 0.18
ASSI ## 1 2 3 4 5 6 7 8 9 10 GAM ## 1 3	Laura Weinberg-DU STS PER GAME Player-Team Ali Hawkins-NC Courtney Jones-NC Kelly Conheeney-VT Kristie Mewis-BC Lauren Alwine-VA Caitlin Mcdowell-MD Meghan Klingenberg-N Sade Ayinde-MD Marika Gray-VT Crystal Dunn-NC EI-WINNING GOALS Player-Team Meghan Lenczyk-VA Katie Stengel-WF Brittney Steinbruch-UM Sinead Farrelly-VA Sade Ayinde-MD Courtney Jones-NC Brooke Knowlton-BC Jasmyne Spencer-MD	C C C C C C C C	23 <b>SP</b> 13 22 21 225 19 23 24 20 21 23 <b>SP</b> 22 24 20 21 23 <b>SP</b> 22 24 20 21 23 <b>SP</b> 23 24 20 21 23 24 20 21 23 24 20 21 23 24 20 21 23 24 20 21 23 24 20 21 23 24 20 21 23 24 20 21 23 24 20 21 23 24 20 21 23 24 20 21 23 24 20 21 23 24 20 21 23 24 20 21 23 24 20 21 23 24 22 24 22 24 22 24 22 24 22 24 22 24 22 24 22 24 22 22	100 No. 914 122 144 100 122 122 122 122 122 128 88 8 8 8 8 8 8	Avg/G 0.69 0.64 0.57 0.56 0.53 0.52 0.50 0.40 0.38 0.35 0.35 Avg/G 0.27 0.25 0.26 0.23 0.20 0.23 0.20 0.23 0.20 0.23 0.20 0.23 0.20 0.23 0.21 0.25 0.25 0.26 0.23 0.20 0.23 0.27 0.25 0.25 0.26 0.23 0.27 0.25 0.25 0.25 0.25 0.25 0.25 0.25 0.25
ASSI ## 1 2 3 4 5 6 7 8 9 10 GAM ## 1 3	Laura Weinberg-DU STS PER GAME Player-Team Ali Hawkins-NC Courtney Jones-NC Kelly Conheeney-VT Kristie Mewis-BC Lauren Alwine-VA Caitlin Mcdowell-MD Meghan Klingenberg-N Sade Ayinde-MD Marika Gray-VT Crystal Dunn-NC <b>IE-WINNING GOALS</b> Player-Team Meghan Lenczyk-VA Katie Steingel-WF Britney Steinbruch-UM Sinead Farrelly-VA Sade Ayinde-MD Courtney Jones-NC Brooke Knowlton-BC	C C C C C C C C	23 <b>FP</b> 13 22 21 25 19 23 24 20 21 23 <b>SP</b> 22 24 19 22 24 19 22 24 20 21 23 24 20 22 22 23 24 20 22 22 22 22 22 24 22 22 22 22	100 No. 9 144 122 124 144 100 122 122 122 128 8 8 8 8 8 8 8 8 8 8 8 8	Avg/G 0.69 0.64 0.57 0.56 0.53 0.52 0.50 0.40 0.38 0.35 0.35 Avg/G 0.27 0.25 0.26 0.23 0.20 0.23 0.20 0.23 0.20 0.23 0.20 0.23 0.20 0.23 0.21 0.25 0.25 0.26 0.23 0.20 0.23 0.27 0.25 0.25 0.26 0.23 0.27 0.25 0.25 0.25 0.25 0.25 0.25 0.25 0.25
ASSI ## 1 2 3 4 5 6 7 8 9 10 <b>GAW</b> ## 1 3 5	Laura Weinberg-DU STS PER GAME Player-Team Ali Hawkins-NC Courtney Jones-NC Kelly Conheeney-VT Kristie Mewis-BC Lauren Alwine-VA Caitlin Mcdowell-MD Meghan Klingenberg-N Sade Ayinde-MD Marika Gray-VT Crystal Dunn-NC E-WINNING GOALS Player-Team Meghan Lenczyk-VA Katie Stengel-WF Brittney Steinbruch-UM Sincad Farrelly-VA Sade Ayinde-MD Courtney Jones-NC Brooke Knowlton-BC Jasmyne Spencer-MD Kealia Ohai-NC	C C C C C C C C	23 <b>SP</b> 13 22 21 225 19 223 24 20 21 223 <b>SP</b> 222 24 19 223 <b>SP</b> 222 24 20 21 223 <b>SP</b> 224 220 221 223 24 220 221 223 24 220 221 223 24 220 221 223 24 220 221 223 24 220 221 223 24 220 221 223 24 220 221 223 24 220 221 223 24 220 221 223 24 220 221 223 24 220 221 223 24 220 221 223 24 220 221 223 24 220 221 223 224 220 221 223 224 220 221 222 224 220 222 224 220 222 222	100 No.9 144 122 144 100 122 122 122 122 122 128 8 8 8 8 8 8 8 8	Avg/G 0.69 0.64 0.57 0.56 0.53 0.52 0.50 0.40 0.38 0.35 0.35 Avg/G 0.27 0.25 0.26 0.23 0.20 0.23 0.20 0.23 0.20 0.23 0.20 0.23 0.20 0.23 0.21 0.25 0.25 0.26 0.23 0.20 0.23 0.27 0.25 0.25 0.26 0.23 0.27 0.25 0.25 0.25 0.25 0.25 0.25 0.25 0.25
ASSI ## 1 2 3 4 5 6 7 8 9 10 <b>GAW</b> ## 1 3 5	Laura Weinberg-DU STS PER GAME Player-Team Ali Hawkins-NC Courtney Jones-NC Kelly Conheeney-VT Kristie Mewis-BC Lauren Alwine-VA Caitlin Mcdowell-MD Meghan Klingenberg-N Sade Ayinde-MD Marika Gray-VT Crystal Dunn-NC <b>IE-WINNING GOALS</b> Player-Team Meghan Lenczyk-VA Katie Stengel-WF Brittney Steinbruch-UM Sinead Farrelly-VA Sade Ayinde-MD Courtney Jones-NC Brooke Knowlton-BC Jasmyne Spencer-MD Kealia Ohai-NC <b>LS AGAINST AVG</b>	<b>C</b> C	23 <b>SP</b> 13 22 21 225 19 223 24 20 21 223 <b>SP</b> 222 24 19 223 <b>SP</b> 222 24 20 21 223 <b>SP</b> 224 220 221 223 24 220 221 223 24 220 221 223 24 220 221 223 24 220 221 223 24 220 221 223 24 220 221 223 24 220 221 223 24 220 221 223 24 220 221 223 24 220 221 223 24 220 221 223 24 220 221 223 24 220 221 223 24 220 221 223 224 220 221 223 224 220 221 222 224 220 222 224 220 222 222	10 No. 9 14 12 14 12 12 12 12 12 12 12 12 12 12 5 5 5 5 5	Avg/G 0.69 0.64 0.57 0.56 0.53 0.52 0.50 0.40 0.38 0.35 0.35 0.27 0.25 0.26 0.23 0.20 0.23 0.20 0.18 0.18 0.17 0.17
ASSI ## 1 2 3 4 5 6 7 8 9 10 <b>GAM</b> ## 1 3 5	Laura Weinberg-DU STS PER GAME Player-Team Ali Hawkins-NC Courtney Jones-NC Kelly Conheeney-VT Kristie Mewis-BC Lauren Alwine-VA Caitlin Mcdowell-MD Meghan Klingenberg-N Sade Ayinde-MD Marika Gray-VT Crystal Dunn-NC <b>EE-WINNING GOALS</b> Player-Team Meghan Lenczyk-VA Katie Stengel-WF Brittney Steinbruch-UM Sinead Farrelly-VA Sade Ayinde-MD Courtney Jones-NC Brooke Knowlton-BC Jasmyne Spencer-MD Kealia Ohai-NC <b>LS AGAINST AVG</b> Player-Team	C C GP	23 SP 13 22 21 25 19 23 24 20 21 23 SP 22 24 19 22 21 23 SP 22 24 22 23 24 25 24 25 24 25 24 25 26 27 27 27 27 27 27 27 27 27 27	10 No. 9 14 12 14 12 12 12 12 12 12 12 12 12 14 0 0 6 6 5 5 5 5 5 5 4 4 4 4 4 4 4 4 4 4 4 4	Avg/G 0.69 0.64 0.57 0.56 0.53 0.52 0.50 0.50 0.40 0.38 0.35 0.35 0.35 0.27 0.25 0.23 0.20 0.23 0.20 0.18 0.17 0.17 0.17
ASSI ## 2 3 4 5 6 7 8 9 10 <b>GAN</b> ## 1 3 5	Laura Weinberg-DU STS PER GAME Player-Team Ali Hawkins-NC Courtney Jones-NC Kelly Conheeney-VT Kristie Mewis-BC Lauren Alwine-VA Caitlin Mcdowell-MD Meghan Klingenberg-N Sade Ayinde-MD Marika Gray-VT Crystal Dunn-NC IE-WINNING GOALS Player-Team Meghan Lenczyk-VA Katie Stengel-WF Brittney Steinbruch-UM Sinead Farrelly-VA Sade Ayinde-MD Courtney Jones-NC Brooke Knowlton-BC Jasmyne Spencer-MD Kealia Ohai-NC LS AGAINST AVG Player-Team Chantel Jones-VA	C	23 SP 13 22 21 25 19 23 24 20 21 23 SP 22 24 19 22 22 22 22 22 22 22 22 22 2	10 No. 9 14 12 14 12 12 12 12 12 12 12 12 12 12 5 5 5 5 5	Avg/G 0.69 0.64 0.57 0.56 0.52 0.52 0.50 0.52 0.50 0.40 0.38 0.35 Avg/G 0.27 0.25 0.26 0.23 0.22 0.26 0.23 0.22 0.26 0.23 0.27 0.25 0.26 0.23 0.27 0.25 0.26 0.23 0.27 0.25 0.26 0.23 0.27 0.25 0.26 0.23 0.27 0.25 0.27 0.25 0.27 0.25 0.27 0.25 0.27 0.25 0.27 0.25 0.27 0.25 0.27 0.25 0.27 0.25 0.27 0.25 0.20 0.27 0.27 0.25 0.20 0.23 0.27 0.25 0.26 0.23 0.27 0.25 0.20 0.23 0.27 0.25 0.26 0.23 0.20 0.23 0.27 0.25 0.26 0.23 0.27 0.25 0.20 0.23 0.20 0.20 0.20 0.23 0.20 0.23 0.20 0.23 0.20 0.23 0.20 0.23 0.20 0.23 0.20 0.23 0.20 0.23 0.20 0.23 0.20 0.23 0.20 0.23 0.20 0.23 0.27 0.25 0.26 0.23 0.27 0.25 0.26 0.23 0.27 0.25 0.26 0.23 0.27 0.27 0.25 0.26 0.23 0.27 0.27 0.25 0.26 0.23 0.27 0.27 0.27 0.25 0.26 0.23 0.27 0.27 0.27 0.27 0.27 0.27 0.25 0.23 0.27 0.27 0.27 0.27 0.27 0.27 0.27 0.27 0.23 0.20 0.23 0.27 0.27 0.27 0.27 0.27 0.27 0.27 0.27 0.27 0.23 0.23 0.57 0.27 0.27 0.27 0.27 0.26 0.23 0.27
ASSI ## 1 2 3 4 5 6 7 8 9 10 <b>GAN</b> ## 1 3 5 5	Laura Weinberg-DU STS PER GAME Player-Team Ali Hawkins-NC Courtney Jones-NC Kelly Conheeney-VT Kristie Mewis-BC Lauren Alwine-VA Caitlin Mcdowell-MD Meghan Klingenberg-N Sade Ayinde-MD Marika Gray-VT Crystal Dunn-NC IE-WINNING GOALS Player-Team Meghan Lenczyk-VA Katie Stengel-WF Britney Steinbruch-UM Sinead Farrelly-VA Sade Ayinde-MD Courtney Jones-NC Brooke Knowlton-BC Jasmyne Spencer-MD Kealia Ohai-NC ILS AGAINST AVG Player-Team Chantel Jones-VA Kelsey Wys-FS	C C GP	23 GP 13 22 21 22 23 24 20 21 23 24 20 22 24 20 22 22 24 20 22 22 22 22 22 22 22 22 22	100 No. 9 14 12 12 12 12 12 12 12 12 12 12 12 12 12	Avg/G 0.69 0.64 0.57 0.56 0.53 0.52 0.50 0.40 0.38 0.35 0.35 0.26 0.27 0.17 0.17 0.17 0.75 0.57
ASSI ## 1 2 3 4 5 6 7 8 9 10 <b>GAM</b> ## 1 3 5 <b>GOA</b> ## 1 2	Laura Weinberg-DU STS PER GAME Player-Team Ali Hawkins-NC Courtney Jones-NC Kelly Conheeney-VT Kristie Mewis-BC Lauren Alwine-VA Caitlin Mcdowell-MD Meghan Klingenberg-N Sade Ayinde-MD Marika Gray-VT Crystal Dunn-NC <b>IE-WINNING GOALS</b> Player-Team Meghan Lenczyk-VA Katie Stengel-WF Britney Steinbruch-UM Sinead Farrelly-VA Sade Ayinde-MD Courtney Jones-NC Brooke Knowlton-BC Jasmyne Spencer-MD Kealia Ohai-NC <b>IS AGAINST AVG</b> Player-Team Chantel Jones-VA Kelsey Wys-FS Hannah Daly-NC	C C C C C C C C C C C C C C C C C C C	23 GP 13 22 21 25 19 23 24 20 21 23 GP 22 24 19 22 23 GP 22 24 22 23 24 23 24 23 24 23 24 23 24 25 23 24 23 24 25 23 24 25 23 24 25 23 24 25 23 24 25 23 24 25 23 24 25 23 24 25 23 24 25 23 24 25 23 24 25 25 23 24 25 25 25 25 25 25 25 25 25 25	10 No. 9 14 12 12 12 12 12 12 12 12 12 12 12 12 12	Avg/G 0.69 0.64 0.57 0.56 0.53 0.52 0.50 0.40 0.38 0.35 Avg/G 0.27 0.26 0.23 0.20 0.23 0.20 0.17 0.17 0.17 0.17 0.57 0.50 0.52 0.50 0.40 0.38 0.35 0.27 0.26 0.23 0.20 0.23 0.20 0.17 0.26 0.23 0.20 0.23 0.20 0.23 0.20 0.23 0.20 0.23 0.20 0.23 0.20 0.23 0.20 0.23 0.20 0.23 0.20 0.23 0.20 0.23 0.20 0.23 0.20 0.23 0.20 0.23 0.20 0.23 0.20 0.23 0.20 0.23 0.20 0.20 0.20 0.23 0.20 0.20 0.20 0.23 0.20 0.27 0.20 0.20 0.27 0.20 0.20 0.27 0.20 0.20 0.27 0.20 0.20 0.27 0.20 0.20 0.27 0.20 0.20 0.20 0.20 0.27 0.20 0.20 0.27 0.20 0.27 0.20 0.27 0.20 0.27
ASSI ## 1 2 3 4 5 6 7 8 9 10 <b>GAM</b> ## 1 3 5 <b>GOA</b> ## 1 2 3	Laura Weinberg-DU STS PER GAME Player-Team Ali Hawkins-NC Courtney Jones-NC Kelly Conheeney-VT Kristie Mewis-BC Lauren Alwine-VA Caitlin Mcdowell-MD Meghan Klingenberg-N Sade Ayinde-MD Marika Gray-VT Crystal Dunn-NC HE-WINNING GOALS Player-Team Meghan Lenczyk-VA Katie Stengel-WF Brittney Steinbruch-UM Sinead Farrelly-VA Sade Ayinde-MD Courtney Jones-NC Brooke Knowlton-BC Jasmyne Spencer-MD Kealia Ohai-NC LS AGAINST AVG Player-Team Chantel Jones-VA Kelsey Wys-FS Hannah Daly-NC Yewande Balogun-MD	C C C C C C C C C C C C C C C C C C C	23 GP 13 22 21 25 19 23 24 20 21 23 3P 22 24 19 22 23 3P 22 24 22 22 22 22 22 23 24 25 23 24 25 23 24 25 23 24 25 23 24 25 25 23 24 25 25 25 25 25 25 25 25 25 25	100 No. 9 14 12 12 12 12 12 12 12 12 12 2 8 8 8 8 8	Avg/G 0.69 0.64 0.57 0.56 0.52 0.52 0.50 0.40 0.38 0.35 0.35 0.26 0.27 0.26 0.23 0.20 0.28 0.18 0.17 0.17 0.17 0.17 0.17 0.57 0.52 0.52 0.52 0.50 0.40 0.38 0.35 0.27 0.26 0.23 0.20 0.21 0.26 0.23 0.20 0.23 0.20 0.23 0.20 0.26 0.23 0.20 0.26 0.23 0.20 0.26 0.23 0.20 0.26 0.23 0.20 0.26 0.23 0.20 0.26 0.23 0.20 0.26 0.23 0.20 0.26 0.23 0.20 0.26 0.23 0.20 0.26 0.20 0.26 0.27 0.26 0.27 0.26 0.27 0.26 0.27 0.26 0.20 0.27 0.26 0.20 0.20 0.27 0.26 0.20 0.20 0.27 0.26 0.20 0.20 0.27 0.27 0.26 0.20 0.20 0.27 0.27 0.26 0.20 0.20 0.20 0.27 0.27 0.26 0.20 0.20 0.27 0.27 0.27 0.27 0.27 0.27 0.27 0.20 0.20 0.17 0.17 0.20 0.20 0.27
ASSI ## 1 2 3 4 5 6 7 8 9 10 <b>GAM</b> ## 1 3 5 <b>GOA</b> ## 1 <b>2</b> 3 4	Laura Weinberg-DU STS PER GAME Player-Team Ali Hawkins-NC Courtney Jones-NC Kelly Conheeney-VT Kristie Mewis-BC Lauren Alwine-VA Caidin Mcdowell-MD Meghan Klingenberg-N Sade Ayinde-MD Marika Gray-VT Crystal Dunn-NC E-WINNING GOALS Player-Team Meghan Lenczyk-VA Katie Stengel-WF Brittney Steinbruch-UM Sinead Farrelly-VA Sade Ayinde-MD Courtney Jones-NC Brooke Knowlton-BC Jasmyne Spencer-MD Kealia Ohai-NC LS AGAINST AVG Player-Team Chantel Jones-VA Kelsey Wys-FS Hannah Daly-NC Yewande Balogun-MD Jill Mastroianni-BC	C C G P 22 22 22 23	23 GP 13 22 21 25 19 23 24 20 21 23 24 20 21 23 24 20 21 23 24 20 21 23 24 20 21 23 24 20 21 23 24 20 21 23 24 20 21 23 24 20 21 23 24 20 21 23 24 20 21 23 24 20 21 23 24 20 21 23 24 20 21 23 24 20 21 23 24 20 21 23 24 20 21 23 24 20 21 23 24 20 22 22 22 24 20 22 22 24 20 22 22 22 22 22 22 22 22 22	100 No. 9 14 12 12 12 12 12 12 12 12 12 12 12 12 12	Avg/G 0.69 0.64 0.57 0.56 0.53 0.52 0.52 0.50 0.25 0.25 0.25 0.25 0.25 0.25 0.20 0.23 0.20 0.18 0.17 0.17 0.17 0.17 0.17 0.57 0.57 0.20 0.20 0.20 0.20 0.20 0.50 0.20 0.20 0.20 0.50 0.20 0.50 0.20 0.50 0.20 0.50 0.20 0.50 0.20 0.50 0.20 0.50 0.20 0.50 0.20 0.50 0.20 0.50 0.20 0.50 0.20 0.50 0.20 0.50 0.20 0.57 0.25 0.20 0.57 0.27 0.25 0.20 0.57 0.20 0.57 0.57 0.57 0.20 0.57 0.57 0.57 0.57 0.20 0.57
ASSI ## 1 2 3 4 5 6 7 8 9 10 <b>GAM</b> ## 1 3 5 5 <b>GOA</b> ## 1 2 3 4 5	Laura Weinberg-DU STS PER GAME Player-Team Ali Hawkins-NC Courtney Jones-NC Kelly Conheeney-VT Kristie Mewis-BC Lauren Alwine-VA Caitlin Mcdowell-MD Meghan Klingenberg-N Sade Ayinde-MD Marika Gray-VT Crystal Dunn-NC HE-WINNING GOALS Player-Team Meghan Lenczyk-VA Katie Stengel-WF Brittney Steinbruch-UM Sinead Farrelly-VA Sade Ayinde-MD Courtney Jones-NC Brooke Knowlton-BC Jasmyne Spencer-MD Kealia Ohai-NC LS AGAINST AVG Player-Team Chantel Jones-VA Kelsey Wys-FS Hannah Daly-NC Yewande Balogun-MD	C C G P 22 22 22 23 25	23 GP 13 22 21 22 21 23 24 20 21 23 24 20 21 23 24 20 21 23 24 20 21 23 24 20 21 23 24 20 21 23 24 20 21 23 24 20 21 23 24 20 21 23 24 20 21 23 24 20 21 23 24 20 21 23 24 20 21 23 24 20 21 23 24 20 21 23 24 20 21 23 24 20 21 23 24 20 21 23 24 20 22 22 24 20 22 22 24 20 22 22 24 20 22 22 24 20 22 22 24 20 22 22 24 20 22 22 24 20 22 22 24 20 22 22 24 20 22 22 24 20 22 22 24 20 22 22 24 20 22 22 24 24 20 22 22 24 24 20 22 22 24 24 22 23 24 24 22 22 23 24 24 22 22 23 24 24 22 22 22 22 22 22 22 22	10 No. 9 14 12 12 12 12 12 12 12 12 12 12 12 12 12	Avg/G 0.69 0.64 0.57 0.56 0.53 0.52 0.52 0.50 0.40 0.38 0.35 Avg/G 0.27 0.25 0.26 0.23 0.20 0.23 0.20 0.18 0.17 0.17 0.17 0.57 0.25 0.26 0.23 0.20 0.26 0.23 0.20 0.23 0.20 0.20 0.23 0.20 0.27 0.25 0.20 0.20 0.20 0.20 0.20 0.20 0.20 0.20 0.20 0.20 0.20 0.27 0.25 0.20 0.20 0.20 0.20 0.20 0.20 0.20 0.27 0.25 0.20 0.20 0.20 0.20 0.20 0.27 0.27 0.25 0.20 0.20 0.20 0.27 0.27 0.27 0.25 0.20 0.20 0.20 0.20 0.20 0.20 0.20 0.27 0.27 0.27 0.27 0.27 0.20 0.80 0.20 0.80 20 0.80 20 0.80 20 0.87 28 1.05
ASSI ## 1 2 3 4 5 6 7 8 9 10 <b>GAN</b> ## 1 3 5 5 <b>GOA</b> ## 1 <b>2</b> 3 4 5 6	Laura Weinberg-DU STS PER GAME Player-Team Ali Hawkins-NC Courtney Jones-NC Kelly Conheeney-VT Kristie Mewis-BC Lauren Alwine-VA Caitlin Mcdowell-MD Meghan Klingenberg-N Sade Ayinde-MD Marika Gray-VT Crystal Dunn-NC IE-WINNING GOALS Player-Team Meghan Lenczyk-VA Katie Stengel-WF Britney Steinbruch-UM Sinead Farrelly-VA Sade Ayinde-MD Courtney Jones-NC Brooke Knowlton-BC Jasmyne Spencer-MD Kealia Ohai-NC IS AGAINST AVG Player-Team Chantel Jones-VA Kelsey Wys-FS Hannah Daly-NC Yewande Balogun-MD Jill Mastroianni-BC Tara Campbell-DU	GP 22 22 23 25 23	23 SP 13 22 21 23 24 20 21 23 SP 22 24 19 23 24 20 21 23 24 22 23 24 22 23 24 20 21 23 24 20 21 23 24 20 21 23 24 20 21 23 24 25 19 23 24 20 21 23 24 25 19 23 24 20 21 23 24 20 21 23 24 20 21 23 24 20 21 23 24 20 21 23 24 20 21 23 24 20 21 23 24 20 21 23 24 20 20 21 22 22 22 22 22 22 22 22 22	100 No. 9 14 12 12 12 12 12 12 12 12 12 12	Avg/G           0.69           0.64           0.57           0.53           0.53           0.53           0.52           0.50           0.53           0.52           0.53           0.52           0.53           0.52           0.53           0.53           0.52           0.53           0.38           0.35           0.27           0.25           0.26           0.27           0.26           0.27           0.28           0.29           0.18           0.17           0.18           0.17           0.18           0.17           0.18           0.17           0.18           0.17           0.18           0.17           0.67           06           0.76           06           0.80           02           0.81           0.097           28
ASSI ## 1 2 3 4 5 6 7 8 9 10 <b>GAM</b> ## 1 3 5 <b>GOA</b> ## 1 2 3 4 5 6 7	Laura Weinberg-DU STS PER GAME Player-Team Ali Hawkins-NC Courtney Jones-NC Kelly Conheeney-VT Kristie Mewis-BC Lauren Alwine-VA Caitlin Mcdowell-MD Meghan Klingenberg-N Sade Ayinde-MD Marika Gray-VT Crystal Dunn-NC IE-WINNING GOALS Player-Team Meghan Lenczyk-VA Katie Stengel-WF Britney Steinbruch-UM Sinead Farrelly-VA Sade Ayinde-MD Courtney Jones-NC Brooke Knowlton-BC Jasmyne Spencer-MD Kealia Ohai-NC ILS AGAINST AVG Player-Team Chantel Jones-VA Kelsey Wys-FS Hannah Daly-NC Yewande Balogun-MD Jill Mastroianni-BC Tara Campbell-DU Anna Sieloff-NC	C C C C C C C C C C C C C C C C C C C	23 GP 13 22 21 25 19 23 24 20 21 23 GP 22 24 19 22 23 24 22 23 24 22 24 19 22 23 24 20 21 23 24 20 21 23 24 20 21 23 24 20 21 23 24 20 21 23 24 20 21 23 24 20 21 23 24 20 21 23 24 20 21 23 24 20 21 23 24 20 21 23 24 20 21 23 24 20 21 23 24 20 22 23 24 20 22 23 24 20 22 22 22 22 22 22 22 22 22	100 No. 9 14 12 12 12 12 12 12 12 12 12 12 12 12 12	Avg/G 0.69 0.64 0.57 0.56 0.53 0.52 0.50 0.40 0.53 0.52 0.50 0.40 0.38 0.35 0.35 Avg/G 0.27 0.26 0.23 0.20 0.23 0.20 0.23 0.20 0.17 0.26 0.23 0.20 0.17 0.26 0.23 0.20 0.17 0.26 0.23 0.20 0.17 0.26 0.23 0.20 0.26 0.23 0.20 0.20 0.23 0.20 0.26 0.23 0.20 0.26 0.23 0.20 0.26 0.23 0.20 0.26 0.23 0.20 0.26 0.23 0.20 0.26 0.23 0.20 0.26 0.26 0.23 0.20 0.26 0.26 0.23 0.20 0.26 0.26 0.26 0.26 0.26 0.26 0.26 0.26 0.26 0.26 0.26 0.27 0.26 0.27 0.26 0.26 0.26 0.27 0.26 0.26 0.26 0.27 0.26 0.26 0.27 0.26 0.26 0.27 0.26 0.26 0.27 0.26 0.26 0.27 0.26 0.26 0.27 0.26 0.26 0.27 0.26 0.26 0.27 0.26 0.26 0.27 0.26 0.26 0.27 0.27 0.26 0.26 0.27 0.27 0.27 0.26 0.26 0.27

SAVE	E PERCENTAGE				
##	Player-Team	GP	Saves	GA	SavePct
1	Kelsey Wys-FS	22	91	17	.843
2	Jill Mastroianni-BC	25	87	22	.798
3	Vikki Alonzo-UM	19	86	24	.782
4 5	Yewande Balogun-MD Kim Kern-ST	23 19	71 87	20 25	.780 .777
5	Chantel Jones-VA	22	52	25 15	.776
7	Tara Campbell-DU	23	82	24	.774
8	Anna Sieloff-NC	14	29	10	.744
9	Aubrey Bledsoe-WF	24	72	29	.713
10	Lauren Arnold-CU	18	89	37	.706
	ES PER GAME				
##	Player-Team		GP	No.	Avg/G
1	Lauren Arnold-CU		18	89	4.94
2 3	Kim Kern-ST Vikki Alonzo-UM		19 19	87 86	4.58 4.53
4	Kelsey Wys-FS		22	91	4.14
5	Tara Campbell-DU		23	82	3.57
6	Jill Mastroianni-BC		25	87	3.48
7	Dayle Colpitts-VT		21	65	3.10
8	Yewande Balogun-MD		23	71	3.09
9	Aubrey Bledsoe-WF		24	72	3.00
10	Chantel Jones-VA		22	52	2.36
	TOUTS PER GAME		CD CI		S1 /C
## 1	Player-Team		GP Shu 22	touts 12	Sho/G
2	Kelsey Wys-FS Chantel Jones-VA		22	10	0.55 0.45
3	Vikki Alonzo-UM		19	7	0.37
4	Jill Mastroianni-BC		25	9	0.36
5	Tara Campbell-DU		23	8	0.35
6	Kim Kern-ST		19	4	0.21
7	Dayle Colpitts-VT		21	4	0.19
8 9	Yewande Balogun-MD		23 24	4 3	0.17 0.12
10	Aubrey Bledsoe-WF Anna Sieloff-NC		24 14	1	0.12
10			11	1	0.07
TEA	M STATISTICS -	- AI	L GAN	AES	
SHO					
##	Team		GP	No.	Avg/G
1	North Carolina		24	440	18.33
2	Boston College		25	415	16.60
3 4	Virginia Duke		22 23	406 401	18.45 17.43
5	Maryland		23	374	16.26
6	Florida State		23	300	13.04
7	Virginia Tech		21	284	13.52
8	Wake Forest		24	269	11.21
9	Miami		19	259	13.63
10	NC State		19	243	12.79
11	Clemson		19	182	9.58
POIN			<b></b>		
## 1	<b>Team</b> North Carolina		GP 24	No. 239	Avg/G 9.96
2	Virginia		24	172	7.82
3	Maryland		23	168	7.30
4	Boston College		25	149	5.96
5	Florida State		23	130	5.65
6	Duke		23	127	5.52
7	Wake Forest		24 21	121 106	5.04
8 9	Virginia Tech Miami		21 19	84	5.05 4.42
10	NC State		19	82	4.32
11	Clemson		19	60	3.16
GOA	LS PER GAME				
##	Team		GP	No.	Avg/G
1	North Carolina		24	73	3.04
2	Virginia		22	59	2.68
3	Maryland Bastan Callesa		23	53	2.30
4 5	Boston College Florida State		25 23	51 <b>45</b>	2.04 1.96
<b>5</b> 6	Wake Forest		2 <b>3</b> 24	<b>45</b> 44	1.83
7	Duke		24	44	1.83
8	Virginia Tech		21	36	1.71
9	Miami		19	31	1.63
10	NC State		19	28	1.47
11	Clemson		19	22	1 1 6

ASSI	STS PER GAME					
##	Team		GP	No.	Avg/G	
1	North Carolina		24	93	3.88	
2	Maryland		23	62	2.70	
3	Virginia		22	54	2.45	
4	Boston College		25	47	1.88	
5	Duke		23	43		
				43 40	1.87	
6 7	Florida State		23		1.74	
	Virginia Tech		21	34	1.62	
8	Wake Forest		24	33	1.38	
9	NC State		19	26	1.37	
10	Miami		19	22	1.16	
11	Clemson		19	16	0.84	
	LS ALLOWED					
##	Team		GP	No.	Avg/G	
1	Virginia		22	15	0.68	
2	Florida State		23	20	0.87	
	Maryland		23	20	0.87	
4	Boston College		25	23	0.92	
5	Miami		19	24	1.26	
	Duke		23	24	1.04	
	North Carolina		24	24	1.00	
8	NC State		19	26	1.37	
9	Wake Forest		24	29	1.21	
10	Virginia Tech		21	37	1.76	
11	Clemson		19	47	2.47	
GOA	LS AGAINST AVER	AGE				
##	Team	GP	GA	Minutes	GaAvg	
1	Virginia	22	15	2050:49	0.66	
2	Maryland	23	20	2134:49	0.84	
3	Florida State	23	20	2112:46	0.85	
4	Boston College	25	23	2302:23	0.90	
5	North Carolina	23	24	2208:32	0.98	
6	Duke	24	24			
7		23 24	24 29	2148:28	1.01	
	Wake Forest			2254:23	1.16	
8	Miami	19	24	1755:07	1.23	
9	NC State	19	26	1722:09	1.36	
10	Virginia Tech	21	37	1928:43	1.73	
11	Clemson	19	47	1717:39	2.46	
0 4 3 7	70					
SAVI ##			CD	N	• 10	
	Team		GP	No.	Avg/G	
1	Clemson		19	114	6.00	
2	Florida State		23	97	4.22	
3	NC State		19	96	5.05	
4	Boston College		25	91	3.64	
5	Miami		19	86	4.53	
6	Duke		23	83	3.61	
7	Maryland		23	77	3.35	
8	Wake Forest		24	75	3.12	
9	Virginia Tech		21	70	3.33	
10	Virginia		22	56	2.55	
11	North Carolina		24	55	2.29	
	TOUTS					
##	Team			nutouts	Avg/G	
1	Florida State		23	13	0.57	
2	Virginia		22	12	0.55	
3	North Carolina		24	11	0.46	
4	Duke		23	10	0.43	
	Boston College		25	10	0.40	
6	Miami		19	7	0.37	
	NC State		19	7	0.37	
	Maryland		23	7	0.30	
9	Virginia Tech		21	5	0.24	
10	Wake Forest		24	4	0.17	
11	Clemson		19	2	0.11	
••			.,	-	0.11	

20

19

22

1.16

Clemson

11

ເກ ຕ

MINOLES

### Seminole Soccer

# **2011 OPPONENT INFO**

Opponents Date, Site	Coach School Rec., Yrs.	2010 Record Overall	2010 Conference Finish, Record	Series Record Last Meeting	Starters Back/Lost	Letterwinners Back/Lost	SID, Telephone, Web Site
Oregon State Aug. 19, Away	Linus Rhode 36-23-4, 3 years	16-4-1	Pac-12 2nd, 7-2-0	FSU leads 1-0-1 2002 - FSU 0, OSU 0	9/2	18/2	Shawn Schoeffler (541) 737-3720 www.osubeavers.com
Portland Aug. 21, Away	Garrett Smith 156-20-8, 8 years	19-1-2	West Coast 1st, 6-0-1	Portland leads 2-1-0 2007 - PORT 2, FSU 1	8/4	15/9	Jason Brough (503) 943-8439 www.portlandpilots.com
New Mexico Aug. 26, Home	Kit Vela 81-76-34, 10 years	12-3-5	Mountain West 1st, 5-0-2	First Meeting	n/a	n/a	Kara Dana (505) 925-5520 www.golobos.com
North Florida Aug. 28, Home	Linda Hamilton 26-44-6, 4 years	7-11-0	Atlantic Sun 4th, 6-4-0	FSU leads 2-0-0 2007 - FSU 7, UNF 0	10/1	21/5	Brian Morgan (904) 620-4027 www.unfospreys.com
Marquette Sept. 2, Home	Markus Roeders 218-85-34, 15 years	16-5-3	Big East 1st American 11-0-0	Series Tied 1-1-0 2010 - FSU 3, MU 0	7/4	21/12	Amy Ufnowski (414) 288-7419 www.gomarquette.com
UAB Sept. 4, Away	Harold Warren First Season	8-9-2	Conference USA 7th, 4-5-2	FSU leads 2-0-0 2009 - FSU 8, UAB 0	4/6	12/9	Lauren Rupert (205) 934-0724 www.uabsports.com
Florida Sept. 9, Away	Becky Burleigh 283-72-26, 16 years	19-2-3	Southeastern 1st East, 9-1-1	Florida leads 11-7-0 2010 - UF 2, FSU 1	8/3	17/8	Mary Howard (352) 331-6964 www.gatorzone.com
Mercer Sept. 11, Home	Grant Serafy 59-61-12, 7 years	10-9-1	Atlantic Sun 2nd, 7-3-0	FSU leads 4-0-0 2010 - FSU 3, MER 0	6/5	18/6	Jeff Graham (478) 301-5209 www.mercerbears.com
Wake Forest Sept. 15, Away	Tony da Luz 173-108-24, 14 years	13-8-3	Atlantic Coast 5th, 5-4-1	WF leads 10-8-3 2010 - FSU 1, WF 0; WF 3, FSU 1 (ACC)	8/3	17/6	Alex Botoman (336) 758-4196 www.wakeforestsports.com
Duke Sept. 18, Away	Robbie Church 113-77-27, 10 years	11-8-4	Atlantic Coast T-7th, 4-5-1	Series tied 7-7-4 2010 - FSU 3, DU 1	11/0	18/7	Lindy Brown (919) 684-2664 www.goduke.com
Clemson Sept. 22, Away	Eddie Radwanski First Season	6-13-0	Atlantic Coast 11th, 0-10-0	FSU leads 12-7-2 2010 - FSU 3, CU 0	9/2	15/6	Libby Kehn (864) 656-4218 www.clemsontigers.com
North Carolina Sept. 29, Home	Anson Dorrance 715-39-24, 32 years	19-3-2	Atlantic Coast 1st, 8-2-0	UNC leads 23-2-2 2010 - UNC 1, FSU 0	10/1	20/8	Dave Lohse (919) 962-7257 www.tarheelblue.com
NC State Oct. 2, Home	Steve Springthorpe 15-21-2, 2 years	7-12-0	Atlantic Coast 10th, 1-9-0	FSU leads 11-3-2 2010 - FSU 4, NCS 1	8/3	17/7	Mark Kimmel (919) 515-1183 www.gopack.com
Virginia Oct. 8, Away	Steve Swanson 153-61-31, 11 years	15-5-2	Atlantic Coast T-2nd, 7-2-1	UVA leads 15-0-4 2010 - FSU 0, UVA 0	6/5	18/6	Steve Kirkland (434) 982-5535 www.virginiasports.com
Maryland Oct. 13, Home	Brian Pensky 55-47-16, 6 years	18-2-3	Atlantic Coast T-2nd, 7-2-1	FSU leads 11-7-1 2010 - MD 2, FSU 1	8/3	22/4	Patrick Fischer (301) 314-7062 www.umterps.com
Boston College Oct. 16, Home	Alison Kulik 189-89-26, 14 years	17-7-1	Atlantic Coast 6th, 5-5-0	FSU leads 7-0-2 2010 - FSU 1, BC 0	8/3	18/6	Stephanie Tunnera (617) 552-3004 www.bceagles.com
Miami Oct. 23, Home	Tom Anagnost First Season	10-8-1	Atlantic Coast 9th, 4-6-0	FSU leads 11-2-0 2010 - FSU 2, UM 0	5/6	14/10	Scott Zavitz (305) 284-3236 www.hurricanesports.com
Virginia Tech Oct. 27, Away	Charles Adair First Season	10-10-1	Atlantic Coast T-7th, 4-5-1	FSU leads 9-0-1 2010 - FSU 2, VT 0	7/3	13/5	Kelly Shuman (540) 231-1494 www.hokiesports.com

\* SEMINOLES

#### Seminole CCER 1

**ALL-TIME OPPONENT RECORD** 

ALABAMA-BIRMINGHAM
APPALACHIAN STATE         2-0           Home 1-0 • Away 1-0 • Neutral 0-0         1996 - FLORIDA ST. 4, App. St. 0           1997 - Florida St. 2, APP St. 0         1997 - Florida St. 2, APP St. 0
ARIZONA STATE
ARKANSAS
AUBURN         8-2           Home 4-0 • Away 3-1 • Neutral 1-1         1995           1995 - Auburn 1, Florida St. 0 (at Athens, Ga.)         1998 • FLORIDA ST. 6, Auburn 1           1999 - Florida St. 4, AUBURN 0         2001 - Florida St. 4, AUBURN 0           2001 - Florida St. 4, AUBURN 0         NCAA - Clemson, S.C.)           2002 - FLORIDA ST. 2, Auburn 1 (NCAA)         2003 - FLORIDA ST. 2, Auburn 1 (NCAA)           2007 - FLORIDA ST. 3, Auburn 0         2008 - Florida St. 1, AUBURN 0           2008 - Florida St. 1, AUBURN 0         2008 - Florida St. 1, AUBURN 0           2010 - AUBURN 3, Florida St. 2 (2ot)         2010
BOSTON COLLEGE       7-0-2, 5-0-1         Home 4-0 • Away 2-0-1 • Neutral 1-0-1       2004 - Florida State (), Boston College () (20, NCAA - Gainesville, Fla.)         2005 - FLORIDA ST. 3, Boston College ()       2004 - Florida State (), BOSTON COLLEGE () (20t)         2007 - FLORIDA ST. 1, Boston College ()       2005 - Florida St. 1, Boston College ()         2007 - Florida St. 1, Boston College ()       2007 - Florida St. 1, Boston College ()         2008 - Florida St. 1, BOSTON COLLEGE ()       2008 - FLORIDA ST. 1, Boston College ()         2009 - FLORIDA ST. 3, Boston College ()       2004 - Florida St. 1, BOSTON COLLEGE ()         2010 - Florida St. 1, BOSTON COLLEGE ()       2010 - Florida St. 1, BOSTON COLLEGE ()
CALIFORNIA         3-0           Home 3-0 • Away 0-0 • Neutral 0-0         3-0           2005 - FLORIDA ST. 2, California 1 (NCAA)         3206 - FLORIDA ST. 3, California 1 (NCAA)           2009 - FLORIDA ST. 3, California 0 (NCAA)         3009 - FLORIDA ST. 3, California 0 (NCAA)
<b>UCLA</b>
CAL STATE NORTHRIDGE
UCF
THE CITADEL         1-0           Home 1-0 • Away 0-0 • Neutral 0-0         2005 - FLORIDA ST. 5, Citadel 0
CLEMSON         12-7-2, 10-5-1           Home 6-2-1 • Away 5-5 • Neutral 1-0-1         1995 - CLEMSON 6, Florida St. 0           1995 - CLEMSON 7, Florida St. 0         1997 - CLEMSON 7, Florida St. 1           1998 - Clemson 2, FLORIDA ST. 0         1998 - CLEMSON 4, Florida St. 0           1998 - CLEMSON 4, Florida St. 0         1998 - CLEMSON 4, Florida St. 0           2000 - CLEMSON 4, Florida St. 0         1000           2001 - CLEMSON 1, Florida St. 0 (NCAA)         2001 - CLEMSON 1, Florida St. 0 (NCAA)           2001 - CLEMSON 1, Florida St. 0 (NCAA)         2002 - FLORIDA ST. 4, Clemson 3 (ot)           2003 - Florida St. 1, CLEMSON 0         2004 - FLORIDA ST. 2, Clemson 1           2004 - Clemson 2, Florida St. 2 (2ot ACC - Cary, N.C.)         2005 - Florida St. 3, CLEMSON 0           2005 - Florida St. 3, CLEMSON 0         2006 - FLORIDA ST. 2, Clemson 1 (NCAA)           2006 - FLORIDA ST. 2, Clemson 1 (NCAA)         2007 - Florida St. 4, Clemson 1 (NCAA)           2006 - FLORIDA ST. 2, CLEMSON 1         2008 - FLORIDA ST. 4, CLEMSON 1           2009 - FLORIDA ST. 4, CLEMSON 1         2009 - FLORIDA ST. 3, CLEMSON 1

CONNECTICUT
<b>DARTMOUTH 1-0</b> <b>Home 1-0 • Away 0-0 • Neutral 0-0</b> 2003 - FLORIDA ST. 5, Dartmouth 0 (NCAA)
$\begin{tabular}{lllllllllllllllllllllllllllllllllll$
<b>EAST CAROLINA 1-0</b> <b>Home 0-0 • Away 1-0 • Neutral 0-0</b> 1996 - Florida St. 1, EAST CAROLINA 0
ELON COLLEGE 1-0 Home 1-0 • Away 0-0 • Neutral 0-0 1997 - FLORIDA ST. 3, Elon 0
FLORIDA         7-11           Home 3-5 • Away 4-6 • Neutral 0-0         7995           1995 • FLORIDA 4, Florida St. 0         1996 • Florida 3, FLORIDA ST. 0           1997 • FLORIDA 6, Florida St. 0         1997 • FLORIDA 5, Florida St. 0           1998 • Florida 2, FLORIDA ST. 0         1999 • FLORIDA 5, Florida St. 1           2000 • FLORIDA ST. 3, Florida 2         2000 • FLORIDA 3, FLORIDA 1 (NCCAA)           2001 • FLORIDA 2, Florida St. 0         2002 • FLORIDA 2, Florida St. 0           2003 • FLORIDA 2, Florida St. 0         2003 • FLORIDA 2, Florida St. 0           2004 • FLORIDA 2, Florida St. 0         2004 • FLORIDA 2, Florida St. 0           2005 • FLORIDA ST. 1, FLORIDA 1 (NCAA)         2006 • FLORIDA ST. 1           2005 • FLORIDA ST. 1, FLORIDA 1         2006 • FLORIDA ST. 1           2005 • Florida St. 4, FLORIDA ST. 1         2007 • FLORIDA ST. 1, Florida C           2007 • FLORIDA ST. 1, Florida St. 1         2008 • Florida St. 1           2008 • Florida St. 1, FLORIDA ST. 0         2009 • Florida St. 1, FLORIDA O (ot)           2010 • Florida Z, FLORIDA ST. 1 (ot)         2010 • Florida Z, FLORIDA ST. 1 (ot)
FLORIDA ATLANTIC
<b>FLORIDA GULF COAST</b>
FLORIDA INTERNATIONAL
FRANCIS MARION 1-0 Home 1-0 • Away 0-0 • Neutral 0-0 2007 - FLORIDA ST. 10, Francis Marion 0
FURMAN         2-1           Home 2-0 • Away 0-1 • Neutral 0-0         1996 - FLORIDA ST. 4, Furman 0           1997 - FURMAN 2, Florida St. 1         1998 - FLORIDA ST. 4, Furman 2
GEORGE MASON
<b>GEORGIA</b> 2-2 • Neutral 0-0 2-2 • Neutral 0-0 1995 - GEORGIA 5, Florida St. 4 1998 - GEORGIA 2, Florida St. 0 1999 - FLORIDA ST. 2, Georgia 0 2004 - FLORIDA ST. 1, Georgia 0

GEORGIA STATE 1-0-1 Home 0-0-1 • Away 0-0 • Neutral 1-0
1996 - Florida St. 2, Georgia State 1 (at Atlanta, Ga.) 1998 - FLORIDA ST. 1, Georgia State 1 (20t)
· · · ·
Home 0-1 • Away 0-0 • Neutral 0-0
1995 - Georgia Southern 2, FLORIDA ST. 1
GONZAGA 1-0 Home 0-0 • Away 0-0 • Neutral 1-0 2010 - Florida St. 2, Gonzaga 0
ILLINOIS 2-0
Home 1 0 Away 0 0 Noutral 1 0
2005 - FLORIDA ST. 1, Illinois 1 (NCAA - Gainesville, Fla.) 2006 - FLORIDA ST. 1, Illinois 0 (NCAA)
IOWA STATE 1-0
<b>Home 0-0 • Away 0-0 • Neutral 1-0</b> 1995 - Florida St. 4, Iowa St. 1 (at Lincoln, Neb.)
JACKSONVILLE
Home 9-1 • Away 4-0 • Neutral 0-0 1995 - FLORIDA ST. 11, Jacksonville 0 1996 - Florida St. 11, JACKSONVILLE 0 1998 - Jacksonville 2, FLORIDA ST. 1 1999 - Florida St. 4, JaCKSONVILLE 1 2000 - FLORIDA ST. 3, Jacksonville 0 2000 - FLORIDA ST. 4, Jacksonville 1 (NCAA) 2001 - FLORIDA ST. 4, Jacksonville 1 (NCAA)
1998 - Jacksonville 2, FLORIDA SI. 1 1999 - Florida St. 4, JACKSONVILLE 1
2000 - FLORIDA ST. 3 , Jacksonville 0 2000 - FLORIDA ST. 4 Jacksonville 1 (NCAA)
2001 - Florida St. 5, JACKSONVILLE 1 2002 - FLORIDA ST. 3, Jacksonville 1
2002 - FLORIDA ST. 3, JACKSONVILLE 1
2002 - FLORIDA SL. 3, Jacksonville 1 2003 - Florida St. 3, JACKSONVILLE 1 2004 - FLORIDA ST. 5, Jacksonville 0 2005 - FLORIDA ST. 7, Jacksonville 0 2006 - FLORIDA ST. 6, Jacksonville 0 2009 - FLORIDA ST. 6, Jacksonville 0
2006 - FLORIDA ST. 3, Jacksonville 0 2006 - FLORIDA ST. 6, Jacksonville 0
2009 - FLORIDA ST. 7, Jacksonville 0
JACKSONVILLE STATE 1-0
Home 1-0 • Away 0-0 • Neutral 0-0 1996 - FLORIDA ST. 4, Jacksonville St. 0
KANSAS
2001 - FLORIDA SI. 4, Kansas 1 2003 - KANSAS 3, Florida St. 0
KENNESAW STATE 1-0
Home 1-0 • Away 0-0 • Neutral 0-0 2007 - FLORIDA ST. 3, Kennesaw St. 0 (NCAA)
LSU
1995 - Florida St. 1, Louisiana St. 1 (called in second ot) 1997 - FLORIDA ST. 3, Louisiana St. 0
1995 - Florida St. 1, Louisiana St. 1 (called in second ot) 1997 - FLORIDA ST. 3, Louisiana St. 0 2002 - Louisiana St. 2, FLORIDA ST. 1 2007 - FLORIDA ST. 4, Louisiana St. 0 (NCAA)
LOUISVILLE
2001 - FLORIDA ST. 3, Louisville 2
LOYOLA COLLEGE (MD)
Home 1-0 • Away 0-0 • Neutral 1-0 2001 - FLORIDA ST. 2, Loyola 0
2006 - Florida St. 3, Loyola 1 (at Tempe, Ariz.)
LOYOLA MARYMOUNT 1-0 Home 0-0 • Away 1-0 • Neutral 0-0
2005 - Florida St. 2, Loyola Marymount 1 (20t)
MARQUETTE
Home 1-0 • Away 0-0 • Neutral 0-1 1995 - Marquette 1, Florida St. 0 (at Clemson, S.C.)
2010 - FLORIDA ST. 3, Marquette 0 (NCAA)
MARYLAND 11-7-1, 9-6-1 Home 5-4-1 • Away 4-3 • Neutral 2-0
1995 - Maryland 5, FLORIDA ST. 1
1996 - MARYLAND 2, Florida St. 0 1997 - Maryland 4, FLORIDA ST. 0
1998 - Florida St. 3, MARYLAND 2 (ot) 1999 - Maryland 1, FLORIDA ST. 0
2000 - MARYLAND 2, Florida St. 0 2001 - FLORIDA ST. 2, Maryland 0
2001 - Florida St. 7, Maryland C (ACC - Winston-Salem, N.C.) 2002 - Florida St. 1, MARYLAND 0
2002 - Maryland 4, FLORIDA ST. 2 (ACC)
2003 - FLÓRIDA ST. 2, Maryland 1 2003 - Florida St. 1, Maryland 0 (ACC - Cary, N.C.)
2004 - FLORIDA ST. 1, Maryland 1 (20t)
2005 - FLORIDA ST. 3, Maryland 1 2006 - Florida St. 1, MARYLAND 0
2007 - FLORIDA ST 2 Maryland 0
2008 - Florida St. 1, MARYLAND 0 (ot) 2009 - FLORIDA ST. 2, Maryland 1 2010 - MARYLAND 2, Florida St. 1
2010 - HERRICE 2, FIORID 0. 1

MEMPHIS Home 0-0 • Away 0-0 • Neutral 1-0 1995 - Florida St. 3, Memphis 1 (at Baton Rouge, La.)

n

ŋ Z -

z

0

ŋ

S

. 1-0

51

20

2003, 2005, 2006, 2007 COLLEGE CUP ~ 2009 ACC REGULAR SEASON CHAMPS

### Seminole Soccer

# **ALL-TIME OPPONENT RECORDS**

1998 - Florida St. 4, MERCER 3	19
1999 - FLORIDA ST. 4, Mercer 1 2005 - FLORIDA ST. 2, Mercer 0 2010 - Florida St. 3, MERCER 0	20 N H
MIAMI	20 20 20 20
2001 - FLORIDA ST. 3, Miami 1 2002 - Florida St. 2, MIAMI 1 2003 - FLORIDA ST 7, Miami 1 2004 - Florida St. 1, MIAMI 0	0 H 20
2005 - Florida St. 3, MIAMI 1 2006 - FLORIDA ST. 2, Miami 0 2007 - FLORIDA ST. 4, Miami 1 2008 - Florida St. 2, MIAMI 0 2009 - FLORIDA ST. 4, Miami 1 2010 - Florida St. 2, MIAMI 0	0 H 20 20 0
MIDDLE TENNESSEE STATE	H 20 20
MISSISSIPPI	PI 14 20 20 20
MISSISSIPPI VALLEY STATE	PC H 20 20 20
MISSOURI         0-1-1           Home 0-0-1 • Away 0-1 • Neutral 0-0         2000 - MISSOURI 2, Florida St. 1           2002 - FLORIDA ST. 2, Missouri 2 (20t)	<b>SA</b> <b>H</b> 20
NEBRASKA         0-1           Home 0-0 • Away 0-1 • Neutral 0-0         1995 - NEBRASKA 6, Florida St. 0	<b>SA</b> <b>H</b> 20
NORTH CAROLINA         2-23-2, 2-13-1           Home 2-6 • Away 0-8-2 • Neutral 0-9         1995 - NORTH CAROLINA 3, Florida St. 1 (ot)           1995 - NORTH CAROLINA 3, Florida St. 0 (ACC - College Park, Md.)         1996 - North Carolina 9, Florida St. 0	SC H 19 19 19
<ul> <li>1996 - North Carolina 7, Florida St. 1 (ACC - Clemson, S.C.)</li> <li>1997 - NORTH CAROLINA 9, Florida St. 0</li> <li>1997 - North Carolina 7, Florida St. 0 (ACC - Winston-Salem, N.C.)</li> <li>1998 - North Carolina 7, FLORIDA ST. 0</li> <li>1999 - NORTH CAROLINA 9, Florida St. 0 (ACC)</li> </ul>	20 20 SC H 20
2000 - FLORIDA ST. 3, North Carolina 2 (2ot) 2000 - North Carolina 3, Florida St. 0 (ACC - Durham, N.C.) 2001 - NORTH CAROLINA 4, Florida St. 1 2001 - North Carolina 4, Florida St. 0 (ACC - Winston-Salem, N.C.) 2002 - North Carolina 5, FLORIDA ST. 1	<b>SC</b> H 20
<ul> <li>2003 - NORTH CAROLINA 1, Florida St. 0</li> <li>2003 - North Carolina 3, Florida St. 2 (ACC - Cary, N.C.)</li> <li>2004 - North Carolina 4, FLORIDA ST. 0</li> <li>2005 - North Carolina 4, FLORIDA ST. 1</li> <li>2005 - Florida St. 1, NORTH CAROLINA 1 (2ot, NCAA)</li> </ul>	SC H 20 20 20
<ul> <li>2006 - NORTH CÁROLINA 2, Florida St. 1</li> <li>2006 - North Carolina 2, Florida St. 1 (ot, ACC - Cary, N.C.)</li> <li>2007 - North Carolina 2, FLORIDA ST. 1 (ot)</li> <li>2007 - North Carolina 1, Florida St. 0 (ACC - Lake Buena Vista, Fla.)</li> <li>2008 - Florida St. 2, NORTH CAROLINA 2 (2ot)</li> <li>2009 - FLORIDA ST. 3, North Carolina 2 (2ot)</li> </ul>	20 U H 19 19
2009 - North Carolina 3, Florida St. 0 (ACC - Ćary, N.C.) 2010 - NORTH CAROLINA 1, Florida St. 0 UNC CHARLOTTE	19 20 20 20 20
2002 - Charlotte 4, Florida St. 3 (at Miami, Fla.) UNC GREENSBORO	20 20
Home 0-0 • Away 0-1 • Neutral 0-0 1997 - UNC GREENSBORO 3, Florida St. 2	ST H 20
NC STATE	ST H 19 19 19 20
2000 - NC STATE 0, Florida St. 0 (20t) 2001 - FLORIDA ST. 2, NC State 1 (ot) 2002 - Florida St. 5, NC STATE 1 2003 - FLORIDA ST. 1, NC State 0 2004 - Florida St. 3, NC STATE 2	20 20 20 20 20
2005 - FLORIDA ST. 3, NC State 1 2006 - Florida St. 2, NC STATE 0 2007 - FLORIDA ST. 4, NC State 1 2008 - Florida St. 5, NC STATE 2 2009 - FLORIDA ST. 2, NC State 0 2010 - Florida St. 4, NC STATE 1	H 19 TI H 19 19

NORTH FLORIDA
1996 - Florida St. 4, NORTH FLORIDA 1
2007 - FLORIDA ST. 7, North Florida 0
NOTRE DAME
Home 0-1 • Away 0-1 • Neutral 1-1 2006 - Notre Dame 2, Florida St. 1 (NCAA - Cary, N.C.) 2007 - Florida St. 3, Notre Dame 2 (NCAA - College Station, Texas)
2007 - Florida St. 3, Notre Dame 2 (NCAA - College Station, Texas) 2008 - NOTRE DAME, 2, Florida St. 0 (NCAA)
2008 - NOTRE DAME, 2, Florida St. 0 (NCAA) 2009 - Notre Dame 2, FLORIDA ST. 0 (NCAA)
OHIO STATE 0-1
Home 0-0 • Away 0-0 • Neutral 0-1 2000 - Ohio St. 2, Florida St. 1 (at Columbia, Mo.)
OREGON
2000 - Florida St. 1, OREGON 0 2002 - FLORIDA ST. 2, Oregon 1
OREGON STATE
Home 0-0-1 • Away 1-0 • Neutral 0-0
2000 - Florida St. 2, OREGON ST. 1 2002 - FLORIDA ST. 0, Oregon St. 0 (20t)
PENN STATE
Home 1-1 • Away 1-0 • Neutral 0-0
2003 - Penn St. 2, FLORIDA ST. 1 2008 - Florida St. 4, PENN ST. 1
2009 - FLORIDA ST. 2, Penn St. 1
PORTLAND
Home 1-0 • Away 0-1 • Neutral 0-1 2001 - Portland 3, Florida St. 1 (at Winston-Salem, N.C.)
2006 - FLORIDA ST. 2, Portland 1 2007 - PORTLAND 2, Florida St. 1 (ot)
SAN DIEGO STATE
2003 - Florida St. 6, San Diego St. 1 (at Lawrence, Kan.)
SANTA CLARA
Home 0-0 • Away 0-0 • Neutral 0-1 2001 - Santa Clara 4, Florida St. 1 (at Winston-Salem, N.C.)
SOUTH ALABAMA 5-0
Home 3-0 • Away 2-0 • Neutral 0-0
Home 3-0 • Away 2-0 • Neutral 0-0 1996 - Florida St. 3, SOUTH ALABAMA 0 1997 - FLORIDA ST. 2, South Alabama 1 1999 - FLORIDA ST. 5, South Alabama 1 0900 - FLORIDA ST. 5, South Alabama 1
1999 - FLORIDA ST. 5, South Alabama 1 2000 - Elorida St. 2, SOUTH ALABAMA 0
A REAL FOR THE AREA STREAMED AND A REAL
2000 - Florida St. 2, SOUTH ALABAMA 0 2009 - FLORIDA ST. 8, South Alabama 0
SOUTH CAROLINA 0-0-1
SOUTH CAROLINA
SOUTH CAROLINA       0-0-1         Home 0-0 • Away 0-0 • Neutral 0-0-1       2008 - Florida St. 3, South Carolina 3 (2ot, at Auburn, Ala.)         SOUTHEASTERN LOUISIANA       1-0         Home 1-0 • Away 0-0 • Neutral 0-0       1-0
SOUTH CAROLINA         0-0-1           Home 0-0 • Away 0-0 • Neutral 0-0-1         2008 - Florida St. 3, South Carolina 3 (2ot, at Auburn, Ala.)           SOUTHEASTERN LOUISIANA         1-0           Home 1-0 • Away 0-0 • Neutral 0-0         2009 - FLORIDA ST. 4, SE Louisiana 1 (NCAA)
SOUTH CAROLINA         0-0-1           Home 0-0 • Away 0-0 • Neutral 0-0-1         2008 - Florida St. 3, South Carolina 3 (2ot, at Auburn, Ala.)           SOUTHEASTERN LOUISIANA         1-0           Home 1-0 • Away 0-0 • Neutral 0-0         2009 - FLORIDA ST. 4, SE Louisiana 1 (NCAA)           SOUTHERN CALIFORNIA         2-2
SOUTH CAROLINA       0-0-1         Home 0-0 • Away 0-0 • Neutral 0-0-1       2008 - Florida St. 3, South Carolina 3 (2ot, at Auburn, Ala.)         SOUTHEASTERN LOUISIANA       1-0         Home 1-0 • Away 0-0 • Neutral 0-0       2009 - FLORIDA ST. 4, SE Louisiana 1 (NCAA)         SOUTHERN CALIFORNIA       2-2         Home 1-1 • Away 1-0 • Neutral 0-1       2003 - Southern California 2, FLORIDA ST. 1
SOUTH CAROLINA       0-0-1         Home 0-0 • Away 0-0 • Neutral 0-0-1       2008 - Florida St. 3, South Carolina 3 (2ot, at Auburn, Ala.)         SOUTHEASTERN LOUISIANA       1-0         Home 1-0 • Away 0-0 • Neutral 0-0       2009 - FLORIDA ST. 4, SE Louisiana 1 (NCAA)         SOUTHERN CALIFORNIA       2-2         Home 1-1 • Away 1-0 • Neutral 0-1       2003 - Southern California 2, FLORIDA ST. 1         2005 - Florida St. 4, SOUTHERN CALIFORNIA 1
SOUTH CAROLINA         0-0-1           Home 0-0 • Away 0-0 • Neutral 0-0-1         2008 - Florida St. 3, South Carolina 3 (2ot, at Auburn, Ala.)           SOUTHEASTERN LOUISIANA         1-0           Home 1-0 • Away 0-0 • Neutral 0-0         2009 - FLORIDA ST. 4, SE Louisiana 1 (NCAA)           SOUTHERN CALIFORNIA         2-2           Home 1-1 • Away 1-0 • Neutral 0-1         2003 - Southern California 2, FLORIDA ST. 1           2004 - FLORIDA ST. 2, Southern California 1         2014
SOUTH CAROLINA       0-0-1         Home 0-0 • Away 0-0 • Neutral 0-0-1       2008 - Florida St. 3, South Carolina 3 (2ot, at Auburn, Ala.)         SOUTHEASTERN LOUISIANA       1-0         Home 1-0 • Away 0-0 • Neutral 0-0       2009 - FLORIDA ST. 4, SE Louisiana 1 (NCAA)         SOUTHERN CALIFORNIA       2-2         Home 1-1 • Away 1-0 • Neutral 0-1       2003 - Southern California 2, FLORIDA ST. 1         2005 - Florida St. 4, SOUTHERN CALIFORNIA 0       2007 - Southern California 1, SOUTHERN CALIFORNIA 0         2007 - Southern California 2, Florida St. 0 (NCAA - College Station, Texas)       USF
SOUTH CAROLINA       0-0-1         Home 0-0 • Away 0-0 • Neutral 0-0-1       2008 - Florida St. 3, South Carolina 3 (2ot, at Auburn, Ala.)         SOUTHEASTERN LOUISIANA       1-0         Home 1-0 • Away 0-0 • Neutral 0-0       2009 - FLORIDA ST. 4, SE Louisiana 1 (NCAA)         SOUTHERN CALIFORNIA       2-2         Home 1-1 • Away 1-0 • Neutral 0-1       2003 - Southern California 2, FLORIDA ST. 1         2004 - FLORIDA ST. 2, Southern California 1       2005 - Florida St. 4, SOUTHERN CALIFORNIA 0         2005 - Florida St. 4, SOUTHERN CALIFORNIA 0       2007 - Southern California 2, Florida St. 0 (NCAA - College Station, Texas)         USF       8-0-1
SOUTH CAROLINA       0-0-1         Home 0-0 • Away 0-0 • Neutral 0-0-1       2008 - Florida St. 3, South Carolina 3 (2ot, at Auburn, Ala.)         SOUTHEASTERN LOUISIANA       1-0         Home 1-0 • Away 0-0 • Neutral 0-0       2009 - FLORIDA ST. 4, SE Louisiana 1 (NCAA)         SOUTHERN CALIFORNIA       2-2         Home 1-1 • Away 1-0 • Neutral 0-1       2003 - Southern California 2, FLORIDA ST. 1         2004 - FLORIDA ST. 2, Southern California 1       2005 - Florida St. 4, SOUTHERN CALIFORNIA 0         2007 - Southern California 2, Florida St. 0 (NCAA - College Station, Texas)       USF         Home 4-0-1 • Away 4-0 • Neutral 0-0       1997 - Florida St. 1, USF 0         1998 - FLORIDA ST. 1, USF 0       1988 - FLORIDA ST. 1, USF 0
SOUTH CAROLINA       0-0-1         Home 0-0 • Away 0-0 • Neutral 0-0-1       2008 - Florida St. 3, South Carohna 3 (2ot, at Auburn, Ala.)         SOUTHEASTERN LOUISIANA       1-0         Home 1-0 • Away 0-0 • Neutral 0-0       2009 - FLORIDA ST. 4, SE Louisiana 1 (NCAA)         SOUTHERN CALIFORNIA       2-2         Home 1-1 • Away 1-0 • Neutral 0-1       2003 - Southern California 2, FLORIDA ST. 1         2004 - FLORIDA ST. 2, Southern California 1       2005 - Florida St. 4, SOUTHERN CALIFORNIA 0         2007 - Southern California 2, Florida St. 0 (NCAA - College Station, Texas)       USF         USF       8-0-1         Home 4-0-1 • Away 4-0 • Neutral 0-0       1997 - Florida St. 1, USF 0         1998 - FLORIDA ST. 1, USF 1 (2ot)       209         2000 - FLORIDA ST. 2, USF 1 (2ot)       2000 - FLORIDA ST. 2, USF 1 (2ot)
SOUTH CAROLINA       0-0-1         Home 0-0 • Away 0-0 • Neutral 0-0-1       2008 - Florida St. 3, South Carolina 3 (2ot, at Auburn, Ala.)         SOUTHEASTERN LOUISIANA       1-0         Home 1-0 • Away 0-0 • Neutral 0-0       2009 - FLORIDA ST. 4, SE Louisiana 1 (NCAA)         SOUTHERN CALIFORNIA       2-2         Home 1-1 • Away 1-0 • Neutral 0-1       2003 - Southern California 2, FLORIDA ST. 1         2004 - FLORIDA ST. 2, Southern California 1       2005 - Florida St. 4, SOUTHERN CALIFORNIA 0         2007 - Southern California 2, Florida St. 0 (NCAA - College Station, Texas)       8-0-1         Home 4-0-1 • Away 4-0 • Neutral 0-0       1997 - Florida St. 1, USF 0         1998 - FLORIDA ST. 1, USF 1 (2ot)       1999 - Florida St. 1, USF 1 (2ot)         2000 - FLORIDA ST. 2, USF 1 (2ot)       2001 - Florida St. 1, USF 0         2001 - Florida St. 1, USF 0       2002 - FLORIDA ST. 2, USF 2
SOUTH CAROLINA       0-0-1         Home 0-0 • Away 0-0 • Neutral 0-0-1       2008 - Florida St. 3, South Carolina 3 (2ot, at Auburn, Ala.)         SOUTHEASTERN LOUISIANA       1-0         Home 1-0 • Away 0-0 • Neutral 0-0       2009 - FLORIDA ST. 4, SE Louisiana 1 (NCAA)         SOUTHERN CALIFORNIA       2-2         Home 1-1 • Away 1-0 • Neutral 0-1       2003 - Southern California 2, FLORIDA ST. 1         2004 - FLORIDA ST. 2, Southern California 1       2005 - Florida St. 4, SOUTHERN CALIFORNIA 0         2007 - Southern California 2, Florida St. 0 (NCAA - College Station, Texas)       8-0-1         Home 4-0-1 • Away 4-0 • Neutral 0-0       1997 - Florida St. 1, USF 0         1998 - FLORIDA ST. 1, USF 1 (2ot)       1999 - Florida St. 1, USF 0         2000 - FLORIDA ST. 2, USF 1 (2ot)       2001 - FLORIDA ST. 2, USF 1 (2ot)         2001 - FLORIDA ST. 3, USF 2       2003 - FLORIDA ST. 2, USF 0
SOUTH CAROLINA       0-0-1         Home 0-0 • Away 0-0 • Neutral 0-0-1       2008 - Florida St. 3, South Carolina 3 (2ot, at Auburn, Ala.)         SOUTHEASTERN LOUISIANA       1-0         Home 1-0 • Away 0-0 • Neutral 0-0       2009 - FLORIDA ST. 4, SE Louisiana 1 (NCAA)         SOUTHERN CALIFORNIA       2-2         Home 1-1 • Away 1-0 • Neutral 0-1       2003 - Southern California 2, FLORIDA ST. 1         2004 - FLORIDA ST. 2, Southern California 1       2005 - Florida St. 4, SOUTHERN CALIFORNIA 0         2007 - Southern California 2, Florida St. 0 (NCAA - College Station, Texas)       8-0-1         Home 4-0-1 • Away 4-0 • Neutral 0-0       1997 - Florida St. 1, USF 0         1998 - FLORIDA ST. 1, USF 1 (2ot)       1999 - Florida St. 1, USF 1 (2ot)         2000 - FLORIDA ST. 2, USF 1 (2ot)       2001 - Florida St. 1, USF 0         2001 - Florida St. 1, USF 0       2002 - FLORIDA ST. 2, USF 2
SOUTH CAROLINA         0-0-1           Home 0-0 • Away 0-0 • Neutral 0-0-1         2008 - Florida St. 3, South Carolina 3 (2ot, at Auburn, Ala.)           SOUTHEASTERN LOUISIANA         1-0           Home 1-0 • Away 0-0 • Neutral 0-0         2009 - FLORIDA ST. 4, SE Louisiana 1 (NCAA)           SOUTHERN CALIFORNIA         2-2           Home 1-1 • Away 1-0 • Neutral 0-1         2003           2004 - FLORIDA ST. 4, SE LOUISIANA         2-2           Home 1-1 • Away 1-0 • Neutral 0-1         2004           2004 - FLORIDA ST. 4, SE LOUIDA ST. 1         2004 - FLORIDA ST. 2, Southern California 1           2005 - Florida St. 4, SOUTHERN CALIFORNIA 0         2007 - Southern California 2, Florida St. 0 (NCAA - College Station, Texas)           USF
SOUTH CAROLINA         0-0-1           Home 0-0 • Away 0-0 • Neutral 0-0-1         2008 - Florida St. 3, South Carolina 3 (2ot, at Auburn, Ala.)           SOUTHEASTERN LOUISIANA         1-0           Home 1-0 • Away 0-0 • Neutral 0-0         2009 - FLORIDA ST. 4, SE Louisiana 1 (NCAA)           SOUTHERN CALIFORNIA         2-2           Home 1-1 • Away 1-0 • Neutral 0-1         2003 - Southern California 2, FLORIDA ST. 1           2003 - Southern California 2, FLORIDA ST. 1         2004 - FLORIDA ST. 2, Southern California 1           2005 - Florida St. 4, SOUTHERN CALIFORNIA 0         2007 - Southern California 2, FLORIDA ST. 1           2007 - Southern California 2, FLORIDA ST. 1         8-0-1           Home 4-0-1 • Away 4-0 • Neutral 0-0         1997 - Florida St. 1, USF 0           1998 - FLORIDA ST. 1, USF 1 (2ot)         1998 - FLORIDA ST. 1, USF 1 (2ot)           1998 - FLORIDA ST. 1, USF 1 (2ot)         2000 - FLORIDA ST. 2, USF 1 (2ot)           2001 - Florida St. 1, USF 0         2002 - FLORIDA ST. 2, USF 1 (2ot)           2003 - FLORIDA ST. 2, USF 1 (2ot)         2004 - FLORIDA ST. 2, USF 0           2003 - FLORIDA ST. 2, USF 0         2004 - FLORIDA ST. 2, USF 0           2003 - FLORIDA ST. 2, USF 1 (NCAA)         STANFORD           STANFORD         0-1
SOUTH CAROLINA       0-0-1         Home 0-0 • Away 0-0 • Neutral 0-0-1       2008 - Florida St. 3, South Carolina 3 (2ot, at Auburn, Ala.)         SOUTHEASTERN LOUISIANA       1-0         Home 1-0 • Away 0-0 • Neutral 0-0       2009 - FLORIDA ST. 4, SE Louisiana 1 (NCAA)         SOUTHERN CALIFORNIA       2-2         Home 1-1 • Away 1-0 • Neutral 0-1       2003 - Southern California 2, FLORIDA ST. 1         2004 - FLORIDA ST. 2, Southern California 1       2005 - Florida St. 4, SOUTHERN CALIFORNIA 0         2007 - Southern California 2, Florida St. 0 (NCAA - College Station, Texas)       8-0-1         Home 4-0-1 • Away 4-0 • Neutral 0-0       1997 - Florida St. 1, USF 0         1998 - FLORIDA ST. 1, USF 1 (2ot)       1999 - Florida St. 1, USF 0         2000 - FLORIDA ST. 2, USF 1 (2ot)       2004 - FLORIDA ST. 2, USF 1 (2ot)         2001 - FLORIDA ST. 2, USF 0       2004 - FLORIDA ST. 2, USF 0         2003 - Florida St. 3, USF 0       2004 - FLORIDA ST. 2, USF 0         2010 - FLORIDA ST. 2, USF 1 (NCAA)       STANFORD       0-1         Home 0-0 • Away 0-1 • Neutral 0-0       2010 - FLORIDA ST. 2, USF 1 (NCAA)
SOUTH CAROLINA       0-0-1         Home 0-0 • Away 0-0 • Neutral 0-0-1       2008 - Florida St. 3, South Carolina 3 (2ot, at Auburn, Ala.)         SOUTHEASTERN LOUISIANA       1-0         Home 1-0 • Away 0-0 • Neutral 0-0       2009 - FLORIDA ST. 4, SE Louisiana 1 (NCAA)         SOUTHERN CALIFORNIA       2-2         Home 1-1 • Away 1-0 • Neutral 0-1       2003 - Southern California 2, FLORIDA ST. 1         2004 - FLORIDA ST. 2, Southern California 1       2005 - Florida St. 4, SOUTHERN CALIFORNIA 0         2007 - Southern California 2, FLORIDA ST. 1       2007 - Southern California 2, Florida St. 0 (NCAA - College Station, Texas)         USF
SOUTH CAROLINA       0-0-1         Home 0-0 • Away 0-0 • Neutral 0-0-1       2008 - Florida St. 3, South Carolina 3 (2ot, at Auburn, Ala.)         SOUTHEASTERN LOUISIANA       1-0         Home 1-0 • Away 0-0 • Neutral 0-0       2009 - FLORIDA ST. 4, SE Louisiana 1 (NCAA)         SOUTHERN CALIFORNIA       2-2         Home 1-1 • Away 1-0 • Neutral 0-1       2003         2004 - FLORIDA ST. 4, SE Louisiana 1 (NCAA)       2004 - FLORIDA ST. 1         2004 - FLORIDA ST. 2, Southern California 1       2005 - Florida St. 4, SOUTHERN CALIFORNIA 0         2007 - Southern California 2, Florida St. 0 (NCAA - College Station, Texas)       8-0-1         Home 4-0-1 • Away 4-0 • Neutral 0-0       8-0-1         Home 4-0-1 • Away 4-0 • Neutral 0-0       8-0-1         1997 - Florida St. 1, USF 0       8-0-1         1997 - Florida St. 1, USF 0       2000 - FLORIDA ST. 2, USF 1 (2ot)         2001 - FLORIDA ST. 3, USF 2       2003 - Florida St. 3, USF 0         2004 - FLORIDA ST. 2, USF 0       2010 - FLORIDA ST. 2, USF 0         2010 - FLORIDA ST. 2, USF 1 (NCAA)       STANFORD       0-1         Home 0-0 • Away 0-1 • Neutral 0-0       2010 - STANFORD 5, Florida St. 0 (NCAA)         STETSON       7-0       Home 4-0 • Away 3-0 • Neutral 0-0         1997 - FLORIDA ST. 3, Stetson 0       1998 - Elorida St. 4, STETSON 0
SOUTH CAROLINA       0-0-1         Home 0-0 • Away 0-0 • Neutral 0-0-1       2008 - Florida St. 3, South Carolina 3 (2ot, at Auburn, Ala.)         SOUTHEASTERN LOUISIANA       1-0         Home 1-0 • Away 0-0 • Neutral 0-0       2009 - FLORIDA ST. 4, SE Louisiana 1 (NCAA)         SOUTHERN CALIFORNIA       2-2         Home 1-1 • Away 1-0 • Neutral 0-1       2003         2004 - FLORIDA ST. 4, SE Louisiana 1 (NCAA)       2004 - FLORIDA ST. 1         2004 - FLORIDA ST. 2, Southern California 1       2005 - Florida St. 4, SOUTHERN CALIFORNIA 0         2007 - Southern California 2, Florida St. 0 (NCAA - College Station, Texas)       8-0-1         Home 4-0-1 • Away 4-0 • Neutral 0-0       8-0-1         Home 4-0-1 • Away 4-0 • Neutral 0-0       8-0-1         1997 - Florida St. 1, USF 0       8-0-1         1997 - Florida St. 1, USF 0       2000 - FLORIDA ST. 2, USF 1 (2ot)         2001 - FLORIDA ST. 3, USF 2       2003 - Florida St. 3, USF 0         2004 - FLORIDA ST. 2, USF 0       2010 - FLORIDA ST. 2, USF 0         2010 - FLORIDA ST. 2, USF 1 (NCAA)       STANFORD       0-1         Home 0-0 • Away 0-1 • Neutral 0-0       2010 - STANFORD 5, Florida St. 0 (NCAA)         STETSON       7-0       Home 4-0 • Away 3-0 • Neutral 0-0         1997 - FLORIDA ST. 3, Stetson 0       1998 - Elorida St. 4, STETSON 0
SOUTH CAROLINA       0-0-1         Home 0-0 • Away 0-0 • Neutral 0-0-1       2008 - Florida St. 3, South Carolina 3 (2ot, at Auburn, Ala.)         SOUTHEASTERN LOUISIANA       1-0         Home 1-0 • Away 0-0 • Neutral 0-0       2009 - FLORIDA ST. 4, SE Louisiana 1 (NCAA)         SOUTHERN CALIFORNIA       2-2         Home 1-1 • Away 1-0 • Neutral 0-1       2003         2004 - FLORIDA ST. 4, SE Louisiana 1 (NCAA)       2004 - FLORIDA ST. 1         2004 - FLORIDA ST. 2, Southern California 1       2005 - Florida St. 4, SOUTHERN CALIFORNIA 0         2007 - Southern California 2, Florida St. 0 (NCAA - College Station, Texas)       8-0-1         Home 4-0-1 • Away 4-0 • Neutral 0-0       8-0-1         Home 4-0-1 • Away 4-0 • Neutral 0-0       8-0-1         1997 - Florida St. 1, USF 0       8-0-1         1997 - Florida St. 1, USF 0       2000 - FLORIDA ST. 2, USF 1 (2ot)         2001 - FLORIDA ST. 3, USF 2       2003 - Florida St. 3, USF 0         2004 - FLORIDA ST. 2, USF 0       2010 - FLORIDA ST. 2, USF 0         2010 - FLORIDA ST. 2, USF 1 (NCAA)       STANFORD       0-1         Home 0-0 • Away 0-1 • Neutral 0-0       2010 - STANFORD 5, Florida St. 0 (NCAA)         STETSON       7-0       Home 4-0 • Away 3-0 • Neutral 0-0         1997 - FLORIDA ST. 3, Stetson 0       1998 - Elorida St. 4, STETSON 0
SOUTH CAROLINA       0-0-1         Home 0-0 • Away 0-0 • Neutral 0-0-1       2008 - Florida St. 3, South Carolina 3 (2ot, at Auburn, Ala.)         SOUTHEASTERN LOUISIANA       1-0         Home 1-0 • Away 0-0 • Neutral 0-0       2009 - FLORIDA ST. 4, SE Louisiana 1 (NCAA)         SOUTHERN CALIFORNIA       2-2         Home 1-1 • Away 1-0 • Neutral 0-1       2003 - Southern California 2, FLORIDA ST. 1         2003 - Southern California 2, FLORIDA ST. 1       2004 - FLORIDA ST. 2, Southern California 1         2005 - Florida St. 4, SOUTHERN CALIFORNIA 0       2007 - Southern California 2, FLORIDA ST. 1         2007 - Southern California 2, FLORIDA ST. 1       2004 - FLORIDA ST. 1, USF 0         2007 - Florida St. 1, USF 0       8-0-1         Home 4-0-1 • Away 4-0 • Neutral 0-0       1998 - FLORIDA ST. 1, USF 1 (2ot)         1998 - FLORIDA ST. 1, USF 1 (2ot)       2000 - FLORIDA ST. 2, USF 1 (2ot)         2001 - Florida St. 1, USF 0       2003 - Florida St. 2, USF 1 (2ot)         2003 - Florida St. 2, USF 1 (2ot)       2010 - FLORIDA ST. 2, USF 1 (NCAA)         STANFORD       0-1         Home 4-0 • Away 0-1 • Neutral 0-0       2010 - STANFORD 5, Florida St. 0 (NCAA)         STETSON       7-0         Home 4-0 • Away 3-0 • Neutral 0-0       2010 - STANFORD 5, Florida St. 0 (NCAA)         STETSON       7-0         Home 4-0 • Away 3-0 •
SOUTH CAROLINA       0-0-1         Home 0-0 • Away 0-0 • Neutral 0-0-1       2008 - Florida St. 3, South Carolina 3 (2ot, at Auburn, Ala.)         SOUTHEASTERN LOUISIANA       1-0         Home 1-0 • Away 0-0 • Neutral 0-0       2009 - FLORIDA ST. 4, SE Louisiana 1 (NCAA)         SOUTHERN CALIFORNIA       2-2         Home 1-1 • Away 1-0 • Neutral 0-1       2003         2009 - FLORIDA ST. 4, SE LOUISIANA       2-2         Home 1-1 • Away 1-0 • Neutral 0-1       2003         2004 - FLORIDA ST. 4, SE LOUISIANA       2-2         Home 1-1 • Away 1-0 • Neutral 0-1       2003         2004 - FLORIDA ST. 4, SOUTHERN CALIFORNIA 0       2004         2005 - Florida St. 4, SOUTHERN CALIFORNIA 0       2007         2007 - Southern California 2, Florida St. 0 (NCAA - College Station, Texas)       USF         Home 4-0-1 • Away 4-0 • Neutral 0-0       8-0-1         1997 - Florida St. 1, USF 0       2001         2001 - FLORIDA ST. 2, USF 1 (2ot)       2001 - FLORIDA ST. 3, USF 0         2004 - FLORIDA ST. 2, USF 0       2010 - FLORIDA ST. 2, USF 0         2010 - FLORIDA ST. 2, USF 1 (NCAA)       STANFORD       0-1         STANFORD       0-1       1       1         Home 4-0 • Away 3-0 • Neutral 0-0       2010 - STANFORD 5, Florida St. 0 (NCAA)       STETSON 0       2010
SOUTH CAROLINA       0-0-1         Home 0-0 • Away 0-0 • Neutral 0-0-1       2008 - Florida St. 3, South Carolina 3 (2ot, at Auburn, Ala.)         SOUTHEASTERN LOUISIANA       1-0         Home 1-0 • Away 0-0 • Neutral 0-0       2009 - FLORIDA ST. 4, SE Louisiana 1 (NCAA)         SOUTHERN CALIFORNIA       2-2         Home 1-1 • Away 1-0 • Neutral 0-1       2003 - Southern California 2, FLORIDA ST. 1         2004 - FLORIDA ST. 2, Southern California 1       2005 - Florida St. 4, SOUTHERN CALIFORNIA 0         2007 - Southern California 2, FLORIDA ST. 1       2007 - Southern California 2, Florida St. 0 (NCAA - College Station, Texas)         USF       8-0-1         Home 4-0-1 • Away 4-0 • Neutral 0-0       1997 - Florida St. 1, USF 0         1998 - FLORIDA ST. 1, USF 1 (2ot)       1998 - FLORIDA ST. 1, USF 1 (2ot)         1998 - FLORIDA ST. 3, USF 2       2003 - Florida St. 1, USF 0         2001 - FLORIDA ST. 2, USF 1 (2ot)       2004 - FLORIDA ST. 2, USF 1 (NCAA)         STANFORD       0-1         Home 4-0 • Away 0-1 • Neutral 0-0       2010 - FLORIDA ST. 2, USF 1 (NCAA)         STETSON       7-0         Home 4-0 • Away 3-0 • Neutral 0-0       2010 - FLORIDA ST. 2, USF 1 (NCAA)         STENFORD       0-1         1970 - FLORIDA ST. 2, USF 1 (NCAA)       7-0         Home 0-0 • Away 0-1 • Neutral 0-0       2010
SOUTH CAROLINA       0-0-1         Home 0-0 • Away 0-0 • Neutral 0-0-1       2008 - Florida St. 3, South Carolina 3 (2ot, at Auburn, Ala.)         SOUTHEASTERN LOUISIANA       1-0         Home 1-0 • Away 0-0 • Neutral 0-0       2009 - FLORIDA ST. 4, SE Louisiana 1 (NCAA)         SOUTHERN CALIFORNIA       2-2         Home 1-1 • Away 1-0 • Neutral 0-1       2003 - Southern California 2, FLORIDA ST. 1         2003 - FLORIDA ST. 2, Southern California 1       2005 - Florida St. 4, SOUTHERN CALIFORNIA 0         2005 - Florida St. 4, SOUTHERN CALIFORNIA 0       2007 - Southern California 2, Florida St. 0 (NCAA - College Station, Texas)         USF
SOUTH CAROLINA0-0-1Home 0-0 • Away 0-0 • Neutral 0-0-12008 - Florida St. 3, South Carolina 3 (2ot, at Auburn, Ala.)SOUTHEASTERN LOUISIANA1-0Home 1-0 • Away 0-0 • Neutral 0-02009 - FLORIDA ST. 4, SE Louisiana 1 (NCAA)SOUTHERN CALIFORNIA2-2Home 1-1 • Away 1-0 • Neutral 0-12003 - Southern California 12004 - FLORIDA ST. 4, SE Louisiana 1 (NCAA)2004 - FLORIDA ST. 12005 - Florida St. 4, SOUTHERN CALIFORNIA 02007 - Southern California 2, FloRIDA ST. 12005 - Florida St. 4, SOUTHERN CALIFORNIA 02007 - Southern California 2, Florida St. 0 (NCAA - College Station, Texas)USF8-0-1Home 4-0-1 • Away 4-0 • Neutral 0-08-0-11997 - Florida St. 1, USF 08-0-11998 - FLORIDA ST. 2, USF 1 (2ot)2001 - Florida St. 1, USF 02004 - FLORIDA ST. 3, USF 22003 - Florida St. 3, USF 02004 - FLORIDA ST. 2, USF 1 (NCAA)STANFORDSTANFORD0-1Home 4-0 • Away 0-1 • Neutral 0-02010 - STANFORD 5, Florida St. 0 (NCAA)STETSON7-0Home 4-0 • Away 3-0 • Neutral 0-01997 - FLORIDA ST. 3, Stetson 01998 - Florida St. 4, STETSON 02004 - FLORIDA ST. 3, Stetson 01999 - Florida St. 4, STETSON 02004 - FLORIDA ST. 3, Stetson 02004 - FLORIDA ST. 3, Stetson 02004 - FLORIDA ST. 4, STETSON 02004 - FLORIDA ST. 4, STETSON 02004 - FLORIDA ST. 4, STETSON 02004 - FLORIDA ST. 2, Stetson 12009 - Florida St. 4, STETSON 02005 - Florida St. 4, STETSON 02010 - FLORIDA ST. 5, Stetson 02004 - FLORIDA ST. 5, St
SOUTH CAROLINA       0-0-1         Home 0-0 • Away 0-0 • Neutral 0-0-1       2008 - Florida St. 3, South Carolina 3 (2ot, at Auburn, Ala.)         SOUTHEASTERN LOUISIANA       1-0         Home 1-0 • Away 0-0 • Neutral 0-0       2009 - FLORIDA ST. 4, SE Louisiana 1 (NCAA)         SOUTHERN CALIFORNIA       2-2         Home 1-1 • Away 1-0 • Neutral 0-1       2003         2003 - Southern California 2, FLORIDA ST. 1       2004 - FLORIDA ST. 2, Southern California 1         2005 - Florida St. 4, SOUTHERN CALIFORNIA 0       2007 - Southern California 2, Florida St. 0 (NCAA - College Station, Texas)         USF       8-0-1         Home 4-0-1 • Away 4-0 • Neutral 0-0       1997 - Florida St. 1, USF 0         1998 - FLORIDA ST 1, USF 1 (2ot)       2009 - FLORIDA ST 1, USF 1 (2ot)         1999 - Florida St. 1, USF 0       2000 - FLORIDA ST 2, USF 1 (2ot)         2001 - Florida St. 1, USF 0       2002 - FLORIDA ST 2, USF 1 (2ot)         2003 - Florida St 2, USF 1 (NCAA)       STANFORD         Thome 4-0 • Away 0-1 • Neutral 0-0       2010 - FLORIDA ST 2, USF 1         2010 - FLORIDA ST 2, USF 1 (NCAA)       STANFORD         Home 4-0 • Away 0-1 • Neutral 0-0       2010 - FLORIDA ST 2, USF 0         2010 - FLORIDA ST 2, USF 1 (NCAA)       STANFORD 5, Florida St 0 (NCAA)         STETSON       7-0         Home 4-0 • Away 3-0 • Neutral 0-0

TEXAS         1-0           Home 1-0 • Away 0-0 • Neutral 0-0         2007 - FLORIDA ST. 4, Texas 0 (NCAA)
TEXAS A&M
Home 2-0 • Away 0-1 • Neutral 0-0 1999 - TEXAS A&M 2, Florida St. 1 2000 - FLORIDA ST. 4, Texas A&M 1 2009 - FLORIDA ST. 2, Texas A&M 1 (2ot, NCAA)
(
TROY         1-0           Home 1-0 • Away 0-0 • Neutral 0-0         2007 - FLORIDA ST. 8, Troy 0
VIRGINIA
Home 0-6-2 • Away 0-7-1 • Neutral 0-2-1 1995 - VIRGINIA 6, Florida St. 0 1996 - Virginia 3, FLORIDA ST. 1 1997 - VIRGINIA 2, Florida St. 1 1998 - Virginia 4, FLORIDA ST. 3 (ot) 1998 - Virginia 4, FLORIDA ST. 3 (ot) 1999 - VIRGINIA 1, Florida St. 0 2000 - Virginia 1, FLORIDA ST. 0 2001 - VIRGINIA 3, Florida St. 2 2001 - VIRGINIA 3, Florida St. 2 2001 - VIRGINIA 3, Florida St. 2 2001 - VIRGINIA 3, FLORIDA ST. 1
2003 - VIRGINIA 3, Florida St. 2 2004 - Virginia 1, FLORIDA ST. 0 2005 - VIRGINIA 1, Florida St. 0 2005 - Virginia 2, Florida St. 0 (ACC - Cary, N.C.) 2006 - FLORIDA ST. 0, Virginia 0 (20t) 2007 - Florida St. 1, VIRGINIA 1 (20t) 2008 - Virginia 1, FLORIDA ST. 0 2009 - VIRGINIA 1, Florida St. 0 2010 - FLORIDA ST. 0, Virginia 0 (20t)
<ul> <li>VIRGINIA TECH</li></ul>
WASHINGTON STATE 2-0 Home 1-0 • Away 1-0 • Neutral 0-0 2009 - FLORIDA ST. 4, Washington St. 1 2010 - Florida St. 1, WASHINGTON ST. 0
WAKE FOREST         8-10-3, 6-9-1           Home 5-3 • Away 1-6-1 • Neutral 2-1-2         1995 • WAKE FOREST 4, Florida St. 1           1996 • Wake Forest 1, FLORIDA ST. 0         1977 • WAKE FOREST 2, Florida St. 1           1998 • Wake Forest 1, FLORIDA ST. 1         1999 • WAKE FOREST 2, Florida St. 1           1999 • WAKE FOREST 2, Florida St. 1         1999 • WAKE FOREST 2, Florida St. 1           2000 - FLORIDA ST. 2, Wake Forest 1         2000 - Florida St. 1, Wake Forest 1 (20t, ACC - Durham, N.C.)           2010 - WAKE FOREST 4, Florida St. 2         2002 • Wake Forest 5, FLORIDA ST. 2 (20t)           2003 - WAKE FOREST 0, Florida St. 0 (20t)         2003 = Florida St. 2, Wake Forest 1 (ACC - Cary, N.C.)           2004 - FLORIDA ST. 1, Wake Forest 1         2006 - Florida St. 0, Wake Forest 1 (20t, ACC - Cary, N.C.)           2007 - Florida St. 0, Wake Forest 0 (20t, ACC - Cary, N.C.)         2007 - Florida St. 0, Wake Forest 0 (20t, ACC - Cary, N.C.)           2007 - WAKE FOREST 3, Florida St. 2         2006 - Florida St. 0, Wake Forest 0 (20t, ACC - Cary, N.C.)           2007 - Florida St. 1, Wake Forest 0 (20t, ACC - Cary, N.C.)         2008 - FLORIDA ST. 5, Wake Forest 0           2009 - WAKE FOREST 3, Florida St. 0         2010 - FLORIDA ST. 1, Wake Forest 0 (20t)           2010 - FLORIDA ST. 1, Wake Forest 0 (20t)         2010 - FLORIDA ST. 1, Wake Forest 0 (20t)           2010 - FLORIDA ST. 1, Orda St. 1 (ACC - Cary, N.C.)           WEST FLORIDA         20t
Home 1-0 • Away 1-0 • Neutral 0-0           1995 - FLORIDA ST. 5, West Florida 1           1996 - Florida St. 4, WEST FLORIDA 1           WEST VIRGINIA           1-0
Home 0-0 • Away 1-0 • Neutral 0-0 2003 - Florida St. 3, WEST VIRGINIA 2 (NCAA) WOFFORD 1-0
Home 1-0 • Away 0-0 • Neutral 0-0 1997 - FLORIDA ST. 5, Wofford 1
WRIGHT STATE         1-0           Home 1-0 • Away 0-0 • Neutral 0-0         1999 - FLORIDA ST. 3, Wright St. 0
All CAPS denotes home team First record indicates all-time record vs. opponent Second record indicates ACC regular season record vs. opponent

1 1

# Seminole records

#### CAREER RECORDS

#### GAME APPEARANCES

100	Katrın Schmidt	05-08
97	India Trotter	03-06
96	Amanda DaCosta	07-10
96	Kelly Rowland	03-06
95	Becky Edwards	06-09
95	Amber Tollefson	00-03
94	Mami Yamaguchi	
93	Jez Ratliff	01-04
90	Teresa Rivera	02-05
89	Cindy Schofield	99-02
89	Meredith Jones	99-02
89	Rachel Lim	07-10

#### GAME STARTS

100	Katrin Schmidt	
95	Kelly Rowland	
95	India Trotter	
94	Amanda DaCosta	
90	Amber Tollefson	
89	Becky Edwards	
83	Rachel Watkin	
81	Camie Bybee	
79	Kristin Boyce	
77	Katie Beal	

#### POINTS

102	Cindy Schofield (40g 22a)	
94	Mami Yamaguchi (32g 30a)	
78	Sanna Talonen (34g 10a)	
75	Maren Vik Edvardsen (28g 19a)	
70	Leah Gallegos (28g 14a)	
70	Selin Kuralay (29g 12a)	
69	Camie Bybee (24g 21a)	
69	Tiffany McCarty (28g 13a)	08-09
66	India Trotter (24g 18a)	
64	Jez Ratliff (22g 20a)	

#### GOALS

40	Cindy Schofield
34	Sanna Talonen
32	Mami Yamaguchi05-07
29	Selin Kuralay05-06
28	Leah Gallegos
28	Tiffany McCarty 08-09
<b>28</b> 28	Tiffany McCarty         08-09           Maren Vik Edvardsen         98-01
	5
28	Maren Vik Edvardsen

#### ASSISTS

5515	15	
30	Mami Yamaguchi05-07	
25	Amber Tollefson 00-03	
24	Amanda DaCosta07-10	
22	Cindy Schofield	
21	Camie Bybee	
20	Becky Edwards 06-09	
20	Jez Ratliff01-04	
19	Kelly Rowland	
19	Lauren Switzer	
19	Maren Vik Edvardsen	l

#### GAME-WINNING GOALS

2	Sanna Talonen	07-08
1	Leah Gallegos	02-04
1	Selin Kuralay	05-06
1	Cindy Schofield	99-02
9	Jessica Price	08-09
8	Jez Ratliff	01-04
8	Kelly Rowland	03-06
8	India Trotter	03-06
8	Mami Yamaguchi	05-07
8	Amanda DaCosta	07.10

#### GAME-WINNING ASSISTS

10	Amber Tollefson 00-03	
10	Mami Vanaguahi 05.07	

10	Mami Yamaguchi05-07
10	Amanda DaCosta07-10

- 9 Kelly Rowland......03-06
- 8 Becky Edwards ...... 06-09
- Jez Ratliff ......01-04 8
- 8

#### MULTI-GOAL GAMES

9	Sanna Talonen07-08	
7	Tiffany McCarty08-09	

- 6 6 Selin Kuralay......05-06
- 6
- Mami Yamaguchi......05-07 5

#### SHOTS

218	Mami Yamaguchi (32 goals)	05-07
207	Cindy Schofield (40 goals)	99-02
202	Selin Kuralay (29 goals)	05-06
197	Leah Gallegos (28 goals)	02-04
194	India Trotter (24 goals)	03-06
183	Camie Bybee (24 goals)	01-04
154	Kelly Rowland (17 goals)	03-06
143	Amanda DaCosta (17 goals)	07-10
140	Tiffany McCarty (28 goals)	08-09

#### **GOALKEEPING** (CAREER)

#### MINUTES

5926	Ali Mims	01, 04-06
4647	Melissa Juhl	
4449	Erin McNulty	
3923	Joy McKenzie	
3350	Kerry York	

#### WINS

- 46 Ali Mims......01, 04-06
- 26

#### **SAVES**

297	Melissa Juhl	(120 GA)	

- 235 Ali Mims (61 GA).....01, 04-06
- 204 Sarah Crawford (50 GA) ...... 99-00
- 176 Jamie Gurtov (69 GA) ...... 96-99

#### **SHUTOUTS**

- 20 Ali Mims......01, 04-06
- 13 Erin McNulty......07-09

#### **GOALS AGAINST AVERAGE**

0.70	Kate Milstead (17 GA, 2199 min) 07-08
0.76	Kesley Wys (17 GA, 2004 min)2010
0.91	Erin McNulty (45 GA, 4449 min) 07-09
0.93	Ali Mims (61 GA, 5926 min)01, 04-06
1.06	Joy McKenzie (46 GA, 3923 min) 01-04

#### **STARTS**

61	Ali Mims	01, 04-06
56	Melissa Juhl	
52	Erin McNulty	
45	Jamie Gurtov	
41	Joy McKenzie	

#### INDIVIDUAL SEASON RECORDS POINTS

66	Mami Yamaguchi (24g 18a)	
42	Jessica Price (16g 10a)	2009
42		
42		
41		
11	Tiffamy MaCanty (17 7 7a)	2000

41 Tiffany McCarty (17g 7a)..... 2009

#### GOALS

24	Mami Yamaguchi	
	Leah Gallegos	
18	Sanna Talonen	
17	Tiffany McCarty	2009
	Cindy Schofield	

#### ASSISTS

18	Mami Yamaguchi	
11		
10	Jessica Price	2009
10	Katrin Schmidt	
10	Julia Schnugg	
10	Maren Vik Edvardsen	

#### SHOTS ATTEMPTED

109	Leah Gallegos (18 goals)	
108	Selin Kuralay (13 goals)	
108	Mami Yamaguchi (24 goals)	
94	Selin Kuralay (16 goals)	
75	Cindy Schofield (15 goals)	

#### SHOTS ON GOAL

60	Leah Gallegos (18 goals)	2003
50	Mami Yamaguchi (24 goals)	2007
48	Tiffany McCarty (17 goals)	. 2009

42 Cindy Schofield (17 goals).....2001

#### GAME-WINNING GOALS

8	Jessica Price	2009
7	Leah Gallegos	
6		
6	Kelley Poole	
	Cindy Schofield	
	Sanna Talonen	

#### GAME-WINNING ASSISTS

5	Becky Edwards	
5	Amber Tollefson	
4	Amanda DaCosta	
4	Kelly Rowland	
4	Lauren Switzer	
4	Maren Vik Edvardsen	2000 & 2001
4	Mami Yamaguchi	



## Seminole records

#### **MULTI-GOAL GAMES**

5	Leah Gallegos	
5	Selin Kuralay	
E	Sanna Talonon	2007

5	Sanna Taionen	2007
5	Mami Yamaguchi	2007
4	Tiffany McCarty2	2009

4 Jessica Price ...... 2009 

#### GOALKEEPING (SEASON) MINUTES

2355:28	Ali Mims	
2309:43	Erin McNulty	
2273:02	Sarah Crawford	
2188:58	Ali Mims	
2139:29	Erin McNulty	

#### SAVES

155	Melissa Juhl	
	Sarah Crawford	
108	Jamie Gurtov	
98	Kerry York	2002
91	Kelsey Wys	

#### **SHUTOUTS**

12.0	Kelsey Wys	
	Ali Mims	
10.0	Kate Milstead	
8.0	Ali Mims	
8.0	Erin McNulty	

#### CONSECUTIVE SHUTOUT MINUTES

739:22	Joy McKenzie	3
469:07	Kate Milstead	3
452:42	Ali Mims2005	5
449:21	Ali Mims	5
388:20	Sarah Crawford	)

#### **GOALS AGAINST AVERAGE**

(minimum 1000 minutes)

0.65	Ali Mims (17 GA, 2355 min)	2006
0.68	Kate Milstead (15 GA, 1992 min)	2008
0.76	Kelsey Wys (22 GA, 2004 min)	2010
0.88	Erin McNulty (21 GA, 2139 min)	2009
0.90	Ali Mims (22 GA, 2189 min)	2005

#### MOST WINS

19	Ali Mims	
18	Ali Mims	
18	Erin McNulty	2007 & 2009
17	Kate Milstead	
16	Kelsey Wys	2010

#### MOST LOSSES

12	Melissa Juh	1997
11	Jamie Gurtov	1998
10	Melissa Juhl	1995
8	Sarah Crawford	2000
7	Melissa Juhl	1996

#### MOST TIES

4	Ali Mims	
3	Jamie Gurtov	
3	Joy McKenzie	
	Erin McNulty	
3	Kate Milstead	
3	Kerry York	

#### FRESHMAN RECORDS

#### SHOTS

73	Tiffany McCarty	2008
	Sanna Talonen	

#### POINTS

- 42 Sanna Talonen......2007
- 31
- 28 Tiffany McCarty..... 2008
- 27 Camie Bybee.....2001

#### GOALS

- 18 Sanna Talonen......2007
- 11 Tiffany McCarty..... 2008
- 10 Camie Bybee.....2001

#### ASSISTS

10	Julia Schnugg	
9	Amanda DaCosta	
8	Becky Edwards	
8	Mami Yamaguchi	

7	Emma Breland	
7	Camie Bybee	
7	Leah Gallegos	

#### GAME-WINNING GOALS

6	Sanna Talonen	2007
5	Emma Breland	
3	Camie Bybee	2001
3	Amanda DaCosta	2007
3	Leah Gallegos	2002

#### GAME-WINNING ASSISTS

5	Becky Edwards	
4	Mami Yamaguchi	
3		
	Jez Ratliff	
3	Casey Short	2008
3	Sanna Talonen	

#### GOALKEEPING

#### WINS

18	Erin McNulty	2007
16	Kelsey Wys	2010

#### GOALS AGAINST AVERAGE

0.76	Kelsey Wys	
	Erin McNulty	
1.59	Ali Mims	
1 (7	V	2001

1.67	Kerry York	2001

#### **SHUTOUTS** 12.0 Kelsev Wys

2.0	Kelsey Wys	
8.0	Erin McNulty	
3.0	Kerry York	
2.5	Ali Mims	

#### SAVES

0	
Melissa Juhl	1995
Kelsey Wys	
Kerry York	
	Melissa Juhl Kelsey Wys Erin McNulty Ali Mims Kerry York

#### CAREER RECORDS (ACC GAMES)

#### POINTS

31	Tiffany McCarty (12g 7a)	08-09
26	Cindy Schofield (11g 4a)	99-02
26	Sanna Talonen (12g 2a)	07-08
24	Mami Yamaguchi (9g 6a)	05-07
22	Selin Kuralay (10g 2a)	05-06

#### GOALS

12	Tiffany McCarty	08-09
12	Sanna Talonen	07-08
11	Cindy Schofield	
10	Selin Kuralay	
9	5	

#### ASSISTS

10	Casey Short	08-10
8	Becky Edwards	
7	Tiffany McCarty	08-09
7	Amber Tollefson	
7	Rachel Lim	

#### GAME-WINNING GOALS

6	Mami Yamaguchi	
4	Selin Kuralay	
4	Sanna Talonen	
3	Amanda DaCosta	
3	Jessica Price	08-09
3	Jez Ratliff	
3	Amber Tollefson	
3	India Trotter	
3	Jez Ratliff	

#### **MULTI-GOAL GAMES**

3	Tiffany McCarty	08-09
2	Janice Cayman	
2	Leah Gallegos	
2	ě	
2	Sanna Talonen	
2	Amber Tollefson	

#### SHOTS

----

85	Selin Kuralay	
68	Mami Yamaguchi	
66	Amanda DaCosta	
63	Kelly Rowland	
59	Tiffany McCarty	
59	India Trotter	

#### **GOALKEEPING** (ACC CAREER) WINS

114	0	
15	Ali Mims	01, 04-06
13	Erin McNulty	
9	Joy McKenzie	
8	Kate Milstead	07-08

8.	Kate Milstead07-08
7	Kelsey Wys 09-10

#### SHUTOUTS

7	Joy McKenzie	
7	Ali Mims	01, 04-06
6	Kelsey Wys	
5	Erin McNulty	
5	Kate Milstead	

#### SAVES

95	Melissa Juhl	
81	Ali Mims	01, 04-06
73	Sarah Crawford	
66	Jamie Gurtov	
63	Erin McNulty	

### Seminole Soccer

# SEMINOLE RECORDS

#### CONSECUTIVE SHUTOUT MINUTES

532:29	Joy McKenzie	2003
469:07	Kate Milstead	2008
	Erin McNulty	
	Ali Mims	
286:53	Kelsey Wys	2010

### SINGLE SEASON RECORDS (ACC GAMES)

#### POINTS

20	Tiffany McCarty (8g 4a)	2009
19	Sanna Talonen (9g 1a)	
15	Mami Yamaguchi (6g 3a)	
15	Janice Cayman (6g 3a)	
13	Viola Odebrecht (5g 3a)	
13	Jessica Price (5g 3a)	2009
13	Sarah Wagenfuhr (4g 5a)	
	0 (0 )	

#### GOALS

9	Sanna Talonen	2008
8	Tiffany McCarty	2009
6	Janice Cayman	
6		
6	Mami Yamaguchi	

#### GAME-WINNING GOALS

4	Mami Yamaguchi	
3	Selin Kuralay	
	Jessica Price	
3	Sanna Talonen	
2	Amanda DaCosta	
2	Julia Schnugg	
	Amber Tollefson	

#### ASSISTS

5	Casey Short	2008
5	Sarah Wagenfuhr	2008
4		
4	Teresa Rivera	
4	India Trotter	2005
4	Amber Tollefson	2001

#### **SHUTOUTS**

6	Kelsey Wys
5	Kate Milstead
5	Ali Mims
4	Joy McKenzie
4	Erin McNulty

#### CAREER RECORDS

#### (NCAA TOURNAMENT GAMES) POINTS

22	Sanna Talonen (10g 2a)	
17	India Trotter (8g 1a)	
16	Mami Yamaguchi (4g 8a)	
13	Kelly Rowland (5g 3a)	
13	Katrin Schmidt (3g 7a)	05-08

#### GOALS

10	Sanna Talonen07-08
8	India Trotter
5	Jessica Price 08-09
5	Kelly Rowland
4	Camie Bybee01-04
4	Mami Yamaguchi 05-07

#### ASSISTS

Mami Yamaguchi	05-07
Katrin Schmidt	05-08
Amanda DaCosta	07-10
Jez Ratliff	01-04
Lauren Switzer	
	Katrin Schmidt Amanda DaCosta Jez Ratliff

#### GAME-WINNING GOALS

4	Jessica Price	08-09
4	India Trotter	
3	Sanna Talonen	
2	Leah Gallegos	
2	Kelly Rowland	
	Cindy Schofield	

#### GAME-WINNING ASSISTS

4	Katrin Schmidt	. 05-08
3	Amanda DaCosta	.07-10
3	Selin Kuralay	.05-06
2	Leah Gallegos	. 02-04
2	Jez Ratliff	.01-03
2	Sanna Talonen	.07-08
2	Amber Tollefson	. 02-03

#### OVERTIME GOALS

2	Leah Gallegos	02-04
1	Jessica Price	. 08-09
1	Sanna Talonen	07-08

#### MULTI-GOAL GAMES

3	Sanna Talonen	
1	Camie Bybee	01-04
	Jessica Price	
1	Katrin Schmidt	
1	Casey Short	08-10
1	India Trotter	
1	Kirsten van de Ven	

#### SHOTS

37	India Trotter	03-06
37	Mami Yamaguchi	05-07
36	Sanna Talonen	07-08
31	Kelly Rowland	03-06
28	Leah Gallegos	02-04

#### GOALKEEPING (NCAA CAREER)

#### WINS

8	Erin McNulty	07-09
8	Ali Mims	.01, 04-06
4	Joy McKenzie	01-04
3	Kate Milstead	07-08
3	Kelsey Wys	09-10

#### SHUTOUTS

3	Erin McNulty	
2	Joy McKenzie	
2	Kate Milstead	
2	Ali Mims	01, 04-06

2	Kelse	уW	Vys	09-	10
~	* *	* *			0.0

#### SAVES

39	Ali Mims	.01, 04-06
25	Joy McKenzie	01-04
23	Erin McNulty	07-09
20	Sarah Crawford	

19 Kelsey Wys ..... 09-10

**Bold** = Returning Player

#### YEARLY LEADERS

#### SHOTS 1995 Lauren Lynch ..... 1996 1997 1998 1999 Marte Vik Edvardsen ......35 2000 2001 2002 Cindy Schofield ......75 2003 2004 Julia Schnugg......53 2005 Selin Kuralay......94 2006 2007 2008 Tiffany McCarty.....73

#### GOALS

1995	Alex Osorio & Lauren Lynch	6
1996	Kelley Poole	14
1997	Janna Walkup & Jill Ford	5
1998	Maren Vik Édvardsen	
1999	Maren Vik Edvardsen	9
2000	Emma Breland	12
2001	Cindy Schofield	17
2002	Cindy Schofield	
2003	Leah Gallegos	
2004	Julia Schnugg	
2005	Selin Kuralay	
2006	Selin Kuralay	
2007	Mami Yamaguchi	
2008	Sanna Talonen	
2009	Tiffany McCarty	
2010	Janice Cayman	

#### POINTS

TOIL	10	
1995	Alex Osorio	15
1996	Kelley Poole	
1997	Alex Osorio	12
1998	Maren Vik Edvardsen	18
1999	Maren Vik Edvardsen	21
2000	Emma Breland	
2001	Cindy Schofield	
2002	Cindy Schofield	
2003	Leah Gallegos	
2004	Julia Schnugg	
2005	Selin Kuralay	41
2006	Selin Kuralay	29
2007	Mami Yamaguchi	66
2008	Sanna Talonen	
2009	Jessica Price	42
2010	Janice Cayman	23

#### ASSISTS

1995	Alex Osorio	3
1996	Kasey McCall	6
1997	Alex Osorio	6
1998	Sally Shelgren	5
1999	April Murphy & Angela Bonnafino	7
2000	Emma Breland & Cindy Schofield	
2001	Maren Vik Edvardsen	
2002	Leah Gallegos	7
2003	Amber Tollefson	
2004	Kelly Rowland	7
2005	Selin Kuralay & India Trotter	9
2006	Becky Edwards	
2007	Mami Yamaguchi	18
2008	Lauren Switzer	9
2009	Jessica Price	
2010	Tori Huster	

# Seminole records

Seminole

#### GAME-WINNING GOALS

Orurt	
1995	Alex Osorio1
	Kelly McGrath1
	Lizzie Easton1
	Kelly Huff1
1996	Kelley Poole
1997	Janna Walkup
1998	Sally Shelgren1
	Alex Osorio1
	Lauren Lynch1
	April Murphy1
	Rachael Watkin1
	Maren Vik Edvardsen1
	Heather Dyche1
1999	Maren Vik Edvardsen4
2000	Emma Breland5
2001	Cindy Schofield
2002	Cindy Schofield
2003	Leah Gallegos7
2004	Jez Ratliff
2005	Selin Kuralay
2006	Selin Kuralay5
2007	Sanna Talonen
2008	Sanna Talonen
2009	Jessica Price8
2010	Amanda DaCosta
	Tori Huster
	Toni Pressley

#### GAME-WINNING ASSISTS

Ē

EMIND

(n

1995	Alex Osorio1
	Erica Shuler1
1996	Kasey McCall2
	Lauren Lynch
	Alex Osorio
1997	Alex Osorio
1998	Alex Osorio
1999	April Murphy
	Angela Bonnafino
2000	Maren Vik Edvardsen 4
2001	Maren Vik Edvardsen5
2002	Amber Tollefson
2003	Kelly Rowland
2004	Kelly Rowland 4
2005	Mami Yamaguchi4
2006	Becky Edwards
2007	Katrin Schmidt
	Mami Yamaguchi
	Sanna Talonen
2008	Amanda DaCosta4
2009	Lauren Switzer4
2010	Janice Cayman2
	Kassey Kallman2
	Rachel Lim
Italics =	Single Season Record

Italics = Single Season Record





#### FSU INDIVIDUAL GAME RECORDS

Most Points .. .....8 (Maren Vik Edvardsen vs Furman 9/1/98; Leah Gallegos vs FAU 10/27/03)

- Most 1st Half Points ..... (Camie Bybee vs Miami 9/19/03; Katrin Schmidt vs Jacksonville 11/10/06; Mami Yamaguchi vs. Troy 9/12/07; Sanna Talonen vs. Kennesaw St. 11/16/07) ...6
- Most 2nd Half Points..... (Cindy Schofield vs Miami 10/25/01)
- Most Goals..... (Maren Vik Edvardsen vs Furman 9/1/98; Leah Gallegos vs FAU 10/27/03)
- Most 1st Half Goals ..... (Katrin Schmidt vs Jacksonville 11/10/06; Mami Yamaguchi vs. Troy 9/12/07; Sanna Talonen vs. Kennesaw State 11/16/07)
- Most 2nd Half Goals ..... (Cindy Schofield vs Miami 10/25/01)
- Latest Game-Tying Goal..... .....88:57 (Kassey Kallman vs Florida, 1-1, 9/10/10)
- Latest Game-Winning Goal (Jill Ford vs. USF, 1-0, 10/22/97)
- Latest Game-Winning Goal in OT ..... .....109:48 (Ella Stephan vs. UNC, 3-2, 10/22/09)
- Most Assists ..... (Erin Grimsley at Jacksonville 9/15/96; Mami Yamaguchi vs. Kennesaw State 11/16/07; Jessica Price vs. South Alabama 8/28/10)
- Most 1st Half Assists ..... (Mami Yamaguchi vs. Kennesaw State 11/16/07)
- (Erin Grimsley at Jacksonville 9/15/96) Most Shots .....
- (Jill Ford vs Stetson 9/10/97; Leah Gallegos vs Jacksonville 9/7/03; Mami Yamaguchi vs Jacksonville 10/24/07)
- Goalie Saves ..... (Melissa Juhl vs Duke 9/24/95) Quickest Goal, 1st Half ..... .....:15
- (Mami Yamaguchi vs. Notre Dame 12/7/07) Quickest Goal Allowed,1st Half .....:30
- (Robin Confer, North Carolina 9/26/96)
- (Selin Kuralay vs Duke 10/23/05) Quickest Goal Allowed, 2nd Half .....
- .....46:04 (KayAnne Gummersall vs Duke 10/19/08)
- (Tori Huster vs Arkansas 9/19/10)

Quickest Goal Allowed, Overtime90:15
(Mckenzie Barney for Florida 9/10/10)
Most Consecutive Starts
(Kelly Rowland, began 8/31/03 to 10/22/06)
FSU TEAM
GAME RECORDS
Most Goals Scored
(vs Jacksonville 9/13/95; vs Jacksonville 9/15/96)
Most Goals Scored, Defeat
(vs Georgia 10/27/95)
Most Goals Allowed
(vs North Carolina, ACC Tourney 11/2/96;
vs North Carolina 9/26/96; vs North Carolina
9/7/97; at North Carolina 9/17/99)
Most Goals Allowed, Victory
(vs Clemson 9/20/02)
Most Goals Scored, Both Teams
(vs Jacksonville 9/13/95; vs Jacksonville 9/15/96)
Most 1st Half Goals7
(vs. Troy 9/12/07)
Most 2nd Half Goals
(vs Jacksonville 9/15/96)
Latest Game-Tying Goal in Program History88:57
(Kassey Kallman - FSU 1, Florida 2 - 9/10/10)
Largest Margin of Victory
(vs Jacksonville 9/13/95; vs Jacksonville 9/15/96)
Largest Margin of Victory, Shutout
(vs Jacksonville 9/13/95; vs Jacksonville 9/15/96)
Largest Margin of Victory, Home
(vs Jacksonville 9/13/95)
Largest Margin of Victory, Away
(vs Mississippi Valley St, NCAA 11/14/08)
Largest Margin of Defeat
(vs North Carolina, ACC Tourney 11/2/95; vs
North Carolina 9/26/96; vs North Carolina
9/7/97; at North Carolina 9/17/99)
Largest Margin of Defeat, Home9
(vs North Carolina 9/26/96)
Largest Margin of Defeat, Away9
(vs North Carolina 9/7/97; at North Carolina 9/17/99)
Most Shots42
(vs Jacksonville 10/24/06)
Most First Half Shots
(vs Mercer 9/3/99)
Most Second Half Shots
(vs Loyola 9/2/01)
Most Shots (ACC games)
(vs NC State 9/25/05; vs Clemson 10/28/06;
Winstate T1-0 (29 (09)

vs Virginia Tech 9/28/08)

# ОЦЕ

Most Goals ...

## SEMINOLE RECORDS

(Katrin Schmidt vs Jacksonville 11/10/06; Sanna

. 3

36

Most SOG (ACC games)
(vs NC State 11/2/08)
Most Shots Allowed45
(at Nebraska 10/8/95)
Fewest Shots0
(at Clemson 9/29/95; at Virginia 10/13/95)
Fewest Shots Allowed0
(vs Citadel 10/25/05; vs Mississippi Valley St,
NCAA 11/14/08; vs Stetson 8/29/10)
Shortest Span Between Goals Allowed:18
(vs Florida 10/15/97)
Shortest Span Answering An Opponents' Goal:15
(vs Stetson 10/11/06)
Shortest Span Between FSU Goals
(vs Miami 9/19/03)
Largest Margin Of Defeat, Shutout
(vs North Carolina, ACC Tourney 1995; vs North
Carolina $9/26/96$ ; vs North Carolina $9/7/97$ ; at
North Carolina 9/17/99)
Largest FSU Shot Advantage
(vs Jacksonville 10/24/06 FSU 42, JU 1)
Most FSU Corner Kicks In A Game
(vs Jacksonville 11/4/01)
Most Corner Kicks For FSU In The 1st Half
(vs Jacksonville 11/4/01; vs LSU 11/18/07;
vs. Mississippi Valley St, NCAA 11/14/08;
vs. SE Louisiana, NCAA 11/13/09)
Most Corner Kicks For FSU In The 2nd Half
(vs FIU 10/6/98; vs Ohio State 9/3/00;
vs Loyola, Md. 9/2/01)
Corner Kicks Allowed
(North Carolina $9/7/97$ )
Fewest Corner Kicks Allowed
(30 times most recent vs Washington State 9/6/09)
FSU Fouls
(Maryland 10/18/98)
Opponent Fouls
(Boston College 10/8/06)
FSU Yellow Cards
(Duke 10/8/02)
Opponent Yellow Cards
(Duke 10/26/97)

#### FSU INDIVIDUAL GAME Records for NCAA TOURNAMENT PLAY Most Points .....

.....6 (Katrin Schmidt vs Jacksonville 11/10/06; Sanna Talonen vs Kennesaw State 11/16/07 and Connecticut 11/30/07)

Talonen vs Kennesaw State 11/16/07 and
Connecticut 11/30/07)
Most 1st Half Goals
(Katrin Schmidt vs Jacksonville 11/10/06; Sanna
Talonen vs Kennesaw State 11/16/07)
Most 2nd Half Goals2
(Camie Bybee vs Dartmouth11/14/03;
Kirsten van de Ven vs. LSU 11/18/07;
Casey Short vs. Middle Tennessee $11/12/10$
Most OT Goals
(Leah Gallegos vs Auburn 11/16/03 and vs
West Virginia 11/23/03;
Sanna Talonen vs Connecticut 11/30/07;
Jessica Price vs. Texas A&M, 11/20/09)
Most Assists
(Mami Yamaguchi vs Kennesaw State 11/16/07)
Most 1st Half Assist
(Mami Yamaguchi vs Kennesaw State 11/16/07)
Most 2nd Half Assists
(Emma Breland vs Jacksonville 11/8/00; Jez Ratliff
vs Dartmouth 11/14/03; Mami Yamaguchi vs Texas
11/23/07; Jessica Price vs. Miss.Valley St. 11/14/08)
Most Shots9
(Sanna Talonen vs Connecticut 11/30/07)
Goalie Saves
Goalie Saves

(Stanford 5, FSU 0 - 11/26/10) Most Shots ...... (vs Jacksonville 11/10/06)



Most Shots Allowed	I
(at North Carolina 11/25/05)	
Fewest Shots	2
(at Clemson 11/17/00)	
Fewest Shots Allowed	)
(vs Mississippi Valley St. 11/14/08)	

#### FSU TEAM SEASON RECORDS

FSU TEAM SEASON RECO	RDS
Most Victories	20 (2005)
Most Defeats	14 (1995)
Most Ties	4 (2006)
Most Consecutive Wins To Start A Season .	7 (2005)
Highest Winning Percentage	.820 (2005)
Highest ACC Winning Percentage	.850 (2008)
Most Consecutive ACC Wins	7 (2008)
Fewest Victories	
Fewest Defeats	3 (2008)
Fewest Ties	0 (1997)
Most Games Played	27 (2007)
Fewest Games Played	19 (1995)
Longest Winning Streak	9 (2005)
Longest Unbeaten Streak	13 (2008)
Longest Unbeaten Streak To Start A Season	
Longest Losing Streak	8 (1995)
Longest Non-Winning Streak	8 (1995)
Most Home Field Victories	13 (2009)
Fewest Home Field Defeats	0 (2001, 06)
Most Away Victories	8 (2005)
Most Consecutive Road Wins	
To Start A Season	5 (1996, 05)
Longest Unbeaten Streak	
In Road Games	12 (2008)
Fewest Away Defeats 1 (2002	2, 04, 05, 08)
Most Neutral-Site Victories	4 (2007)
Most Neutral Site Defeats	
Most Goals Scored	
Goals Per Game	3.00 (2007)
Fewest Goals Scored	29 (2004)
Most Assists	
Assists Per Game	2.87 (2008)
Fewest Assists	
Most Points	
Points Per Game	
Fewest Points	81 (1995)
Most Goals Allowed	61 (1995)
Fewest Goals Allowed	
Most Shutouts	4 (2006, 08)
Most Consecutive Shutouts Most Shots	
Shots Per Game	20.5(2008)
Most Shots On Goal	
Fewest Shots Allowed	. 228 (2008)
Saves Saves Per Game	
Saves Per Game Goals Against Average	0.62 (2000)
Goals Against Average Most Corner Kicks	175 (2008)
Fewest Corner Kicks Allowed	76 (2009)
Fewest Corner Kicks Allowed	70 (2005)

n n Ζ

Z 0 (11)

S

57

2003, 2005, 2006, 2007 COLLEGE CUP ~ 2009 ACC REGULAR SEASON CHAMPS

### Seminole Soccer

## SEMINOLE RECORDS

#### MOST IN A SEASON

#### POINTS

233	(81g 71a)	
204	(67g 70a)	
194	(64g 66a)	
188	(65g 58a)	
182	(60g 62a)	
168	(55g 58a)	
139	(45g 49a)	
130	(45g 40a)	
130	(45g 40a)	
129	(51g 27a)	1996

#### POINTS PER GAME

8.63	(27 games)	
8.43	(23 games)	
8.16	(25 games)	
7.52	(25 games)	
7.00	(26 games)	
7.00	(24 games)	
6.45	(20 games)	1996
5.83	(23 games)	
5.79	(24 games)	
5.65	(23 games)	

#### GOALS

(L)

C

EMIN

81	2007
67	
65	.2005
64	2008
60	2003
55	.2001
51	1996
46	.2002
45	.2010
45	2000

#### GOALS PER GAME

3.00	(27 games)	2007
2.78	(23 games)	2008
2.68	(25 games)	2009
2.60	(25 games)	2005
2.55	(20 games)	1996
2.31	(26 games)	2003
2.29	(24 games)	2001
2.00	(23 games)	
1.96	(23 games)	
1.88	(24 games)	2000

#### ASSISTS

1010	
71	
70	
66	
62	
58	
58	
49	
42	
40	
40	

#### ASSISTS PER GAME

2.87	(23 games)	2008
2.80	(25 games)	
2.63	(27 games)	
2.42	(24 games)	
2.38	(26 games)	
2.32	(25 games)	
2.04	(24 games)	
1.83	(23 games)	
1.74	(23 games)	2010
1.60	(20 games)	

#### SHOTS ATTEMPTED

471	(64 goals)2008
468	(44 goals)2006
446	(60 goals)
440	(81 goals)2007
425	(67 goals)
407	(65 goals)2005
352	(46 goals)
336	(45 goals)
329	(55 goals)2001
300	(45 goals)2010

#### SHOTS PER GAME

20.48	(23 games)	
18.00	(26 games)	
17.15	(26 games)	
17.00	(25 games)	
16.30	(27 games)	
16.28	(25 games)	
15.30	(23 games)	
14.60	(20 games)	
14.00	(24 games)	
13.71	(24 games)	

#### SHOTS ON GOAL

228	(64 goals)	2008
	(67 goals)	
202	(81 goals)	
	(60 goals)	
179	(65 goals)	

#### SOG PER GAME

9.91	(23 games)	
8.40	(25 games)	
7.74	(23 games)	
7.48	(27 games)	
7.46	(26 games)	

#### GOALS ALLOWED

	Season	ACC
2010		5
2009		
2008		8
2007		
2006		
2005		
2004		
2002		
2001		
1999		
1998		

### GOALKEEPING (SEASON) SAVES

197	(61 GA)	1995
145	(31 GA)	
128	(40 GA)	
116	(39 GA)	1999
112	(43 GA)	1998
106	(37 GA)	
97	(23 GA)	
95	(18 GA)	
94	(26 GA)	
93	(28 GA)	

#### SAVES PER GAME

10.37	(19 games)	
6.04	(24 games)	
5.80	(20 games)	
5.33	(21 games)	
5.33	(24 games)	
4.61	(23 games)	
4.22	(23 games)	
3.95	(20 games)	
3.80	(20 games)	
3.65	(20 games)	

#### SHUTOUTS

14	
14	
13	
12	
11	
10	
9	
9	
8	
6	
6	
6	
6	
0	

#### GOALS AGAINST AVERAGE

0.63	(15 GA, 2137 min)	
0.67	(18 GA, 2430 min)	
0.85	(22 GA, 2325 min)	
0.85	(20 GA, 2113 min)	
0.86	(22 GA, 2299 min)	
0.93	(26 GA, 2516 min)	
1.02	(21 GA, 1861 min)	
1.05	(28 GA, 2397 min)	
1.23	(31 GA, 2273 min)	
1.55	(37 GA, 2151 min)	

#### MOST WINS

20	(20-4-1)	
19	(19-5-1)	
18	(18-6-3)	
18	(18-4-4)	
17	(17-3-3)	
17	(17-8-1)	
16	(16-6-1)	
15	(15-8-1)	
14	(14-8-2)	
13	(13-7-3)	
	( - · -)	

#### MOST LOSSES

14	(4-14-1)	
12	(8-12-0)	1997
11	(7-11-3)	1998
10	(9-10-1)	
8	(14-8-2)	
8	(15-8-1)	
8	(17-8-1)	
7	(12-7-1)	
7	(13-7-3)	
6	(18-6-3)	
6	(16-6-1)	
	· · ·	

#### MOST TIES

4	(18-4-4)	
3	. ,	
3	(13-7-3)	
3		
3		
3	. ,	

# SEMINOLE SOCCER COMPLEX



- The 2011 Florida State soccer program enters its 13th season of playing within the friendly confines of the Seminole Soccer Complex, which is regarded as one of the best playing surfaces in the nation.
- Florida State owns a record of 111-22-6 (.820) at the Seminole Soccer Complex over the past 12 seasons. Since the arrival of head coach Mark Krikorian in 2005, the Seminoles are 63-6-3 (.896) when playing at home.
- The 2001 Seminoles posted the first and only undefeated season at home going a perfect 8-0-0, while the 2006 squad did not suffer a loss in 13 games but registered two ties. The 2009 team holds the school record for the most home wins with 13.
- The Seminole Soccer Complex is home to a school-record 24-game unbeaten streak (2005-2007) in which the Garnet and Gold went 22-0-2 outscoring the opposition 76-10.
- Florida State has protected its home turf when it comes to hosting NCAA Tournament games posting an amazing 21-1-0 record. In fact, FSU won its first 18 postseason matches played inside the Seminole Complex. In front of two of the top 10 largest postseason crowds in FSU history with more than 1,700 fans in attendance, the Seminoles clinched a spot in the College Cup in back-to-back seasons in 2006 and 2007.
- A school record crowd of 4,582 was on hand in a 1-0 victory over the Florida Gators back on September 8, 2006.
- Over the last two seasons, FSU has played in front of a sold out stadium crowd of 2,000 three times. Fans witnessed a nail bitter against North Carolina back in 2009 as Ella Stephan recorded the golden goal with just 12 second remaining in the game to give FSU a 3-2 win over the Tar Heels.
- The Seminole Soccer Complex unveiled a brand new video scoreboard in 2006 displaying video clips, live video, animation, player headshots, graphics and statistics in 4.3 trillion colors.
- Adjacent to the JoAnne Graf Field, the Seminole Soccer Complex is located between Dick Howser Stadium and Mike Long Track on Spirit Way. The facility can be accessed from both Spirit Way and Stadium Drive.

HOME ATTENDANCE YEAR-BY-YEAR				
Year	Dates	Total		
1995				
1996				
1997	6			
1998				
1999	9			
2000				
2001				
2002				
2003				
2004				
2005				
2006				
		· · · · · · · · · · · · · · · · · · ·	· · ·	
2008				
		· · · · · · · · · · · · · · · · · · ·		
	12	,	,	

#### ALL-TIME RECORDS

$\begin{array}{cccccccccccccccccccccccccccccccccccc$	ILL I		LCOID	.0			
$\begin{array}{cccccccccccccccccccccccccccccccccccc$	Year	Home	Away	Neutral	ACC(h)	NCAA(h)	Overall
$\begin{array}{cccccccccccccccccccccccccccccccccccc$	1995	2-3-0	0-8-1	2-3-0	0-2-0	-	4-14-1
$\begin{array}{cccccccccccccccccccccccccccccccccccc$	1996	6-4-0	6-2-0	0-1-1	2-2-0	-	12-7-1
$\begin{array}{cccccccccccccccccccccccccccccccccccc$	1997	4-2-0	3-9-0	1-1-0	0-2-0	-	8-12-0
$\begin{array}{cccccccccccccccccccccccccccccccccccc$	1998	3-6-2	3-4-1	1-1-0	0-3-0	-	7-11-3
$\begin{array}{cccccccccccccccccccccccccccccccccccc$	1999	5-3-1	4-6-0	0-1-0	0-2-1	-	9-10-1
$\begin{array}{cccccccccccccccccccccccccccccccccccc$	2000	9-2-0	5-4-1	0-2-1	2-2-0	1-0-0	14-8-2
$\begin{array}{cccccccccccccccccccccccccccccccccccc$	2001	8-0-0	5-5-0	2-3-1	3-0-0	-	15-8-1
$\begin{array}{cccccccccccccccccccccccccccccccccccc$	2002	8-5-2	4-1-1	1-1-0	1-3-0	2-0-0	13-7-3
$\begin{array}{cccccccccccccccccccccccccccccccccccc$	2003	8-2-0	6-4-1	3-2-0	3-0-0	2-0-0	17-8-1
$\begin{array}{cccccccccccccccccccccccccccccccccccc$	2004	10-4-0	2-1-1	0-0-2	4-2-0	-	12-5-3
$\begin{array}{cccccccccccccccccccccccccccccccccccc$	2005	9-1-0	8-1-1	3-2-0	5-1-0	1-0-0	20-4-1
2008	2006	11-0-2	5-2-1	2-2-1	2-0-2	4-0-0	18-4-4
2009         13-1-0         4-3-1         2-1-0         5-0-0         3-1-0         1           2010         10-1-1         5-4-0         1-1-0         4-0-1         3-0-0         1	2007	12-1-0	2-3-3	4-2-0	4-1-0	4-0-0	18-6-3
2010	2008	8-2-0	7-1-1	2-0-2	4-1-0	1-0-0	17-3-3
	2009	13-1-0	4-3-1	2-1-0	5-0-0	3-1-0	19-5-1
Totals 126-37-8 69-58-13 24-23-8 39-21-4 21-1-0 219-1	2010	10-1-1	5-4-0	1-1-0	4-0-1	3-0-0	16-6-1
	Totals	126-37-8	69-58-13	24-23-8	39-21-4	21-1-0	219-118-29

#### **TOP 10 HOME ATTENDANCES**

Date	Team	Result	Attendance
9/8/2006	Florida	W, 1-0	
9/10/2010	Florida	L, 1-2 (OT)	
11/27/2009	Notre Dame	L, 0-2	*^2,000
10/22/2009	North Carolina	W, 3-2 (2OT)	
9/27/2007	North Carolina	L, 1-2 (OT)	1,925
9/22/2005	North Carolina	L, 1-4	
10/1/2006	Virginia Tech	W, 2-1	
11/24/2006	Clemson	W, 2-1	
9/7/2008	Florida	L, 0-1	
11/30/2007	Connecticut	W, 3-2 (2OT)	

\* Largest daytime crowd in FSU soccer history

^ Largest NCAA Tournament crowd in FSU history





## Seminole Streaks

12

#### ALL-TIME WINNING STREAKS

- 2005 Began with a 3-0 win 10/2 vs. Virginia Tech; ended with a 2-0 loss 11/4 9 to Virginia.
- 2005 Began with a 4-0 win 8/26 vs. Southern Cal; ended with a 4-1 loss 9/22 to North Carolina
- 2008 Began with a 3-1 win 9/28 vs.. Virginia Tech; ended with a 2-2 tie 10/30 at North Carolina.
- 6 2006 Began with a 2-1 win 8/27 vs. Portland; ended with a 2-1 loss 9/21 at North Carolina.
- Began with a 3-1 win 9/12 vs. UCF ended with a 1-0 loss 10/14 at 6 2010 North Carolina.
- 5 (2) 2009 Began with a 7-0 win 8/21 vs. JU; ended with a 1-0 (ot) loss 9/10 at UCF; Began with a 8-0 win 9/13 vs. UAB; ended with a 3-0 loss 10/8 at Wake Forest.
- Began with a 6-1 win 9/14 vs. San Diego State; ended with a 3-2 loss 10/4 at UVa. 5 2003
- Began with a 3-1 victory on 9/22 vs. UCF; ended with a 0-0 tie 10/14 at 5 2000 NC State.

#### ALL-TIME UNBEATEN STREAKS

- 13 2008 Began with a 3-1 win 9/28 vs. Virginia Tech; ended with a 2-0 loss 11/28 at Notre Dame in NCAA Quarterfinals.
- 2005 9 Began with a 3-0 win 10/2 vs. Virginia Tech; ended with a 2-0 loss 11/4 to Virginia.
- 8 2006 Began with a 2-0 win 9/24 at NC State; ended with a 3-1 loss 10/22 at Duke. 2005 Began with a 4-0 win 8/26 vs. Southern Cal; ended with a 4-1 loss 9/22 to
- North Carolina.
- 2000 Began with a 3-1 victory 9/22 vs. UCF; ended with a 2-0 loss 10/20 at Maryland.

#### ALL-TIME WINNING STREAKS

#### (START OF A SEASON)

- 2005 Began with a 4-0 win 8/26 vs. Southern Cal; ended with a 4-1 loss 9/22 to North Carolina.
- 2006 Began with a 2-1 win 8/27 vs. Portland; ended with a 2-1 loss 9/21 at North Carolina. 6 5 2009 Began with a 7-0 win 8/21 vs. JU; ended with a 1-0 (ot) loss 9/10 at UCF.

#### ALL-TIME UNBEATEN STREAKS

#### (START OF A SEASON)

- 2005 Began with a 4-0 win 8/26 vs. Southern Cal; ended with a 4-1 loss 9/22 to North Carolina.
- 6 2006 Began with a 2-1 win 8/27 vs. Portland; ended with a 2-1 loss 9/21 at North Carolina. 2009 Began with a 7-0 win 8/21 vs. JU; ended with a 1-0 (ot) loss 9/10 at UCF. 5

#### CONSECUTIVE HOME VICTORIES

- 18 2008-09 Began with a 3-1 win 9/28/08 vs. VT; ended with a 2-0 loss 11/27/09 in NCAA Quarterfinals to Notre Dame.
- 11 2003-04 Began with a 7-1 win 9/19 vs. Miami; ended with a 2-1 loss 9/14 to Florida.
- 10 2005-06 Began with a 3-1 win 9/25 vs. NC State; ended with a 0-0 (20t) tie 9/28 to Virginia.
- 2007-08 Began with a 4-1 win 9/30 vs. NC State; ended with a 1-0 loss 9/7 vs. Florida. 10

#### HOME UNBEATEN STREAKS

- 24 2005-07 Began with a 3-1 win 9/25/05 vs. NC State; ended with a 2-1 (ot) 9/27/07 to North Carolina.
- 18 2008-09 Began with a 3-1 win 9/28/08 vs. VT; ended with a 2-0 loss 11/27/09 in NCAA Quarterfinals to Notre Dame.
- Began with a 4-1 win 11/8 vs. Jacksonville in the NCAA Regional; ended with 12 2000-02 2-1 loss 9/8 to LSU.
- 11 2003-04 Began with a 7-1 win 9/19 vs. Miami; ended with a 2-1 loss 9/10 to Florida. 10 2010-Began with a 3-1 win 9/12 vs. UCF; streak currently active

#### CONSECUTIVE ROAD VICTORIES

- 2005 Began with a 4-0 win 8/26 vs. Southern Cal; ended with a 1-0 loss 9/29 to Virginia. Began with a 4-1 win 8/31 at West Florida; ended with a 3-0 loss 9/22 at Duke. 5 1996
  - 2009 Six times total - last:
  - Began with a 2-1 win 11/1 at VT; ended with a 3-0 loss 11/8 to North Carolina at ACC Tournament in Cary, NC.

#### ROAD UNBEATEN STREAKS

- 2008 Began with a 4-1 win 8/29 at Penn State; ended with a 2-0 loss 11/28 at 12 Notre Dame in NCAA Quarterfinals.
- 2004-05 Began with a 3-2 win 10/17 vs. NC State; ended with a 1-0 loss 9/29 to Virginia. 9
- 2002 Began with a 2-1 win 9/11 at Miami; ended with a 1-0 loss 11/24 at Connecticut. 5
- 5 1996 Began with a 4-1 win 8/31 vs. West Florida; ended with a 3-0 loss 9/22 at Duke.

#### ACC WIN STREAKS

- 2008 Began with a 3-1 win 9/28 vs. Virginia Tech; ended with a 2-2 tie 10/30 at UNC. 2005 Began with a 3-0 win 10/2 vs. Virginia Tech; ended with a 2-1 loss 9/21 at UNC. 5 2009-10 Began with a 2-1 win 11/1 at Virginia Tech; ended with a 1-0 loss 10/14 at
- North Carolina. 4 2008-09 Began with a 5-2 win 11/2 at NC State; ended with a 3-0 loss 10/8 at
- Wake Forest. Began with a 1-0 win 10/7 at Virginia Tech; ended with a 3-2 loss 10/25 at 4 2007 Wake Forest.

#### ACC UNBEATEN STREAKS

- 08-09 Began with a 3-1 win 9/28 vs. Virginia Tech; ended with a 3-0 loss 10/8 at Wake Forest.
- 05-06 Began with a 3-0 win 10/2 vs. Virginia Tech; ended with a 2-1 loss 9/21 at . 7 North Carolina.
- 2006 Began with a 2-0 win 9/24 at NC State; ended with a 3-0 loss 10/22 at Duke. 6
  - Began with a  $4-1 \sin 9/30$  vs. NC State; ended with a  $3-2 \log 10/25$  at Wake Forest. 2007

#### CONSECUTIVE SHUTOUTS (TEAM)

6	2003	Began with a 3-0 win 10/7 at UCF; ended with a 1-0 loss 10/31 at North Carolina.
4	(2) 2008	Began with 1-0 win 10/2 at Maryland; ended with a 5-2 win 10/19 vs Duke;
		Began with 0-0 tie 11/5 vs. Virginia Tech; ended with 2-0 loss 11/28 at Notre Dame.
4	2006	Began with a 3-0 win 10/24 vs. Jacksonville; ended with a 2-1 loss 11/5 to UNC.
4	2005	Began with a 7-0 win 9/1 vs. Jacksonville; ended with a 4-2 win 9/16 at Florida.

#### **CONSECUTIVE SHUTOUTS (INDIVIDUAL)**

Joy McKenzie	6	2003	Began with a 3-0 win 10/7 at UCF; ended with a 1-0 loss 10/31 at UNC.
Kate Milstead	4	2008	Began with a 1-0 win 10/2 at Maryland; ended with a 5-2 win
			10/19 vs. Duke.
Ali Mims	4	2005	Began with a 7-0 win 9/1 vs. Jacksonville; ended with a 4-2 win 9/16
			at Florida.
Erin McNulty	3	2007	Began with a 1-0 win 10/7 at Virginia Tech; ended with a 4-1 win 10/21
			vs. Miami.
Ali Mims	3	2006	Beganwitha0-0tie10/28vs.Clemson;endedwitha2-1loss11/5toUNC.
Ali Mims	3	2005	Began with a 5-0 win 10/25 vs. The Citadel; ended with a 2-0 loss 11/4
			to Virginia.
Sarah Crawford	3	2000	Beganwitha1-0win10/1atOregon;endedwitha3-2win10/17vs.UNC.
Jamie Gurtov	3	1999	Began with a 1-0 win 9/7 at USF; ended with a 9-0 loss 9/17 at UNC.
Melissa Juhl	3	1997	Began with a 3-0 win 10/5 at Elon; ended with a 6-0 loss 10/15
-			at Florida.
Kelsey Wys	3	2010	Began with a 1-0 win 9/19 vs Arkandas; ended with a 3-1 win 10/3
			vs. Duke.

#### CONSECUTIVE SHUTOUT MINUTES (TEAM)

799:29	2003	Began with a 3-2loss 10/4 at Virginia; ended with a 1-0loss 10/31 at North Carolina.
469:07	2008	Began with a 3-1 win 9/28 vs. Virginia Tech; ended with a 5-2 win 10/19 vs. Duke
460:51	2006	Began with a 3-1 loss 10/22 at Duke; ended with a 2-1 loss 11/5 to North Carolina.
439:51	2008	Began with a 5-2 win 11/2 at NC State; ended with a 2-0 loss 11/28 at
		Notre Dame in NCAA Quarterfinals
392:24	2005	Began in a 2-1 win 8/28 at Loyola Marymount; ended with a 4-2 win 9/16
		at Florida.

#### CONSECUTIVE ACC SHUTOUTS

2008 Began with a 1-0 win 10/2 at Maryland; ended with a 5-2 win 10/19 vs. Duke. 2003 Began with a 3-0 win 10/10 vs. Duke; ended with a 1-0 loss 10/31 at 4 North Carolina.

#### CONSECUTIVE GAMES WITH A GOAL SCORED (TEAM)

Began with a 2-1 (ot) loss 11/5/06 vs. North Carolina at ACC Tournament; 26 06-07 ended with a 1-0 loss 11/11/07 vs. North Carolina at ACC Tournament. 2002 Began with a 2-1 win over Oregon 9/1; ended with a 1-0 loss to Connecticut 11/24. 21 14 2000 Began with a 3-2 win over Florida 8/25; ended with a 0-0 tie at NC State 10/14. Began with a 3-2 win over Louisville; ended with a 0-0 tie vs. Virginia 11/9. 12 2001 12 2010 Began with a 1-0 win over Wash State 8/20; ended with a 1-0 loss at North Carolina 10/14.

#### CONSECUTIVE GAMES WITH A GOAL SCORED (INDIVIDUAL)

Mami Yamaguchi	7	2007	Began 9/3 vs. Cal State Northridge; ended 9/22 at UCF.
Sanna Talonen	6	2008	Began 10/12 at Miami; ended 11/2 at NC State.
Cindy Schofield	5	2001	Began 10/19 vs. NC State; ended 11/7 vs. Maryland.
Selin Kuralay	4	2006	Began 9/1 at Arizona State; ended 9/14 at FAU.
India Trotter	4	2005	Began 11/11 vs. FAU; ended 12/2 to UCLA.
Emma Breland	4	2000	Began 9/24 vs. FIU; ended 10/14 at NC State.
Kelley Poole	4	1996	Began 9/29 against Furman; ended 10/13 vs. Maryland.

### seminole Soccer

# Honors and Awards

#### ALL-TIME HAT TRICKS

8/21/09vs JU, Becky Edwards (3), Sr.
11/30/07vs UConn, Sanna Talonen (3), Fr.
11/16/07 vs Kennesaw St., Sanna Talonen (3), Fr.
9/18/07vs UNF, Mami Yamaguchi (3), Jr.
9/12/07vs Troy, Mami Yamaguchi (3), Jr.
9/3/07 vs Cal St. Northridge, Mami Yamaguchi (3), Jr.
11/10/06vs JU, Katrin Schmidt (3), So.
10/2/05 vs VT, Viola Oderecht (3), Jr.
10/27/03 vs FAU, Leah Gallegos (4), So.
9/20/02vs Clemson, Leah Gallegos (3), Fr.
10/23/01vs Miami, Cindy Schofield (3), Jr.
9/01/98vs Furman, Maren Vik Edvardsen (4), Fr.
9/15/96 vs JU, Kasey McCall (3), Fr.
9/13/95vs JU, Kelly McGrath (3), Sr.
9/13/95vs JU, Alex Osorio (3), Fr.
10/27/95vs UGA, Alex Osorio (3), Fr.

#### ALL-TIME MULTI-GOAL GAMES

2010Janice Cayman (NCSU, VT)
Casey Short (NCSU, MTSU)
2009Becky Edwards (JU)
Rachel Lim (USA, UAB)
Jessica Price (STET, WSU, CU, SELA)
Tiffany McCarty (WSU, UAB, CU, VT)
Katie Bolinsky (UAB)
2008 Amanda DaCosta (UCF)
Casey Short (UCF)
Tiffany McCarty (PSU, USC, Duke)
Sanna Talonen (UConn, Auburn, UNC, MVSU)
Marissa Kazbour (WF)
Sarah Wagenfuhr (NCSU)
2007Sanna Talonen (FMU, Troy, Miami, KSU, UConn)
Mami Yamaguchi (CSNU, Troy, UNF, CLEM, WF)
Becky Edwards (Troy)
Erika Sutton (FMU)
Lauren Switzer (WF)
Kirsten van de Ven (LSU)
2006
Selin Kuralay (WF)
2005India Trotter (JU, FAU)
Selin Kuralay (UCF, UF, CLEM)
Holly Peltzer (UF, CLEM)
Viola Odebrecht (VT)
Alli Ferreri (Citadel)
2004Julia Schnugg (ASU)
2003Leah Gallegos (JU, USF, WF, Duke, FAU)
Katie Beal (SDSU)
Camie Bybee (UM)
Julia Schnugg (UM)
2002Leah Gallegos (CLEM)
Cindy Schofield (WF, GMU, JU)
Erica Lewis (NCSU)
2001Cindy Schofield (GMU, UCF, UM)
Amber Tollefson (CLEM, MD)
Jez Ratliff (NCSU)
Camie Bybee (MD)
2000Emma Breland (JU, Ore St, TX A&M)
Marte Vik Edvardsen (UM)
1999Maren Vik Edvardsen (Mercer, Stetson)
1998Danielle Ford (MD)
Maren Vik Edvardsen (Furman, Syracuse)
1996 Kasey McCall (App ST, JU)
Erin Grimsley (UNF)
Kelly Poole (Furman)
1995Alex Osorio (JU)
Kelly McGrath (JU)
Jessica Driscoll (JU)

#### HIGHEST RANKING BY POLL

	2 (9/4/06-9/18/06; Final 2007)
SoccerBuzz	
	2 (9/4/06-9/18/06; Final 2007)
Soccer America	
CollegeSoccer.com	

#### FSU'S ALL-TIME Comeback wins

COMEBACK WINS				
Date	Team (Rank)	Deficit	Final	
Oct 3, 2010	Duke (16)	1-0	3-1	
Nov. 20, 2009	Texas A&M (23)	1-0	(2ot) 2-1	
Oct. 22, 2009	North Carolina (2)	2-1	(2ot) 3-2	
Nov. 2, 2008	NC State	2-0	5-2	
Nov. 30, 2007	Connecticut (24)1-	0 & 2-1	(2ot) 3-2	
Sept. 30, 2007	NC State	1-0	4-1	
Nov. 24, 2006	Clemson (23)	1-0	2-1	
Oct. 19, 2006	Wake Forest (9) 1-	0 & 2-1	3-2	
Oct. 11, 2006	Stetson	1-0	2-1	
Oct. 1, 2006	Virginia Tech	1-0	2-1	
Aug. 27, 2006	Portland (1)	1-0	2-1	
Oct. 21, 2005	Wake Forest	1-0	4-1	
Sept. 16, 2005	Florida	2-1	4-2	
Aug. 28, 2005	Loyola Marymount	1-0	(2ot) 2-1	
Aug. 29, 2004	Southern Cal	1-0	2-1	
Aug. 27, 2004	Arizona State	1-0	3-2	
Nov. 16, 2003	Auburn (16)	1-0	(ot) 2-1	
Sept. 26, 2003	Maryland (14)	1-0	2-1	
Sept. 27, 2002	Florida (21)	1-0	2-1	
Sept. 20, 2002	Clemson (17)	3-2	(ot) 4-3	
Nov. 4, 2001	Jacksonville	1-0	5-1	
Oct. 7, 2001	Duke	2-0	3-2	
Sept. 30, 2001	Louisville	1-0	3-2	
Sept. 21, 2001	Kansas	1-0	4-1	
Sept. 17, 2001	Clemson (7)	2-1	3-2	
Oct. 17, 2000	North Carolina (2)	1-0	(2ot) 3-2	
Sept. 29, 2000	Oregon State	1-0	2-1	
Aug. 27, 2000	South Florida	1-0	(2ot) 2-1	
Aug. 25, 2000	Florida (6)	2-1	3-2	
Oct. 18, 1998	Maryland	1-0	(ot) 3-2	
Sept. 5, 1998	Syracuse	2-1	3-2	
Sept. 11, 1997	South Alabama	1-0	2-1	
Oct. 27, 1996	NC State	2-1	4-2	
BOLD denotes home game				

#### FSU'S ALL-TIME GOLDEN GOALS

Date	Player	Team
Sept. 30, 2010	. Rachel Lim	Wake Forest
Sept. 19, 2010	. Tori Huster	Arkansas
Nov. 20, 2009	. Jessica Price	^Texas A&M
Oct. 22, 2009	. Ella Stephan	North Carolina
Sept. 18, 2009	. Toni Pressley	at Florida
Oct. 2, 2008	. Sanna Talonen	at Maryland
Nov. 30, 2007	. Sanna Talonen	^Connecticut
Sept. 1, 2006	. Selin Kuralay	at Arizona State
Oct. 23, 2005	. Mami Yamaguchi	Duke
Aug. 28, 2005	. Selin Kuralayat	Loyola Marymount
	. Leah Gallegos	
Nov. 23, 2003	. Leah Gallegos	^at West Virginia
	. Leah Gallegos	
Sept. 21, 2003	. Julia Schnugg	Ole Miss
Sept. 20, 2002	. Leah Gallegos	Clemson
Oct. 7, 2001	. Jez Ratliff	Duke
Sept. 23, 2001	. Cindy Schofield	NC State
Oct. 17, 2000	. Kristin Boyce	North Carolina
Aug. 27, 2000	Marte Vik Edvards	senUSF
Oct. 18, 1998	. Alex Osorio	at Maryland
Oct. 6, 1998	. Sally ShelgrenF	lorida International
^ denotes NCAA	A Tournament Mate	h

### WINS OVER RANKED TEAMS

NSCAA Ranking	At Time o	f the Game
Date	Site	Team, Score
Nov. 20, 2010	H^	No. 12 Marquette, 3-0
Nov. 14, 2010	H^	No. 25 South Florida, 2-1
Oct 31, 2010	A1	No. 11 Boston College, 1-0
Oct 3, 2010		No. 16 Duke, 3-1
Sept. 30, 2010		No. 19 Wake Forest, 1-0
Aug. 20, 2010		o. 18 Washington State, 1-0
Nov. 20, 2009		o. 22 Texas A&M, 2-1 (20t)
Nov. 6, 2009		No. 14 Virginia Tech, 2-0
Nov. 1, 2009		No. 17 Virginia Tech, 2-1
Oct. 22, 2009		2 North Carolina, 3-2 (2ot)
Sept. 27, 2009		No. 3 Boston College, 3-2
Sept. 24, 2009		No. 9 Maryland, 2-1
Sept. 18, 2009		No. 7 Florida, 1-0 (ot) No. 24 UAB, 8-0
Sept. 13, 2009 Sept. 4, 2009		No. 10 Penn State, 2-1
Nov. 22, 2008		No. 10 Boston College, 1-0
Oct. 19, 2008		No. 9 Duke, 5-2
Oct. 16, 2008		No. 16 Wake Forest, 5-0
Oct. 5, 2008		No. 14 Boston College, 1-0
Aug. 31, 2008		No. 12 Connecticut, 3-0
Aug. 29, 2008		No. 9 Penn State, 4-1
Dec. 7, 2007		No. 11 Notre Dame, 3-2
Nov. 30, 2007		o. 24 Connecticut, 3-2 (2ot)
Nov. 23, 2007		No. 7 Texas, 4-0
Nov. 9, 2007	N*	No. 22 Wake Forest, 5-2
Nov. 7, 2007	N*]	No. 15 Boston College, 1-0
Nov. 1, 2007		No. 25 Clemson, 2-0
Oct. 14, 2007	Н	No. 7 Boston College, 1-0
Nov. 24, 2006		No. 21 Clemson, 2-1
Nov. 19, 2006		No. 15 Illinois, 1-0
Nov. 12, 2006	Н^	No. 24 California, 3-1
Oct. 19, 2006		No. 19 Wake Forest, 3-2
Aug. 27, 2006		No. 1 Portland, 2-1
Nov. 20, 2005		No. 6 California, 2-1
Nov. 2, 2005		No. 23 Clemson, 4-0
Oct. 29, 2005		No. 23 Clemson, 3-0
Oct. 23, 2005		No. 6 Duke, 2-1 (20t)
Oct. 21, 2005		No. 23 Wake Forest, 4-1
Oct. 9, 2005		No. 10 Boston College, 3-0
Sept. 16, 2005 Sept. 17, 2004		No. 13 Florida, 4-2 No. 10 Clemson, 2-1
Aug. 27, 2004		No. 16 Arizona State, 3-2
Nov. 28, 2003		No. 8 Florida, 1-0
Nov. 23, 2003		10 West Virginia, 3-2 (20t)
Nov. 17, 2003	N*	
Oct. 10, 2003		No. 15 Duke, 3-0
Oct. 25, 2002		No. 22 Maryland, 1-0
Oct. 18, 2002		No. 20 NC State, 5-1
Sept. 17, 2001		No. 9 Clemson, 3-2
Nov. 12, 2000		No. 11 Florida, 2-1
Oct. 17, 2000		3 North Carolina, 3-2 (20t)
Oct. 7, 2000		No. 20 Wake Forest, 2-0
Sept. 10, 2000	Н	No. 7 Texas A&M, 4-1
Aug. 25, 2000		No. 10 Florida, 3-2
Oct. 27, 1996		No. 18 NC State, 4-2
Oct. 20, 1996		No. 10 Clemson, 1-0
^ denotes NCAA		
* denotes ACC Te	ournament	Match

2003, 2005, 2006, 2007 COLLEGE CUP ~ 2009 ACC REGULAR SEASON CHAMPS

### Seminole Soccer

# Honors and Awards

#### ACC HONORS

#### ACC OFFENSIVE PLAYER OF THE YEAR

Mami Yamaguchi	
Tiffany McCarty	

#### ACC FRESHMAN OF THE YEAR

Tiffany McCarty......2008

#### ACC COACH OF THE YEAR

#### ALL-ACC


(L)

Σ

ALLACC	
Melissa Juhl, Second	
Emma Breland, First	2000
Cindy Schofield, First	
Amber Tollefson, Second	2001
Cindy Schofield, First	2002
Kristin Boyce, First	2003
Leah Gallegos, First	2003
Joy McKenzie, First	2004
India Trotter, First	
Kelly Rowland, Second	2004
Julia Schnugg, Second	
Selin Kuralay, First	2005
Viola Odebrecht, First	2005
India Trotter, First	2005
Selin Kuralay, First	2006
Katrin Schmidt, First	2006
India Trotter, First	2006
Kelly Rowland, Second	2006
Mami Yamaguchi, First	2007
Amanda DaCosta, Second	2007
Amanda DaCosta, First	
Sanna Talonen, First	2008
Sarah Wagenfuhr, First	2008
Becky Edwards, Second	2008
Becky Edwards, First	2009
Tiffany McCarty, First	
Amanda DaCosta, Second	2009
Toni Pressley, Second	
Jessica Price, Second	2009
Toni Pressley, First	
Amanda DaCosta, First	2010
Tori Huster, Second	2010
Ines Jaurena, Second	2010
Kassey Kallman, Second	2010
Kelsey Wys, Second	
Casey Short, Second	2010

#### ALL-ACC FRESHMAN TEAM

Emma Breland	2000
Katie Beal	2001
Camie Bybee	2001
Jez Ratliff	
Leah Gallegos	2002
Julia Schnugg	2003
India Trotter	
Libby Gianeskis	
Sara Wagenfuhr	
Katrin Schmidt	
Mami Yamaguchi	2005
Becky Edwards	
Amanda DaCosta	
Tori Huster	2008
Tiffany McCarty	2008
Casey Short	
Ines Jaurena	
Kassey Kallman	2010
,, j	



#### Sarah Crawford......2000 Joy McKenzie......2003

#### ACC PLAYER OF THE WEEK

Oct. 21, 1996	Melissa Juhl
	Jill Ford
Sept. 24, 2001	Amber Tollefson
Oct. 8, 2001	Cindy Schofield
Nov. 5, 2001	Cindy Schofield
Sept. 23, 2002	Leah Gallegos
Oct. 14, 2003	Leah Gallegos
Sept. 20, 2004	Julia Schnugg
	Joy McKenzie
Sept. 12, 2005	Selin Kuralay
Sept. 19, 2005	Holly Peltzer
	Selin Kuralay
Aug. 28, 2006	Mami Yamaguchi
Oct. 21, 2008	Sanna Talonen
Nov. 4, 2008	Sanna Talonen
	Jessica Price
Sept. 22, 2009	
Sept. 29, 2009	
Oct. 20, 2009	
Oct. 27, 2009	Ella Stephan
Oct. 4, 2010	Rachel Lim

#### ACC STATISTICAL LEADERS

Leah Gallegos	
Mami Yamaguchi	
Mami Yamaguchi	
Mami Yamaguchi	
Mami Yamaguchi	
Mami Yamaguchi	
Sanna Talonen	
Jessica Price	
Jessica Price	
Tiffany McCarty	
Tiffany McCarty	
Jessica Price	
Kelsey Wys	
Kelsey Wys	
	0.55 shutouts per game, 2010
Kelsey Wys	

#### ACC ALL-ACADEMIC TEAM

Ali Mims	.2005
Viola Odebrecht	.2005
Katrin Schmidt	
Becky Edwards	.2006
Kelly Rowland	
Katrin Schmidt	.2006
Kirsten van de Ven	.2006
Becky Edwards	.2007
Marissa Kazbour	.2007
Erin McNulty	.2007
Katrin Schmidt	.2007
Sanna Talonen	.2007
Kirsten van de Ven	.2007
Becky Edwards	.2008
Marissa Kazbour	.2008
Katrin Schmidt	.2008
Sanna Talonen	.2008
Becky Edwards	.2009
Tori Huster	.2009
Marissa Kazbour	.2009
Tiffany McCarty	.2009
Erin McNulty	.2009
Jessica Price	.2009
Janice Cayman	.2010
Amanda DaCosta	.2010
Tori Huster	.2010
Ines Jaurena	.2010
Kassey Kallman	.2010
Casey Short	.2010
Kelsey Wys	.2010

#### ACC ACADEMIC HONOR ROLL

Four-Time Honoree	
Kimmy Diaz	
Heather Dyche	
Jenny Garcia	
Ashley Halter	
Janine Lavoie	
Erin McNulty	
April Murphy	
Jessica Price	
Katrin Schmidt	

#### Three-Time Honoree

The The Tonoree	
Kristin Boyce	2001, 2002, 2003
Jessica Driscoll	1995, 1996, 1997
Becky Edwards	
Tori Huster	2008, 2009, 2010
Marissa Kazbour	2007, 2008, 2009
Lauren Lynch	1995, 1996, 1998
Jez Ratliff	· · ·

### NOLE S

# Honors and Awards

Casey Short 2008, 2009, 2010
Ella Stephan
Amber Tollefson
Janna Walkup 1995, 1997, 1998
Rachael Watkin
, , ,
Two-Time Honoree
Katie Beal
Jessica Bell
Jordan Bryant
Sarah Crawford
Sarah Deacon
Maren Vik Edvardsen
Tori George
Libby Gianeskis
Jamie Gurtov
Ines Jaurena
Meredith Jones
Rachel Lim
Katie Lunn
Margo McAuley
Tiffany McCarty
Rachel McDowell
Ali Mims
Tifani Mullen
Molly Nye
Christy Peacock
Holly Peltzer
Erin Preston
Kelly Rowland
Melissa Samokishyn
Nicole Sedgwick
Sally Shelgren
Jacki Stradtman
Lauren Switzer
Jessica Vaccaro
Kirsten van de Ven
Kelsey Wys
Kerry York
Susanna Zorn
2000, 2007
o # u

#### One-Time Honoree

Katie Bolinsky	2008
Tiana Brockway	2010
Erin Brown	2002
Camie Bybee	2001
Marion Cagle	2001
Janice Cayman	2010
Taryn Cervi	1997
CC Cobb	2010
Amanda DaCosta	2009
Leslie Del Rio	1999
Stephanie Dietrich	1997
Marte Vik Edvardsen	2001
Danielle Foard	1997
Ashlee Fontes	2002
Jill Ford	1998
Ansley Gascoigne	1999
Katya Gokhman	2010
Janey Hallberg	1999
Kelly Huff	1995
Iraia Iturregi	2006
Jordan Johnson	2010
Kim Johnson	1998
Melissa Juhl	1998
Kassey Kallman	2010
Selin Kuralay	2005
Julie Lancos	2008
Erica Lewis	2002
Brittany Marriott	
Trish Martin	1999
Helena Mastrogianis	2004
Joy McKenzie	2001

I	Niki Mercier2009	
	Kate Milstead2007	
	Viola Odebrecht	
	Alexandra Osorio	
	Kelley Poole	
	Kelly Robinson	
	Cindy Schofield	
	Maike Seuren	
	Katherine Spicer	
	Colette Swensen	
	Katie Talley2001	
	Sanna Talonen2007	
	India Trotter	
	Sarah Wagenfuhr2007	
	Melissa Wheeler	
	Mami Yamaguchi	
	Jennifer Yocca	

#### ACC WEAVER-JAMES-CORRIGAN POSTGRADUATE SCHOLARSHIP AWARD RECIPIENTS

Jez Ratliff	2005
Kelly Rowland	2006

### NATIONAL HONORS

#### M.A.C. HERMANN TROPHY

Leah Gallegos	Watch List, 2004
Kelly Rowland	Watch List, 2005
Selin Kuralay	. Watch List & Semifinalist, 2006
India Trotter	. Watch List & Semifinalist, 2006
Mami YamaguchiSem	ifinalist, Finalist & Winner, 2007
Sarah Wagenfuhr	Watch List, 2007
Amanda DaCosta	Watch List, 2008
Becky Edwards	Watch List, 2008
Sanna Talonen	Semifinalist, 2008
Amanda DaCosta	Watch List, 2009
Becky Edwards	. Watch List & Semifinalist, 2009
Tiffany McCarty	Semifinalist, 2009
Toni Pressley	Watch List, 2010
Tiffany McCarty	Watch List, 2010

#### HONDA AWARD

India Trotter	Finalist, 2006
Mami Yamaguchi	Finalist, 2007

#### COSIDA/ESPN THE MAGAZINE ACADEMIC ALL-AMERICAN

Becky Edwards	Third Team, 2009
---------------	------------------

N	SCAA	
- I N	JU AA	

PLAYER OF THE YEA	R
Mami Yamaguchi	

ALL-AMERICANS	
Leah Gallegos	
India Trotter	Second Team, 2005
Kelly Rowland	
India Trotter	
Selin Kuralay	Second Team, 2006
Mami Yamaguchi	First Team, 2007
Amanda DaCosta	
Becky Edwards	First Team, 2008
Sanna Talonen	Second Team, 2008
Sarah Wagenfuhr	Second Team, 2008
Becky Edwards	
Tiffany McCarty	
Amanda DaCosta	
Toni Pressley	Fourth Team, 2010

#### SCHOLAR ALL-AMERICANS T

India Trotter	First Team, 2005
Katrin Schmidt	First Team, 2007
Kirsten van de Ven	First Team, 2007
Team Academic Award	Team GPA - 3.03, 2007
Becky Edwards	First Team, 2008
Becky Edwards	First Team, 2009

#### WEEKLY HONORS

Sanna Talonen	Player of the Week $(10/20/08)$
Sanna Talonen	Player of the Week $(11/3/08)$
Jessica Price	Player of the Week $(9/9/09)$
Tiffany McCarty	Player of the Week $(9/30/09)$
Ella Stephan	Player of the Week (10/28/09)

#### SOCCER AMERICA

INDIVIDUAL ACCOLADES

Selin Kuralay	Team MVP, 2005
India Trotter	
Mami Yamaguchi	First Team MVP, 2007
Sanna Talonen	First Team MVP, 2008
Amanda DaCosta	Second Team MVP, 2008
Tiffany McCarty	First Team MVP, 2009
Becky Edwards	Second Team MVP, 2009
Toni Pressley	First Team MVP, 2010
Sanna Talonen	Freshman of the Year, 2007
Patrick Baker	Coach of the Year, 2003
Mark Krikorian	Coach of the Year, 2005

#### FRESHMAN ALL-AMERICANS

Emma Breland	All-Freshman Team, 2000
India Trotter	Freshman All-American, 2003
Kelly Rowland	Freshman All-American, 2003
Becky Edwards	Second Team, 2006
Amanda DaCosta	
Sanna Talonen	
Erin McNulty	Second Team, 2007
Tiffany McCarty	
Casey Short	Second Team, 2008
Ines Jaurena	Second Team, 2009
Kassey Kallman	
Kelsey Wys	Second Team, 2010

#### WEEKLY HONORS

WELFILL THOMAND
Melissa Juhl Team of the Week (10/21/96)
Kelly Poole Team of the Week (10/28/96)
Heather Dyche Team of the Week (8/31/00)
April Murphy Team of the Week (8/31/00)
Emma Breland Team of the Week (9/14/00)
Camie Bybee Team of the Week (9/26/01)
Amber Tollefson Team of the Week (9/26/01)
Leah Gallegos Team of the Week (9/25/02)
Cindy Schofield Team of the Week (10/30/02)
Katie Beal Team of the Week (9/15/03)
Kelly Rowland Team of the Week (9/30/03)
Leah Gallegos Team of the Week (10/15/03)
Kelly Rowland Team of the Week (10/29/03)
Team of the Week (11/12/03)
Camie Bybee Team of the Week (9/01/04)
Kelly Rowland Team of the Week (9/21/04)
Team of the Week $(10/12/04)$
Mami Yamaguchi Player/Team of the Week (8/30/06)
Kelly Rowland Team of the Week (9/5/06)
Tiffany McCartyTeam of the Week (8/25/08)
Sarah WagenfuhrTeam of the Week (9/29/08)
Sanna TalonenPlayer/Team of the Week (11/3/08)
Becky Edwards Team of the Week (8/24/09)
Jessica PriceTeam of the Week (9/8/09)
Toni Pressley Team of the Week (9/22/09)
Tiffany McCartyTeam of the Week (9/29/09)
Ella Stephan Team of the Week (10/26/09

n (11) MINOL (11) S

### geminole Soccer

# Honors and Awards

#### TOPDRAWERSOCCER.COM

INDIVIDUAL ACCOLADES
Sanna TalonenTeam of Season - Second, 2008
Becky Edwards Team of Season - First, 2009
Tiffany McCarty Team of Season - First, 2009
Toni PressleyTeam of Season - Third, 2010

#### ALL-ROOKIE TEAM

Tiffany McCarty	
Kassey Kallman	Second Team, 2010
Kelsey Wys	Second Team, 2010

#### WEEKLY HONORS

Tiffany McCarty	Team of the Week (8/31/08)
Jessica Price	
Tiffany McCarty	Team of the Week (9/28/09)
	Team of the Week (10/19/09)
Ella Stephan	Team of the Week (10/26/09)
Jessica Price	Team of the Week (12/16/09)
Kelsey Wys	Team of the Week (8/23/10)
Rachel Lim	Team of the Week $(10/4/10)$
Toni Pressley	Team of the Week (12/15/10)
Kassey Kallman	Team of the Week (12/22/10)

#### SOCCER BUZZ

(L)

**JONIW** 

ω

S

Selin Kuralay Player of the Year Finalist, 2005
Viola Odebrecht Player of the Year Finalist, 2005
Selin KuralayPlayer of the Year Finalist, 2006
Katrin Schmidt Player of the Year Finalist, 2006
Mami Yamaguchi Player of the Year Finalist, 2007
Sanna Talonen Player of the Year Finalist, 2008
Amanda DaCosta Player of the Year Finalist, 2008
Amanda DaCosta Freshman of the Year, 2007
Emma Breland Freshman of the Year Finalist, 2000
Katrin Schmidt Freshman of the Year Finalist, 2005
Sanna Talonen Freshman of the Year Finalist, 2007
Tiffany McCarty Freshman of the Year Finalist, 2008
Mark Krikorian Coach of the Year, 2005
Patrick Baker Runner-Up Coach of the Year, 2000
Patrick Baker Runner-Up Coach of the Year, 2003

#### ALL-AMERICANS

Emma Breland	
Cindy Schofield	Honorable Mention, 2001
Amber Tollefson	Honorable Mention, 2001
Cindy Schofield	
Leah Gallegos	First Team, 2003
Katie Beal	
Kelly Rowland	Second Team, 2004
Viola Odebrecht	First Team, 2005
India Trotter	Second Team, 2005
Selin Kuralay	
	First Team, 2006
Katrin Schmidt	Second Team, 2006
India Trotter	Second Team, 2006
Mami Yamaguchi	First Team, 2007
Amanda DaCosta	Second Team, 2007
Becky Edwards	Fourth Team, 2007
Amanda DaCosta	First Team, 2008
Sanna Talonen	First Team, 2008
Sarah Wagenfuhr	Second Team, 2008

#### FRESHMAN ALL-AMERICANS

FRESHMAN ALL-AMERIC	JAINS .
Emma Breland	
Katie Beal	
Camie Bybee	
India Trotter	
Julia Schnugg	
Kelly Rowland	Honorable Mention, 2003
Sarah Wagenfuhr	First Team, 2005
Katrin Schmidt	Second Team, 2005

Mami Yamaguchi	Honorable Mention, 2005
Amanda DaCosta	First Team, 2007
Sanna Talonen	First Team, 2007
Marissa Kazbour	Fourth Team, 2007
Erin McNulty	Fourth Team, 2007
Tiffany McCarty	First Team, 2008
Tori Huster	

#### WEEKLY HONORS

Marte Vik Edvardsen Team of the Week (9/05/01)
Camie BybeeTeam of the Week (9/26/01)
Cindy Schofield Team of the Week (10/10/01)
Leah GallegosTeam of the Week (9/25/02)
Cindy SchofieldTeam of the Week (10/30/02)
Julia SchnuggTeam of the Week (9/24/03)
Leah GallegosTeam of the Week (10/15/03)
Kelly Rowland Team of the Week (11/12/03)
Camie BybeeTeam of the Week (9/01/04)
Kelly RowlandTeam of the Week (9/21/04)
Team of the Week $(10/13/04)$
Mami YamaguchiTeam of the Week (8/30/06)
Mami Yamaguchi Team of the Week (8/30/06) Katrin Schmidt Team of the Week (10/10/06)
Katrin SchmidtTeam of the Week (10/10/06)
Katrin Schmidt Team of the Week (10/10/06) Ali Mims Team of the Week (11/7/06) Becky Edwards Team of the Week (10/1/07) Katrin Schmidt Team of the Week (10/8/07)
Katrin Schmidt Team of the Week (10/10/06) Ali Mims Team of the Week (11/7/06) Becky Edwards Team of the Week (10/1/07)
Katrin Schmidt Team of the Week (10/10/06) Ali Mims Team of the Week (11/7/06) Becky Edwards Team of the Week (10/1/07) Katrin Schmidt Team of the Week (10/8/07)
Katrin Schmidt
Katrin Schmidt
Katrin Schmidt

#### NCAA

India Trotter All-Tournan	nent Team, 2003, 2005, 2006
Kelly Rowland	All-Tournament Team, 2006
Mami Yamaguchi	All-Tournament Team, 2007
Amanda DaCosta	All-Tournament Team, 2007
Sanna Talonen	All-Tournament Team, 2007

#### **REGIONAL HONORS**

#### NSCAA SOUTH ALL-REGION

Melissa Juhl	Second Team, 1996
Emma Breland	Second Team, 2000
Sarah Crawford	Third Team, 2000
Rachael Watkin	Third Team, 2000
Cindy Schofield	Second Team, 2001
Amber Tollefson	Second Team, 2001
Cindy Schofield	Second Team, 2002

#### NSCAA SOUTHEAST ALL-REGION

NSCAA SOUTHEAST ALL REGION	
Leah Gallegos	First Team, 2003
Katie Beal	Second Team, 2003
Kristin Boyce	Third Team, 2003
Joy McKenzie	Third Team, 2003
Kelly Rowland	Second Team, 2004
Julia Schnugg	
Joy McKenzie	Third Team, 2004
India Trotter	Third Team, 2004
Viola Odebrecht	First Team, 2005
Selin Kuralay	First Team, 2005
India Trotter	
Kelly Rowland	Second Team, 2005
Sarah Wagenfuhr	Second Team, 2005
Selin Kuralay	First Team, 2006
Kelly Rowland	First Team, 2006
India Trotter	First Team, 2006
Katrin Schmidt	Second Team, 2006
Sarah Wagenfuhr	Second Team, 2006
Mami Yamaguchi	First Team, 2007
Becky Edwards	First Team, 2007
Amanda DaCosta	Second Team, 2007

#### 

#### INDIVIDUAL ACCOLADES

Mark Krikorian..... SE Coach of the Year, 2005 Mick Statham...... Assistant Coach of the Year, 2005 Mark Krikorian...... SE Coach of the Year, 2009

#### ACADEMIC ALL-REGION

India Trotter	
Katrin Schmidt	First Team, 2007
Kirsten van de Ven	First Team, 2007
Becky Edwards	First Team, 2008
Katrin Schmidt	
Becky Edwards	First Team, 2009
Marissa Kazbour	Honorable Mention, 2009
Casey Short	First Team, 2010
Janice Cayman	Second Team, 2010
Tori Huster	Second Team, 2010
Ella Stephan	

#### SOCCER BUZZ SOUTHEAST ALL-REGION

#### INDIVIDUAL ACCOLADES

Patrick Baker	Coach of the Year, 2000
Emma Breland	Freshman of the Year, 2000
Patrick Baker Run	nner-Up Coach of the Year, 2003
Mark Krikorian	Coach of the Year, 2005
Mami Yamaguchi	Player of the Year, 2007
Amanda DaCosta	Freshman of the Year, 2007
Tiffany McCarty	Freshman of the Year, 2008

#### SOUTHEAST ALL-REGION

SOUTHEAST ALL-REGION
Emma Breland First-Team, 2000
Sarah Crawford Second Team, 2000
Marte Vik Edvardsen Second Team, 2000
Rachael Watkin Second Team, 2000
Cindy Schofield First Team, 2001
Amber Tollefson First Team, 2001
Katie Beal Third Team, 2001
Kristin Boyce Third Team, 2001
Cindy Schofield First Team, 2002
Kristin Boyce Third Team, 2002
Amber Tollefson Third Team, 2002
Leah Gallegos First Team, 2003
Katie Beal First Team, 2003
Joy McKenzie Second Team, 2003
India Trotter Second Team, 2003
Kelly Rowland First Team, 2004
Joy McKenzie Second Team, 2004
India Trotter Second Team, 2004
Julia Schnugg Second Team, 2004
Sara Wagenfuhr Second Team, 2005
Kelly Rowland Third Team, 2005
Katrin Schmidt Third Team, 2005
Selin Kuralay First Team, 2006
Katrin Schmidt First Team, 2006
India Trotter First Team, 2006
Ali Mims Second Team, 2006
Kelly Rowland Second Team, 2006
Mami Yamaguchi Third Team, 2006
Mami Yamaguchi First Team, 2007

# Seminole

# Honors and Awards

Amanda DaCostaFirst Team, 2007	
Becky Edwards First Team, 2007	ţ
Katrin Schmidt Second Team, 2007	1
Sanna Talonen Second Team, 2007	1
Amanda DaCostaFirst Team, 2008	5
Becky Edwards First Team, 2008	5
Sanna Talonen First Team, 2008	5
Sarah Wagenfuhr First Team, 2008	;

#### ALL-FRESHMAN

Danielle Foard	All-Freshman Team, 1997
Emma Breland	All-Freshman Team, 2000
Katie Beal	
Camie Bybee	All-Freshman Team, 2001
Leah Gallegos	All-Freshman Team, 2002
Kelly Rowland	
India Trotter	All-Freshman Team, 2003
Julia Schnugg	All-Freshman Team, 2003
Becky Edwards	
Amanda DaCosta	All-Freshman Team, 2007
Sanna Talonen	All-Freshman Team, 2007
Marissa Kazbour	All-Freshman Team, 2007
Erin McNulty	All-Freshman Team, 2007
Tori Huster	All-Freshman Team, 2008
Tiffany McCarty	All-Freshman Team, 2008
Casey Short	All-Freshman Team, 2008
Ella Stephan	All-Freshman Team, 2008

### COSIDA/ESPN THE MAGAZINE ACADEMIC ALL-DISTRICT

India Trotter	First Team, 2005
Kelly Rowland	Third Team, 2005
Holly Peltzer	
Katrin Schmidt	
Mami Yamaguchi	Third Team, 2006
Becky Edwards	
Katrin Schmidt	Second Team, 2007
Kirsten van de Ven	Second Team, 2007
Becky Edwards	Second Team, 2008
Sanna Talonen	Second Team, 2008
Marissa Kazbour	Third Team, 2008
Katrin Schmidt	Third Team, 2008
Lauren Switzer	Third Team, 2008
Becky Edwards	First Team, 2009
Tori Huster	Second Team, 2009
Marissa Kazbour	Third Team, 2009
Erin McNulty	Third Team, 2009
Tori Huster	Second Team, 2010

#### SOCCERFLA.COM

India Trotter .... Florida Player of the Year - 2005, 2006

#### WEEKLY HONORS

Tiffany McCarty ..... Player of the Week (8/31/08)

#### COLLEGE SPORTS TELEVISION

Leah Gallegos ...... Second Team All-American, 2003

#### SOCCER TIMES

ALL-AMERICANS	
Leah Gallegos	Second Team, 2003
Katie Beal	Honorable Mention, 2003
India Trotter	Honorable Mention, 2003



#### MAMI YAMAGUCHI 2007 National Player of the Year

- M.A.C. Hermann Trophy Winner
- NSCAA National Player of the Year
- ACC Offensive Player of the Year
- First Team All-ACC
- Consensus First Team All-American
- National leader in points (66)
- Second in nation in goals (24) and assists (18)
- Finished 2007 as only player in nation to rank in top 10 in points/game, goals/game, assists/game
- Set FSU individual season records for points, goals, assists and multi-goal games
- All-time career assists leader at FSU with 30
- First Seminole in school history to record double-digit goals and assists in a single-season
- Recorded five multiple goal games including three hat tricks during her junior season



#### AMANDA DACOSTA 2007 National Freshman of the Year

#### Soccer Buzz National Freshman of the Year

- Soccer Buzz Second Team All-American
- Soccer Buzz & Soccer America First Team
- Freshman All-American
- Second Team All-ACC & ACC All-Freshman Team
- Became only the second freshman at FSU to garner a spot on both league teams in the same year
- Member of NCAA & ACC All-Tournament teams
- Started all 27 games as a freshman
- Third on team with 21 points on 6 goals and 9 assists
   Nine assists second most all-time among Seminole
- freshman; tied for seventh in ACC in assists/game
  Recorded three GWGs including the decisive goal against Notre Dame in the College Cup semifinals



#### BECKY EDWARDS 2009 COSIDA ACADEMIC ALL-AMERICAN

- Third team CoSIDA Academic All-American the first by a soccer player in school history
- Two-time, First Team NSCAA Scholar All-American earning the distinction in 2008 & 2009
- Three-time, CoSIDA Academic All-District honoree garnering first team honors in 2007 & 2009
- Four-time member of the ACC All-Academic team
- Three-time member of the ACC Academic Honor Roll
- Finished career ranked in the top 10 in game
- appearances, starts, assists and game-winning assists Claimed a gold medal in 2008 as a member of the
- U.S. U-20 Women's National Team that captured the FIFA Youth World Cup in Chile
- Became the first Seminole drafted in the Women's Professional Soccer League selected by the FC Gold Pride in the second round with the 12th overall pick



#### SANNA TALONEN 2007 National Freshman of the Year

Soccer America National Freshman of the Year

- Soccer America & Soccer Buzz First Team
- Freshman All-American
- Soccer Buzz Freshman of the Year Finalist
- Member of NCAA & ACC All-Tournament teams
- Set FSU freshman single-season records for shots (68), points (42), goals (18) and GWG (6)
- Led the ACC with six game-winning goals
- Tied FSU all-time record for postseason points (17) and goals (8) in just one season
- Finished in the top 10 in the ACC in points/game, goals/game and shots/game
- Tallied six multiple point performances and five multi-goal games including two hat tricks in the NCAA Tournament

S

(T)

Ζ

2

OLES

### geminole Soccer

# **FIRST TEAM ALL-AMERICANS**



#### LEAH GALLEGOS 2003 - SOCCER BUZZ

Leah Gallegos made Florida State history in 2003 becoming the first Seminole to garner first team All-America honors. The distinction was well deserved as she played a vital role in leading Florida State to its first College Cup appearance scoring golden goals in back-to-back overtime victories over Auburn and West Virginia in the second and third rounds, respectively. Gallegos started all 26 games for the Garnet

and Gold in 2003 finishing her sophomore campaign with 39 points on 18 goals and three assists. It was a record breaking season for the Los Angeles, Calif., native as she established single-season school records for goals (18), game-winning goals (7), multi-goal games (5), shots (109) and shots on goal (60). She tied an FSU single-game record on October 27 with four goals and eight points in a win over Florida Atlantic. Following her second year at Florida State, Gallegos had scored more goals in her first two seasons (25) than any other player in school history. She went on to garner first team All-ACC accolades, while becoming the first Florida State player to receive All-America honors from the NSCAA (3rd Team).



C

Z

Σ

(L)

(n

#### VIOLA ODEBRECHT 2005 - Soccer Buzz

In just one season, Viola Odebrecht made a lasting impression at Florida State joining former Seminole Leah Gallegos as the only Seminole to be named a first team All-American by any organization. Odebrecht started 24 games in 2005 finishing second on the team in game-winning goals (5), third in goals (9), points (26) and shots (50) and tied for third in assists with eight. It did not take long for the German junior

midfielder to make herself feel at home scoring the first goal of the 2005 season, the game-winner, in a 4-0 victory over Southern California in what was her first collegiate game. Odebrecht tallied three multi-point games including her first career hat trick as Florida State defeated Virginia Tech 3-0. She led a Seminole offensive attack that established new single-season marks for goals and points. Along with Selin Kuralay and India Trotter, Odebrecht formed the first Seminole trio to tally nine or more goals in one season for the first time in program history. Odebrecht earned a spot on the All-ACC first team and was a Soccer Buzz Player of the Year finalist. She also performed in the classroom as a member of the ACC All-Academic Team and ACC Honor Roll honoree.



#### SELIN KURALAY 2005 - Soccer America 2006 - Soccer Buzz

Selin Kuralay earned the distinction as Florida State's first two-time, first team All-American claiming such honors from Soccer America and Soccer Buzz in 2005 and 2006, respectively. Kuralay had the most productive offensive season of any first-year Seminole in team history in 2005 with 41 points on 16 goals and nine assists. The Australian

native recorded either a game-winning goal (6) or game-winning assist (3) in nine of Florida State's school record 20 wins in 2005. She tallied five multi-goal games as a sophomore, while becoming the quickest player in FSU history to reach 10 goals doing so in the ninth game of the season. Kuralay finished the season becoming just the second player at Florida State to lead the team in every offensive category including points, goals, assists, game-winning goals, shots and shots on goal. In 2006, Kuralay led FSU in goals (13), points (29), shots (108) and game-winning goals (5) in 26 games. She began the season registering either a goal or an assist in the first five games. Kuralay was a two-time, first team All-ACC honoree. In 2006, Kuralay joined teammate India Trotter as FSU's first semifinalists for the MAC Hermann Trophy presented to the nation's top collegiate player. The Seminole forward was also a two-time Soccer Buzz Player of the Year finalist.



#### KELLY ROWLAND 2006 - NSCAA

Kelly Rowland earned first team All-America honors from the NSCAA in her final season at Florida State. She finished her Seminole career appearing in 95 games while establishing a school record for consecutive starts with 87, a mark that stands to this day. Rowland led the Seminoles to three College Cup appearances including trips in her final two seasons. During her senior campaign, Rowland tallied 14 points on

five goals and four assists in over 2,200 minutes of action. She finished second on the team with four game-winning goals including the lone tally in a 1-0 shutout victory over Illinois in the third round of the NCAA Tournament. Rowland will forever be part of Florida State history as she assisted on the first Seminole goal in College Cup play finding India Trotter for a goal against Notre Dame in 2006. The Seminole defender was a two-time, second team All-ACC honoree and was named to the 2006 ACC and NCAA All-Tournament teams. Rowland earned a spot on the 2006 ACC All-Academic Team and was a two-time ACC Academic Honor Roll honoree. The Wallingford, Pa., native was the recipient of the ACC Weaver-James-Corrigan Postgraduate Scholarship in 2006.



#### INDIA TROTTER 2006 - NSCAA & Soccer America

India Trotter garnered first team All-America honors from the NSCAA and Soccer America as a senior in 2006. After receiving second team NSCAA All-America honors in 2005, Trotter became the first two-time NSCAA All-American in school history. In her final season at Florida State, Trotter registered 19 points on eight goals and three assists in 26 games. She led the Seminoles to three appearances in the

College Cup including trips in her final two seasons and was named to the NCAA All-Tournament team in 2003, 2005 and 2006. Trotter had a penchant for playing her best in FSU's biggest games and that was certainly the case in 2006. Among her eight goals, two came against 2006 National Champion North Carolina. Trotter will forever be part of Florida State history as she scored the first Seminole goal in College Cup play finding the back of the net against Notre Dame in 2006. She finished her career as Florida State's all-time leader in games played and the leading scorer in the NCAA Tournament tallying more goals, points and game-winning goals than any Seminole in postseason play. In 2006, Trotter joined teammate Selin Kuralay as FSU's first semifinalists for the MAC Hermann Trophy presented to the nation's top collegiate player. As a member of the All-ACC first team in 2006, the Ft. Lauderdale, Fla., native became FSU's first three-time All-ACC honoree. Trotter was also named one of four finalists for the Honda Award in 2006.



### geminole Soccer

# **FIRST TEAM ALL-AMERICANS**



#### MAMI YAMAGUCHI\* 2007 - National Player of the year; Soccer Buzz, Soccer America, NSCAA

Mami Yamaguchi became the most decorated player in Florida State soccer history in 2007 as the winner of the M.A.C. Hermann Trophy, presented to the top female player in NCAA Division I soccer, and the school's first consensus first team All-American. Yamaguchi claimed the

top individual honor after leading the country in points (66), while finishing second in goals (24) and assists (18). She concluded the season as the only student-athlete in the nation to rank in the top 10 in three major offensive categories including points per game, goals per game and assists per game. In the 2007 NCAA Tournament, she paced the Seminoles with three goals and eight assists as her assist total set the all-time postseason school mark. The junior forward played a vital role in leading the Seminoles to their first appearance in the national championship game that same year. Yamaguchi began the 2007 season registering a point in her first 10 games, while setting the school record by scoring at least one goal in seven consecutive contests. She finished the season registering a point in 22 of 26 games for the Seminoles. By year's end, Yamaguchi held the FSU single-season records for points, goals and assists. She also set the school record for points in ACC play with 15. During the 27-game schedule in 2007, Yamaguchi registered 12 multi-point performances to lead the ACC. She tallied three hat tricks that year to become the first Seminole to register three three-goal games in a career. In 2007, the Tokyo, Japan native was also recognized as the NSCAA Player of the Year and the ACC Offensive Player of the Year as well as earning first team All-ACC recognition.



#### AMANDA DACOSTA 2008 - NSCAA & Soccer Buzz

Amanda DaCosta joined Leah Gallegos and Sanna Talonen as the only student-athletes in Florida State history to earn All-America honors as a sophomore. DaCosta finished the season fifth on the team in points with four goals and six assists. The Katonah, N.Y., native was involved in six gamewinning situations in 2008 with two game-winning goals and a team-high four game-winning assists. She notched the first

multi-goal game of her career in the season opener against UCF scoring two first half goals, while tying a career-high with four points. The sophomore midfielder finished the season with three multi-point performances. She was fourth on the team in shots with 43 as she tallied at least one shot in 18 straight contests. DaCosta went on to receive first team All-ACC accolades in 2008 marking the only Seminole to repeat as an all-conference honoree from 2007. She was also named a MAC Hermann Trophy Watch List candidate and a finalist for Soccer Buzz Player of the Year, while adding second team MVP honors to her list of accolades in 2008.



#### SANNA TALONEN 2008 - Soccer America & Soccer Buzz

Sanna Talonen joined Leah Gallegos and Amanda DaCosta as the only student-athletes in Florida State history to earn All-America honors as a sophomore. Talonen had a stellar season in 2008 finishing the year as the team leader in points (36), goals (16) and game-winning goals (6) en route to earning first team All-ACC accolades. At one point during the year, Talonen registered a goal in six straight games, the second

longest streak in school history. She wrecked havoc away from home in her two seasons at Florida State notching 32 career points on the road, while 11 of her 16 goals in 2008 came away from home. On the career charts, Talonen sits first all-time at FSU in game-winning goals (12) and multi-goal games (9). She also set the single-season school record for points and goals in ACC play with 19 and nine, respectively. With two goals and an assist against Mississippi Valley State in the first round of the NCAA Tournament, Talonen became the all-time leader at Florida State for points (22) and goals (10) in postseason play. The Finnish native was named a semifinalist for the MAC Hermann Trophy and finalist for Soccer Buzz Player of the Year in 2008, while being named a first team MVP and a second team All-American by Soccer America and the NSCAA, respectively.



#### BECKY EDWARDS 2008 & 2009 - NSCAA

Becky Edwards made school history with her 2009 selection becoming the Seminoles' first two-time, first team All-American by the NSCAA. The Downingtown, Pa., native had a breakout year in her final season at Florida State in 2009 starting all 25 games for the Seminoles in 2009. Edwards finished third on the team in points (18) recording careerhighs in points, goals (5) and shots (46). She tied a career-high

with eight assists, a mark she established as a freshman back in 2006. The senior captain finished her Seminole career tied for fifth all-time in appearances with 95, while sitting sixth in career starts with 89. Edwards tallied 20 assists over her four year career, tied for sixth all-time at FSU, including eight game-winners. She earned first team All-ACC accolades as a senior and became the school's first CoSIDA Academic All-American earning third team honors in 2009. In 2008, Edwards appeared in 17 games while making 12 starts and tallied three points on a goal and an assist in over 1,300 minutes of action. Edwards played an integral role in the Seminole backline which gave up just 15 goals all season, the fewest allowed in school history. She was also part of the defensive unit that put together four consecutive shutout victories in league play for the first time in school history. The Seminole defense finished the 2008 season ranked ninth nationally in shutout percentage (.609) and 18th in goals against average (0.632). Edwards went on to claim a gold medal in 2008 as a member of the U.S. U-20 Women's National Team that captured the FIFA Youth World Cup in Chile.



#### TIFFANY MCCARTY\* 2009 - NSCAA, Soccer America & TopDrawerSoccer

Tiffany McCarty was named a consensus first team All-American by the NSCAA, Soccer Amercia and TopDrawerSoccer.com in 2009 following an outstanding sophomore campaign. The Laurel, Md., native finished the season with 41 points on 17 goals and seven assists. She led the team in goals, shots (67) and a shots on goal percentage

of .716, while closing out the year as the ACC leader in goals scored and second in points. In just two seasons at Florida State, McCarty is already the all-time career leader in points (31) in ACC contests, while tied for first in goals with 12. She set the singleseason record for points in ACC play in 2009 with 20 on eight goals and four assists. Among FSU's all-time career leaders, McCarty is tied for fifth in goals (28) and tied for seventh in points (69). In 2009, McCarty was tabbed ACC Offensive Player of the Year joining Mami Yamaguchi as the only two Seminole student-athletes to earn this honor. At the time, she joined exclusive company in the ACC becoming just the sixth player in conference history to earn both Freshman of the Year and Player of the Year accolades and is just the second player in the ACC to win Player of the Year honors a year after being named Freshman of the Year (Lindsay Tarpley, North Carolina, 2002-03).



#### TONI PRESSLEY 2010 - Soccer America

Toni Pressley earned first team All-America distinction by Soccer America in 2010. The Melbourne, Fla., native finished the season with 10 points on four goals and two assists, while serving as the leader on the Seminole backline. Pressley kicked a team high three game-winning goals, including the game-winning goal against USF in the second round of the NCAA Tournament. At the start of the season, Pressley was

name to the MAC Hermann Trophy pre-season watch list. She finished the year as an All-ACC first team member, while garnering third team All-America honrs from the NSCAA and fourth team accolades from TopDrawerSoccer.com. Pressley helped lead the Seminoles to the top ranked defense in the ACC allowing a conference low 14 goals during the regular season including five against league foes. After making it to the NCAA Quarterfinals for the third time in her career, the Seminole defense finished the season with the third lowest goals against average in school history at 0.85 allowing only 20 goals in 23 games of action. In her three seasons at Florida State, the Seminoles have reached double figures in shutouts each year including an ACC best 13 shutouts in 2010. \* denotes consensus first team All-American





# **ENDOWED SCHOLARSHIPS**

Enthusiastic Tallahassee business leaders formed the first Seminole Boosters organization in the summer of 1951. Their purpose was to support an ambitious Seminole football program rapidly growing in popularity. A brand new stadium and increasing program costs motivated the Boosters to make fundraising their first priority, a priority that remains our primary purpose.

The Seminole Boosters experienced great success through Head Football Coach Bill Peterson's tenure (1960-1970). From 1971 through 1973 Boosters served as the reorganized National Seminole Club. In the winter following the winless 1973 season, local leaders again responded to the challenge of University President Dr Stan Marshall, and re-incorporated the Seminole Boosters. In March, 1975 Andy Miller became chief operating officer of the organization, the post he still holds.

Today, Seminole Boosters, Inc. is one of the leading collegiate athletic fundraising organizations in America. Contributors account for more than \$13 million in annual funds, plus at least \$10 million per year in capital gifts. The Seminole Boosters Scholarship Endowment has nearly \$50 million under management, and the Boosters are involved with a wide range of enterprises including affinity programs, logos & licensing, gameday parking, concessions, the University Center Club, skybox management and the construction of athletic facilities.



#### TALBOT "SANDY" D'ALEMBERTE SCHOLARSHIP

Former Florida State University President Talbot "Sandy" D'Alemberte appreciates the contribution that competitive sports can make to strengthen the intellect as well as the body. A classic Renaissance Man, President D'Alemberte enhanced the entire range of University initiatives through his own personal generosity. With a major gift, he propelled the Seminole Boosters Dynasty Campaign forward by establishing a fully endowed Scholarship for Seminole Women's Soccer.



Z

Σ

ω

m

#### BRENT SEMBLER "GOALKEEPER POSITION" SCHOLARSHIP

Vice Chairman of the Sembler Company, one of the country's most recognized shopping center development and management companies, Brent Sembler is among the most familiar names and faces in the highest echelons of Florida politics and finance. As renowned philanthropists, Brent and Debbie Sembler are relentless fundraisers for a range of charitable causes. Brent played Club Soccer for the Seminoles as a student in the late 1970s and has continued to follow and

encourage support for the sport among young people. Brent has expressed his love for the sport and for his University by endowing a Named Position Scholarship for Seminole Women's Soccer. The starting goalkeeper at FSU will now carry the Brent Sembler Scholarship.



#### CHARLES & DIANE MORRIS SCHOLARSHIP

A 1970 West Point graduate, Colonel Charles A. Morris, Ed.D., FSU 1994, honorably served our nation over a distinguished 27-year Army career. Diane faithfully served FSU from 1990-94 as an honored academic advisor in the Department of Psychology while Chuck commanded the Army ROTC Seminole Battalion. The Morris' returned to FSU in 1997 and Chuck began work in the Department of Athletics. Chuck and Diane became fans

of Florida State soccer and recognized the importance of providing scholarships for future generations of student-athletes. As an expression of their loyalty, commitment and admiration for FSU, they have endowed the outside right forward position.



#### LES & RUTH AKERS SCHOLARSHIP

Successful businessman, tireless fundraiser for Seminole Athletics and leader in all areas of FSU alumni involvement, Les Akers and his wife Ruth, holder of a graduate degree in music, have expressed their love for the University by endowing a scholarship for soccer.

A36

#### HUNTER MCINTOSH

After playing professional tennis for several years, former FSU student-athlete Hunter McIntosh decided to endow an athletic scholarship for soccer to show his support for women's athletics here at Florida State. Throughout his lifetime, he never lost his love or commitment to Seminole Athletics. Hunter's feeling for FSU can be summed up in his own words of "Once a Nole, always a Nole". From Miami to Minneapolis, and from Warsaw to Walla Walla, young men and women come to Florida State University to embrace its educational excellence and to compete as a Seminole. Many would not have the opportunity to receive that college education without their athletic scholarship. These young people work hard and proudly represent Florida State as a winner on the national stage, attracting the attention to our University that winners bring.

Florida State Athletics provides each of our men's and women's teams with the maximum number of scholarships allowed by the NCAA. In addition to the field competitors, scholarships are also provided to student trainers, managers and graduate assistants who are vital to an athletic program.

The last 16 years have seen a threefold rise in the cost of athletic scholarships at Florida State. Today, more than \$350,000 is needed to permanently endow a Florida State athletic scholarship. Most of the top public universities with whom Florida State competes and to whom we are compared, have endowed all of their athletic scholarships.

Established in 1986 under the direction of William M. Parker of Clearwater, the Seminole Boosters Endowed Scholarship Program is the final step toward perpetual funding of all scholarships for student-athletes at Florida State. Those individuals who contribute to the endowment fund for athletic scholarships at Florida State University gain membership in the Seminole Heritage Foundation.

Thanks to the efforts of former FSU President Talbot "Sandy" D'Alemberte, Les and Ruth Akers, Charles and Diane Morris, Hunter McIntosh and Brent Sembler an effort has now begun to ensure the endowment of the Florida State soccer program.



# **ALL-TIME LETTERUINNERS**

#### А Courtney Asbra ..... 1999

#### В Katie Beal ...... 2001-04 Jessica Bell ...... 2002-03 Angela Bonaffino ...... 1996-99 Kristin Boyce ...... 2000-03 Emma Breland ...... 2000 Erin Brown ...... 2003 Jordan Bryant ..... 2005 Janet Burke ...... 2000-01 Camie Bybee ..... 2001-04 Stephanie Byrd ...... 1995

#### С Marion Cagle ...... 2001-04 Janice Cayman ......2010 Taryn Cervi ...... 1997 Christina (CC) Cobb ......2010 Shannon Coe ...... 2002 Summer Corum ...... 2000-02 Sarah Crawford ...... 1999-00 Marisha Crowe ...... 2000

#### D

Amanda DaCosta20	007-10
Stephanie Dame	. 2002
Victoria Damren 20	006-07
Sarah Deacon 19	998-00
Leslie Del Rio 19	996-99
Dana Denker	. 2001
Vimmy Diag	
Kimmy Diaz 2006,	08-09
Stephanie Dietrich	
5	997-00
Stephanie Dietrich 19	997-00 995-98
Stephanie Dietrich	997-00 995-98 995-96

#### Е

Lizzie Easton	1995
Maren Vik Edvardsen	1998-01
Marte Vik Edvardsen	1998-01
Becky Edwards	2006-09

#### F

1	
Alli Ferreri	2002-05
Danielle Foard	1997-00
Ashlee Fontes	1999-02
Jill Ford	1997-98

G	
Leah Gallegos	
Shane Gallo	
Jenny Garcia	
Ansley Gascoigne	1999
Tori George	
Libby Gianeskis	
Amanda Green	1999
Katya Gokhman	
Erin Grimsley	
Jamie Gurtov	1997-99

#### H Janey Hallberg ..... 1999 Ashley Halter ...... 1997-00 Allison Hogan ..... 1995-97 Kelly Huff ...... 1995-96 T Gina Iacovella ..... 1999

#### J

Ines Jaurena200	9-10
Jordan Johnson	
Kim Johnson	
Meredith Jones	
Melissa Juhl	

#### K

Kassey Kallman	2010
Marissa Kazbour	
Eirin Kleppa	
Selin Kuralay	

#### L

Casey Lademann	2007
Julie Lancos	2008
Janine Lavoie	1995-98
Erica Lewis	2002-03
Rachel Lim	2007-10
Katie Lunn	1995-97
Lauren Lynch	1995-98

#### М

111	
Brittney Marriott	
Trish Martin	1999
Margo McAuley	
Kasey McCall	1996-97
Tiffany McCarty	2008-09
Rachel McDowell	2003-05
Kelly McGrath	1995
Joy McKenzie	2001-04
Erin McNulty	2007, 09
Nichole Mercier	
Kate Milstead	
Ali Mims	2001, 05-06
Tifani Mullen	
April Murphy	1997-00
Paige Murray	
· ·	

#### Ν

0	
Viola Odebrecht	2005
Alexandra Osorio	1995-98

#### р

Minna Pyykko	
Jessica Price	2008-09
Toni Pressley	
Jessica Poppel	1999
Kelley Poole	1996
Holly Peltzer	
Christy Peacock	1998-01

#### Jenni Roberts ...... 1995 Kelly Robinson ...... 1999 Sarah Rosseau ..... 2003-05 Kelly Rowland ...... 2003-06

R

S
Melissa Samokishyn 2004-06
Katrin Schmidt 2005-08
Julia Schnugg 2003-04
Cindy Schofield 1999-02
Erica Schuler 1995
Nicole Sedgwick 1996-97
Maike Seuren
Jenni Sharpe 1995
Sally Shelgren 1997-98
Ceci Shell
Casey Short
Jordan Sims 1998
Sage Sizemore 2004-06
Shannon Smith 1995
Annie Stalzer 2006-08
Ella Stephan2008-10
Shannon Stoutamire 1995
Jacki Stradtman 1995
Erika Sutton
Colette Swensen
Lauren Switzer
Autumn Swofford 1996
т
Katie Talley 1999-02
Sanna Talonen
Becky Thompson
2000 2000

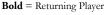
#### Justina Torres ...... 1996-97 India Trotter ...... 2003-06 Onnie Trusty ...... 2006

V	
Jessica Vaccaro	2005
Kirstin van de Ven	2005-07
Erin Vester	1995

Amber Tollefson ...... 2000-03

#### **V**7

1995-98
1997-00



2003, 2005, 2006, 2007 COLLEGE CUP ~ 2009 ACC REGULAR SEASON CHAMPS

2

(1)

S

#### gewinole CCER ١,

# **ALL-TIME CAREER PLAYER STATS**

Year	ey Asbra GP-GS	Sh	G	A	Р	GW
1999	20-20	3	0	0	0	0
Total	20-20	3	0	0	0	0
Katie B	leal					
Year	GP-GS	Sh	G	Α	Р	GW
2001	23-23	5	0	1	1	0
2002	17-9	7	0	3	3	0
2003	26-25	28	6	7	19	0
2004	20-20	21	2	1	5	0
Total	86-77	61	8	12	28	0
lessica						
Year	GP-GS	Sh	G	Α	Р	GW
2002	9-0	2	1	0	2	0
200 <u>3</u> Total	7-0 16-0	0 2	0 1	0	0 2	0
Katie E lear	olinsky GP-GS	Sh	G	A	Р	GW
2009	17-0	7	2	0	4	0
Total	17-0	7	2	0	4	0
Angela	Bonaffino					
Year	GP-GS	Sh	G	А	Р	GW
1996	20-20	30	4	4	12	1
1997	13-6	13	2	1	5	1
1998	19-17	30	0	3	3	0
1999	20-18	35	1	7	9	1
Fotal	72-61	108	7	15	29	3
	Boyce					_
Year	GP-GS	Sh	G	A	P	GW
2000	22-18	9 30	2 5	1	5	1
2001 2002	24-24 23-23	30 19	5 1	1	11 3	1
2002	23-23 14-14	19	3	2	3 8	0
Fotal	83-78	72	11	5	27	3
Emma	Breland					
Emma Year	GP-GS	Sh	G	А	Р	GW
2000	24-24	62	12	7	31	5
Total	24-24	62	12	7	31	5
Erin Bı	own					
Year	GP-GS	Sh	G	Α	Р	GW
2003	6-0	1	0	0	0	0
Total	6-0	1	0	0	0	0
Micah	Brown					
Year	GP-GS	Sh	G	А	Р	GW
2010		0	0	0	0	0
Fotal	6-0	0	0	0	0	0
	Brown					
lear	GP-GS	Sh	G	Α	Р	GW
2007 Facal	17-0	9 9	0	0	0	0
Total	17-0	9	0	U	0	0
	Bryant				-	<i>_</i>
Year	GP-GS	Sh	G	A	P	GW
2005 Total	2-0 2-0	0	0	0	0	0
iotal	2-0	U	U	U	U	0
		C1	C		n	CW
		Sh	<b>G</b> 0	A 3	Р 3	<b>GW</b> 0
Year	GP-GS		0			
<b>Year</b> 2000	23-0	14 4	0	0		
Year 2000 2001		14 4 18	0 0	0 3	0 3	0 0
Janet B Year 2000 2001 Total Camie	23-0 8-0 <b>31-0</b>	4				
Year 2000 2001	23-0 8-0 <b>31-0</b> Bybee	4 18	0	3		0
Year 2000 2001 Total Camie	23-0 8-0 <b>31-0</b>	4			3	
Year 2000 2001 Total Camie Year	23-0 8-0 <b>31-0</b> Bybee GP-GS	4 18 Sh	0 G	3 A	3 P	0 GW
<b>Year</b> 2000 2001 <b>Fotal</b> Camie Year 2001 2002	23-0 8-0 <b>31-0</b> Bybee GP-GS 24-22	4 18 Sh 49	0 G 10	3 A 7	<b>P</b> 27 15 22	0 GW 2
<b>Year</b> 2000 2001 <b>Total</b> Camie Year 2001	23-0 <u>8-0</u> <b>31-0</b> <b>Bybee</b> <b>GP-GS</b> 24-22 23-23	4 18 Sh 49 39	0 G 10 5	<b>3</b> <b>A</b> 7 5	<b>P</b> 27 15	0 GW 2 0

-	nie Byrd	CL.	C		Р	CW
<b>Year</b> 1995	GP-GS 3-0	<b>Sh</b> 0	<b>G</b> 0	<b>A</b> 0	P 0	<b>GW</b> 0
Total	3-0	0	0	0	0	0
Marior						
Year	GP-GS	Sh	G	Α	Р	GW
2001	23-0	2	0	0	0	0
2002	18-0	1	0	0	0	0
2003 2004	23-21 20-20	2	0	0	0	0
Total		4	0	2	2	0
Abby C						
Year	GP-GS	Sh	G	Α	Р	GW
<u>2010</u> Total	6-1 6-1	0	0	0	0	0
Iotai	0-1	U	U	U	U	U
Taryn (	Cervi					
Year	GP-GS	Sh	G	Α	Р	GW
1997	15-12	2	0	1	1	0
Total	15-12	2	0	1	1	0
<b>C1</b>	C .					
Shanno Year	GP-GS	Sh	G	A	Р	GW
2002	22-3	3	0	1	1	<b>Gw</b>
Total	22-3	3	0	1	1	Ő
	er Corum					
Year	GP-GS	Sh	G	Α	Р	GW
2000	24-23 24-24	16	4	5	13	1
2001 2002	24-24 21-16	7 8	0	7 2	7 8	0 2
Total		31	7	14	28	3
Marish	a Crowe					
Year	GP-GS	Sh	G	Α	Р	GW
	14-0	2	0	0	0	0
Total	14-0	2	0	0	0	0
Alex C	rown					
Year	GP-GS	Sh	G	Α	Р	GW
2009	21-1	13	1	2	4	0
Total	21-1	13	1	2	4	0
See. La	nie Dame					
Year	GP-GS	Sh	G	А	Р	GW
2002		1	0	0	0	0
Total	6-0	1	0	0	0	0
	a DaCosta		~			0.00
<b>Year</b> 2007	GP-GS 27-27	<b>Sh</b> 34	<b>G</b> 6	<b>A</b> 9	P 21	<b>GW</b> 3
2007	23-23	- 54 - 43	4		14	2
2008	23-23	33	3	6 7	13	0
2010	22-22	33	4	2	10	3
Total	96-94	143	17	24	58	8
	a Damren		~			0.00
<b>Year</b> 2006	GP-GS 6-0	<b>Sh</b> 4	<b>G</b> 0	A	P	GW
2008	7-0	4	0	1	1 0	0
Total	13-0	6	0	1	1	0
Sarah I		~	-		-	<u> </u>
Year	GP-GS	Sh	G	Α	P	GW
1998 1999	20-12	9	0	0	0 5	0
2000	20-19 22-5	21 10	2	3	5 3	0
Total	62-36	40	2	4	8	0
	Del Rio	~	-		-	<u> </u>
Year	GP-GS	Sh	G	A	P	GW
1996 1997	3-2 9-0	5 6	0	0	0	0
1997	9-0 3-2	2	0	0	2	0
1998	20-12	17	1	0	2	0
Total	35-16	35	2	0	4	0

	_	-	-		-	-
Dana I	Denker					
Year	GP-GS	Sh	G	Α	Р	GW
<u>2001</u>	8-0	1	0	0	0	0
Total	8-0	1	0	0	0	0
St-pha	'- Diortri	L				
Stephar	nie Diertri GP-GS	ch Sh	G	А	Р	GW
1997	11-7	6	1	1	3	0
1998	18-12	10	0	0	0	0
1999	16-12	7	2	0	4	0
Total	45-31	23	3	1	7	0
I-mina	Driscoll					
Jessica	GP-GS	Sh	G	А	Р	GW
1995	14-6	8	3	2	8	0
1996	9-0	1	1	0	2	0
1997	14-0	6	3	1	7	1
<u>1998</u>	8-1	2	0	0	0	0
Total	45-7	17	7	3	17	1
Kelly I	Duffeck					
Year	GP-GS	Sh	G	Α	Р	GW
1995	18-16	6	1	0	2	0
<u>1996</u>	10-0	1	0	0	0	0
Total	28-6	7	1	0	2	0
Sama Di	-1-n					
Sara Di Year	unlap GP-GS	Sh	G	А	Р	GW
<u>2000</u>	1-0	0	0	0	0	0
Total	1-0	0	0	0	0	0
	r Dyche	21	2			
Year	GP-GS	Sh	G	A	P	GW
1998	11-3	2 0	1 0	0	2 0	1 0
1999 2000	1-0 17-5	0 5	0	0	0	0
2000	23-23	13	1	5	13	1
Total	52-31	20	3	5	17	2
Lizzie l		~1	2		-	
Year	GP-GS 17-9	Sh	G	A 2	P	GW
<u>1995</u> Total	17-9 17-9	8 8	1	2	4	0
10	1/->		-	-	•	v
Maren	Vik Edvaro	dsen				
Year	GP-GS	Sh	G	А	Р	GW
1998	20-8	33	8	2	18	1
1999 2000	20-20 23-0	30 24	9 5	3 4	21 14	4 1
2000 2001	23-0 24-23	24 50	5	4 10	14 22	1 0
Total	87-51	137	28	19	75	6
Marte	Vik Edvard					
Year	GP-GS	Sh	G	Α	Р	GW
1998	20-2	23	3	1	7	0
1999 2000	20-20	35 56	4	3	11	0 2
2000 2001	24-24 13-13	56 18	5 1	4 3	14 5	2
Total	77 <b>-59</b>	132	13	11	37	3
		-			-	
	Edwards					
Year	GP-GS	Sh	G	Α	Р	GW
2006	26-25	13	1	8	10	1
2007 2008	27-27 17-12	15 14	3 1	3 1	9 3	0 0
2008	25-25	46	5	8	18	1
Total	95-89	88	10	20	40	2
Alli Fei		01	~		2	
Year 2002	GP-GS	Sh	G	A 1	P 2	GW
2002 2003	23-0 21-1	8 3	1 1	1	3 2	1 0
2003	16-3	7	1	0	2	0
2001	13-1	11	3	0	6	0
Total	73-5	29	6	1	13	1

Daniell	e Foard					
Year	GP-GS	Sh	G	А	Р	GW
1997	19-12	3	0	1	1	0
1998	17-9	6	0	1	1	0
1999 2000	8-8 4-1	1	0	0	0	0
Total	48-30	10	0	2	2	0
Ashlee	Fontes					
Year	GP-GS	Sh	G	Α	Р	GW
1999	12-0	0	0	0	0	0
2000 2001	24-24 24-17	0	0	0	0	0
2001	23-22	2	0	0	0	0
Total	83-63	4	0	0	1	0
Jill For						
Year	GP-GS	Sh	G	A	Р	GW
1997 1998	20-18	31	5 5	1	11	1
Total	21-20 41-38	44 75	10	1	10 11	1
Total	11 50	,,,	10	-	••	•
Leah G	allegos					
Year	GP-GS	Sh	G	Α	Р	GW
2002	23-4	64	7	7	21	3
2003	26-26	109	18	3	39	7
<u>2004</u> Total	11-11 60-41	24 197	3 28	4 14	10 70	<u>1</u> 11
Iotai	00-41	19/	20	14	/0	11
Shane (	Gallo					
Year	GP-GS	Sh	G	Α	Р	GW
2001	12-0	2	0	1	1	0
Total	12-0	2	0	1	1	0
Jenny (	<b>Carcia</b>					
Year	GP-GS	Sh	G	Α	Р	GW
2000	20-0	4	0	0	0	0
2001	24-12	15	3	0	6	0
2002	23-23	23	0	2	2	0
2002				4	-	<u>v</u> .
2002 Total	67-35	42	3	2	8	0
Total	67-35		3			
Total Ashley	67-35 Gascoigne	42		2	8	0
Total	67-35		3 G 0			
Total Ashley Year	67-35 Gascoigne GP-GS	42 Sh	G	2 A	8 P	0 GW
Total Ashley Year 1999 Total	67-35 Gascoigne GP-GS <u>5-0</u> <b>5-0</b>	<b>42</b> <b>Sh</b> 0	<b>G</b> 0	2 A 0	8 P 0	0 GW <u>0</u>
Total Ashley Year 1999 Total Tori Ge	67-35 Gascoigne GP-GS <u>5-0</u> 5-0 sorge	42 Sh 0 0	G 0 0	2 A 0 0	8 P 0 0	0 GW 0 0
Total Ashley Year 1999 Total Tori Ge Year	67-35 Gascoigne GP-GS 5-0 5-0 5-0 sorge GP-GS	42 Sh 0 Sh	G 0 0 G	2 A 0 0 A	8 P 0 0	0 GW 0 0 GW
Total Ashley Year 1999 Total Tori Ge Year 2000	67-35 Gascoigne GP-GS 5-0 5-0 5-0 sorge GP-GS 18-3	42 Sh 0 0 Sh 1	G 0 G 0	2 A 0 0 A 0	8 P 0 0 P 0	0 GW 0 GW 0
Total Ashley Year 1999 Total Tori Ge Year	67-35 Gascoigne GP-GS 5-0 5-0 5-0 sorge GP-GS	42 Sh 0 Sh	G 0 0 G	2 A 0 0 A	8 P 0 0	0 GW 0 0 GW
Total Ashley Year 1999 Total Total Year 2000 2002	67-35 Gascoigne GP-GS 5-0 5-0 5-0 corge GP-GS 18-3 18-11	<b>42</b> <b>Sh</b> 0 <b>0</b> <b>Sh</b> 1 2	<b>G</b> 0 <b>G</b> 0 1	2 A 0 0 A 0 0	8 P 0 0 P 0 2	0 GW 0 0 GW 0 0
Total Ashley Year 1999 Total Total 2000 2002 Total Libby C	67-35 Gascoigne GP-GS 5-0 5-0 5-0 6P-GS 18-3 18-11 36-4 Gianeskis	<b>42</b> <b>Sh</b> 0 <b>0</b> <b>Sh</b> 1 2 <b>3</b>	G 0 G 1 1	2 A 0 0 A 0 0 0 0	8 P 0 0 P 0 2 2 2	0 GW 0 GW 0 0 0
Total Ashley Year 1999 Total Total 2000 2002 Total Libby C Year	67-35 Gascoigne GP-GS 5-0 5-0 sorge GP-GS 18-3 18-11 36-4 Gianeskis GP-GS	<b>42</b> <b>Sh</b> 0 <b>0</b> <b>Sh</b> 1 2 <b>3</b> <b>Sh</b>	G 0 0 G 1 1 G	2 A 0 0 A 0 A	8 P 0 0 P 0 2 2 2 P	0 GW 0 0 0 0 0 0 0 0 0 0 0 0 0 0
Total Ashley Year 1999 Total Total Z000 2002 Total Libby C Year 2004	67-35 Gascoigne GP-GS 5-0 5-0 sorge GP-GS 18-3 18-11 36-4 Sianeskis GP-GS 19-4	<b>42</b> <b>Sh</b> 0 <b>C</b> <b>C</b> <b>C</b> <b>C</b> <b>C</b> <b>C</b> <b>C</b> <b>C</b>	G 0 0 G 0 1 1 G 0	2 A 0 0 A 0 0 0 A 1	8 P 0 0 2 2 2 P 1	0 GW 0 0 0 0 0 0 0 0 0 0 0 0 0 0
Total           Ashley           1999           Total           Tori Ge           2000           2002           Total           Libby C           Year           2004           2005	67-35 Gascoigne GP-GS 5-0 5-0 5-0 5-0 8-3 18-11 36-4 GP-GS 19-4 19-4 19-5	42 Sh 0 Sh 1 2 3 Sh 2 6	G 0 0 1 1 G 0 0 0 0	2 A 0 0 0 0 0 0 0 A 1 1	8 P 0 0 2 2 2 P 1 1	0 GW 0 0 0 0 0 0 0 0 0 0 0 0
Total           Ashley           Year           1999           Total           Total           2000           2002           Total           Libby C           Year           2004           2005           2006	67-35 Gascoigne GP-GS 5-0 5-0 6P-GS 18-3 18-11 36-4 GP-GS 19-4 19-5 24-24	<b>42</b> <b>Sh</b> 0 <b>C</b> <b>C</b> <b>C</b> <b>C</b> <b>C</b> <b>C</b> <b>C</b> <b>C</b>	G 0 0 G 0 1 1 G 0	2 A 0 0 A 0 0 0 A 1	8 P 0 0 2 2 2 P 1	0 GW 0 0 0 0 0 0 0 0 1
Total           Ashley           1999           Total           Tori Ge           2000           2002           Total           Libby C           Year           2004           2005	67-35 Gascoigne GP-GS 5-0 5-0 5-0 5-0 8-3 18-11 36-4 GP-GS 19-4 19-4 19-5	42 Sh 0 0 Sh 1 2 3 Sh 2 6 3	<b>G</b> <b>0</b> <b>1</b> <b>1</b> <b>G</b> <b>0</b> <b>0</b> <b>1</b> <b>1</b> <b>1</b> <b>1</b> <b>1</b> <b>1</b> <b>1</b> <b>1</b>	2 A 0 0 A 0 0 0 0 0 0 0 0 0 0 0 0 0 0 0	8 P 0 0 P 0 2 2 P 1 1 2	0 GW 0 0 0 0 0 0 0 0 0 0 0 0
Total           Ashley           Year           1999           Total           Tori Ge           2000           2002           Total           Libby C           Year           2004           2005           2006           2007           Total	67-35 Gascoigne GP-GS 5-0 5-0 807 GP-GS 18-3 18-3 18-3 18-3 18-3 18-3 18-3 18-3	42 Sh 0 0 Sh 1 2 3 Sh 2 6 3 0	<b>G</b> <b>0</b> <b>0</b> <b>1</b> <b>1</b> <b>1</b> <b>6</b> <b>0</b> <b>0</b> <b>1</b> <b>0</b> <b>1</b> <b>0</b>	2 A 0 0 A 0 0 0 0 A 1 1 0 0 0	8 P 0 0 2 2 2 P 1 1 2 0	0 GW 0 0 0 0 0 0 0 0 0 1 0
Total           Ashley Year           1999           Total           Tori Ge Year           2000           2002           Total           Libby C           2004           2005           2006           2007           Total	67-35 Gascoigne GP-GS 5-0 5-0 8-3 18-11 36-4 GP-GS 19-4 19-5 24-24 27-27 89-60 a Green	42 Sh 0 0 Sh 1 2 3 Sh 2 6 3 0 11	G 0 0 1 1 1 G 0 0 1 0 1 1	2 A 0 0 0 0 0 A 1 1 0 0 2	8 P 0 0 2 2 2 P 1 1 2 0 4	0 GW 0 0 0 0 0 0 0 1 0 1
Total Ashley Year 1999 Total Total 2002 Total Libby C Year 2004 2005 2006 2007 Total Ramad	67-35 Gascoigne GP-GS 5-0 5-0 18-3 18-11 36-4 GP-GS 19-4 19-5 24-24 27-27 89-60 a Green GP-GS	42 Sh 0 0 Sh 1 2 3 Sh 2 6 3 0 11 Sh	G 0 0 1 1 1 0 0 0 1 1 0 0 1 1 0 0 0	2 A 0 0 0 0 0 0 0 0 0 0 0 0 0	8 P 0 0 2 2 2 P 1 1 2 0 4 P	0 GW 0 0 0 0 0 0 0 0 0 0 1 0 0 1 0 0 0 0 0
Total           Ashley Year           1999           Total           Tori Ge Year           2000           2002           Total           Libby C           2004           2005           2006           2007           Total	67-35 Gascoigne GP-GS 5-0 5-0 8-3 18-11 36-4 GP-GS 19-4 19-5 24-24 27-27 89-60 a Green	42 Sh 0 0 Sh 1 2 3 Sh 2 6 3 0 11	G 0 0 1 1 1 G 0 0 1 0 1 1	2 A 0 0 0 0 0 A 1 1 0 0 2	8 P 0 0 2 2 2 P 1 1 2 0 4	0 GW 0 0 0 0 0 0 0 1 0 1
Total           Ashley Year           1999           Total           Tori Ge           2000           2002           Total           Libby C           2005           2006           2007           Total	67-35 Gascoigne GP-GS 5-0 5-0 corge GP-GS 18-3 18-11 36-4 GP-GS 19-4 19-5 24-24 27-27 89-60 a Green GP-GS 11-0	42 Sh 0 0 Sh 1 2 6 3 0 11 Sh 3	G 0 0 1 1 1 G 0 0 0 1 1 0 0 1 1 0 1 1	2 A 0 0 0 0 0 0 0 0 0 0 0 0 0	8 P 0 0 2 2 2 P 1 1 2 0 4 P 2 2 2 2 2 2 2 2 2 2 2 2 2	0 GW 0 0 0 0 0 0 0 1 1 GW 0 0 0 0 0 0 0 0 0 0 0 0 0
Total           Ashley Year           1999           Total           Tori Ge           2000           2002           Total           Libby C           2005           2006           2007           Total	67-35 Gascoigne GP-GS 5-0 5-0 60 60 60 60 60 60 60 60 60 6	42 Sh 0 0 Sh 1 2 3 Sh 2 6 3 0 11 Sh 3 3	G 0 0 1 1 1 G 0 0 0 1 1 0 1 1 1	2 A 0 0 0 0 0 0 0 0 0 2 A 0 0 0 2 0 0 0 0 0 0 0 0 0 0 0 0 0	8 P 0 2 2 2 P 1 1 2 0 0 4 4 P 2 2	0 GW 0 0 0 0 0 0 0 1 1 GW 0 0 0 1 0 0 0 0 0 0 0 0 0 0 0 0 0
Total Ashley Year 1999 Total Zoo2 Total Libby C Year 2004 2005 2006 2007 Total Amand Year 1999 Total Erin Gu	67-35 Gascoigne GP-GS 5-0 5-0 5-0 18-3 18-11 36-4 GP-GS 19-4 19-4 19-5 24-24 27-27 89-60 a Green GP-GS 11-0 11-0 timsley GP-GS	42 Sh 0 0 0 Sh 1 2 3 3 Sh 3 Sh 3 Sh	G 0 0 1 1 1 6 0 0 0 1 1 0 1 1 6 G 1 1 1 6 G	2 A 0 0 0 0 0 0 0 0 0 2 2 A 0 0 0 0 0 0	8 P 0 2 2 P 1 1 2 0 4 P 2 2 P P 2 P P P P P P P P P P P P P	0 GW 0 0 0 0 0 0 0 1 0 0 1 0 0 0 0 0 0 0 0 0 0 0 0 0
Total           Ashley Year           1999           Total           Zoora           2000           Total           Libby O           2004           2005           2006           2007           Total           Amand Year           1999           Total           Erin Ga           Year           1996	67-35 Gascoigne GP-GS 5-0 5-0 6P-GS 18-3 18-11 36-4 GP-GS 19-4 19-5 24-24 27-27 89-60 a Green GP-GS 11-0 11-0 timsley GP-GS 16-12	42 Sh 0 0 Sh 1 2 3 Sh 2 6 3 0 11 11 Sh 3 3 Sh 25	G 0 0 1 1 1 0 0 1 1 0 1 1 0 1 1 0 1 1 0 4	2 A 0 0 0 A 1 1 1 0 0 0 2 A 0 0 0 A 4 4	8 P 0 2 2 2 P 1 1 2 0 4 P 2 2 P 1 1 2 0 4 P 2 2 P 1 1 2 0 4 P P 1 2 2 2 P P 1 1 2 2 2 2 P P 1 1 2 2 2 2 2 2 2 2 2 2 2 2 2	0 GW 0 0 0 0 0 0 0 0 1 0 0 1 0 0 0 0 0 0 0 0 0 0 0 0 0
Total           Ashley           Year           1999           Total           Tori Ge           2000           2002           Total           Libby C           Year           2004           2005           2006           2007           Total           Amand           Year           1999           Total           Amand           Year           1999           Total           Erin Gi           Year           1996           1997	67-35 Gascoigne GP-GS 5-0 5-0 5-0 60 60 60 60 60 60 60 60 60 6	42 Sh 0 0 Sh 1 2 3 Sh 2 6 3 0 11 11 Sh 3 Sh 2 5 15 15	G 0 0 1 1 1 G G 4 3	2 A 0 0 0 0 0 0 0 2 A 4 0 0 0 0 2 A 4 1	8 P 0 2 2 2 P 1 1 2 0 4 P 2 2 P 1 1 2 0 4 P 2 2 2 P 1 1 2 2 2 P 1 1 2 2 2 2 P 1 1 2 2 2 2 2 2 2 2 2 2 2 2 2	0 GW 0 0 0 0 0 0 0 0 0 1 0 0 0 0 0 0 0 0 0 0 0 0 0
Total           Ashley Year           1999           Total           Zoora           2000           Total           Libby O           2004           2005           2006           2007           Total           Amand Year           1999           Total           Erin Ga           Year           1996	67-35 Gascoigne GP-GS 5-0 5-0 6P-GS 18-3 18-11 36-4 GP-GS 19-4 19-5 24-24 27-27 89-60 a Green GP-GS 11-0 11-0 timsley GP-GS 16-12	42 Sh 0 0 0 Sh 1 2 3 Sh 2 6 3 0 11 11 Sh 3 3 Sh 25	G 0 0 1 1 1 0 0 1 1 0 1 1 0 1 1 0 1 1 0 4	2 A 0 0 0 A 1 1 1 0 0 0 2 A 0 0 0 A 4 4	8 P 0 2 2 2 P 1 1 2 0 4 P 2 2 P 1 1 2 0 4 P 2 2 P 1 1 2 0 4 P P 1 2 2 2 P P 1 1 2 2 2 2 P P 1 1 2 2 2 2 2 2 2 2 2 2 2 2 2	0 GW 0 0 0 0 0 0 0 0 1 0 0 1 0 0 0 0 0 0 0 0 0 0 0 0 0
Total           Ashley           Year           1999           Total           Tori Ge           2000           2002           Total           Libby Q           Year           2006           2007           Total           Amand           Year           1999           Total           Erin Ge           Year           1999           Total	67-35 Gascoigne GP-GS 5-0 5-0 5-0 60 60 60 60 60 60 60 60 60 6	42 Sh 0 0 Sh 1 2 3 Sh 2 6 3 0 11 11 Sh 3 Sh 2 5 15 15	G 0 0 1 1 1 G G 4 3	2 A 0 0 0 0 0 0 0 2 A 4 0 0 0 0 2 A 4 1	8 P 0 2 2 2 P 1 1 2 0 4 P 2 2 P 1 1 2 0 4 P 2 2 2 P 1 1 2 2 2 P 1 1 2 2 2 2 P 1 1 2 2 2 2 2 2 2 2 2 2 2 2 2	0 GW 0 0 0 0 0 0 0 0 0 1 0 0 0 0 0 0 0 0 0 0 0 0 0
Total           Ashley           Year           1999           Total           Tori Ge           2000           2002           Total           Libby Q           Year           2006           2007           Total           Amand           Year           1999           Total           Erin Ge           Year           1999           Total	67-35 Gascoigne GP-GS 5-0 5-0 GP-GS 18-3 18-11 36-4 GP-GS 19-4 19-5 24-24 27-27 89-60 a Green GP-GS 11-0 11-0 11-0 conselection GP-GS 10-6 26-18 Hallberg GP-GS	42 Sh 0 0 0 Sh 1 2 3 Sh 2 6 3 0 11 11 Sh 3 3 Sh 25 15 40 Sh	G 0 0 1 1 1 G G 4 3	2 A 0 0 0 0 0 0 0 2 A 4 0 0 0 0 2 A 4 1	8 P 0 2 2 2 P 1 1 2 0 4 P 2 2 P 1 1 2 0 4 P 2 2 2 P 1 1 2 2 2 P 1 1 2 2 2 2 P 1 1 2 2 2 2 2 2 2 2 2 2 2 2 2	0 GW 0 0 0 0 0 0 0 0 0 1 0 0 0 0 0 0 0 0 0 0 0 0 0
Total Ashley Year 1999 Total Toti Ge Year 2002 Total Libby C Year 2004 2005 2006 2007 Total Amand Year 1999 Total Erin Ge Year 1999 Total	67-35 Gascoigne GP-GS 5-0 5-0 5-0 18-3 18-31 36-4 GP-GS 19-4 19-4 19-5 24-24 27-27 89-60 a Green GP-GS 11-0 11-0 timsley GP-GS 10-6 26-18 Hallberg	42 Sh 0 0 Sh 1 2 3 Sh 2 6 3 0 11 11 Sh 3 3 Sh 25 15 40	G 0 0 1 1 1 G 0 0 1 0 1 0 1 1 0 0 1 1 1 0 0 1 1 1 1	2 A 0 0 0 A 1 1 0 0 2 A 0 0 A 4 1 5	8 P 0 0 2 2 2 P 1 1 2 0 4 P 2 2 P 1 1 2 0 4 P 1 2 2 0 0 4 P 1 2 2 7 1 1 2 0 0 1 1 2 2 1 1 2 2 2 2 2 2 2 2 2 2 2 2 2	0 GW 0 0 0 0 0 0 0 1 1 GW 0 0 0 1 1 GW 2 1 3

SEMINOLES

#### Seminole CCER

# **ALL-TIME CAREER PLAYER STATS**

Р GW

Р GW

P GW

P GW

P GW

P GW 

P GW

P GW 2

P GW 

P GW 12 1

P GW

P GW

41 3

- 0 

Ashley	Halton						Janine	Lauraia			
Year	GP-GS	Sh	G	А	Р	GW	Year	GP-GS	Sh	G	А
1997	19-5	10	1	1	3	<b>Gw</b> 0	1995	19-19	5	3	1
1997	19-3	8	0	0	0	0	1995	20-20	15	0	1
	10-2	9	3	2	8	2	1996		15	0	1
1999		7	5 1	2	8 4		1997	18-5	1	0	
<u>2000</u>	24-21					0		21-19			0
Total	78-40	34	5	5	15	2	Total	78-63	21	3	3
	Hogan						Erica I				
Year	GP-GS	Sh	G	Α	Р	GW	Year	GP-GS	Sh	G	Α
1995	11-1	5	- 0	0	- 0	0	2002	21-0	27	4	- 0
1996	19-5	13	3	1	7	1	2003	5-0	1	0	- 0
1997	4-0	0	0	0	0	0	Total	26-0	28	4	0
Total	34-6	18	3	1	7	1					
17.11 T	I.C						Rachel		<b>C1</b>	C	
Kelly I			~			0.00	Year	GP-GS	Sh	G	A
Year	GP-GS	Sh	G	A	Р	GW	2007	23-0	11	4	3
1995	19-11	12	1	2	4	1	2008	23-10	31	3	6
1996	13-0	9	2	0	4	0	2009	24-21	36	5	2
Total	32-11	21	3	2	8	1	<u>2010</u> Total	19-15 <b>89-46</b>	<u>12</u> 90	3 15	4
Breezy	Нирр						Iotai	07-10	70	1)	1)
Year	GP-GS	Sh	G	Α	Р	GW	Katie I	unn			
2009	22-1	18	2	1	5	0	Year	GP-GS	Sh	G	Α
2010	23-9	38	5	2	12	1	1995	19-12	38	6	2
Total	45-10	56	7	3	17	1	1996	18-7	22	4	2
101	19 10	50		5	- /	-	1997	5-1	1	0	0
Gina I	acovella						Total	42-20	61	10	4
Year	GP-GS	Sh	G	А	Р	GW	Iotai	12-20	01	10	
1999	18-9	17	0	7	9	1	Lauren	Lynch			
Total	18-9	17	0	7	9	1	Year	GP-GS	Sh	G	A
Iotai	10-9	1/	U	/	,	1	1995	19-12	38	6	2
Iraia It							1995	19-12	22	4	2
Year	GP-GS	Sh	G	А	Р	GW	1996	20-16	13	4	4
2006	23-16	27	1	4	6	0	<u>1998</u>	21-19	20	4	3
Total	23-16	27	1	4	6	0	Total	78-64	93	14	11
Kim Jo	hnson						Brittne	y Marriott			
Year	GP-GS	Sh	G	А	Р	GW	Year	GP-GS	Sh	G	А
1998	0-0	0	0	0	0	0	2006	5-0	4	1	0
Total	0-0	0	0	0	0	0	Total	<u>5-0</u>	4	1	0
Meredi	ith Jones						Trish N				
Year	GP-GS	Sh	G	Α	Р	GW	Year	GP-GS	Sh	G	Α
1999	18-6	4	1	0	2	0	<u>1999</u>	5-0	1	0	- 0
2000	24-24	8	- 0	4	4	0	Total	5-0	1	0	0
2001	24-9	10	1	2	4	0					
2002	23-22	19	1	1	3	0	Kasey	McCall			
Total	89-61	41	3	7	13	0	Year	GP-GS	Sh	G	Α
							1996	19-18	38	9	6
Mariss	a Kazbour						1997	12-7	16	1	0
Year	GP-GS	Sh	G	Α	Р	GW	Total	31-25	54	10	6
2007	27-19	18	3	5	11	0					
2008	21-6	17	4	3	11	1	Rachel	McDowell	I		
2009	23-7	15	1	3	5	1	Year	GP-GS	Sh	G	Α
Total	71-32	50	8	11	27	2	2003	26-2	5	1	2
	/		-		_,	_	2004	16-10	10	1	2
Eirin K	Tenna						2005	11-1	2	0	0
Year	GP-GS	Sh	G	Α	Р	GW	Total	53-13	17	2	4
2010	19-2	7	0	1	1	0	Iotai	55-15	1/	-	•
Total	19-2	7	0	1	1	0	Kelly M	AcGrath			
		,	-	-	-	-	Year	GP-GS	Sh	G	А
Selin K	Turalay						1995	18-11	14	5	2
Year	GP-GS	Sh	G	А	Р	GW	Total	18-11	14	5	2
2005	24-23	94	16	9	41	6	IUtai	10-11	14	,	2
2005	24-23	108	13	3	29	5	Niki M	( <b>!</b>			
	<u>50-24</u>	142	29	12	70	11	Year	GP-GS	Sh	G	
Total	JU-1/	142	29	12	/0	11	2010	GP-GS 5-1	<b>3n</b> 2	0	A 0
C	r						-				
	Lademann	C1	C		n	CIVI	Total	5-1	2	0	0
Year	GP-GS	Sh	G	A	Р	GW					
2007	10-0	3	1	0	2	0	•	Aurphy	~	~	
Total	10-0	3	1	0	2	0	Year	GP-GS	Sh	G	A
							1997	20-13	26	3	6
Julie L							1998	21-4	28	4	2
Year	GP-GS	Sh	G	Α	Р	GW	1999	20-19	28	6	7
2008	9-1	4	1	1	3	0	2000	24-6	20	2	2
Total	9-1	4	1	1	3	0	Total	85-42	102	14	11
2008	9-1	4	1	1	3	0	2000	24-6	20	2	

PaizeCP-CSShGAPGW20053-020000Total3-020000MettyNNNNN20517-1500000199517-1500000199711-00000019981-10000019981-10000010911100000109212-2310000101024-245098265102124-245098265102524-245098265102624-245098265102824-245098265102970033111199519-193133111199519-193133111199517-1223361211199517-1223361211199517-120000001020118-100000019997-000			_	- 1	- 5	-					
YearGP-GSShGAPGW20053-020000Total3-020000MollyVVVVVVYarGP-GSShGAPGW199517-15000000199618-7100000199711-000000019981-1000000109711-0000000109314-7-23100000200524-24509826570tal24-245098265109519-193163151199519-193163151199519-1931616484199517-122336100199620-20313391199717-122336121199821-202000000200011-1000000200113-1000000200413-070<	D . 1										
20053-020000Total3-020000Molly NerNet in the integral integ	•		61	c		п	CW				
Total3.02.0.0.0.0.Molly VearGP-GSShGAPGW199517-1500000199618-710000199711-00000019981-100000Total47-23100000ViarGP-GSShGAPGW200524-245098265Total24-2450982651199519-193163151199519-1931616164841199519-1931616164844199519-1931616164844199519-202344121199620-203133900199717-12233616164819997-0000000100118-1000000200118-1000000200118-1000000200118-1000000 </td <td></td> <td></td> <td></td> <td>~</td> <td></td> <td></td> <td></td>				~							
Molly UseVeraGP-GSShGAPGW199517-1500000199618-710000199711-00000019981-10000019981-100000Total47-2310000Viola UseShGAPGW200524-245098265Total24-245098265Attal24-245098265Attal24-245098265101924-245098265102024-245098265103124-245098265103221-202344121199519-19313391199717-122336121199821-20234412119997-000000100118-100000100118-100000100316-17011019997-0											
YearGP-GSShGAPGW199517-1500000199618-710000199711-000000Total47-2310000Total47-2310000ViolaCberecht98265Total24-245098265Total24-245098265Alexan-trSshGAPGW199519-193163151199620-20313391199717-122336121199821-202344121199821-202344121199717-122336121199821-20234412110017/7.71108161616484419997-0000000200118-1000000200118-1000000200118-1000000200118-100000 <td>10111</td> <td>50</td> <td>-</td> <td>Ū</td> <td>Ū</td> <td>Ŭ</td> <td>Ŭ</td>	10111	50	-	Ū	Ū	Ŭ	Ŭ				
1995       17-15       0       0       0       0         1996       18-7       1       0       0       0       0         1997       11-0       0       0       0       0       0         1998       1-1       0       0       0       0       0         Total       47-23       1       0       0       0       0         Viols C/Ebrecht       50       9       8       26       5         Total       24-24       50       9       8       26       5         Alexambra Osorio       7       8       3       15       1         1995       19-19       31       3       3       9       1         1997       17-12       23       4       4       12       1         1998       21-20       23       4       4       12       1         1997       17-12       23       3       6       12       1         1997       70       0       0       0       0       0         2000       11       0       0       0       0       0       0	Molly N	lye									
199618-710000011-000000012981-10000012981-100000Total47-2310000ViaCiberchtVV00524-245098265Total24-2450982655AlexantraOsrio98265VearGP-GSShGAPGW199519-193163391199620-202344121199717-122336APGW19997-71081616484ChristyPeacockV0000200118-1000000200118-1000000200118-1000000200118-1000000200118-100110200323-62671151200413-070110200523-624711292004 </td <td>Year</td> <td>GP-GS</td> <td>Sh</td> <td>G</td> <td>Α</td> <td>Р</td> <td>GW</td>	Year	GP-GS	Sh	G	Α	Р	GW				
1997       11-0       0       0       0       0       0         1998       1-1       0       0       0       0       0         Total       47-23       1       0       0       0       0         Viola C-brecht       5       5       5       5       5       5         Total       24-24       50       9       8       26       5         Acar       GP-GS       Sh       G       A       P       GW         1995       19-19       31       6       3       15       1         1996       20-20       31       3       3       9       1         1997       17-12       23       4       4       12       1         1998       7-7<1											
1998       1-1       0       0       0       0         Total       47-23       1       0       0       0       0         Viola Odebrecht       Sh       G       A       P       GW         2005       24-24       50       9       8       26       5         Total       24-24       50       9       8       26       5         Alexandra Osorio       Year       GP-GS       Sh       G       A       P       GW         1995       19-19       31       6       3       15       1         1996       20-20       31       3       3       9       1         1997       17-12       23       4       4       12       1         1998       21-20       23       4       4       12       1         Total       77-71       108       16       16       48       4         Christy Peacock       Year       GP-GS       Sh       G       A       P       GW         2000       11-1       0       0       0       0       0       0         2001       14       8											
Total         47-23         1         0         0         0         0           Viola         Cerecht         Sh         G         A         P         GW           2005         24-24         50         9         8         26         5           Total         24-24         50         9         8         26         5           Alexantro Osorio         Vear         GP-GS         Sh         G         A         P         GW           1995         19-19         31         6         3         15         1           1995         21-20         23         4         4         12         1           1997         17-12         23         3         6         12         1           1998         21-20         23         4         4         12         1           1001         77-71         108         16         16         48         44           1000         0         0         0         0         0         0           2001         18-1         0         0         1         1         0           2004         13-0         7											
Viola         Useam         GP-GS         Sh         G         A         P         GW           2005         24-24         50         9         8         26         5           Total         24-24         50         9         8         26         5           Alexametric         Sate         6         A         P         GW           1995         19-19         31         6         3         15         1           1995         19-19         31         3         3         6         12         1           1996         20-20         31         3         3         6         12         1           1997         17-12         23         4         4         12         1           1998         21-20         23         4         4         12         1           1991         7-0         0         0         0         0         0         0           2001         18-1         0         0         0         0         0         0           2001         18-1         0         0         0         0         0         0											
Year         GP-GS         Sh         G         A         P         GW           2005         24-24         50         9         8         26         5           Total         24-24         50         9         8         26         5           Total         24-24         50         9         8         26         5           Alexan-Larred Corrio         Sh         G         A         P         GW           1995         19-19         31         6         3         15         1           1996         20-20         31         3         3         9         1           1998         21-20         23         4         4         12         1           1998         77-71         108         16         16         48         4           1999         7-0         0         0         0         0         0         0           2001         18-1         0         0         0         0         0         0         0           2001         18-1         0         0         0         0         0         0           2004         15-0 </td <td></td> <td>-, -0</td> <td></td> <td></td> <td></td> <td></td> <td></td>		-, -0									
2005         24-24         50         9         8         26         5           Total         24-24         50         9         8         26         5           Alexan-rosorio	Viola O	debrecht									
Total         24-24         50         9         8         26         5           Alexart         GP-GS         Sh         G         A         P         GW           Year         GP-GS         Sh         G         A         P         GW           1995         19-19         31         6         3         15         1           1996         20-20         31         3         3         9         1           1997         17-12         23         4         4         12         1           1998         21-20         23         4         4         12         1           1998         71-71         108         16         16         48         44           Christy Peacock         Y         W         0         0         0         0           2000         18-1         0         0         0         0         0         0           2001         18-1         0         0         1         1         0         0           2004         13-0         7         0         1         1         0         0         0         0											
Alexantri Osorio         Year         GP-GS         Sh         G         A         P         GW           1995         19-19         31         3         3         9         1           1997         17-12         23         3         6         12         1           1998         21-20         23         4         4         12         1           1998         21-20         23         4         4         12         1           1998         21-20         23         4         4         12         1           1998         21-20         0         4         4         12         1           1999         7-0         0         0         0         0         0           2000         11-1         0         0         0         0         0           2011         18-1         0         0         0         0         0         0           2014         13-0         7         0         1         1         0         0         0         0           2005         23-6         26         7         1         1         1         0         <											
Year         GP-GS         Sh         G         A         P         GW           1995         19-19         31         6         3         15         1           1996         20-20         31         3         3         9         1           1997         17-12         23         4         4         12         1           1998         21-20         23         4         4         12         1           1998         70-71         108         16         16         48         4           Christy Peacock	lotal	24-24	50	9	8	26	5				
Year         GP-GS         Sh         G         A         P         GW           1995         19-19         31         6         3         15         1           1996         20-20         31         3         3         9         1           1997         17-12         23         4         4         12         1           1998         21-20         23         4         4         12         1           1998         70-71         108         16         16         48         4           Christy Peacock	Alexandra Osorio										
1995       19-19       31       6       3       15       1         1996       20-20       31       3       3       9       1         1997       17-12       23       3       6       12       1         1998       21-20       23       4       4       12       1         1998       21-20       23       4       4       12       1         Total       77-71       108       16       16       48       4         Christy Peacock:			Sh	G	А	Р	GW				
1997       17-12       23       3       6       12       1         1998       21-20       23       4       4       12       1         Total       77-71       108       16       16       48       4         Christy Peacock       Vear       GP-GS       Sh       G       A       P       GW         1999       7-0       0       0       0       0       0       0         2000       11-1       0       0       0       0       0       0         2001       18-1       0       0       0       0       0       0         10tal       36-2       0       0       1       1       0       0         2004       13-0       7       0       1       1       0       1       1       1	1995	19-19	31	6	3	15	1				
1998       21-20       23       4       4       12       1         Total       77-71       108       16       16       48       4         Christy Peacock       Year       GP-GS       Sh       G       A       P       GW         1999       7-0       0       0       0       0       0       0         2000       11-1       0       0       0       0       0       0         2001       18-1       0       0       0       0       0       0         1011       36-2       0       0       1       1       0       0         2004       13-0       7       0       1       1       0 <td>1996</td> <td></td> <td>31</td> <td>3</td> <td>3</td> <td></td> <td>1</td>	1996		31	3	3		1				
Total         77-71         108         16         16         48         4           Christy Peacock         Far         GP-GS         Sh         G         A         P         GW           1999         7.0         0         0         0         0         0         0         0           2000         11-1         0         0         0         0         0         0         0           2001         18-1         0         0         0         0         0         0         0           Total         36-2         0         0         0         0         0         0           2001         18-1         0         0         1         1         0         0           2004         13-0         7         0         1         1         0         0         0         0         0           2005         23-6         26         7         1         1         0         1         1         0         1         1         0         1         0         1         1         2         6         GW         0         0         0         0         0         0											
Christy Peacock         Year         GP-GS         Sh         G         A         P         GW           1999         7-0         0         0         0         0         0         0           2000         11-1         0         0         0         0         0         0           2001         18-1         0         0         0         0         0         0           Total         36-2         0         0         0         0         0         0           Vear         GP-GS         Sh         G         A         P         GW           2004         13-0         7         0         1         1         0           2005         23-6         26         7         1         15         1           2006         19-4         8         0         1         1         0           2007         27-23         17         3         1         7         1           Total         82-33         60         10         4         24         24           1996         20-0         0         0         0         0         0           f											
Year         GP-GS         Sh         G         A         P         GW           1999         7.0         0         0         0         0         0         0           2000         11-1         0         0         0         0         0         0           2001         18-1         0         0         0         0         0         0         0           Total         36-2         0         0         0         0         0         0         0           Holly E-tzer         -         -         0         1         1         0         0           2004         13-0         7         0         1         1         0         0           2005         23-6         26         7         1         1         0	Total	77-71	108	16	16	48	4				
Year         GP-GS         Sh         G         A         P         GW           1999         7.0         0         0         0         0         0         0           2000         11-1         0         0         0         0         0         0           2001         18-1         0         0         0         0         0         0         0           Total         36-2         0         0         0         0         0         0         0           Holly E-tzer         -         -         0         1         1         0         0           2004         13-0         7         0         1         1         0         0           2005         23-6         26         7         1         1         0	Christy	Peacock									
1999       7-0       0       0       0       0       0         2000       11-1       0       0       0       0       0         2001       18-1       0       0       0       0       0         Total       36-2       0       0       0       0       0         Holly Peltzer			Sh	G	А	Р	GW				
2001         18-1         0         0         0         0         0         0           Total         36-2         0         0         0         0         0         0         0           Holly Petzer         Year         GP-GS         Sh         G         A         P         GW           2004         13-0         7         0         1         1         0           2005         23-6         26         7         1         15         1           2006         19-4         8         0         1         1         0           2007         27-23         17         3         1         7         1           Total         82-33         60         10         4         24         2           Kelley Pole	1999		0	0	0	0	0				
Total $36-2$ $0$ $0$ $0$ $0$ $0$ Holly Petzer       Year       GP-GS       Sh       G $A$ $P$ GW         2004       13-0       7       0       1       1       0         2005       23-6       26       7       1       15       1         2006       19-4       8       0       1       1       0         2007       27-23       17       3       1       7       1         Total $82-33$ $60$ $10$ $4$ $24$ $24$ Kear       GP-GS       Sh       G $A$ $P$ GW         1996 $20-20$ $56$ $14$ $1$ $29$ $6$ Jeast       GP-GS       Sh       G $A$ $P$ GW         1999 $2-0$ $0$ $0$ $0$ $0$ $0$ Char       GP-GS       Sh       G $A$ $P$ GW         2003 $22-2$ $5$ $0$ $0$ $0$ $0$ $0$	2000	11-1	0	0	0	0	0				
Holly E-ltzer         Year         GP-GS         Sh         G         A         P         GW           2004         13-0         7         0         1         1         0           2005         23-6         26         7         1         1         0           2007         27-23         17         3         1         7         1           Total         82-33         60         10         4         24         2           Kelley         Pole         1         1         20         6           Total         82-33         60         10         4         24         2           Kelley         Pole         56         14         1         29         6           Total         20-20         56         14         1         29         6           Jotal         20-20         56         14         1         29         6           Jotal         20-20         0         0         0         0         0           Jotal         2-0         0         0         0         0         0           Jotal         2-0         0         0         <											
Year         GP-GS         Sh         G         A         P         GW           2004         13-0         7         0         1         1         0           2005         23-6         26         7         1         15         1           2006         19-4         8         0         1         1         0           2007         27-23         17         3         1         7         1           Total         82-33         60         10         4         24         2           Kelley Pole           Year         GP-GS         Sh         G         A         P         GW           1996         20-20         56         14         1         29         6           Total         20-20         56         14         1         29         6           Jessica         Popel         Year         GP-GS         Sh         G         A         P         GW           1999         2-0         0         0         0         0         0         0           2003         22-2         5         0         0         0         0	Total	36-2	0	0	0	0	0				
Year         GP-GS         Sh         G         A         P         GW           2004         13-0         7         0         1         1         0           2005         23-6         26         7         1         15         1           2006         19-4         8         0         1         1         0           2007         27-23         17         3         1         7         1           Total         82-33         60         10         4         24         2           Kelley Pole           Year         GP-GS         Sh         G         A         P         GW           1996         20-20         56         14         1         29         6           Total         20-20         56         14         1         29         6           Jessica         Popel         Year         GP-GS         Sh         G         A         P         GW           1999         2-0         0         0         0         0         0         0           2003         22-2         5         0         0         0         0	Hally D	altra									
2004       13-0       7       0       1       1       0         2005       23-6       26       7       1       15       1         2006       19-4       8       0       1       1       0         2007       27-23       17       3       1       7       1         Total       82-33       60       10       4       24       2         Kelley Pole			Sh	G	А	Р	GW				
2005       23-6       26       7       1       15       1         2006       19-4       8       0       1       1       0         2007       27-23       17       3       1       7       1         Total       82-33       60       10       4       24       2         Kear       GP-GS       Sh       G       A       P       GW         1996       20-20       56       14       1       29       6         Total       20-20       56       14       1       29       6         Jessica       Poppel											
2007         27-23         17         3         1         7         1           Total         82-33         60         10         4         24         2           Kelley Poole           4         24         2           Kelley Poole           4         24         2           Kelley Poole           4         29         6           Total         20-20         56         14         1         29         6           Jessica Poppel           9         6         0         0         0         0           Year         GP-GS         Sh         G         A         P         GW           1999         2-0         0         0         0         0         0         0           Total         2-0         0         0         0         0         0         0         0           70tal         2-0         0         0         0         0         0         0         0         0         0         0         0         0         0         0         0         0         0         0			26	7	1	15	1				
Total         82-33         60         10         4         24         2           Kelley Poole         Year         GP-GS         Sh         G         A         P         GW           1996         20-20         56         14         1         29         6           Total         20-20         56         14         1         29         6           Jessica Poppel         -         -         0         0         0         0         0           J999         2-0         0         0         0         0         0         0         0           Total         2-0         0         0         0         0         0         0         0         0           Total         2-0         0         0         0         0         0         0         0         0           7003         22-2         5         0	2006	19-4	8	0	1	1	0				
Kelley Poole         Year         GP-GS         Sh         G         A         P         GW           1996         20-20         56         14         1         29         6           Total         20-20         56         14         1         29         6           Jessica Poppel											
Year         GP-GS         Sh         G         A         P         GW           1996         20-20         56         14         1         29         6           Total         20-20         56         14         1         29         6           Total         20-20         56         14         1         29         6           Jessica         Poppel	Total	82-33	60	10	4	24	2				
Year         GP-GS         Sh         G         A         P         GW           1996         20-20         56         14         1         29         6           Total         20-20         56         14         1         29         6           Total         20-20         56         14         1         29         6           Jessica         Poppel	Kallar I	Deala									
1996         20-20         56         14         1         29         6           Total         20-20         56         14         1         29         6           Jessica         Poppel         Sh         G         A         P         GW           1999         2-0         0         0         0         0         0         0           Total         2-0         0         0         0         0         0         0         0           Total         2-0         0         0         0         0         0         0         0           Total         2-0         0         0         0         0         0         0         0           Total         2-0         0         0         0         0         0         0           2003         22-2         5         0         0         0         0         0           2004         20-9         10         1         2         4         0         3         3         0           2004         26-13         4         0         3         3         0         20         24-13         2         <			Sh	G	А	Р	GW				
Jessica Popel         Year         GP-GS         Sh         G         A         P         GW           1999         2-0         0         0         0         0         0         0         0           Total         2-0         0         0         0         0         0         0         0           Total         2-0         5         0         0         0         0         0           2003         22-2         5         0         0         0         0         0           2004         20-9         10         1         2         4         0         3         3         0           2004         26-13         4         0         3         3         0         0         0           Jonal         64-27         26         5         6         16         1 <td< td=""><td></td><td></td><td></td><td></td><td></td><td></td><td></td></td<>											
Year         GP-GS         Sh         G         A         P         GW           1999         2-0         0         0         0         0         0         0         0           Total         2-0         0         0         0         0         0         0         0         0           Total         2-0         0         0         0         0         0         0         0         0           Total         2-0         0         0         0         0         0         0         0         0           Total         2-0         10         1         2         4         0         2005         2-2:2         5         0	Total	20-20	56	14	1	29	6				
Year         GP-GS         Sh         G         A         P         GW           1999         2-0         0         0         0         0         0         0         0           Total         2-0         0         0         0         0         0         0         0         0           Total         2-0         0         0         0         0         0         0         0         0           Total         2-0         0         0         0         0         0         0         0         0           Total         2-0         10         1         2         4         0         2005         2-2:2         5         0											
1999       2-0       0       0       0       0       0         Total       2-0       0       0       0       0       0       0       0         Total       2-0       0       0       0       0       0       0       0       0         Total       2-0       0       0       0       0       0       0       0         2003       22-2       5       0       0       0       0       0       0         2004       20-9       10       1       2       4       0       3       0         2005       16-3       7       1       1       3       0       0       0         2005       26-13       4       0       3       3       0       0       0         Jonal       64-27       26       2       6       10       0       0       0         Jonal       64-27       26       5       6       16       1       2002       23-17       32       6       5       17       1         2001       26-26       37       5       7       17       1       2004       8	-			-			~				
Total         2-0         0         0         0         0         0         0           Toby Rarck         Sh         G         A         P         GW           2003         22-2         5         0         0         0         0           2004         20-9         10         1         2         4         0           2005         16-3         7         1         1         3         0           2006         26-13         4         0         3         3         0           704         64-27         26         2         6         10         0           Jour         24-7         26         5         6         16         1           2002         23-17         32         6         5         17         1           2003         26-26         37         5         7         17         1           2004         20-20         28         6         2         14         5           Total         73-60         123         22         20         64         88           Armant Rice         E         S         0         0											
Toby Ranck           Year         GP-GS         Sh         G         A         P         GW           2003         22-2         5         0         0         0         0           2004         20-9         10         1         2         4         0           2005         16-3         7         1         1         3         0           2006         26-13         4         0         3         3         0           Total         64-27         26         2         6         10         0           Jootal         64-27         26         5         6         16         1           2001         24-7         26         5         6         16         1           2002         23-17         32         6         5         17         1           2003         26-26         37         5         7         17         1           2004         20-20         28         6         2         14         5           Total         73-60         123         22         20         64         8           Armani Rice											
Year         GP-GS         Sh         G         A         P         GW           2003         22-2         5         0         0         0         0           2004         20-9         10         1         2         4         0           2005         16-3         7         1         1         3         0           2006         26-13         4         0         3         0           Jourd         64-27         26         2         6         10         0           Jez Ratliff	10141	2-0	U	v	U	U	U				
2003       22-2       5       0       0       0       0         2004       20-9       10       1       2       4       0         2005       16-3       7       1       1       3       0         2006       26-13       4       0       3       3       0         Total       64-27       26       2       6       10       0         Jez Ratliff         2002       28-17       32       6       5       17         2002       23-17       32       6       5       17       1       2004       20-20       28       6       2       14       5         Total       73-60       123       22       20       64       8         Armani Rice           6       9       0       0         Year       GP-GS       Sh       G       A       P       GW       2004       16-1       5       0       0       0       0         Year       GP-GS       Sh       G       A       P       GW       2004       16-1       5       0       0       0 <td>Toby R</td> <td>anck</td> <td></td> <td></td> <td></td> <td></td> <td></td>	Toby R	anck									
2004       20-9       10       1       2       4       0         2005       16-3       7       1       1       3       0         2006       26-13       4       0       3       3       0         Total       64-27       26       2       6       10       0         Jez Ratliff	Year	GP-GS	Sh	G	Α	Р	GW				
2005       16-3       7       1       1       3       0         2006       26-13       4       0       3       3       0         Total       64-27       26       2       6       10       0         Jean GP-GS       Sh       G       A       P       GW         2001       24-7       26       5       6       16       1         2002       23-17       32       6       5       17       1         2003       26-26       37       5       7       17       1         2004       20-20       28       6       2       14       5         Total       73-60       123       22       20       64       8         Armani Rice       Year       GP-GS       Sh       G       A       P       GW         2004       16-1       5       0       0       0       0       0         Total       16-1       5       0       0       0       0       0         Lindsey Rice       Kee       Kar       GP-GS       Sh       G       A       P       GW         2010 </td <td></td> <td></td> <td></td> <td></td> <td></td> <td></td> <td></td>											
2006         26-13         4         0         3         3         0           Total         64-27         26         2         6         10         0           Jez Ratliff         Kar         GP-GS         Sh         G         A         P         GW           2001         24-7         26         5         6         16         1           2002         23-17         32         6         5         17         1           2003         26-26         37         5         7         17         1           2004         20-20         28         6         2         14         5           Total         73-60         123         22         20         64         8           Armani Rice         Kear         GP-GS         Sh         G         A         P         GW           2004         16-1         5         0         0         0         0           Total         16-1         5         0         0         0         0         0           Lindsey Rice         Kear         GP-GS         Sh         G         A         P         GW											
Total         64-27         26         2         6         10         0           Jez Ratiff         Sh         G         A         P         GW           2001         24-7         26         5         6         16         1           2002         23-17         32         6         5         17         1           2003         26-26         37         5         7         17         1           2004         20-20         28         6         2         14         5           Total         73-60         123         22         20         64         8           Armani         Rice            6         9         0         0           2004         16-1         5         0         0         0         0         0         0           2004         16-1         5         0         0         0         0         0         0           2004         16-1         5         0         0         0         0         0           Lindsey Rice            6         A         P         GW </td <td></td> <td></td> <td></td> <td></td> <td></td> <td></td> <td></td>											
Jez Ratliff           Year         GP-GS         Sh         G         A         P         GW           2001         24-7         26         5         6         16         1           2002         23-17         32         6         5         17         1           2004         26-26         37         5         7         17         1           2004         20-20         28         6         2         14         5           Total         73-60         123         22         20         64         8           Armani Rice         Visit         Visit         G         A         P         GW           2004         16-1         5         0         0         0         0           Year         GP-GS         Sh         G         A         P         GW           2004         16-1         5         0         0         0         0           Indisey Rice         Ei         Ei         Ei         Ei         Ei         Ei           Year         GP-GS         Sh         G         A         P         GW           2010											
Year         GP-GS         Sh         G         A         P         GW           2001         24-7         26         5         6         16         1           2002         23-17         32         6         5         17         1           2003         26-26         37         5         7         17         1           2004         20-20         28         6         2         14         5           Total         73-60         123         22         20         64         8           Armani Rice         Y         2004         16-1         5         0         0         0           2004         16-1         5         0         0         0         0         0           2004         16-1         5         0         0         0         0         0           Total         16-1         5         0         0         0         0         0           Lindsey Rice         Year         GP-GS         Sh         G         A         P         GW           2010         7-2         3         1         0         2         0	Ioun	012/	20	-	Ū	10	Ū				
2001         24-7         26         5         6         16         1           2002         23-17         32         6         5         17         1           2003         26-26         37         5         7         17         1           2004         20-20         28         6         2         14         5           Total         73-60         123         22         20         64         8           Armani Rice              6         9         GW           2004         16-1         5         0         0         0         0         0           Total         16-1         5         0         0         0         0         0           Total         16-1         5         0         0         0         0         0           Lindsey Rice             GP-GS         Sh         G         A         P         GW           2010         7-2         3         1         0         2         0         0	Jez Ratl	iff									
2002       23-17       32       6       5       17       1         2003       26-26       37       5       7       17       1         2004       20-20       28       6       2       14       5         Total       73-60       123       22       20       64       8         Armani       Rice       -       -       -       6       9       GW         2004       16-1       5       0       0       0       0         Total       16-1       5       0       0       0       0         Lindsey Rice       -       -       -       -       -       -         Year       GP-GS       Sh       G       A       P       GW         2010       7-2       3       1       0       2       0	Year	GP-GS	Sh	G	Α	Р	GW				
2003       26-26       37       5       7       17       1         2004       20-20       28       6       2       14       5         Total       73-60       123       22       20       64       8         Armani Rice											
2004         20-20         28         6         2         14         5           Total         73-60         123         22         20         64         8           Armani Rice         Kear         GP-GS         Sh         G         A         P         GW           2004         16-1         5         0         0         0         0           Total         16-1         5         0         0         0         0         0           Lindsey Rice         Kear         GP-GS         Sh         G         A         P         GW           2010         7-2         3         1         0         2         0											
Total         73-60         123         22         20         64         8           Armani Rice											
Armani Rice           Year         GP-GS         Sh         G         A         P         GW           2004         16-1         5         0         0         0         0           Total         16-1         5         0         0         0         0         0           Lindsey Rice         Year         GP-GS         Sh         G         A         P         GW           2010         7-2         3         1         0         2         0											
Year         GP-GS         Sh         G         A         P         GW           2004         16-1         5         0         0         0         0           Total         16-1         5         0         0         0         0         0           Lindsey Rice         Kice         Kice <thk< td=""><td></td><td>/0</td><td></td><td></td><td></td><td></td><td></td></thk<>		/0									
2004         16-1         5         0         0         0           Total         16-1         5         0         0         0         0           Lindsey Rice         Year         GP-GS         Sh         G         A         P         GW           2010         7-2         3         1         0         2         0	Armani	Rice									
Total         16-1         5         0         0         0         0           Lindsey Rice         Year         GP-GS         Sh         G         A         P         GW           2010         7-2         3         1         0         2         0											
Lindsey Rice Year GP-GS Sh G A P GW 2010 7-2 3 1 0 2 0											
Year         GP-GS         Sh         G         A         P         GW           2010         7-2         3         1         0         2         0	Iotal	16-1	5	0	0	0	0				
Year         GP-GS         Sh         G         A         P         GW           2010         7-2         3         1         0         2         0	Lindser	Rice									
<u>2010 7-2 3 1 0 2 0</u>	-		Sh	G	Α	Р	GW				
Total 7-2 3 1 0 2 0											
	Total	7-2	3	1	0	2	0				

	<b>.</b> .					
Teresa			~			<b>OW</b>
Year	GP-GS	Sh	G	A	P	GW
2002	21-12	1	0	1	1	0
2003	24-16	6	0	3	3	0
2004	20-17 25-25	2	1	1	3	0
<u>2005</u> Total	<u>25-25</u> 90-70	4	0	6 11	6 13	0
Iotai	90-/0	13	1	11	15	0
Kelly F	lobinson					
Year	GP-GS	Sh	G	Α	Р	GW
1999	9-0	2	1	1	3	1
Total	9-0	2	1	1	3	1
Sarah I	Rosseau					
Year	GP-GS	Sh	G	Α	Р	GW
2003	14-0	3	0	0	0	0
2004	15-6	10	1	0	2	0
2005	13-3	1	0	2	7	0
Total	32-9	14	1	2	9	0
Kelly B	lowland					
Year	GP-GS	Sh	G	A	Р	GW
2003	26-26	31	6	4	16	2
2003	20-20	39	3	7	13	1
2005	24-24	15	3	4	10	1
2005	25-25	69	5	4	14	4
Total	95-95	154	17	19	53	8
Melissa	a Samokish	yn				
Year	GP-GS	Sh	G	Α	Р	GW
2004	17-17	4	0	3	3	0
2005	23-9	6	0	2	2	0
2006	6-0	0	0	0	0	0
Total	46-24	10	0	5	5	0
V	6.1					
Katrin Year	Schmidt GP-GS	Sh	G	A	Р	GW
2005	GF-G3 24-24	<b>3n</b> 11	1	3	г 5	<b>Gw</b> 0
2005	24-24	11			13	1
2004	26.26	24				
2006	26-26	34 26	5	3		
2007	27-27	36	1	10	12	1
2007 2008	27-27 23-23	36 19		10 2	12 6	
2007	27-27	36	1 2	10	12	1 0
2007 2008	27-27 23-23 <b>100-100</b>	36 19	1 2	10 2	12 6	1 0
2007 <u>2008</u> Total	27-27 23-23 <b>100-100</b>	36 19	1 2	10 2	12 6	1 0
2007 <u>2008</u> Total Julia Se	27-27 23-23 100-100 chnugg GP-GS 26-25	36 19 <b>100</b>	1 2 9	10 2 18	12 6 <b>36</b>	1 0 2
2007 2008 Total Julia So Year 2003 2004	27-27 23-23 100-100 chnugg GP-GS 26-25 20-19	36 19 <b>100</b> Sh 53 53	1 2 9 G 6 7	10 2 18 A 10 3	12 6 <b>36</b> <b>P</b> 22 17	1 0 2 GW 2 3
2007 2008 Total Julia So Year 2003	27-27 23-23 100-100 chnugg GP-GS 26-25	36 19 <b>100</b> Sh 53	1 2 9 G 6	10 2 18 A 10	12 6 <b>36</b> <b>P</b> 22	1 0 2 GW 2
2007 2008 <b>Total</b> Julia So Year 2003 2004 <b>Total</b>	27-27 23-23 100-100 chnugg GP-GS 26-25 20-19 46-44	36 19 <b>100</b> Sh 53 53	1 2 9 G 6 7	10 2 18 A 10 3	12 6 <b>36</b> <b>P</b> 22 17	1 0 2 GW 2 3
2007 2008 Total Julia So Year 2003 2004 Total Cindy S	27-27 23-23 100-100 chnugg GP-GS 26-25 20-19 46-44 Schofield	36 19 100 Sh 53 53 106	1 2 9 G 6 7 13	10 2 18 A 10 3 13	12 6 <b>36</b> <b>P</b> 22 17 <b>39</b>	1 0 2 GW 2 3 5
2007 2008 Total Julia So Year 2003 2004 Total Cindy : Year	27-27 23-23 100-100 chnugg GP-GS 26-25 20-19 46-44 Schofield GP-GS	36 19 100 Sh 53 53 106 Sh	1 2 9 G 6 7 13 G	10 2 18 A 10 3 13 A	12 6 36 P 22 17 39 P	1 0 2 GW 2 3 5 GW
2007 2008 Total Julia So Year 2003 2004 Total Cindy S Year 1999	27-27 23-23 100-100 chnugg GP-GS 26-25 20-19 46-44 Schofield GP-GS 18-1	36 19 <b>100</b> <b>Sh</b> 53 53 <b>106</b> <b>Sh</b> 19	1 2 9 G 6 7 13 G 3	10 2 18 A 10 3 13 A 1 1	12 6 <b>36</b> <b>P</b> 22 17 <b>39</b> <b>P</b> 7	1 0 2 GW 2 3 5 GW 1
2007 2008 Total Julia So Year 2003 2004 Total Cindy 3 Year 1999 2000	27-27 23-23 100-100 chnugg GP-GS 26-25 20-19 46-44 Schofield GP-GS 18-1 24-19	36 19 <b>100</b> <b>Sh</b> 53 53 <b>106</b> <b>Sh</b> 19 44	1 2 9 G 6 7 13 G 3 5	10 2 18 A 10 3 13 A 1 7	12 6 36 P 22 17 39 P 7 17	1 0 2 <b>GW</b> 2 3 5 <b>GW</b> 1 0
2007 2008 Total Julia So Year 2003 2004 Total Cindy 3 Year 1999 2000 2001	27-27 23-23 100-100 chnugg GP-GS 26-25 20-19 46-44 Schofield GP-GS 18-1 24-19 24-18	36 19 <b>100</b> <b>Sh</b> 53 53 <b>106</b> <b>Sh</b> 19 44 69	1 2 9 G 6 7 13 G 3 5 17	10 2 18 A 10 3 13 A 1 7 8	12 6 <b>36</b> <b>P</b> 22 17 <b>39</b> <b>P</b> 7 17 42	1 0 2 <b>GW</b> 2 3 5 <b>GW</b> 1 0 6
2007 2008 Total Julia So Year 2003 2004 Total Cindy : Year 1999 2000 2001 2002	27-27 23-23 100-100 chnugg GP-GS 26-25 20-19 46-44 Schofield GP-GS 18-1 24-19 24-18 23-23	36 19 100 Sh 53 53 106 Sh 19 44 69 75	1 2 9 G 6 7 13 G 3 5 17 15	10 2 18 A 10 3 13 A 1 7 8 8 6	12 6 <b>36</b> <b>P</b> 22 17 <b>39</b> <b>P</b> 7 7 7 7 7 7 42 36	1 0 2 <b>GW</b> 2 3 5 <b>GW</b> 1 0 6 4
2007 2008 Total Julia So Year 2003 2004 Total Cindy 3 Year 1999 2000 2001	27-27 23-23 100-100 chnugg GP-GS 26-25 20-19 46-44 Schofield GP-GS 18-1 24-19 24-18	36 19 <b>100</b> <b>Sh</b> 53 53 <b>106</b> <b>Sh</b> 19 44 69	1 2 9 G 6 7 13 G 3 5 17	10 2 18 A 10 3 13 A 1 7 8	12 6 <b>36</b> <b>P</b> 22 17 <b>39</b> <b>P</b> 7 17 42	1 0 2 <b>GW</b> 2 3 5 <b>GW</b> 1 0 6
2007 2008 Total Julia So Year 2003 2004 Total Cindy : Year 1999 2000 2001 2002	27-27 23-23 100-100 chnugg GP-GS 26-25 20-19 46-44 Schofield GP-GS 18-1 24-19 24-19 24-19 24-23 79-61	36 19 100 Sh 53 53 106 Sh 19 44 69 75	1 2 9 G 6 7 13 G 3 5 17 15	10 2 18 A 10 3 13 A 1 7 8 8 6	12 6 <b>36</b> <b>P</b> 22 17 <b>39</b> <b>P</b> 7 7 7 7 7 7 42 36	1 0 2 <b>GW</b> 2 3 5 <b>GW</b> 1 0 6 4
2007 2008 Total Julia So Year 2003 2004 Total Cindy : Year 1999 2000 2001 2002 Total	27-27 23-23 100-100 chnugg GP-GS 26-25 20-19 46-44 Schofield GP-GS 18-1 24-19 24-19 24-19 24-23 79-61	36 19 100 Sh 53 53 106 Sh 19 44 69 75	1 2 9 G 6 7 13 G 3 5 17 15	10 2 18 A 10 3 13 A 1 7 8 8 6	12 6 <b>36</b> <b>P</b> 22 17 <b>39</b> <b>P</b> 7 7 7 7 7 7 42 36	1 0 2 <b>GW</b> 2 3 5 <b>GW</b> 1 0 6 4
2007 2008 Total Julia So Year 2003 2004 Total Cindy 3 Year 1999 2000 2001 2002 Total Erica S Year 1995	27-27 23-23 100-100 chnugg GP-GS 26-25 20-19 46-44 Schofield GP-GS 18-1 24-19 24-18 23-23 79-61 chuler GP-GS 19-9	36 19 100 Sh 53 53 53 106 Sh 19 44 69 75 207 207 Sh 8	1 2 9 9 6 6 7 13 6 3 5 17 15 40 6 1	10 2 18 A 10 3 13 A 1 7 8 6 22 A 2	12 6 36 P 22 17 39 P 7 7 7 7 7 7 7 7 7 7 7 23 6 102 P 4	1 0 2 3 5 6 W 1 0 6 4 11 8 W 0 0
2007 2008 Total Julia Sa Year 2003 2004 Total Cindy: Year 1999 2000 2001 2002 Total Erica S Year	27-27 23-23 100-100 chnugg GP-GS 26-25 20-19 46-44 Schofield GP-GS 18-1 24-19 24-18 23-23 79-61 chuler GP-GS	36 19 100 Sh 53 53 106 Sh 19 44 69 75 207 Sh	1 2 9 9 6 6 7 13 6 3 5 17 15 40 6	10 2 18 A 10 3 13 A 1 7 8 6 22 A	12 6 36 P 22 17 39 P 7 7 17 42 36 102 P	1 0 2 3 5 6 W 1 0 6 4 11 8 W
2007 2008 Total Julia So Year 2003 2004 Total Cindy : Year 1999 2000 2000 2001 2002 Total Erica S Year 1995 Total	27-27 23-23 100-100 chnugg GP-GS 26-25 20-19 46-44 Schofield GP-GS 18-1 24-19 24-18 23-23 79-61 chuler GP-GS 19-9	36 19 100 Sh 53 53 53 106 Sh 19 44 69 75 207 207 Sh 8	1 2 9 9 6 6 7 13 6 3 5 17 15 40 6 1	10 2 18 A 10 3 13 A 1 7 8 6 22 A 2	12 6 36 P 22 17 39 P 7 7 7 7 7 7 7 7 7 7 7 23 6 102 P 4	1 0 2 3 5 6 W 1 0 6 4 11 8 W 0 0
2007 2008 Total Julia So Year 2003 2004 Total Cindy : Year 1999 2000 2001 2002 Total Erica S Year 1995 Total Nicole	27-27 23-23 100-100 chnugg GP-GS 26-25 20-19 46-44 Schofield GP-GS 18-1 24-19 24-19 24-18 23-23 79-61 chuler GP-GS 19-9 19-9 Sedgwick	36 19 100 Sh 53 53 53 106 Sh 44 69 75 207 Sh 8 8 8	1 2 9 6 6 7 13 6 3 5 17 15 40 6 1 1	10 2 18 A 10 3 13 A 1 7 8 6 22 A 2 2	12 6 36 P 22 17 39 P 7 7 7 7 7 7 7 42 36 102 P 4 4 4	1 0 2 3 5 6 W 1 0 6 4 11 11 GW 0 0
2007 2008 Total Julia Se Year 2003 2004 Total Cindy : Year 1999 2000 2001 2002 Total Erica S Year 1995 Total Nicole Year	27-27 23-23 100-100 chnugg GP-GS 26-25 20-19 46-44 Schofield GP-GS 18-1 24-19 24-18 24-19 24-18 23-23 79-61 chuler GP-GS 19-9 19-9 Sedgwick GP-GS	36 19 100 Sh 53 53 106 Sh 19 44 69 75 207 207 Sh 8 8 8 8	1 1 2 9 9 6 6 7 13 6 7 13 6 7 14 1 1 1 6 6 1 1 1 1 6 6 1 1 1 1 6 6 1 1 1 1 1 6 6 1	10 2 18 A 10 3 13 A 1 7 8 6 22 A A A	12 6 36 P 22 17 39 P 7 7 7 7 7 7 42 36 102 P 4 4 4 P	1 0 2 3 5 6 W 1 0 6 4 11 0 6 4 11 0 6 4 0 0 0 0 0 0 0 0 0 0 0 0
2007 2008 Total Julia Se Year 2003 2004 Total Cindy 3 Year 1999 2000 2001 2002 Total Erica S Year 1995 Total Nicole Year 1996	27-27 23-23 100-100 chnugg GP-GS 26-25 20-19 46-44 Schofield GP-GS 18-1 24-19 24-18 23-23 79-61 chuler GP-GS 19-9 19-9 Sedgwick GP-GS 20-20	36 19 100 Sh 53 53 106 Sh 19 44 69 75 207 207 Sh 8 8 8 8 8 8	1 1 2 9 9 6 6 7 13 5 17 15 16 0 1 1 1 1 6 G 3 3	10 2 18 A 10 3 13 A 1 7 8 6 22 2 A 3	12 6 <b>36</b> <b>P</b> 22 17 <b>39</b> <b>P</b> 7 7 7 7 7 7 42 36 <b>102</b> <b>P</b> 4 <b>4</b> <b>4</b> <b>4</b> <b>P</b> 9	1 0 2 3 5 6 W 1 0 6 4 11 6 0 6 4 11 6 0 0 0 0 0 0 0 0 0 0 0 0 0
2007 2008 Total Julia So Year 2003 2004 Total Cindy : Year 1999 2000 2001 2002 Total Erica S Year 1995 Total Nicole Year 1996 1997	27-27 23-23 100-100 chnugg GP-GS 26-25 20-19 46-44 Schofield GP-GS 18-1 24-19 24-18 23-23 79-61 chuler GP-GS 19-9 19-9 Sedgwick GP-GS 20-20 15-12	36 19 100 Sh 53 53 53 106 Sh 19 44 69 75 207 207 Sh 8 8 8 8 8 5 11	1 1 2 9 9 6 6 7 13 5 17 15 40 6 1 1 1 6 6 3 0 0	10 2 18 A 10 3 13 A 1 13 A 1 2 2 2 A 3 1	12 6 36 22 17 39 P 7 7 7 7 7 7 7 22 17 39 P 42 36 102 P 4 4 4 P 9 1	1 0 2 3 5 6 W 1 0 6 4 11 6 4 11 6 0 0 0 0 0 0 0 0 0 0 0 0 0 0
2007 2008 Total Julia Se Year 2003 2004 Total Cindy 3 Year 1999 2000 2001 2002 Total Erica S Year 1995 Total Nicole Year 1996	27-27 23-23 100-100 chnugg GP-GS 26-25 20-19 46-44 Schofield GP-GS 18-1 24-19 24-18 23-23 79-61 chuler GP-GS 19-9 19-9 Sedgwick GP-GS 20-20	36 19 100 Sh 53 53 106 Sh 19 44 69 75 207 207 Sh 8 8 8 8 8 8	1 1 2 9 9 6 6 7 13 5 17 15 16 0 1 1 1 1 6 G 3 3	10 2 18 A 10 3 13 A 1 7 8 6 22 2 A 3	12 6 <b>36</b> <b>P</b> 22 17 <b>39</b> <b>P</b> 7 7 7 7 7 7 42 36 <b>102</b> <b>P</b> 4 <b>4</b> <b>4</b> <b>4</b> <b>P</b> 9	1 0 2 3 5 6 W 1 0 6 4 11 6 0 6 4 11 6 0 0 0 0 0 0 0 0 0 0 0 0 0
2007 2008 Total Julia So Year 2003 2004 Total Cindy : Year 1999 2000 2001 2002 2001 2002 Total Frica S Year 1995 Total Nicole Year 1995 Total	27-27 23-23 100-100 chnugg GP-GS 26-25 20-19 46-44 Schofield GP-GS 18-1 24-19 24-19 24-19 24-19 24-19 24-19 24-23 77-61 chuler GP-GS 19-9 19-9 Sedgwick GP-GS 20-20 15-12 35-22	36 19 100 Sh 53 53 53 106 Sh 19 44 69 75 207 207 Sh 8 8 8 8 8 5 11	1 1 2 9 9 6 6 7 13 5 17 15 40 6 1 1 1 6 6 3 0 0	10 2 18 A 10 3 13 A 1 13 A 1 2 2 2 A 3 1	12 6 36 22 17 39 P 7 7 7 7 7 7 7 22 17 39 P 42 36 102 P 4 4 4 P 9 1	1 0 2 3 5 6 W 1 0 6 4 11 6 4 11 6 0 0 0 0 0 0 0 0 0 0 0 0 0 0
2007 2008 Total Julia Se Year 2003 2004 Total Cindy : Year 1999 2000 2001 2002 Total Erica S Year 1995 Total Nicole Year 1996 1997 Total Maike	27-27 23-23 100-100 chnugg GP-GS 26-25 20-19 46-44 Schofield GP-GS 18-1 24-19 24-18 24-19 24-18 23-23 79-61 chuler GP-GS 19-9 19-9 Sedgwick GP-GS 20-20 15-12 35-22 Seuren	36 19 100 Sh 53 53 53 106 Sh 44 69 75 207 Sh 8 8 8 8 8 8 8 8 5 1 11 37	1 2 9 6 6 7 13 6 3 5 5 17 15 40 6 1 1 1 6 3 0 3 3	10 2 18 A 10 3 13 A 1 7 8 6 22 2 A 3 1 4	12 6 36 22 17 39 P 7 7 7 7 7 7 7 22 17 39 P 42 36 102 P 4 4 4 P 9 1	1 0 2 3 3 5 6 W 1 0 6 4 11 6 W 0 0 0 0 0 0 0 0 0 0 1
2007 2008 Total Julia So Year 2003 2004 Total Cindy : Year 1999 2000 2001 2002 2001 2002 Total Frica S Year 1995 Total Nicole Year 1995 Total	27-27 23-23 100-100 chnugg GP-GS 26-25 20-19 46-44 Schofield GP-GS 18-1 24-19 24-19 24-19 24-19 24-19 24-19 24-23 77-61 chuler GP-GS 19-9 19-9 Sedgwick GP-GS 20-20 15-12 35-22	36 19 100 Sh 53 53 53 106 Sh 19 44 69 75 207 207 Sh 8 8 8 8 8 5 11	1 1 2 9 9 6 6 7 13 5 17 15 40 6 1 1 1 6 6 3 0 0	10 2 18 A 10 3 13 A 1 13 A 1 2 2 2 A 3 1	12 6 36 22 17 39 P 7 7 7 7 7 42 36 102 P 4 4 4 4 9 1 10	1 0 2 3 5 6 W 1 0 6 4 11 6 4 11 6 0 0 0 0 0 0 0 0 0 0 0 0 0 0
2007 2008 Total Julia Se Year 2003 2004 Total Cindy 3 Year 1999 2000 2001 2002 Total Erica S Year 1995 Total Nicole Year 1996 1997 Total Maike Year	27-27 23-23 100-100 chnugg GP-GS 26-25 20-19 46-44 Schofield GP-GS 18-1 24-19 24-18 23-23 79-61 chuler GP-GS 19-9 19-9 Sedgwick GP-GS 20-20 15-12 35-22 Seuren GP-GS	36 19 100 Sh 53 53 53 106 Sh 44 69 75 207 207 Sh 8 8 8 8 8 8 5 5 3 3 75 207 5 5 3 3 75 5 3 5 3 5 3 5 3 5 3 5 3 5 3	1 2 9 9 6 6 7 7 13 6 3 5 17 17 15 40 6 1 1 1 6 3 0 3 8 6	10 2 18 A 10 3 13 A 1 1 7 8 6 22 2 A 3 1 4 A	12 6 36 P 22 17 39 P 7 7 7 7 7 7 7 42 36 102 P 4 4 4 4 P 9 1 10 P	1 0 2 3 5 6 W 1 0 6 4 11 0 6 4 11 0 0 0 0 0 0 0 0 0 0 0 0 0 0 0 0 0

S

(1)

MINDLE

S

Total	4-0	2	0	0	0	0
Jenni S	harpe					
Year	GP-GS	Sh	G	Α	Р	GW
1995	14-5	2	0	0	0	0
Total	14-5	2	0	0	0	0

#### 2003, 2005, 2006, 2007 COLLEGE CUP ~ 2009 ACC REGULAR SEASON CHAMPS

# ОЦЕ

### L-TIME CAREER PLAYER STATS A Ц

Sally Sh Tear	GP-GS	Sh	G	A	Р	GW
997	16-4	10	0	0	0	0
998	17-14	15	3	5	11	0
otal	23-18	25	3	5	11	0
Ceci Sh	ell					
ear	GP-GS	Sh	G	A	Р	GW
	8-0	7	1	1	3	0
otal	8-0	7	1	1	3	0
and	Sime					
ordan i ear	Sims GP-GS	Sh	G	A	Р	GW
998	8-0	3	0	0	0	<b>Gw</b> 0
otal		3	Ő	0	Ő	0
age Siz 'ear	emore GP-GS	Sh	G	A	Р	GW
ear 004	<b>GF-G5</b> 10-0	<b>3n</b> 0	0	1	<b>r</b> 0	<b>Gw</b> 0
2005	2-0	0	0	0	0	0
006	2-0	0	0	0	0	0
otal	14-0	0	0	1	0	0
hanno	n Smith					
nanno 'ear	GP-GS	Sh	G	A	Р	GW
	19-18	0	0	0	0	0
	19-18	0	0	0	0	0
	5.1					
nnie S ear	talzer GP-GS	Sh	G	٨	Р	GW
<b>ear</b> 006	GP-GS 11-0	<b>Sh</b> 5	G 1	<b>A</b> 0	Р 2	<b>GW</b> 0
006	11-0 18-0	5 19	1	4	2	0
	6-0	5	0	1	1	0
otal	35-0	29	3	5	11	0
	n Stoutami		c		р	GW
<b>ear</b> 995	GP-GS 5-0	<b>Sh</b> 0	<b>G</b> 0	<b>A</b> 0	<b>P</b> 0	<b>GW</b> 0
otal	<u>5-0</u>	0	0	0	0	0
		v	v	v	v	5
	radtman	~	-		_	
ear	GP-GS	Sh	G	A	Р	GW
995 otal	16-5 16-5	11 11	1	2 2	4	0
····	10.7			2	Ŧ	0
ika S						
ear	GP-GS	Sh	G	Α	Р	GW
007	27-23	32	5	3	13	0
	19-19	17	0	1	1	0
otal	46-42	49	5	4	14	0
olette	Swensen					
ar	GP-GS	Sh	G	Α	Р	GW
003	6-0	2	0	1	1	0
004	3-1	0	0	0	0	0
	17-0 10-2	7	1	1	3	0
	111.72			1	1	0
006		17	0	2		U
006	36-3	0 17	0 1	3	5	
006 otal				3	>	
006 otal auren éar	36-3 Switzer GP-GS			3 A	э Р	GW
otal auren ear	<b>36-3</b> Switzer GP-GS 24-4	17 Sh 11	1 G 2	<b>A</b> 1	<b>P</b> 5	0
006 otal auren ear 007 008	<b>36-3</b> Switzer GP-GS 24-4 23-4	17 Sh 11 25	1 G 2 5	<b>A</b> 1 9	<b>P</b> 5 19	0 1
006 otal auren ear 007 008 009	<b>36-3</b> Switzer GP-GS 24-4 23-4 25-6	17 Sh 11 25 26	1 G 2 5 2	<b>A</b> 1 9 9	<b>P</b> 5 19 13	0 1 0
006 otal auren ear 007 008 009	<b>36-3</b> Switzer GP-GS 24-4 23-4	17 Sh 11 25	1 G 2 5	<b>A</b> 1 9	<b>P</b> 5 19	0 1
006 otal auren ear 007 008 009 otal	<b>36-3</b> Switzer GP-GS 24-4 23-4 25-6	17 Sh 11 25 26	1 G 2 5 2	<b>A</b> 1 9 9	<b>P</b> 5 19 13	0 1 0
otal auren ear 007 008 009 otal utumi ear	<b>36-3</b> <b>Switzer</b> <b>GP-GS</b> 24-4 23-4 25-6 <b>72-14</b>	17 Sh 11 25 26	1 G 2 5 2	<b>A</b> 1 9 9	<b>P</b> 5 19 13	0 1 0
006 otal auren ear 007 008 009 otal utumi ear 996	36-3 Switzer GP-GS 24-4 23-4 25-6 72-14 Swofford GP-GS 10-1	<b>Sh</b> 11 25 26 <b>62</b> <b>Sh</b> 0	1 G 2 5 2 9 G 0	A 1 9 9 19 A 0	<b>P</b> 5 19 13 <b>37</b> <b>P</b> 0	0 1 0 1 <b>GW</b> 0
006 otal auren ear 007 008 009 otal otal utumi ear	36-3 Switzer GP-GS 24-4 23-4 25-6 72-14 Swofford GP-GS	17 Sh 11 25 26 62 Sh	1 G 2 5 2 9 G	A 1 9 9 19 A	P 5 19 13 37 P	0 1 0 1 GW
006 otal auren ear 007 008 009 otal otal otal	36-3 Switzer GP-GS 24-4 23-4 25-6 72-14 Swofford GP-GS 10-1 10-1	<b>Sh</b> 11 25 26 <b>62</b> <b>Sh</b> 0	1 G 2 5 2 9 G 0	A 1 9 9 19 A 0	<b>P</b> 5 19 13 <b>37</b> <b>P</b> 0	0 1 0 1 <b>GW</b> 0
006 otal auren ear 007 008 009 otal otal ear 096 otal	36-3 Switzer GP-GS 24-4 23-4 25-6 72-14 72-14 a Swofford GP-GS 10-1 10-1 alley	17 Sh 11 25 26 62 Sh 0 0	1 G 2 5 2 9 G 0 0	A 1 9 9 19 19 A 0 0	P 5 19 13 37 P 0 0	0 1 0 1 GW 0 0
006 otal auren ear 007 008 009 otal utumr ear 996 otal cotal	36-3 Switzer GP-GS 24-4 23-4 25-6 72-14 Swofford GP-GS 10-1 10-1	17 Sh 11 25 26 62 62 Sh 0 Sh	1 G 2 5 2 9 G 0	A 1 9 9 19 19 A 0 0 0	<b>P</b> 5 19 13 <b>37</b> <b>P</b> 0	0 1 0 1 GW 0 0 0 GW
ear 007 008 009 otal	36-3 Switzer GP-GS 24-4 23-4 25-6 72-14 N Swofford GP-GS 10-1 10-1 alley GP-GS	17 Sh 11 25 26 62 Sh 0 0	1 G 2 5 2 9 9 G 0 0 0 G	A 1 9 9 19 19 A 0 0	P 5 19 13 37 P 0 0 0 P	0 1 0 1 GW 0 0
006 otal auren 007 008 009 otal utumn cear 996 otal atie Ti catie Ti catie Ti catie Ti	36-3 Switzer GP-GS 24-4 23-4 25-6 72-14 N Swofford GP-GS 10-1 10-1 alley GP-GS 18-4	17 Sh 11 25 26 62 62 Sh 0 0 0 Sh 3	1 G 2 5 2 9 G 0 0 0 G 1	A 1 9 9 19 19 A 0 0 0 8 A 2	P 5 19 13 37 P 0 0 0 P 4	0 1 0 <b>GW</b> 0 <b>GW</b> 0
006 otal auren 007 008 009 otal utumn ear 096 otal atie Ti ear 299 000	36-3 Switzer GP-GS 24-4 23-4 25-6 72-14 November 20 10-1 10-1 alley GP-GS 18-4 8-0	17 Sh 11 25 26 62 Sh 0 0 Sh 3 1	1 G 2 5 2 9 9 G 0 0 0 6 1 0	A 1 9 9 9 9 9 9 9 9 9 9 9 9 9 9 9 9 9 9	P 5 19 13 37 P 0 0 0 P 4 0	0 1 0 <b>GW</b> 0 <b>0</b> <b>0</b> <b>0</b> <b>0</b> <b>0</b> <b>0</b> <b>0</b> <b>0</b> <b>0</b>

20

c ,	<b>T</b> 1					
	Falonen	<b>C1</b>	c		п	GW
Year 2007	GP-GS 25-25	<b>Sh</b> 68	<b>G</b> 18	<b>A</b> 6	P 42	GW 6
2007	25-25 21-18	68 50	18	4	42 36	6
Total	46-43	118	<b>34</b>	10	78	12
Iotai	10 15	110	51	10	/0	
Amber	Tollefson					
Year	GP-GS	Sh	G	Α	Р	GW
2000	22-19	20	3	2	8	1
2001	24-24	24	6	6	18	3
2002	23-21	28	0	6	6	0
2003	26-26	29	4	11	19	2
Total	95-90	101	13	25	51	6
T	т					
Justina Year	GP-GS	Sh	G	A	Р	GW
1996	20-20	2	0	0	0	0
1990	20-20	1	0	1	1	0
Total	40-36	3	0	1	1	0
India T	rotter					
Year	GP-GS	Sh	G	А	Р	GW
2003	26-25	40	2	6	10	0
2004	20-19	29	1	0	2	1
2005	25-25	59	13	9	35	4
2006	26-26	66	8	3	19	3
Total	97-95	194	24	18	66	8
<b>.</b>	Tr					
Onnie Year	Trusty GP-GS	Sh	G	А	Р	GW
<b>Year</b> 2006	GP-GS 14-7	<b>Sh</b> 8	G 1	А 1	P 3	<b>GW</b>
2006 Total	14-7 14-7	8	1	1	3	1
iotal	14-/	ð	1	1	3	1
Kirster	ı van de Ve	n				
Year	GP-GS	Sh	G	А	Р	GW
2005	18-17	29	5	3	13	1
2005	24-19	32	1	3	5	0
2007	26-26	49	7	4	18	0
Total	68-62	120	13	10	36	1
Erin Ve	ster					
Year	GP-GS	Sh	G	Α	Р	GW
1995	19-5	0	0	0	0	0
Total	19-5	0	0	0	0	0
C 1 *	V7					
	Wagenfuhr	CL.	C		n	CW
Year	GP-GS	Sh	G	A	P	GW
2005	25-25	12	1	0	2	1
2006	23-23	8	0	1	1	0
2007	10-10	3	1	3	5	0
2008	23-23	19	4	8	16 24	1
Total	81-81	42	6	12	24	2
Janna V	Walkun					
Year	GP-GS	Sh	G	А	Р	GW
1995	17-15	10	3	0	6	0
1996	17-17	7	2	0	4	0
1997	17-12	23	3	6	11	1
1998	21-15	5	0	0	0	0
Total	72-58	23	2	4	8	1
		-				
	Wheeler					
	GP-GS	Sh	G	Α	Р	GW
Year		1	0	0	0	0
<b>Year</b> 2006	3-1		0	0	0	0
Year	3-1 3-1	1				
Year 2006 Total	3-1	1				
Year 2006 Total Rachae	3-1 I Watkin		C	٨	р	CW/
Year 2006 Total Rachae Year	3-1 l Watkin GP-GS	Sh	<b>G</b>	<b>A</b>	<b>P</b>	GW
Year 2006 Total Rachae Year 1997	<b>3-1</b> I Watkin GP-GS 19-19	<b>Sh</b> 6	1	1	3	0
Year 2006 Total Rachae Year 1997 1998	<b>3-1</b> <b>Watkin</b> <b>GP-GS</b> 19-19 21-21	<b>Sh</b> 6 7	1 1	1 2	3 4	0 1
Year 2006 Total Rachae Year 1997 1998 1999	<b>3-1</b> <b>Watkin</b> <b>GP-GS</b> 19-19 21-21 20-20	<b>Sh</b> 6 7 7	1 1 0	1 2 0	3 4 0	0 1 0
Year 2006 Total Rachae Year 1997 1998	<b>3-1</b> <b>Watkin</b> <b>GP-GS</b> 19-19 21-21	<b>Sh</b> 6 7	1 1	1 2	3 4	0 1

Mami Y	lamagucl	ni					Ali Mir	Ali Mims	Ali Mims	Ali Mims	Ali Mims	Ali Mims
Year	GP-GS	Sh	G	Α	Р	GW	Year	Year GP-GS	Year GP-GS W-L-T	Year GP-GS W-L-T GAA	Year GP-GS W-L-T GAA Sv	Year GP-GS W-L-T GAA Sv GA
2005	24-24	46	2	8	12	1	2001	2001 18-10	2001 18-10 8-5-1	2001 18-10 8-5-1 1.59	2001 18-10 8-5-1 1.59 62	2001 18-10 8-5-1 1.59 62 22
2006	26-25	64	6	4	16	2	2004	2004 3-1	2004 3-1 1-0-0	2004 3-1 1-0-0 0.00	2004 3-1 1-0-0 0.00 5	2004 3-1 1-0-0 0.00 5 0
2007	27-27	108	24	18	66	5	2005	2005 24-24	2005 24-24 19-4-1	2005 24-24 19-4-1 0.90	2005 24-24 19-4-1 0.90 79	2005 24-24 19-4-1 0.90 79 22
Total	79-78	218	32	30	94	8	2006	<u>2006 26-26</u>	2006 26-26 18-4-4	2006 26-26 18-4-4 0.65	2006 26-26 18-4-4 0.65 89	2006 26-26 18-4-4 0.65 89 17
							Total	Total 71-61	Total 71-61 46-13-6	Total 71-61 46-13-6 0.92	Total 71-61 46-13-6 0.92 235	Total 71-61 46-13-6 0.92 235 61
Jennife	r Yocca											
Year	GP-GS	Sh	G	Α	Р	GW	Minna	Minna Pyykko	Minna Pyykko	Minna Pyykko	Minna Pyykko	Minna Pyykko
1995	16-11	3	0	0	0	0	Year	Year GP-GS	Year GP-GS W-L-T	Year GP-GS W-L-T GAA	Year GP-GS W-L-T GAA Sv	Year GP-GS W-L-T GAA Sv GA
1996	16-7	7	1	2	4	0	2005	2005 3-1	<u>2005 3-1 1-0-0</u>	2005 3-1 1-0-0 0.00	2005 3-1 1-0-0 0.00 1	2005 3-1 1-0-0 0.00 1 0
Total	32-18	10	1	2	4	0	Total	Total 3-1	Total 3-1 1-0-0	Total 3-1 1-0-0 0.00	Total 3-1 1-0-0 0.00 1	Total 3-1 1-0-0 0.00 1 0
Susanna Zorn							Jenni F	Jenni Roberts	Jenni Roberts	Jenni Roberts	Jenni Roberts	Jenni Roberts
Year	GP-GS	Sh	G	Α	Р	GW	Year	Year GP-GS	Year GP-GS W-L-T	Year GP-GS W-L-T GAA	Year GP-GS W-L-T GAA Sv	Year GP-GS W-L-T GAA Sv GA
2008	5-0	0	0	0	0	0	1995	1995 9-3	<u>1995 9-3 0-3-0</u>	<u>1995 9-3 0-3-0 3.42</u>	<u>1995 9-3 0-3-0 3.42 42</u>	<u>1995</u> 9-3 0-3-0 3.42 42 18
2009	15-0	0	0	1	1	0	Total	Total 9-3	Total 9-3 0-3-0	Total 9-3 0-3-0 3.42	Total 9-3 0-3-0 3.42 42	Total 9-3 0-3-0 3.42 42 18
Total	20-0	0	0	1	1	0						
							Becky '	Becky Thompso	Becky Thompson	Becky Thompson	Becky Thompson	Becky Thompson
							Year	Year GP-GS	Year GP-GS W-L-T	Year GP-GS W-L-T GAA	Year GP-GS W-L-T GAA Sv	Year GP-GS W-L-T GAA Sv GA
		PING	STA	ГS			2006					
	Crawford						Total	Total 2-0	Total 2-0 0-0-0	Total 2-0 0-0-0 0.00	Total 2-0 0-0-0 0.00 0	Total 2-0 0-0-0 0.00 0 0
Year	GP-GS					Sho						
1999	11-10	4-5-1	1.90	65	19	1.0	2	Jessica Vaccaro		5	5	5
2000	24-24	14-8-2			31	6.0	Year					
Total	35-34	18-13-3	1.40	204	50	7.0	2005					
							Total	Total 1-0	Total 1-0 0-0-0	Total 1-0 0-0-0 0.00	Total 1-0 0-0-0 0.00 0	Total 1-0 0-0-0 0.00 0 0
Kimmy												
Year	GP-GS	W-L-T				Sho			Madison Winter			
2006	2-0	0-0-0	0.00	1	0	0.0	Year					
2008	5-0	0-0-0	0.00	2	- 0	0.0	2010	2010 3-1	2010 3-1 0-1-0	2010 3-1 0-1-0 2.48	2010 3-1 0-1-0 2.48 1	2010 3-1 0-1-0 2.48 1 3

Total	13-0	<u>1-0-0</u> <b>1-0-0</b>	0.25	7	1	0.0
2009	6-0	1-0-0	0.48	4	1	0.0
2008	5-0	0-0-0	0.00	2	- 0	0.0
2006	2-0	0-0-0 0-0-0	0.00	1	0	0.0

Libby Gianeskis									
Year	GP-GS	W-L-T	GAA	Sv	GA	Sho			
2006	1-0	0-0-0	0.00	1	0	0.0			
Total	1-0	0-0-0	0.00	1	0	0.0			

### Iamie Gurtov

Year	GP-GS	W-L-T	GAA	Sv	GA	Sho
1996	4-0	0-0-0	1.83	3	3	0.5
1997	7-0	0-0-0	1.30	14	4	2.0
1998	20-20	6-11-3	2.01	108	42	1.5
1999	13-10	5-5-0	1.94	51	20	5.0
Total	44-30	11-16-3	2.20	176	69	9.0

### Melissa Juhl

Year	GP-GS	W-L-T	GAA	Sv	GA	Sho
1995	15-15	4-11-1	3.06	155	43	1.0
1996	20-20	12-7-1	1.68	76	32	7.5
1997	20-20	8-12-0	2.58	62	44	4.0
1998	2-1	1-0-0	0.67	4	1	0.5
Total	57-56	25-30-2	2.10	<b>29</b> 7	120	13.0

### Joy McKenzie

Year	GP-GS	W-L-T	GAA	Sv	GA	Sho
2001	2-0	0-0-0	0.00	2	- 0	0.0
2002	4-0	0-1-0	2.94	4	4	0.0
2003	23-22	15-6-1	0.92	78	21	7.0
2004	20-19	11-5-3	1.09	68	21	6.0
Total	49-41	26-12-4	1.10	152	46	13.0

### Erin McNulty

Year	GP-GS	W-L-T	GAA	Sv	GA	Sho
2007	27-27	18-6-3	0.94	84	24	8
2009	25-25	18-5-1	0.88	58	21	5
Total	52-52	36-11-4	0.91	142	45	13

### Kate Milstead

Year	GP-GS	W-L-T	GAA	Sv	GA	Sho
2007	7-0	0-0-0	0.87	4	2	0.0
2008	23-23	17-3-3	0.68	74	15	10.0
Total	30-23	17-3-3	0.70	78	17	10.0

Year	GP-GS	W-L-T	GAA	Sv	GA	Sho			
2005	3-1	1-0-0	0.00	1	0	1.0			
Total	3-1	1-0-0	0.00	1	0	1.0			
Jenni H	Roberts								
	GP-GS	W-L-T	GAA	Sv	GA	Sho			
	9-3								
	9-3								
Becky Thompson									
	GP-GS		GAA	Sv	GA	Sho			
	2-0								
Total	2-0	0-0-0	0.00	0	0	0.0			
Jessica Vaccaro									
Year	GP-GS	W-L-T	GAA	Sv	GA	Sho			
2005	1-0	0-0-0	0.00	- 0	- 0	0.0			
Total	1-0	0-0-0	0.00	0	0	0.0			
Madiso	on Winter								
Year	GP-GS	W-L-T	GAA	Sv	GA	Sho			
2010	3-1	0-1-0	2.48	1	3	0.0			
Total	3-1	0-1-0	2.48	1	3	0.0			
Kerry Y	fork								
Year	GP-GS	W-L-T	GAA	Sv	GA	Sho			
				E 4	19	4.0			
	14-14	7-3-0	1.67	54	10	4.0			
2001	14-14 23-23								
2001 2002		13-6-3	1.46	98	33	4.0			

SEMINOLES

## seminole Soccer

# SEASON RECAPS

1995 ...... (4-14-1, 0-7) H 2-3 , A 0-8-1 , N 2-3 HEAD COACH HEATHER KERBY-NELSON





DATE	W/L/T	FSU	OPP	SITE
09/02	FloridaL	0	4	Α
09/07	West FloridaW	5	1	Н
09/10	MarylandL	1	5	н
09/13	JacksonvilleW	11	0	Н
09/16	MemphisW	3	1	Ν
09/17	LSU Transformed Transf	1	1	Α
09/24	DukeĹ	0	2	н
09/25	Georgia Southern L	1	2	Н
09/29	ClemsonL	0	6	Α
09/30	Marquette L	0	1	Ν
10/07	Iowa StateW	4	1	Ν
10/08	Nebraska L	0	6	Α
10/13	VirginiaL	0	6	Α
10/20	North Carolina L (2ot)	1	3	Α
10/23	NC StateĹ	0	3	Α
10/27	GeorgiaL	4	5	А
10/29	Auburn L	0	1	Ν
10/30	Wake ForestL	1	4	Α
11/02	North Carolina* L	0	9	N

11/02 North Carolina\* ..... L 0 BOLD = ACC Regular Season Opponent; \*ACC Tournament, College Park, MD

### TEAM STATISTICS

SHOT STATISTICS		
Goals-Shot attempts Shot pct		
Shot pct.		
Goals/Game	1.7	
Shots/Game	8.7	
Assists		
GOAL BREAKDOWN		
Total Goals		
Penalty		
Unassisted		
Overtime		
CORNER KICKS		
PENALTIES		
Fouls		
Yellow Cards		
Red Cards		

### 1996 ..... (12-7-1, 2-5) H 6-4 · A 6-2 · N 0-1-1

### HEAD COACH HEATHER KERBY-NELSON



DATE	W/L/T	FSU	OPP	SITE
08/31	West FloridaW	4	1	A
09/06	Appalachian StateW	4	0	Н
09/08	VirginiaL	1	3	н
09/13	South AlabamaW	3	0	А
09/15	JacksonvilleW	11	0	А
09/17	North FloridaW	4	1	А

09/20	East CarolinaW	1	0	A
09/22	DukeL	0	3	Α
09/26	North Carolina L	0	9	н
09/29	FurmanW	4	0	Н
10/01	TennesseeW	5	0	Н
10/04	Mississippi T (2ot)	2	2	Ν
10/05	Georgia StateW	2	1	А
10/13	Maryland L (20t)	0	2	Α
10/18	Jacksonville StateW	4	0	Н
10/20	ClemsonW	1	0	н
10/23	Florida L	0	3	Н
10/27	NC StateW	4	2	Н
11/03	Wake Forest L	0	1	н
11/07	North Carolina* L	1	7	N

BOLD = ACC Regular Season Opponent; \*ACC Tournament, Clemson, SC

### TEAM STATISTICS

SHOT STATISTICS	FSU	OPP
Goals-Shot attempts	51-292	
Shot pct.		
Shot pct Goals/Game		1.8
Shots/Game		
Assists		
GOAL BREAKDOWN		
Total Goals		
Penalty		
Unassisted		
Overtime		2
CORNER KICKS		
PENALTIES		
Fouls		225
Yellow Cards		4
Red Cards		

### 1997......(8-12-0, 0-7) H 4-2 · A 4-9 · N 0-1 HEAD COACH HEATHER KERBY-NELSON





$\begin{array}{c ccccccccccccccccccccccccccccccccccc$	DATE	W/L/T	FSU	OPP	SITE
$\begin{array}{cccccccccccccccccccccccccccccccccccc$	08/29	Wake ForestL	1	2	А
$\begin{array}{cccccccccccccccccccccccccccccccccccc$	08/31	Appalachian StateW	2	0	А
$\begin{array}{cccccccccccccccccccccccccccccccccccc$	09/05		5	1	H
$\begin{array}{c ccccccccccccccccccccccccccccccccccc$	09/07	North Carolina L	0	9	А
$\begin{array}{c ccccccccccccccccccccccccccccccccccc$	09/11	South AlabamaW	2	1	H
$\begin{array}{c ccccccccccccccccccccccccccccccccccc$	09/14	NC State L	1	4	А
$\begin{array}{cccccccccccccccccccccccccccccccccccc$	09/21	MarylandL	0	4	Н
$\begin{array}{cccccccccccccccccccccccccccccccccccc$	09/26	ClemsonL	1	2	А
$\begin{array}{cccccccccccccccccccccccccccccccccccc$	09/28	Furman L	1	2	А
$\begin{array}{cccccccccccccccccccccccccccccccccccc$	10/03	UNC Greensboro L	2	3	А
$\begin{array}{cccccccccccccccccccccccccccccccccccc$	10/05	Elon CollegeW	3	0	А
10/15       Florida       L       0       6         10/18       Virginia       L       1       2         10/22       South Florida       W       1       0         10/26       Duke       L (ot)       2       3         10/31       Alabama-Birmingham       W       1       0         11/02       Tennessee       L       1       4         11/06       North Carolina*       L       0       5	10/10	StetsonW	3	0	H
10/18         Virginia         L         1         2           10/22         South Florida         W         1         0           10/26         Duke         L         0         2         3           10/31         Alabama-Birmingham         W         1         0           11/02         Tennessee         L         1         4           11/06         North Carolina*         L         0         5	10/12	LSUW	3	0	H
10/22         South Florida         W         1         0           10/26         Duke         L (ot)         2         3           10/31         Alabama-Birmingham         W         1         0           11/02         Tennessee         L         1         4           11/06         North Carolina*         L         0         5	10/15	Florida L	0	6	А
10/26         DukeL (ot)         2         3           10/31         Alabama-Birmingham         W         1         0           11/02         Tennessee         L         1         4           11/06         North Carolina*         L         0         5	10/18	VirginiaL	1	2	А
10/31         Alabama-Birmingham         W         1         0           11/02         Tennessee         L         1         4           11/06         North Carolina*         L         0         5	10/22	South FloridaW	1	0	А
11/02         Tennessee         L         1         4           11/06         North Carolina*         L         0         5	10/26	DukeL (ot)	2	3	Н
11/06 North Carolina* L 0 5	10/31	Alabama-BirminghamŴ	1	0	А
	11/02	Tennessee L	1	4	А
DLD = ACC Regular Season Opponent; *ACC Tournament, Winston-Salem, NC	11/06	North Carolina* L	0	5	N
	DLD = AC	CC Regular Season Opponent; *ACC Tournament, W	inston-Salem, I	NC	

2003, 2005, 2006, 2007 COLLEGE CUP ~ 2009 ACC REGULAR SEASON CHAMPS

## geminole Soccer

## SEASON RECAPS

### TEAM STATISTICS

SHOT STATISTICS		
Goals-Shot attempts		
Shot pct		
Goals/Game	1.5	
Shots/Game	11.0	
Assists		44
GOAL BREAKDOWN		
Total Goals		
Penalty		
Unassisted		
Overtime		
CORNER KICKS	85	
PENALTIES		
Fouls		
Yellow Cards		
Red Cards	0	

### 1998 ...... (7-11-3, 1-5-1) H 3-6-2 · A 3-4-1 · N 1-1 HEAD COACH HEATHER KERBY-NELSON



ω

EMINOL

(n



and the second s				
DATE	W/L/T	FSU	OPP	SITE
09/01	FurmanW	4	2	Н
09/05	SyracuseW	3	2	Ν
09/07	Georgia L	0	2	А
09/11	Virginia L (ot)	3	4	н
09/14	MercerŴ	4	3	А
09/18	Wake Forest L	1	3	н
09/20	North Carolina L	0	7	н
09/23	Central Florida L	0	1	А
09/27	ClemsonL	0	2	н
09/28	Georgia State T (2ot)	1	1	Н
10/02	Miami Ĺ	2	4	А
10/06	Florida InternationalW (2ot)	1	0	Н
10/09	South Florida T (20t)	1	1	Н
10/10	JacksonvilleĹ	1	2	Н
10/13	Florida L	0	2	Н
10/15	StetsonW	4	0	А
10/18	MarylandW (ot)	3	2	Α
10/23	Duke T (201)	0	0	Α
10/25	NC StateĹ	1	2	Α
11/01	AuburnW	6	1	Н
11/05	Virginia* L	0	2	Ν


11/05 Virginia\* ..... L 0 BOLD = ACC Regular Season Opponent; \*ACC Tournament, Orlando, FL

### TEAM STATISTICS

SHOT STATISTICS	FSU	OPP
Goals-Shot attempts		
Shot pct		
Goals/Game	1.7	
Shots/Game		
Assists		
GOAL BREAKDOWN		
Total Goals		
Penalty		
Unassisted		
Overtime		
CORNER KICKS		
PENALTIES		
Fouls		
Yellow Cards		6
Red Cards		

### 1999 ...... (9-10-1, 0-6-1) H 4-3-1 , A 5-6 , N 0-1

## HEAD COACH PATRICK BAKER





DATE W/L/T FSU OPP SITE 08/27 08/29 Florida ... L 5 A H Miami Т 0 3 09/03 Mercer .W H A A A A A H H 09/07 South Florida ..... .W 09/09 Stetson ... W 09/11 Florida International ... .W North Carolina ..... L 09/17 0 Q **09/19 09/24** 10/01 Wake Forest ..... L 2 Clemson ..... L 0 Georgia ... ..W 2 0 South Alabama ..... 10/03 .w 10/06 Jacksonville ..... .....W А Н А Н Н Н А Н 10/10 Wright State ..... W/ 0 
 Virginia
 L

 Texas A&M
 L

 NC State
 T (20t)
 10/15 0 10/17 10/22 2 2 2 10/24 Duke ......Ĺ 3 10/28 Auburn .....W 10/31 Maryland ..... L 0 L 11/04North Carolina\* ..... 0 Ν BOLD = ACC Regular Season Opponent; \*ACC Tournament, Chapel Hill, NC

### TEAM STATISTICS

TEAM STATISTICS		
SHOT STATISTICS		
Goals-Shot attempts		
Shot net	142	1 48
Goals/Game	1.8	1.9
Shots/Game	12.7	13.2
Assists		
GOAL BREAKDOWN		
Total Goals		
Penalty		
Unassisted		
Overtime		
CORNER KICKS		
PENALTIES		
Fouls		
Yellow Cards		
Red Cards		



# Season Recaps

NOLLE

2000 ...... (14-8-2, 2-4-1) H 9-2 , A 5-4-1 , N 0-2-1 HEAD COACH PATRICK BAKER

FINAL RANKING: NSCAA-20; SB-12





DATE	W/L/T	FSU	OPP	SITE
08/25	FloridaW	3	2	Н
08/27	South Florida W (20t)	2	1	Н
08/30	JacksonvilleW	3	0	Н
09/01	Missouri L	1	2	А
09/03	Ohio State L	1	2	Ν
09/08	Texas A&MW	4	1	Н
09/10	Clemson L	2	3	н
09/13	South AlabamaW	2	0	А
09/17	Duke L	2	3	Α
09/22	UCFW	3	1	Н
09/24	Florida InternationalW	4	1	Н
09/29	Oregon StateW	2	1	Ν
10/01	OregonW	1	0	А
10/05	Wake ForestW	2	0	н
10/14	NC State T (2ot)	0	0	Α
10/17	North CarolinaW (20t)	3	2	н
10/20	MarylandL	0	2	Α
10/25	MiamiW	3	1	А
10/28	VirginiaL	0	1	н
11/02	Wake Forest* T (2ot)	1	1	Ν
11/03	North Carolina* Ĺ	0	3	Ν
11/08	Jacksonville#W	4	1	Н
11/12	Florida@W	2	1	А
11/17	Clemson^ L	0	2	А

BOLD = ACC Regular Season Opponent; \*ACC Tournament, Durham, NC; #NCAA Tournament, Tallahassee, FL; @NCAA Tournament, Gainesville, FL; ^NCAA Tournament, Clemson, SC

### TEAM STATISTICS

SHOT STATISTICS	FSU	OPP
Goals-Shot attempts	45-336	
Goals scored average	1.78	1.23
Shot pct		
Shots on goal-attempts	176-336	151-345
SOG pct.		
Goals/Game	1.9	1.3
Shots/Game	14.0	
Assists	49	
GOAL BREAKDOWN		
Total Goals		
Penalty	2	
Unassisted	10	
Overtime		
CORNER KICKS	123	
PENALTY KICKS	2-5	
OFFSIDES	57	
PENALTIES		
Fouls	254	
Yellow Cards		
Red Cards	0	

### H 8-0 , A 5-5-0 , N 2-3-1 HEAD COACH PATRICK BAKER FINAL RANKING: NSCAA-20; SB-17; ST-18; SA-18





DATE	W	/L/T	FSU	OPP	SITE
08/31	George Mason	W	3	2	Н
09/02	Loyola College	W	2	0	Н
09/07	Portland	L	1	3	Ν
09/09	Santa Clara	L	1	4	Ν
09/17	Clemson	W	3	2	Α
09/21	Kansas	W	4	1	Н
09/23	NC StateW	V (ot)	2	1	н
09/26	Florida	Ĺ	0	2	А
09/30	Louisville	W	3	2	Н
10/02	South Florida	W	1	0	А
10/05	UCF	W	5	0	Α
10/07	DukeW	V (ot)	3	2	н
10/12	North Carolina	Ĺ	1	4	Α
10/16	Florida International	W	4	1	А
10/20	Wake Forest	L	2	4	Α
10/25	Miami	W	3	1	Н
10/28	Virginia	L	2	3	Α
11/02	Maryland	W	2	0	н
11/04	Jacksonville	W	5	1	А
11/08	Maryland*	W	7	2	Ν
11/09	Virginia* T	' (4ot)	0	0	Ν
11/12	North Carolina*	Ĺ	0	4	N
11/16	Auburn^	W	1	0	Ν
11/18	Clemson^	L	0	1	А
OLD = AC	C Regular Season Opponent; *ACC Tour	nament, Wi	inston-Salem, N	C; ^NCAA	Tournament,

BOL. ent, Clemson, SC

### TEAM STATISTICS 5

SHOT STATISTICS	FSU	OPP
Goals-Shot attempts	55-329	40-324
Goals scored average		1.60
Shot pct		
Shots on goal-attempts		
SOG pct.		
Shots/Game		
Assists		
GOAL BREAKDOWN		
Total Goals		
Penalty		
Unassisted		
Overtime		
CORNER KICKS		100
PENALTY KICKS		
OFFSIDES		11
PENALTIES		
Fouls		296
Yellow Cards		4
Red Cards		1



1



2002 ..... (13-7-3, 3-3-1) H 8-5-2 , A 4-1-1 , N 1-1-0 HEAD COACH PATRICK BAKER FINAL RANKING: NSCAA-19; SB-14





DATE	W/L/T	FSU	ОРР	SITE
08/30		130	0	H
· · ·	Oregon State T (20t)	0	0	
09/01	OregonW	2	1	Н
09/06	Missouri T (20t)	2	2	Н
09/08	LSU L	1	2	Н
09/11	MiamiW	2	1	А
09/13	Virginia TechW	1	0	N
09/15	Charlotte L	3	4	N
09/20	ClemsonW (ot)	4	3	н
09/22	South FloridaW	3	2	Н
09/27	FloridaW	2	1	Н
10/04	UCFW	3	1	Н
10/08	Duke T (20t)	1	1	Α
10/12	Wake Forest L (2ot)	2	3	н
10/15	North Carolina Ĺ	1	5	н
10/18	NC StateW	5	1	Α
10/22	JacksonvilleW	3	1	Н
10/25	MarylandW	1	0	Α
10/27	George MasonW	3	1	А
11/02	VirginiaL	1	2	н
11/07	Maryland* L	2	4	Н
11/15	Ole Miss#W	2	0	Н
11/17	Auburn#W	2	1	Н
11/24	Connecticut@ L	0	1	А

BOLD = ACC Regular Season Opponent; \*ACC Tournament, Tallahassee, FL; #NCAA Tournament, Tallahassee, FL; @NCAA Tournament, Storrs, CT

### TEAM STATISTICS

I EAM STATISTICS	ECH	ODD
SHOT STATISTICS		
Goals-Shot attempts		
Goals scored average		
Shot pct.		
Shots on goal-attempts		
SOG pct.		
Shots/Game	15.3	
Assists		
GOAL BREAKDOWN		
Total Goals		
Penalty		
Unassisted		
Overtime		
CORNER KICKS		
PENALTY KICKS		1-1
OFFSIDES		
PENALTIES		
Fouls	295	
Yellow Cards		
Red Cards	1	0

### 2003 ...... (17-8-1, 4-2-1)

### H 8-2 , A 6-4-1 , N 3-2 HEAD COACH PATRICK BAKER FINAL RANKING: NSCAA-4; SB-5; ST-5; SA-6





DATE	W/L/T	FSU	OPP	SITE
08/29	Southern Cal L	1	2	Н
08/31	Penn State L	1	2	Н
09/05	Florida L	0	2	А
09/07	JacksonvilleW	3	1	А
09/12	Kansas L	1	3	А
09/14	San Diego StateW	6	1	N
09/19	MiamiW	7	1	Н
09/21	Ole Miss W (ot)	2	1	Н
09/26	MarylandW	2	1	н
10/01	USFW	3	0	А
10/04	VirginiaL	2	3	Α
10/07	UCFW	3	0	А
10/10	DukeW	3	0	н
10/14	ClemsonW	1	0	Α
10/18	Wake Forest T (2ot)	0	0	Α
10/24	NC StateW	1	0	н
10/27	Florida AtlanticW	7	0	Н
10/31	North Carolina L	0	1	Α
11/05	Wake Forest*W	2	1	N
11/17	Maryland*W	1	0	N
11/09	North Carolina* L	2	3	Ν
11/14	Dartmouth#W	5	0	Н
11/16	Auburn# W (20t)	2	1	Н
11/23	West Virginia <sup>^</sup> W (2ot)	3	2	А
11/28	Florida@Ŵ	2	1	А
12/05	Connecticut% L	0	2	Ν
D D = A G	C Regular Season Opponent * ACC Tournament Cary	NC·#NCA	A Tournament	Tallahassee

BOLD = ACC Regular Season Opponent; \*ACC Tournament, Cary, NC; #NCAA Tournament, Tallahassee, FL; ^NCAA Tournament, Morgantown, WV; @NCAA Tournament, Gainesville, FL; %College Cup, Cary, NC

### TEAM STATISTICS

SHOT STATISTICS	FSU	OPP
Goals-Shot attempts		
Goals scored average		
Shot pct.		
Shots on goal-Atts		
SOG pct.		
Shots/Game		11.3
Assists		
GOAL BREAKDOWN		
Total Goals		
Penalty		
Unassisted		
Overtime		
CORNER KICKS		
PENALTY KICKS	1-1	1-1
OFFSIDES		
PENALTIES		
Fouls		
Yellow cards		
Red cards		0

(L)

# SOCCER

INOLE



### 2004 ...... (12-5-3, 5-3-1) H 10-4 · A 2-1-1 · N 0-0-2 HEAD COACH PATRICK BAKER FINAL RANKING: NSCAA-24; SB-18; SA-24





DATE	W/L/T	FSU	OPP	SITE
08/27	Arizona StateW	3	2	Н
08/29	Southern CalW	2	1	Н
09/03	GeorgiaW	1	0	Н
09/10	Florida L	1	2	Н
09/12	Stetson W (ot)	1	0	Н
09/14	JacksonvilleW	5	0	Н
09/17	ClemsonW	2	1	н
09/19	Florida InternationalW	1	0	Н
09/24	VirginiaL	0	1	н
10/01	Duke L	0	2	Α
10/05	USFW	2	0	Н
10/08	Wake ForestW	1	0	н
10/10	Virginia TechW	1	0	н
10/13	Maryland T (20t)	1	1	Α
10/17	NC StateW	3	2	Α
10/19	MiamiW	1	0	Α
10/22	North Carolina L	0	4	н
10/28	UCF L	2	3	Н
11/03	Clemson* T (2ot)	2	2	Ν
11/12	Boston College@ T (20t)	0	0	Ν

BOLD = ACC Regular Season Opponent; \*ACC Tournament, Cary, NC; @NCAA Tournament, Gainesville, FL

### TEAM STATISTICS

SHOT STATISTICS	FSU	OPP
Goals-Shot attempts		
Goals scored average	1.40	
Shot pct		
Shots on goal-Attempts	122-274	
SOG pct.		
Shots/Game		
Assists		
GOAL BREAKDOWN		
Total Goals		
Penalty		
Unassisted	6	
Overtime		
CORNER KICKS		
Goals off corners		
PENALTY KICKS	1-1	
OFFSIDES	61	
PENALTIES		
Fouls		
Yellow cards	6	
Red cards		

2005 ...... (20-4-1, 8-2-0) H 9-1-0 , A 8-1-1 , N 3-2-0 HEAD COACH MARK KRIKORIAN FINAL RANKING: NSCAA-4; ST-4; SB-5; SA-7





DATE	W/L/T	FSU	OPP	SITE
08/26	Southern CalW	4	0	А
08/28	Loyola Marymount W (20t)	2	1	А
09/01	JacksonvilleW	7	0	Н
09/03	MercerW	2	0	Н
09/07	UCFW	3	0	А
09/11	Ole MissW	1	0	А
09/16	FloridaW	4	2	А
09/22	North Carolina L	1	4	н
09/25	NC StateW	3	1	н
09/29	VirginiaL	0	1	Α
10/02	Virginia TechW	3	0	Α
10/06	MarylandW	3	1	н
10/09	Boston CollegeW	3	0	н
10/16	MiamiW	3	1	Α
10/21	Wake ForestW	4	1	н
10/23	Duke W (20t)	2	1	н
10/25	The CitadelW	5	0	Н
10/29	ClemsonW	3	0	Α
11/02	Clemson*W	4	0	N
11/04	Virginia* L	0	2	Ν
11/11	Florida Atlantic~W	3	0	Ν
11/13	Illinois~W	2	1	N
11/20	California#W	2	1	Н
11/25	North Carolina <sup>^</sup> T (2ot)	1	1	А
12/02	UCLA% Ĺ	0	4	N
or n	100 B 1 0 0 100 B	0.100	110111	

BOLD = ACC Regular Season Opponent; \*ACC Tournament, Cary, NC; ~NCAA Tournament, Gainesville, FL; #NCAA Tournament, Tallabassee, FL; ^NCAA Tournament, Chapel Hill, NC; %College Cup, College Station, TX

### TEAM STATISTICS

SHOT STATISTICS		OPP
Goals-Shot attempts		
Goals scored average	2.54	
Shot pct		
Shots on goal-Attempts		
SOG pct.		
Shots/Game	16.3	
Assists	58	
GOAL BREAKDOWN		
Total Goals	65	
Penalty	1	
Unassisted		
Overtime		
CORNER KICKS	130	
Goals off corners		
PENALTY KICKS		
OFFSIDES		
PENALTIES		
Yellow cards	8	
Red cards	0	



### 2006 ...... (18-4-4, 5-2-3) H 11-0-2 · A 5-2-1 · N 2-2-1 HEAD COACH MARK KRIKORIAN FINAL RANKING: NSCAA-4; ST-5; SB-4; SA-7





DATE	W/L/T	FSU	OPP	SITE
08/27	Portland W	2	1	Н
09/01	Arizona State W (ot)	1	0	А
09/03	Loyola (MD)W	3	1	Ν
09/08	FloridaW	1	0	Н
09/13	UCFW	2	0	Н
09/17	Florida AtlanticW	2	1	А
09/21	North CarolinaL	1	2	Α
09/24	NC StateW	2	0	Α
09/28	VirginiaT (2ot)	0	0	н
10/01	Virginia TechW	2	1	н
10/05	MarylandW	1	0	Α
10/08	Boston CollegeT (2ot)	0	0	Α
10/11	StetsonŴ	2	1	Н
10/15	MiamiW	2	0	н
10/19	Wake ForestW	3	2	Α
10/22	DukeL	1	3	Α
10/24	JacksonvilleW	3	0	Н
10/27	ClemsonT (2ot)	0	0	н
11/01	Duke^W	2	0	Ν
11/03	Wake Forest^ T (2ot)	0	0	Ν
11/05	North Carolina <sup>^</sup> L (ot)	1	2	Ν
11/10	Jacksonville*W	6	0	Н
11/12	California*W	3	1	Н
11/19	Illinois*W	1	0	Н
11/24	Clemson*W	2	1	Н
12/01	Notre Dame% L	1	2	N
0T T0 44		1310 1 1 11		

BOLD = ACC Regular Season; ^ACC Tournament, Cary, NC; \*NCAA Tournament, Tallabassee, FL; % College Cup, Cary, NC

### TEAM STATISTICS

SHOT STATISTICS	FSU	OPP
Goals-Shot attempts		
Goals scored average		
Shot pct.		
Shots on goal-Attempts		
SOG pct		
Shots/Game		
Assists		
GOAL BREAKDOWN		
Total Goals		
Penalty		0
Unassisted		
Overtime		1
CORNER KICKS	115	
Goals off corners		
PENALTY KICKS		
OFFSIDES		
PENALTIES		
Yellow cards		
Red cards	0	

2007 ...... (18-6-3, 6-2-2) H 12-1-0 · A 2-3-3 · N 4-2-0 HEAD COACH MARK KRIKORIAN FINAL RANKING: NSCAA – 2; ST – 2; SB – 3; SA – 14



W/L/T DATE FSU OPP SITE 09/01Portland .....L (ot) 1 2 А 09/03 Cal State Northridge# ..... Ν 6 ..W 1 Н 09/07 Francis Marion.....W 10 0 09/09 Florida I. 1 2 А 09/12Н Troy..... W 8 0 W 09/15Auburn ..... 3 0 Н 09/18North Florida.....W 0 Η 09/22UCF ...... T (20t) 3 А **Н** 3 09/27 North Carolina ..... L (ot) 1 2 09/30 NC State ..... W 4 1 н Virginia.....T (2ot) 10/04 1 1 A 10/07 Virginia Tech ..... W 1 0 А 10/11 Maryland.....W 2 0 Н 10/14Boston College ..... W 1 0 Н 10/21 Miami......W 4 1 Н 10/25 Wake Forest .....L А 2 3 10/27 Duke.....T (2ot) A 1 11/01 Clemson ......W 2 0 А 11/07 Boston College^ ......W Ν 0 11/09 Wake Forest......W Ν 2 North Carolina<sup>^</sup> ..... L 11/110 1 Ν 11/16 Н Kennesaw State\*.....W 3 0 11/18 LSU\*.....W 0 Η 11/23 Texas\*..... .....W 0 Н 11/30 Connecticut\* ...... W (2ot) Н 3 2 12/07 Notre Dame% ......Ŵ Ν 3 2 12/09Southern Cal%..... 0 2 Ν .....L

# at Portland, OR; BOLD = ACC Regular Season; ^ACC Tournament, Lake Buena Vista, FL; \*NCAA Tournament, Tallabassee, FL; % College Cup, College Station, TX

### TEAM STATISTICS

SHOT STATISTICS	FSU	OPP
Goals-Shot attempts		
Goals scored average		
Shot pct.		
Shots on goal-Attempts		
SOG pct		
Shots/Game		
Assists		
GOAL BREAKDOWN		
Total Goals		
Penalty		
Unassisted		
Overtime		
CORNER KICKS		
Goals off corners		1
PENALTY KICKS		0-0
OFFSIDES		
PENALTIES		
Yellow cards		
Red cards		0

Ē

ONIW

# INDLE



### 2008 ..... (17-3-3, 8-1-1) H 8-2-0 , A 7-1-1 , N 2-0-2 HEAD COACH MARK KRIKORIAN FINAL RANKING: NSCAA-6; ST-6; SB-6; SA-6





			102	
DATE	W/L/T	FSU	OPP	SITE
08/25	UCFW	5	0	Н
08/29	Penn StateW	4	1	А
08/31	Connecticut#W	3	0	Ν
9/05	Florida InternationalW	5	0	Н
9/07	FloridaL	0	1	Н
9/12	AuburnW	3	0	А
9/14	South Carolina~ T (2ot)	3	3	Ν
9/21	Florida Gulf CoastW	4	0	Н
9/25	VirginiaL	0	1	н
9/28	Virginia TechW	3	1	н
0/02	MarylandW (ot)	1	0	Α
0/05	Boston CollegeW	1	0	Α
0/12	MiamiW	2	0	Α
0/16	Wake ForestW	5	0	н
0/19	DukeW	5	2	н
0/23	ClemsonW	4	0	н
0/30	North CarolinaT (2ot)	2	2	Α
1/02	NC StateW	5	2	Α
1/05	Virginia Tech^ T (2ot)	0	0	Ν
1/14	Mississippi Valley State*W	7	0	Ν
1/16	Auburn*W	1	0	А
1/22	Boston College**W	1	0	Н
1/28	Notre Dame%L	0	2	А

# at State College, PA; ~ at Auburn, AL; BOLD = ACC Regular Season; ^ACC Tournament, Cary, NC; \*NCAA Tournament, Auburn, SC; \*\*NCAA Tournament, Tallahassee, FL; %NCAA Tournament, South Bend, IN

### TEAM STATISTICS

SHOT STATISTICS	FSU	OPP
Goals-Shot attempts		
Goals scored average		
Shot pct.		
Shots on goal-Attempts		
SOG pct		
Shots/Game		
Assists		
GOAL BREAKDOWN		
Total Goals		
Penalty		
Unassisted		
Overtime		0
CORNER KICKS		
Goals off corners		
PENALTY KICKS		1-1
OFFSIDES		
PENALTIES		
Yellow cards	9	
Red cards		0

### 2009 ..... (19-5-1, 7-2-1) H 13-1-0 , A 4-3-1 , N 2-1-0 HEAD COACH MARK KRIKORIAN FINAL RANKING: NSCAA-6; ST-6; SA-6



08/21 JacksonvilleW 7 0	H H
	Н
08/28 South AlabamaW 8 0	
08/30 StetsonW 3 0	А
09/04 Penn StateW 2 1	Н
09/06 Washington StateW 4 1	Н
09/10 UCFL (20t) 0 1	А
09/13 UABW 8 0	Н
09/18 FloridaW (ot) 1 0	А
09/24 MarylandW 2 1	н
09/27 Boston CollegeW 3 2	н
10/04 MiamiW 4 1	н
10/08 Wake ForestL 0 3	Α
10/11 DukeT (20t) 0 0	Α
10/15 Clemson	Α
10/22 North CarolinaW (20t) 3 2	н
10/25 NC StateW 2 0	н
10/30 VirginiaL 0 1	Α
11/01 Virginia TechW 2 1	Α
11/04 Duke^W 2 0	Ν
11/06 Virginia Tech^W 2 0	Ν
11/08 North Carolina <sup>^</sup> L 0 3	Ν
11/13 Southeastern Louisiana*W 4 1	Н
11/15 California*W 3 0	Н
11/20 Texas A&M* W (20t) 2 1	Н
11/27 Notre Dame*L 0 2	Н

BOLD = ACC Regular Season; ^ACC Tournament, Cary, NC; \*NCAA Tournament, Tallahassee, FL

TEAM STATISTICS

I EAM STA			
SHOT STA	TISTICS	FSU	OPP
	Goals-Shot attempts		
	Goals scored average		
	Shot pct.		
	Shots on goal-Attempts		
	SOG pct		
	Shots/Game		
	Assists		
	EAKDOWN		
	Total Goals		
	Penalty		
	Unassisted		8
	Overtime		
CORNER	KICKS		
	Goals off corners		
PENALTY	KICKS	1-1	1-1
OFFSIDES	5		
PENALTIE	ES		
	Yellow cards		
	Red cards	0	0

(T)

2

ŋ

S

# SEASON RECAPS

OLLE

### 2010 ...... (16-6-1, 7-2-1) H 10-1-1 , A 5-4-0 , N 1-1-0 HEAD COACH MARK KRIKORIAN FINAL RANKING: NSCAA - 7; ST - 8; SA - 15





DATE	W/L/T	FSU	OPP	SITE
08/20	Washington State#W	1	0	А
08/22	Gonzaga#W	2	0	Ν
08/29	StetsonW	6	0	Н
09/03	AuburnL (20t)	2	3	А
09/05	MercerW	3	0	А
09/10	FloridaL (ot)	1	2	Н
09/12	UCFW	3	1	Н
09/19	Arkansas W (ot)	1	0	Н
09/26	MiamiW	2	0	Α
09/30	Wake ForestW (ot)	1	0	н
10/03	DukeW	3	1	н
10/07	ClemsonW	3	0	н
10/14	North CarolinaL	0	1	Α
10/17	NC StateW	4	1	Α
10/21	VirginiaT (20t)	0	0	н
10/24	Virginia TechW	2	0	н
10/28	MarylandL	1	2	Α
10/31	Boston CollegeW	1	0	Α
11/03	Wake Forest^L	1	3	N
11/12	Middle Tennessee State*W	3	0	Н
11/14	South Florida*W	2	1	Н
11/20	Marquette*W	3	0	Н
11/26	Stanford%L	0	5	А

# at Pullman, WA; BOLD = ACC Regular Season; ^ACC Tournament, Cary, NC; \*NCAA Tournament, Tallahassee, FL; %NCAA Tournament, Palo Alto, California

### TEAM STATISTICS

TEAM STATISTICS		
SHOT STATISTICS		
Goals-Shot attempts		
Goals scored average		
Shot pct.		
Shots on goal-Attempts		
SOG pct		
Shots/Game		
Assists		
GOAL BREAKDOWN		
Total Goals		
Penalty		0
Unassisted		
Overtime		2
CORNER KICKS		
Goals off corners		0
PENALTY KICKS		
OFFSIDES		
PENALTIES		
Yellow cards	6	
Red cards		0

KEY: NSCAA = National Soccer Coaches Association of America; ST = Soccer Times; SA = Soccer America

U, ω

### NCAA TOURNAMENT HIST 1

### 2000

	,			
Goals by period	1	2	Tot	
Jacksonville Florida State	0	1 4	1	
Fiorida State	0	4	4	
SCORING SUM	MARY			
1 49:20 FSU		April Murphy	y;	
0 54.22 EQU	Emma Breland)	1 1 1 1 1 1	、 、	
2 54:33 FSU 3 71:20 FSU	Emma Breland (Ra Kristin Boyce (unas		1)	
4 71:42 JU	Erika Chapman (un			
5 82:29 FSU	Cindy Schofield (Er		d)	
Shots: Jacksonville 7	7, Florida State 20			
(Sarah Crawford 5) NOTES: Florida St win. #14 FLORIDA		NCAA Tou	urnament	
Goals by period	1	2	Tot	
Florida State	1	1	2	
Florida	1	0	1	
SCORING SUMMARY 1 4:55 FSU Rachael Watkin (Cindy Schofield; Summer Corum)				
2 6:29 UF 3 47:55 FSU	Robin Fulton (unass Summer Corum (M		ardsen)	
Shots: Florida State		are vir Ed	arusenj	
	6 (Sarah Crawford (	<ol> <li>Elorida 3</li> </ol>	Jordan	
Saves: Florida State		), Fionda 2	Jordan	

Kellgren 2; TEAM 1)

NOTES: Florida State advance to first ever Sweet 16 with second win of the year against UF.



FSU DEFEATS JACKSONVILLE FOR THE SCHOOL'S FIRST VICTORY IN THE NCAA TOURNAMENT IN 2000.

#14 FLORIDA STAT #5 CLEMSON Nov. 17, 2000, Clemsor ATTENDANCE: 1,361				#16 FLO #18 CLE Nov. 18, 2 ATTEND
<b>Goals by period</b> Florida State Clemson	<b>1</b> 0 1	<b>2</b> 0 1	<b>Tot</b> 0 2	<b>Goals by j</b> Florida State Clemson
2 63:48 CU Alliso	n Clowney (Ju on Mitchell (H o Clark) nson 21 ah Crawford in Sweet 16	eather Beem 9), Clemson in Florida	; 2 (Katie	SCORING 1 75:24 Shots: Flor 2; TEAM 27 NOTES: 0 for the seco 2002
2001 #16 FLORIDA STAT AUBURN Nov. 16, 2001, Clemson ATTENDANCE: 720				OLE MI #21 FLO Nov. 15, 2 ATTEND Goals by J Ole Miss
<b>Goals by period</b> Florida State Auburn	<b>1</b> 0 0	<b>2</b> 1 0	<b>Tot</b> 1 0	Florida State SCORINO
	ie Bybee (10) en Vik Edvard tate 13 Rivera 4; TEA	isen) M 1), Florid	a State 2	2 71:40 Shots: Ole Saves: Ole York 5) NOTES: Se openers at 3

NOTES: Florida State wins opening round NCAA Tournament game for second straight year.



(Maria Yatrakis 5; TEAM 1) NOTES: Seminoles held without a goal for the first time in 22 matches.

(T)

Ξ

2

(T)

S

## Seminole Soccer

NCAA TOURNAMENT HISTORY

### 2003

20

2003					
DARTMOUTH	ΗΗ	0	)		
#6 FLORIDA STATE 5					
Nov. 14, 2003, Ta	ullahassee, FL				
ATTENDANCE:	1,003				
<u> </u>		а <b>т</b>			
Goals by period	1	2 Tot	-		
Dartmouth Florida State	0	0 0			
Fiorida State	1	7 .	,		
SCORING SUM	MARY				
1 9:36 FSU		6) (Teresa Rivera;			
	Leah Gallegos)				
2 63:19 FSU	Camie Bybee (7				
3 71:05 FSU 4 74:32 FSU	Camie Bybee (8	) (Leah Gallegos)			
5 76:53 FSU	Rachel McDow	rell (1) (Jez Ratliff;			
	Amber Tollefso				
Shots: Dartmouth		,			
		e 4), Florida State 4 (Joy	,		
McKenzie 4)	. (	,, - Iorian otate + ()oj			
	goals were the mos	st ever scored by Florida	ı		
State in an NCAA T					
	-				
#16 AUBURN.		1			
			į		
Nov. 16, 2003, Ta			-		
ATTENDANCE:					
III I LIUDIUUL.	1,000				
Goals by period	1	2 OT O2 Tot	t		
Auburn	1				
Florida State	0	1 0 1 2	2		
SCORING SUM		(10) (IZ III E			
1 29:08 AUB	Lindsay Giblin)	(12) (Kellie Evans;			
2 45:34 FSU		(4) (India Trotter)			
3 101:04 FSU		7) (Amber Tollefson)			
Shots: Auburn 12, 1					
~		a State 3 (Joy McKenzie 3)	)		
NOTES: Gallegos' g	olden goal is the fi	rst ever for Florida State	3		
		egos with Cindy Schofield	1		
for the single season	record $(17)$ .				
	TATE	1	,		
#6 FLORIDA S					
			2		
Nov. 23, 2003, M		V			
ATTENDANCE:	847				
C 1 1 · · ·		а от оз <i>т</i>			
Goals by period	1	2 OT O2 Tot			
Florida State West Virginia	2 0	$\begin{array}{cccccccccccccccccccccccccccccccccccc$			
	v		-		
SCORING SUM	MARY				
1 13:48 FSU		) (Rachel McDowell;			
	Jez Řatliff)				
2 21:30 FSU	Katie Beal Penalty				
3 46:32 WVU	Lisa Zanti (5) (Lis				
4 87:21 WVU Leslie Barden (6) (Ashley Weimer) 5 109:39 FSU Leah Gallegos (18) (Katie Beal; Jez Ratliff)					
Shots: Florida State		, ,	'		
	-		,		
Bannerman 8)	+ Joy McKenzie 2	4), West Virginia 8 (Lana	ι		
	second straight or	olden goal sends FSU to	,		
its first ever Elite Eig	wht.	men goar serius rou to	<i>,</i>		
	,				





2003 Seminoles at the College Cup in Cary, N.C.

#6 FLORIDA STATE				
<b>Goals by period</b> Florida State Florida	<b>1</b> 0 0	<b>2</b> 1	<b>Tot</b> 2 1	
Florida       0       1       1         SCORING SUMMARY         1       56:11       FSU       Kelly Rowland (6) (Katie Beal)         2       68:18       FSU       Jez Ratliff (5) (Amber Tollefson)         3       87:09       UF       Megan McMillan (4) (Melanie Booth)         Shots:       Florida State 14, Florida 8       Saves:       Florida State 2 (Joy McKenzie 2), Florida 5 (Brittni Goodwin 5)         NOTES:       Florida State wins its fourth game against UF school's first ever College Cup.       Florida State Van S				
#18 CONNECTICUT 2 #6 FLORIDA STATE 0 Dec. 5, 2003, Cary, NC (College Cup) ATTENDANCE: 8,267				
<b>Goals by period</b> Connecticut Florida State	<b>1</b> 0 0	<b>2</b> 0	<b>Tot</b> 2 0	
<ul> <li>SCORING SUMMARY         <ol> <li>62:03 UConn Kristen Graczyk (19) (Jessica Gjertsen)</li> <li>81:53 UConn Kristen Graczyk (20) (Jessica Gjertsen; Kathleen Frank)</li> </ol> </li> <li>Shots: Connecticut 13, Florida State 20         <ol> <li>Saves: Connecticut 5 (Erin Rice 4; TEAM 1), Florida State 2 (Joy McKenzie 2)</li> <li>NOTES: Connecticut ends Florida State's season for the second straight year and is the first team other than UNC to beat Florida State in a month.</li> </ol> </li> </ul>				
2004 #17 FLORIDA STATE 0 BOSTON COLLEGE 0 Nov. 12, 2004, Gainesville, FL ATTENDANCE: 822				
<b>Goals by period</b> Florida State Boston College	<b>1 2</b> 0 0 0 0	) 0	<b>2 Tot</b> 0 0 0 0	

Shots: Boston College 12, Florida State 10 Saves: Boston College 2 (Katie Taylor 2), Florida State 5 (Joy McKenzie 5)

NOTES: Boston College advances on pk's, 3-1

FLORIDA A	A STATE FLANTIC Gainesville, FL		
Goals by perio Florida State	<b>1 1</b>	<b>2</b> 2	Tot 3
Florida Atlantic	0	0	0
	India Trotter (Kat Colette Swensen) Holly Peltzer (Mel India Trotter (Vio clantic 6, Florida State 1	lissa Samokisl la Odebrecht 10	)
Saves: Florida A (Ali Mims 0)	tlantic 2 (Coyne, Meg	an 2), Florid	a State 0
` /	Tournament Opening	Round	
Nov. 13, 2005, ATTENDANC Goals by perio Illinois Florida State		<b>2</b> 1 1	<b>Tot</b> 1 2
NOTES: NCAA #6 CALIFOF #11 FLORIE	Sel Kuralay (Kelly India Trotter (unas Ella Masar (Laura	ssisted) Redmond) la State 5 (Ali Round	1
ATTENDANC			
<b>Goals by perio</b> California Florida State	<b>1 1 0 0</b>	<b>2</b> 1 2	<b>Tot</b> 1 2

Siz3 FSU India Trotter (12) (Sel Kuralay)
 89:23 CAL Katie Ratican (3) (Tracy Hamm; Nkechi Kanu)
 Shots: California 11, Florida State 8
 Saves: California 3 (Ashley Sulprizio 3), Florida State 6 (Ali

Mims 6) NOTES: NCAA Tournament Round of 16. FSU advances to

**INOTES:** INCAA Tournament Round of To. FSU advances to quarterfinals for second time in three years. India Trotter becomes all-time leading goal scorer in NCAA play for the Seminoles.

SEMINOLES

# NGAA TOURNAMENT HISTO

### #7 FLORIDA STATE ..... 1

#2 NORTH CAROLINA	1
Nov. 25, 2005, Chapel Hill, NC	
ATTENDANCE: 2.518	

Goals by period Florida State	1	<b>2</b>	<b>OT</b>	<b>O2</b>	Tot
North Carolina	0	1	0	0	1
SCORING SUM	MARY				
1 8:25 FSU	India Trotter	r (13)	(unass	isted)	

Kendall Fletcher (5) (Lindsay Tarpley; Heather O'Reilly) 2 56:26 NC Shots: Florida State 7, North Carolina 31 Saves: Florida State 18 (Ali Mims 13; Team 5), North Carolina 2 (Anna Rodenbough 2) NOTES: NCAA Tournament Quarterfinals. FSU advances to College Cup on penalty kicks 5-4

### # 7 FLORIDA STATE ...... 0 #4 UCLA ...... 4

### Dec. 2. 2005, College Station, TX (College Cup) ATTENDANCE: 6,701

Goals by period	1	2	Tot
Florida State	0	0	0
UCLA	2	2	4

### SCORING SUMMARY

1	38:08	UCLA	Christina DiMartino (4) (unassisted)		
2	42:49	UCLA	Danesha Adams (21) (Iris Mora)		
3	58:35	UCLA	Christina DiMartino (5)		
			(McCall Zerboni)		
4	77:44	UCLA	Kara Lang (17) (Stephanie Kron)		
Sh	Shots: Florida State 9 UCLA 20				

Saves: Florida State 3 (Ali Mims 3), UCLA 2 (Valerie Henderson 2) **NOTES:** NCAA Division I Women's Soccer Championships Semifinal. FSU's second College Cup appearance in last three seasons.

### 2006

JACKSONVILLE	0
#5 FLORIDA STATE	6
Nov. 10, 2006, Tallahassee, FL	
ATTENDANCE: 1,076	

Goals by period	1	2	Tot	
Jacksonville	0	0	0	
Florida State	4	2	6	

### SCORING SUMMARY

1	3:09	FSU	Kelly Rowland (4)		
			(Selin Kuralay; Becky Edwards)		
2	22:40	FSU	Katrin Schmidt (3) (Kelly Rowland)		
3	36:38	FSU	Katrin Schmidt (4) (Iraia Iturregi)		
4	43:02	FSU	Katrin Schmidt (5) (Kirsten van de Ven)		
5	47:42	FSU	Brittney Marriott (1) (unassisted)		
6	66:28	FSU	Annie Stalzer (1) (Victoria Damren)		
Shots: Jacksonville 5, Florida State 36					

Saves: Jacksonville 9 (Michelle Kmiotek 9), Florida State (Ali

Mims 0; Kimmy Diaz 0; Becky Thompson 0) NOTES: FSU improves to 7-0 all-time at home in NCAA Tourney

#21 CALIFORNIA					
Goals by period California	<b>1</b> 0	2	Tot		
Florida State	3	0	3		
SCORING SUMMA	<b>ARY</b> Selin Kuralay (	12)(unassiste	d)		

2	10:55	FSU	India Trotter (7) (Selin Kuralay)
3	26:27	FSU	Mami Yamaguchi (6) (Toby Ranck)
4	48:14	CAL	Katie Ratican (6)(unassisted)
Sh	ots. Cali	fornia 12	Florida State 16

Saves: California 2 (Nicole Jarbo 2), Florida State 2 (Ali Mims 2) NOTES: FSU moves to round of 16 for third time in four years

#15 ILL INOIS

#1	5 ILL	INOIS		 0
#5	FLOI	RIDA STA	ТЕ	 1
No	v. 19, 2	2006, Tallal	assee, FL	
AΤ	TEND	ANCE: 1,2	06	
~			-	T

Goals by period	1	2	Tot
Illinois	0	0	0
Florida State	1	0	1

### SCORING SUMMARY

Kelly Rowland (5) (Katrin Schmidt) 19:08 FSU Shots: Illinois 6, Florida State 9

Saves: Illinois 4 (Lindsey Carstens 4), Florida State 1 (Ali Mims 0: Team 1)

NOTES: FSU moves to quarterfinals for 3rd time in four years; Seminoles improve to 9-0 all-time at home in NCAA's

#23 CLEMSON			1
#5 FLORIDA STA	ГЕ		2
Nov. 19, 2006, Tallah ATTENDANCE: 1,75	,		
C 11		2	т.

Goals by period	1	2	Tot
Clemson	1	0	1
Florida State	0	2	2

### SCORING SUMMARY

Molly Franklin (6) (unassisted) Selin Kuralay (13) (Sarah Wagenfuhr) Becky Edwards (1) (unassisted) 30:27 CU 49:17 FSU 62:43 FSU

Shots: Clemson 11, Florida State 25

Saves: Clemson 5 (Ashley Phillips 5), Florida State 3 (Ali Mims 3) NOTES: FSU goes to back-to-back College Cups; Seminoles have been to three of the last four College Cups



2005 SEMINOLES AT THE COLLEGE CUP IN COLLEGE STATION, TEXAS

#5 FLORIDA STATE					
Goals by period	1	2	Tot		
Florida State	0	1	1		
Notre Dame	2	0	2		
SCORING SUMMA           1         35:32         ND           2         38:21         ND           3         51:22         FSU           Shots:         Florida State 10,           Saves:         Florida State 8 (	Courtney Roser Jill Krivacek (5) Kerri Hanks) India Trotter (8 Notre Dame 15 (Ali Mims 7; Libl	(Brittany Bo ) (Kelly Rowl	ck; and)		
Dame 1 (Lauren Karas 1 <b>NOTES:</b> NCAA Divis Semifinal; FSU's third ( score first-ever College (	sion I Women's S College Cup app				
2007 KENNESAW STA #14 FLORIDA ST Nov. 16, 2007, Talla ATTENDANCE: 96	FATE hassee, FL				
Goals by period	1	2	Tot		
Goals by period Kennesaw State	0	0	0		
Florida State	3	ŏ	3		
SCORING SUMMARY         1       11:03       FSU       Sanna Talonen (11) (Mami Yamaguchi)         2       14:52       FSU       Sanna Talonen (12) (Mami Yamaguchi)         3       26:43       FSU       Sanna Talonen (13) (Mami Yamaguchi)         Yamaguchi; Marissa Kazbour)       Shots: Kennesaw State 6, Florida State 26         Saves: Kennesaw State 10 (Katie Piotrowski 8; Team 2), Florida State 3 (Erin McNulty 0; Kate Milstead 3)					
LSU #14 FLORIDA ST Nov. 18, 2007, Talla ATTENDANCE: 86	hassee, FL				
Goals by period	1	2	Tot		
LSU	0	0	0		
Florida State <b>SCORING SUMMA</b> 1 20:24 FSU 2 66:43 FSU 3 73:27 FSU 4 74:36 FSU	1 Holly Peltzer (: Kirsten van de Kirsten van de Yamaguchi; Ra Mami Yamaguc	Ven (6) (unas Ven (7) (Mar chel Lim)	ssisted) ni		
<ul> <li>Shots: LSU 10, Florida State 30</li> <li>Saves: LSU 6 (Valerie Vogler 6; Jackie Moseley 0), Florida State 1 (Erin McNulty 1)</li> <li>NOTES: Florida State advances to the third round of the NCAA Tournament and will face Texas</li> </ul>					
#10 TEXAS #14 FLORIDA ST Nov. 23, 2007, Talla ATTENDANCE: 1,(	FATE hassee, FL				

Goals by period	1	2	Tot
Texas	0	0	0
Florida State	1	3	4

### SCORING SUMMARY

JU	Oldine	1001	
1	37:54	FSU	Sanna Talonen (14) (Katrin Schmidt)
2	46:47	FSU	Mami Yamaguchi (23) (Holly Peltzer)
3	67:35	FSU	Marissa Kazbour (3) (Marni Yamaguchi)
4	69:53	FSU	Rachel Lim (4) (Mami Yamaguchi;
			Lauren Switzer)

Shots: Texas 5, Florida State 29

Saves: Texas 7 (Dianna Pfenninger 4), Florida State 2 (Erin McNulty 2) NOTES: Florida State advances to NCAA Quarterfinals for third straight year

# NGAA TOURNAMENT HISTORY

SEMIINOLE



FSU DEFEATS CONNECTICUT IN 2007 TO ADVANCE TO ITS THIRD STRAIGHT COLLEGE CUP.

<b>Goals by period</b> Connecticut Florida State	<b>1</b> 1 1	<b>2</b> 1 1	<b>OT</b> 0 0	<b>O2</b> 0 1	<b>Tot</b> 2 3
SCORING SUMMA 1 3:51 UConn 2 17:41 FSU 3 57:47 UConn 4 81:38 FSU 5 103:56 FSU Shots: Connecticut 12, Saves: Connecticut 10 (Erin McNulty 3; Team NOTES: Florida Statt and fourth in last five y. NCAA Tourney play to #11 NOTRE DA	Brittany Teg Sanna Talor Annie Yi (7) Sanna Talor Sanna Talor , Florida State ) (Stephanie I 1) e advances to ears; FSU ran 14-0-0.	nen (15 7) (unas nen (16 nen (17 2 23 Labbe third s all-tim	) (Mami ssisted) 5) (Katri 7) (Katri 10), Flo straight ne record	i Yamaş in Schr in Schr orida S Collegg d at ho	guchi) nidt) nidt) tate 4 e Cup me in 2
					3
#14 FLORIDA S Dec. 7, 2007, Colle ATTENDANCE: 7,	TATE ge Station, '				3
#14 FLORIDA S Dec. 7, 2007, Colleg	TATE ge Station, '				

**NOTES:** NORE Dame 2 (Tauren Kara 2), Florida State 3 (Enin McKulity 3) **NOTES:** NCAA Division I Women's Soccer Championship Semifinal; FSU wins first College Cup game in school history

### #14 FLORIDA STATE ......0 #9 SOUTHERN CAL......2 Dec. 9, 2007, College Station, TX (College Cup) ATTENDANCE: 8,255

Goals by period	1	2	Tot
Florida State	0	0	0
Southern Cal	1	1	2

### SCORING SUMMARY

1 24:45 USC Marihelen Tomer (5) (unassisted) 2 75:02 USC Janessa Currier (5) (unassisted) Shots: Florida State 11, Southern Cal 18

Saves: Florida State 4 (Erin McNulty 4), Southern Cal 2 (Kristin Disen 2) NOTES: NGAA Division 1 Warney's Saver Chaming the

**NOTES:** NCAA Division I Women's Soccer Championship Final; FSU plays in first-ever national championship game

### 2008

MISSISSIPPI VALLEY STATE0
#6 FLORIDA STATE7
Nov. 14, 2008, Auburn, AL
ATTENDANCE: 390

Goals by period	1	2	Tot
Mississippi Valley State	0	0	0
Florida State	3	4	7

### SCORING SUMMARY

6:55	FSU	Tiffany McCarty (11) (Amanda
		DaCosta; Sanna Talonen)
10:56	FSU	Sanna Talonen (15) (Rachel Lim;
		Katrin Schmidt)
25:51	FSU	Sanna Talonen (16) (Julie Lancos)
49:25	FSU	Julie Lancos (1) (Lauren Switzer)
61:00	FSU	Lauren Switzer (5) (Jessica Price)
62:12	FSU	Toni Pressley (4) (unassisted)
64:01	FSU	Marissa Kazbour (4) (Toni Pressley;
		Jessica Price)

Shots: Mississippi Valley State 0, Florida State 28
Saves: Mississippi Valley State 12 (Kristin Swanson 11; Team 1), Florida State 0 (Kate Milstead 0; Kimmy Diaz 0)
NOTES: NCAA Tournament Opening Round; FSU school record for goals in an NCAA Tournament game

#6 FLORIDA STATE1
AUBURN0
Nov. 16, 2008, Auburn, AL
ATTENDANCE: 345

Goals by period	1	2	Tot
Florida State	1	0	1
Auburn	0	0	0

### SCORING SUMMARY

1 38:46 FSU Jessica Price (3) (Amanda DaCosta) Shots: Florida State 26, Auburn 10

**Saves:** Florida State 6 (Kate Milstead 6), Auburn 12 (Allison Whitworth 12)

**NOTES:** FSU advances to third round of NCAA Tournament for fourth consecutive year and for seventh time since 2000

#10 BOSTON COLLEGE0
#6 FLORIDA STATE1
Nov. 22, 2008, Tallahassee, FL
ATTENDANCE: 1140

Goals by period	1	2	Tot
Boston College	0	0	0
Florida State	0	1	1

### SCORING SUMMARY

1 64:32 FSU Tori Huster (4) (Sarah Wagenfuhr) Shots: Boston College 10, Florida State 27

Saves: Boston College 10 (Jillian Mastroianni 9; Team 1), Florida State 3 (Kate Milstead 3)

**NOTES:** FSU remains undefeated all-time at home in postseason play running record to 15-0-0; advances to quarterfinals for fourth consecutive year and for fifth time in school history

#6 FLORIDA STATE0
#1 NOTRE DAME
Nov. 28, 2008, South Bend, IN
ATTENDANCE: 2332

Goals by period	1	2	Tot
Florida State	0	0	0
Boston College	1	1	2

### SCORING SUMMARY

1 18:10 ND Jessica Schuveiller (1) (Kerri Hanks)
 2 76:06 ND Taylor Knaack (5) (Kerri Hanks)
 Shots: Florida State 11, Notre Dame 12
 Saves: Florida State 3 (Kate Milstead 3), Notre Dame 3 (Kelsey Lysander 2, Team 1)

NOTES: NCAA Quarterfinals



2007 SEMINOLES AT THE COLLEGE CUP IN COLLEGE STATION, TEXAS


SEMINOLES

# NGAA TOURNAMENT HISTOR

	V G	n In	LĽ
2009 SOUTHEASTERN LOUISIANA			
<b>Goals by period</b> Southeastern Louisiana Florida State	<b>1</b> 1 4	<b>2</b> 0 0	<b>Tot</b> 1 4
SCORING SUMML           1         0:57         FSU           2         13:39         FSU           3         19:16         SLU           4         27:46         FSU           5         43:21         FSU           Shots:         SE Louisiana 5,           Saves:         SE Louisiana 4 (           1         (Erin McNulty 1)	Jessica Price Jessica Price Maiya Coope Ella Stephan Breezy Hupp Florida State 2	(14) (Lauren er (14) (unass (3) (Becky E o (2) (Alex G 22	Switzer) iisted) Edwards) rown)
CALIFORNIA #6 FLORIDA ST Nov. 15, 2009, Talla ATTENDANCE: 96	ATE hassee, FL		
<b>Goals by period</b> California Florida State	<b>1</b> 0 2	<b>2</b> 0 1	<b>Tot</b> 0 3
SCORING SUMM           1         33:03         FSU           2         40:18         FSU           3         73:12         FSU	ARY Jessica Price Tiffany McC Toni Pressley Lauren Switz	arty (17) (A. v (2) (Becky I	DaCosta)
<b>Shots:</b> California 8, Flo <b>Saves:</b> California 2 (C McNulty 5	orida State 8	,	State 5 (Erin
#22 TEXAS A&M			
<b>Goals by period</b> Texas A&M Florida State	<b>1</b> 0 0	<b>2 OT</b> 1 0 1 0	<b>O2 Tot</b> 0 1 1 2
SCORING SUMML 1 54:49 TAMU 2 64:48 FSU 3 107:59 FSU Shots: Texas A&M 8, 1 Saves: Texas A&M 8, 1 1 (Erin McNulty 1) NOTES: Advances to and for sixth time in sel	Rachel Shipl Lauren Switz Jessica Price Florida State 2 Kristin Arnold quarterfinals	zer (2) (Casey (16) (Tiffany 1 7; Team 1),	Short) McCarty) Florida State
#5 NOTRE DAME			
<b>Goals by period</b> Notre Dame Florida State	<b>1</b> 2 0	<b>2</b> 0 0	<b>Tot</b> 2 0
SCORING SUMMA 1 38:35 ND 2 39:26 ND Shots: Notre Dame 14 Saves: Notre Dame 5 McNulty 1)	Melissa Hen Haley Ford ( , Florida State	3) (Rose Áug 14	ustin)

Saves: Notre Dame 5 (Nikki Weiss 5), Florida State 1 (Erir McNulty 1)

**NOTES:** FSU falls for the first time at home in postseason play ending a streak of 18 consecutive victories.



SANNA TALONEN SCORED EIGHT GOALS DURING THE 2007 NCAA TOURNAMENT.

### 2010

MIDDLE TENNESSEE STATE				
<b>Goals by period</b> Middle Tennessee State Florida State	<b>1</b> 0 1	<b>2</b> 0 2	<b>Tot</b> 0 3	
SCORING SUMMARY         1       44:58       FSU       Breezy Hupp (4) (Tori Huster)         2       50:28       FSU       Casey Short (4) (unassisted)         3       59:32       FSU       Casey Short (5) (Amanda DaCosta)         Shots: Middle Tennessee State 5, Florida State 15				

**Saves:** Middle Tenenssee State 4 (Rebecca Cushing 4), Florida State 4 (Kelsey Wys 4)

ATTENDANCE: 785

Goals by period12South Florida10Florida State11

### SCORING SUMMARY

1	23:59	FSU	Kassey Kallman (3) (Tiana Brockway)
2	44:45	USF	Sharla Passariello (4) (unassisted)
3	59:47	FSU	Toni Pressley (4) (Penalty Kick)
Sh	ots: USF	5, Flor	ida State 12
Saves: USF 4 (Nicole McClure 4), Florida State 1 (Kelsey Wys 1)			

Goals by period	1	2	Tot
Marquette	0	0	0
Florida State	1	2	3

### SCORING SUMMARY


1	7:51	FSU	Rachel Lim (3) (Kassey Kallman)	
2	54:37	FSU	Ella Stephan (1) (Pressley, Huster)	
3	83:18	FSU	Breezy Hupp (5) (Ines Jaurena)	
Shots: Marquette 16, Florida State 12				
Saves: Marquette 4 (Natalie Kulla 4), Florida State 1 (Kelsey				
Wys 5, Team 2)				

#11 FLORIDA ST	АТЕ		0
#1 STANFORD.			5
Nov. 26, 2010, Palo A ATTENDANCE: 21	,		
ATTENDANCE: 21.	55		
Goals by period	1	2	Tot
Florida State	0	0	0
Stanford	1	4	5

### SCORING SUMMARY

1	30:44	STAN	Mariah Nogueria (5) (Chrsten Press;	
			Alina Garciamendez)	
2	55:35	STAN	Lindsay Taylor (10) (Camille Levin)	
3	59:25	STAN	Christen Press (26) (Annie Case)	
4	77:34	STAN	Teresa Noyola (10) (Kristy Zurmuhlen)	
5	85:14	STAN	Marjani Hing-Glover (4) (Morgan Redman)	
Sh	Shots: Stanford 22, Florida State 6			

Saves: Stanford 0 (Emily Oliver 0), Florida State 1 (Kelsey Wys 10)



Tot

2

2007 NATIONAL CHAMPIONSHIP GAME - FLORIDA STATE VS. SOUTHERN CALIFORNIA

# FSU MEDIA INFORMATION

### A NOTE TO THE MEDIA, FANS AND OPPONENTS

Assistant Sports Information Director Jason Leturmy of the Florida State Sports Information Office is ready to assist you with any questions or requests you may have regarding the 2011 Women's Soccer program, alamanac, coaches and student-athletes. Please do not hesitate to phone - (850) 644-3920, fax – (850) 644-3920, email – jleturmy@fsu.edu or write a letter to the sports information office at PO Drawer 2195, Tallahassee, FL 32316. All package shipments should be sent to Florida State Sports Information, 403 Stadium Drive West, Room D0107, Tallahassee, Fla., 32306.

## PLAYERS AND COACHES INTERVIEWS

All player and coach interviews must be arranged through the Florida State Sports Information Office by contacting Jason Leturmy at (850) 644-3920 or via cell at (850) 228-7568. Player's home phone numbers and cell phone numbers will not be given to members of the media. Players and coaches should not be called directly under any circumstances including contact through Facebook and Twitter.

## HOW TO COVER THE SEMINOLES

Members of the media will be provided with weekly releases and games notes, while the alamanac and virtual yearbook will be available online at www. seminoles.com. Updated individual and team stats will be available immediately following every match and games stories with a box score will be emailed, faxed and posted to the official athletic department web site at www.seminoles.com following each match. If you would like to be included on an email list, please contact Jason Leturmy. Media wishing to report on the game from the press box or the stands do not need to request credentials for regular season home matches and seating will be provided for any media covering FSU women's soccer games. Credentials are required for all photographers wishing to gain field access during the game. Credentials are also required if Florida State hosts any NCAA Tournament matches. All home matches are played at the Seminole Soccer Complex (1,500). The complex is located just north of the FSU football practice field off of Spirit Way. Guests may park in the Spirit Way parking lot located to the northeast of the Softball Complex or the parking garage located to the north of the Seminole Soccer Complex.

### FSU ON THE WEB

All the game stories, updated stats, weekly releases, photo galleries, live stat links and Seminole soccer news you could ever ask for is available 24 hours a day, seven days a week at www.seminoles.com, the official athletic website for Florida State University. Be sure to make Seminoles.com your first stop for all Florida State women's soccer information.

### SPORTS INFORMATION DIRECTORY



Jason Leturmy Assistant SID/Soccer



Kerwin Lonzo Associate SID



Steve Stone Assistant SID



Elliott Finebloom SID/Assistant AD



**Bob Thomas** Associate SID



Maryjane Gardner Program Associate

**Contact Us At:** Phone: 850-644-1403 / Fax: 850-644-3820

> Address Inquiries To: Florida State Sports Information PO Drawer 2195 Tallahassee, FL 32316

Ship Overnight Packages To: Florida State Sports Information 403 Stadium Drive West, Room D0107 Tallahassee, FL 32306

### DIGITAL MEDIA DIRECTORY



Ryan Pensy Director





Scott Kotick Assistant Director



Brandon Mellor Senior Writer



Deputy SID



Zach Stipe Assistant SID



**Christa Salerno** Graduate Assistant

Z relevin ser will and fax we ma list to sta sea for Cr

Ē

## 2011 SOCCER SCHEDULE

800, 19 800, 21 800, 26 800, 26

SEPT. 2 SEPT. 9 SEPT. 9 SEPT. 11 SEPT. 15 SEPT. 22 SEPT. 23 SEPT. 23 at orecon state at portand New Mexico North Florida

MARQUETTE AT UAB AT FLORIDA MERCER AT UAKE FOREST AT OUKE AT OUKE AT CLEMSON NORTH CAROLINA

007. 2 007. 3 007. 12 007. 12 007. 23 007. 23

NC STATE CT VIRCINIA MARYLAND COSTON COLLECE MIAMI GT VIRCINIA TECH 7:00 Pimi 2:00 Pimi 7:00 Pimi 1:00 Pimi 8:00 Pimi 1:00 Pimi 7:00 Pimi 7:00 Pimi

10:00 P.M.

8:00 P.M.

7:00 P.M.

2:00 P.M