FLORIDA @ STATE



Dajaz DeFrand 2023 ACC Freshman of the Year Three Time All-American



Jeremiah Davis 2023 ACC Field Performer of the Year 2023 ACC Championship MVP Seven Time All-American

TRACKSFIELD 2024 RECORD BOOK

Quick Facts/Table of Contents

| CREDITS | What's Inside | |
|--|---|-------|
| Editors: Tim Hofmann & Christa Salerno | Quick Facts/Table of Contents | 1 |
| Writing, Research & Editing Assistance: Elliott Finebloom, Steven | | |
| McCartney, Christa Salerno, Bob Thomas, Steve Stone, Chuck Walsh, Bret Clein, Kelsey Wiciniski, Rob Wilson, Bob Perrone. | Coaching & Support Staff | 0 |
| Covers & Design: Tim Hofmann | Bob Braman and Rick Argo | |
| Covers a Design. Thir formann | Matt Kane and Harlis Meaders | |
| FSU Photographers: Mitch White, Ryals Lee, Ross Obley, Mike Olivella, Bill Pearce, Perrone Ford, Mike Erdelyi, Susan Erdelyi, Ben | Baylee Mires and Leevan Sands | |
| Ennis, Cheryl Treworgy, Don Juan Moore, Bob Thomas, Michael | Support Staff | 5 |
| Scott, Colin Abbey, Kirby Lee, FSU Photography Services (Bill Lax), The ACC. | This Is FSU Track & Field/Cross Country | |
| | USTFCCCA National Awards | |
| FLORIDA STATE UNIVERSITY | National Academic Honors | 9 |
| President Richard McCullough | Awards & Honorees | |
| Location Tallahassee, Fla. | Two-Sport Tradition | |
| Enrollment 42,876 Founded 1851 | Olympians | |
| Symbol Seminoles | USTFCCCA Regional Awards | |
| Colors Garnet and Gold | Hall of Famers | |
| Conference ACC Facilities Mike Long Track (Track & Field) | Track & Field | |
| Apalachee Regional Park (Cross Country) | Men's All-Time Finishes & Head Coaches | 20 |
| Director of Athletics Michael Alford Faculty Athletics Representative Tash Fisher | Women's All-Time Finishes & Head Coach | |
| | National Champions | |
| FLORIDA STATE TRACK & FIELD/ CROSS Country Quick Facts | Men's All-Time All-Americans | |
| Facilities Mike Long Track (Track & Field) | Women's All-Time All-Americans | |
| Apalachee Regional Park (Cross Country) Head Coach (M/W Track & Field; M XC) Bob Braman | Men's All-Time ACC Indoor Champions | |
| Associate Head Coach (Men's Sprints) Ricky Argo | Men's All-ACC Indoor Honors | |
| Associate Head Coach (Women's Sprints/Hurdles) Matt Kane | Men's ACC Indoor Championship Results | |
| Assistant Coach (Women's XC/Distance) Baylee Mires Assistant Coach (Throws) Harlis Meaders | Women's All-Time ACC Indoor Champions | |
| Assistant Coach (Jumps) Leevan Sands | Women's All-ACC Honors | |
| Director of Operations Dillon Yearby Track & Field National Championship Teams | Women's ACC Indoor Championship Results | |
| 1984 (Women, Outdoor), 1985 (Women, Indoor), 2006 (Men, | Men's All-Time ACC Outdoor Champions | |
| Outdoor) and 2008 (Men Outdoor). Track & Field ACC Championships | Men's All-ACC Outdoor Honors | |
| Men: 24 (12 Indoor, 12 Outdoor) | Men's ACC Outdoor Championship Results | |
| Women: 9 (4 Indoor, 5 Outdoor) | Women's All-Time ACC Outdoor Champions | |
| Individual National Champions Men: 37 (22 Outdoor, 15 indoor) | Women's All-ACC Outdoor Honors | |
| Women: 33 (21 Outdoor, 12 Indoor) | Women's ACC Outdoor Championship Results | |
| Individual ACC Champions Men: 237 (134 Outdoor, 103 indoor) | Men's Metro Conference Championship Results | |
| Women: 189 (120 Outdoor, 69 Indoor) | Women's Metro Conference Championship Results | |
| Cross Country ACC Championships | ACC Academic Honors | |
| Men: 1 Women: 6 | Academic Honors | |
| FLORIDA STATE MEDIA INFO | Indoor & Outdoor Top-10 Lists | |
| All interview requests must be coordinated with Tim | Facilities | |
| Hofmann (Track & Field) or Christa Salerno (Cross | Mike Long Track | 53-54 |
| Country) in the sports information department at least | Apalachee Regional Park | |
| 24 hours in advance. Media members are prohibited | Administration | |
| from reaching out to athletes directly via phone, email | | |

I

or social media.

TBD

Twitter

Instagram Facebook

Sports Information Contacts

CROSS COUNTRY/TRACK & FIELD SOCIAL MEDIA

@fsu_track /FSUSeminolesCrossCountry/; /FSUTrack/

@FSU_Track

Coaching Staff



Bob Braman

Head Coach - Men's Cross Country, 23rd season Women's Cross Country, 10th Season Men's & Women's Track & Field, 21st season

Bob Braman is in the midst of his second decade at Florida State University as the second-longest tenured head coach in Seminole

athletics, leading the men's cross country and both the men's and women's indoor and outdoor track & field teams. Since succeeding Hall of Fame track & field coach Terry Long prior to the 2004 season, Braman's Noles have become a national brand, highlighted by a pair of men's NCAA Outdoor Championships in 2006 and 2008.

He begins his 23rd season directing the men's cross country team and 21st season at the helm of the men's and women's track & field programs. Braman also has returned to the role as the women's cross country coach for his 10th season. Along the way, the FSU men have carved out 20 top-10 NCAA Championship finishes after finishing 4th at the 2022 NCAA Outdoor Championships while the women added their seventh top-10 finish at the 2019 NCAA Outdoor meet.

Meanwhile, the men's cross country team has made the NCAA Championships in 14 out of the last 19 years. In 2021, Braman coached Adriaan Wildschutt to a runner-up finish at the 2020 NCAA Cross Country Championships, the highest finish by a Seminole in school history.

Simply put, the Seminoles are synonymous with success on the national stage.

Florida State's trophy case provides substantial evidence. In addition to the two NCAA Championships – among 12 top-four finishing trophies – the U.S. Track & Field and Cross Country Coaches Association (USTFCCCA) bestowed the Seminoles with the John McDonnell Award for the 2010-11 and 2011-12 seasons.

Over the course of his career, the Seminole men have lifted the ACC championship trophy 25 times, adding their 13th outdoor title in 2022 to go along with 12 indoor title celebrations. Meanwhile, the women had a successful 2021 season with a Co-ACC Championship on the indoor side and an outright outdoor ACC Championship. The women have now won four indoor titles to go with their four outdoor titles. Their resume includes a pair of ACC Triple Crowns, sweeping cross country, indoor and outdoor team titles in 2008-09 and 2013-14.

Beyond the team success, the Noles have amassed 449 All-American honors between the track & field and cross country programs, producing 40 national champions on the track. In 2011, Ngoni Makusha became FSU's first Bowerman Award winner and in 2021 Trey Cunningham won collegiate track's highest honor.

FSU's excellence has allowed Braman to stockpile a total of 50 national, regional and conference Coach of the Year honors. He won three consecutive USTFCCCA National Coach of the Year awards (2006-08) for outdoor track & field, 28 ACC Coach of the Year honors and 19 South Region Coach of the Year awards.

The men's cross country program has advanced to the NCAA Championships 14 times, highlighted by a runner-up finish in 2010 and a fifth-place showing in 2012. Prior to his arrival, the Noles had just one NCAA Championship appearance and two All-Americans.

11 Noles have earned All-American honors under Braman, who also produced the first five All-American women's honors in FSU's NCAA era.

Prior to his arrival in 2000, the FSU men's cross country team had not finished higher than seventh in nine ACC Championship meets. Braman matched that all-time best finish in his first season and hasn't looked back. The Noles have 17 top-five ACC finishes, highlighted by the program's first ACC title in 2010 and five runner-up finishes.

FSU has won five NCAA South Region titles. The 2012 title was the first at Apalachee Regional Park, FSU's home course, which Braman was instrumental in designing and developing in a joint venture with Leon County, the Gulf Winds Track Club and the university. The course hosted the 2021 NCAA Outdoor Championships.

In addition to his work with the men, Braman also laid the foundation for the women's cross country program from 2000-06, guiding them to the first NCAA Championship appearances (2002, 2003 and 2006) in school history.

Prior to his arrival in Tallahassee, Braman enjoyed 17 years of success at the University of South Florida. He began his career as the men's cross country assistant in 1983, was promoted to head coach in 1985 and launched the women's program in 1986. He was named USF's first track & field coach in 1991.

A Tampa, Fla. native, he graduated from the University of Florida in 1980. A three-year captain of the cross country team, he earned All-SEC honors in cross country (1979-80) and indoor track (1979) while setting the school record in the indoor three-mile run.

He is married to the former Debbie Turner. They have two sons, Steven and Tyler, who are Florida State graduates.



Ricky Argro

Associate Head Coach (Men's Sprints & Relays, 9th season)

Ricky Argo enters his 9th season as the men's sprints and relays coach for the Seminoles and has been instrumental in the Noles' recent success on the track.

Over the past eight seasons, his charges have piled up 41 All-American honors between the indoor and outdoor campaigns highlighted by 14 All-American honors in the 2021 season and 24 ACC champions. The Noles captured their 13th ACC Indoor title in 2022.

Just last season, five FSU sprinters were first or second team All-Americans as was the men's outdoor 4 x 100 relay team.

Forced to rebuild the roster upon his arrival in 2015, Argro replenished the ranks by landing stars Darryl Haraway, Andre Ewers, Kasaun James, Matherson and Banks and surrounding them with quality complementary pieces through resourceful recruiting and development.

His success with early siignees became evident in 2019 when James swept ACC Indoor Championship Track MVP and ACC Indoor Track Performer of the Year honors, while Ewers won his second consecutive ACC Outdoor Championship Track MVP honor. Bryand Rincher's accolades spanned the 2019 indoor and outdoor seasons, sweeping ACC Freshman of the Year honors. Rincher was the lone Nole to earn first-team All-American honors in both seasons as the only freshman to advance to the NCAA finals in the 60-meter and 100-meter dashes.

Banks added to the list, claiming the 2020 ACC Indoor Freshman of the Year honors.

FSU's new depth was on display when they charged from sixth place entering the final day of the ACC Indoor Championships to a share of the team title. The Noles qualified a conference-record six men to the 60-meter dash finals and piled up 25 points, and stacked on 29 points in the 200 final with a 1-2-3 finish leading five finalists.

Haraway, the centerpiece to Argro's first recruiting class, was the 2017 ACC Indoor 60- and 200-meter champion, earning Track MVP honors.

In all, Argro's men have amassed 42 All-ACC honors, including 20 first-team selections.

The 2019 4x100 relay team of Rincher, Matherson, Michael Timpson and Ewers broke the NCAA Championship record in a runner-up finish at 38.08.

The success further validates Bob Braman's hiring of Argro, who built his reputation as a high school and private coach in Central Florida since graduating from FSU in 2006. Argro guided Orlando's First Academy to three consecutive 1A boys state runner-up finishes and the girls to back-to-back top-eight showings, producing 15 state champions.

In addition to that team's success, Argro also helped develop former Noles sprinter Marvin Bracy, a 2016 Olympian, and his cousin Levonte Whitfield, who starred for the FSU football team. Together they were the top-ranked 100-meter high school runners nationally from 2011-13. Additionally, he coached future NCAA champion and Team USA member Teahna Daniels at First Academy.

Argro's passion for coaching has roots back to his days at Lyman High School, where he was mentored by Fred Finke and Marcus O'Dell. It was nurtured during his four seasons with the Noles, where he helped qualify two All-American 4×100 relay teams to the NCAA Championship meet, while earning All-ACC honors under Ken Harnden, the man he replaced on the FSU staff.

Argro and his wife lona are the proud parents of four daughters – Tamera, Isis, Yahirah and London.

Coaching Staff



Matt Kane Associate Head Coach (Hurdles & Women's Sprints, 5th season)

Returning to the collegiate ranks in September of 2019, Matt Kane wasted no time putting his stamp on the Florida State women's sprints and the men's hurdle groups and is considered one of the top assistant coaches in the country.

Last year, Kane coached true freshman Dajaz DeFrand and molded her into one of the top sprinters in the country. She was named both the ACC Indoor and Outdoor Rookie of the Year and was the Most Valuable Performer at the ACC Outdoor Championship and earned All-America honors in the indoor 60 and 200m and outdoors in the 100m.

Kane's charges had a phenomenal 2022 campaign highlighted by his coaching of fTrey Cunningham to one of the greatest hurdle seasons in collegiate season. Cunningham won national titles in both the 60m hurdles and the 110m hurdles and holds the second-fastest time in collegiate history in both events. Cunningham won The Bowerman, college track and field's most prestigious award. Kane also helped Edidiong Odiong to a great season in the sprints. Odiong was a national qualifier for the 60m dash, 100m dash and 200m dash. Odiong broke the ACC and school record in the 100m dash and was the Most Valuable Performer at the ACC Outdoor Championships where she won the ACC titles in both the 100m dash and 200m dash. Kane also helped the women's 4x100m relay to an ACC record and a fifth-place finish at the NCAA Outdoor Championships. In total, Kane coached nine ACC champions in the 2022 season.

In 2021, Kane helped the Noles capture two individual titles at the ACC Indoor Championships with Jayla Kirkland (60m) and Trey Cunningham (60m hurdles) each picking up individual titles. Kirkland came back at the ACC Outdoor Championships and captured the 100m title and Cunningham took home the 110m hurdles title. Kane helped three Noles in All-American honors in 2021.

The initial success under Kane should come as no surprise. He arrived in Tallahassee with 18 years of coaching experience and an impressive list of accomplishments, having produced six NCAA champions, an IAAF world champion and 160 first-team All-Americans between the NCAA Division I and NJCAA ranks.

Prior to joining the Noles, Kane coached professionally for four years with Austin, Texas-based Axis Athletics, where he also served as a consultant for adidas. Prior to that, the Oklahoma native spent four seasons (2012-15) as the sprints and hurdles coach at Alabama and two seasons as the men's sprints and hurdles coach at Oklahoma (2010-11).

Seymour and Cunningham were historically good in 2020. Seymour qualified for the NCAA Indoor Championships in both the 60-meter dash (7.17) and 200-meter dash (22.82). Those times came at the ACC Indoor Championships, where she became the first woman to win three consecutive championship track MVP honors.

Cunningham, one of three finalists for USTFCCCA Performer of the Year, finished the season ranked No. 1 collegiately in the hurdles. Unbeaten against collegiate competition, he set the ACC record (7.51) and went on to become the first three-time ACC 60-meter hurdles champion.

Both Seymour and Cunningham, who set school records in the 200 dash and 60 hurdles, respectively, were honored as ACC and South Region Track Performers of the Year.

Kane's athletes posted 10 FSU top-10, all-time indoor marks, including four in the men's 60 hurdles. Kirkland shared the No. 2 spot in the 60 (7.17) with Seymour, while Janae Caldwell owns the No. 4 position in the 400.

If not for the cancellation of the NCAA Indoor Championships due to the coronavirus pandemic, Kane would have likely added to the list of NCAA champions he has mentored.

Alabama's Ramona Burchell won three sprint NCAA – two in the 60-meter dash and one in the 100-meter dash – and set the since-broken NCAA record in the 60 when she ran 7.08 to win the 2014 SEC title. In addition to Burchell's 2014 60-meter title, Diondre Batson won the men's indoor 200-meter title the same year. Kane's first NCAA champion was Oklahoma's Ronnie Ash, who won the 60-meter hurdles title in 2010. A year later, it was Mookie Salaam who delivered his second NCAA crown, claiming the 200-meter indoor title.

Those efforts did not go unrecognized as Kane was selected by his peers as the 2011 Midwest Region Men's Outdoor Assistant Coach of the Year and the 2013 South Region Men's Outdoor Assistant Coach of the Year.

Kane cut his coaching teeth in the junior college ranks, with a five-year stint (2001-05) as the sprints coach at Butler (Kan.) County Community College. In a four-year run (2006-09) as the head coach at Barton (Kan.) County Community College, he guided the program to a sweep of the NJCAA men's and women's indoor titles in 2006.

Among his junior college pupils, Ryan Brathwaite became the youngest IAAF World Champion in the 110-meter hurdles in 2009, while representing Barbados. Brathwaite's Barton teammate, Panama native Alonso Edward, won silver in the 200-meter dash behind Usain Bolt's world record.

Not surprisingly, Kane earned NJCAA Men's National Coach of the Year honors in 2009.

The connections Kane has made through his time in the collegiate and professional ranks have further enhanced his reputation as an elite recruiter, both domestically and abroad, where he has deep ties in the Caribbean as well as Europe.

Kane and his wife Diana have two children, Lucas and Emily.



Cody Halsey

W. Head Cross Country Coach, (1st season) Assistant Coach (W. Distance, 1st season)

Cody Halsey enters her first season as the women's head cross country coach in 2023-24.

Halsey comes to Tallahassee after serving as an assistant for Miami from 2019-2023, where she was the head coach for distance running for both the men's and women's teams.

While in Coral Gables, Halsey helped the Hurricanes rewrite the record book, establishing 15 program records. Additionally, 53 student-athletes turned in times ranked within the top five in Miami history.

She also led the women's team to the highest finish in program history at the 2022 ACC Cross Country Championships.

Daphnee Lavassas became one of the most decorated distance athletes, earning All-South Region honors in 2022 behind a 22nd place finish in the 6K at the NCAA South Regional Cross Country Championships. It was the best performance for a Miami runner in 17 years.

Halsey helped three Hurricanes establish nine new individual program records between indoor and outdoor. Lavassas owns the outdoor records in the 3,000m (9:16.46), 5,000m (16:13.27) and 10,000m (33:59.53) in addition to the 3,000m (9:24.02) and 5,000m (16:18.29) indoor. Natalie Varela also established indoor and outdoor marks, set the outdoor record in the 1,500m at 4:20.04 and indoor 1,000m at 2:52.44. Bianca Banato was also the record-setter in the 3,000m steeplechase.

Halsey also led the distance medley relay to a program-best in 2022.

Leading the men's team, Ayman Zahafi became on the most decorated middle distance runners in Miami program history behind three All-American honors. He was the ACC Outdoor Champion in the 800m in 2022 with a time of 1:46.79. He went on to finish 15th at the NCAA Championships that same year.

Zahafi set the outdoor school record in the 1,500m (3:46.68) and Cannon established the new record in the 3,000m (8:29.17). Zahafi established three indoor school records in the 800m (1:47.30), 1,000m (2:24.60) and mile (4:05.83). Cannon holds the 3,000m at (8:17.27).

Miami also had its first men's USATF U20 Outdoor Track and Field Championship qualifier in the 1,500m and 5,000m on her watch, Enrique Borrego.

Prior to Miami, Halsey spent three seasons as an assistant coach for Oklahoma State where she helped lead the OSU distance group to 23 All-America honors and 22 Big 12 titles, while both teams qualified for the NCAA XC Championships.

With her help, three Cowgirls competed in the final of the 1,500m final at the 2019 NCAA Championships. Sinclaire Johnson ran the second-fastest mark (4:05.98) in collegiate history to win the title. Her performance now ranks third all-time and she later lowered her school record at the USATF Outdoor Championships (4:03.72).

During the Indoor season, Halsey helped the women's distance medley relay to a thirdplace finish at the NCAA Championships, setting the school record.

In 2018, Halsey assisted Isai Rodriguez to a fourth-place finish in the men's 10K at the NCAA Championships, which was the highest in OSU history.

From 2014-16, Halsey was an assistant coach at Saint Louis University.

Halsey was a standout student-athlete at North Dakota State University, winning four Summit Leage titles that included the 800m and 1,500m runs as well as the steeplechase and as a member of the 4x400m relay. She is still a part of the program record-setting 4x800 relay and her times in the 800m (2:07.62), 1,500m (4:28.01) and steeplechase (10:44.94) are among the top-10 in NDSU history for outdoor track and field.

Halsey still holds the mile school record at 4:56.62, a mark that was set back in 2009.

Coaching Staff



Leevan Sands

Assistant Coach (Jumps, 2nd season)

Leevan Sands enters his second season as an assistant jumps coach for the FSU track and field program. Sands previously served as an assistant track & field coach at the University of Northern Colorado for two years.

Coach Sands took the jumps squad to new heights during the 2022 season. In the outdoor season, Sands helped coach Jeremiah Davis and Isaac Grimes who finished second and third at the NCAA Outdoor Championships in the long jump. Sands also helped Davis and Jacore Irving to qualify for the triple jump at the NCAA Outdoor Championships where Davis finished seventh.

Last season, he continued to have a huge impact on the success of the program with Davis earning four more All-America honors. Davis finished third in both the long and triple jump at the NCAA Indoor National Championships and he finished third in the triple jump and seventh in the long jump. He was also the ACC's Most Valuable Performer at the indoor championships where he won both the long and triple jump and he was the league champion in the outdoor long jump.

Before turning to coaching, Sands enjoyed a 13-year professional career that was highlighted by winning the bronze medal at the 2008 Olympic Games in the triple jump, while representing the Bahamas.

He was also the CEO of Sands Pro Apparel for four years and co-owner of Sno Bix and Sand Pit Snacks.

Sands is a four-time Olympian and 12-time Bahamas national champion. He currently holds the Bahamian national record in the triple jump (17.59) for outdoor and the long jump (8.10) in indoor.

He also won the silver medal at the 2015 Pan American Games and bronze medals from the 2002 Commonwealth Games, the 2003 World Championships, and the 2015 North American, Central American, and Caribbean Championships.

Sands took on the role of a spokesperson for the Bahamas in 2008 and helped mentor kids from his home country, including the 2016 NCAA triple jump champion.

Sands served as a volunteer assistant at Auburn High School in Opelika, Alabama, for two seasons where he helped produce two state champions in addition to the No. 3 triple jumper in the country. He also coached local junior basketball and youth baseball teams.

Sands graduated from Auburn University in 2005 with a degree in adult education. He was the 2003 NCAA long jump champion and the NCAA triple jump champion in 2004.

In 2004, Sands was named the SEC Scholar Athlete of the Year.

Prior to his collegiate career, Sands was the Gatorade Athlete of the Year after winning gold in the long, triple, and high jump at the High School National Championships in 1999. He was also the indoor high school champ in the long and triple jump where he set the record in the triple jump (52'8").



Harlis Meaders

Assistant Coach (Throws) (2nd consecutive season, 20th at FSU)

Harlis Meaders returns to the Seminoles for his second stint with Florida State University as an assistant coach who will work primarily with the throwers.

During his 29-year collegiate coaching career, Meaders has coached 58 NCAA All-Americans, three NCAA Individual Champions, and an Olympian.

His return has already made a huge impact on Florida State's production from their throwers. Last year, he tutored Caisa-Marie Lindfors who had battled injuries throughout her career and both were rewarded when she earned All-America honors with a fourth place finish in the discuss at the NCAA Outdoor Championships.

Meaders is a 1992 graduate of the University of North Carolina where he earned a degree in speech communications while competing in the discus, shot put, and 35-pound weight throw. He won three ACC titles during his time at UNC as he was the back-to-back discus champion in 1991 and 1992 and also secured the indoor weight throw crown in 1992. The Monroe, North Carolina native held the UNC record in the discus (56.95m) for 23 years which now stands second in the all-time UNC rankings.

Meaders kicked off his coaching career at Western Carolina, where he spent three years as an assistant coach and earned a master's degree in physical education.

After his stint at Western Carolina, Meaders would spend the next 18 years at Florida State where he cultivated one of the most successful throws programs in collegiate track and field. Meaders contributed to Florida State winning the USTAFCCCA NCAA Division I Men's Program of the Year Award in 2011 and 2012. FSU throwers captured 22 All-America honors and 22 ACC titles while setting numerous school records under Meaders. He notably coached two-time NCAA shot put champion Garrett Johnson and two-time Olympian Dorian Scott.

In 2012, Meaders left the Seminoles for his alma mater, UNC, where he would spend seven years as the Head Track & Field Coach. During his time with the Tar Heels, his student-athletes achieved 29 All-America selections and established a strong academic reputation, showcasing excellence both on and off the oval.

Meaders spent the 2021 and 2022 seasons as Director of Track & Field and Cross Country at Colgate University where he made great strides in building the Raiders' track and field program. In his first year, Meaders guided the women's track and field team to their best finish at the Patriot League Outdoor Championships in six years.

Coaching Staff Ian Kellogg



Assistant Coach (1st season)

The 2023-24 season marks lan Kellogg's first year as an Assistant Coach for the Florida State running program after serving as an Assistant Coach at Ohio University last season.

Prior to Ohio, Kellogg served as the graduate assistant coach

for the men's and women's distance programs at Purdue Northwest University during the 2019-20 academic year. While his time at PNW was cut short due to COVID-19, Kellogg gained experience in developing and implementing training plans, recruiting prospective student-athletes, and hosting the 2019 GLIAC Cross Country Championship meet. Additionally, he led two athletes to school record-setting performances.

While earning his undergraduate degree from Otterbein University, Kellogg served as a three-time team captain for the Cardinals in both cross country and track & field. He was a four-time national qualifier at the Division III level – twice in cross country, once in the 3000m steeplechase, and another as a member of the distance medley relay, where he anchored his squad to All-American honors with an eighth place finish at the NCAA Indoor Championships.

In the fall of 2018, Kellogg helped guide the Cardinal cross country team to its first conference title since 2004, en route to the team's first bid to the NCAA Championship meet in over two decades. Additionally, Kellogg garnered numerous Academic All-American awards throughout his career – graduating with Magna Cum Laude honors.

Kellogg earned his bachelor's degree English and recently received his Master's in Coaching Education from Ohio University.

In the classroom, Halsey was a USTFCCCA Academic All-American in 2008 and she was a member of the CoSIDA Academic All-America second team.

She began her coaching career with the Bison as a volunteer assistant where she helped develop NCAA qualifiers on a consistent basis.

Halsey received two degrees from NDSU, Zoology (pre-med) and Art with a focus on painting and photography. She began her master's degree in exercise science and finished her thesis.

A native of Martinsdale, Montana, Halsey is the daughter of Sky and Eileen Halsey.



Ethan Meydrich

Assistant Coach (1st Season)

The 2023-24 season is the first season for Ethan Meydrich as an Assistant Coach with the Florida State track and field/cross country.

Prior to FSU, he was a volunteer Assistant Coach at Alabama, helping the Crimson Tide to an SEC title in cross country in 2022.

While at Alabama he studied Kinesiology Exercise Science and was an honors student in 2021.

A native of New Orleans, Meydrich attended Brother Martin high school where he ran track and cross country.

Support Staff



Faith Banks Assistant Coach (1st season)

Former Florida State track and field student-athlete Faith Banks is in her first season as an assistant coach in 2023-24 after completing her outstanding career last year.

Bamls last competition as a Nole came at the 2023 NCAA

Outdoor National Championship as a member of the 4x100 relay team. The FSU team qualified for the NCAA finals after finishing 12th at the 2023 NCAA East Regional in Jacksonville, Fla. with a time of 54.54.

Her last individual competition came at the NCAA East Regional i where she finished 21st in the 400m with a time of 54.54.

She was 10th in the 400m prelims at the ACC Outdoor Championships with a time of 53.26.

Indoors in 2023, Banks was econd in the 400m dash (52.88) and third in the 60m dash (7.42). She ran the 200m dash in 23.86 at the Don Kirby Elite Invitational, and the 400min (54.45) at the Razorback Invitational. She laced fourth in the 400m dash (55.052) and fourth in the 4x400m relay (52.584, 3:41.77) at the Clemson Invitational.

Banks transferred to Florida State from the University of Cincinnati where she competed from 2019-21.

At Cincinnati 2022 Outdoor: Ran personal bests in the 200m dash (23.61) and the 400m dash (52.99) at the AAC Championships...Won the 100m dash at the Tennessee Relays with a personal best 11.51 into a -4.5 headwind...Also won the 200m dash at the Tennessee Relays with a time of 23.73 (4.9)...Won the 400m dash at the Oliver Nikoloff Invitational with a time of 53.33.

At Cincinnati 2022 Indoor: Helped the Cincinnati Bearcats to an AAC title in the DMR...Finished second at the AAC Championships in the 400m dash (53.63) and sixth in the 200m dash (24.06).

At Cincinnati 2021 Outdoor:: In the AAC Championship, was a part of the relay team that took home a silver medal in the 4x100m relay with a time of 45.12...recorded a personal best 24.25 in the 200m at the Tennessee Relays

At Cincinnati 2021 Indoor: Took part in the women's distance medley at the H-Town Speed City Series with a time of 12:00.07, setting a meet record...At the AI Campbell Invitational, claimed her first solo event win in the winter season with a time of 55.43 in the 400m

At Cincinnati 2020 Outdoor: No season was conducted because of the COVID-19 global pandemic.

2020 Indoor: Placed 6th at the American Indoor Track and Field Championships with an indoor personal best time of 54.98 seconds.

At Cincinnati 2019 Outdoor:

Earned 2nd team All-American honors as a runner of the 4×100 relay. Placed 6th at the American Outdoor Track and Field Championships in the 400m and placed 2nd in both the 4×100 and 4×400 relays.

At Cincinnati 2019 Indoor: Placed 6th at the American Indoor Track and Field Championships on the 4×400 relay.

PERSONAL

2018 graduate of Nordonia High School (Macedonia, Ohio)...seven-time state place-winner, including three times in the 400m and four times with the 4x400m relay...improved at the state meet in the 400m each year, placing 12th, 5th, 4th and 2nd in her career...added placements of 5th, 4th, 3rd and 3rd in the relay...captured several crowns in the 400m, including three conference, three district and one regional title...added four-year sweeps in the relay at the conference, district and regional levels...also won the 200m district title as a junior...holds the school record in the 200m and 400m as well as being a member of the record 4x200m and 4x400m relays...as a team, NHS finished eighth in the state her senior year...added three district titles and four conference championships...also played volleyball...is the second member of her family to compete in NCAA Division I athletics following her mother, Sonja, who was a four-year member of the University of Tennessee volleyball team (outside hitter).





The 2023-24 season is the first season for Ethan Meydrich as an Assistant Coach with the Florida

State track and field/cross country.

Prior to FSU, he was a volunteer Assistant Coach at Alabama, helping the Crimson Tide to an SEC title in cross country in 2022.

While at Alabama he studied Kinesiology Exercise Science and was an honors student in 2021.

A native of New Orleans, Meydrich attended Brother Martin high school where he ran track and cross country.



Tasha Fisher Sport Oversight Assoc. AD for Governance and Compliance



Erik Myyra Strength and Conditioning



Keelin Ferguson Nutritionist



Cheyenne Noli Academic Advisor



Dakarai Calhoun Equipment Manager



Dr. Keely Kaklamanos Sports Psychology



Quinton Mino Facilities Director



TBA

Athletic Trainer


Dillon Yearby Director of Operations

TBA

Athletic Trainer GA



Ian Frazier Operations Assistant



TBA Public Relations Contact



5



USTFCCCA National Awards





2011 Bowerman Award Winner Ngoni Makusha

Buoyed by an historic performance at the 2011 NCAA Championship, Florida State junior Ngoni Makusha secured The Bowerman Award, presented to the nation's top collegiate track & field athlete.

Makusha, a native of Zimbabwe, won the 2011 NCAA 100-meter title in a collegiate record 9.89, added a long jump crown with a Drake Stadium record leap of 8.40 meters, then combined with teammates to capture the 4x100-meter relay. He became just the fourth man to claim those three golds, joining legends Jesse Owens and Carl Lewis.

His performance capped a career which included six NCAA titles, eight All-American honors and six Atlantic Coast Conference titles. A bronze medal winner in the long jump at the 2011 World Championships, Makusha also was named USTFCCCA NCAA Division I National Men's Track Athlete of the Year, the Atlantic Coast Conference Male Athlete of the Year.

The Bowerman, which debuted in 2009, is presented annually by the USTFCCCA to the most outstanding male and female collegiate track & field athletes in the nation. It is named for legendary Oregon track & field and cross country coach Bill Bowerman served the sport in numerous ways.

2022 Bowerman Award Winner Trey Cunningham

In one of the most remarkable and dominant seasons in collegiate hurdling history in 2022, Trey Cunningham recorded the second-fastest time in NCAA history (13.00) on his way to a national title in the 110m hurdles. He also became the sixth-fastest human in world history to run the 110m hurdles in a headwind.

While The Bowerman is the top award in track and field, it was one of many for Cunningham who was named the 2022 Track and Field News National Athlete of the Year and became the first Seminole to win the National Indoor Scholar-Athlete of the Year.

His phenomenal senior year was not limited to his accomplishments outdoors either as he won the NCAA national title in the 60m hurdles with a time of 7.38 and was the ACC Indoor Men's Track Performer of the Year. His personal best time of 7.38 is the 11th-fastest time ever run in the history of the sport and the second-fastest time in NCAA history. He Is the only athlete in NCAA history to run 7.42 or faster three separate times (Tyson Invite, ACC Indoor Championships Prelims, ACC Indoor Championship Finals).

National Athletes Of The Year



2006 Garrett Johnson



2007 Walter Dix



2009 Kimberly Williams



2011 Ngoni Makusha



2022 Trey Cunningham

USTFCCCA National Awards Cont. National Coaching Honors

Men's Outdoor Coach of the Year

2006Bob Braman2007Bob Braman2008Bob Braman

Men's Outdoor Asst. Coach of the Year

- 2005 Ken Harnden
- 2007 Ken Harnden
- 2012 Ken Harnden



Left: The 2011-2012 men's track and field team picked up the second consecutive John McDonnel Award following the 2012 season.

Two-Time National Program of the Year Men claim back-to-back John McDonnell Awards

The Florida State men's track & field/cross country program has twice been presented the John McDonnell Award by the United States Track & Field and Cross Country Coaches Association (USTFCCCA).

The Seminoles were recognized for having the nation's most outstanding comprehensive program - based on NCAA Championship finishes in cross country, indoor and outdoor track & field - for the 2010-11 and 2011-12 athletic years. FSU ran away from Stanford for the 2010-11 award, following up a second place cross country finish by placing fifth indoors and second outdoors. The Noles edged Indiana by the slimmest of margins in 2011-12 after placing 12th in cross country, eighth indoors and fourth outdoors.

The award is named for the Hall of Fame coach who guided Arkansas to 40 NCAA titles.

Florida State is one of only three programs - joining Oregon and Arkansas - to win the award multiple times. The award was first presented at the conclusion of the 2008-09 school year.



Above: Head Coach Bob Braman was named the USTFCCCA Men's Outdoor Coach of the Year for three consecutive seasons from 2006-09. Above right: Ken Harnden has won three USTFCCCA Men's Outdoor Assistant Coach of the Year.

National Academic Honors



Garrett Johnson Florida State shot putter Garrett Johnson was awarded a Rhodes

Scholarship on November 19, 2005. A four-time All-American and the 2006 NCAA Indoor and Outdoor champion was one of 32 United States college students chosen to study at the University of Oxford in Great Britain.

The Rhodes Scholarships, oldest of the international study awards available to American students, were created in 1902 by the Will of Cecil Rhodes, a British philanthropist and colonial pioneer. The scholarships provide two or three years of study at Oxford. The criteria for the program is based on his academic success, leadership potential, personal integrity and physical vigor.

Johnson was the second of three FSU students to have been selected as a Rhodes Scholar, following Carolina Alexander (1976). At the time of his selection, Johnson was the first ACC student-athlete, and 19th overall conference Rhodes Scholars-elect.

Johnson graduated in April 2005, after just three years, with a double major in political science and English with a GPA of 3.82. He entered the master's program in public administration in September and earned the Golden Torch Award for the highest GPA on the men's track and field team.

The 2005 Arthur Ashe, Jr. Sports Scholar was a member of the Phi Theta Kappa Collegiate Honor Society and the National Society of Collegiate Scholars.

Johnson was as a legislative assistant in Florida Governor Jeb Bush's office, serving on several committees. At FSU, he was the vice-chair of the ACC Student Athlete Advisory Council, president of the FSU Student-Athlete Advisory Council and vice president of Student Seminole Boosters in 2004-05. He piled up countless volunteer hours and represented FSU at the annual NCAA Leadership Conference in Orlando, Fla.

Johnson went on to help lead Florida State to its first NCAA title during the 2006 outdoor season.

2006

2007

2007

2008

2009

2009

2009

2010

2010

2011

2011

2012

2012

STEFAN BRITS DIVISION 1 ACADEMIC ALL-AMERICAN OF THE YEAR MEN'S TRACK & FIELD/CROSS COUNTRY

Five Seminoles Have Been Top Scholar-Athlete

Trey Cunningham, one of the most-highly decorated NCAA athletes for both performance and academics (see page 8) was the 2022 Bowerman Trophy and National Scholar Athlete of the Year.

In 2016, Stefan Brits, one of two four-time CoSIDA Academic All-Americans in program history, was named the top academic track & field student-athlete in the nation. The All-American long jumper from South Africa also posted the nation's top regular season long jump, breaking the ACC Outdoor Championship record.

In 2015, Colleen Quigley capped her career with an NCAA Outdoor title in the steeplechase; her sixth All-American honor on the track, to go along with three in cross country. A two-time, CoSIDA Academic All-American, she was recognized by the USTFCCCA as the Women's Division I Outdoor Track Scholar Athlete of the Year.

Kimberly Williams won three of her five career NCAA jumps titles as a sophomore in 2009 and was selected the USTFCCCA Women's Outdoor Field Scholar Athlete of the Year. The Jamaica native was a two-time CoSIDA Academic All-American, an 11-time All and set the collegiate triple jump record .

Garrett Johnson won the 2016 NCAA Indoor and Outdoor shot put titles and guided the Noles to their first outdoor team title. Not only did he pick up his second consecutive CoSIDA Academic All-American honor, but became the first CoSIDA Academic All-American of the Year.

National Scholar Teams of the Year



Right: The 2011 FSU men's track & field team followed up their ACC title with a runner-up NCAA Championships finish and was recognized as the USTFCCCA National Outdoor Scholar Team of the Year.



Left: The 2010 FSU men's cross country team finished second at

the NCAA Championships and was

recognized as the USTFCCCA

National Cross Country Scholar

Team of the Year.

Academic 1985 2005 2005 2006 2006 2006 2006 2006



Wendy Markham Garrett Johnson Tom Lancashire Javier Garcia-Tunon Garrett Johnson Tom Lancashire Lacy Janson Javier Garcia-Tunon Tom Lancashire Javier Garcia-Tunon Susan Kuiiken Gonzalo Barroilhet Javier Garcia Tunon Gonzalo Barroilhet Kimberly Williams Ciaran Ó'Lionaird **Kimberly Williams** Hannah Brooks Gonzalo Barroilhet

1st team 2nd team 2nd team 1st team 1st team 1st team 1st team 2nd team 2nd team 1st team 2nd team 2nd team 1st team 1st team 1st team 3rd team 1st team 1st team 2nd team

| | 2014 2014 2015 2015 2015 2015 2016 2020 2021 2021 2022 2022 |
|--|--|
|--|--|

2012

| Michelle Jenije |
|-----------------|
| Stefan Brits |
| Amanda Winslow |
| Colleen Quigley |
| Stefan Brits |
| Alonzo Russell |
| Stefan Brits |
| Colleen Quigley |
| Hannah Acton |
| Jonathan Reid |
| Stefan Brits |
| Shanice Love |
| Trey Cunningham |
| Shanice Love |
| Maudie Skyring |
| Ruby Stauber |
| |

3rd team 2nd team 3rd team 2nd team 3rd team 3rd team 1st team 2nd team 2nd team 3rd team 1st team 3rd team 2nd Team 2nd Team 1st Team 2nd Team

Award Winners & Honorees

Anthony J. McKevlin Award ACC Male Athlete of the Year



2007 Walter Dix



2011 Ngoni Makusha

ACC Postgraduate Scholarship Winners

Weaver-James Award

1996 Anthony Sasso

Weaver-James-Corrigan Award

- 1997 Casey Jo Custer 1998 **Reid Montini** 2002 Christian Bland 2003 Gary Visser 2006 Andrew Diakos 2006 Garrett Johnson ~ 2006 Lakendra McColumn 2007 Tom Lancashire ~ 2008 Kandia Batchelor 2009 Keyla Smith 2009 Matt Wernke
- 2011 Charles Clark ~
- 2012 **Kimberly Williams**
- 2020 Shanice Love
- 2022 Kelechi Nwanaga
- Jim and Pat Thacker Award 2011 **Gonzalo Barriolhet**

Key: ~ Honorary selections

Walter Dix, Kim Batten First to have Jerseys Retired





Top: Walter Dix is joined by FSU coach Bob Braman as the Noles retired the first two jerseys in program history at the 2018 FSU Relays. Dix won seven NCAA titles and was an 18-time All-American - the all-time leader among FSU men - and helped the Noles hoist three consecutive NCAA Championship trophies. He went on the claim two bronze medals at the 2008 Olympic Games. Bottom: Former coach Terry Long accepts the jersey on behalf of Kim Batten at the 2018 ceremony. Batten, one of the most versatile and talented women in FSU history, was an eight-time All-American and a three-time Metro Conference Most Outstanding Performer, combining for 10 conference titles. She went on to even greater heights as a professional. A two-time Olympian, won a silver medal at the 1996 Atlanta Olympic Games in the 400-meter hurdles. She also set a World Record and won a World title in her specialty event under Long's quidance



Amanda Winslow 2013 Top 30

All-Time FSU Track & Field / Cross Country Nominees

2008 2012

2013

Kandia Batchelor **Kimberly Williams** Amanda Winslow



Colleen Quigley 2015 Finalist

2015 2020

Colleen Quigley Shanice Love

0

Two-Sport Tradition Football And Track

Merger Produces Stars All Around

The Florida State football and track & field programs have been inextricably connected through the years by the dual participation of some of the finest athletes to ever wear garnet & gold.

Among the Seminole football legends who have followed their passion and returned to the track as collegians were Deion Sanders, Sammie Smith, Bobby Butler, Rohn Stark, Warrick Dunn and Jalen Ramsey, to name a few.

It's a tradition that began in the early years of Seminole football and was heartily endorsed by legendary coach Bobby Bowden. Fifteen of the 19 All-American honors - and multiple Metro and ACC titles - were produced by those whose played football during Bowden's 33 seasons at the helm.

Football coach Mike Norvell supports the continuance of a tradition which has served both programs well.

All-Americans On the Track

| Year | Athlete | Event |
|------|--------------------|----------------|
| 1975 | Jesse Forbes | 100 |
| 1981 | Rohn Stark | Decathlon |
| 1994 | Phillip Riley | 55 Hurdles (i) |
| 1995 | Phillip Riley | 55 Hurdles (i) |
| 1996 | Phillip Riley | 110 Hurdles |
| 1996 | Phillip Riley | 4x100 |
| 1996 | Byron Capers | 4x100 |
| 1996 | Warrick Dunn | 4x100 |
| 2005 | Kenny O'Neal | 4x100 |
| 2006 | Michael Ray Garvin | 200 |
| 2007 | Michael Ray Garvin | 100 |
| 2007 | Michael Ray Garvin | 4x100 |
| 2008 | Michael Ray Garvin | 60 (i) |
| 2008 | Michael Ray Garvin | 200 (i) |
| 2008 | Michael Ray Garvin | 4x100 |
| 2009 | Michael Ray Garvin | 60 (i) |
| 2015 | Jalen Ramsey | Long Jump (i) |
| 2015 | Jalen Ramsey | Long Jump |
| 2017 | Carlos Becker III | Long Jump |
| | | |

On to the National Football League

Among the many two-sport Seminoles, 48 went on to play in the NFL, including:


Billy Allen Greg Allen Shannon Baker **Rufus Brown** Terrell Buckley **Bobby Butler** LeRoy Butler **Rufus Brown Byron Capers** Dexter Carter Laveranues Coles Antonio Cromartie Ronald Darby Ron Dugans Warrick Dunn 'Omar Ellison Victory Floyd Corey Fuller Talman Gardner Michael Ray Garvin Jessie Hester Dexter Jackson **Mike Jennings** Kevin Knox

Ken Lanier **Ronald Lewis** Martin Mayhew Kez McCorvey Eddie McMillan **Travis Minor** Jalen Ramsey Phillip Riley Patrick Robinson **Deion Sanders** Stanley Scott Antone Smith **Barry Smith** Sammie Smith Rohn Stark J.T. Thomas Craphonso Thorpe Tamarick Vanover Javon Walker B.J. Ward Peter Warrick Kermit Whitfield **Brett Williams** Gary Woolford



Above, left to right: Two-time Olympic hurdler Arthur Blake teamed with Seminole football stars and future NFL first-round draft picks Dexter Carter, Sammie Smith and Deion Sanders to win the 1988 Metro Conference 4x100 relay title. Below, left to right: Carter leaps over a South Carolina defender; Smith cuts back against Nebraska and Sanders returns a punt against Miami.









running back. He also stayed Catholic. Dunn teamed with fellow football players Phillip Riley and Byron Capers on FSU's All-American 4x100 relay team in 1996.






Above: Jesse Forbes was the first two-sport star to earn All-American honors on the track in 1975. Right: Rohn Stark was an All-American punter and decathlete.





Two-Sport Tradition



to earn long jump All-American honors indoors and outdoors

Billy Allen Greg Allen Jim Arnold Dick Artmeier (BK) Shannon Baker Dave Barton Carmen Battaglia Carlos Becker III Dan Boltz (BK) Marvin Bracy **Dave Braggins** Harry Brinegar (FB/BS) Osborn Brown Rufus Brown Buddy Bryant Phillip Bryant Terrell Buckley (FB/BS) Larry Bulger (BK) Bill Bunker (BS) Bobby Butler LeRoy Butler Bill Campbell **Byron Capers** Dexter Carter Jeff Clark Laveranues Coles Avis Commack Antonio Cromartie Ronald Darby Fred Dollar Slade Douglas Ron Dugans Warrick Dunn Tim Edney (BK) 'Omar Ellison Dave Etheridge Norman Eubanks Rudy Falana Tony Falvo

D'Marcus Adams

Davy Ford Ed Fox Corey Fuller Carl Grenn Kyler Hall W.L. Harper Roy Jones Chris Keen Ronnie Kina Kevin Knox Ken Lanier

Brenda Cliette was a 9-time All-American on

the track and helped the Noles to a national

title. She also averaged 14.2 points and 9.6

rebounds in two seasons of basketball.

Danny Flandreau (SD) Brian Fleischmann (SD) Jackie Flowers Victor Floyd (FB/BS) Jesse Forbes John Franklin Talman Gardner Michael Ray Garvin Steve Gilmer Bill Giswold (BK) Vannez Gooch Billy Graham George Griffin (XC/GF) Kent Hearn (GYM) Donald Heaven Jerry Henderson Jessie Hester Georae Hirschberaer (SD) Dave Hortin (BK) Dexter Jackson Lenx Jackson Jerry Jacobs Eddie Johnson Fredrick Jones Greg Jones (BS) Mike Kincaid Dink Lawrence Ronald Lewis (FB/BS) Craig Lindell (SD)

Jim Liteky (BK) Monte May Martin Mayhew Kez McCorvey Richard McLean Scott McLean Eddie McMillan Tiger McMillon Leonard Melton Mark Meseroll Wayne Messam Travis Minor Wes Minton Marvin Mollnow (FB/VB) George Moore (SD) Joe Moss Bill Musselman Bob Nellums Kenny O'Neal Rod Owens Ralph Parkman Bob Pence (BK) Zach Perkins (BK) Jalen Ramsev James Rhoden John Ricciardi Eric Riley Phillip Riley Patrick Robinson Deion Sanders (FB/BS) Bob Schmelz Carlton Scott Stanley Scott Tom Sebring Antone Smith Barry Smith Sammie Smith Gary Snells **Roosevelt Snipes** Dante Snodgrass

Ray Staab Rohn Stark Oliver Strickland Germaine Stringer Malachi Tatum Clay Terrell J.T. Thomas Johnny Thombleson Shelton Thompson Craphonso Thorpe Sonny Titus Tamarick Vanover Pat Versprille Jim Vining (SD) Javon Walker B.J. Ward Peter Warrick Ronald Weaver (SD) Bill Weigel (BK) Joe Wells Bill Whaley Kermit Whitfield Brett Williams Ross Winter (BK/XC) Gary Woolford Harvey Zion Note: track & field/football two-sport athletes unless indicated ()

12

- Key:
- FB football BK - basketball BS - baseball SD - swim & dive VB - volleyball GYM - gymnastics XC - cross country GF - golf

Women's Track & Field **All-Time Multi-Sport Athletes**

Debbie Allen (BK) Rose Benoit (SD) Susan Brand (BK/SD) Deja Bush (SB) Brenda Cliette (BK) Linda Crutchfield (BK/VB) Tiffany Daniels (BK/VB) Cathy Erickson (BK) Vanessa Fuchs (BK) Laura Gibbons (BK/VB) Scooby Golden (BK) Nancy Helms (VB) Jametta Jackson (VB) Margaret Kane (VB) Kari Keith (SB) Avis Latham (VB) Charlene Law (BK/VB) Wendy Markham (VB) Sally Ray ((VB) Sue Ray (VB/SB) Peggy Reed (VB) Pat Sargeant (VB/BK/SD) JoAnne Sharpe (VB/BK/SD) Dawn Shields (BK) Liberty Taylor (BK)



In addition to starring in softball, Kari Keith was an All-American iavelin thrower for the Noles. Susie Thrapp (XC/BK) Nancy Townsend (VB) Kiara Wright (VB)

Note: In addition to track & field, the additional sports are indicated ()

- Key: BK - basketball
- SB softball
- SD swim & dive
- VB volleyball
- XC cross country

Riley was a four-time All-American on the track, starring in the hurdles He won the 1995 NCAA Indoor 55-meter hurdles title. A four-time ACC champion. he was the Most Valuable Performer at the 1994 ACC Indoor Championships as the last man to sweep both the short sprint and hurdles titles. He caught 38 passes for 433 vards and 5 touchdowns as a wide receiver. Michael Ray Garvin, a seven-time sprint All-American on the track - leading all twosport Noles - holds the single-season record for kickoff return vards

Left and right: Phillip







Antonio Cromartie competed in the 400-meter dash and the 4x400 relay on the track when he wasn't returning interceptions for touchdowns, like he did against the University of Mian

Bob Perrone, a one-time high jumper for the Noles, is the curator of Florida State athletic history. His nolefan.org website, and his personal assistance, were instrumental in producing this section in particular, and this record book as a whole.

Men's Track & Field All-Time Multi-Sport Athletes

Seminoles Send 13 to 2020 Tokyo Olymics

The Florida State track and field and cross country programs sent a total of 13 athletes representing 11 different countries to the 2020 Tokyo Olympics in Tokyo, Japan, on July 23-August 8 2021.13 is the second-most Olympians the Seminoles have sent since 2016 when they sent 15 athletes to Rio de Janeiro, Brazil. The Seminoles' 13 athletes were the fifth most among schools in the NCAA. FSU also had the most athletes in the ACC competing in Tokyo.

The Seminole Olympians were led by Kevin Borlee (Belgium), Linden Hall (Linden Hall) and Kimberly Williams (Jamaica) who each placed in the top eight in their respective events.

A 2009 graduate, Borlee helped the Belgium 4x400m mixed relay to a fifth-place finish with a time of 3:11.51. The Belgium team was just under two seconds slower than the gold medalist Poland team.

Hall had the top individual performance from the Seminole Olympians with a sixth-place finish in the 1500m run for the Australian National Team. Hall saved her best for last with a personal-best time of 3:59.01.

Williams had a great showing in the women's triple jump for the Jamaican National Team. Williams placed eighth with a jump of 14.51m.

Other Seminoles to compete in the 2020 Tokyo Olympics included Jonathan Borlee (Belgium), Andrew Coscoran (Ireland), Kemar Hyman (Cayman Islands), Mulem Jean (Haiti), Susan Krumins (Netherlands), Shanice Love (Jamaica), Alonzo Russell (Bahamas), Zac Seddon (Great Britain), Istvan Szogi (Hungary) and Anne Zagre (Belgium).



Linden Hall (Australia) finished sixth in the 1500m run to lead the Seminole Olympians in the 2020 Tokyo Olympics.

NCAA Track & Field Programs with Most 2020 Olympians

- 1. USC (15)
 - Oregon (15) Georgia (15)
- 4. Florida (14)
- 5. Florida State (13)
- 6. LSU (12)
- 7. Florida (11)
- Texas A&M (11)

Olympians



1972 (Munich, Germany) Margaret Coomber (Great Britain) 800m Danny Smith (Bahamas) 110 Hurdles/4x100 Relay



Montréal 1976

1976 (Montreal, Canada)

100m

Esmeralda Garcia (Brazil) Danny Smith (Bahamas) 110 Hurdles/4x100



1984 (Los Angeles, USA)

Bradley Cooper (Bahamas) Discus Ovrill Dwyer-Brown (Jamaica) 400 Hurdles Brenda Cliette (USA) 200m Esmeralda Garcia (Brazil) 100m/Long Jump Randy Givens (USA) 200m Walter McCoy (USA) 4x400 Relay (gold) Marita Payne (Canada) 400m/4x100 Relay (silver) 4x400 Relay (silver)



S E O U L 1 9 8 8 1988 (Seoul, South Korea) Arthur Blake (USA) 110 Hurdles Bradley Cooper (Jamaica) Discus Marita Payne (Canada) 400m/ 4x400 Relay



1992 (Barcelona, Spain)

Arthur Blake (USA) Tom Reither (Chile)

110 Hurdles Michelle Finn (USA) 200m/4x100 Relay (gold) Pole Vault





2000 (Sydney, Australia)

Kim Batten (USA) Samantha George (Canada) lain Harnden (Zimbabwe) Jayson Jones (Belize)

400 Hurdles 4x400 Relay 400 Hurdles 200m



2004 (Athens, Greece) 200m Brian Dzingai (Zimbabwe) Kimberly Walker (Trinidad & Tobago) 4x100 Relay 14

Olympians Cont.



2008 (Beijing, China)

Gonzalo Barroilhet (Chile) Decathlon Jonathan Borlee (Belgium) 400m/4x400 Relay Kevin Borlee (Belgium) 400m/4x400 Relay Ricardo Chambers (Jamaica) 400m/4x400 Relay Rafeeq Curry (USA) Triple Jump Walter Dix (USA) 100m (bronze)/200m(bronze) Brian Dzingai (Zimbabwe) 200m Jayson Jones (Belize) 200m Tom Lancashire (Great Britain) 1500m Andrew Lemoncello (Great Britain) Steeplechase Ngoni Makusha (Zimbabwe) Long Jump Barbara Parker (Great Britain) Steeplechase Dorian Scott (Jamaica) Shot Put



2016 (Rio de Janeiro, Brazil)

| Marvin Bracy (USA) Stefan Brits (South Africa) | 100m |
|---|------------------------------|
| Stefan Brits (South Africa) | Long Jump |
| Jonathan Borlee (Belgium) | 400m/4x400 Relay |
| Kevin Borlee (Belaium) | 400m/4x400 Relay |
| Linden Hall (Australia) | 1500m |
| Kemar Hymàn (Cayman Isla | ands) 100m |
| Meme Jean (Haiti) | 100 Hurdles |
| Kellion Knibb (Jamaica) | Discus |
| Susan Kuijken Krumins (Th | e Netherlands) 5000m/10,000m |
| Violah Lagat (Kenya) | í1500m |
| Stephen Newbold (Bahama | s) 4x400 Relay (bronze) |
| Colleen Quialey (USA) | Steeplechase |
| Alonzo Russell (Bahamas) | 400m/4x400 Relay (bronze) |
| Kimberly Williams (Jamaica |) I riple Jump |
| Anne Zágre (Belgiùm) | 100 Hurdles |
| • • • / | |



2012 (London, England)

Gonzalo Barroilhet (Chile) Decathlon Jonathan Borlee (Belgium) 400m/4x400 Relay Kevin Borlee (Belgium) 400m/4x400 Relay Hannah England (Great Britain) 1500m 100m Kemar Hyman (Cayman Islands) Lacy Janson (USA) Pole Vault Maurice Mitchell (USA) 200m Ciaran O'Lionaird (Ireland) 1500m Barbara Parker (Great Britain)Steeplechase 5000m Dorian Scott (Jamaica) Shot Put Kimberly Williams (Jamaica) **Triple Jump** Anne Zagre (Belgium) 100 Hurdles



2020 (Tokyo, Japan) Kevin Borlee (Belgium) 400m & 4x400m Miyod Relay

| Reviii Dollee (Deigiulii) | | Rela |
|------------------------------|------------------|------|
| Jonathan Borlee (Belgium) | 400m | |
| Andrew Coscoran (Ireland) | 1500m | |
| Linden Hall (Australia) | 1500m | |
| Kemar Hymàn (Cayman Islan | ds) 100m | |
| Mulern Jéan (Haiti) | 100m Hurdles | |
| Susan Krumins (Nétherlands) | 10,000m | |
| Shanice Love (Jamaica) | Discus | |
| Alonzo Russell (Bahamas) | 1500m | |
| Zac Seddon (Great Britain)30 | 00m Steeplechase | |
| Istvan Szogi (Hungary) | 1500m | |
| Kimberly Williams (Jamaica) | Triple Jump | |
| Anne Zagre (Belgium) | 100m | |
| | | |

15

USTFCCCA Regional Awards



Indoor Track & Field

South Region Men's Athlete of the Year

| 2020 | Trey Cunningham (track) |
|-------|---------------------------|
| 2022 | Trey Cunningham (track) |
| South | Region |
| Wome | n's Athlete of the Year |
| 2011 | Kimberly Williams (field) |
| 2012 | Kimberly Williams (field) |
| 2020 | Ka'Tia Seymour (track) |

South Region Men's Coach of the Year

| 2006 | Bob Braman |
|------|------------|
| 2007 | Bob Braman |
| 2008 | Bob Braman |
| 2009 | Bob Braman |
| 2012 | Bob Braman |
| 2014 | Bob Braman |



Cross Country

| South Region | | |
|--------------|-------------------------|--|
| | Athlete of the Year | |
| 2010 | Ciaran O'Lionaird | |
| 2011 | David Forrester | |
| 2012 | Jakub Zivec | |
| 2021 | Adriaan Wildschutt | |
| South I | Region | |
| Women | n's Athlete of the Year | |
| 2002 | Vicky Gill | |
| 2003 | Vicky Gill | |
| 2006 | Susan Kuijken | |
| 2007 | Susan Kuijken | |
| 2011 | Amanda Winslow | |
| 2012 | Violah Lagat | |
| 2013 | Colleen Quigley | |
| 2014 | Colleen Quigley | |

Bob Braman

Ken Harnden

Ken Harnden

Dennis Nobles

Keith Herston

Dennis Nobles

Dennis Nobles

Karen Harvey

Brandon Hon

Brandon Hon

Kelly Phillips

Women's Asst. Coach of the Year

Men's Asst. Coach of the Year

2020

2010

2013

2014

2018

2011

2012

2013

2018

2019

2021


South Region

South Region

2019 Militsa Mircheva **South Region Men's Coach of the Year** 2004 Bob Braman 2005 **Bob Braman** 2011 Bob Braman 2012 Bob Braman 2015 Bob Braman **South Region** Women's Coach of the Year Karen Harvey 2007 2008 Karen Harvey 2010 Karen Harvey 2012 Karen Harvey

Karen Harvey

2013



Outdoor Track & Field

South Region Men's Athlete of the Year

- 2007 Walter Dix (track)
- 2012 Maurice Mitchell (track)
- 2022 Trey Cunningham (track)

South Region Women's Athlete of the Year

| 2008 | Hannah E | England | (track) |
|------|----------|---------|---------|
| | | | |

- 2009 Kimberly Williams (field)
- 2011 Kimberly Williams (field)
- 2019 Ka'Tia Seymour (track)

South Region Men's Coach of the Year

Men's Coach of the Yea 2007 Bob Braman

2007Bob Braman2008Bob Braman

2012 Bob Braman 2013 Bob Braman

South Region

Women's Coach of the Year

2016 Bob Braman 2021 Bob Braman

South Region

Men's Asst. Coach of the Year 2012 Ken Harnden

South Region Women's Asst. Coach of th

| Women's Asst. Coach of the Yea | r |
|--------------------------------|---|
|--------------------------------|---|

2008Karen Harvey2009Karen Harvey2012Karen Harvey2013Karen Harvey

Hall of Famers



Two-time NCAA champions Garrett Johnson and Lacy Janson were indicuted into the Florida State Athletics Hall of Fame in 2016. The former Noles were also Academic All-Americans.

FSU Athletic Hall of Fame Inductees

MEN

Ken Misner (1977) Mike Conley (1980) Danny Smith (1981) Jesse Forbes (1983) Bradley Cooper (1984) Mike Roberson (1985) Walter McCoy (1986) Don Merrick (1990) Ken Miller (1991) Carlos Fraundorfer (1993) Jim Casteel, Jr. (1995) Ronald Harrison (1997) Jerry McDaniel (1998) Allen Williams (1999) Leander McKenzie (2002) Herb Wills (2006) John Poston (2008) Jeff Bray (2009) Garrett Jonson (2016) Rafeeq Curry (2017) Walter Dix (2018) Bob Perrone (2018) Ngoni Makusha (2021) Ricardo Chambers (2023)

WOMEN

Randy Givens (1989) Michelle Finn (1990) Marita Payne (1991) Kim Batten (1997) Angela Wright (2001) Holly Kelly (2004)

Track & Field Moore-Stone Award Track & Field Track & Field

Track & Field Track & Field Track & Field Track & Field Track & Field Track & Field



Brenda Cliette (2007) Tonya Carter (2010) Tonja Brown (2011) Vicky Gill (2015) Esmeralda Garcia (2015) Lacy Janson (2016) Teresa Bundy (2018) Susan Kuijken (2019) Kimberly Williams (2021)

COACHES

Mike Long (1978) Dick Roberts (1989) Terry Long (2005)

MULTI-SPORT*

Barry Smith (1979) Rohn Stark (1986) Ken Lanier (1987) Bobby Butler (1987) Greg Allen (1990) Deion Sanders (1994) Warrick Dunn (2002) Terrell Buckley (2003) Sammie Smith (2013) Verlyn Giles (2016)

* - also competed in track & field, or coached cross country

Batten enshrined in National Track & Field Hall of Fame

Kim Batten, an eight-time All-American at Florida State from 1987-91

across a multitude of events, was the first Seminole inducted

Track & Field

Football

Football

Football

Football

Football

Football

Football

Football

Football

Golf Coach



into The National Track & Field Hall of Fame in 2012.

The Rochester, N.Y. native went on to win six U.S. national titles and an Olympic silver medal at the 1996 Atlanta Games in the 400-meter hurdles. She won the 1995 World Athletics Championships, setting the world record in the process. It was one of three medal finishes at the World Championships for Batten, who also won gold at the 1996 Pan American Games.

The three-time Metro Conference Championships Outstanding Performer guided the Noles to three consecutive team titles, claiming 10 conference titles. She was an eight-time All-American, across four different events.

In addition to the 400-meter hurdles, Batten enjoyed success at the collegiate national level in the 100-meter hurdles, triple jump, long jump and on FSU's 4x100 and 4x400 sprint relay teams.

She is enshired at the Hall of Fame's home inside The Armory in New York City.

Hall of Famers Track & Field Hall of Fame of Florida

FSU well-represented among state's elite

Florida State didn't field its first men's track & field team until 1949, and it wasn't until coach Mike Long's 23-year run (1955-77) that the Seminoles began turning out strong teams. The relative late arrival on the scene has not kept the program from turning out top talent.

Since its inception in 1975, the Track & Field Hall of Fame of Florida. Inc. includes 57 inductees - athletes, coaches and officials with FSU connections. Long was a member of the inaugural class and has been joined by his coaching sons Terry, Jim and Curtiss.

Rafeeg Curry, an NCAA champion and Olympic triple jumper for Noles, was inducted in 2020 along with long-time official John Goldinger.

That there isn't a physical facility to showcase the 279 enshrinees, it's none-the-less an impressive group, representative of the state's standing as one of the top producers of track & field talent around the globe.

From one-time World record-holders Kim Batten, Danny Smith and Don Merrick, to esteemed assistant Dennis Nobles, FSU's Hall of Fame representation is impressive.

Among the enshrined Noles are nine Olympians, including medalists Walter Dix, Michelle Finn, Walter McCoy and Batten, and 11 who won NCAA titles.

| Inudctee | Town affiliation | Inducted |
|--------------------|------------------|----------|
| Kim Batten | Tallahassee | 2006 |
| Alice Bennett-Sims | Tallahassee | 2018 |
| Arthur Blake | Haines City | 1989 |
| Vesco Bradley | Tampa | 1984 |
| Bob Braman | Tallahassee | 2009 |



The last three Florida State track & field coaches - Dick Roberts, Bob Braman and Terry Long - are among the 49 with Seminole connections inducted into the Track & Field Hall of Fame of Florida. They are among 10 on the list who were coaches at FSU, including Mike Long and former cross country head coach Don Brogle. Roberts and Long also competed on the track for the Noles.

John Brogle Bobby Brooks Tonja Brown Jeff Clark Octavius "Ocky" Clark Billy Close Mike Conley **Bradley Cooper** Rafeeq Curry Walter Dix Rudy Falana Michelle Finn Jesse Forbes Carlos Fraundorfer Tyrone Frederick Donnie Frost Joel Garren John Goldinger Robb Gomez David Halliday Charles Harris Ron Harrison Gene Hillesland Andrea Hunter Thompson Orlando Dr. Richard Husband Tallahassee Thomas Johnson

St. Petersburg Dunedin Bradenton Orlando Sanford Tallahassee Tallahassee Tallahassee Coral Gables Coral Springs Largo Orlando Tallahassee Tampa Miami Quincy Bradenton Tallahassee St. Petersburg Palm Coast Sanford Orlando Tallahassee Ft. Lauderdale

| 3 | |
|------|---------------|
| 2006 | Mike Kelly |
| 2007 | Holly Kelly |
| 1986 | Janet Levy |
| 1986 | Dr. Curtiss L |
| 1992 | Jim Long |
| 2012 | Mike Long |
| 1982 | Terry Long |
| 1982 | Walter McCo |
| 2020 | Jerry McDar |
| 2014 | Kim McKenz |
| 2001 | Leander Mc |
| 1987 | Michael Mcl |
| 1996 | Don Merrick |
| 1992 | Ken Misner |
| 2004 | Kathy Moore- |
| 2017 | Dr. Greg Phi |
| 1986 | Dennis Nobl |
| 2020 | Bill Roberts |
| 2014 | Phillip Rolle |
| 2017 | Del Ramers |
| 2002 | Phillip Riley |
| 1999 | Danny Smith |
| 1991 | Sammie Sm |
| 2016 | Ronnie Taylo |
| 1996 | Wilbur "Chip |
| 2011 | Herb Wills |
| | - |


| у | Winter Park | 1981 |
|-------------|-----------------|------|
| у | Miami | 2000 |
| /y | Orlando | 1991 |
| s Long | Tallahassee | 2009 |
| | Tallahassee | 1990 |
| g | Tallahassee | 1975 |
| g | Tallahassee | 1981 |
| сСоу | Daytona Beach | 1981 |
| Daniel | Tallahassee | 2000 |
| enzie | Tallahassee | 1993 |
| McKenzie | Tallahassee | 2004 |
| /IcIntosh | West Palm Beach | 1987 |
| ick | DeLand | 1983 |
| er | St. Petersburg | 1981 |
| ore-Anguish | Miami | 2003 |
| Phifer | Tallahassee | 1985 |
| obles | Tallahassee | 2012 |
| rts | Tallahassee | 1990 |
| lle | Ft. Lauderdale | 2018 |
| ers | Dunedin | 2006 |
| еу | Orlando | 2011 |
| nith | Tallahassee | 1978 |
| Smith | Apopka | 2014 |
| aylor | Orlando | 2005 |
| hip" Wells | Orlando | 2005 |
| S | Tallahassee | 1987 |
| | | |





Photos from left to right: Coach Mike Long (1955-77) was in the inaugural Hall of Fame class. Teammates Mike Roberson and Walter McCoy were highly decorated. Ken Misner was the first All-American distance runner at FSU inducted. Top right: Tonja Brown was the first FSU woman to win an individual NCAA title (400 hurdles), which was also the premier event for Leander McKenzie (below)





<u>Men's Track & Field All-Time</u> Finishes

| 1010 | <u>11 5 11 dla 0</u> | <u> FIGIU /</u> | 4//~/////// |
|---|---|--|---|
| Men | - ACC/Metro & | NCAA | |
| Year | ACC Indoor/Outdoor | NCAA Indoor | NCAA Outdoor |
| 1992 | 4th /3rd | 22nd (t) | 25th |
| 1993 | 3rd /4th | - | 31st (t) |
| 1994 | 1st /2nd | 24th (t) | 30th (t) |
| 1995 | 6th/4th | 21st (t) | 47th (t) |
| 1996 | 4th/4th | | 21st (t) |
| 1997 | 6th/4th | _ | 74th (t) |
| 1998 | 4th/4th | - | - |
| 1999 | 4th/5th | _ | _ |
| 2000 | 4th/2nd | - | - |
| 2001 | 3rd/2nd | 26th (t) | 64th (t) |
| 2002 | 2nd/1st | 50th | 44th (t) |
| 2003 | 1st/1st | 49th (t) | 57th (ť) |
| 2004 | 1st/ 2nd | 44th (t) | 20th (t) |
| 2005 | 1st/1st | 8th | 4th (t) |
| 2006 | 1st/1st | 3rd | 1st |
| 2007 | 1st/1st | 2nd | 1st* |
| 2008 | 1st /1st | 2nd | 1st |
| 2009 | 1st/1st (t) | 3rd | 2nd (t) |
| 2010 | 1st/1st | 12th | 8th |
| 2011 | 2nd/1st | 5th | 2nd |
| 2012 | 1st/2nd | 8th(t) | 4th |
| 2013 | 2nd/1st | 18th (t) | 9th |
| 2014 | 1st/1st | 4th | 20th (t) |
| 2015 | 2nd/1st | 38th (t) | 19th (t) |
| 2016 | 6th/4th (t) | 37th (t) | 64th (t) |
| 2017 | 3rd/3rd | 58th (t) | 51st (t) |
| 2018 | 1st/1st | 21st | 11th |
| 2019 | 1st (t)/3rd | 6th (t) | 17th |
| 2020 | 1st/dnc | dnc | dnc |
| 2021 | 3rd/1st | 6th | 10th |
| 2022 | 2nd/1st | 13th | 4th |
| 2023 | 2nd/2nd | 14th | 15th |
| Year | Metro Outdoor | NCAA Indoor | NCAA Outdoor |
| 1977 | 1st | 28th (t) | - |
| 1978 | 1st | 20th | 22nd |
| 1979 | 1st | - | 11th (t) |
| 1980 | 1st | 12th | 3rd (t) |
| 1981 | 1st | - 2046 (1) | 28th (t) |
| 1982 | 1st | 38th (t) | 33rd (t) |
| 1983 | 1st | - | - |
| 1984 1985 | 1st | 21st (t) | 28th 34th (t) |
| | 1st | - 13th (t) | 34(1) (l) |
| 1986 1987 | 1st | | 31st (t) |
| 1988 | 1st 1st | 37th (t) 21st (t) | 21st (t) |
| 1989 | 1st | 2131(1) | _ |
| 1990 | 1st | _ | |
| 1991 | 1st | - | |
| | | | |
| Year | SE INdebendent | NLAA INDOOR | NLAA UUTOOOF |
| Year 1972 | SE Independent 1st | NCAA Indoor | NCAA Outdoor |
| 1972 | SE Independent 1st 1st | - | NGAA UUTOOOr - - |
| | - 1st | _ 26th (t) | - |
| 1972 1973 1974 | 1st 1st | - 26th (t) 7th (t) | 31st (t) |
| 1972 1973 | 1st 1st | - 26th (t) 7th (t) 14th (t) | 31st (t) |
| 1972 1973 1974 1975 | 1st 1st | - 26th (t) 7th (t) | - |
| 1972 1973 1974 1975 1976 | 1st 1st 1st | - 26th (t) 7th (t) 14th (t) 20th (t) | 31st (t) - - - 36th (t) |
| 1972 1973 1974 1975 1976 Year | 1st 1st 1st Dixie | - 26th (t) 7th (t) 14th (t) 20th (t) | 31st (t) - - - 36th (t) |
| 1972 1973 1974 1975 1976 Year 1949 | 1st 1st 1st Dixie 4th | - 26th (t) 7th (t) 14th (t) 20th (t) | 31st (t) - - - 36th (t) |
| 1972 1973 1974 1975 1976 Year 1949 1950 | 1st 1st 1st Dixie 4th 1st | - 26th (t) 7th (t) 14th (t) 20th (t) | - 31st (t) - 36th (t) NCAA Outdoor - - 29th (t) |
| 1972 1973 1974 1975 1976 Year 1949 1950 1951 | 1st 1st 1st Dixie 4th 1st | - 26th (t) 7th (t) 14th (t) 20th (t) | 31st (t) 36th (t) NCAA Outdoor |
| 1972 1973 1974 1975 1976 Year 1949 1950 1951 1963 | 1st 1st 1st Dixie 4th 1st | - 26th (t) 7th (t) 14th (t) 20th (t) | - 31st (t) - 36th (t) NCAA Outdoor - - 29th (t) |
| 1972 1973 1974 1975 1976 Year 1949 1950 1951 1963 1968 1969 1970 | 1st 1st 1st Dixie 4th 1st | - 26th (t) 7th (t) 14th (t) 20th (t) | - 31st (t) - 36th (t) NCAA Outdoor - - 29th (t) |
| 1972 1973 1974 1975 1976 Year 1949 1950 1951 1963 1968 1969 | 1st 1st 1st Dixie 4th 1st | - 26th (t) 7th (t) 14th (t) 20th (t) | - 31st (t) - 36th (t) NCAA Outdoor - - 29th (t) |
| 1972 1973 1974 1975 1976 Year 1949 1950 1951 1963 1968 1969 1970 1971 | 1st 1st 1st Dixie 4th 1st | 26th (t) 7th (t) 14th (t) 20th (t) NCAA Indoor - - - - - - - - - - | - 31st (t) - 36th (t) NCAA Outdoor - - 29th (t) 48th (t) - |

All-Time Men's Head Coaches

Ken Miller, 1949-54

Ken Miller was the first head track & field coach in Florida State history, leading the program for six seasons. Miller oversaw the program's launch, including the site of the original track on the old west campus, near where Tallahassee Community College is today. The Seminoles compiled a 20-15 record during his career. After competing at Marin Junior College and the University of Oregon, he began coach at the high school level before moving on to the University of Michigan. Following World War II, Miller was named



head coach at Lock Haven (Pa.) State College, where he earned his doctorate degree before taking the FSU position.

Mike Long, 1955-77

Mike Long came to Florida State as an assistant football coach in the fall of 1953 from Fort Myers, but soon expanded his duties to the basketball court and track, where he settled into the post as the patriarch of the program. In his 23 years at the helm, the Seminoles amassed a remarkable 131-32 record, including five undefeated seasons. On six other occasions his team's lost just one meet. He excelled as a coach in the heat of battle and instilled a fierce sense of competitiveness in his athletes. Universally acknowledged



as the Father of Florida State Track & Field, he put the Seminoles on the national map. The Mike Long Track complex is named in his honor.

Dick Roberts, 1978-88

Dick Roberts spent 18 years as a member of the FSU coaching staff, leading the Seminole to a 92-25-1 record while claiming 11 consecutive Metro Conference titles and nine top 20 finishes. He coached 34 athletes to 71 All-American honors, including four national champions. Among that group was two-time Olympian and national champion Walter McCoy, who returned from the Los Angeles Games with a gold medal in the 4x400 relay. He spent eight seasons as an assistant to Mike Long in addition to serving as the head cross



country coach and an academic advisor. As an FSU student-athlete (1961-64), the St. Petersburg, Fla., native, lettered three times as a middle distance runner, and held several school records.

Terry Long, 1989-2003

Terry Long spent 15 seasons as the head coach of the men's, maintaining the same level of excellence that was established by his father, Mike, and that he enjoyed as an FSU student-athlete. An outstanding hurdler, he had the nation's fastest time in the 220 hurdles as a senior. Long guided FSU to its first Atlantic Coast Conference champions, winning four consecutive league titles - indoor and outdoor - during a three-year span. One of his many highly-acclaimed student-athletes was Kim Batten, who claimed a silver



medal in the 400 hurdles at the 1996 Olympic Games in Atlanta and also competed in the Sydney Games four years later. Long's association with the program began as a 13-year-old, when his father Mike began his FSU legacy in 1953 and stepped into the same role 21 years after his retirement.

Bob Braman, 2004-present

Bob Braman has guided the Noles to their greatest heights since succeeding Long. The three-time National Coach of the Year put the FSU men on top of the podium at the conclusion on three consecutive NCAA Outdoor Championship meets (2006-08). In addition, the Noles have had a stranglehold in the ACC, piling up 25 conference titles between the indoor and outdoor seasons. His complete bio can be found in the coaches' section.



Women's Track & Field All-Time Finishes

All-Time Women's Head Coaches Frankie Hall, 1969

Dr. Frances "Frankie" Hall gave life to the program in 1969. The inaugural season saw Hall take 10 athletes to San Marcos, Texas for the first women's collegiate national track & field championship in history. Florida State placed 11th and produced three All-Americans. Hall, a faculty member in the PE department, was a volunteer. The conference room at the track was dedicated to her in 2017.



Judy Blucker, 1970

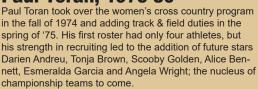
Judy Blucker, a fixture in the early years of FSU women's athletics, succeeded Hall as the coach in 1970 while completing her Ph.D. in Physical Education. She was also the coach of the 1969 volleyball, and 1969 and 1970 softball teams. Under her watch the team competed in the national championship meet for a second consecutive year.



Ken Miller, 1971-74

Ken Miller, the first men's track & field coach, brought stability to the women's program. During his oversight the women transitioned from the DGWS to AIAW. Sharon Burgess emerged as a star under Miller; a three-time All-American in the mile. A professor throughout his 28year career (1949-77), Miller was the acting AD in '57 and was inducted into the Hall of Fame in 1991.

Paul Toran, 1975-80



Beger Smith 4094 92

Roger Smith, 1981-82 Roger Smith arrived from Wyoming and began adding to a nucleus of talent, bent on "producing a national caliber program." He did, after adding would-be legends Randy Givens and Marita Payne to his first class. He produced second and third-place finishes at the '81 AIAW Indoor and Outdoor National Championships and a fourth-place indoor finish in '82, before taking a leave of absence.

Gary Winckler, 1983-85

Gary Winckler, an assistant to Smith, was elevated to interim coach in '82 and appointed head coach in '83. The Noles enjoyed their greatest seasons, winning the '84 NCAA Outdoor - the first by an FSU women's team - and '85 NCAA Indoor titles. In his three seasons the Noles finished out the top-four five times. Winckler departed for Illinois where he finished his Hall of Fame career.

Terry Long, 1986-2003

Terry Long took the helm of the women's program and in an 18-year run continued to turn out strong teams and outstanding individuals. He closed out FSU's Metro Conference era with three team titles behind future Olympic silver medalist Kim Batten. His '91 team finished 9th nationally. FSU won its first ACC outdoor title in 2000 under Long, who produced four NCAA champs and 69 All-Americans.

Bob Braman, 2004-present

Bob Braman has guided the FSU women to nine ACC team titles - five outdoor and four indoor - including sweeps in 2009, 2014 and 2021 as the women claimed the ACC Triple crown. They've posted four top-10 NCAA Indoor and three top-10 NCAA Outdoor finishes, boasting balanced lineups across all event areas.



| Wc | omen - ACC/M | letro & NC | CAA |
|------|--------------------|-------------|--------------|
| Year | ACC Indoor/Outdoor | NCAA Indoor | NCAA Outdoor |
| 1992 | 5th /4th | - | 34th (t) |
| 1993 | 3rd /4th | - | 49th (t) |
| 1994 | 4th/3rd | - | 39th (t) |
| 1995 | 6th/4th | - | - |
| 1996 | 3rd/2nd | 20th | 25th (t) |
| 1997 | 2nd/2nd | 28th (t) | 25th (t) |
| 1998 | 4th/3rd | - | - |
| 1999 | 4th/2nd | 55th (t) | 55th (t) |
| 2000 | 2nd/1st | - | 38th (t) |
| 2001 | 7th/3rd | - | - |
| 2002 | 5th/2nd | 42nd (t) | 22nd (t) |
| 2003 | 3rd/2nd | 17th (t) | 26th (t) |
| 2004 | 5th/3rd | 16th (t) | 28th (t) |
| 2005 | 6th/4th | - | - |
| 2006 | 3rd/2nd | 15th (t) | 14th (t) |
| 2007 | 4th/3rd | 30th (t) | 14th |
| 2008 | 3rd/4th | 6th | 12th |
| 2009 | 1st/1st | 8th | 4th |
| 2010 | 2nd/2nd | 7th | 20th |
| 2011 | 2nd/2nd | 9th | 20th (t) |
| 2012 | 2nd/3rd | 20th | 20th |
| 2013 | 2nd/2nd | 15th | 29th (t) |
| 2014 | 1st/1st | 39th (t) | 16th (t) |
| 2015 | 2nd/2nd | 24th (t) | 6th |
| 2016 | 4th/1st | - | 29th (t) |
| 2017 | 3rd/2nd | - | 19th (t) |
| 2018 | 1st/3rd | 26th | 14th |
| 2019 | 2nd/1st | 34th | 10th (t) |
| 2020 | 6th/dnc | dnc | dnc |
| 2021 | 1st/1st | 16th | 14th |
| 2022 | 7th/3rd | 33rd | 25th |
| 2023 | 6th/4th | dnc | 37th |
| Year | Metro Outdoor | NCAA Indoor | NCAA Outdoor |
| 1981 | - | 2nd* | 3rd* |
| 1982 | - | 4th* | 3rd |
| 1983 | - | 28th | 2nd |
| 1984 | - | 4th | 1st |
| 1985 | - | 1st | 2nd (t) |
| 1986 | - | 6th (t) | 14th (t) |
| 1987 | - | 16th (t) | 10th |
| 1988 | - | - | 30th (t) |
| 1989 | 1st | 34th | - |
| 1990 | 1st | - | 13th |
| 1991 | 1st | 25th (t) | 9th |
| 1. | | | |

* - competed at AIAW National Championships. FSU began NCAA competition with the 1982 outdoor season.



Above: The 2021 women's track and field team swept the indoor and outdoor ACC Championships for the third time in school history.

National Champions

Men Outdoor

Uutdool


| UUU | oucuooi | | | | |
|------|---------------------------|--------------|--|--|--|
| 1979 | Bradley Cooper | Discus | | | |
| 1980 | Mike Roberson | 200m Dash | | | |
| 2005 | Walter Dix | 100m Dash | | | |
| 2006 | Rafeeq Curry | Triple Jump | | | |
| 2006 | Walter Dix | 200m Dash | | | |
| 2006 | Garrett Johnson | Shot Put | | | |
| 2007 | Walter Dix | 200m Dash | | | |
| 2007 | Walter Dix | 100m Dash | | | |
| 2007 | Ricardo Chambers | 400m Dash | | | |
| 2007 | 4x100-meter relay | | | | |
| | Bolden, Dix, Garvin, Clai | rk | | | |
| 2008 | Walter Dix | 200m Dash | | | |
| 2008 | Ngoni Makusha | Long Jump | | | |
| 2009 | Ngoni Makusha | Long Jump | | | |
| 2009 | Charles Clark | 200m Dash | | | |
| 2009 | Jonathan Borlee | 400m Dash | | | |
| 2009 | 4x400-meter relay | | | | |
| | Williams, K. Borlee, Clar | k, J. Borlee | | | |
| 2011 | Ngoni Makusha | 100m Dash | | | |
| 2011 | Ngoni Makusha | Long Jump | | | |
| 2011 | Maurice Mitchell | 200m Dash | | | |
| 2011 | 4x100-meter relay | | | | |
| | Hyman, Makusha, Mitch | ell, Byram | | | |
| 2012 | Maurice Mitchell | 200m Dash | | | |
| 2022 | Trey Cunningham | 110m Hurdles | | | |
| | | | | | |


Indoor

| 1974 | Danny Smith | 60-yd Hurdles |
|------|------------------------|---------------|
| 1975 | Danny Smith | 60-yd Hurdles |
| 1978 | Walter McCoy | 600-yd Run |
| 1980 | Mile Relay | |
| | Ross, Boodie, Simmons, | МсСоу |
| 1995 | Phillip Riley | 55m Hurdles |
| 2006 | Walter Dix | 200m Dash |
| 2006 | Garrett Johnson | Shot Put |
| 2007 | Walter Dix | 200m Dash |
| 2007 | Ricardo Chambers | 400m Dash |
| 2008 | Gonzalo Barroilhet | Heptathlon |
| 2008 | Drew Brunson | 60m Hurdles |
| 2011 | Ngoni Makusha | Long Jump |
| 2014 | James Harris | High Jump |
| 2014 | Dentarius Locke | 60m Dash |
| 2022 | Trey Cunningham | 60m Hurdles |
| | | |











Most NCAA Titles - Individual

- **7 -** Walter Dix
- **5 -** Ngoni Makusha

Most NCAA Titles - Including Relays

- **8 -** Walter Dix
- 6 Ngoni Makusha

Women

| UUt | auur | | | |
|------|-----------------------------|--------------|--|--|
| 1981 | 4x100-meter relay | | | |
| | Garcia, Bennett, Payne, O | Givens | | |
| 1982 | Tonja Brown | 400m Hurdles | | |
| 1982 | Marita Payne | 400m Dash | | |
| 1983 | 4x100-meter relay | | | |
| | Wright, Payne, Cliette, Gi | vens | | |
| 1983 | 4x400-meter relay | | | |
| | Givens, Cliette, Wright, P. | ayne | | |
| 1984 | 4x100-meter relay | | | |
| | Finn, Payne, Cliette, Give | ens | | |
| 1984 | 4x400-meter relay | | | |
| | Davis, Cliette, Givens, Pa | | | |
| 1984 | Randy Givens | 100m Dash | | |
| 1984 | Randy Givens | 200m Dash | | |
| 1984 | Marita Payne | 400m Dash | | |
| 1985 | Michelle Finn | 100m Dash | | |
| 1985 | Esmeralda Garcia | Triple Jump | | |
| 1987 | 4x100-meter relay | | | |
| | Levy, Davis, Thompson, F | | | |
| 2002 | Teresa Bundy | Triple Jump | | |
| 2006 | Lacy Janson | Pole Vault | | |
| 2008 | Hannah England | 1500m Run | | |
| 2009 | Susan Kuijken | 1500m Run | | |
| 2009 | Kimberly Williams | Long Jump | | |
| 2009 | Kimberly Williams | Triple Jump | | |
| 2015 | Colleen Quigley | Steeplechase | | |
| 2015 | Kala Funderburk | 400m Dash | | |
| | | | | |
| Ind | Indoor | | | |
| 1981 | 4x200-meter relay | | | |

| 1981 | 4x200-meter relay | |
|------|--------------------------|---------------|
| | Garcia, Bennett, Payne | , Givens |
| 1982 | 4x800-meter relay | |
| | Wood, O.Brown, Borov | icka, Coomber |
| 1984 | 4x400-meter relay | |
| | O. Brown, Cliette, Davis | s, Levy |
| 1985 | Michelle Finn | 55m Dash |
| 1985 | Esmeralda Garcia | Triple Jump |
| 2000 | Tonya Carter | 60 mDash |
| 2003 | Lacy Janson | Pole Vault |
| 2008 | Hannah England | Mile |
| 2008 | Susan Kuijken | 3000m |
| 2009 | Kimberly Williams | Triple Jump |
| 2010 | Kimberly Williams | Triple Jump |
| 2011 | Kimberly Williams | Triple Jump |
| | | |



Most NCAA Titles - Individual 5 - Kimberly Williams 2 - Marita Payne, Randy Givens, Michelle Finn, Esmeralda Garcia, Lacy Janson, Hannah England, Susan Kuijken

Most NCAA Titles - Including Relays

7 - Marita Payne & Randy Givens

Men's All-Time All-Americans

1963 Allen Williams - Shot put (4) 1968 Mike Kelly - 120 yd hurdles (5) 1969 Doug Brown (USTFF) - 100m (6) Phillip Parker (USTFF) - Triple jump Mike Kelly (USTFF) - 120 yd hurdles, 440 yd hurdles (8) 1971 Ken Misner — 6-mile run (7); (USTFF) 3-mile run 1972 Joel Garren (USTFF) - 200m 1973 Danny Smith - 60 yd hurdles (i-2) 1974 Tyrone Frederick — 880 yd run (i-4) Danny Smith — 60 yd hurdles (i-1), 120 yd hurdles (3) Rudolph Falana (USTFF) - Long jump Charlie Harris (USTFF) — Triple jump 1975 Jesse Forbes — 100 yd dash (8) Danny Smith — 60 vd hurdles (i-1) Tyrone Frederick (USTFF) - 880 yd run 1976 Michael Roberson — 200m (4) Don Merrick — 60 yd dash (2) Phares Rolle — Pole vault (7) 1977 Michael Roberson - 60 yd hurdles (i-3) 1978 Bradley Cooper — Discus (4) Jesse Forbes — 100m (5) Walter McCoy - 600 yd run (i-1), 400m (8) 4x100m relay (6) - Mike Roberson, Jesse Forbes, Kevin Johnson, Walter McCoy Mile relay (i) - Mike Roberson, Ron Nelson, John Walker, Walter McCoy 4x400m relay (USTFF) — Walter McCoy, Ron Nelson, Mike Roberson, John Walker 1979 Bradley Cooper — Discus (1) Walter McCoy — 400m (4) 4x400m relay (3) — Ron Nelson, Palmer Simmons, Earl Caruthers, Walter McCoy 1980 Robb Gomez — 1000 yd run (i-6) Leon Hutchins — Triple jump (4) Walter McCoy — 400m (3) Michael Roberson - 100m (2), 200m (1) Herb Wills — 10,000m (4) Mile relay (i-1) - Reggie Ross, Melford Boodie, Palmer Simmons, Walter McCoy 4x100m relay (3) - Bobby Butler, Kevin Johnson, Michael Roberson, Walter McCoy 1981 Walter McCoy — 400m (4) Phillip Rolle — 800m (7) Rohn Stark — Decathlon (8) Herb Wills — 10,000m (11), 4x100m relay (6)- Chip Wells, Don Frost, Ronnie Taylor, Walter McCoy 4x400m relay (5) - Ron Nelson, Lynn Brown, Philip Rolle, Walter McCov 1982 Ronnie Taylor — 200m (6) Herb Wills — 10,000m (10) Philip Rolle — 800m (i-4) Leon Hutchins — Triple jump (9) 1984 Leander McKenzie - 400m hurdles (4) Kenny Smith — High jump (5) 4x400m relay — Reggie Ross, Charlie Carr, Leander McKenzie, Vince Washington



IB - Walter Dix **I3 -** Maurice Mitchell 12 - Walter McCoy **ID -** Charles Clark 9 - James Harris & Rafeeg Curry 8 - Ngoni Makusha Leander McKenzie — 400m hurdles (4) 4x400m relay (8) - Vince Washington, Kevin Gordon, Leander McKenzie, Thomas Johnson 1986 Octavius "Ocky" Clark - 800m (5), 1000m (i-5) Leander McKenzie — 400m hurdles (5) Thomas Johnson - 500m (4) 4x400 relay (i-4) - Thomas Johnson, Vince Washington, Clark Waddell, Carter Williams 4x400m relay (7) — Carter Williams, Clark Waddell, Leander McKenzie, Thomas Johnson 1987 Arthur Blake — 55m hurdles (i-4), 110m hurdles (2) Horatio Garcia — Hammer (3) 1988 Arthur Blake — 55m hurdles (i-2), 110 hurdles (8) 1989 Larry Carr — Pole vault (t7) 1990 Larry Carr — Pole vault (11) 1992 Jeff Bray — Pole vault (i-3), Pole vault (6) Kevin Crist — High jump (2) 1993 Jeff Bray — Pole vault (6), Pole vault (i-9) Kevin Crist — High jump (4) Marcus Dixon — 110m hurdles (6) 4x100m relay (8) — Jonathan Carter, Kevin Ansley, Kelsey Nash, Marcus Dixon 1994 Phillip Riley - 55m hurdles (i-2) Lou Angelo — Javelin (7) Kevin Ansley — 400m (5) John Rothell — 400 hurdles (8) 4x100m relay (7) — Jonathan Carter, Kevin Ansley, Kelsey Nash, Marcus Dixon 1995 Jonathan Carter — 100m (7) Justin Johnson — Javelin (6) Phillip Riley - 55m hurdles (i-1) 1996 Jonathan Carter — 100m (6), 200m

Phillip Riley — 110m hurdles (5) Justin Johnson — Javelin (5) 4x100m relay (6) — Byron Capers, Jonathan Carter, Warrick Dunn, Phillip Riley 1997 Justin Johnson — Javelin (8) 1999 Jody Lawrence — Weight throw (i-15) 2001 Joe Allen — Long jump (i-5) Shawn Brown — High jump (i-4), High jump (7) 2002 Shawn Brown — High jump (12), High jump (i-t5) Mario Lowe — Triple jump (4) 2003 Joep Ticheglaar — 10000m (6) Rafeeq Curry — Triple jump (i-6), Triple jump (12) Willie Johnson — Triple jump (11) Dorian Scott - Shot put (i-11) 2004 Rafeeq Curry — Triple jump (i-5), Triple jump (4) Brian Dzingai — 200m (5) Willie Johnson — Triple jump (10) 4x100m relay (3)- Derrick Baker, Rhoan Sterling, Brian Dzingai, Cedric Nabe 2005 Rafeeq Curry — Triple jump (i-6), Triple jump (4) Walter Dix — 60m (6), 100m (1), 200m (i-2), 200m (4) Ricardo Chambers — 400m (i-5), 400m (4) Garrett Johnson - Shot put (i-5) Andrew Lemoncello — 3000m steeplechase (4) Tom Lancashire — Mile (i-5), 1500m (8) Dorian Scott - Shot put (8) 4x100m relay (7) — Derrick Baker, Kenny O'Neal, Rhoan Sterling, Walter Dix 2006 Greg Bolden - 60m (i-7) Ricardo Chambers – 400m (2) Rafeeq Curry - Triple Jump (1), Triple Jump (i-3), Long Jump (6) Walter Dix - 100 (2), 200m (1), 200m (i-2), 60m (i-1) Michael Ray Garvin - 200m (8) Garrett Johnson - Shot Put (1), Discus (5), Shot Put (i-1) Tom Lancashire - 1500m (2), Mile Run (i-4) Andrew Lemoncello - 3000m Steeplechase (4) 2007 Greg Bolden - 60m (i-4), 100m (7) Ricardo Chambers - 400m (1), 400m (i-1) Charles Clark - 200m (i-4), 200m (8) Walter Dix - 100m (1), 200m (1), 200m (i-1), 60m (i-8) Michael Ray Garvin - 100m (6) Luke Gunn – Steeplechase (8) Andrew Lemoncello - Steeplechase (2) 4x100m relay (1) - Greg Bolden, Walter Dix, Michael Ray Garvin, Charles Clark 4x400m relay (i-4) - Tywayne Buchanan, Walter Dix, Ricardo Chambers, Charles Clark 2008 Gonzalo Barroilhet – Decathlon (3), Heptathlon (i-1) Drew Brunson – 110m Hurdles (5), 60m Hurdles (i-1) Charles Clark - 200m (8), 200m (i-2) Walter Dix - 200m (1), 100m (4) Michael Ray Garvin - 60m (i-8), 200m (i-7) Luke Gunn - Steeplechase (3) Ngoni Makusha – Long Jump (1), Long Jump (i-3) Ravon Taylor – Triple Jump (4). Triple Jump (i-8) 4x400m relay (i-6) - Tywayne Buchanan, Pablo Navarrete, Brandon Byram, Charles Clark 4x100m relay (4) - Walter Dix, Ngoni Makusha, Michael Ray Garvin, Brian Chibudu

Men's All-Time All-Americans

2009

Charles Clark – 200m (i-5), 200m (1) Matt Leeder – 3000m (i-6) Kevin Borlee – 400m (4) Jonathan Borlee – 400m (1) Javier Garcia-Tunon – 400m Hurdles (8) Ngoni Makusha – Long jump (1) Michael Ray Garvin – 60m (i-7) Gonzalo Barroilhet – Heptathlon (i-2) Pelle Rietveld – Heptathlon (i-2) Pelle Rietveld – Heptathlon (i-6) 4x400m relay (1) - Kevin Williams, Jonathan Borlee, Charles Clark, Kevin Borlee 4x400m relay (i-2) - Kevin Williams, Kevin Borlee, Brandon O'Connor, Jonathan Borlee

2010

Kevin Borlee – 400m (7) Brandon Byram – 200m (i-2), 200m (3) Brian Chibudu – Long jump (i-7), Long jump (6) Maurice Mitchell – 200m (i-5), 60m (i-7) Michael Putman – Discus (6) 4x100m relay (2) - David Ambler, Brandon Byram, Maurice Mitchell, Brian Chibudu

2011

Brandon Byram - 200m (4), 200m (i-3) Michael Putman - Shot put (6), Discus (9) Ngoni Makusha - 100 (1), Long jump (1), Long jump (i-1) Maurice Mitchell - 100 (3), 200 (1), 60 (i-3), 200 (i-2) Andrew LaHaye - Pole vault (t16) 4x100 (1) - Kemar Hyman, Ngoni Makusha, Maurice Mitchell, Brandon Byram 4x400 (i-9) - Brandon Byram, Phillip Young, Brian Chibudu, Brandon O'Connor

2012

Kemar Hyman - 60m (i-3), 100m (6) Maurice Mitchell - 60m (i-6), 200m (i-3), 100m (3), 200m (1) Michael Putman - Shot Put (i-11) Horatio Williams - 200m (i-5), 200m (3) Phillip Young - Triple Jump (i-6), Triple Jump (10) Gonzalo Barroilhet - Decathlon (4) Michael Fout - 10,000 (15) Andrew LaHaye - Pole Vault (9) 4x100 (2) - Kemar Hyman, Horatio Williams, Maurice Mitchell, Stephen Newbold

2013

Stefan Brits - Long Jump (i-6), Long Jump (12) Michael Fout - 10,000 (4) James Harris - High Jump (i-10), High Jump (4), 400 (5) Andrew LaHaye - Pole Vault (116) Dentarius Locke - 100 (2) Morne Moolman - Javelin (11) Breandan O'Neill - 10,000 (9) Phillip Young - Triple Jump (i-7) 4x400 (i-3) - Alonzo Russell, Dentarius Locke, James Harris, Stephen Newbold 4x100 relay (8) - Alonzo Russell, Dentarius Locke, Stefan Brits, James Harris

2014

James Harris - High Jump (i-1), 400 (6), 400 (i) Dentarius Locke - 60m (i-1), 100 (2) Paul Madzivire - Long Jump (11) Jonathan Reid - Triple Jump (i-3) 4x400 relay (i-7) - Alonzo Russell, Ricardo Roy, Michael Cherry, James Harris

2015

Jalen Ramsey - Long Jump (i-4), Long Jump (14) Stefan Brits - Long Jump (12) Kendal Williams - 100 (5), 200 (8), 60 (i-9) Michael Cherry - 400 (i-10), 400 (9) Trentavis Friday - 200 (i-11) Jonathan Reid - Triple Jump (5) Zak Seddon - Steeplechase (8) 4x100 relay (9) - Kendal Williams, Alistair Moona, Cejhae Greene, Trentavis Friday

2016

Stefan Brits - Long Jump (i-3) Jake Burton - 800 (i-14) Zak Seddon - Steeplechase (6) Edward Clarke - 100 (16) 4x100 relay (13) - Raheem Robinson, Darryl Haraway, Edward Clarke, Jamal Pitts

2017

Montel Nevers - Triple Jump (i-8), Triple Jump (6) Darryl Haraway - 60 (i-14) Austin Droogsma - Shot Put (i-13), Shot Put (12) Carlos Becker III - Long Jump (7) Emmanuel Onyia - Discus (12) Armani Wallace - Triple Jump (9)

2018

Andre Ewers - 200m (i-8), 100m (2), 200m (3) Trey Cunningham - 60 Hurdles (6), 110 Hurdles (4) Austin Droogsma - Shot Put (i-4), Shot Put (7) Kenneth Fisher - Long Jump (i-8), Long Jump (16) Corion Knight - Long Jump (i-13) Armani Wallace - Triple Jump (i-13) Darryl Haraway - 100m (15) 4x100 relay (5) - Keniel Grant, Darryl Haraway, Darryl Gay, Andre Ewers

2019

Kasaun James - 60m (i-8), 200m (i-2) Armani Wallace - Triple Jump (i-4), Triple Jump (3) Bryand Rincher - 60m (i-5), 100m (5) Trey Cunningham - 60 Hurdles (i-3) Andre Ewers - 200m (12) 4x100 relay (2) - Bryand Rincher, Jhevaughn Matherson, Michael Timpson, Jr., Andre Ewers

2020*

Trey Cunningham - 60 Hurdles (i) Caleb Parker - 60 Hurdles (i) Braxton Canady - 60 Hurdles (i) Taylor Banks - 60m (i) Jhevaughn Matherson - 60m (i) Isaac Grimes - Long Jump (i) Fabian Edoki - Long Jump (i)

2021

Taylor Banks - 60m (i), 100m, 4x100m Relay DaeQwan Butler - 4x400m Relay Ari Cogdell - 4x400m Relay Alex Collier - 4x400m Relay Trey Cunningham - 60m Hurdles (i) Jeremiah Davis - Long Jump Isaac Grimes - Long Jump (i), Long Jump (O) Milton Ingraham - Discus Jacore Irving - Triple Jump Kasaun James - 100m, 200m, 4x100m Relay Damarre Martin - 4x400m Relay Jo'Vaughnn Martin - 100m (O), 200m (i), 4x100m Relay Don'drea Swint - 60m (i) 4x100m Relay Jordan Wesner - High Jump Adriaan Wildschutt - 5,000m, 10,000m

2022

Taylor Banks - 100m Dash, 4x100m relay DaeQwan Butler - 4x400m relay Alex Collier - 4x400m relay Trey Cunningham - 60m hurdles (i), 110m Hurdles Jeremiah Davis - Long Jump, Triple Jump Isaac Grimes - Long Jump (i), Long Jump Jacore Irving - Triple Jump Jo'Vaughn Martin - 100m dash, 4x100m relay Ahmed Muhumed - 5000m run (i), 5000m run James Rivera - 4x400m relay Don'Dre Swint - 60m dash (i), 4x100m relay Adriaan Wildschutt - 5000m run (i), 5000m run, 10,000m run Sean Watkins Jr. - 4x400m relay Amir Willis - 4x100m relay

2023

Taylor Banks - 4x100 (4) Jeremiah Davis - Triple Jump (i-3). Long Jump (i-3), Triple Triple Jump (3). Long Jump (7) Denzell Feagin - 4x100 (4) Milton Ingraham - Discus (6) Ismael Kone - 60m (i-5) 200m (14), 4x100 (4) Amir Willis - 100m (i-7), 100m (12). 200m (13), 4x100 (4)

Key

*-2020 Indoor Championships canceled by COVID-19; all qualifiers named All-American

Below- Ngoni Makusha (R) and Maurice Mitchell (L) combined for 21 All-American honors and eight ACC titles over the course of their careers.



Women's All-Time All-Americans

1969^ Margaret Kane — Shot Put (5) Avis Latham - 100 Hurdles (4) Lee Anne Wojtkowski - Shot Put (2) 1971^ Sharon Burgess — Mile (4) 1972^ Sharon Burgess - Mile (6) Laura Gibbons - Javelin (4) 1973# Sharon Burgess - Mile (5) 1978# Nancy Townsend — Javelin (6) 1981# Darien Andreau — 5000m (i-5) Alice Bennett — Long jump (i-4) Margaret Coomber — 1000m (i-3) Esmeralda Garcia — 60m (i-2), 100m (5), Long jump (i-2), Long jump (2) Randy Givens — 200m (3) Marita Payne — 400m (2) Angela Wright — 400m (i-4), 400m (6) 4x100m relay (1) — Alice Bennett, Esmeralda Garcia, Randy Givens, Marita Payne 4x220m relay (i-1) - Esmeralda Garcia, Marita Payne, Alice Bennett, Randy Givens 4x200m relay (6) — Alice Bennett, Esmeralda Garcia, Randy Givens, Marita Payne 4x400m relay (i-4) — Debbie Moss, Angela Wright, Scooby Golden, Marita Payne 4x400m relay (4) — Janette Wood, Marita Payne, Angela Wright, Scooby Golden 1982# Alice Bennett - Long jump (8) Tonja Brown - 60 yard hurdles (i-7), 100m hurdles (4), 400m hurdles (1) Margaret Coomber - 1000 yard (i-8), 1500m (7) Ovrill Dwyer-Brown - 600 yard (i-t5) Carolvn Faison - 60 yard hurdles (i-6), 100m hurdles (7) Randy Givens - 300 yard (i-2) Wendy Markham — High jump (i-5) Marita Payne - 60 yard dash (i-7), 300 yard (i-4), 200m (4), 400m (1) Angela Wright — 440 yard (i-6), 400m (7) 4x220 yard relay (i-2) - Kim Parrish, Marita Payne, Alice Bennett, Randy Givens Mile relay (i-6) - Tonja Brown, Ovrill Dwyer-Brown, Scooby Golden, Angela Wright Two mile relay (i-1) - Margaret Coomber, Carla Borovicka, Janette Wood, Ovrill Dwyer-Brown 4x100m relay (2) - Randy Givens, Marita Payne, Angela Wright, Alice Bennett 4x400m relay (2) — Ovrill Dwyer-Brown, Randy Givens, Marita Payne, Angela Wright 1983 Wendy Markham — High jump (i-3), High jump (2) Ovrill Dwyer-Brown - 600 yd (i-6), 400m hurdles (8) Brenda Cliette — 100m (3), 200m (4) Randy Givens — 100m (6), 200m (3) Marita Payne — 200m (6), 400m (5) Angela Wright — 400m hurdles (3) 4x100m relay (1) - Randy Givens, Marita Payne, Angela Wright, Brenda Cliette 4x400m relay (1) - Randy Givens, Marita Payne, Angela Wright, Brenda Cliette 1984 Carla Borovicka — 1500m (i-6) Ovrill Dwyer-Brown — 400m hurdles (6) Brenda Cliette — 100m (2), 200m (2) Margaret Coomber — 1500m (i-5) Janet Davis — 200m (6)

Michelle Finn — 55m (i-4), 100m (4)



Most All-American Honors

21 - Marita Payne

IG - Michelle Finn & Randy Givens

IS - Esmeralda Garcia

12 - Angela Wright & Ka'Tia Seymour

II - Kimberly Williams

Randy Givens - 100m (1), 200m (1) Kelly Hackler — 800m (i-6) Marita Payne — 200m (3), 400m (1) 4x400m relay (i-2) — Janet Levy, Janet Davis, Ovrill Dwyer-Brown, Brenda Cliette 4x100m relay (1) - Brenda Cliette, Michelle Finn, Randy Givens, Marita Payne 4x400m relay (1) - Brenda Cliette, Janet Davis, Randy Givens, Marita Payne 1985 Michelle Finn — 55m (i-1), 100m (1), 200m (2) Esmeralda Garcia — Triple jump (i-1), Long jump (i-3), . Triple jump (1), 100m (5) Nancy Rettie - 1000m (i-3), 1500m (7) 4x800m relay (i-5) — Kelly Hackler, Chris McKay, Nancy Rettie. Brenda Moore 4x100m relay (3) — Michelle Finn, Esmeralda Garcia, Andrea Thompson, Janet Levy 1986 Michelle Finn — 55m (i-2), 100m (5), 200m (7) Esmeralda Garcia — Triple jump (3), Long jump (i-2) Kari Keith — Javelin (9) 4x100m relay (5) — Michelle Finn, Esmeralda Garcia, Andrea Thompson, Janet Levy 4x400m relay (8) — Janet Levy, Michelle Finn, Carol Samuels, Janet Davis 1987 Janet Davis - 400m (5) Michelle Finn - 55m (i-2), 100m (4), 200m (6) 4x100m relay (1) - Michelle Finn, Janet Davis, Andrea Thompson, Janet Levy 1989 Kim Batten — Triple jump (i-5) 1990 Kim Batten — Triple jump (i-5), 100m hurdles (8), 400m hurdles (2) Sonya Blades — Long jump (9) Trinette Johnson — Long jump (i-6) Kari Keith — Javelin (8) Holly Kelly — High jump (3), High jump (i-4) Carmelia Shivers — Heptathlon (10)

Patrice Verdun — 55m (i), 200m (i-5) 4x100m relay (4) — Patrice Verdun, Lisa Horton, Trinette Johnson, Kim Batten 4x800m relay (i-6) — Carrie Boyd, Tracey Howze, Karla Severs, Angela Harris 1991 Kim Batten — 100m hurdles (4), 400m hurdles (3) Holly Kelly — High jump (i-4), High jump (4) Carmelia Shivers — Heptathlon (10) 4x100m relay (6) — Kim Batten, Patrice Verdun, Andi Lyons, Sheryl Covington 1992 Trinette Johnson — Long jump (6) Patrice Verdun — 200m (9) 4x100m relay (7) - Trinette Johnson, Patrice Verdun, Andi Lyons, Sheryl Covington 1993 Sheryl Covington - 55m (i-8), 200m (i-7) Trinette Johnson — Long jump (i-8), Long jump (7) 1994 Sheryl Covington - 400m (5) Indianne Henry — High jump (10) 4x400m relay (8) — Sheryl Covington, Sophia Danvers, Erica Shepard, Radhiya Teagle 1996 Erica Shepard - 800m (i-7) 4x400m relay (i-2) — Sophia Danvers, Yashiva Edwards, Maria Embon, Erica Shepard 4x400m relay (2) — Sophia Danvers, Yashiva Edwards, Maria Embon, Erica Shepard 1997 Shannon Cook — Shot put (10) 4x400m relay (i-4) — Sophia Danvers, Yashiva Edwards, Maria Embon, Erica Shepard 4x100m relay (7) - Casey Custer, Sophia Danvers, Yashiva Edwards, Zuzette Mullings 4x400m relay (2) - Sophia Danvers, Yashiva Edwards, Maria Embon, Rikke Ronholt 1999 Tonya Carter — 60m (i-9) Samantha George - 400m (6) 2000 Tonya Carter — 60m (i-1), 100m (3) Samantha George — 400m (i-6) Makiba Batten — Discus (9) 2001 Laura Gerber - 800m (i-3) 2002 Teresa Bundy — Triple jump (1) Natalie Hughes — 1500m (8) Lacy Janson — Pole vault (i-6), Pole vault (9) Kim Jones — Long jump (9), Long jump (i-12) 2003 Vicky Gill - 10,000m (6) Laura Gerber — 800m (4) Lacy Janson — Pole vault (i-1), Pole vault (9) Kim Jones — Long jump (12) 4x400m relay (7) — Laura Gerber, Tamara Campbell, Shauna Quinn, Evelyne-Cynthia Niako 2004 Vicky Gill — 5000m (i-4), 10.000m (2) Natalie Hughes — Mile (i-5), 1500m (13) 2006 Natalie Hughes -1500m (3), Mile (i-2) Lacy Janson — Pole vault (i-2), pole vault (1) LaKendra McColumn — 400m hurdles (12) Alyce Williams — Triple jump (7) 2007 Susan Kuijken — 1500m run (2) Barbara Parker — 3000m steeplechase (3), Mile (i-4) Alyce Williams — Triple jump (6), Triple jump (i-7) 4x400m relay (7) - Kandia Batchelor, India Pettus, Keyla

Women's All-Time All-Americans

Smith, Alycia Williams

2008

Susan Kuijken — 1500m (8), 3000m (i-1) Hannah England — 1500m (1), mile (i-1) Kimberly Williams - Triple jump (i-2), Triple jump (4) Teona Rodgers — 100 Hurdles (11) Tiara Swanagan — Triple jump (16)

2009

Susan Kuijken — 3000m (i-2), 1500m (1) Allyn Laughlin --- Shot put (7) Kimberly Williams - Triple jump (i-1), Long jump (1), Triple jump (1) Pilar McShine --- Mile (i-4) 4X100m relay (2) — Nicole Marcus, Candyce McGrone, Danielle Jeffrey, Teona Rodgers

2010

Pasca Cheruiyot - 10,000m (5) Kimberly Williams - Triple jump (i-1), Long jump (5), Triple jump (4) Pilar McShine - Mile (i-3), 1500m (5) Jennifer Dunn - 3000 steeplechase (10)

2011

Kimberly Williams - Triple jump (i-1), Long jump (i-2), Triple jump (2) Amy Harris - Long jump (i-15), Long jump (14) Amanda Winslow - Mile (i-5) Pasca Cheruivot - 3000m (i-15), 5000m (i-9) Michelle Jenije - Triple jump (i-13) Marecia Pemberton - 60m (i-11) 4x100 relay (6) - Amy Harris, Marecia Pemberton, Stephanie Simpson, Brittany St. Louis Hannah Brooks - 1500m (6)

2012

Hannah Brooks - Mile (i-6), 1500 (15) Amy Harris - Long jump (i-7) Amanda Winslow - 1500 (7) Michelle Jenije - Triple jump (i-2), Triple jump (5) Marecia Pemberton - 60m (i-11) Violah Lagat - 1500 (8) Astrid Leutert - 3000 steeplechase (4) Colleen Quigley - 3000 steeplechase (5) Chelsea Whalen - Javelin (12)

2013

Amanda Winslow - Mile (i-2), 1500 (8) Linden Hall - 1500m (9) Colleen Quigley - 3000 steeplechase (2) Sage Watson - 400m Hurdles (12) Chelsea Whalen - Javelin (13), Shot Put (13) Distance Medley relay (i-4) - Jessica Parry, Sage Watson, Georgia Peel, Colleen Quigley

2014

Brianna Cherry-Bronson - Weight Throw (i-12) Colleen Quigley - Mile (i-6) Der'Renae Freeman - Long jump (i-7) Linden Hall - 1500 (3), Mile (i-14) Kellion Knibb - Discus (5) Hannah Walker - 5000m (i-9) Pippa Woolven - 5000m (i-13) Anne Zagre - 100 hurdles (6) 4x100 relay (7) - Marecia Pemberton, Der'Renae Freeman, Jande Pierce, Kali Davis-White

2015

Colleen Quigley - Mile (i-3), Steeplechase (1) Kala Funderburk - 400 (i-5), 400 (1) Der'Renae Freeman - Long Jump (6) Sage Watson - 400 Hurdles (4) Linden Hall - 1500 (8) Grete Sadeiko - Heptathlon (15) 4x400 Relay (3) - Elizabeth Ichite, Sage Watson, Helene Swanepoel, Kala Funderburk 4x400 Relay (i-9) - Helene Swanepoel, Sage Watson, Kala Funderburk. Chelsea Jarvis Distance Medley Relay (11) - Georgia Peel, Chelsea Jarvis, Sydnee Over, Bridget Blake

2016

Der'Renae Freeman - Long Jump (i-10) Jogaile Petrokaite - Long Jump (i-11), Long Jump (13) Chelsea Jarvis - 800 (i-15) Meme Jean - 60 Hurdles (i-11) Sasha-Ann Lebert - Weight Throw (i-16) Kellion Knibb - Discus (2) Grete Sadeiko - Heptathlon (11)

2017

Melissa-Maree Farrington - Pentathlon (i-15) Eleonora Omoregie - High Jump (i-11), High Jump (15) Jogaile Petrokaite - Long Jump (i-14) Kellion Knibb - Discus (3) Veronika Kanuchova - Hammer (5) Gleneve Grange - Discus (8) Cortney Jones - 100 Hurdles (15) Shanice Love - Discus (12) Peta-Gay Williams - 100 Hurdles (10)

2018

Cortney Jones - 60 Hurdles (4), 100 Hurdles (3) Ka'Tia Seymour - 200m (i-6), 200m (4), 60m (i-13), 100m (9) Shauna Helps - 200m (i-12) Jayla Kirkland - 60m (i-11) Gleneve Grange - Shot Put (i-8), Shot Put (11) Lauri Paredes Meza - Javelin (3) Shanice Love - Discus (14) leva Zarankaite - Discus (9) 4x100 relay (8) - Jayla Kirkland, Shauna Helps, Cortney Jones, Ka'Tia Seymour

2019

Ka'Tia Seymour - 60m (i-3), 100m (8), 200m (dns final) Jayla Kirkland - 60m (i-10), 200m (i-15), 100 (10) Cortney Jones - 60 Hurdles (i-10), 100 Hurdles (6) Rougui Sow - Long jump (i-9), Long Jump (5) Shanice Love - Discus (2) Lauri Paredes Meza - Javelin (7) Jogaile Petrokaite - Long Jump (9) Veronika Kanuchova - Hammer (9) 4x100 relay (7) - Karimah Davis, Jayla Kirkland, Shauna Helps, Ka'Tia Seymour 2020* Ka'Tia Seymour - 60m (i), 200m (i) Maudie Skyring - Mile (i) Elizabeth Funderburk - 5000m (i) 2021 Yasmine Abbes - DMR (i) Alyson Churchill - 3000m (i), DMR (i) Rebecca Clark - 5000m (i) Shian Hyde - 4x100m Relay Jayla Kirkland - 60m (i), 100m, 4x100m Relay Ruta Lasmane - Triple Jump (i), Triple Jump Caisa-Marie Lindfors - Discus Shanice Love - Discus Kelechi Nwanaga - Javelin Edidiong Odiong - DMR (i), 4x100m Relay Ka'Tia Seymour - 4x100m Relay Maudie Skyring - 3000m (i), DMR (i), 1.500m Alonie Sutton - Triple Jump (i), Triple Jump Sara Zabarino - Javelin

2022

Amani Heaven - Discus Kelechi Nwanaga - Javelin Edidiong Odiong - 60m (i), 100m, 200m, 4x100m relay Lauren Ryan - 3000m run (i) Ashley Seymour - 4x100m relay Ka'Tia Seymour - 4x100m relay Savy'on Toombs - 4x100m relay Sara Zabarino - Javelin

2023

Dajaz DeFrand 60m (i-15), 200m (i-15), 100m (8) Alyson Church - 5000m (11) Caisa-Marie Lindfors - Discus (4) Stella Weinberg - Javelin (10)

Key

^- Division of Girl's and Womens' Sports National Championships - (DGWS) - 1969-1972 #-Association of Intercollegiate Athletics for Women Championships - (AIAW) - 1973-1982/indoor *-2020 Indoor Championships cancelled by COVID-19; all qualifiers named All-American

NCAA Championships begin with 1982 Outdoors



Left to right: Angela Wright, Marita Payne, Brenda Cliette and Randy Givens combined for 58 All-American honors.

Men's All-Time ACC Indoor Champions

.....

| CO mete | w deele |
|----------|-------------------------|
| 60-mete | |
| 2005 | Walter Dix |
| 2006 | Greg Bolden |
| 2010 | Maurice Mitchell |
| 2011 | Maurice Mitchell |
| 2012 | Kemar Hyman |
| 2013 | Marvin Bracy |
| 2014 | Dentarius Locke |
| 2015 | Kendal Williams |
| 2017 | Darryl Haraway |
| 2018 | Edward Clarke |
| 2019 | Kasaun James |
| 2023 | Ismael Kone |
| 200-met | |
| 1994 | Jonathan Carter |
| 2004 | |
| | Brian Dzingai |
| 2005 | Walter Dix |
| 2006 | Ricardo Chambers |
| 2007 | Walter Dix |
| 2008 | Michael Ray Garvin |
| 2009 | Charles Clark |
| 2010 | Charles Clark |
| 2011 | Maurice Mitchell |
| 2012 | Maurice Mitchell |
| 2013 | Stephen Newbold |
| 2017 | Darryl Haraway |
| 2018 | Andre Ewers |
| 2019 | Kasaun James |
| 400-met | |
| 2005 | Ricardo Chambers |
| 2006 | Ricardo Chambers |
| 2000 | Ricardo Chambers |
| 2007 | Charles Clark |
| 2000 | Stephen Newbold |
| 800-met | • |
| 2015 | Jake Burton |
| | |
| Mile run | |
| 2003 | Maarten van den Heuvel |
| 2005 | Tom Lancashire |
| 2006 | Tom Lancashire |
| 2007 | Tom Lancashire |
| 2008 | Daniel Roberts |
| 3000-m | eter run |
| 2004 | Joep Tigchelaar |
| 2005 | Andrew Lemoncello |
| 2006 | Andrew Lemoncello |
| 2007 | Andrew Lemoncello |
| 2008 | Luke Gunn |
| 2021 | Adriaan Wildschutt |
| 5000-m | |
| 2003 | Joep Tigchelaar |
| 2006 | Andrew Lemoncello |
| 2000 | Andrew Lemoncello |
| | r hurdles |
| | |
| 2008 | Drew Brunson |
| 2018 | Trey Cunningham |
| 2019 | Trey Cunningham |
| 2020 | Trey Cunningham (7.60)* |
| 2021 | Trey Cunningham |
| 2022 | Trey Cunningham (7 40)* |

| | , | 0 | | |
|------|------|------------|---------|--|
| 2022 | Trey | Cunningham | (7.40)* | |

| 4x400-meter relay | | | |
|-------------------------|--|--|--|
| 2003 | Baker, Curry, Robinson, Campbell | | |
| 2004 | Baker, Martin, Paiva, Campbell | | |
| 2005 | Johnson, Wood, Dix, Chambers | | |
| 2019 | Butler, Cunningham, Fearrington, James | | |
| Distanc | e medley relay | | |
| 1994 | Grey, Middlekoop, Reid, Hampton | | |
| 2004 | Hornabrook, Paiva, Noyes, Lancashire | | |
| 2005 | Nickinson, Johnson, Jesensky, Lancashire | | |
| 2007 | Buckingham, Wood, Wilson, Lancashire | | |
| High jun | | | |
| 1993 | Kevin Crist | | |
| 2000 | Christian Bland | | |
| 2012 | James Harris | | |
| 2013 | James Harris (7-4.25/2.24m)* | | |
| Long jun | | | |
| 1994 | Kelsey Nash Darius Jones | | |
| 1999 2009 | Ngoni Makusha (26-11.25/8.21m)* | | |
| 2009 | Brian Chibudu | | |
| 2010 | Ngoni Makusha | | |
| 2011 | Paul Madzivire | | |
| 2012 | Paul Madzivire | | |
| 2014 | Jalen Ramsey | | |
| 2018 | Kenneth Fisher | | |
| 2020 | Fabian Edoki | | |
| 2021 | Isaac Grimes | | |
| 2023 | Jeremiah Davis | | |
| Triple ju | | | |
| 1994 | Kelsey Nash | | |
| 2000 | Joe Allen | | |
| 2001 | Mario Lowe | | |
| 2002 | Mario Lowe | | |
| 2003 | Rafeeq Curry | | |
| 2004 | Rafeeq Curry | | |
| 2005 | Rafeeq Curry | | |
| 2006 | Rafeeq Curry | | |
| 2014 | Jonathan Reid | | |
| 2023 | Jeremiah Davis | | |
| Shot put | | | |
| 2003 | Garrett Johnson | | |
| 2006 | Garrett Johnson (66-0.25/20.17m)* | | |
| 2011 | Michael Putman | | |
| 2012 | Michael Putman | | |
| 2018 | Austin Droogsma | | |
| Pole vau 1992 | Jeff Bray | | |
| 1992 | Jeff Bray | | |
| 1999 | Jason Dean | | |
| 2002 | Jeff Atkinson | | |
| 2002 | Jeff Atkinson | | |
| 2000 | Patrick Gerberich | | |
| 2012 | Gonzalo Barroilhet | | |
| Weight | | | |
| 1999 | Joseph Lawrence | | |
| Heptath | | | |
| 2008 | Gonzalo Barriolhet | | |
| 2009 | Gonzalo Barriolhet | | |
| | | | |
| | | | |

Discontinued Events 55-meter dash 1994 Phillip Riley **55-meter hurdles** 1994 Phillip Riley *- ACC Championship Meet record

Men's ACC Indoor Awards



Trey Cunningham is the first Nole to win two ACC Indoor Track Performer of the Year awards.

ACC Most Valuable Performer Phillip Riley - 1994 Tom Lancashire - 2005 Ricardo Chambers - 2006 **ACC Performer of the Year - Track** Andrew Lemoncello - 2007 Maurice Mitchell - 2010-12 Dentarius Locke - 2014 Kasaun James - 2019 Trey Cunningham - 2020 Trey Cunningham - 2022 ACC Performer of the Year - Field Gonzalo Barroilhet - 2008 Ngoni Makusha - 2009 Isaac Grimes - 2021 Jeremiah Davis - 2023 **ACC Freshman of the Year** Rafeeq Curry - 2003 Walter Dix - 2005 Gonzalo Barroilhet - 2008 Stephen Newbold - 2012 Kendal Williams - 2015 Trey Cunningham - 2018 Bryand Rincher - 2019 Taylor Banks - 2020 ACC Coach of the Year Terry Long - 1994, 2003 Bob Braman - 2005, 2006, 2007, 2009, 2012, 2014, 2018, 2019, 2020, ACC Championship MVP -Track Maurice Mitchell - 2010, 2011, 2012 Stephen Newbold - 2013 Darryl Haraway - 2017 Kasaun James - 2019 ACC Championship MVP - Field Phillip Young - 2013 Jeremiah Davis - 2023

Men's All-ACC Indoor Honors

1992 Kevin Crist Jeff Bray Kelsey Nash 1993 Kevin Crist Jeff Bray. 1994 Tim Middlekoop Kelsey Nash Martin Reid Anthony Washington Phillip Riley Mike Hampton Marc Anderson Jon Carter Mark Grey 1995 Jon Carter 1996 Tim Middelkoop 1997 Gregory Jack 1998 **Darius Jones** 1999 Jason Dean **Darius Jones** Joseph Lawrence Mario Lowe 2000 Joe Allen Jeff Atkinson Christian Bland lain Harnden Mario Lowe 2001 Mario Lowe Shawn Brown Wade Brett Jason Dean Jeff Atkinson Joe Allen 2002 Jeff Atkinson Shawn Brown Mike Jennings Kolby Jones **BJ** Linnenbrink Mario Lowe Dorian Scott Maarten van den Heuvel 2003 Jeff Atkinson Derrick Baker

Derrick Baker Josh Bowling Danyne Brown Sean Campbell Rafeeq Curry Cedrick Robinson Joep Tigchelaar Maarten van den Heuvel **2004**

Derrick Baker Sean Campbell Rafeeq Curry Brian Dzinga Patrick Gerberich Ian Hornabrook Willie Johnson Tom Lancashire Tony Martin Tommy Noyes Joe Paiva Joep Tigchelaar 2005 Shawn Allen **Ricardo Chambers** Rafeeq Curry Walter Dix Johnta Griffin Ian Hornabrook Kenny Jesensky Garrett Johnson Greg Johnson Tom Lancashire Andrew Lemoncello Chris Nickinson Tommy Noves Elliot Wood 2006 Greg Bolden **Ricardo Chambers** Rafeeq Curry Johnta Griffin Garrett Johnson Andrew Lemoncello Tom Lancashire Tommy Noyes 2007 Michael-Ray Garvin Greg Bolden Walter Dix **Ricardo Chambers** Tom Lancashire Mark Buckingham Andrew Lemoncello Drew Brunson Elliot Wood Stephen Wilson John Fallone

2008

Gonzalo Barriolhet Drew Brunson Mark Buckingham Brandon Byram Brian Chibudu Charles Clark Michael Ray Garvin Luke Gunn Andrew Krumins Tim Reen Daniel Roberts Matt Wernke **2009** Ngoni Makusha Dan Roberts Matt Wernke 2010 Andrew Bachelor Brandon Byram Brian Chibudu **Charles Clark** Matthew Leeder Maurice Mitchell 2011 Brandon Byram Madanha Chibudu Michael Fout Kemar Hyman Ngoni Makusha Maurice Mitchell Brandon O'Connor Michael Putman 2012

Maurice Mitchell

Tim Reen

Gonzalo Barroilhet Stefan Brits David Forrester Darrin Gibson Kemar Hyman Paul Madzivire Maurice Mitchell Stephen Newbold. Michael Putman Daniel Salgado Chris Snow Horatio Williams

2013

Marvin Bracy Stefan Brits Michael Fout James Harris Andrew LaHaye Denatarius Locke Stephen Newbold Phillip Young Jakub Zivec **2014** James Harris

Dentarius Locke Paul Madzivire Jalen Ramsey Jonathan Reid

Beginning with the 2015 season, the top 3 finishers in each individual event and the top relay team at the ACC Indoor Championships earned All-ACC first-team honors. Finishers 4-6 in each individual event, plus the second- and third-place relay team finishers are second-team All-ACC.

2015

Jake Burton (1st) Michael Cherry (1st) Cejhae Greene (1st) C. Hurtado-Arteaga (1st) Paul Madzivire (1st) Jalen Ramsey (1st) Zak Seddon (2nd) Otniel Teixeira (1st) Kendal Williams (1st) Stargell Williams (2nd) 2016 Stefan Brits (1st). Jake Burton (1st) Edward Clarke (2nd) Chadrick DaCosta (2nd) Darryl Haraway (1st) Zak Seddon (2nd) Otniel Teixeira (2nd) 2017 Carlos Becker (1st) Edward Clarke (2nd) Austin Droogsma (1st) Humberto Freire (2nd) Keniel Grant (1st) Michael Hall (2nd) Darryl Haraway (1st) Harry Mulenga (2nd) Montel Nevers (1st) Dante Newberg (2nd) Emmanuel Onyia (2nd) Steven Simpkins (2nd) Armani Wallace (2nd) Ed'Ricus Williams (2nd) 2018

Austin Droogsma (2nd)

Jack Goodwin (2nd)

Jakub Andrzejczak (2nd) Edward Clarke (1st) Trey Cunningham (1st) Tye Dickens (2nd) Austin Droogsma (1st) Andre Ewers (1st) Kenneth Fisher (1st) Darryl Gay (2nd) Corion Knight (1st) Montel Nevers (2nd) Dante Newberg (1st) Brandon Tirado (2nd) Armani Wallace (1st) **2019**

Christoff Bryan (2nd) DaeQwan Butler (1st) Trey Cunningham (1st) Kyle Fearrington (1st) Michael Hall (2nd) Darryl Haraway (2nd) Tyricke Highman (2nd) Jacore Irving (2nd) Kasaun James (1st) Sanjae Lawrence (2nd) David Lott (2nd) Jhevaughn Matheron (1st) Bryand Rincher (1st/2nd) Michael Timpson (2nd) Brandon Tirado (2nd)

Armani Wallace (1st/2nd) 2020

Taylor Banks (2nd) DaeQwan Butler (1st/2nd) Braxton Canady (1st/2nd) Darius Clark (2nd) Trey Cunningham (1st) Cameron Daniel (2nd) Jeremiah Davis (1st) Fabian Edoki (1st) Kyle Fearrington (2nd) Bert Freire (2nd) Isaac Grimes (1st/2nd) Milton Ingraham (1st) Jacore Irving (2nd) Kasey Knevelbaard (1st) Sanjae Lawrence (1st) Jhevaughn Matheron (1st) Dante Newberg (2nd) Caleb Parker (1st/2nd) Austin Thompson (2nd) 2021 Taylor Banks (2nd)

Taylor Banks (2nd) DaeQwan Butler (2nd) Trey Cunningham (1st) Jeremiah Davis (1st) Darryl Gay (2nd) Isaac Grimes (1st) Milton Ingraham (2nd) Jacore Irving (2nd) Riley Ott (2nd) Don'dea Swint (1st) Adriaan Wildschutt (1st) **2022** Taylor Banks (1st)

DaeQwan Butler (1st) Trey Cunningham (1st) Jeremiah Davis (1st) Darryl Gay (2nd) Isaac Grimes (1st) Jacore Irving (2nd) Ahmed Muhmed (1st) Riley Ott (2nd) Adriaan Wildschutt (2st) Amir Willis (1st/2nd) **2023**

ZUZJ

Taylor Banks 2nd DaeQwan Butler 1st Alex Collier 2nd Jeremiah Davis 1st, 1st Ismael Kone 1st Xavion Lockwood 2nd Sean Watkins 2nd Curtis Williams 2nd Amir Willis 1st, 1st M. 4x100 Relay 1st **All-Time All-ACC Indoor**

Selections by School Top 4

| Clemson | .278 |
|----------------|------|
| Florida State | 260 |
| North Carolina | 214 |
| Virginia Tech | 174 |

Men's ACC Indoor Championship Results

| 1992 | |
|-------------------------------------|---|
| Clemson136 North Carolina12 |) |
| NC State | |
| Florida State61 | |
| Wake Forest42 Georgia Tech35 | |
| Georgia Tech35 | |
| Virginia33 Maryland9 | |
| Duke0 | |
| 1993 | |
| Clemson156 | |
| North Carolina132 | |
| Florida State83 Georgia Tech82 | |
| NC State78 | |
| Wake Forest45 | |
| Virginia | |
| Maryland6 | |
| Duke5 1994 | |
| Florida State133 | |
| Clemson106 | |
| Georgia Tech94 | |
| North Carolina | |
| NC State66 Wake Forest60 | |
| Virginia44 | |
| Maryland20 | |
| Duke8 | |
| 1995 North Carolina192 | , |
| Clemson | - |
| Wake Forest85 | |
| NC State76 | |
| Georgia Tech59 Florida State55.5 | |
| Florida State55.5 | |
| Virginia32 Duke20 | |
| Maryland13 | |
| 1996 | |
| North Carolina148.5 | |
| NC State147.5 Clemson117 | |
| Florida State53.5 | |
| Wake Forest49 Georgia Tech41.5 | |
| Georgia Tech41.5 | |
| Maryland | |
| Virginia20 Duke16 | |
| 1997 | |
| Clemson155.5 | |
| North Carolina141 | |
| Georgia Tech75 NC State69 | |
| Wake Forest51 | |
| Florida State48.5 | |
| Duke | |
| Virginia29 | |
| Maryland24 1998 | |
| Clemson | |
| Clemson144 North Carolina134.5 | |
| NC State130 | |
| Florida State73 | |
| Georgia Tech64 Virginia31 | |
| Maryland20.5 | |
| Duke19 | |
| Wake Forest7 | |
| 1999 | |
| Clemson162 North Carolina112.5 | |
| NC State108 | |
| Florida State80 | |
| Wake Forest | |
| Virginia37 | |

| L | LIIUUUI | |
|---|---|---------------------------------|
| Geo Duk Mar | rgia Tech30 e30 yland20 | 0 0 0 |
| Nor NC Flor Geo Wal Duk | 0 nson 16 h Carolina 8 State 8 ida State 7 rgia Tech 6 e Forest 5 e 4 inia 3 yland 1 | 9 6 5 5 8 0 |
| Nor Floi Wal NC Virg Duk Geo | 1 nson 18 h Carolina 9 ida State 8 e Forest 7 State 6 inia 6 e 22 rgia Tech 2 yland 3 | 3 6 7 9 8 2 1 |
| Flor Geo NC Nor Wal Duk | 2 nson | 5 4 2 7 0 2 |
| Geo Nor NC Duk Virg Wal | 3 ida State | 5 9 5 6 8 9 |
| Flor Cler NC Nor Geo Virg Duk | 4 ida State | 2 8 3 2 5 7 |
| Clei Nor Virg Geo Virg Wal NC | 5 ida State162. nson | 0 5 4 0 5 8 7 |

| 2006 | |
|----------------|-------|
| Florida State | 160.5 |
| Clemson | 95 |
| North Carolina | 64 |
| Virginia Tech | 60 |

Maryland27

Duké16

Miami10

| Wake Forest | |
|----------------|----|
| Virginia | |
| NC State | |
| Georgia Tech | 39 |
| Miami | 36 |
| Maryland | |
| Duke | |
| Boston College | 7 |
| | |

2007

| EUUI | |
|------------------|---|
| Florida State~12 | 8 |
| Clemson106. | 5 |
| NC State7 | 0 |
| Georgia Tech6 | 3 |
| North Carolina5 | 6 |
| Virginia Tech50. | 5 |
| Virginia4 | 9 |
| Wake Forest4 | 7 |
| Maryland3 | 7 |
| Miami2 | |
| Duke1 | 9 |
| Boston College | 8 |
| 0 | |

2008

| Florida State | 135.5 |
|----------------|-------|
| Georgia Tech | 85 |
| Clemson | 83 |
| North Carolina | 78 |
| Virginia | 76.5 |
| NC State | 67 |
| Maryland | 41 |
| Miami | 34 |
| Virginia Tech | 30 |
| Wake Forest | 24 |
| Duke | 7 |
| Boston College | 1 |

2009

| 2009 | |
|----------------|------|
| Florida State | 125 |
| Virginia Tech | 98.5 |
| Virginia | |
| North Carolina | |
| Clemson | |
| NC State | |
| Wake Forest | |
| Georgia Tech | |
| Miami | |
| Duke | |
| Maryland | |
| Boston College | |
| Doston College | |

2010

| EOTO | |
|----------------|-------|
| Florida State | 107 |
| North Carolina | 103.5 |
| Virginia Tech | |
| Virginia | 77 |
| NC State | 63 |
| Clemson | |
| Georgia Tech | 44 |
| Duke | 38.5 |
| Miami | 29 |
| Wake Forest | 21 |
| Maryland | 11 |
| Boston College | |
| | |

2011

| Virginia Tech | 140 |
|----------------|--------|
| Florida State | 98 |
| NC State | 83.5 |
| Virginia | 77 |
| Clemson | |
| North Carolina | 67.5 |
| Duke | 47 |
| Maryland | 22 |
| Wake Forest | 20 |
| Miami | |
| Georgia Tech | |
| | ······ |

| 2012 Florida State Virginia Tech North Carolina Clemson NC State Duke Georgia Tech Maryland Miami Wake Forest Boston College | 95.5 84.5 80 78 61 47 33.5 28 19 10 |
|---|--|
| 2013 Virginia Tech Florida State Clemson North Carolina Duke Georgia Tech Virginia NC State Miami Wake Forest Boston College | 91 75 52 39 38 35 31 9 |
| 2014 Florida State North Carolina Duke Virginia Tech Virginia Tech Pitt Georgia Tech Miami NC State Clemson Syracuse Wake Forest Boston CollegeI | 89 67 65 54 44 44 39 31 23 17 9 |
| 2015 Virginia Tech Florida State Virginia North Carolina Clemson | 71 67 |

Boston College2

| Virginia | .71 |
|-----------------|-----|
| North Carolina | |
| Clemson | .63 |
| Syracuse | .41 |
| Duke | |
| Miami3 | |
| Louisville | |
| Pitt | |
| NC State | |
| Notre Dame | |
| Wake Forest | |
| Georgia Tech | |
| Boston CollegeD | NQ |
| Dosion CollegeD | 011 |

2016

| 5010 | |
|----------------|------|
| Syracuse | 88 |
| Clemson | 76.5 |
| Virginia | 64 |
| NC State | |
| Virginia Tech | 58 |
| Florida State | |
| Notre Dame | 45 |
| Miami | |
| Louisville | 38.5 |
| Pitt | 28 |
| Wake Forest | |
| Duke | |
| Georgia Tech | |
| North Carolina | |
| | |

| Boston College | DNS |
|----------------|-----|
|----------------|-----|

2017

Virginia Tech109 Virginia98 Florida State......86 Clemson76 Syracuse47 Louisville47 NC State39 Notre Dame33 North Carolina29 Georgia Tech28 Miami24 Pitt21 Duke.....14 Wake Forest11 Boston CollegeDNS 2018 Florida State111 Virginia Tech107 Clemson76 Syracuse62 NC State52 Virginia49 Louisville44 Georgia Tech37 Notre Dame35 Duke25 North Carolina23 Miami21 Wake Forest11 Pitt9 Boston CollegeDNS 2019 Florida State117 Virginia Tech117 NC State61 Clemson51 Virginia49 Notre Dame41 Syracuse33 Georgia Tech32 Louisville29 Miami28 North Carolina23 Wake Forest20.5 Boston College6 2020

| LULU | |
|----------------|-----|
| Florida State | 140 |
| Virginia Tech | 109 |
| Virginia | 87 |
| Notre Dame | |
| North Carolina | 47 |
| Clemson | 36 |
| NC State | 34 |
| Wake Forest | 30 |
| Duke | 25 |
| Louisville | 24 |
| Pitt | |
| Miami | 16 |
| Georgia Tech | |
| Syracuse | |
| Boston College | |
| 0 | |

| 2021 | |
|----------------|-----|
| Virginia Tech | 136 |
| North Carolina | 81 |
| Florida State | 76 |
| Clemson | 48 |
| Pit | 48 |
| Notre Dame | 44 |
| Virginia | 40 |

| Louisville | .38.5 |
|----------------|-------|
| Duke | 32 |
| Miami | .27.5 |
| Georgia Tech | 25 |
| NC State | |
| Wake Forest | 23 |
| Syracuse | 13 |
| Boston College | 4 |
| | |

2022

| 2022 | |
|----------------|-----|
| Virginia Tech | 105 |
| Florida State | |
| Cleson | |
| North Carolina | 66 |
| Notre Dame | |
| Miami | 60 |
| Duke | 45 |
| Louisville | 35 |
| Wake Forest | |
| Virginia | 32 |
| Pitt | |
| NC State | 24 |
| Syracuse | |
| Georgia Tech | |
| Boston College | |
| = | |

2023

| Virginia Tech | 110.5 |
|----------------|-------|
| Florida State | 76 |
| Clemson | 74.5 |
| Louisville | 68.5 |
| North Carolina | 63 |
| Virgnia | |
| Miami | |
| Wake Forest | 35 |
| Syracuse | 30 |
| Pítt | 28 |
| NC State | |
| Notre Dame | |
| Duke | |
| Georgia Tech | |
| Boston College | 2 |
| | |

Championships

| by school |
|----------------------|
| Maryland26 |
| Florida State~12-1 |
| Clemson12 |
| Virginia Tech6-1 |
| North Carolina3 |
| NC State & Syracuse1 |

Championships

| by coach |
|-----------------------|
| Jim Kehoe, MD15 |
| Bob Pollock, Clem11 |
| Bob Braman, FSU11 |
| Frank Costello, MD6 |
| Nick Kovalakides, MD5 |
| Dave Cianelli, VT7-2 |
| Terry Long, FSU2 |
| Dennis Craddock2 |
| Rollie Geiger, NCS1 |
| Chris Fox, SU1 |
| Dale Ranson, NC1 |
| |
| Wade Williams, Clem1 |

Hyphenated Results: = CO-Championship

~ Participation in 2007 championship vacated by the NCAA Committee on Infractions

29

Women's All-Time ACC Indoor Champions

60-meter dash

2000 Tonya Carter (7.15)*
2014 Marecia Pemberton
2018 Jayla Kirkland
2019 Ka'Tia Seymour
2020 Ka'Tia Seymour
2021 Jayla Kirkland

200-meter dash

| 1994 | Sheryl Covington |
|------|-------------------------|
| 2000 | Tonya Carter |
| 2018 | Ka'Tia Seymour |
| 2019 | Ka'Tia Seymour |
| 2020 | Ka'Tia Seymour (22.82)* |
| 2022 | Edidiong Odiong |
| 2023 | Dajaz DeFrand |

400-meter dash

2000 Samantha George

800-meter dash

| 1996 | Erica Shepard |
|------|---------------|
| 1997 | Erica Shepard |
| 1998 | Rikke Ronholt |
| 1999 | Laura Gerber |

Mile run

| 2004 2008 2009 | Natalie Hughes Susan Kuijken Susan Kuijken |
|----------------------|--|
| 2010 | Pilar McShine |
| 2011 | Amanda Winslow |
| 2014 | Colleen Quigley |
| 2015 | Colleen Quigley |
| 2021 | Jodie Judd |
| | |

3000-meter run

2012Amanda Winslow2013Amanda Winslow

5000-meter run

2004 Vicky Gill

60-meter high hurdles

| 2002 | Kim Jones |
|------|-----------|
| 2003 | Kim Jones |
| 2016 | Meme Jean |

4x400-meter relay

Shepard, Teagle, Charles, Covington
Embon, Danvers, Shepard, Edwards
Gerber, George, Norwood, Johnson
Niako, Campbell, Jackson, Adams
Aly Williams, Batchelor, Massiah, Richemond

Distance medley relay

| 2004 | Hofstede, Campbell, Mondragon, Hughes |
|------|---------------------------------------|
| 2006 | Hughes, Richemond, Parker, Kuijken |

| 2008 | England, Batchelor, Willemse, Kuijken | |
|------|--|--|
| 2009 | Snow, Smith, Willemse, Kuijken | |
| 2012 | Brooks, Pierce, Worden, Winslow | |
| 2013 | Winslow, Watson, Peel, Quigley (10:57.41)* | |
| 2015 | Peel, Swanepoel, Over, Quigley | |

Long jump

| 1993 | Trinette Johnson |
|------|------------------|
| 2002 | Kim Jones |

- 2011 Kimberly Williams
- 2012 Amy Harris
- 2014 Der'Renae Freeman
- 2017 Jogaile Petrokaite
- 2019 Rougui Sow

Triple jump

| 2008 | Kimberly Williams |
|------|-------------------------------------|
| 2009 | Kimberly Williams |
| 2010 | Kimberly Williams (14.23m/46-8.25)* |
| 2011 | Kimberly Williams |
| 2021 | Ruta Lasmane |
| | |

Shot put

| 1997 | Shannon Cook |
|------|----------------|
| 2000 | Makiba Batten |
| 2009 | Kamorean Hayes |
| 2015 | Kellion Knibb |

Pole vault

| 2002 | Lacy Janson |
|------|------------------------------|
| 2003 | Lacy Janson |
| 2005 | Lacy Janson |
| 2006 | Lacy Janson (4.31m/14-1.75)' |
| | |

Weight throw

2000 Lakeisha Mose

High Jump

2017 Eleonora Omoregie

Discontinued Events

55-meter dash

1993 Sheryl Covington1994 Sheryl Covington

* - ACC Championship meet record

Women's ACC Indoor Awards



Sprinter Ka'Tia Seymour won her third consecutive ACC Championship Track MVP trophy in 2020.

ACC Most Valuable Peformer Sheryl Covington - 1994 ACC Performer of the Year - Track Ka'Tia Seymour - 2019 Ka'Tia Seymour - 2020

ACC Performer of the Year - Field Kimberly Williams - 2010 Michelle Jenije - 2012

ACC Freshman of the Year Kimberly Williams - 2008 Chelsea Jarvis - 2015 Eleonora Omoregie - 2017 Dajaz DeFrand - 2023

ACC Championship MVP - Track Ka'Tia Seymour - 2018 Ka'Tia Seymour - 2019 Ka'Tia Seymour - 2020 Edidiong Odiong - 2022 ACC Coach of the Year Bob Braman - 2009, 2014, 2018

Women's All-ACC Indoor Honors

1992

Patrice Verdun Trinette Johnson. Sheryl Covington 1993 Trinette Johnson

1994

Radhiya Teagle Erica Shepard Indv Henrv Sheryl Covington Mvriam Charles. 1996 Sophia Danvers. Yashiva Edwards Marie Embon.

Erica Shepard 1997 Shannon Cook Rikke Ronholt

Erica Shepard 1998

Lakeisha Mose 1999

Makiba Batten Samantha George Laura Gerber. Chinette Johnson Fiona Norwood. 2000

Lindsay Adkins-Osbor Makiba Batten Teresa Bundy Tonya Carter Samantha George. Lakeisa Mose **Zuzette Mullings** 2001

Makiba Batten. Teresa Bundv Laura Gerber Megan Robins 2002

Natalie Hughes Kim Jones Stacey Taylor Lacy Janson. Megan Robbins Amanda Kinney. 2003

Kim Adams Tamara Campbell Natalie Hughes Lacy Janson Marla Jackson Kim Jones Evelyne-Cynthia Niako

2004

Tamara Campell Vicky Gill Helen Hofstede Natalie Hughes Deanna Lane Sydney Mondragon 2005 Lacy Janson Deanna Lane Kimberly Walker 2006 Natalie Hughes Lacy Janson Susan Kuijken Barbara Parker Hshkeni Richemond 2007 Kandia Batchelor

Dana Massiah Kaykay Richemond Alvce Williams

2008

Kandia Batchelor Hannah England Susan Kuijken Keyla Smith Tiara Swanagan Lvdia Willemse Kim Williams

2009

Susan Kuijken Pilar McShine Teona Rodgers Keyla Smith Linzi Snow Brittany St. Louis Tiara Swanagan Kim Williams

2010

Allyn Laughlin Lizbeth Mabry Candyce McGrone Pilar McShine **Kim Williams** Amanda Winslow

2011

Amv Harris Michelle Jenije Marecia Pemberton Kim Williams Amanda Winslow 2012

Hannah Brooks

Amy Harris Michelle Jenije Jande Pierce Chelsea Whalen Amanda Winslow Aubree Worden

2013

Jessica Parrv Georgia Peel Colleen Quigley Kayleigh Tyerman Sage Watson Chelsea Whalen Amanda Winslow Anne Zagre 2014 Der'Renae Freeman Linden Hall Elizabeth Ichite Marecia Pemberton Colleen Quigley Hannah Walker Pippa Woolven Anne Zagre

Beginning with the 2015 season, the top three finishers in each individual event and the top relay team at the ACC Indoor Championships earned All-ACC first-team honors. The No. 4-6 finishers in each individual event, plus the secondand third-place relay team finishers were second-team All-ACC

2015

Kali Davis-White (2nd) Der'Renae Freeman (1st) Kala Funderburk (1st) Chelsea Jarvis (2nd) Lakitta Johnson (2nd) Kellion Knibb (1st) Sydnee Over (1st). Georgia Peel (1st/2nd) Colleen Quigley (1st) Grete Sadeiko (1st) Helene Swanepoel (1st) 2016

Bridget Blake (2nd) Shaquania Dorsett (2nd) Melissa-Maree Farrington (1st) Der'Renae Freeman (1st) Chelsea Jarvis (1st/2nd) Meme Jean (1st) Kellion Knibb (2nd) Sasha Lebert (1st) Jogaile Petrokaite (2nd) Georgia Peel (2nd) Nicole Setterington (2nd) Kiara Wright (2nd).

2017

Carmela Cardama Baez (2nd) Melissa-Maree Farrington (1st) Gleneve Grange (1st) Shauna Helps (2nd) Cortney Jones (1st) Kellion Knibb (2nd) Eleonora Omoregie (1st) Jogaile Petrokaite (1st) Peta-Gay Williams (1st) 2018

Gleneve Grange (1st) Shauna Helps (1st/2nd) Cortney Jones (1st) Jayla Kirkland (1st) Mililtsa Mircheva (1st/2nd) Eleonora Omoregie (1st) Ka'Tia Seymour (1st) Maudie Skying (2nd) leva Zarankaite (1st) 2019

Janae Caldwell (2nd) Karimah Davis (1st) Madison Harris (2nd) Cortney Jones (1st) Jodie Judd (2nd) Nadia Maffo (2nd) Militsa Mircheva (1st/2nd) Jogaile Petrokaite (2nd) Ka'Tia Seymour (1st) Maudie Skyring (2nd) Rouqui Sow (1st) 2020

Janae Caldwell (2nd) Kimmie Cunningham (2nd) Jazmyn Dennis (2nd) Trentorria Green (1st) Nadia Maffo (2nd) Edidiong Odiong (2nd) Ka'Tia Seymour (1st/2nd) Maudie Skyring (2nd) 2021

Yasmine Abbes (1st) Alyson Churchill (1st) Jodie Judd (1st) Jayla Kirkland (1st) Ruta Lasmane (1st) Caisa-Marie Lindfors (1st) Edidiong Odiong (2nd) Ka'Tia Seymour (2nd) Maudie Skyring (1st) Alonie Sutton (1st/2nd) 2022

Amani Heaven (2nd) Edidiong Odiong (1st) Lauren Ryan (1st) Ruby Stauber (1st) Alonie Sutton (2nd)

2023

Faith Banks (1st, 1st) Daja DeFrand (1st, 1st) Amani Heaven (1st) Kayla Pinckard (2nd) Stella Weinberg (2nd) 4x100 Relay (2nd)

All-Time All-ACC Indoor Selections by School

| ocicotions by oone | |
|--------------------|------|
| North Carolina | 247 |
| Clemson | 221 |
| Florida State | |
| Miami | 130 |
| Duke | |
| NC State | 123 |
| Virginia | .120 |
| Virginia Tech | |
| Georgia Tech | .107 |
| Wake Forest | |
| Notre Dame | 58 |
| Maryland | |
| Louisville | 52 |
| Boston College | 22 |
| Syracuse | |
| Pitt | |
| | |

Women's ACC Indoor Championship Results

1992

| Clemson | 107 |
|----------------|-----|
| North Carolina | 95 |
| Virginia | 71 |
| Georgia Tech | |
| Florida State | 52 |
| NC State | 33 |
| Maryland | 12 |
| Wake Forest | 7 |
| Duke | |

1993

| 2 |
|---|
| 5 |
| 7 |
| 5 |
| 3 |
| 1 |
| 5 |
| 9 |
| 3 |
| |

1994

| TJJT | |
|----------------|------|
| North Carolina | 152 |
| Virginia | 112 |
| Clemson | 92.5 |
| Florida State | 76.5 |
| Georgia Tech | 57 |
| Wake Forest | 37 |
| Duke | 8 |
| Maryland | 8 |
| NC State | 2 |
| | |

1995

| 1990 | |
|----------------|-----|
| North Carolina | 192 |
| Clemson | .88 |
| Virginia | .75 |
| Georgia Tech | 65 |
| Wake Forest | .48 |
| Florida State | 41 |
| Maryland | 22 |
| NC State | 9 |
| Duke | 6 |
| | |

1996

| North Carolina | |
|----------------|-------|
| Clemson | 102.5 |
| Florida State | 73 |
| NC State | |
| Virginia | 63 |
| Georgia Tech | 38 |
| Maryland | 25 |
| Duke | |
| Wake Forest | 6 |

1997

| North Carolina | 163 |
|----------------|-----|
| Florida State1 | 03 |
| Clemson | .99 |
| Virginia | .62 |
| Maryland | .53 |
| NC State | |
| Georgia Tech | .38 |
| Duke | |

1998

| North Carolina | .184 |
|----------------|------|
| Clemson | .131 |
| Georgia Tech | 61 |
| Florida State | 56 |
| NC State | |
| Maryland | 47 |
| Virginia | 44 |
| Duke | |
| Wake Forest | 21 |
| | |

2000

| North Carolina | |
|----------------|-----|
| Florida State | 128 |
| Maryland | 71 |
| Georgia Tech | 61 |
| Virginia | .52 |
| NC State | 51 |
| Wake Forest | 44 |
| Clemson | 34 |
| Duke | 24 |

2001

| North Carolina | 144 |
|----------------|------|
| Clemson | 98 |
| Georgia Tech | 83.5 |
| Virginia | 80 |
| Wake Forest | 63.5 |
| Maryland | 58 |
| Florida State | |
| Duke | 36 |
| NC State | 12 |
| | |

2002

| Georgia Tech | 122 |
|----------------|------|
| North Carolina | 113 |
| NC State | 78.5 |
| Clemson | 73 |
| Virginia | 63 |
| Florida State | 63 |
| Maryland | |
| Wake Forest | |
| Duke | |
| | |

2003

| North Carolina | 129.5 |
|----------------|-------|
| Georgia Tech | 110.5 |
| Florida State | 85 |
| Virginia | |
| NC State | |
| Wake Forest | |
| Duke | 40.5 |
| Maryland | |
| Clemson | |
| | |
| | |

2004

| North Carolina | 124.5 |
|-------------------------|----------------------|
| Georgia Tech | 109 |
| Clemson | 97 |
| NC State | 91.5 |
| Elevide State | 70 |
| Florida State | |
| | |
| Maryland | 50.5 |
| | 50.5 48.5 |
| Maryland Wake Forest | 50.5 48.5 36.5 |

2005

| Miami | 138 |
|-------------------------|----------|
| North Carolina | 100 |
| Georgia Tech | 98 |
| Duke | 65 |
| Clemson | 55.5 |
| Elevide State | E0 |
| Florida State | JZ |
| Wake Forest | |
| | 38 |
| Wake Forest NC State | 38 37 |
| Wake Forest | |

| 2006 Miami |
|----------------------|
| 2007 |

| Virginia Tech Miami North Carolina Florida State~ Clemson Duke Georgia Tech Virginia Boston College Wake Forest NC State Mandadada | 99 75.5 65.5 59.33 56.50 49 34 32.5 20 19.66 |
|---|--|
| NC State Maryland | |
| | |

2008

| Virginia Tech | |
|----------------|------|
| North Carolina | |
| Florida State | 88.5 |
| Miami | |
| Virginia | 57 |
| Boston College | 48 |
| NC State | |
| Clemson | 32 |
| Georgia Tech | 30 |
| Wake Forest | 29 |
| Duke | |
| Maryland | |
| | |

2009

| Florida State | 132 |
|----------------|------|
| North Carolina | 104 |
| Clemson | 85 |
| Virginia Tech | |
| Miami | 61 |
| NC State | 47 |
| Georgia Tech | 37.3 |
| Virginia | 29 |
| Duke | 26.3 |
| Wake Forest | 24 |
| Boston College | 23 |
| Maryland | |
| | |

2010

| LOIO | |
|----------------|-------|
| Clemson | 145.5 |
| Florida State | 93 |
| Virginia Tech | 74 |
| Duke | |
| Miami | 56 |
| NC State | 40 |
| North Carolina | 37.5 |
| Boston College | 36 |
| Georgia Tech | |
| Virginia | |
| Wake Forest | |
| Maryland | |
| | |

2(С

| 2011 Clemson | 152 |
|---------------------------------|-----|
| Florida State | 100 |
| North Carolina Virginia Tech | |
| Miami | 65 |

| NC State | 28 28 23 |
|--|-------------------|
| 2012Clemson16Florida State8North Carolina8Virginia5Virginia Tech5Duke4NC State4Maryland3Miami3Boston College2Georgia Tech2Wake Forest2 | 7 59387526 |
| 2013 Clemson | 0259762663 |
| 2014 Florida State | 3522095922 |

Duke.....45

Virginia45

2015

| Clemson | 102 |
|----------------|------|
| Florida State | |
| Notre Dame | 74 |
| North Carolina | |
| Duke | 59.5 |
| NC State | 55.5 |
| Miam.i | 48 |
| Virginia Tech | 44.5 |
| Virginia | 35.5 |
| Syracuse | |
| Wake Forest | |
| Louisville | 16 |
| Boston College | |
| Georgia Tech | |
| Pitt | |
| | 0 |
| | |

Wake Forest11

Boston College.....7

20 M

| ГЩ | 0 |
|-----------------|-----|
| 2016 | |
| Miami | 85 |
| Clemson | 83 |
| Notre Dame | 82 |
| Florida State | 70 |
| Duke | |
| North Carolina4 | 7.5 |

2017 Mi

| EUTI | |
|----------------|------|
| Miami | 113 |
| Clemson | 98 |
| Florida State | 74 |
| Louisville | 57.5 |
| Notre Dame | 48 |
| Duke | 44.5 |
| North Carolina | 44 |
| Virginia Tech | 41 |
| NC State | |
| Virginia | 31 |
| Wake Forest | |
| Pitt | 19 |
| Georgia Tech | |
| Syracuse | |
| Boston College | 7 |
| | |

2018

| Florida State | 91 |
|----------------|------|
| Virginia Tech | 81 |
| Louisville | |
| Clemson | 73 |
| North Carolina | 61 |
| Duke | 48 |
| Miami | 48 |
| NC State | 36 |
| Virginia | |
| Notre Dame | |
| Syracuse | 27.5 |
| Pitt | 26 |
| Georgia Tech | |
| Wake Forest | |
| Boston College | |
| - J | |

2019

| Miami | |
|--------------|---|
| Miami | 35 34 53 50 58 39 33 31 29 29 |
| Georgia Tech | 20 |

2020

| Virginia Tech | |
|----------------|------|
| Miami | |
| Notre Dame | 61 |
| Clemson | |
| Duke | 53.5 |
| Florida State | 52 |
| Louisville | |
| NC State | |
| Georgia Tech | |
| Virginia | |
| Wake Forest | |
| North Carolina | |
| Pitt | |
| Boston College | |
| | |
| Syracuse | Z |
| | |

2021 Florida State.....95 Miami.....85 Virginia.....72.5 Virginia Tech......62.5 Clemson......62 Duke.....59 Louisville......46 NC State.....43 North Carolina......30.5 Notre Dame.....28 Georgia Tech......26.5 Wake Forest......22 Pitt.....14 Syracuse.....10 Boston College......7 Miami

2022

| Duke | 86 |
|----------------|------|
| Virginia Tech | 86 |
| Miami | |
| NC State | 75 |
| Virginia | 67 |
| North Carolina | |
| Florida State | 43 |
| Notre Dame | 42.5 |
| Clemson | |
| Louisville | 29 |
| Georgia Tech | |
| Wake Forest | |
| Boston College | |
| Syracuse | |
| Pitt | |
| | |

2023

| 93 91 68 61 60 |
|-----------------------------|
| 53 53 |
| 42 39.5 32 23 |
| 20 17 11 11 8.5 |
| |

Championships hy echool

| NA SPIIODI | |
|---------------------------|--------|
| North Carolina | 15 |
| Clemson | 6 |
| Miami | 5 |
| Virginia Tech | 5 |
| | |
| Florida State~ | 4 |
| Florida State~ Ga Tech | |
| | 1 |
| Ga Tech | 1 1 |

Championships by coach


| Craddock, UNC15 |
|-----------------------|
| Deem, Miami5 |
| Bob Braman, FSU4 |
| Johnson, Clemson3 |
| Cianelli, VA Tech3-1 |
| Binggeli, Virginia1 |
| Elliott, Clemson1 |
| Cobey, Clemson1 |
| Coffman, Clemson1 |
| Drosky, Georgia Tech1 |
| Shawn Wilborn, Duke1 |
| Chain Thiodh, Duite |

- -

Men's All-Time ACC Outdoor Champions

1994 Jonathan Carter 2003 Craphonso Thorpe 2005 Walter Dix 2010 Maurice Mitchell 2011 Ngoni Makusha (9.97)* 2012 Kemar Hyman 2013 Dentarius Locke 2014 Dentarius Locke 2018 Andre Ewers 2019 Andre Ewers 2022 Jo'Vaughn Martin 2023 Amir Willis 200-meter dash 2003 Craphonso Thorpe 2004 Brian Dzingai 2005 Walter Dix 2007 Walter Dix 2008 Charles Clark 2009 Charles Clark 2010 Maurice Mitchell 2011 Maurice Mitchell 2012 Maurice Mitchell 2018 Andre Ewers 2019 Andre Ewers 2021 Kasaun James 400-meter dash 2004 Sean Campbell 2005 Ricardo Chambers 2006 Ricardo Chambers 2007 Ricardo Chambers 2010 Kevin Borlee 2011 Brandon O'Connor 2013 James Harris 2015 Michael Cherry 2022 DaeQwan Butler 800-meter run 2001 Maarten van den Heuvel

100-meter dash



Most ACC Titles (combined indoor and outdoor individual event titles)

- **9** Andrew Lemoncello
- **B** Maurice Mitchell
- 7 Tom Lancashire
- 7 Rafeeq Curry
- **6** Ricardo Chambers
- **6** Trey Cunningham


1500-meter run 2002 Maarten van den Heuvel 2003 Maarten van den Heuvel 2005 Tom Lancashire 2006 Tom Lancashire 2007 Tom Lancashire 2011 Ciaran O'Lionaird (3:40.69)* 5000-meter run 2005 Andrew Lemoncello 2011 Ciaran O'Lionaird (13:52.11)* 2021 Adriaan Wildschutt 10.000-meter run 2002 Joep Tigchelaar 2003 Joep Tigchelaar 2004 Joep Tigchelaar 2005 Andrew Lemoncello 2009 Steeve Gabart 2012 Breandan O Neill 2013 Breandan O Neill 2022 Ahmed Muhumed 3000-meter steeplechase 2006 Andrew Lemoncello 2007 Andrew Lemoncello 2008 Luke Gunn 2013 Zak Seddon **110-meter hurdles** 1994 Phillip Riley 1996 Phillip Riley 2021 Trev Cunningham 2022 Trey Cunningham 400-meter hurdles 1993 John Rothwell 2001 Matt Mason 2002 Byron Taylor 2003 Danyne Brown 2005 Elliott Wood 2009 Javier Garcia-Tunon 2022 James Rivera 4x100-meter relay 2005 Argro, O'Neal, Dix, Nabe 2007 Bolden, Dix, Garvin, Clark (38.78)* 2009 Williams, Byran, Mitchell, Clark 2010 Ambler, Byram, Mitchell, Chibudu 2011 Ambler, Makusha, Mitchell, Hyman 2012 Hyman, Williams, Mitchell, Ambler 2013 Russell, Locke, Brits, Harris 2014 Franklin, Locke, Ramsey, Harris 2015 Ramsey, Greene, Williams, Friday 2019 Rincher, Matherson, Timpson, Ewers 2021 Banks, James, Swint, Martin 4x400-meter relay 1999 Langston, Augustine, Smith, Hill 2000 C. Williams, Smith, Jennings, Martin 2001 Martin, Campbell, Mason, Jennings 2004 Cromartie, Paiva, Curry, Campbell 2005 G. Johnson, Curry, Wood, Chambers 2008 Williams, Garvin, Clark, Byram 2009 Williams, Clark, Mitchell, O'Connor 2010 Navarrete, Gibson, Mitchell, K, Borlee **High jump** 1992 Kevin Crist

2001 Shawn Brown (7-4.25/2.25m)*

2014 James Harris

Long jump 1992 James Milton 1999 Zyris Hill 2000 Joe Allen 2001 Joe Allen 2002 Kolby Jones 2006 Rafeeg Curry 2008 Ngoni Makusha 2010 Brian Chibudu 2011 Ngoni Makusha 2012 Paul Madzivire 2013 Stefan Brits 2015 Jalen Ramsey 2016 Stefan Brits (8.22m/26-11.75)* 2017 Armani Wallace 2018 Corion Knight 2021 Isaac Grimes 2022 Isaac Grimes 2023 Jeremiah Davis Triple jump 1992 Kelsey Nash 2001 Joe Allen 2002 Mario Lowe 2005 Rafeeg Curry 2006 Rafeeg Curry 2017 Armani Wallace 2018 Armani Wallace Pole vault 1992 Jeff Bray 1993 Jeff Bray 1994 Jeff Bray 2003 Jeff Atkinson 2007 Matt Hurley Shot put 1994 Ryan Carson 2003 Garrett Johnson 2005 Dorian Scott 2006 Garrett Johnson 2018 Austin Droogsma Discus 2001 Marguis Johnson 2011 Michael Putman 2012 Jeff Pelage 2023 Milton Ingraham **Javelin** 1994 Lou Angelo 1995 Justin Johnston 1997 Justin Johnston Decathlon 1998 Dore Louis 2012 Gonzalo Barroilhet (8065 pts)* * - ACC Championship meet record

Men's ACC Outdoor Awards



Sprinter Andre Ewers is a two-time ACC Championship Track MVP and the 2018 ACC Track Performer of the Year.

ACC Most Valuable Performer Joe Allen - 2001 Craphonso Thorpe - 2003 Tom Lancashire - 2005 Rafeeg Curry - 2006 **ACC Performer of the Year - Track** Walter Dix - 2007 Charles Clark - 2009 Maurice Mitchell - 2011, 2012 Dentarius Locke - 2013, 2014 Andre Ewers - 2018 Trey Cunningham - 2022 ACC Performer of the Year - Field Ngoni Makusha - 2011 ACC Freshman of the Year Matt Mason - 2001 Garrett Johnson - 2003 Walter Dix - 2005 Maurice Mitchell - 2009 Stephen Newbold - 2012 Kendal Williams - 2015 Trey Cunningham - 2018 Bryand Rincher - 2019 ACC Coach of the Year

Terry Long - 2000, 2002, 2003 Bob Braman - 2005, 2006, 2007, 2011, 2013, 2014, 2015, 2018, 2022

ACC Championship MVP -Track Maurice Mitchell - 2010, 2011, 2012 Dentarius Locke - 2013, 2014 Andre Ewers- 2018, 2019

ACC Championship MVP - Field Michael Putman - 2011 Armani Wallace - 2017 Corion Knight - 2018 Jeremiah Davis - 2022, 2023

Men's All-ACC Outdoor Honors

1992

James Milton Kelsey Nash Shannon Baker Jeff Bray Eric Chambers Kevin Crist

1993

John Rothell

1994

Phillip Riley Ryan Carson Marc Anderson Justin Johnson Jeff Bray Jonathan Carter Kevin Ansley Lou Angelo

1995

Marc Anderson Lou Angelo Jonathan Carter Justin Johnson Tim Middlekoop

1996

Justin Johnson Jody Lawrence Phillip Riley

1997 Justin Johnson

1998

Jason Dean Darius Jones Jody Lawrence Dore Louis Chris Osborn

1999

Steve Augustine Zyris Hill Kenyun Langston Joseph Lawrence Danny Smith

2000

Joe Allen Christian Bland Michael Jennings Darius Jones Mario Lowe Tony Martin Danny Smith Maarten van den Heuvel

2001

Doug Ameigh Joe Allen Danyne Brown Shawn Brown Sean Campbell Jason Dean Zach Heissner Michael Jennings Marquis Johnson Kolby Jones Mario Lowe Marten van den Heuvel Toni Martin Matt Mason Dorian Scott Byron Taylor

- - -

2002 Jeff Atkinson Josh Bowling Danyne Brown Shawn Brown Sean Campbell Marten van den Heuvel Michael Jennings David Johnson Kolby Jones Mario Lowe Nabavi Oliver Cedric Robinson Dorian Scott Byron Taylor Joep Tigchelaar

2003

Jeff Atkinson Josh Bowling Danyne Brown Sean Campbell Brian Dzingai Maarten van den Heuvel Garrett Johnson Willie Johnson Kolby Jones Dorian Scott Craphonso Thorpe Joep Tigchelaar

2004

Sean Campbell Antonio Cromartie Rafeeq Curry Andrew Diakos Brian Dzingai Ian Hornabrook Marquis Johnson Willie Johnson Tom Lancashire Joe Paiva Eddy Rodriguez Dan Royal Joep Tigchelaar

2005

Ricky Argro Ricky Argro Ricardo Chambers Rafeeq Curry Andrew Diakos Walter Dix Ian Hornabrook Garrett Johnson Greg Johnson Willie Johnson Tom Lancashire Andrew Lemoncello Cedric Nabe Kenny O'Neal Dorian Scott Elliot Wood Courtney Wright

2006

Shawn Allen Greg Bolden Ricardo Chambers Rafeeq Curry Javier Garcia-Tunon Michael Ray Garvin Johnta Griffin Matt Hurley Garrett Johnson Tom Lancashire Andrew Lemoncello

Tommy Noyes

2007

Greg Bolden Drew Brunson Tywayne Buchanan Ricardo Chambers Charles Clark Walter Dix Javier Garcia-Tunon Michael Ray Garvin Matt Hurley Kenny Jesensky Tom Lancashire Andrew Lemoncello Elliot Wood

2008

Drew Brunson Brandon Byram Charles Clark Steeve Gabart Michael Ray Garvin Luke Gunn Andrew Krumins Ngoni Makusha Daniel Roberts Kevin Williams Elliot Wood

2009

Trey Andrews Brandon Byram Brian Chibudu Charles Clark Steeve Gabart Javier Garcia-Tunon Maurice Mitchell Brandon O'Connor Michael Putman Tim Reen Travis Whitfield Kevin Williams

2010

David Ambler Andrew Batchelor Brandon Byram Kevin Borlee Brian Chibudu Nathan Duby Darrin Gibson Maurice Mitchell Pablo Navarrette Michael Putman Marlon Woods

2011

David Ambler Brandon Byram Charles Clark Kemar Hyman Andrew LaHaye Paul Madzivire Ngoni Makusha Maurice Mitchell Brandon O'Connor Ciaran O'Lionaird Michael Putman Wes Rickman

2012

David Ambler Gonzalo Barroilhet Michael Fout Darrin Gibson Kemar Hyman Paul Madzivire Maurice Mitchell Stephen Newbold Horatio Williams Phillip Young

2013

David Ambler Stefan Brits Owen Cain Darrin Gibson James Harris Andrew LaHaye Dentarius Locke Mone Moolman Breandan O Neill Jeff Pelage Alonzo Russell Zak Seddon Markindey Sineus Stargell Williams

2014

John Franklin James Harris Dentarius Locke Paul Madzivire Jalen Ramsey Markindey Sineus Otniel Teixeira Glen Yarham

Beginning with the 2015 season, the top three finishers in each individual event and the top relay team at the ACC Indoor Championships earned All-ACC firstteam honors. The Nos. 4-6 finishers in each individual event, plus the second- and third-place relay team finishers were recognized as second-team All-ACC.

2015

Ben Bonhurst (2nd) Stefan Brits (1st) Jake Burton (1st) Michael Cherry (1st) Trentavis Friday (1st) Jack Goodwin (2nd) Cejhae Greene (1st) Cris Hurtado-Arteaga (2nd) Paul Madzivire (2nd) Morne Moolman (2nd) Emmanuel Onyia (2nd) Jalen Ramsey (1st) Jonathan Reid (1st) James Rhoden (2nd) Zak Seddon (1st) Markindey Sineus (2nd) Otniel Teixeira (1st) Kendal Williams (1st) Stargell Williams (2nd)

2016

Stefan Brits (1st) Jake Burton (2nd) Edward Clarke (1st/2nd) Chad DaCosta (2nd) Keniel Grant (2nd) Jamal Pitts (2nd) Raheem Robinson (2nd) Zak Seddon (1st) Otniel Teixeira (1st) Armani Wallace (1st)

2017

Jake Burton (2nd) Ashton Butler (2nd) Edward Clarke (2nd) Chad DaCosta (2nd) Austin Droogsma (1st) Kyle Fearrington (2nd) Keniel Grant (2nd) Darryl Haraway (2nd) Montel Nevers (1st) Dante Newberg (2nd) Emmanuel Onyia (2nd) James Rhoden (2nd) James Rhoden (2nd) Brandon Tirado (2nd) Armani Wallace (1st) Ed'Ricus Williams (1st)

2018

Noah Agwu (2nd) Edward Clarke (2nd) Trey Cunningham (1st) Austin Droogsma (1st/2nd) Andre Ewers (1st/2nd) Kenneth Fisher (1st) Darryl Gay (2nd) Michael Hall (2nd) Darryl Haraway (1st/2nd) Corion Knight (1st) Brandon Tirado (2nd) Armani Wallace (1st)

2019

Andre Ewers (1st/1st) Kyle Fearrington (1st) Michael Hall (2nd) Jacore Irving (1st) Sanjae Lawrence (2nd) David Lott (1st) Hunter Napier (2nd) Jhevaughn Matherson (1st/2nd) Bryand Rincher (1st/1st) Michael Timpson (1st/2nd) Brandon Tirado (2nd) Armani Wallace (1st)

2020 (Canceled due to COVID-19)

2021

Taylor Banks (1st) DaeQwan Butler (1st) Trey Cunningham (1st) Isaac Grimes (1st) Milton Ingraham (1st/2nd) Jacore Irving (1st/2nd) Kasey Knevelbaard (2nd) Jo'Vaughn Martin (1st) Ahmed Muhumed (2nd) Riley Ott (1st) Don'Drea Swint (1st) Jordan Wesner (1st) Adriaan Wildschutt (1st)

2022

Taylor Banks (2nd) DaeQwan Butler (1st/2nd) Alex Collier (2nd) Trey Cunningham (1st) Jeremiah Davis (1st) Isaac Grimes (1st) Milton Ingraham (2nd) Jacore Irving (2nd) Damarre Martin (2nd) Jo'Vaughn Martin (1st/2nd) Ahmed Muhumed (1st) Riley Ott (1st) James Rivera (1st/2nd) Don'Dre Swint (2nd) Sean Watkins Jr. (1st/2nd) Adriaan Wildschutt (1st) Amir Willis (1st/2nd)

2023

Taylor Banks (2nd) DaeQwan Butler (2nd) Jeremiah Davis 1st, 1st) Milton Ingraham (1st, 2nd) Ismael Kone (1st, 2nd) David Mullarkey (2nd) James Rivera (1st) Curtis Williams (2nd) Amir Willis (1st, 1st) 4x100 Relay (1st)

All-Time All-ACC

| Selections by Sc | nooi |
|------------------|------|
| Florida State | 332 |
| Clemson | 328 |
| North Carolina | |
| NC State | |
| Virginia | |
| Virginia Tech | |
| Georgia Tech | |
| | |
| Wake Forest | |
| Duke | |
| Miami | |
| Notre Dame | |
| Pitt | 47 |
| Louisville | 47 |
| Syracuse | 44 |
| Maryland | |
| Boston College | |
| _ color conogo | |

Men's ACC Outdoor Championship Results

Miami5

1992

| North Carolina | .178.5 |
|----------------|--------|
| Clemson | 178 |
| Florida State | 123 |
| Georgia Tech | 89 |
| NC State | |
| Wake Forest | 69 |
| Virginia | 35 |
| Maryland | 23 |
| Duke | |
| | |

1993

| Clemson | 181 |
|----------------|-------|
| North Carolina | 158 |
| NC State | 126.5 |
| Florida State | 112.5 |
| Georgia Tech | |
| Wake Forest | 65 |
| Virginia | 45 |
| Maryland | |
| Duke | |

199/

| 1994 | |
|-------------------|--|
| North Carolina168 | |
| Florida State164 | |
| Clemson127 | |
| NC State105 | |
| Virginia79 | |
| Georgia Tech78 | |
| Wake Forest35 | |
| Maryland11 | |
| Duke5 | |

1995

| 2000 | |
|----------------|-------|
| North Carolina | 164 |
| Wake Forest | 133 |
| Clemson | 124.5 |
| Florida State | 98 |
| NC State | 85 |
| Virginia | 61 |
| Georgia Tech | 54 |
| Duke | |
| Maryland | 15.5 |
| | |

1996

| NC State | 196.5 |
|----------------|-------|
| North Carolina | 152 |
| Clemson | 146 |
| Florida State | 110 |
| Georgia Tech | 75.5 |
| Wake Forest | 51 |
| Maryland | 34 |
| Virginia | 29 |
| Duke | |

1997

| Clemson | |
|----------------|-------|
| North Carolina | 174 |
| NC State | 125.5 |
| Florida State | 82.5 |
| Georgia Tech | 59.5 |
| Wake Forest | 50 |
| Duke | 39.5 |
| Virginia | 37 |
| Maryland | 28 |

1998

| Clemson North Carolina NC State | 178 |
|---------------------------------------|-------|
| Florida State | |
| Georgia Tech | |
| Virginia | |
| Wake Forest | 44.33 |
| Duke | 25 |
| Maryland | 15 |

| | 1999 North Carolina Clemson Wake Forest NC State Florida State Virginia Georgia Tech Duke Maryland | 157.5 108.5 98.5 90.5 57 55 50 |
|--|---|---|
|--|---|---|

2000

| Clemson | .179.33 |
|----------------|---------|
| Florida State | 132 |
| NC State | 117 |
| North Carolina | 111 |
| Georgia Tech | 81.67 |
| Wake Forest | 81 |
| Duke | |
| Virginia | 44 |
| Maryland | 21 |
| | |

2001

| 2001 | |
|----------------|------|
| Clemson | 189 |
| Florida State | 183 |
| Virginia | 108 |
| North Carolina | |
| Wake Forest | 84.5 |
| NC State | 84.5 |
| Georgia Tech | 44 |
| Duke | |
| Maryland | 12 |
| | |

2002

| 201.5 |
|-------|
| 158 |
| 118 |
| 103 |
| 81 |
| 67.5 |
| 63 |
| 17 |
| 10 |
| |
| |

2003

| Florida State | 202 |
|----------------|------|
| Clemson | 166 |
| North Carolina | 98 |
| NC State | 94 |
| Georgia Tech | |
| Virginia | 73.5 |
| Wake Forest | 45.5 |
| Duke | |
| Maryland | |

2004

| EUUT | |
|----------------|-----|
| Clemson | 224 |
| Florida State | 176 |
| North Carolina | 104 |
| Georgia Tech | 103 |
| NC State | 81 |
| Virginia | 53 |
| Wake Forest | |
| Duke | 23 |
| Maryland | 20 |
| | |

2005

| EUUJ | |
|----------------|-------|
| Florida State | 222.5 |
| Clemson | 151 |
| North Carolina | 81.5 |
| Virginia | 80 |
| Georgia Tech | 65 |
| Virginia Tech | 60 |
| NC State | |
| Wake Forest | 46 |
| Maryland | 32 |
| Duke | |

| 2006 Florida State 161 Clemson 119 Wake Forest 106 Virginia 88 North Carolina 85 NC State 60 Virginia Tech 58 Georgia Tech 52.5 Miami 39 Maryland 23.5 Duke 23 Boston College 3 |
|---|
| 2007 Florida State~166.5 Clemson |
| 2008 Florida State141 Clemson |
| 2009 Florida State141 |

| Florida State | 141 |
|----------------|-----|
| Virginia | 141 |
| Virginia Tech | |
| Georgia Tech | |
| North Carolina | 72 |
| Clemson | 69 |
| Duke | 61 |
| Wake Forest | 45 |
| Miami | 40 |
| Maryland | 22 |
| Boston College | |
| NC State | |
| | |
| | |

2010 Florida State138.5 Virginia Tech130 Virginia125 North Carolina117.5 Clemson75.5 Wake Forest60 Georgia Tech48.5 NC State37 Miami28 Maryland18 Boston College10

| 2011 | |
|----------------|-------|
| Florida State | 174.5 |
| Virginia Tech | 153.5 |
| North Carolina | 112.5 |
| Clemson | 89 |
| | |

| 1 | INSNIP Kes |
|---|---|
| | Duke |
| | 2012 Virginia Tech 153.5 Florida State 149 Virginia 113 North Carolina 94.5 Clemson 78 Duke 59 NC State 58 Maryland 31 Wake Forest 28 Georgia Tech 26 Miami 22 Boston College 4 |
| | 2013 Florida State 149 Virginia Tech 138 Clemson 114 North Carolina 113 Duke 66 Virginia 63 Georgia Tech 53 NC State 39 Miami 36 Wake Forest 26 Maryland 13 Boston College 2 |
| | 2014Florida State113North Carolina110Notre Dame88Duke81Virginia Tech78Syracuse72Pittsburgh58Virginia44NC State32Clemson31Georgia Tech22Wake Forest21Maryland14Boston CollegeDNS |
| | 2015 Florida State136 Virginia |

.98 Virginia Tech Clemson89 North Carolina67 Duke53 Syracuse51 Louisville40 Notre Dame37 Pittsburgh37 Miami36 NC State33 Georgia Tech 22 Wake Forest18 Boston CollegeDNS

20 Vi

| 2016 | |
|----------------|-----|
| Virginia Tech | 129 |
| NC State | 93 |
| Virginia | 80 |
| Florida State | .72 |
| North Carolina | |

| Clemson Miami Syracuse Pittsburgh Notre Dame Wake Forest Duke Georgia Tech Boston College | 58 48 43 32 |
|---|--|
| 2017 Virginia Tech Virginia Florida State NC State Louisville Clemson North Carolina Duke Syracuse Pittsburgh Georgia Tech Notre Dame Wake Forest Miami Boston College | 119 . 104 64 61 55 53 50 34 25 23 22 9 |
| 2018 Florida State Syracuse Virginia Tech Louisville Clemson Virginia North Carolina | 108 105.5 71 56 55 |

Louisville61.5

2019

| LOIO | |
|----------------|--------|
| Virginia Tech | |
| Virginia | 117 |
| Florida State | .102.5 |
| Pittsburgh | 62 |
| Clemson | 52.5 |
| Louisville | 52 |
| North Carolina | 50 |
| Miami | 48 |
| Notre Dame | 40 |
| Duke | 38 |
| Georgia Tech | 38 |
| Syracuse | |
| NC State | |
| Boston College | 16 |
| Wake Forest | |
| | |

2020 (Canceled due to COVID-19)

2021 Florida State

| Florida State | 136 |
|----------------|-------|
| Virginia Tech | 116.5 |
| Virginia | 92 |
| Notre Dame | 80.5 |
| North Carolina | 75 |
| Clemson | 65 |
| Miami | 45 |
| Duke | 40 |
| NC State | 40 |
| Louisville | 36 |
| Pittsburgh | 35.5 |

| Wake Forest | 22 |
|----------------|-----|
| Syracuse | 14 |
| Georgia Tech | 9.5 |
| Boston College | 7 |
| - | |

2022

| علا ها ا با | |
|------------------------|-----|
| Florida State | 149 |
| Virginia Tech | 93 |
| Virginia | 83 |
| North Carolina | |
| Miami | 61 |
| Clemson | 59 |
| Duke | 59 |
| Notre Dame | 55 |
| Louisville | 53 |
| Wake Forest | 42 |
| NC State | 40 |
| Pittsburgh | 30 |
| Syracuse | |
| Boston College | |
| Georgia Tech | |
| | |

2023

| Clemson Florida State | |
|--------------------------|------|
| Virginia Tech | |
| Louisville | 89.5 |
| Virginia | |
| North Carolina | 73.5 |
| Miami | 59 |
| Duke | 51 |
| Notre Dame | 42 |
| Wake Forest | 40 |
| Syracuse | 36 |
| Pittsburgh | |
| NC State | |
| Georgia Tech | |
| Boston College | |

Championships by school

| 26 |
|------|
| 14 |
| 11 |
| 8 |
| 5 |
| 4 |
| .0-1 |
| |

Championships hy coach

| ny cuacii | |
|----------------------|----|
| Jim Kehoe, MD | 15 |
| Bob Braman, FSU | 12 |
| Bob Pollock, CU | 10 |
| Frank Costello, MD | 5 |
| Nick Kovalakides, MD | 5 |
| Rollie Geiger, NCS | 5 |
| Dennis Craddock | 4 |
| Dave Cianelli, VT | 4 |
| Terry Long, FS | 2 |
| Tom Jones, NCS | 2 |
| Sam Colson, CU | 2 |
| Dale Ranson, NC | 1 |
| Stan Pitts, MD | 1 |
| Jason Vigilante, VA | 1 |

~ Participation in 2007 championship vacated by the NCAA Committee on Infractions

Women's All-Time ACC Outdoor Champions

| 100-n | neter dash |
|--------------|---|
| 1995 | Deletea Bradley |
| 2000 | Tonya Carter |
| 2002 | |
| 2010 | |
| 2016 | 1 |
| 2017 | Shauna Helps |
| 2018 | Ka'Tia Seymour |
| 2019 | Ka'Tia Seymour |
| 2021 2022 | Jayla Kirkland |
| 2022 | Edidiong Odiong (11.05)* Dajaz DeFrand |
| | neter dash |
| 2000 | Tonya Carter |
| 2002 | |
| 2010 | 5 |
| 2019 | |
| 2022 | 5 |
| 2023 | Dajaz DeFrand |
| 400-r | neter dash |
| 1997 | Sophia Danvers |
| 1999 | Samantha George |
| 2000 | Samantha George |
| 2009 | Britany St. Louis |
| | neter run |
| 1996 | Erica Shepard |
| 1997 | Erica Shepard |
| 1999 | Laura Gerber |
| 2000 | |
| 2003 2008 | |
| 2008 | Hannah England Ruby Stauber |
| 2022 | |



Most ACC Titles (combined indoor and outdoor individual event titles)

- I2 Kimberly Williams
- 8 Lacy Janson
- **B** Ka'Tia Sevmour
- **6** Kim Jones
- 5 Colleen Quigley
- 5 Kellion Knibb

1500-meter run 2004 Natalie Hughes

- 2006 Natalie Hughes 2009 Pilar McShine 2010 Pilar Mcshine 2015 Colleen Quigley 5000-meter run 2004 Vicky Gill 2009 Susan Kuijken 2011 Jessica Parry 2012 Hannah Brooks 2013 Amanda Winslow 10000-meter run 2022 Lauren Ryan **3000-meter steeplechase** 2006 Barbara Parker 2007 Barbara Parker 2009 Lydia Williemse 2010 Jennifer Dunn 2013 Colleen Quigley 2014 Colleen Quigley **100-meter hurdles** 2002 Kim Jones 2003 Kim Jones 2017 Peta-Gay Williams 2019 Cortney Jones 2023 Alexandra Webster 400-meter hurdles 1994 Radhiya Teagle 1995 Radhiya Teagle 2015 Sage Watson 4x100-meter relav 2000 Wobbleton, Crutchfield, Bundy, Carter 2002 Jones, Crutchfield, Walker, Bundy 2003 Jones, Niako, Quinn, Walker 2009 Marcus, McGrone, Jeffery, Rodgers 2021 Hyde, Kirkland, Seymour, Odiong 2022 Odiong, Toombs, K. Seymour, A. Seymour 4x400-meter relay 1994 Charles, Danvers, Shepard, Covington 1995 Embon, Teagle, Danvers, Shepard 1996 Danvers, Embon, Shepard, Edwards 1997 Crosby, Shepard, Charles, Danvers 1999 Wobbleton, Norwood, Gerber, George 2000 Carter, Gerber, George, Wobbleton 2003 Quinn, Campbell, Niako, Gerber 2006 Adams, Pettus, Batchelor, Aly. Williams 2007 Smith, Massiah, Batchelor, Aly. Williams 2009 Richemond, St. Louis, Smith, Washington High iump 1994 Indianne Henry 2017 Eleonora Omoregie Long jump 1992 Trinette Johnson 1993 Trinette Johnson 1998 Zuzette Mullings 2003 Kim Jones 2008 Kimberly Williams 2009 Kimberly Williams
- 2011 Kimberly Williams
- 2012 Amy Harris
- 2014 Der'Renae Freeman

| 2015 | |
|-----------------------|---|
| 2016 2019 | Der'Renae Freeman (6.54m/21-5)* Rougui Sow |
| | jump |
| 2007 | Alyce Williams |
| 2008 2009 | Kimberly Williams |
| 2009 | Kimberly Williams Kimberly Williams |
| 2011 | Kimberly Williams (14.05m/4625)* |
| 2012 | Michelle Jenije |
| 2021 | Ruta Lasmane |
| Pole v 2002 | Lacy Janson |
| 2002 | Lacy Janson |
| 2004 | Lacy Janson |
| 2006 | Lacy Janson (4.58m/15-0.25)* |
| 2011 Shot | Lizbeth Mabry |
| 1996 | Shannon Cook |
| 1997 | Shannon Cook |
| 2000 | Makiba Batten |
| 2013 2018 | Chelsea Whalen Gleneve Grange |
| Discu | Ū |
| 2013 | Kellion Knibb |
| 2014 | Kellion Knibb |
| 2016 2017 | Kellion Knibb (60.62m/198-11)* Kellion Knibb |
| 2018 | Shanice Love |
| 2019 | Shanice Love |
| 2021 2023 | Shanice Love Caisa-Marie Lindfors |
| Hamn | ner |
| 1998 | |
| 2000 2016 | Lakeisha Mose Katja Vangsnes |
| 2010 | Veronika Kanuchova |
| Javeli | |
| 2018 | Lauri Paredes Meza |
| 2021 | Kelechi Nwanaga athlon |
| 1998 | Chinette Johnson |
| 1999 | Chinette Johnson |
| 2000 | Chinette Johnson |
| 2014 2016 | Grete Sadeiko Melissa-Maree Farrington |
| 2010 | Melissa-Maree Farrington |
| | Ū |
| * - AC | C Championship meet |

record

Women's ACC **Outdoor Awards**



Three-time ACC discus champion Shanice Love was the 2019 ACC Field Performer of the Year

ACC Most Valuable Peformer

Radhiya Teagle - 1995 Tonva Carter - 2000 **ACC Performer of the Year - Field** Kimberly Williams - 2008, 2009

Kellion Knibb - 2016 Lauri Paredes Meza - 2018

Shanice Love - 2019 ACC Performer of the Year - Track

Colleen Quigley - 2015

ACC Freshman of the Year Laura Bowerman - 2005 Lydia Willemse - 2006 Kimberly Williams - 2008 Sage Watson- 2013 Shauna Helps - 2016 Ka'Tia Seymour - 2018

Dajaz DeFrand -2023 **ACC Championship MVP - Track** Ka'Tia Seymour - 2019 Edidiong Odiong - 2022

ACC Championship MVP - Field Gleneve Grange - 2017

ACC Coach of the Year Terry Long - 2000

Bob Braman - 2009, 2013, 2016, 2019

Women's All-ACC Outdoor Honors

1992

Trinette Johnson Angela Harris Patric Verdun Kim Stephens 1993

Sheryl Covington Trinette Johnson Kim Stephens 1994

Peggy Armand Erica Shepard Radhiya Teagle Indianne Henry Sophia Danvers Sheryl Covington Shannon Cook Myriam Charles 1995

Deletea Bradley Maria Embon Sophia Danvers Catherine Erickson **Rikke Ronholt** Erica Shepard Radhiya Teagle 1996

Shannon Cook Sophia Danvers Yashiva Edwards Maria Embon **Rikke Ronholt** Erica Shepard 1997

Myriam Charles Shannon Cook Marleena Crosby **Christin Daniels** Sophia Danvers Yashiva Edwards LaKeisha Mose **Rikke Ronholt** Erica Shepard

1998

Chinette Johnson LaKeisha Mose **Zuzette Mullings** Ayana Townsend 1999

Tonya Carter Samantha George Laura Gerber Chinette Johnson Fiona Norwood Shannon Steele Angela Wobbleton 2000 Makiba Batten

Teresa Bundy Tonya Carter Nakeya Crutchfield Samantha George Laura Gerber

Chinette Johnson LaKeisha Mose Lindsay Osborn Shannon Steele Tangela Wobbleton 2001

Makiba Batten Teresa Bundy Keya Crutchfield Laura Gerber Kim Jones Lindsay Osborn Karen Rademeyer Sara White 2002 Teresa Bundy

Nakeya Crutchfield Natalie Hughes Lacy Janson Kim Jones Karen Rademeyer Megan Robbins Stacey Taylor Kimberly Walker

2003

Makiba Batten Tamara Campbell Laura Gerber Vicky Gill Lacy Janson Kim Jones Deanna Lane LaToya Legree Lakendra McColumn Evelyne Niako Shauna Quinn Kim Walker 2004 Tamara Campbell Vicky Gill Helen Hofstede Natalie Hughes

Lacy Janson LaKendra McColumn Kim Walker

2005

Laura Bowerman Deanna Lane Latoya Legree Kimberly Walker

2006

Kim Adams Kandia Batchelor Natlaie Hughes Lacy Janson LaKendra McColumn Evelyne-Cynthia Niako Barbara Parker India Pettus Sarah Reed Lydia Willemse Alycia Williams

2007

Tori Allen Kandia Batchelor Dana Massiah Barbara Parker Sara Reed Keyla Smith Tiara Swanagan Alyce Williams Alycia Williams 2008 Hannah England Dana MAssiah Britany St. Louis Tiara Swanagan Lydia Williemse Kimberly williams 2009 Danielle Jeffery Susan Kuijken Allyn Laughlin Liz Mabry Kristin Marcus Candyce McGrone Pilar McShine Hshkeni Richmond Teona Rodgers Tieara Swanagan Keyla Smith Brittany St. Louis Christal Washington Lydia Willemse **Kimberly Williams** 2010 Pasca Cheruiyot Jennifer Dunn Callie Griffin Allyn Laughlin Candyce McGrone Pilar McShine Marecia Pemberton Teona Rodgers Brittany St. Louis Kimberly Williams 2011 Hannah Brooks Kamorean Hayes Michelle Jenije Allyn Laughlin Liz Mabry Jessica Parry Marecia Pemberton Teona Rodgers Brittany St. Louis **Kimberly Williams** Amanda Winslow

2012

Hannah Brooks Amy Harris Michelle Jenije Violah Lagat Astrid Leutert Colleen Quigley Aubree Worden 2013 Elizabeth Ichite Kellion Knibb Marecia Pemberton Colleen Quigley Kayleigh Tyerman Sage Watson Chelsea Whalen Amanda Winslow Anne Zagree 2014 Der'Renae Freeman Kellion Knibb Colleen Quigley Grete Sadeiko Pippa Woolven Hannah Walker Anne Zagre Beginning with the 2015 season, the top three finishers in each individual event and the top relay team at the ACC Indoor Championships earned All-ACC firstteam honors. The Nos. 4-6 finishers in each individual event, plus the second- and third-place relay team finishers were second-team All-ACC. 2015 Der'Renae Freeman (1st/2nd) Kala Funderburk (1st) Lakitta Johnson (2nd) Sydnee Over (2nd) Colleen Quigley (1st)

Grete Sadeiko (1st) Nicole Setterington (2nd) Sage Watson (1st) Chelsi Woodruff (1st) Pippa Woolven (2nd) 2016

Bridget Blake (1st/2nd) Melissa-Maree Farrington (1st) Der'Renae Freeman (1st) Shauna Helps (1st) Chelsea Jarvis (1st) Meme Jean (2nd) Kellion Knibb (1st/2nd) Jogaile Petrokaite (1st) Grete Sadeiko (1st) Nicole Setterington (2nd) Katja Vangsnes (1st) Peta-Gay Williams (1st) Kiara Wright (2nd) 2017

Carmela Cardama Baez (2nd) Shaquania Dorsett (2nd) Melissa-Maree Farrington (1st) Gleneve Grange (1st) Shauna Helps (1st) Cortney Jones (1st) Veronika Kanuchova (1st) Kellion Knibb (1st) Shanice Love (2nd) Kayla Maczuga (2nd) Safia Morgan (2nd) Eleonora Omoregie (1st) Jogaile Petrokaite (1st) Peta-Gay Williams (1st) 2018

Shauna Helps (1st) Gleneve Grange (1st) Cortney Jones (1st/2nd) Jayla Kirkland (1st) Shanice Love (1st) Kayla Maczuga (2nd) Eleonora Omoregie (1st) Lauri Paredes Meza (1st) Ka'Tia Seymour (1st/2nd) Hannah Welsh (2nd) leva Zarankaite (1st/2nd) 2019

Janae Caldwell (1st) Karimah Davis (2nd) Elizabeth Funderburk (2nd) Trentorria Green (2nd) Cortney Jones (1st/2nd) Jodie Judd (2nd) Veronika Kanuchova (2nd) Jayla Kirkland (1st/2nd) Shanice Love (1st) Nadia Maffo (2nd) Eleonora Omoregie (1st) Lauri Paredes (1st) Jogaile Petrokaite (1st) Ka'Tia Seymour (1st/2nd) Maudie Skyring (1st) Rougui Sow (1st)

2020 (Canceled due to COVID-19)

2021

Jayla Kirkland (1st) Ruta Lasmane (1st, 2nd) Caisa-Marie Lindfors (2nd) Shanice Love (1st) Kelechi Nwanaga (1st) Edidiong Odiong (2nd) Ka'Tia Seymour (2nd) Maudie Skyring (1st) Alonie Sutton (1st) Sara Zabarino (1st)

2022

Amani Heaven (1st/2nd) Ava Klein (2nd) Kelechi Nwanaga (1st) Edidiong Odiong (1st) Lauren Ryan (1st) Ruby Stauber (1st) Maudie Skyring (1st) Sara Zabarino (1st)

2023

Alyson Churchill (2nd) Dajaz DeFrand (1st, 1st) Amani Heaven (1st) Kayla Pinckard (2nd) Stella Weinberg (2nd) 4x100 Relay (2nd)

All-Time All-ACC

| Selections by So | :hool |
|------------------|-------|
| North Carolina | 275 |
| Florida State | 273 |
| Clemson | 240 |
| Virginia | 193 |
| Georgia Tech | 120 |
| NC State | 121 |
| Miami | 124 |
| Virginia Tech | 109 |
| Duke | |
| Wake Forest | 74 |
| Notre Dame | 55 |
| Maryland | 46 |
| Louisville | |
| Boston College | 22 |
| Syracuse | 21 |
| Pitt | |

Women's ACC Outdoor Championship Results

| North Carolina | .171 |
|----------------|------|
| Clemson | .164 |
| Virginia | 146 |
| Florida State | |
| Georgia Tech | 75 |
| Wake Forest | 40 |
| Maryland | |
| NC State | |
| Duke | 5 |
| | |

| 2000 | |
|----------------|--------|
| North Carolina | 198 |
| Clemson | 127 |
| Virginia | 122 |
| Florida State | 110.50 |
| Wake Forest | 92 |
| Georgia Tech | 47.50 |
| Maryland | 18 |
| NC State | |
| Duke | |

| TOOT | |
|----------------|-----|
| North Carolina | 242 |
| Virginia | 136 |
| Florida State | 115 |
| Clemson | 110 |
| Georgia Tech | 55 |
| Wake Forest | |
| Maryland | 15 |
| NC State | |
| Duke | 8 |
| | |

| 1999 | |
|----------------|-----|
| North Carolina | 199 |
| Virginia | 118 |
| Clemson | 116 |
| Florida State | 104 |
| Wake Forest | 87 |
| Maryland | 44 |
| Georgia Tech | 41 |
| Duke | |
| NC State | 12 |
| | |

| North Carolina | 186 |
|----------------|-----|
| Florida State | 148 |
| Virginia | 132 |
| Clemson | 112 |
| Wake Forest | 58 |
| NC State | 45 |
| Georgia Tech | 44 |
| Duke | 29 |
| Maryland | 24 |

| North Carolina | 199 |
|----------------|--------|
| Florida State | 134.50 |
| Clemson | 110 |
| Virginia | 90.50 |
| NC State | |
| Georgia Tech | 69 |
| Maryland | 43 |
| Wake Forest | 34 |
| Duke | |

| North Carolina | 187 |
|----------------|-------|
| Clemson | 148 |
| Florida State | 97.50 |
| Georgia Tech | 97 |
| NC State | 78 |
| Wake Forest | 59 |
| Virginia | 54.50 |
| Maryland | 53 |
| Duke | |
| | |

| Florida State | 192 |
|----------------|-------|
| North Carolina | |
| Maryland | 86.50 |
| Virginia | 86 |
| NC State | |
| Georgia Tech | 60 |
| Clemson | 57 |
| Wake Forest | 54 |
| Duke | 39 |
| | |

| 2001 | |
|----------------|-----|
| North Carolina | 181 |
| Clemson | 167 |
| Florida State | 116 |
| Virginia | 109 |
| Georgia Tech | |
| Maryland | 66 |
| NC State | 40 |
| Wake Forest | 34 |
| Duke | 30 |
| | |

| EUUE | |
|----------------|---------|
| North Carolina | .176.50 |
| Florida State | 128 |
| Georgia Tech | 127 |
| NC State | 99.50 |
| Clemson | 99 |
| Virginia | 92 |
| Maryland | 49 |
| Wake Forest | 29 |
| Duke | |
| | |

| North Carolina | |
|----------------|----|
| | |
| Virginia | |
| Clemson | 73 |
| Georgia Tech | 64 |
| NC State | |
| Wake Forest | 43 |
| Duke | 33 |
| Maryland | |
| | |

| EUUT | |
|------------------|-------|
| North Carolina18 | 6.50 |
| Georgia Tech | |
| Florida State | . 130 |
| NC State | 89 |
| Wake Forest | 70 |
| Clemson | 69 |
| Virginia | 51.50 |
| Duke | |
| Maryland | 28 |
| | |

| Miami | 142 |
|----------------|-------|
| North Carolina | 122 |
| Georgia Tech | 112 |
| Florida State | 82 |
| NC State | 67 |
| Clemson | 62.50 |
| Virginia | 59 |
| Duke | |
| Virginia Tech | 48.50 |
| Wake Forest | 40 |
| | |

| uui uiia | |
|--|---|
| Maryland28. | 50 |
| 2006 Miami 1 Florida State 1 North Carolina 1 Georgia Tech 73. Virginia 56.9 Duke Maryland NC State Clemson Clemson Wake Forest Boston College 1 | 12 05 86 50 51 51 47 40 24 |
| 2007 Virginia Tech 144 Miami 1 Florida State~1 Georgia Tech North Carolina Virginia | 13 01 82 77 |

| viiginia | 03 |
|----------------|-----|
| Wake Forest | .54 |
| Clemson 47 | .50 |
| Duke | 45 |
| NC State | .38 |
| Maryland | 30 |
| Boston College | .18 |
| | |

| Virginia Tech Miami North Carolina | 127 115 |
|--|------------|
| Florida State | |
| Virginia | 92 |
| Georgia Tech | 40 |
| Clemson | 39.50 |
| Boston College . | 39 |
| Maryland | |
| Wake Forest | 28 |
| NC State | |
| Duke | |
| | |

| Florida State Virginia Tech North Carolina Virginia Georgia Tech5 NC State5 Clemson Wake Forest Maryland Duke Duke | . 127 .123 74 69 5.50 52.50 44 35 33 |
|--|--|
| Duke Boston College | |

| Clemson Florida State | | |
|-------------------------------|-----|-----|
| North Carolina Miami | | 89 |
| Duke Virginia Tech | | 61 |
| Georgia Tech | .54 | .50 |
| Virginia Maryland | | 40 |
| Wake Forest Boston College | | 31 |
| NC State | 28 | .50 |
| 2011 | | |

| 2011 | |
|----------------|-------|
| Clemson | 202 |
| Florida State | 132.5 |
| North Carolina | 117.5 |
| Duke | 81.5 |
| | |

| PUUISII | Ψ |
|---|---|
| Virginia Miami Virginia Tech NC State Maryland Georgia Tech Boston College Wake Forest | 62.5 57 53.5 39.5 34 |
| 2012 Clemson Virginia Tech Duke North Carolina Miami NC State Maryland Georgia Tech Boston College Wake Forest | 7 0 75 74 74 69 61 58 58 49 32 26 |
| 2013 Clemson NC State Duke Virginia North Carolina Virginia Tech Maryland Wake Forest Georgia Tech Miami Boston College | 146 82 76 76 66 56 48.5 32.5 29 |
| 2014 Florida State Notre Dame Miami Duke NC State Virginia Tech Virginia North Carolina Clemson Maryland Syracuse Wake Forest Pittsburgh Georgia Tech Boston College 2015 | 96 94 77 73 69 60 55 43 40 36 23 19 |
| Clemson | 94.5 93 78.5 72 |

| 2015 [°] |
|---|
| Clemson 113.5 Florida State 94.5 Miami 93 North Carolina 78.5 Notre Dame 72 Louisville 61 NC State 59 Duke 51 Virginia 48.5 Syracuse 33 Virginia Tech 32 Wake Forest 31 Pittsburgh 21 Boston College 19 Georgia Tech 11 |
| 0010 |

F

| 2016 | |
|---------------|-------|
| Florida State | 106.5 |
| Miami | 88 |
| Clemson | 85 |
| Virginia | 77 |
| Notre Dame | 69 |

| Duke NC State Louisville Virginia Tech North Carolina Syracuse Wake Forest Pittsburgh Boston College Georgia Tech | 56 47 45.1 42.4 33 30 29 26 |
|---|---|
| 2017 Virginia Tech Florida State Miami Duke Louisville Notre Dame Virginia Notre Dame Virginia Notre State Wake Forest Syracuse Georgia Tech Pittsburgh North Carolina Boston College | 118.5 108 95 77.5 62 36 31 28.5 19 19 18.5 |
| 2018 Miami | 117 |

| Miami | 117 |
|----------------|------|
| Virginia Tech | 111 |
| Florida State | |
| Clemson | 74 |
| Louisville | 69.5 |
| Virginia | 63 |
| Duke | |
| North Carolina | 50.5 |
| Notre Dame | 49 |
| NC State | 37 |
| Pittsburgh | |
| Syracuse | |
| Georgia Tech | |
| Wake Forest | |
| Boston College | |
| • | |

| Florida State | |
|----------------|-----|
| Miami9 | 2.5 |
| Virginia | 84 |
| Virginia Tech | 77 |
| Clemson | .66 |
| NC State | 56 |
| Notre Dame | .55 |
| Duke | .51 |
| Louisville | 45 |
| North Carolina | .44 |
| Syracuse | .38 |
| Wake Forest2 | |
| Georgia Tech | .27 |
| Pitt | |
| Boston College | 6 |

2020 (Canceled due to COVID-19)

| Florida State | 110 |
|----------------|------|
| Duke | 110 |
| Virginia | 92 |
| Miami | |
| Clemson | 69 |
| NC State | 69 |
| Virginia Tech | 63 |
| Notre Dame | |
| North Carolina | 46.5 |
| Louisville | 38.5 |
| Georgia Tech | 36 |
| | |

| Pittsburgh | 20 |
|----------------|------|
| Wake Forest | 15 |
| Syracuse | 8 |
| Boston College | .N/A |

| 2022 | |
|----------------|-------|
| Miami | . 108 |
| Duke | |
| Florida State | 99 |
| NC State | |
| Clemson | |
| Louisville | 64 |
| Virginia | |
| Virginia Tech | 54 |
| North Carolina | 53.25 |
| Notre Dame | |
| Georgia Tech | |
| Wake Forest | |
| Pittsburgh | |
| Boston College | 10 |
| Syracuse | |
| - , | |

| Duke Virginia Tech Miami | .84.5 |
|--------------------------------|-------|
| Florida State | |
| Virginia | 76.5 |
| NC State | 73 |
| Notre Dame | 59 |
| North Carolina | 47 |
| Louisville | |
| Clemson | 34 |
| Pittsburgh | 25 |
| Wake Forest | |
| Georgia Tech | 16 |
| Boston College | 16 |
| Syracuse | |
| , | |

Championships by school

| NA 2011001 | |
|----------------|-----|
| North Carolina | .15 |
| Clemson | 7 |
| Florida State | 6 |
| Virginia | 5 |
| Miami | 4 |
| Virginia Tech | 3 |
| • | |

Championships by coach

| Dennis Craddock, VA/UNC | 14 |
|-------------------------|----|
| Bob Braman, FSU~ | 5 |
| Lawrence Johnson, Clem | 3 |
| Amy Deem, MD | 3 |
| Dave Cianelli, VT | 3 |
| Terry Long, FSU | 1 |
| Fred Binggeli, VA | 1 |
| Shawn Cobey, Clem | 1 |
| Wayne Coffman, Clem | 1 |
| Mark Elliott, Clem | 1 |
| Ron Garner, Clem | 1 |
| Doug Williamson, VA | 1 |
| Chris Miltenberg, UNC | 1 |

~ Participation in 2007 championship vacated by the NCAA Committee on Infraction.

Men's Metro Conference Championship Results

| | VIEN 5 I | VIEL |
|--|---|---|
| | JTDOOR TEAM F | RESULTS |
| 19 1. | 77 Florida State | 236 |
| 2. | Georgia Tech | 132 |
| 3. 4. | Memphis State Cincinnati | 97 79 |
| 5. | Louisville | 32 11 |
| 6. 19 | Saint Louis 78 | |
| 1. | Florida State | 231 |
| 2. 3. | Georgia Tech Memphis State Cincinnati | 142.5 111 |
| 4. 5. | Cincinnati Saint Louis | 53 22 |
| 6. | Louisville | 18 |
| 7. 19 | Tulane 79 | 8.5 |
| 1. | Florida State | 253 |
| 2. 3. | Memphis State Virginia Tech | 142 90 |
| 4 | Cincinnati | 84 |
| 6. | Tulane | 49 19 |
| 7. | | 11 |
| | 80 Florida State | 297 |
| 2. | Virginia Tech | 170 91 |
| 4. | Memphis State Tulane | 32 |
| 5. 6. | Cincinnati Louisville | 28 24 |
| 7. | Saint Louis | 0 |
| | 81 Florida State | 231 |
| 2. | Virginia Tech | 156 |
| 3. 4. | Memphis State Tulane | 104 63 |
| 5. | Cincinnati | 56 |
| 6. 7. | Louisville Saint Louis | 37 1 |
| | 82 Florido Stata | |
| | Florida State | 222 |
| 2. | Virginia Tech | 227 170.5 |
| 3. | Virginia Tech Memphis State | 170.5 87 |
| 3. 4. 5. | Virginia Tech Memphis State Cincinnati Tulane | 170.5 87 73 70 |
| 3. 4. 5. 6. | Virginia Tech Memphis State Cincinnati Tulane Louisville | 170.5 87 73 |
| 3. 4. 5. 6. 19 | Virginia Tech Memphis State Cincinnati Tulane Louisville 83 | 170.5 87 73 70 |
| 3. 4. 5. 6. 19 1. 2. | Virginia Tech Memphis State Cincinnati Tulane Louisville 83 Florida State Virginia Tech | 170.5 87 73 70 23.5 188 162 |
| 3. 4. 5. 6. 19 1. 2. 3. 4. | Virginia Tech Memphis State Cincinnati Tulane Louisville 83 Florida State Virginia Tech Cincinnati Southern Miss | 170.5 87 73 70 23.5 188 162 111 73 |
| 3. 4. 5. 6. 19 1. 2. 3. 4. 5. | Virginia Tech Memphis State Cincinnati Tulane Louisville 83 Florida State Virginia Tech Cincinnati Southern Miss Memphis State | 170.5 87 73 70 23.5 188 162 111 73 60 |
| 3. 4. 5. 6. 19 1. 2. 3. 4. 5. 6. 7. | Virginia Tech Memphis State Cincinnati Tulane Louisville 83 Florida State Virginia Tech Cincinnati Southern Miss Memphis State Tulane Louisville | 170.5 87 73 70 23.5 188 162 111 73 |
| 3. 4. 5. 6. 19 1. 2. 3. 4. 5. 6. 7. 19 | Virginia Tech Memphis State Cincinnati Tulane Louisville 83 Florida State Virginia Tech Cincinnati Southern Miss Memphis State Tulane Louisville 84 | 170.5 87 73 70 23.5 188 162 111 73 60 55 1 |
| 3. 4. 5. 6. 19 1. 2. 3. 4. 5. 6. 7. 19 1. 2. 3. 4. 5. 6. 19 | Virginia Tech Memphis State Cincinnati Tulane Louisville 83 Florida State Virginia Tech Cincinnati Southern Miss Memphis State Tulane Louisville 84 Florida State Virginia Tech | 170.5 87 73 70 23.5 188 162 111 73 60 55 1 1 181 116 |
| 3. 4. 5. 6. 19 1. 2. 3. 4. 5. 6. 7. 19 | Virginia Tech Memphis State Cincinnati Tulane Louisville 83 Florida State Virginia Tech Cincinnati Southern Miss Memphis State Tulane Louisville 84 Florida State | 170.5 87 73 70 23.5 188 162 111 73 60 55 1 1 181 |
| 3. 4. 5. 6. 19 1. 2. 3. 4. 5. 6. 7. 19 1. 2. 3. 4. 5. 6. 7. 19 1. 2. 3. 4. 5. | Virginia Tech Memphis State Cincinnati Tulane B3 Florida State Virginia Tech Cincinnati Southern Miss Memphis State Tulane Louisville B4 Florida State Virginia Tech South Carolina Cincinnati Southern Miss | 170.5 87 73 70 23.5 188 162 111 73 60 55 1 181 116 88 84 82 |
| 3. 4. 5. 6. 19 1. 2. 3. 4. 5. 6. 7. 19 1. 2. 3. 4. 5. 6. 7. 19 1. 2. 3. 4. 5. 6. 7. | Virginia Tech Memphis State Cincinnati Tulane B3 Florida State Virginia Tech Cincinnati Southern Miss Memphis State Tulane Louisville 84 Florida State Virginia Tech South Carolina Cincinnati | 170.5 87 73 70 23.5 188 162 111 73 60 55 1 181 116 88 88 |
| 3.4.5.6. 19 1. 2.3.4.5.6.7. 19 1. 2.3.4.5.6.7.8. | Virginia Tech Memphis State Cincinnati Tulane Louisville 83 Florida State Virginia Tech Cincinnati Southern Miss Memphis State Tulane Louisville 84 Florida State Virginia Tech South Carolina Cincinnati Southern Miss Memphis State Tulane Louisville | 170.5 87 73 70 23.5 188 162 111 73 60 55 1 181 116 88 84 84 82 64 |
| 3.4.5.6. 19 1. 2.3.4.5.6.7. 19 1. 2.3.4.5.6.7.8. 19 1. 2.3.4.5.6.7.8. 19 | Virginia Tech Memphis State Cincinnati Tulane Louisville 83 Florida State Virginia Tech Cincinnati Southern Miss Memphis State Tulane Louisville 84 Florida State Virginia Tech South Carolina Cincinnati Southern Miss Memphis State Tulane | 170.5 87 73 70 23.5 188 162 111 73 60 55 1 181 116 88 84 84 82 64 |
| 3.4.5.6. 19 1. 2.3.4.5.6.7. 19 1. 2.3.4.5.6.7.8 19 1. 2.3.4.5.6.7.8 19 | Virginia Tech Memphis State Cincinnati Tulane B3 Florida State Virginia Tech Cincinnati Southern Miss Memphis State Tulane Louisville 84 Florida State Virginia Tech South Carolina Cincinnati Southern Miss Memphis State Tulane Louisville 85 Florida State Cincinnati | 170.5 87 73 70 23.5 188 162 111 73 60 55 1 1 181 116 884 82 64 27 9 9 55 |
| 3.4.5.6. 19 1. 2.3.4.5.6.7. 19 1. 2.3.4.5.6.7.8. 19 1. 2.3.4.5.6.7.8. 19 1. 2.3.4.5.6.7.8. 19 | Virginia Tech Memphis State Cincinnati Tulane Louisville 83 Florida State Virginia Tech Cincinnati Southern Miss Memphis State Tulane Louisville 84 Florida State Virginia Tech Southern Miss Memphis State Tulane Louisville 85 Florida State Cincinnati Southern Miss Memphis State Tulane Louisville 85 Florida State Cincinnati Virginia Tech South Carolina | 170.5 87 73 70 23.5 188 162 111 73 60 55 1 181 116 88 84 82 64 27 9 9 55 88 88 83 |
| 3.4.5.6. 19 1. 2.3.4.5.6.7. 19 1. 2.3.4.5.6.7.8. 19 1. 2.3.4.5.6.7.8. 19 | Virginia Tech Memphis State Cincinnati Tulane Louisville 83 Florida State Virginia Tech Cincinnati Southern Miss Memphis State Tulane Louisville 84 Florida State Virginia Tech South Carolina Cincinnati Southern Miss Memphis State Tulane Louisville 85 Florida State Cincinnati Virginia Tech | 170.5 87 73 70 23.5 188 162 111 73 60 55 1 1 181 116 88 84 84 27 9 209 95 88 |
| 3.4.5.6. 19. 2.3.4.5.6.7. 19. 2.3.4.5.6.7. 19. 2.3.4.5.6.7.8. 19. 2.3.4.5.6.7. | Virginia Tech Memphis State Cincinnati Tulane Louisville 83 Florida State Virginia Tech Cincinnati Southern Miss Memphis State Tulane Louisville 84 Florida State Virginia Tech South Carolina Cincinnati Southern Miss Memphis State Tulane Louisville 85 Florida State Cincinnati Virginia Tech South Carolina South Carolina | 170.5 87 73 70 23.5 188 162 111 73 60 55 1 181 116 88 84 42 27 9 209 95 888 833 52 43 43 |
| 3.4.5.6. 11. 2.3.4.5.6.7. 11. 2.3.4.5.6.7.8. 11. 2.3.4.5.6.7.8. | Virginia Tech Memphis State Cincinnati Tulane B3 Florida State Virginia Tech Cincinnati Southern Miss Memphis State Tulane Louisville 84 Florida State Virginia Tech South Carolina Cincinnati Southern Miss Memphis State Tulane Louisville 85 Florida State Cincinnati Virginia Tech South Carolina Southern Miss Memphis State Tulane Louisville | 170.5 87 73 70 23.5 188 162 111 73 60 55 1 181 116 88 88 84 82 64 27 9 9 209 95 888 83 32 43 |
| 3.4.5.6. 11 .2.3.4.5.6.7. 19 .2.3.4.5.6.7.8 19 .2.3.4.5.6.7.8 19 . | Virginia Tech Memphis State Cincinnati Tulane Louisville 83 Florida State Virginia Tech Cincinnati Southern Miss Memphis State Tulane Louisville 84 Florida State Virginia Tech South Carolina Cincinnati Southern Miss Memphis State Tulane Louisville 85 Florida State Cincinnati Virginia Tech South Carolina Southern Miss Tulane Louisville 85 Florida State Cincinnati Virginia Tech South Carolina Southern Miss Tulane Louisville Memphis State 86 Florida State | 170.5 87 73 70 23.5 188 162 111 73 60 55 1 181 116 88 84 82 64 27 9 9 55 88 83 52 43 41 40 181 |
| 3.45.6 11 .23.45.67 11 .23.45.67.8 11 .25.8 | Virginia Tech Memphis State Cincinnati Tulane B3 Florida State Virginia Tech Cincinnati Southern Miss Memphis State Tulane Louisville 84 Florida State Virginia Tech South Carolina Cincinnati Southern Miss Memphis State Tulane Louisville 85 Florida State Cincinnati Virginia Tech South Carolina Southern Miss Tulane Louisville 85 Florida State Cincinnati Southern Miss Tulane Louisville 86 Florida State Memphis State B6 Florida State Virginia Tech South Carolina Southern Miss Tulane Louisville | 170.5 87 73 70 23.5 188 162 111 73 60 55 1 181 181 116 88 84 84 27 9 9 209 95 88 88 83 52 43 41 40 181 130 115 |
| 3.456 11 234567 11 2345678 11 2345678 11 234 | Virginia Tech Memphis State Cincinnati Tulane Louisville 83 Florida State Virginia Tech Southern Miss Memphis State Tulane Louisville 84 Florida State Virginia Tech South Carolina Cincinnati Southern Miss Memphis State Tulane Louisville 85 Florida State Cincinnati Virginia Tech South Carolina Southern Miss Tulane Louisville 85 Florida State Cincinnati Virginia Tech South Carolina Southern Miss Tulane Louisville Memphis State B6 Florida State Virginia Tech South Carolina Southern Miss Tulane Louisville Memphis State B6 Florida State Virginia Tech South Carolina Cincinnati | 170.5 87 73 70 23.5 188 162 111 73 60 55 1 181 116 88 84 84 82 64 27 9 9 55 209 95 209 95 88 88 83 52 43 35 24 41 40 181 130 115 75 |
| 3.45.6 11 .23.45.67 11 .23.45.67.8 11 .25.8 | Virginia Tech Memphis State Cincinnati Tulane B3 Florida State Virginia Tech Cincinnati Southern Miss Memphis State Tulane Louisville 84 Florida State Virginia Tech South Carolina Cincinnati Southern Miss Memphis State Tulane Louisville 85 Florida State Cincinnati Virginia Tech South Carolina Southern Miss Tulane Louisville 85 Florida State Cincinnati Southern Miss Tulane Louisville 86 Florida State Memphis State B6 Florida State Virginia Tech South Carolina Southern Miss Tulane Louisville | 170.5 87 73 70 23.5 188 162 111 73 60 55 1 181 181 116 88 84 84 27 9 9 209 95 88 88 83 52 43 41 40 181 130 115 |

| 1987 1. F | Instala Ctata | 198 |
|---|--|-----------------------|
| 2. S 3. C | oorda State outh Carolina incinnati rginia Tech lemphis State outhern Miss puisville 3 Juride State | 140 119 |
| 4. Vi | rginia Tech | 102 55 |
| 6. S | outhern Miss | 42 |
| 7. Lo | ouisville • | 14 |
| | | 208.5 |
| 2. So | outh Carolina incinnati outhern Miss | 164 140 |
| 4. S | outhern Miss | 82.5 |
| 5. L 6. M | ouisville lemphis State rginia Tech | 30 15 |
| | 0 | 8 |
| 1989 1. Fl | orida State | 182 |
| 2. S | outh Carolina incinnati irginia Tech outhern Miss lemphis State | 173.5 |
| 3. C 4. V | incinnati irginia Tech | 91 87 |
| 5. S | outhern Miss | 46.5 42 |
| 7. L | ouisville | 22 |
| 1990 | | 470 F |
| 1. F 2. S | lorida State outh Carolina | 172.5 131.5 |
| 3. C | incinnati rginia Tech lemphis State outhern Miss | 105.3 |
| 4. VI 5. M | lemphis State | 78 63 |
| 0. 0 | outhern Miss ulane | 49 35.3 |
| | ouisville | 8.3 |
| 1991 | | |
| 1. F 2. M | lorida State lemphis State | 236 115 |
| 3. C | lemphis State incinnati ulane | 97 |
| 4. 1 5. Vi | rginia Tech | 59 54 |
| 6. S 7. S | rginia Tech outh Carolina outhern Miss | 48 45.5 |
| 1. 0 | | |
| | ouisville | 20.5 |
| 8. L | ouisville DOOR CHAMPIO | 20.5 |
| 8. L | | 20.5 |
| 8. La OUT 100 1977 | DOOR CHAMPIO | 20.5 |
| 8. La OUT 100 | DOOR CHAMPIO | 20.5 |
| 8. L OUT 100 1977 1978 1980 1982 | DOOR CHAMPIO Don Merrick Mike Roberson Mike Roberson Chip Wells | 20.5 |
| 8. Lo OUT 100 1977 1978 1980 1982 1985 | DOOR CHAMPIO Don Merrick Mike Roberson Mike Roberson Chip Wells Carlton Scott | 20.5 |
| 8. Li OUT 100 1977 1978 1980 1982 1985 1987 1988 | DOOR CHAMPIO Don Merrick Mike Roberson Mike Roberson Chip Wells Carlton Scott Sammie Smith Deion Sanders | 20.5 |
| Li OUT 1977 1978 1980 1982 1985 1987 1988 1991 | DOOR CHAMPIO Don Merrick Mike Roberson Mike Roberson Chip Wells Carlton Scott Sammie Smith | 20.5 |
| 8. Li OUT 100 1977 1978 1980 1982 1985 1987 1988 1991 200 | DOOR CHAMPIO Don Merrick Mike Roberson Mike Roberson Chip Wells Carlton Scott Sammie Smith Deion Sanders Shannon Baker | 20.5 |
| 8. Li OUT 100 1977 1978 1980 1982 1985 1987 1988 1991 200 1977 1978 | DOOR CHAMPIO Don Merrick Mike Roberson Mike Roberson Chip Wells Carlton Scott Sammie Smith Deion Sanders Shannon Baker Jesse Forbes Walter McCoy | 20.5 |
| 8. Li OUT 1977 1978 1980 1982 1985 1987 1988 1991 200 1977 1978 1980 | Don Merrick Mike Roberson Mike Roberson Chip Wells Carlton Scott Sammie Smith Deion Sanders Shannon Baker Jesse Forbes Walter McCoy Mike Roberson | 20.5 |
| 8. Li OUT 100 1977 1978 1980 1982 1985 1987 1988 1991 200 1977 1978 | DOOR CHAMPIO Don Merrick Mike Roberson Mike Roberson Chip Wells Carlton Scott Sammie Smith Deion Sanders Shannon Baker Jesse Forbes Walter McCoy | 20.5 |
| 8. Lí OUT 100 1977 1978 1980 1982 1985 1987 1988 1991 200 1977 1978 1980 1977 1978 1980 1977 1978 1980 1977 1978 1980 1982 1985 1987 1988 1991 1977 1978 1988 1991 1977 1978 1988 1991 1977 1978 1988 1991 1977 1978 1988 1991 1977 1978 1988 1991 1977 1978 1988 1991 1977 1978 1988 1991 1977 1978 1988 1991 1977 1978 1988 1991 1977 1978 1988 1991 1977 1978 1977 1978 1988 1991 1977 1978 1977 1978 1977 1978 1988 1997 1977 1978 1987 1977 1978 1987 1977 1978 1987 1977 1978 1987 1977 1978 1987 1977 1978 1987 1977 1978 1987 1977 1978 1988 1987 1987 1987 1987 1977 1978 1988 1980 1977 1978 1988 1980 1987 1988 1987 1988 1987 1978 1988 1988 1987 1978 1988 1988 1988 1987 1978 1987 1988 1987 1988 1987 1988 1987 1977 | DOOR CHAMPIO Don Merrick Mike Roberson Chip Wells Carlton Scott Sammie Smith Deion Sanders Shannon Baker Jesse Forbes Walter McCoy Mike Roberson Ronnie Taylor Clark Waddell Sammie Smith | 20.5 |
| 8. Lí OUT 1977 1978 1980 1982 1985 1987 1988 1991 200 1977 1978 1980 1977 1978 1980 1982 1986 1987 1988 | DOOR CHAMPIO Don Merrick Mike Roberson Mike Roberson Chip Wells Carlton Scott Sammie Smith Deion Sanders Shannon Baker Jesse Forbes Walter McCoy Mike Roberson Ronnie Taylor Clark Waddell Sammie Smith Deion Sanders | 20.5 |
| 8. Lí OUT 100 1977 1978 1980 1982 1985 1987 1988 1991 200 1977 1978 1980 1977 1978 1980 1977 1978 1980 1977 1978 1980 1982 1985 1987 1988 1991 1977 1978 1988 1991 1977 1978 1988 1991 1977 1978 1988 1987 1988 1991 1977 1978 1988 1987 1978 1987 1988 1997 1978 1988 1997 1978 1988 1997 1978 1988 1997 1978 1988 1997 1978 1988 1997 1978 1988 1997 1978 1977 1978 1988 1997 1977 1978 1988 1997 1977 1978 1977 1978 1987 1977 1978 1987 1977 1978 1987 1977 1978 1987 1977 1978 1987 1977 1978 1987 1977 1978 1987 1977 1978 1987 1977 1978 1988 1987 1987 1987 1987 1977 1978 1988 1987 1987 1988 1987 1977 1978 1988 1980 1987 1988 1987 1978 1988 1987 1988 1987 1988 1988 1987 1988 1988 1987 1988 1988 1988 1988 1988 1988 1988 1988 1988 1988 1988 1988 1988 1988 1988 1988 1988 1987 1988 1987 1988 1987 1988 1987 1977 | DOOR CHAMPIO Don Merrick Mike Roberson Mike Roberson Chip Wells Carlton Scott Sammie Smith Deion Sanders Shannon Baker Jesse Forbes Walter McCoy Mike Roberson Ronnie Taylor Clark Waddell Sammie Smith Deion Sanders Rodney Lawson | 20.5 |
| 8. Lí OUT 1977 1978 1980 1982 1985 1987 1988 1991 200 1977 1978 1980 1982 1980 1982 1988 1989 400 1977 | DOOR CHAMPIO Don Merrick Mike Roberson Mike Roberson Chip Wells Carlton Scott Sammie Smith Deion Sanders Shannon Baker Jesse Forbes Walter McCoy Mike Roberson Ronnie Taylor Clark Waddell Sammie Smith Deion Sanders Rodney Lawson John Walker | 20.5 |
| 8. Lí OUT 100 1977 1978 1980 1982 1985 1987 1988 1987 1978 1980 1977 1978 1986 1987 1988 1987 1988 1987 1988 1987 1977 1978 1980 1977 1978 1977 1978 1977 1978 1977 1978 1977 1978 1977 1978 1987 1977 1978 1987 1987 1987 1987 1987 1988 1987 1977 1978 1987 1987 1988 1987 1977 1978 1987 1987 1988 1987 1977 1978 1987 1987 1988 1987 1977 1978 1980 1977 1978 1987 1977 1978 1987 1977 1978 1987 1977 1978 1980 1977 1978 1980 1977 1978 1980 1977 1978 1980 1977 1978 1980 1977 1978 1980 1977 1978 1980 1977 1978 1980 1977 1978 1980 1977 1978 1980 1977 1978 1987 1977 1978 1987 1977 1978 1987 1977 1978 1987 1977 1978 1987 1977 1978 1987 1977 1978 1987 1977 1978 1987 1977 1978 1987 1977 1977 1978 1987 1977 1977 1978 1988 1987 1977 1977 1977 1978 1977 1977 1978 | DOOR CHAMPIO Don Merrick Mike Roberson Mike Roberson Chip Wells Carlton Scott Sammie Smith Deion Sanders Shannon Baker Jesse Forbes Walter McCoy Mike Roberson Ronnie Taylor Clark Waddell Sammie Smith Deion Sanders Rodney Lawson John Walker Walter McCoy | 20.5 |
| 8. Lí OUT 100 1977 1978 1980 1982 1985 1987 1988 1991 200 1977 1978 1980 1982 1986 1987 1988 1989 400 1977 1978 1979 1980 | Don Merrick Mike Roberson Mike Roberson Chip Wells Carlton Scott Sammie Smith Deion Sanders Shannon Baker Jesse Forbes Walter McCoy Mike Roberson Ronnie Taylor Clark Waddell Sammie Smith Deion Sanders Rodney Lawson John Walker Walter McCoy Walter McCoy Walter McCoy | 20.5 |
| 8. Lí OUT 100 1977 1978 1980 1982 1985 1987 1988 1991 200 1977 1978 1980 1982 1986 1987 1988 1989 400 1977 1978 1977 1978 1979 1978 1979 1970 1977 1978 1989 400 1977 1978 1977 1978 1989 400 1977 1978 1977 1978 1980 1987 1988 1987 1988 1987 1988 1987 1977 1978 1988 1987 1977 1978 1988 1987 1977 1978 1987 1977 1978 1987 1977 1978 1987 1977 1978 1987 1977 1978 1987 1977 1978 1987 1977 1978 1987 1988 1987 1987 1977 1978 1987 1988 1987 1988 1987 1988 1987 1988 1987 1988 1987 1988 1987 1988 1987 1988 1989 400 1977 1978 1978 1978 1977 1978 1978 1978 1977 1978 1989 400 1977 1978 1978 1978 1977 1978 1977 1978 1978 1977 1978 1977 1978 1977 1978 1977 1977 1978 1977 1978 1977 1977 1977 1978 1977 1977 1978 1977 | DOOR CHAMPIO Don Merrick Mike Roberson Mike Roberson Chip Wells Carlton Scott Sammie Smith Deion Sanders Shannon Baker Jesse Forbes Walter McCoy Mike Roberson Ronnie Taylor Clark Waddell Sammie Smith Deion Sanders Rodney Lawson John Walker Walter McCoy Walter McCoy Walter McCoy Walter McCoy | 20.5 |
| 8. Lí OUT 100 1977 1978 1980 1982 1985 1987 1988 1991 200 1977 1978 1980 1987 1988 1989 400 1977 1978 1979 1980 1977 1978 1979 1980 1977 1978 1979 1980 1977 1978 1979 1980 1977 1978 1979 1980 1977 1978 1979 1980 1977 1978 1977 1978 1989 400 1977 1978 1977 1978 1989 400 1977 1978 1989 400 1977 1978 1989 400 1977 1978 1989 400 1977 1978 1989 400 1977 1978 1978 1989 400 1977 1978 1978 1979 1978 1979 1980 1977 1978 1978 1979 1978 1979 1978 1979 1979 1970 1977 1978 1978 1989 400 1977 1978 1977 1978 1989 400 1977 1978 1978 1979 1978 1978 1977 1978 1989 400 1977 1978 1978 1977 1978 1978 1977 1978 1978 1977 1978 1977 1978 1977 1978 1977 1978 1979 1978 1979 1978 1979 1978 1979 1980 1981 1982 1979 1980 1981 1982 1985 1985 | DOOR CHAMPIO Don Merrick Mike Roberson Mike Roberson Chip Wells Carlton Scott Sammie Smith Deion Sanders Shannon Baker Jesse Forbes Walter McCoy Mike Roberson Ronnie Taylor Clark Waddell Sammie Smith Deion Sanders Rodney Lawson John Walker Walter McCoy Walter McCoy Walter McCoy Walter McCoy Walter McCoy Walter McCoy Walter McCoy Walter McCoy | 20.5 |
| 8. Lí OUT 100 1977 1978 1980 1982 1985 1987 1988 1991 200 1977 1978 1980 1987 1988 1989 400 1977 1978 1979 1980 1977 1978 1979 1980 1977 1978 1979 1980 1977 1978 1979 1980 1977 1978 1979 1980 1977 1978 1979 1980 1977 1978 1977 1978 1985 1985 1985 1987 1988 1991 1977 1978 1988 1987 1978 1987 1978 1987 1978 1987 1978 1987 1977 1978 1988 1987 1977 1978 1988 1987 1977 1978 1988 1987 1977 1978 1988 1987 1988 1987 1988 1987 1988 1987 1988 1987 1988 1987 1988 1987 1988 1987 1988 1987 1988 1987 1988 1987 1988 1987 1988 1987 1988 1987 1988 1987 1988 1987 1978 1988 1987 1978 1988 1989 1977 1978 1978 1978 1978 1978 1977 1978 1978 1977 1978 1978 1977 1978 1978 1979 1978 1979 1980 1977 1978 1979 1980 1981 1985 1985 1985 1986 | DOOR CHAMPIO Don Merrick Mike Roberson Mike Roberson Chip Wells Carlton Scott Sammie Smith Deion Sanders Shannon Baker Jesse Forbes Walter McCoy Mike Roberson Ronnie Taylor Clark Waddell Sammie Smith Deion Sanders Rodney Lawson John Walker Walter McCoy Walter McCoy | 20.5 INS |
| 8. Lí OUT 100 1977 1978 1980 1982 1985 1987 1988 1991 200 1977 1978 1980 1987 1988 1989 400 1977 1978 1979 1978 1979 1978 1979 1988 1979 1988 1979 1988 1979 1988 1979 1988 1979 1988 1979 1988 1979 1988 1979 1988 1977 1978 1978 1977 1978 1977 1978 1989 400 1977 1978 1989 400 1977 1978 1979 1978 1979 1988 1979 1988 1979 1988 1979 1988 1979 1988 1979 1988 1979 1988 1979 1988 1979 1988 1979 1988 1979 1988 1979 1988 1979 1988 1979 1988 1979 1988 1979 1988 1979 1978 1979 1978 1979 1978 1979 1978 1979 1978 1979 1978 1979 1978 1979 1978 1979 1978 1979 1978 1979 1978 1979 1978 1979 1978 1979 1978 1979 1979 1978 1979 1979 1988 1979 1979 1988 1979 1988 1979 1988 1979 1988 1979 1988 1989 1980 1977 1978 1979 1988 1979 1988 1989 1980 1981 1982 1985 1986 1985 1986 1985 1986 1985 1986 1985 1986 1985 1986 1985 1986 1987 1988 1985 1986 1991 1985 1986 1991 1985 1986 1991 | DOOR CHAMPIO Don Merrick Mike Roberson Mike Roberson Chip Wells Carlton Scott Sammie Smith Deion Sanders Shannon Baker Jesse Forbes Walter McCoy Mike Roberson Ronnie Taylor Clark Waddell Sammie Smith Deion Sanders Rodney Lawson John Walker Walter McCoy Walter McCoy Walter McCoy Walter McCoy Walter McCoy Walter McCoy Walter McCoy Walter McCoy | 20.5 INS |
| 8. Lí OUT 1977 1978 1980 1982 1985 1987 1988 1991 200 1977 1978 1980 1982 1986 1987 1988 1989 400 1977 1978 1979 1980 1977 1978 1979 1980 1977 1978 1979 1980 1977 1978 1979 1980 1977 1978 1979 1980 1977 1978 1979 1980 1977 1978 1977 1978 1987 1978 1987 1988 1987 1988 1987 1988 1987 1988 1987 1988 1987 1988 1987 1988 1987 1988 1987 1988 1987 1988 1987 1988 1987 1988 1987 1988 1987 1988 1987 1988 1987 1988 1987 1988 1987 1978 1988 1987 1988 1987 1988 1987 1988 1987 1988 1987 1988 1987 1988 1987 1988 1987 1988 1987 1988 1987 1978 1988 1987 1978 1988 1987 1978 1988 1987 1978 1979 1978 1979 1978 1979 1978 1979 1980 1977 1978 1979 1980 1977 1978 1979 1980 1977 1978 1979 1980 1977 1978 1979 1980 1981 1982 1985 1980 1987 1978 1979 1980 1981 1982 1985 1980 1977 1978 1979 1980 1977 1988 1979 1980 1977 1978 1979 1980 1977 1978 1979 1980 1977 1977 1978 1979 1980 1977 1977 1978 1977 1978 1977 1978 1979 1980 1977 1977 1978 1977 1978 1977 1978 1977 19 | DOOR CHAMPIO Don Merrick Mike Roberson Mike Roberson Chip Wells Carlton Scott Sammie Smith Deion Sanders Shannon Baker Jesse Forbes Walter McCoy Mike Roberson Ronnie Taylor Clark Waddell Sammie Smith Deion Sanders Rodney Lawson John Walker Walter McCoy Walter McCoy Nonie Taylor Vince Washington Carter Williams Nehemiah Jeffers | 20.5 INS |
| 8. Lí OUT 1977 1978 1980 1982 1985 1987 1988 1991 200 1977 1978 1980 1982 1986 1987 1988 1989 400 1977 1978 1985 1980 1977 1978 1979 1978 1979 1980 1977 1978 1979 1980 1977 1985 1985 1981 1977 19 | DOOR CHAMPIO Don Merrick Mike Roberson Mike Roberson Chip Wells Carlton Scott Sammie Smith Deion Sanders Shannon Baker Jesse Forbes Walter McCoy Mike Roberson Ronnie Taylor Clark Waddell Sammie Smith Deion Sanders Rodney Lawson John Walker Walter McCoy Walter McCoy Nonie Taylor Vince Washington Carter Williams Nehemiah Jeffersi | 20.5 INS |
| 8. Lí OUT 1977 1978 1980 1982 1985 1987 1988 1991 200 1977 1978 1980 1982 1986 1987 1988 1989 400 1977 1978 1979 1980 1977 1978 1979 1980 1977 1978 1979 1980 1977 1978 1979 1980 1977 1978 1979 1980 1977 1978 1979 1980 1977 1978 1977 1978 1987 1978 1987 1988 1987 1988 1987 1988 1987 1988 1987 1988 1987 1988 1987 1988 1987 1988 1987 1988 1987 1988 1987 1988 1987 1988 1987 1988 1987 1988 1987 1988 1987 1988 1987 1988 1987 1978 1988 1987 1988 1987 1988 1987 1988 1987 1988 1987 1988 1987 1988 1987 1988 1987 1988 1987 1988 1987 1978 1988 1987 1978 1988 1987 1978 1988 1987 1978 1979 1978 1979 1978 1979 1978 1979 1980 1977 1978 1979 1980 1977 1978 1979 1980 1977 1978 1979 1980 1977 1978 1979 1980 1981 1982 1985 1980 1987 1978 1979 1980 1981 1982 1985 1980 1977 1978 1979 1980 1977 1988 1979 1980 1977 1978 1979 1980 1977 1978 1979 1980 1977 1977 1978 1979 1980 1977 1977 1978 1977 1978 1977 1978 1979 1980 1977 1977 1978 1977 1978 1977 1978 1977 19 | DOOR CHAMPIO Don Merrick Mike Roberson Mike Roberson Chip Wells Carlton Scott Sammie Smith Deion Sanders Shannon Baker Jesse Forbes Walter McCoy Mike Roberson Ronnie Taylor Clark Waddell Sammie Smith Deion Sanders Rodney Lawson John Walker Walter McCoy Walter McCoy | 20.5 INS |
| 8. Lí OUT 1000 1977 1978 1980 1982 1985 1987 1988 1991 2000 1977 1978 1980 1982 1986 1987 1988 1989 4000 1977 1978 1979 1980 1981 1982 1985 1986 1991 8000 1977 1988 1991 8000 1977 1988 1989 1980 1977 1978 1988 1989 1980 1977 1978 1978 1989 1980 1977 1978 1978 1989 1980 1977 1978 1978 1979 1980 1977 1978 1979 1980 1977 1978 1979 1980 1977 1978 1979 1980 1977 1978 1979 1980 1977 1978 1979 1980 1977 1978 1979 1980 1977 1978 1979 1980 1981 1982 1985 1987 1979 1988 1979 1988 1979 1978 1979 1980 1979 1978 1979 1980 1979 1978 1979 1980 1979 1978 1979 1980 1979 1978 1979 1980 1979 1980 1979 1980 1979 1980 1981 1982 1985 1986 1981 1982 1985 1986 1981 1982 1985 1986 1981 1982 1985 1986 1981 1982 1985 1986 1981 1985 1986 1997 1978 1985 1986 1997 1978 1986 1981 1985 1986 1977 1978 1981 1977 1978 1979 1978 1979 1980 1977 1978 1981 1977 1978 1981 1983 1983 1983 1983 1983 1985 | DOOR CHAMPIO Don Merrick Mike Roberson Mike Roberson Chip Wells Carlton Scott Sammie Smith Deion Sanders Shannon Baker Jesse Forbes Walter McCoy Mike Roberson Ronnie Taylor Clark Waddell Sammie Smith Deion Sanders Rodney Lawson John Walker Walter McCoy Walter McCoy Nonie Taylor Vince Washington Carter Williams Nehemiah Jeffersi | 20.5 INS |

| 1991 | Rob Circelli |
|-----------------|--|
| 1500 | |
| 1977 | Cliff Cook |
| 1978 | Cliff Cook |
| 1979 | Tom Herron |
| 1980 1989 | Tom Herron Allen Williams |
| 1989 | Rob Circelli |
| 1991 | Rob Circelli |
| | urdles |
| 1978 | John Citron |
| 1982 | Leander McKenzie |
| 1983 | Eric Riley |
| 1984 | Leander McKenzie Leander McKenzie |
| 1985 1986 | Leander McKenzie |
| 1988 | Rodney Lawson |
| 1989 | Rodney Lawson |
| 1990 | Rodney Lawson |
| | urdles |
| 1977 | John Citron |
| 1978 | John Citron |
| 1979 1980 | John Citron Leo Hodges |
| 1982 | Leander McKenzie |
| 1983 | Eric Riley |
| 1984 | Leander McKenzie |
| 1985 | Leander McKenzie |
| 1986 | Leander McKenzie John Rothell |
| 1991 | Steeplechase |
| 1978 | Mike Sautter |
| 1970 | Doug Overfelt |
| 1982 | Doug Overfelt |
| 1987 | Jacob Hosely |
| 1988 | Richard Corbett |
| 5000 | |
| 1978 | Donnie Cook |
| 1979 1980 | Herb Wills Doug Overfelt |
| 1981 | Herb Wills |
| 1982 | Herb Wills |
| 1988 | David Keen |
| 10,00 | |
| 1978 | Donnie Cook |
| 1979 1981 | Herb Wills Herb Wills |
| 1989 | David Keen |
| |) Relay |
| 1977 | Jesse Forbes, Don Merrick, |
| 1 | berson, John Walker |
| 1978 | Jesse Forbes, Kevin John- |
| | Iter McCoy, Mike Roberson |
| 1979 | Keith Davison, Walter Mc- |
| 1 . | n Nelson, Palmer Simmons Keith Davison, Walter |
| 1980 McCov | Ron Nelson, Mike Roberson |
| 1981 | Don Frost, Walter McCoy, |
| | Taylor, Chip Wells |
| 1982 | Billy Allen, Don Frost, |
| Ronnie | Taylor, Chip Wells |
| 1985 | Jimmy Daniel, Kevin Gor- |
| don, Ca | rlton Scott, Vince Washington |
| 1988 | Arthur Blake, Dexter Carter, |
| 1 | anders, Sammie Smith |
| |) Relay |
| 1977 | Lynn Brown, Glenn Kette- |
| | Phillip Rolle, John Walker |
| 1978 Glenn K | Earl Caruthers, John Citron, ettenacker, Walter McCoy |
| 1979 | Earl Caruthers, John Citron, |
| | son, Palmer Simmons |
| 1980 | Walter McCoy, Ron Nelson, |
| 1 | Ross Palmer Simmons |

Reggie Ross, Palmer Simmons

| 1981 | Lynn Brown, Walter McCoy, |
|--|---|
| Phillip F | Rolle, Ronnie Taylor |
| 1982 | Ronnie Taylor, Eric Riley, |
| Larry N | ewell, Leander McKenzie |
| 1983 | Kevin Gordon, Doug Loftus, |
| Larry N | ewell, Reggie Ross |
| 1984 | Vince Bostic, Charlie Carr, |
| Leande | r McKenzie, Reggie Ross |
| 1988 | Tyrone Bligen, Bruce |
| James, | Rodney Lawson, Chris Sloan |
| Long | • |
| 1977 | Henry Finney |
| 1978 | Kevin Johnson |
| 1979 | Joe Moss |
| 1980 | Kevin Johnson |
| 1987 | Billy Close |
| 1989 | James Milton |
| 1990 | James Milton |
| | jump |
| 1981 | Leon Hutchins |
| 1982 1983 | Leon Hutchins Greg Allen |
| 1984 | Andy Latimer |
| 1989 | Erik Robinson |
| 1991 | Kelsey Nash |
| High | |
| 1980 | Larry Sayers |
| 1984 | Kenny Smith |
| 1986 | Tom Stitt |
| 1991 | Kevin Crist |
| Shot | put |
| 1977 | Ray Nuredini |
| 1979 | Ken Lanier |
| 1980 | Ken Lanier |
| 1981 | Harry Glenn |
| 1985 | Mike Bell |
| 1987 1991 | Mike Bell Scott Peterson |
| Discu | |
| 1978 | Brad Cooper |
| 1979 | Brad Cooper |
| 1980 | Ken Lanier |
| 1986 | Earl Johnson |
| 1991 | Eric Chambers |
| Hamn | ner |
| 1986 | Horatio Garcia |
| 1987 | Horatio Garcia |
| Javeli | |
| 1977 | Erric Allain |
| 1978 | Erric Allain |
| 1979 | Ericc Allain |
| 1980 | Hank Langee |
| 1981 1985 | Hank Langee Bill Lickson |
| 1987 | Tom Fetters |
| 1989 | Tom Fetters |
| 1990 | Chris Keen |
| Pole \ | |
| | / ault |
| 1977 | /ault Phares Rolle |
| 1977 | Phares Rolle Manny Wetherbee |
| | Phares Rolle Manny Wetherbee Dusty Harmon |
| 1978 1981 1983 | Phares Rolle Manny Wetherbee Dusty Harmon Dusty Harmon |
| 1978 1981 1983 1985 | Phares Rolle Manny Wetherbee Dusty Harmon Dusty Harmon Tom Riether |
| 1978 1981 1983 1985 1985 | Phares Rolle Manny Wetherbee Dusty Harmon Dusty Harmon Tom Riether Brian Fitzsimmons |
| 1978 1981 1983 1985 1986 1987 | Phares Rolle Manny Wetherbee Dusty Harmon Dusty Harmon Tom Riether Brian Fitzsimmons Larry Carr |
| 1978 1981 1983 1985 1986 1987 1991 | Phares Rolle Manny Wetherbee Dusty Harmon Dusty Harmon Tom Riether Brian Fitzsimmons Larry Carr Jeff Bray |
| 1978 1981 1983 1985 1986 1987 1991 Decat | Phares Rolle Manny Wetherbee Dusty Harmon Dusty Harmon Tom Riether Brian Fitzsimmons Larry Carr Jeff Bray |
| 1978 1981 1983 1985 1986 1987 1991 Decat 1979 | Phares Rolle Manny Wetherbee Dusty Harmon Tom Riether Brian Fitzsimmons Larry Carr Jeff Bray thIon Rohn Stark |
| 1978 1981 1983 1985 1986 1987 1991 Decat | Phares Rolle Manny Wetherbee Dusty Harmon Dusty Harmon Tom Riether Brian Fitzsimmons Larry Carr Jeff Bray |

| Rohn Stark |
|--------------|
| Leon Massey |
| Lenx Jackson |
| Tom Riether |

1985


| Most | Outstanding Athlete |
|-------|---------------------|
| 1978 | Walter McCoy |
| 1991 | Rob Circelli |
| C | oach of the Year |
| 1978 | Dick Roberts |
| 1979 | Dick Roberts |
| 1980 | Dick Roberts |
| 1981 | Dick Roberts |
| 1984 | Dick Roberts |
| 1986 | Dick Roberts |
| 1991 | Terry Long |
| | |
| INDOC | DR TEAM RESULTS |
| 1979 | |


| Florida State Memphis State Virginia Tech Louisville Cincinnati Saint Louis | 165 159 155.5 34.5 34 4 |
|--|---|
| 80 | |
| Florida State Virginia Tech Memphis State Cincinnati Louisville | 207 170 111 38 16 |
| 83 | |
| Florida State Memphis State Cincinnati Southern Miss | 122 113 89 59 44 16 |
| | Memphis State Virginia Tech Louisville Cincinnati Saint Louis 80 Florida State Virginia Tech Memphis State Cincinnati Louisville 83 Virginia Tech Florida State Memohis State |

| INDO | OR CHAMPIONS |
|---|---|
| 400 | |
| 1979 | Palmer Simmons |
| 1980 | Ron Nelson |
| 1983 | Reggie Ross |
| 800 | |
| 1979 | Walter McCoy |
| 1980 | Walter McCoy |
| 3000 | |
| 1983 | Larry Greene |
| 5000 | |
| 1979 | Herb Wills |
| 60 Hu | |
| 1983 | Leander McKenzie |
| | nce Medley Relay |
| 1979 | John Citron, Cliff Cook, |
| | Gomez, Tom Herron |
| 1983 | Leander McKenzie, Mike |
| | , Doug Loftus, Ray Broughton |
| 4x400 |) Relay |
| 1979 | Palmer Simmons, Eddie Williams, |
| Ron Nelso | on, Walter McCoy |
| 1 (01111010) | JII, Walter Miccoly |
| Shot p | , , |
| Shot p 1979 | ken Lanier |
| Shot p | out |
| Shot p 1979 1980 Long j | Ken Lanier Ken Lanier Ken Lanier ump |
| Shot p 1979 1980 Long j 1979 | Ken Lanier Ken Lanier ump Joe Moss |
| Shot p 1979 1980 Long j 1979 1980 | ken Lanier Ken Lanier ump Joe Moss Bobby Butler |
| Shot p 1979 1980 Long j 1979 1980 1983 | t Ken Lanier Ken Lanier ump Joe Moss Bobby Butler Mark Freeman |
| Shot p 1979 1980 Long j 1979 1980 1983 Triple | ken Lanier Ken Lanier ump Joe Moss Bobby Butler Mark Freeman jump |
| Shot p 1979 1980 Long j 1979 1980 1983 Triple 1980 | t Ken Lanier Ken Lanier ump Joe Moss Bobby Butler Mark Freeman jump Leon Hutchins |
| Shot p 1979 1980 Long j 1979 1980 1983 Triple 1980 Pole V | Ken Lanier Ken Lanier ump Joe Moss Bobby Butler Mark Freeman jump Leon Hutchins Yault |
| Shot p 1979 1980 Long j 1979 1980 1983 Triple 1980 Pole V 1979 | Ken Lanier Ken Lanier ump Joe Moss Bobby Butler Mark Freeman jump Leon Hutchins Yault Hilmar Skagfield |
| Shot p 1979 1980 Long j 1979 1980 1983 Triple 1980 Pole V | Ken Lanier Ken Lanier ump Joe Moss Bobby Butler Mark Freeman jump Leon Hutchins Yault |
| Shot p 1979 1980 Long j 1979 1980 1983 Triple 1980 Pole V 1979 1980 | tken Lanier Ken Lanier Joe Moss Bobby Butler Mark Freeman Jump Leon Hutchins Ault Hilmar Skagfield Dusty Harmon |
| Shot p 1979 1980 Long j 1979 1980 1983 Triple 1980 Pole V 1979 1980 Note: F | Ken Lanier Ken Lanier ump Joe Moss Bobby Butler Mark Freeman jump Leon Hutchins Yault Hilmar Skagfield Dusty Harmon Relay teams <u>are not</u> listed |
| Shot p 1979 1980 Long j 1979 1980 1983 Triple 1980 Pole V 1979 1980 Note: F | tken Lanier Ken Lanier Joe Moss Bobby Butler Mark Freeman Jump Leon Hutchins Ault Hilmar Skagfield Dusty Harmon |
| Shot p 1979 1980 Long j 1979 1980 1983 Triple 1980 Pole V 1979 1980 Note: F | Ken Lanier Ken Lanier ump Joe Moss Bobby Butler Mark Freeman jump Leon Hutchins Yault Hilmar Skagfield Dusty Harmon Relay teams <u>are not</u> listed |
| Shot p 1979 1980 Long j 1979 1980 1983 Triple 1980 Pole V 1979 1980 Note: F | Ken Lanier Ken Lanier ump Joe Moss Bobby Butler Mark Freeman jump Leon Hutchins Yault Hilmar Skagfield Dusty Harmon Relay teams <u>are not</u> listed |
| Shot p 1979 1980 Long j 1979 1980 1983 Triple 1980 Pole V 1979 1980 Note: F | Ken Lanier Ken Lanier ump Joe Moss Bobby Butler Mark Freeman jump Leon Hutchins Yault Hilmar Skagfield Dusty Harmon Relay teams <u>are not</u> listed |
| Shot p 1979 1980 Long j 1979 1980 1983 Triple 1980 Pole V 1979 1980 Note: F | Ken Lanier Ken Lanier ump Joe Moss Bobby Butler Mark Freeman jump Leon Hutchins Yault Hilmar Skagfield Dusty Harmon Relay teams <u>are not</u> listed |

Waman's Matra Conference Championship Decults

| MEN'S OUTDOOR | WOMEN'S OUTDOO | | EVENT CHAMPIONS | 1990 Kim Batten 1991 Kim Batten | 1991 Kim Mann |
|--|---------------------------------------|-------------------|--|--|---------------------------|
| DIXIE CONFERENCE | METRO CONFERENC | CE | 100 | | Heptathion |
| TEAM RESULTS | TEAM RESULTS | | 1989 Lisa Horton | 400 Hurdles | 1989 Candi Odom |
| 349 | 1989 | | 1991 Sheryl Covington | 1989 Kim Batten | 1990 Carmelia Shivers |
| Mercer 61.3 | 1. Florida State | 261 | 200 | 1990 Kim Batten | March Outstanding Daufas |
| Mississippi College 53.8 | 2. Virginia Tech | 111 | 1989 Lisa Horton | 1991 Kim Batten | Most Outstanding Perfor |
| Howard 47 | 3. Memphis State | 89 | 1990 Lisa Horton | 4x100 Relay | 1990 Kim Batten |
| Florida State 32.8 | 4. Louisville 5. Southern Miss | 55 29 | 1991 Patrice Verdun | 1990 Kim Batten, Lisa Horton, | 1991 Kim Batten |
| Oglethorpe 18 | 6. South Carolina | 16 | 400 | Trinette Johnson, Patrice Verdun | Coach of the Year |
| Florida Southern 11 | 7. Cincinnati | 8 | 1989 Andi Lyons | Long jump | 1989 Terry Long |
| 150 | 1990 | • | 1990 Andi Lyons | 1989 Kim Batten | 1505 Terry Long |
| Florida State 71 | 1. Florida State | 285 | 1991 Andi Lyons | 1990 Trinette Johnson | |
| Mercer 61.4 | 2. South Carolina | 79 | 800 | Triple jump | |
| Mississippi College 43.5 | 3. Memphis State | 67 | 1990 Angela Harris | 1989 Kim Batten | |
| Florida Southern 53 | 4. Tulane | 58.5 | 1500 | 1990 Kim Batten | |
| Howard 9 Oglethorpe 8.7 | 5. Virginia Tech | 46 | 1989 Carrie Boyd | High jump | |
| 0gieuriorpe 0.7 | 6. Southern Miss | 32 | 1990 Carrie Boyd | 1989 Holly Kelly | |
| Florida State 75 | 7. Louisville | 28.5 | 1991 Carrie Boyd | 1990 Holly Kelly | |
| Mercer 68 | 1991 | 007 | 3000 | 1991 Holly Kelly | |
| Mississippi College 61.5 | 1. Florida State 2. South Carolina | 227 148 | 1990 Carrie Boyd | Discus | |
| Howard 18 | 3. Cincinnati | 91 | 1990 Carrie Boyd | 1990 Tanya Grannenman | |
| Millsaps 1.5 | 4. Virginia Tech | 76 | - | 1991 Tanya Grannenman | |
| | 5. Memphis State | 63 | 10,000 1989 Michelle Farrall | Javelin | |
| EVENT CHAMPIONS | 6. Tulane | 23 | | 1989 Rosa Diaz | |
| 0 | 7. Southern Miss | 17 | 100 Hurdles | 1990 Kari Keith | |
| 151 John Poston | 8. Louisville | 6 | 1989 Kim Batten | | |
| | | | | | |
| | The table I | | | 8 | |
| 51 John Poston | 123 Auto | | | and the second second | |
|)0 | | | | | |
| 50 Dick Mize | | IOME | OF THE SEMINOLES | SEO MIKE LONG | TRACK |
| 51 Woody Parker | | HOME | OF THE SEMINOLES | DE MIRE LONG | IMACA |
|)0 | | | meters in the manager data is being | | |
| 50 Pete Fraschetti | | | the second secon | * | |
| O High Hurdles | | E) E | TEN DE LA | | |
| 50 Tom Bowman | | 1 | | | |
| 400 Relay | | - | 233333 | 1 3 016 4. 0 | |
| 51 Dick Mize, Woody Parker, | 10 - 7- 3 | K. | A Stolds of a store | 一、一、「當所」當了一當一些「當」等 | E a lar ar to g |
| ank Pearson, John Poston | | 1000 | | | |
| not put | TIPP! | 1000 | | man . A a sea the | 14 m m |
| 49 Al Bradford | | THE . | 1 th The AVAN | The AT day in | |
| 50 Al Bradford | A LA | 10 | The second states and | CARA DA Z | |
| | | | | | |
| 0000 | | | | | |
| | | The second | | ALCAN AND | And Alterative statements |
| m Sebring | | | | The second se | |
| m Sebring velin | | 1 | | Service and the service of the servi | |
| m Sebring velin | | 9 | 1 | | |
| m Sebring velin 49 Bill Rodger | | a a | | - | |
| n Sebring velin 49 Bill Rodger Ie Vault | _6 | 1 | | | |
| ole Vault | ſ | 4 | · | | |





Clockwise from top: The 1990 Florida State men and women swept the Metro Conference outdoor track & field titles; the second time in a string of three such consecutive sweeps before bolting for the ACC after the 1991 season. Kim Batten won nine individual Metro Conference event titles and was the three-time Most Outstanding Performer at the championships meet. Coach Dick Roberts hoists a Metro Conference Championship trophy in the air as he celebrates with his athletes at baseball's Dick Howser Stadium after winning the crown at home. The FSU men won 15 consecutive Metro outdoor titles; one for every year they were in the conference.

ACC Academic Honors

All-ACC Academic

| | ucinic |
|--|-----------------|
| Men - INDOORS | |
| David Ambler | |
| Taylor Banks Gonzalo Barroilhet | |
| Stefan Brits | 2009-10-11-12 |
| Owen Cain | |
| Brian Chibudu | |
| Charles Clark | |
| Zachary Clark. | 2023 |
| Coleman Cronk Trey Cunningham | |
| Patrick Donnelly | 2010, 2020-22 |
| Patrick Donnelly Kyle Fearrington | |
| Samuel Field | |
| David Forrester | |
| Michael Fout. | 2010-11-13 |
| Humberto Freire Darryl Gay | |
| Javier Garcia Tunon | 2009 |
| Tremain Grant | |
| Cristobal Hurtado-Arteaga | 2015 |
| Jacore Irving | 2022 |
| Kasaun James | |
| Kasey Knevelbaard Matt Leeder | 2009-10 |
| David Lott | |
| Ahmed Muhumed | |
| Pablo Navarrete | |
| Dante Newberg | |
| Riley Ott | |
| Caleb Parker Jeff Pelage | 2020 2013 |
| Jamal Pitts | |
| Bryand Rincher | |
| James Rivera Alonzo Russell | 2023 |
| Alonzo Russell | 2013-14 |
| Kieran Showler-Davis Aaron Steele | 2013 |
| Otniel Teixeira | 2014-15-16 |
| Brandon Tirado | |
| Matt Wernke | |
| Jordan Wesner | |
| Travis Whitfield Adriaan Wildschutt | 2009 |
| Stargell Williams | |
| Jakub Zivec MEN - OUTDOORS | 2011-13-14 |
| | |
| David Ambler Gonzalo Barroilhet | |
| Ronald Bolden | |
| Jonathan Borlee | 2009 |
| Kevin Borlee | |
| Stefan Brits Mark Buckingham | 2012-13-15-16 |
| Brian Chibudu | 2006 2011 |
| Madanha Chibuda | |
| Charles Clark | 2007-11 |
| Coleman Cronk | |
| Trey Cunningham2 | 019, 2021, 2022 |
| Chadrick DaCosta Andrew Diakos | 2017 |
| Patrick Donnelly | |
| Kyle Fearrington | |
| David Forrester | |
| Michael Fout | 2010-11-12-13 |
| Javier Garcia-Tunon Tremaine Grant | 2006-07-08-09 |
| Jacob Hoeffner | |
| Bryan Howard | |
| Cristobal Hurtado-Arteaga | 2013-15-16 |
| Jacore Irving | 2022 |
| Andrew Jacobs | 2009-10-11 |
| Garrett Johnson Kasey Knevelbaard | |
| Andrew Krumins | |
| Tom Lancashire | |
| Thomas Lancaster | |
| Matthew Leeder Andrew Lemoncello | |
| | 2000 |

| Xavion Lockwood | |
|-------------------------------|---------------|
| David Lott | |
| Nicholas Maedel | 2011 |
| Hubert Mitchell | |
| Ahmed Muhumed | |
| David Mullarkey | |
| Cedric Nabe | 2007 |
| Hunter Napier | 2019 |
| Pablo Navarette | 2008-10 |
| Montel Nevers | 2000-10 |
| Thomas Novos | 2010 |
| Thomas Noyes | |
| Ciaran O'Lionaird | |
| Riley Ott | |
| Jeff Pelage | |
| Jonathan Reid | 2015 |
| Timothy Reed | |
| James Rivera | |
| Alonzo Russell | 2013-14 |
| Cooper Schroeder | |
| Paul Stafford. | |
| Aaron Steele | 2009-10 |
| Otniel Teixeira | 2014-15-16 |
| Brandon Tirado | 2017_18_10 |
| Matthew Wernke | 2017-10-13 |
| | |
| Jordan Wesner | |
| Travis Whitfield | 2007-08-09 |
| Adriaan Wildschutt | 2021-22 |
| Stargell Williams | 2013-15 |
| Elliot Wood | 2008 |
| Jakub Zivec | 2012-14 |
| Jakub Zivec Women - INDOOR | S |
| Yasmine Abbes | 2021-23 |
| uus Altorf | 2023 |
| Faith Banks | 2023 |
| Janae Caldwell | 2023 |
| | |
| Carmela Cardama Baez | |
| Markye Brits | |
| Hannah Brooks | |
| Alyson Churchill | |
| Rebecca Clark | |
| Caila Coleman | |
| Latera Davis | |
| Shaquania Dorsett | |
| Jennifer Dunn | |
| Melissa-Maree Farrington . | 2016-17 |
| Lauren Giffin | 2011-12 |
| Linden Hall | 2012-14 |
| Amy Harris | 2010 |
| Madison Harris | 2010 |
| | |
| Amani Heaven Shauna Helps | |
| | |
| Elizabeth Ichite | |
| Chelsea Jarvis | |
| Michelle Jenije | 2010-11-12 |
| Victoria Josse | |
| Jodie Judd | 2018-19-21 |
| Jayla Kirkland | 2019-20-21 |
| Ava Klein | 2023 |
| Kellion Knibb | 2015-16-17 |
| Allyn Laughlin | |
| Ruta Lasmane | |
| Caisa-Marie Lindfors | |
| Shanice Love | 2021 |
| Lizabeth Mabry | 2009 |
| Ella Madson. | 2023 |
| Nadia Maffo | 2010 20 |
| Agnes McTighe | 2019-20 |
| Militsa Mircheva | |
| Militsa Mircheva | |
| Safia Morgan | |
| Kelechi Nwanaga | |
| Eleonora Omoregie | 2018 |
| Sydnee Over. | 2014-15 |
| Jogaile Petrokaite | 2019 |
| Jessica Parry | 2012-13 |
| Georgia Peel | 2015 |
| Marecia Pemberton | 2012-13-14 |
| Jande Pierce | |
| Colleen Quigley | 2012-13-14-15 |
| Lauren Ryan | |
| J - | |
| | |

| Bieke Schipperen | 2023 |
|---|--|
| Nicole Setterington | 2016 |
| | |
| Ka'Tia Seymour | 2018-19-21 |
| Riley Simmons | 2023 |
| Maudie Skyring 2 | 018-19-20-21 |
| Keyla Smith | 2009 |
| | |
| Ruby Stauber | 2022 |
| Alonie Sutton | 2021, 2022 |
| Brittany St. Louis | 2009 |
| | |
| Kayleigh Tyerman | 2012-13 |
| Emma Van Den Berg | 2023 |
| Hannah Walker | 2014 |
| Sage Watson | 2013-15 |
| Alexandra Webster | 2010 10 |
| Alexandra Webster Chelsea Whalen | |
| Chelsea Whalen 2 | 011-12-13-14 |
| Lydia Willemse | 2009 |
| Caitlin Wilkey | |
| Danielle Williams | 2020 |
| | |
| Kim Williams | 2009-10-11 |
| Peta-Gav Williams | |
| Peta-Gay Williams Amanda Winslow | 2010-12-13 |
| Dinne Weeken | 2010 12 10 |
| Pippa Woolven | |
| Aubree Worden | 2012 |
| WOMEN - OUTDOORS | |
| Vasmino Abbos | 2023 |
| Yasmine Abbes | |
| | |
| Victoria Allen | 2007 |
| Suus Altorf | 2023 |
| Carmela Cardama Baez | |
| Carmeia Cardama Baez | |
| Riley Bahr Kandia Batchelor | 2023 |
| Kandia Batchelor | 2006-07-08 |
| Hannah Brooks | 2012 |
| Janae Caldwell | |
| | |
| Sarah Chandler | 2013 |
| Pasca Cheruiyot | 2010 |
| Alyson Churchill | 20.03 |
| | |
| Shaquania Dorsett | 2017 |
| Jennifer Dunn | |
| Maliana Maraa Farrington | 0040 47 |
| Mellssa-Maree Famooloo | ZU10-17 |
| Melissa-Maree Farrington | 2010-17 |
| Elizabeth Funderburk | 2019 |
| Elizabeth Funderburk | |
| Elizabeth Funderburk | |
| Elizabeth Funderburk Callie Giffin Linden Hall | 2019 2010 2013-14-15 |
| Elizabeth Funderburk Callie Giffin Linden Hall Amani Heaven | 2019 2010 2013-14-15 2023 |
| Elizabeth Funderburk Callie Giffin Linden Hall Amani Heaven Shauna Helps | 2019 2010 2013-14-15 2023 016-17-18-19 |
| Elizabeth Funderburk Callie Giffin Linden Hall Amani Heaven Shauna Helps | |
| Elizabeth Funderburk Callie Giffin Linden Hall Amani Heaven Shauna Helps | |
| Elizabeth Funderburk Callie Giffin Linden Hall Amani Heaven Shauna Helps | |
| Elizabeth Funderburk Callie Giffin Linden Hall Amani Heaven Shauna Helps | |
| Elizabeth Funderburk Callie Giffin Linden Hall Amani Heaven Shauna Helps | |
| Elizabeth Funderburk Callie Giffin Linden Hall Amani Heaven Shauna Helps | |
| Elizabeth Funderburk Callie Giffin Linden Hall Amani Heaven Shauna Helps | |
| Elizabeth Funderburk Callie Giffin Linden Hall Amani Heaven Shauna Helps Debra Huss Shian Hyde Elizabeth Ichite Karly Jackson Lacy Janson Chelsea Jarvis | |
| Elizabeth Funderburk Callie Giffin Linden Hall Amani Heaven Shauna Helps Debra Huss Shian Hyde Elizabeth Ichite Karly Jackson Lacy Janson Chelsea Jarvis Meme Jean | |
| Elizabeth Funderburk Callie Giffin Linden Hall | |
| Elizabeth Funderburk Callie Giffin | |
| Elizabeth Funderburk Callie Giffin Linden Hall | |
| Elizabeth Funderburk Callie Giffin | |
| Elizabeth Funderburk Callie Giffin Linden Hall | |
| Elizabeth Funderburk Callie Giffin Linden Hall | |
| Elizabeth Funderburk Callie Giffin | |
| Elizabeth Funderburk Callie Giffin | |
| Elizabeth Funderburk Callie Giffin Linden Hall | |
| Elizabeth Funderburk Callie Giffin | |
| Elizabeth Funderburk Callie Giffin Linden Hall | 2019 2010 2013-14-15 2023 2016-17-18-19 2007 2021 2013-15 2013-15 2014-15 2014-15 2016 2016 2016 2016 2016 2017 2023 2023 2016-17 2009-10 2009-10 2009 2012 2023 2017-18-19 2009 2017-18 2023 2017-18 |
| Elizabeth Funderburk Callie Giffin | 2019 2010 2013-14-15 2023 2016-17-18-19 2007 2021 2013-15 2006 2014-15 2006 2016 2016 2016 2011-12 2029 2021 2023 2016-17 2009 2009-10 2009 2009-10 2017-18-19 2009 2017-18 2023 2017-18-19 2009 2017-18 |
| Elizabeth Funderburk Callie Giffin Amani Heaven Shauna Helps | 2019 2010 2013-14-15 2023 2016-17-18-19 2007 2021 2013-15 2006 2014-15 2006 2016 2016 2011-12 2029 2021 2023 2016-17 2009 2009-10 2009 2009-10 2017-18-19 2023 2017-18-19 2023 2017-18-19 2023 2017-18-19 2009 2017-18 |
| Elizabeth Funderburk Callie Giffin Amani Heaven | |
| Elizabeth Funderburk Callie Giffin Amani Heaven | |
| Elizabeth Funderburk Callie Giffin Linden Hall | 2019 2010 2013-14-15 2023 2016-17-18-19 2021 2013-15 2014-15 2014-15 2014-15 2016 2016 2016 2016 2017 2009 2021 2023 2016-17 2009-10 2009-10 2002 2017-18 2019 2017-18 2019 2017-18 2019 2017-18 2019 2019 2019 2018 2018-19 2018 |
| Elizabeth Funderburk Callie Giffin | 2019 2010 2013-14-15 2023 016-17-18-19 2007 2021 2013-15 2014-15 2014-15 2016 2016 2016 2016 2016 2017 2019 2021 2023 2016-17 2009-10 2009-10 2007-18 2017-18-19 2023 2017-18 2019 2017-18 2019 2017-18 2019 2017-18 2019 2018-19 2018-19 2017 |
| Elizabeth Funderburk Callie Giffin Linden Hall | 2019 2010 2013-14-15 2023 2016-17-18-19 2007 2021 2013-15 2014-15 2016 2016 2016 2016 2011-12 2023 2021 2023 2016-17 2009-10 2009-10 2009 2009-10 2017-18-19 2009-10 2017-18-19 2009-10 2018 2018-19 2018-19 2017-10 2018 2018-19 2017-10 2018 |
| Elizabeth Funderburk Callie Giffin | 2019 2010 2013-14-15 2023 2016-17-18-19 2007 2021 2013-15 2014-15 2016 2016 2016 2016 2011-12 2023 2021 2023 2016-17 2009-10 2009-10 2009 2009-10 2017-18-19 2009-10 2017-18-19 2009-10 2018 2018-19 2018-19 2017-10 2018 2018-19 2017-10 2018 |
| Elizabeth Funderburk Callie Giffin Linden Hall | 2019 2010 2013-14-15 2023 2016-17-18-19 2007 2021 2013-15 2014-15 2016 2014-15 2016 2016 2011-12 2029 2021 2023 2016-17 2009-10 2009-10 2009-10 2017-18-19 2023 2017-18-19 2023 2017-18-19 2023 2017-18-19 2023 2019-10 2019 2019-10 2019 2019-10 2019 2019-10 2018 2018-19 2018 2018 2018 2017 2022 2021 2021 2022 2021 2021 2021 |
| Elizabeth Funderburk Callie Giffin | 2019 2010 2013-14-15 2023 2016-17-18-19 2007 2021 2013-15 2006 2014-15 2006 2016-17 2016 2011-12 2019 2021 2023 2016-17 2009 2009-10 2009 2009-10 2009 2017-18-19 2009 2017-18-19 2009-10 2018 2018-19 2017 2015 2015 2015 2015 |
| Elizabeth Funderburk Callie Giffin | |
| Elizabeth Funderburk Callie Giffin | 2019 2010 2013-14-15 2023 016-17-18-19 2007 2021 2013-15 2014-15 2014-15 2016 2016 2016 2016 2017 2019 2021 2023 2016-17 2009-10 2009-10 2007-18-19 2009-10 2017-18 2019 2017-18 2019 2017-18 2019 2017-18 2019 2017-18 2019 2017-18 2019 2017-18 2019 2017-18 2019 2017-18 2019 2017-18 2019 2017-18 2019 2017-18 2019 2017-18 2019 2017-18 2019 2017-18 2019 2017-18 2017 2019 2017-18 2017 2019 2017-18 2017 2010 2017-18 2017 2017 2017 2017 2017 2017 2017 2017 |
| Elizabeth Funderburk Callie Giffin Linden Hall | 2019 2010 2013-14-15 2023 016-17-18-19 2007 2021 2013-15 2014-15 2016 2016 2016 2016 2011-12 2023 2021 2023 2023 2016-17 2009-10 2009-10 2009-10 2017-18-19 2009 2017-18 2018-19 2019-10 2018-19 2017-19 2015 2010 2011-11-13-14 2017-19 |
| Elizabeth Funderburk Callie Giffin Linden Hall | 2019 2010 2013-14-15 2023 016-17-18-19 2007 2021 2013-15 2014-15 2016 2016 2016 2016 2011-12 2023 2021 2023 2023 2016-17 2009-10 2009-10 2009-10 2017-18-19 2009 2017-18 2018-19 2019-10 2018-19 2017-19 2015 2010 2011-11-13-14 2017-19 |
| Elizabeth Funderburk Callie Giffin | 2019 2010 2013-14-15 2023 2016-17-18-19 2007 2021 2013-15 2014-15 2016 2016 2016 2016 2016 2017 2023 2023 2016-17 2009 2009-10 2009-10 2009 2009-10 2017 2023 2017-18-19 2009 2017-18-19 2009-10 2017 2017 2017 2017 2017 2017 2017 20 |

| Colleen Quigley Nicole Setterington | |
|--|------------|
| Ka'Tia Seymour | 2014-10 |
| Maudie Skyring | |
| Keyla Smith | 2007-08-09 |
| Brittany St. Louis | |
| Ruby Stauber | |
| Helene Swanepoel | |
| Kayleigh Tyerman | |
| Hannah Walker | |
| Sage Watson | |
| Hannah Welsh | |
| Chelsea Whalen | |
| Lydia Willemse | 2006-09 |
| Kim Williams | |
| Peta-Gay Williams | |
| Amanda Winslow | |
| Pippa Woolven | |
| Aubree Worden | |
| Sara Zabarino | |
| leva Zarankaite | 2018 |
| | |

NOTE: The 2006, 2007, and 2008 All-ACC Academic Teams was announced as one team (including student-athletes competing in both indoor and outdoor track & field.

Scholar-Athletes of the Year



Trey Cunningham became the first ACC athlete to win three consecutive ACC Scholar-Athlete of the Year awards.

| Men's II | ndoor | Track | 8 Fie | ld |
|----------|-------|-------|-------|----|
|----------|-------|-------|-------|----|

| IAICH 2 TH | uuui IIack u IIciu |
|------------|-----------------------|
| 2008 | Mark Buckingham |
| 2020 | Trey Cunningham |
| 2021 | Trey Cunningham |
| 2022 | Trey Cunningham |
| | |
| Men's Ou | itdoor Track & Field |
| 2009 | Javier Garcia-Tunon |
| 2011 | Ciaran O'Lionaird |
| 2012 | Gonzalo Barroilhet |
| 2013 | Michael Fout |
| 2016 | Stefan Brits |
| | |
| Women's | Indoor Track & Field |
| 2010 | Kimberly Williams |
| 2011 | Kimberly Williams |
| 2012 | Michelle Jenije |
| 2013 | Amanda Winslow |
| 2014 | Colleen Quigley |
| | |
| Mamania | Outdoor Trook C Field |
| women's | Outdoor Track & Field |

| women s | |
|---------|-----------------|
| 2009 | Susan Kuijken |
| 2013 | Amanda Winslow |
| 2015 | Colleen Quigley |

Academic Honors USTFCCCA All-Academic

Men

2006

Andrew Diakos Javier Garcia-Tunon Matthew Hurley Garrett Johnson Tom Lancashire Andrew Lemoncello 2007

Javier Garcia-Tunon Tom Lancashire Andrew Lemoncello Travis Whitfield

2009

Gonzalo Barriolhet Javier Garcia-Tunon Bryan Howard Matt Leeder Travis Whitfield

2010

Gonzalo Barriolhet Brain Chibudu Michael Fout Bryan Howard Ciaran O'Lionaird William Steele Travis Whitfield **2011**

Brian Chibudu Michael Fout Ciaran O'Lionaird

2012 Gonzalo Barroilhet

Michael Fout Kieran Showler-Davis Jakub Zivec

2013

Stefan Brits Michael Fout Tremaine Grant Jeff Pelage Alonzo Russell Stargell Williams Jakub Zivec

2014

Stefan Brits Alonzo Russell Jonathan Reid Otniel Teixeira Jakub Zivec

2015

Stefan Brits Jonathan Reid Otniel Teixeira

Stargell Williams

2016 Stefan Brits Otniel Teixeira

2017

Jake Burton Jamal Pitts James Rhoden

Steven Simpkins

2018

Steven Cross Trey Cunningham Bert Freire Stanley Linton Brandon Tirado

2019 David Lott Istvan Szogi Brandon Tirado 2020 Steven Cross Trey Cunningham Tyler Dau Bert Freire Kasey Knevelbaard 2021 Trey Cunningham Sam Field Bert Freire Kasey Knevelbaard Ahmed Muhumed Rilev Ott Jordan Wesner Adriaan Wildschutt 2022 Trey Cunningham Samuel Field

Silas Griffith Ahmed Muhumed Riley Ott Matt Owens Caleb Pottorff James Rivera Adriaan Wildschutt

Women 2006

Kandia Batchelor Lacy Janson Lakendra McColumn Lydia Willemse Alycia Williams Abigail Wilshire 20**0**7 Kandia Batchelor Debra Huss Allyn Laughlin Keyla Smith Lydia Willemse 2009 Keyla Smith Lydia Willemse Kimberly Williams 2010 Hannah Brooks Jennifer Dunn Callie Giffin Michelle Jenije Andrea Palen Jessica Parry Kimberly Williams Amanda Winslow 2011 Hannah Brooks Lauren Giffin Callie Giffin Michelle Jeniie Allyn Laughlin Lizbeth Mabry Jessica Parry Chelsea Whalen Kimberly Williams Amanda Winslow 2012 Hannah Brooks Jennifer Dunn Lauren Giffin

Linden Hall

Elizabeth Ichite Michelle Jenije Jessica Parry Colleen Quigley Kayleigh Tyerman Chelsea Whalen Amanda Winslow Aubree Worden 2013 Hannah Acton Sarah Chandler Linden Hall Elizabeth Ichite Marecia Pemberton Colleen Quigley Kayleigh Tyerman Sage Watson Chelsea Whalen Amanda Winslow 2014 Hannah Acton Linden Hall Elizabeth Ichite Karly Jackson Marecia Pemberton Jande Pierce Colleen Quigley Nicole Setterington Hannah Walker Sage Watson Chelsea Whalen Pippa Woolven 2015 Hannah Acton Linden Hall Elizabeth Ichite Karly Jackson Chelsea Jarvis Sydnee Over Colleen Quigley Helene Swanepoel Sage Watson Pippa Woolven 2016 Melissa-Maree Farrington Shauna Helps Chelsea Jarvis Meme Jean Kellion Knibb Jande Pierce Nicole Setterington Peta-Gay Williams 2017 Nicole Breske Carmela Cardama Baez Shaquania Dorsett Melissa-Maree Farrington Shauna Helps Kellion Knibb Shanice Love Nicole Setterington 2018 Nicole Breske Ginelle DeMone Emily Edwards Shauna Helps Shanice Love Eleonora Omoregie Ka'Tia Seymour Maudie Skyring 2019 Nicole Breske Janae Caldwell Elizabeth Funderburk

Madison Harris

Shauna Helps Jodie Judd Shanice Love Kayla Maczuga Militsa Mircheva Megan Mooney Jogaile Petrokaite Maudie Skyring 2020 Yasmine Abbes Janae Caldwell Rebecca Clark Addi Coggins Jazmvn Dennis Elizabeth Funderburk Maudie Skyring Eleanor Wallace 2021 Yasmine Abbes Alvson Churchill Rébecca Clark Kayla Easterly Jodie Judd Jayla Kirkland Jennifer Lima Caisa-Marie Lindfors Shanice Love Maudie Skyring Alonie Sutton Sara Zabarino 2022 Amanda Beach Alvson Churchill Rebecca Clark Jen Lima Kelechi Nwanaga Erin Phelps Ka'Tia Sevmour Maudie Skyring Ruby Stauber Sara Zabarino 2023 Yasmine Abbes Suus Altorf Alyson Churchill

Caise-Marie Lindfors

CoSIDA Academic All-District

Men's Track & Field/Cross Country

| 2004-05 | Garrett Johnson, Tom Lancashire |
|---------|---|
| 2005-06 | Garrett Johnson, Javier Garcia-Tunon, Tom Lancashire |
| 2006-07 | Javier Garcia-Tunon, Tom Lancashire, Andrew Lemoncello |
| 2007-08 | Javier Garcia-Tunon |
| 2008-09 | Gonzalo Barriolhet, Javier Garcia-Tunon |
| 2009-10 | Gonzalo Barriolhet |
| 2010-11 | Ciaran O'Lionaird |
| 2011-12 | Gonzalo Barriolhet, Michael Fout |
| 2012-13 | Stefan Brits, Michael Fout |
| 2013-14 | Stefan Brits, Alonzo Russell, Jakub Zivec |
| 2014-15 | Stefan Brits, Jonathan Reid, Stargell Williams |
| 2015-16 | Stefan Brits, Otneil Teixeira |
| 2019-20 | Kasey Knevelbaard |
| 2020-21 | Trey Cunningham |
| Wom | en's Track & Field/Cross Country |
| 2005-06 | Lacy Janson |
| 2007-08 | Lydia Willemse |
| 2008-09 | Susan Kuijken, Lydia Willemse |
| 2009-10 | Kimberly Williams |
| 2010-11 | Jessica Parry, Kimberly Williams, Amanda Winslow |
| 2011-12 | Hannah Brooks, Michelle Jenije, Amanda Winslow |
| 2012-13 | Colleen Quigley, Amanda Winslow |
| 2013-14 | Hannah Acton, Colleen Quigley |
| 2014-15 | Hannah Acton, Linden Hall, Colleen Quigley, Sage Watson |
| 2015-16 | Chelsea Jarvis |
| 2016-17 | Shaquania Dorsett |
| 2018-19 | Shauna Helps |
| 2019-20 | Addi Coggins, Shanice Love |
| | |

2020-21 Maudie Skyring

20221-22 Maudie Skyring, Ruby Stauber



Above: Javier Garcia-Tunon is one of two Noles to earn both CoSIDA Academic All-America and All-District honors four times over the course of his career. Stefan Brits is the only other Nole to share that distinction.



Garcia-Tunon is one of two Noles to earn both CoSIDA Academic All-America and All-District honors four times over the course of his career. Stefan Brits is the only other Nole to share that distinction. Left: Amanda Winslow was one of two. three-time CoSIDA Academic All-District honorees, sharing that honor with Colleen Quigley.

Left: Javier

Men's Indoor All-Time Top 10





60 METERS

| 6.51 | 2023 |
|--------|--|
| 6.52 | 2018 |
| 6.52-a | 2014 |
| 6.53 | 2022 |
| 6.54 | 2013 |
| 6.55 | 2019 |
| 6.55 | 2011 |
| 6.56 | 2015 |
| 6.56 | 2012 |
| 6.59 | 2017 |
| 6.59 | 2009 |
| 6.59 | 2006 |
| 6.59c | 1995 |
| 6.59-a | 2019 |
| | 6.52 6.52-a 6.53 6.54 6.55 6.55 6.56 6.56 6.59 6.59 6.59 6.59 |



200 METERS

| Walter Dix | 20.27 | 2006 |
|--------------------|---|---|
| Maurice Mitchell | 20.41 | 2011 |
| Brandon Byram | 20.46 | 2010 |
| Amir Williams | 20.48 | 2023 |
| Kasaun James | 20.49 | 2019 |
| Charles Clark | 20.50 | 2008 |
| Andre Ewers | 20.60 | 2018 |
| Jo'Vaughn Martin | 20.72 | 2021 |
| Horatio Williams | 20.77 | 2012 |
| Michael Ray Garvin | 20.79 | 2008 |
| | Maurice Mitchell Brandon Byram Amir Williams Kasaun James Charles Clark Andre Ewers Jo'Vaughn Martin Horatio Williams | Maurice Mitchell 20.41 Brandon Byram 20.46 Amir Williams 20.48 Kasaun James 20.49 Charles Clark 20.50 Andre Ewers 20.60 Jo'Vaughn Martin 20.72 Horatio Williams 20.77 |



| 400 METERS | | |
|------------------------------------|---------|------|
| 1. Ricardo Chambers | 45.64 | 2007 |
| 2. James Harris | 45.90-a | 2014 |
| 3. DaeQwan Butler | 46.30 | 2023 |
| Michael Cherry | 46.31 | 2015 |
| 5. Alonzo Russell | 46.44-a | 2014 |
| DaeQuan Butler | 46.45 | 2023 |
| Kevin Ansley | 46.73 | 1993 |
| Kyle Fearrington | 46.94 | 2020 |
| 9. Stephen Newbold | 46.98 | 2013 |
| 10. Charles Clark | 47.03 | 2008 |
| | | |



800 METERS

| 1. | Jake Burton | 1:47.72 | 2016 |
|----|------------------|----------|------|
| 2. | Otniel Teixeira+ | 1:48.47 | 2016 |
| 3. | Darrin Gibson | 1:48.78 | 2012 |
| 4. | Rob Circelli | 1:48.87 | 1991 |
| 5. | Andrew Krumins | 1:49.23 | 2008 |
| 6. | Ocky Clark | 1:49.86 | 1986 |
| 7. | Philip Rolle | 1:50.59c | 1982 |
| 8. | Bert Freire | 1:50.70 | 2017 |
| 9. | George Gardner | 1:50.94 | 1986 |
| 10 | . Tim Middlekoop | 1:51.12 | 1993 |



| WITTE | | |
|---------------------------------|---------|------|
| 1. Tom Lancashire | 3:58.52 | 2006 |
| 2. Kasey Knevelbaard | 3:59.00 | 2020 |
| 3. David Forrester | 3:59.13 | 2012 |
| 4. Michael Hall | 3:59.37 | 2018 |
| 5. Daniel Roberts | 4:03.62 | 2009 |
| 6. Matt Leeder | 4:03.65 | 2009 |
| 7. Zak Seddon | 4:04.03 | 2016 |
| Harry Mulenga | 4:04.36 | 2017 |
| 9. Justin Harbour | 4:04.67 | 2009 |
| 10. Bert Freire | 4:05.08 | 2020 |
| | | |



2022

2022

2008

2008

2007

2009

2009

2012

2023

2015

| 30 | OO METERS | |
|-----|--------------------|---------|
| 1. | Ahmed Muhumed | 7:51.15 |
| 2. | Adriaan Wildschutt | 7:52.38 |
| 3. | Luke Gunn | 7:53.97 |
| 4. | Mark Buckingham | 7:55.98 |
| 5. | Tom Lancashire | 7:56.01 |
| 6. | Matt Leeder | 7:56.06 |
| 7. | Daniel Roberts | 7:57.62 |
| 8. | David Forrester | 7:57.93 |
| 9. | David Mullarkey | 7:58:86 |
| 10. | Zak Seddon | 7:59.40 |
| | | |



| 50 | 5000 METERS | | | | | |
|----|--------------------|----------|------|--|--|--|
| 1. | Adriaan Wildschutt | 13:09.30 | 2022 | | | |
| 2. | Ahmed Muhumed | 13:26.40 | 2022 | | | |
| 3. | David Mullarkey | 13.14.14 | 2023 | | | |
| 3. | Andrew Lemoncello | 13:46.00 | 2007 | | | |
| 4. | Mike Fout | 13:56.52 | 2011 | | | |
| 5. | Herb Wills | 14:00.10 | 1982 | | | |
| 6. | Steven Cross | 14:06.78 | 2020 | | | |
| 7. | Silas Griffith | 14:07.48 | 2022 | | | |
| 8. | Steeve Gabart | 14:07.50 | 2009 | | | |
| 9. | Breandan O Neill | 14:10.96 | 2013 | | | |



60 METER HURDLES 1. Trey Cunningham 7.38+ 2022 2. Drew Brunson 7.53 2008 7.59c 3. Arthur Blake 1987 4. Caleb Parker 7.61 2020 5. Phillip Riley 7.64c 1995 6. Braxton Canady 7.70 2020 7. Mike Roberson 7.73c 1977 8. Danny Smith 7.74c 1974-75 TvRicke Highman 7 78 2020 9



HEPTATHLON 1. Gonzalo Barroilhet 5951 2008 2009 2. Pelle Rietveld 5620 3. Dante Newberg 5291 2018 4. Riley Ott 5157 2022 5. Matt Frith 2006 4917 6. David Lott 4857 2019 7. Daniel Salgado 4717 2012 8. Jacob Peacock 4683 2006 9. Hunter Napier 4368 2019 10. Chris Snow 4356 2012

Men's Indoor All-Time Top 10



| LONG JUMP | | | | |
|---------------------------------|-------|----------|------|--|
| 1. Jeremiah Davis | 8.37m | 27-5.5 | 2023 | |
| 2. Isaac Grimes | 8.35m | 27-4.75 | 2021 | |
| Ngoni Makusha | 8.21m | 26-11.25 | 2009 | |
| 4. Corion Knight | 8.02m | 26-3.75 | 2018 | |
| 5. Brian Chibudu | 8.02m | 26-3.75 | 2010 | |
| 6. Jeremiah Davis | 7.79m | 25' 6.75 | 2021 | |
| 7. Jalen Ramsey | 7.97m | 26-1.75 | 2015 | |
| 8. Fabian Edoki | 7.86m | 25-9.5 | 2020 | |
| 9. Joe Allen | 7.85m | 25-9.25 | 2001 | |
| 10. Stefan Brits | 7.82m | 25-8 | 2016 | |
| | - | | | |



| TRIPLE JUMP | | | |
|---------------------------------|----------|----------|------|
| 1. Armani Wallace | 16.72m-a | 54-10.25 | 2019 |
| Rafeeq Curry | 16.60m-a | 54-5.5 | 2006 |
| 3. Kelsey Nash | 16.44m | 53-11.25 | 1994 |
| 4. Jeremiah Davis | 16.38m | 54-5 | 2023 |
| 5. Jonathan Reid | 16.32m | 53-6.5 | 2014 |
| Rayon Taylor | 16.22m | 53-2.75 | 2008 |
| Phillip Young | 16.00m | 52-6 | 2012 |
| 8. Joe Allen | 16.00m | 52-6 | 2000 |
| Montel Nevers | 15.90m | 52-2 | 2017 |
| 10. Jacore Irving | 15.84m | 51-11.75 | |
| | | | |



| HIGH JUMP | | | | | |
|----------------------------------|----------|---------|------|--|--|
| 1. James Harris | 2.32m-a! | 7-7.25 | 2014 | | |
| Shawn Brown | 2.23m | 7-3.75 | 2001 | | |
| Darrell Willis | 2.22m-a | 7-3.5^ | 1986 | | |
| Kevin Christ | 2.21m | 7-3 | 1992 | | |
| Kenny Smith | 2.20m | 7-2.75^ | 1983 | | |
| Caleb Parker | 2.20m | 7-2.5 | 2020 | | |
| Andrew Batchelor | 2.20m | 7-2.5 | 2010 | | |
| Tom Stitt | 2.19m | 7-2.25 | 1987 | | |
| Gary Snells | 2.19m | 7-2.25 | 1987 | | |
| 10. Larry Sayers | 2.18m | 7-1.75^ | 1980 | | |
| Darius King | 2.18m | 7-1.75 | 2014 | | |



| PO | POLE VAULT | | | | | |
|-----|--------------------|-------|---------|------|--|--|
| 1. | Jeff Bray | 5.50m | 18-0.5 | 1992 | | |
| 2. | Tom Riether | 5.38m | 17-8 | 1988 | | |
| 3. | Gonzalo Barroilhet | 5.35m | 17-6.5 | 2012 | | |
| 4. | Andrew LaHaye | 5.31m | 17-5 | 2013 | | |
| 5. | Jason Dean | 5.30m | 17-4.5 | 1999 | | |
| 6. | Larry Carr | 5.28m | 17-4^ | 1989 | | |
| 7. | Jeff Atkinson | 5.27m | 17-3.5 | 2002 | | |
| 8. | Phares Rolle | 5.23m | 17-2 | 1976 | | |
| 9. | Matt Hurley | 5.20m | 17-0.75 | 2007 | | |
| 10. | Brian Fitzsimmons | 5.03m | 16-6 | 1986 | | |



| 20.48m | 67-2.25 | 2006 |
|--------|---|--|
| 20.10m | 65-11.5 | 2018 |
| 19.20m | 63-0 | 2012 |
| 19.05m | 62-6 | 2015 |
| 18.85m | 61-10.25 | 2003 |
| 18.60m | 61-0.25 | 2020 |
| 18.38m | 60-3.75 | 2021 |
| 18.01m | 59-1.25 | 2017 |
| 17.98m | 59-0 | 1987 |
| 17.91m | 58-9.25 | 2016 |
| | 20.10m 19.20m 19.05m 18.85m 18.60m 18.38m 18.01m 17.98m | 20.10m 65-11.5 19.20m 63-0 19.05m 62-6 18.85m 61-10.25 18.60m 61-0.25 18.38m 60-3.75 18.01m 59-1.25 17.98m 59-0 |



| WEIGHT THROW | | | | | |
|----------------------------------|--------|----------|---------|--|--|
| 1. B.J. Linnenbrink | 20.91m | 68-7.25 | 2002 | | |
| 2. Andrew Diakos | 19.97m | 65-6.25 | 2006 | | |
| Jody Lawrence | 19.87m | 65-2.25 | 1999 3. | | |
| 4. Markindey Sineus | 19.81m | 65-0 | 2015 | | |
| Brandon Tirado | 19.79m | 64-11.25 | 2018 | | |
| Matt Wernke | 18.71m | 61-4.75 | 2009 | | |
| William Shirk | 18.17m | 59-7.5 | 1997 | | |
| Josh Bowling | 18.15m | 59-6.75 | 2002 | | |
| Dan Royal | 18.14m | 59-6.25 | 2004 | | |
| 10. Travis Whitfield | 18.01m | 59-1.25 | 2010 | | |



4x400 RELAY

| 3:05.13! | 2013 |
|----------|--|
| 3:05.48 | 2009 |
| 3:05:82 | 2023 |
| 3:05.97 | 2009 |
| 3:06.79 | 2014 |
| 3:07.26 | 2014 |
| 3:07.35 | 2007 |
| 3:07.41 | 2008 |
| 3:07.47 | 2008 |
| 3:07.53 | 2020 |
| | 3:05.48 3:05:82 3:05.97 3:06.79 3:07.26 3:07.35 3:07.41 3:07.47 |



DISTANCE MEDLEY

| 1. | Mulenga, Simpkins, Freire, Hall | 9:33.39 | 2017 |
|-----|--|---------|------|
| 2. | Buckingham, Buchanan, Jesensky, Lancashire | 9:37.26 | 2007 |
| 3. | Teixeira, Rose, Burton, Seddon | 9:39.50 | 2015 |
| 4. | Freire, Daniel, Dau, Knevelbaard | 9:40.80 | 2020 |
| 5. | Seddon, Roy, Butler, Mulenga | 9:45.56 | 2016 |
| 6. | Smyth, Navarette, Gibson, Forrester | 9:45.80 | 2011 |
| 7. | Hardwick, Golson, Freire, Szogi | 9:46.05 | 2018 |
| 8. | Teixeira, Rose, Butler, Seddon | 9:48.36 | 2015 |
| 9. | Seddon, Moona, Teixeira, Mulenga | 9:48.37 | 2016 |
| 10. | Buckingham, Francis, Noyes, Gunn | 9:49.86 | 2008 |
| | | | |

KEY

! - ACC Record

- + ACC Championship & ACC Record
- % ACC Championship Meet Record

c - converted time using USTFCCCA standardized track event conversion factors chart

- a performance came at altitude
- ^ performance contested in Imperial measurement

BOLD - on current roster

Updated through October 21, 2021

Women's Indoor All-Time Top 10



| 60 METERS | | |
|----------------------------------|-------|------|
| 1. Tonya Carter | 7.15+ | 2000 |
| 2. Ka'Tia Seymour | 7.17 | 2020 |
| Jayla Kirkland | 7.17 | 2020 |
| 4. Michelle Finn | 7.19 | 1987 |
| Dajaz DeFrand | 7.19 | 2023 |
| 6. Edidiong Odiong | 7.23 | 2022 |
| 7. Marecia Pemberton | 7.27 | 2011 |
| Shauna Helps | 7.28 | 2018 |
| Marita Payne | 7.29c | 1984 |
| 10. Esmeralda Garcia | 7.34 | 1981 |



| 200 METERS | | |
|-----------------------------------|----------------|------|
| 1. Ka'Tia Seymour | 22.82 % | 2020 |
| 2. Dajaz DeFrand | 22.89 | 2023 |
| Jayla Kirkland | 23.00-a | 2019 |
| Shauna Helps | 23.02 | 2018 |
| 5. Edidiong Odiong | 23.34 | 2022 |
| Kala Funderburk | 23.41 | 2015 |
| Teona Rodgers | 23.42 | 2009 |
| 8. Candyce McGrone | 23.46 | 2010 |
| 9. Karimah Davis | 23.53 | 2019 |
| 10. Brittany St. Louis | 23.68 | 2009 |



| 400 METERS | | |
|--------------------------------------|---------|------|
| 1. Kala Funderburk | 52.26 | 2015 |
| 2. Samantha George | 52.81 | 2000 |
| Faith Bontes | 52.88 | 2023 |
| 4. Karimah Davis | 53.02 | 2019 |
| 5. Janae Caldwell | 53.37 | 2020 |
| 6. Sage Watson | 53.42-a | 2014 |
| Brittany St. Louis | 53.83 | 2011 |
| 8. Shaquania Dorsett | 53.84 | 2017 |
| Elizabeth Ichite | 53.99 | 2014 |
| 10. Janet Davis | 54.21 | 1984 |
| | | |



| 800 METERS | | |
|---------------------------------|---------|------|
| 1. Ruby Stauber | 2:04.31 | 2022 |
| 2. Chelsea Jarvis | 2:04.45 | 2016 |
| Rikke Ronholt | 2:05.84 | 1998 |
| Suus Altorf | 206.88 | 2023 |
| Violah Lagat | 2:06.94 | 2011 |
| Angela Harris | 2:07.24 | 1991 |
| 7. Laura Gerber | 2:07.32 | 2001 |
| 8. Madison Harris | 2:07.57 | 2018 |
| 9. Samantha George | 2:07.88 | 2000 |
| 10. Georgia Peel | 2:08.01 | 2013 |



| MI | LE | | |
|----|------------------|----------|------|
| 1. | Colleen Quigley | 4:29.67! | 2015 |
| 2. | Amanda Winslow | 4:31.08 | 2013 |
| 3. | Susan Kuijken | 4:34.11 | 2009 |
| 4. | Linden Hall | 4:34.94 | 2014 |
| 5. | Maudie Skyring | 4:34.98 | 2021 |
| 6. | Hannah England | 4:35.30 | 2008 |
| 7. | Pilar McShine | 4:35.99 | 2010 |
| 8. | Lauren Ryan | 4:36.76 | 2022 |
| 9 | Georgia Peel | 4:37.21 | 2013 |
| 10 | Alvson Churchill | 4:37 41 | 2022 |



| 3000 METERS | | | |
|-------------|------------------|----------|--|
| 1. | Lauren Ryan | 8:47.88! | |
| 2. | Susan Kuijken | 8:56.27 | |
| 3. | Maudie Skyring | 9:04.44 | |
| 4. | Alyson Churchill | 9:07.06 | |
| 5. | Militsa Mircheva | 9:07.33 | |
| 6. | Amanda Winslow | 9:08.13 | |
| 7. | Pasca Cheruiyot | 9:13.51 | |
| 8. | Colleen Quigley | 9:13.79 | |
| 9. | Vicky Gill | 9:15.68 | |
| 10 | Jessica Parry | 9:15.97 | |



| 5000 METERS | | |
|------------------------------------|----------|------|
| 1. Lauren Ryan | 15:40.40 | 2021 |
| Militsa Mircheva | 15:43.30 | 2019 |
| 3. Hannah Walker | 15:58.15 | 2014 |
| Vicky Gill | 16:00.62 | 2004 |
| 5. Rebecca Clark | 16:02.47 | 2021 |
| Pasca Cheruiyot | 16:05.36 | 2011 |
| 7. Elizabeth Funderburk | 16:05.56 | 2020 |
| 8. Carmela Cardama Baez | 16:07.49 | 2017 |
| 9. Alyson Churchill | 16:08.27 | 2021 |
| 10. Pippa Woolven | 16:08.93 | 2014 |



| 60 METER HURDLES | | |
|---------------------------------|--------|------|
| 1. Cortney Jones | 8.02 | 2018 |
| 2. Teona Rodgers | 8.07 | 2009 |
| 3. Meme Jean | 8.08 | 2016 |
| 4. Peta-Gay Williams | 8.15 | 2017 |
| 5. Anne Zagre | 8.21 | 2013 |
| 6. Kim Jones | 8.21 | 2003 |
| Ashley Miller | 8.24 | 2019 |
| 8. Alexandra Webster | 8.24-a | 2023 |
| 9. Nicole Setterington | 8.28 | 2016 |
| 10. Carolyn Faison | 8.28c | 1982 |



PENTATHLON 1. Grete Sadeiko 2. Melissa-Maree Farrington 3. Deanna Lane 4. Alejandra Martinez 5. Margaret Moynihan 6. Ewa Marcinkiewicz 7. Heather LeBlanc 8. Valerie Flournoy 9. Maryke Brits 10. Sara Mackey

Women's Indoor All-Time Top 10



| 6.77m | 22-2.5 | 1981 |
|-------|--|---|
| 6.62m | 21-8.75 | 1990 |
| 6.55m | 21-6 | 2011 |
| 6.49m | 21-3.5 | 2019 |
| 6.45m | 21-2 | 1993 |
| 6.43m | 21-1.25 | 2011 |
| 6.38m | 20-11.25 | 2017 |
| 6.38m | 20-11.25 | 2014 |
| 6.35m | 20-10 | 2002 |
| 6.20m | 20-4 | 1981 |
| | 6.62m 6.55m 6.49m 6.45m 6.43m 6.38m 6.38m 6.35m | 6.62m 21-8.75 6.55m 21-6 6.49m 21-3.5 6.45m 21-2 6.43m 21-1.25 6.38m 20-11.25 6.35m 20-10 |

TRIPLE JUMP

1. Kim Williams

2. Ruta Lasmane

3. Michelle Jenije

5. Victoria Josse

6. Alonie Sutton

7. Alyce Williams

9. Kayla Pinkard

8. Tiara Swanagon

10. Tiara Swanagan

4. Esmeralda Garcia



| POLE VAULT | | | |
|-----------------------------------|-------|---------|------|
| 1. Lacy Janson | 4.50m | 14-9 | 2006 |
| 2. Jazmyn Dennis | 4.15m | 13-7.25 | 2020 |
| 3. Liz Mabry | 4.05m | 13-3.5 | 2010 |
| 4. Hannah Acton | 3.99m | 13-1 | 2015 |
| 5. Karly Jackson | 3.97m | 13-0.25 | 2014 |
| Lauren Giffin | 3.91m | 12-10 | 2012 |
| Nicole Breske | 3.86m | 12-8 | 2020 |
| Lindsay Osborn | 3.84m | 12-7.25 | 2001 |
| Madison Schmidt | 3.82m | 12-6.25 | 2015 |
| 10. Tori Allen | 3.81m | 12-6 | 2008 |
| | | | |



| SHOT PUT | | | |
|-----------------------------------|----------|----------|------|
| 1. Gleneve Grange | 17.24m | 56-6.75 | 2018 |
| 2. Amani Heaven | 16.54m | 51-5.75 | 2022 |
| 3. Caisa-Maries Lindfors | 16.41m | 53-10.25 | 2023 |
| Kamorean Hayes | 16.29m | 53-5.5 | 2008 |
| 5. Chelsea Whalen | 16.27m | 53-4.5 | 2014 |
| Kellion Knibb | 16.01m-a | 52-6.25 | 2014 |
| leva Zarankaite | 15.97m | 52-4.75 | 2018 |
| 8. Cerenity Young | 15.73m | 51-7.25 | 2003 |
| 9. Lakitta Johnson | 15.58m | 51-1.5 | 2015 |
| 10. Shannon Cook | 15.53m | 50-11.5 | 1997 |



14.23m+

14.15m

13.54m

13.51m 13.35m

13.33m

13.31m

13.21m

13.04m

13.21m

46-8.25

46-5.25

44-5.25

43-9.75

43-8.75

43-4.25

42-9.5

43-4.25

43-8

44-4

2010

2021

2012

1985

2023

2021

2007

2009

2023

2009

| 1.88m | 6-2 | 2017 |
|---------|--|---|
| 1.85m | 6-1 | 1990 |
| 1.81m | 5-11.25 | 1983 |
| 1.80m | 5-10.75 | 2002 |
| 1.79m | 5-10.5 | 1993 |
| 1.77m | 5-9.75 | 1997 |
| 1.74m | 5-8.5 | 2015 |
| 1.73-am | 5-8 | 2014 |
| 1.73m | 5-8^ | 1982 |
| 1.73m | 5-8 | 2000 |
| | 1.85m 1.81m 1.80m 1.79m 1.77m 1.74m 1.73-am 1.73m | 1.85m 6-1 1.81m 5-11.25 1.80m 5-10.75 1.79m 5-10.5 1.77m 5-9.75 1.74m 5-8.5 1.73am 5-8 1.73m 5-8^ |



| W | WEIGHT THROW | | | | | | |
|----|-----------------------|----------|----------|------|--|--|--|
| 1. | Briana Cherry-Bronson | 20.98m-a | 68-10 | 2014 | | | |
| 2. | Sasha-Ann Lebert | 20.96m | 68-9.25 | 2016 | | | |
| 3. | Nadia Maffo | 20.62m | 67-8 | 2020 | | | |
| 4. | Lakitta Johnson | 20.15m | 66-1.50 | 2015 | | | |
| 5. | Lakeisha Mose | 19.02m | 62-5 | 1998 | | | |
| 6. | Caila Coleman | 18.19m | 59-8.25 | 2010 | | | |
| 7. | Megan Cook | 17.82m | 58-5.75 | 2022 | | | |
| 8. | Veronika Kanuchova | 17.63m | 57-10.25 | 2017 | | | |
| 9. | Genesis Legett | 17.03m | 55-10.50 | 2021 | | | |
| 10 | . Riley Simmons | 16.98m | 55'85" | 2023 | | | |



4x400 RELAY

| 1. Danvers, Embon, Edwards, Shepard | 3:33.59 | 1996 |
|--|---------|------|
| 2. Swanepoel, Funderburk, Pierce, Watson | 3:35.26 | 2015 |
| 3. Swanepoel, Funderburk, Watson, Jarvis | 3:35.41 | 2015 |
| 4. Aa. Williams, Ae Williams, Richemond, Niako | 3:35.92 | 2006 |
| 5. Danvers, Embon, Shepard, Edwards | 3:36.36 | 1997 |
| 6. Davis, Levy, Dwyer-Brown, Cliette | 3:37.47 | 1984 |
| 7. Caldwell, Seymour, Cunningham, Davis | 3:37.66 | 2020 |
| 8. Richemond, St. Louis, Batchelor, Smith | 3:38.13 | 2008 |
| 9. Gerber, George, Johnson, Norwood | 3:38.39 | 1999 |
| 10. Cunningham, Caldwell, Seymour, Odiong | 3:38.77 | 2020 |
| | | |
| ADE'A | | |



| DI | DISTANCE MEDLEY | | | | |
|----|---------------------------------------|-----------|------|--|--|
| 1. | Churchill,Odiong, Abbes, Skyring | 10:57.24 | 2021 | | |
| 2. | Winslow, Watson, Peel, Quigley | 10:57.41+ | 2013 | | |
| 3. | Parry, Watson, Peel, Quigley | 11:00.78 | 2013 | | |
| 4. | Hall, Ichite, Peel, Quigley | 11:01.59 | 2014 | | |
| 5. | Jarvis, Swanepoel, Over, Quigley | 11:04.53 | 2015 | | |
| 6. | Brooks, Pierce, Worden, Winslow | 11:08.17 | 2012 | | |
| 7. | Peel, Swanepoel, Over, Quigley | 11:09.82 | 2015 | | |
| 8. | England, Batchelor, Willemse, Kuijken | 11:11.03 | 2008 | | |
| 9. | Snow, Smith, Willemse, Kuijken | 11:12.96 | 2009 | | |
| 10 | . Skyring, Caldwell, Harris, Mircheva | 11:13.05 | 2019 | | |
| | | | | | |
| | | | | | |

KEY

- ! ACC Record
- + ACC Championship & ACC Record
- % ACC Championship Meet Record

c - converted time using USTFCCCA standardized track event conversion factors chart

- a performance came at altitude
- ^ performance contested in Imperial measurement

BOLD - on current roster

Updated through April 26, 2022

Men's Outdoor All-Time Top 10



| TU | U MIETERS | | |
|-----|------------------|--------|--------|
| 1. | Ngoni Makusha | 9.89 | 2011*^ |
| 2. | Walter Dix | 9.91 | 2008 |
| 3. | Jo'Vaughn Martin | 9.94 | 2021 |
| 4. | Kemar Hyman | 9.95 | 2012 |
| 5. | Dentarius Locke | 9.96 | 2013 |
| 6. | Andre Ewers | 9.98 | 2018 |
| 7. | Kone Ismael | 9.98 | 2023 |
| 8. | Maurice Mitchell | 10.00 | 2011 |
| 9. | Bryand Rincher | 10.06 | 2019 |
| 10. | Kendal Williams | 10.07 | 2015 |
| | Mike Roberson | 10.07a | 1979 |
| | Amir Willis | 10.07 | 2023 |
| | | | |



| 800 METERS | | | |
|-----------------------------------|---------|------|--|
| 1. Tom Lancashire | 1:45.76 | 2006 | |
| Ocky Clark | 1:46.19 | 1986 | |
| Phillip Role | 1:46.58 | 1981 | |
| 4. Palmer Simmons | 1:47.30 | 1980 | |
| Rob Circelli | 1:47.42 | 1991 | |
| 6. Mark Grey | 1:47.89 | 1994 | |
| Otniel Teixeira | 1:48.03 | 2016 | |
| Tim Middlekoop | 1:48.06 | 1994 | |
| 9. Darrin Gibson | 1:48.08 | 2012 | |
| 10. George Gardner | 1:48.37 | 1986 | |



| | | Thoto by | ocore ocura |
|-----|--------------------|----------|-------------|
| 5,0 | IOO METERS | | |
| 1. | Ahmed Muhumed | 13:26.11 | 2022 |
| 2. | Adriaan Wildschutt | 13:28.03 | 2022 |
| 3. | Ciaran O'Lionaird | 13:33.64 | 2011 |
| 4. | David Mullarkey | 13:37:88 | 2023 |
| 5. | Breandan O Neill | 13:41.56 | 2012 |
| 6. | Andrew Lemoncello | 13:45.69 | 2006 |
| 7. | Joep Tigchelaar | 13:46.01 | 2004 |
| 8. | Mike Fout | 13:46.19 | 2011 |
| 9. | David Forrester | 13:47.60 | 2011 |
| 10. | Herb Willis | 13:53.26 | 1982 |
| | | | |



| 20 | O METERS |
|----|------------|
| 1 | Walter Div |

| 1. | Walter Dix | 19.69 | 2007^ |
|-----|------------------|-------|-------|
| 2. | Mike Roberson | 20.08 | 1980 |
| 3. | Brian Dzingai | 20.12 | 2004 |
| 4. | Maurice Mitchell | 20.13 | 2012 |
| 5. | Andre Ewers | 20.14 | 2019 |
| 6. | Jo'Vaughn Martin | 20.22 | 2021 |
| 7. | Charles Clark | 20.22 | 2008 |
| 8. | Kendal Williams | 20.26 | 2015 |
| 9. | Amir Willis | 20.29 | 2023 |
| 10. | Kasaun James | 20.36 | 2021 |
| ^ C | ollegiate record | | |



| 40 | 400 METERS | | | | |
|----|------------------|--------|------|--|--|
| 1. | Ricardo Chambers | 44.62 | 2007 | | |
| 2. | Jonathan Borlee | 44.78 | 2009 | | |
| 3. | Kevin Borlee | 45.01 | 2010 | | |
| 4. | Walter McCoy | 45.16a | 1979 | | |
| 5. | James Harris | 45.23 | 2013 | | |
| 6. | Charles Clark | 45.30 | 2008 | | |
| 7. | Michael Cherry | 45.37 | 2014 | | |
| 8. | Brandon O'Connor | 45.51 | 2011 | | |
| 9. | DaeQwan Butler | 45.55 | 2022 | | |
| | Michael Jennings | 45.55 | 2001 | | |



| 150 | 1500 METERS | | | | |
|-----|------------------------|---------|------|--|--|
| 1. | Ciaran O'Lionaird | 3:34.46 | 2011 | | |
| 2. | Kasey Knevelbaard | 3:38.07 | 2021 | | |
| 3. | Tom Lancashire | 3:38.92 | 2005 | | |
| 4. | David Forrester | 3:41.44 | 2012 | | |
| 5. | Zak Seddon | 3:42.02 | 2015 | | |
| 6. | Sam Field | 3:42.39 | 2021 | | |
| 7. | Ahmed Muhumed | 3:42.46 | 2021 | | |
| 8. | Ocky Clark | 3:43.02 | 1986 | | |
| 9. | Maarten van den Heuvel | 3:43.10 | 2002 | | |
| 10. | David Mullarkey | 3:43:56 | 2023 | | |



3,000 STEEPLECHASE

| 1. | Andrew Lemoncello | 8:23.74 | 2007 |
|-----|-------------------|---------|------|
| 2. | Luke Gunn | 8:28.48 | 2008 |
| 3. | Zak Seddon | 8:33.09 | 2016 |
| 4. | Mark Buckingham | 8:49.23 | 2008 |
| 5. | Matthew Owens | 8:51.40 | 2022 |
| 6. | Bobby James | 8:52.70 | 1976 |
| 7. | Doug Overfelt | 8:53.39 | 1981 |
| 8. | Michael Hall | 8:55.57 | 2019 |
| 9. | Jacob Hoesly | 8:58.52 | 1987 |
| 10. | Ronnie Treadway | 8:59.34 | 1984 |
| | | | |



| 10 | 10,000 METERS | | | | |
|-----|--------------------|----------|------|--|--|
| 1. | Adriaan Wildschutt | 27:38.54 | 2022 | | |
| 2. | Andrew Lemoncello | 28:28.04 | 2007 | | |
| 3. | Ciaran O'Lionaird | 28:32.30 | 2011 | | |
| 4. | Joep Tigchelaar | 28:33.81 | 2003 | | |
| 5. | Mike Fout | 28:34.50 | 2011 | | |
| 6. | Ahmed Muhumed | 28:48.69 | 2022 | | |
| 7. | Ken Misner | 28:55.34 | 1971 | | |
| 8. | Breandan O Neill | 28:57.44 | 2013 | | |
| 9. | Herb Willis | 28:58.74 | 1982 | | |
| 10. | Caleb Pottorff | 29:09.80 | 2022 | | |



| 110 | 110 METER HURDLES | | | |
|-----|--------------------|-------|------|--|
| 1. | Trey Cunningham | 13.00 | 2022 | |
| 2. | Arthur Blake | 13.27 | 1987 | |
| 3. | Drew Brunson | 13.30 | 2008 | |
| 4. | Phillip Riley | 13.39 | 1996 | |
| 5. | Mike Roberson | 13.64 | 1977 | |
| | Danny Smith | 13.64 | 1974 | |
| 7. | Marcus Dixon | 13.65 | 1993 | |
| 8. | Rodney Lawson | 13.68 | 1989 | |
| 9. | Gonzalo Barroilhet | 13.72 | 2008 | |
| 10. | Leander McKenzie | 13.81 | 1984 | |

Men's Outdoor All-Time Top 10



400 METER HURDLES

| • | | |
|---------------------|---|---|
| John Rothell | 49.15 | 1995 |
| Leander McKenzie | 49.33 | 1985 |
| lain Harnden | 49.68 | 2000 |
| James Rivera | 49.98 | 2023 |
| Javier Garcia-Tunon | 49.99 | 2009 |
| Mike Kelly | 50.04 | 1969 |
| Matt Mason | 50.16 | 2001 |
| Elliot Wood | 50.30 | 2006 |
| John Citron | 50.48 | 1979 |
| Danyne Brown | 50.60 | 2003 |
| | Leander McKenzie lain Harnden James Rivera Javier Garcia-Tunon Mike Kelly Matt Mason Elliot Wood John Citron | Leander McKenzie 49.33 lain Hamden 49.68 James Rivera 49.98 Javier Garcia-Tunon 49.99 Mike Kelly 50.04 Matt Mason 50.16 Elliot Wood 50.30 John Citron 50.48 |



| | | | A Distance of the second se |
|-----|--------------------|------|---|
| DE | CATHLON | | |
| 1. | Gonzalo Barroilhet | 8065 | 2012 |
| 2. | Rohn Stark | 7612 | 1981 |
| 3. | Darius Jones | 7269 | 1999 |
| 4. | Tom Reither | 7193 | 1985 |
| 5. | Dante Newberg | 7113 | 2017 |
| 6. | Riley Ott | 7105 | 2022 |
| 7. | Dore Louis | 6848 | 1998 |
| 8. | Charlie Galloway | 6829 | 1971 |
| 9. | Mark Nugen | 6800 | 1980 |
| 10. | Lenx Jackson | 6792 | 1984 |
| | | | |



LONG JUMP

| 1. | Ngoni Makusha | 8.40m | 27-6.75 | 2011 |
|-----|----------------|-------|----------|------|
| 2. | Stefan Brits | 8.22m | 26-11.75 | 2016 |
| 3. | Jeremiah Davis | 8.19m | 26-10.5 | 2023 |
| 4. | Isaac Grimes | 8.07m | 26-5.75 | 2021 |
| 5. | Brian Chibudu | 8.05m | 26-5 | 2009 |
| 6. | Fabian Edoki | 8.01m | 26-3.5 | 2021 |
| 7. | Marlon Woods | 7.99m | 26-2.75 | 2010 |
| 8. | Jalen Ramsey | 7.96m | 26-1.5 | 2015 |
| 9. | Joe Allen | 7.94m | 26-0.5 | 2001 |
| 10. | Mark Freeman | 7.91m | 25-11.5 | 1983 |
| | | | | |



| TR] | TRIPLE JUMP | | | | | | |
|------|----------------|--------|---------|------|--|--|--|
| 1. | Armani Wallace | 16.99m | 55-9 | 2019 | | | |
| 2. | Jeremiah Davis | 16.78m | 550.75 | 2023 | | | |
| 3. | Rafeeq Curry | 16.70m | 54-9.5 | 2006 | | | |
| 4. | Jonathan Reid | 16.63m | 54-6.75 | 2015 | | | |
| 5. | Kelsey Nash | 16.61m | 54-6 | 1992 | | | |
| 6. | Ray Taylor | 16.53m | 54-2.75 | 2008 | | | |
| 7. | Leon Hutchins | 16.52m | 54-2.25 | 1982 | | | |
| 8. | Phillip Young | 16.30m | 53-5.75 | 2012 | | | |
| 9. | Mario Lowe | 16.15m | 53-0 | 2002 | | | |
| 10. | Andy Latimer | 16.04m | 52-7.5 | 1985 | | | |
| Lan. | | | | | | | |



HIGH JUMP

| 1. | Kevin Crist | 2.28m | 7-5.75 | 1993 |
|-----|-------------------|-------|--------|------|
| 2. | Jordan Wesner | 2.27m | 7-5.25 | 2021 |
| 3. | Shawn Brown | 2.25m | 7-4.5 | 2001 |
| 4. | James Harris | 2.24m | 7-4.25 | 2013 |
| | Kenny Smith | 2.24m | 7-4.25 | 1984 |
| 6. | Ed'Ricus Williams | 2.22m | 7-3.25 | 2017 |
| 7. | Corion Knight | 2.21m | 7-3 | 2018 |
| 8. | Christian Bland | 2.19m | 7-2.25 | 2002 |
| 9. | Darrell Wills | 2.19m | 7-2.25 | 1986 |
| 10. | Tom Stitt | 2.18m | 7-2 | 1987 |
| | Larry Sayers | 2.18m | 7-2 | 1980 |
| | | | | |



| SH | DT PUT | | | |
|-----|-----------------|--------|---------|------|
| 1. | Garrett Johnson | 20.84m | 68-4.5 | 2006 |
| 2. | Austin Droogsma | 20.32m | 66-8 | 2018 |
| 3. | Dorian Scott | 20.21m | 66-3.75 | 2005 |
| 4. | Sanjae Lawrence | 18.95m | 62-2.25 | 2019 |
| 5. | Michael Putman | 18.90m | 62-0.25 | 2011 |
| 6. | Ben Bonhurst | 18.49m | 60-8 | 2015 |
| 7. | Mike Bell | 18.43m | 60-5.75 | 1987 |
| 8. | Ken Lanier | 18,34m | 60-2 | 1979 |
| 9. | Milton Ingraham | 18.30m | 60-0.5 | 2021 |
| 10. | Al Williams | 18.24m | 59-10 | 1963 |
| | | | | |



| DIS | SCUS | | | |
|-----|------------------|--------|--------|------|
| 1. | Bradley Cooper | 64.78m | 212-6 | 1979 |
| 2. | Milton Ingraham | 62.13m | 203-10 | 2023 |
| 3. | Garrett Johnson | 60.77m | 199-4 | 2005 |
| 4. | Emmanuel Onyia | 60.34m | 197-11 | 2017 |
| 5. | Michael Putman | 57.96m | 190-2 | 2011 |
| 6. | Austin Droogsma | 57.13m | 187-5 | 2018 |
| 7. | Harry Glenn | 56.67m | 186-0 | 1981 |
| 8. | Jeff Pelage | 56.19m | 184-4 | 2013 |
| 9. | Jody Lawrence | 55.58m | 182-4 | 1999 |
| 10. | Chadrick DaCosta | 54.99m | 180-5 | 2014 |



| ΗΔ | MMER | | | |
|-----|------------------|--------|--------|------|
| 1. | Horatio Garcia | 65.80m | 215-10 | 1987 |
| | | | | |
| 2. | Brandon Tirado | 64.80m | 212-7 | 2019 |
| 3. | Markindey Sineus | 64.08m | 210-3 | 2015 |
| 4. | Andrew Diakos | 61.07m | 200-4 | 2005 |
| 5. | B.J. Linnenbrink | 59.48m | 195-2 | 2002 |
| 6. | Travis Whitfield | 59.33m | 194-8 | 2010 |
| 7. | Matt Wernke | 58.75m | 192-9 | 2008 |
| 8. | Mark Sleeman | 58.62m | 192-4 | 1987 |
| 9. | Josh Bowling | 57.22m | 187-9 | 2002 |
| 10. | Jody Lawrence | 57.04m | 187-2 | 1999 |



| JA\ | /ELIN | | | |
|-----|--------------------|--------|--------|------|
| 1. | Morne Moolman | 75.17m | 246-7 | 2013 |
| 2. | Lou Angelo | 71.28m | 233-10 | 1994 |
| 3. | Justin Johnson | 70.96m | 232-10 | 1997 |
| 4. | Tom Fetters | 70.23m | 230-5 | 1989 |
| 5. | Bryan Howard | 65.04m | 213-4 | 2010 |
| 6. | Garrett Singletary | 64.32m | 211-0 | 2015 |
| 7. | Gabe Arola | 64.26m | 210-10 | 1997 |
| 8. | Greg Jack | 64.22m | 210-8 | 1996 |
| 9. | Dore Lewis | 62.70m | 205-8 | 1997 |
| 10. | Pelle Rietveld | 61.80m | 202-9 | 2009 |

Men's Outdoor All-Time Top 10



| PULE VAULI | | | | |
|------------|--------------------|-------|----------|------|
| 1. | Jeff Bray | 5.65m | 18-6.5 | 1992 |
| 2. | Larry Carr | 5.51m | 18-1 | 1989 |
| 3. | Gonzalo Barroilhet | 5.45m | 17-10.75 | 2012 |
| 4. | Andrew LaHaye | 5.40m | 17-8.5 | 2012 |
| 5. | Tom Riether | 5.34m | 17-6 | 1986 |
| 6. | Jeff Atkinson | 5.25m | 17-2.75 | 2002 |
| | Matt Hurley | 5.25m | 17-2.75 | 2007 |
| 8. | Drew Marcello | 5.21m | 17-1 | 2013 |
| | Phares Rolle | 5.21m | 17-1 | 1976 |
| 10. | Jason Dean | 5.20m | 17-0.75 | 1999 |
| | | | | |



| 4x. | LUUIVI RELAY | | |
|-----|--|-------|------|
| 1. | Rincher, Matherson, Timpson, Ewers | 38.08 | 2019 |
| 2. | Banks, Willis, Swint, Martin | 38.51 | 2022 |
| 3. | Hyman, Williams, Mitchell, Newbold | 38.57 | 2012 |
| 4. | Bolden, Garvin, Dix, Clark | 38.60 | 2007 |
| | Banks, James, Swint, Martin | 38.60 | 2021 |
| 5. | Banks. Kone, Willis, Feagin | 38.74 | 2023 |
| 6. | Hyman, Makusha, Mitchell, Byram | 38.75 | 2011 |
| | Garvin, Byram, Mitchell, Clark | 38.75 | 2009 |
| 8. | Hyman, Williams, Mitchell, Showler-Davis | 38.81 | 2012 |
| 9. | Collier, Willis, Swint, Martin | 38.88 | 2022 |
| 10. | Bolden, Wright, Garvin, Nabe | 38.90 | 2006 |
| | | | |



4x400M RELAY

| | TOONI NELAT | | |
|-----|--|---------|------|
| 1. | Williams, K. Borlee, Clark, J. Borlee | 2:59.99 | 2009 |
| 2. | Williams, K. Borlee, O'Connor, J. Borlee | 3:01.54 | 2009 |
| 3. | Williams, McKenzie, Waddell, Johnson | 3:03.78 | 1986 |
| 4. | Nelson, Ross, McCoy, Simmons | 3:04.29 | 1980 |
| | Collier, Cogdell, Martin, Butler | 3:04.29 | 2021 |
| 5. | McKenzie, Washington, Gordon, Johnson | 3:04.33 | 1980 |
| 6. | Washington, Gordon, McKenzie, Johnson | 3:04.56 | 1985 |
| 7. | Taylor, Nelson, Rolle, McCoy | 3:04.66 | 1981 |
| 8. | Collier, Watkins, Rivera, Butler | 3:04.74 | 2022 |
| 9. | Russell, Cherry, Teixeira, Harris | 3:04.95 | 2014 |
| 10. | Taylor, Nelson, Brown, McCoy | 3:05.14 | 1981 |
| | | | |

Women's Outdoor All-Time Top 10



| 100 | IMETERS | | |
|-----|-------------------|-------|---------|
| 1. | Edidiong Odiong | 11.05 | 2022 |
| 2. | Dajaz DeFrand | 11.05 | 2023 |
| 3. | Ka'Tia Seymour | 11.11 | 2019 |
| 4. | Jayla Kirkland | 11.12 | 2021 |
| 5. | Michelle Finn | 11.20 | 1986 |
| 6. | Brenda Cliette | 11.23 | 1984 |
| 7. | Shauna Helps | 11.26 | 2017/18 |
| 8. | Randy Givens | 11.27 | 1984 |
| 9. | Shian Hyde | 11.28 | 2021 |
| 10. | Marecia Pemberton | 11.29 | 2010 |
| | | | |



| 400 | J IVIE I EKJ | | |
|-----|-------------------|-------|------|
| 1. | Marita Payne | 49.91 | 1984 |
| 2. | Kala Funderburk | 51.09 | 2015 |
| 3. | Sheryl Covington | 51.85 | 1994 |
| 4. | Brenda Cliette | 51.92 | 1984 |
| 5. | Samantha George | 51.98 | 1999 |
| 6. | Shaquania Dorsett | 52.13 | 2017 |
| 7. | Sophia Danvers | 52.18 | 1997 |
| 8. | Janet Davis | 52.37 | 1987 |
| 9. | Kim Batten | 52.53 | 1991 |
| 10. | Angela Wright | 52.61 | 1982 |
| | | | |



| 150 | IO METERS | | |
|-----|-----------------|---------|------|
| 1. | Susan Kuijken | 4:05.86 | 2009 |
| 2. | Hannah England | 4:06.19 | 2008 |
| 3. | Maudie Skyring | 4:09.83 | 2022 |
| 4. | Linden Hall | 4:10.41 | 2015 |
| 5. | Amanda Winslow | 4:10.79 | 2013 |
| 6. | Colleen Quigley | 4:11.61 | 2015 |
| 7. | Violah Lagat | 4:13.30 | 2012 |
| 8. | Hannah Brooks | 4:14.01 | 2012 |
| 9. | Pilar McShine | 4:14.20 | 2010 |
| 10. | Georgia Peel | 4:14.40 | 2013 |



| 200 | 200 METERS | | | |
|-----|-----------------|-------|------|--|
| 1. | Randy Givens | 22.31 | 1983 | |
| 2. | Ka'Tia Seymour | 22.55 | 2019 | |
| 3. | Edidiong Odiong | 22.64 | 2022 | |
| 4. | Dajaz DeFrand | 22.67 | 2023 | |
| 5. | Marita Payne | 22.62 | 1983 | |
| 6. | Michelle Finn | 22.77 | 1986 | |
| 7. | Jayla Kirkland | 22.78 | 2021 | |
| 8. | Brenda Cliette | 22.81 | 1984 | |
| | Teona Rodgers | 22.81 | 2010 | |
| 9. | Candyce McGrone | 22.84 | 2010 | |
| 10. | Shauna Helps | 22.97 | 2018 | |



| 80 | D METERS | |
|-----|--------------------|---------|
| 1. | Laura Gerber | 2:01.39 |
| 2. | Susan Kuijken | 2:02.24 |
| 3. | Hannah England | 2:02.48 |
| 4. | Pilar McShine | 2:02.89 |
| 5. | Ruby Stauber | 2:03.54 |
| | Erica Shepard | 2:03.54 |
| 7. | Violah Lagat | 2:04.79 |
| 8. | Hannah Brooks | 2:04.88 |
| 9. | Ovrill Dwyer-Brown | 2:04.90 |
| 10. | Sydnee Över | 2:04.92 |
| | | |



| 300 | DO METERS | | |
|-----|-----------------|----------|------|
| 1. | Colleen Quigley | 9:24.92 | 2015 |
| 2. | Pippa Woolven | 9:47.97 | 2014 |
| 3. | Barbara Parker | 9:48.82 | 2007 |
| 4. | Astrid Leutert | 9:52.15 | 2012 |
| 5. | Lydia Willemse | 10:05.36 | 2009 |
| 6. | Bridget Blake | 10:07.87 | 2016 |
| 7. | Helen Hofstede | 10:09.90 | 2004 |
| 8. | Chelsi Woodruff | 10:13.69 | 2015 |
| 9. | Jennifer Dunn | 10:14.58 | 2010 |
| 10. | Evie McIver | 10:29.50 | 2023 |

Women's Outdoor All-Time Top 10



| 5,000 M | NETERS |
|---------|---------------|
|---------|---------------|

| J,U | UU IVIE I EKƏ | | |
|-----|------------------|----------|------|
| 1. | Lauren Ryan | 15:30.30 | 2022 |
| 2. | Alyson Churchill | 15:33.83 | 2023 |
| 3. | Vicky Gill | 15:42.40 | 2003 |
| 4. | Militsa Mircheva | 15:45.97 | 2019 |
| 5. | Kayleigh Tyerman | 15:49.07 | 2013 |
| 6. | Amanda Winslow | 15:54.66 | 2013 |
| 7. | Maudie Skyring | 15:58.70 | 2021 |
| 8. | Colleen Quigley | 15:58.90 | 2013 |
| 9. | Astrid Leutert | 16:09.51 | 2012 |
| 10. | Amanda Beach | 16:09.70 | 2022 |
| | | | |



| 40 | 400 METER HURDLES | | | |
|----|--------------------|-------|--|--|
| 1. | Kim Batten | 53.98 | | |
| 2. | Sage Watson | 55.97 | | |
| 3. | Tonja Brown | 56.46 | | |
| 4. | Angela Wright | 56.74 | | |
| 5. | Ovrill Dwyer-Brown | 56.94 | | |
| 6. | Alexandra Webster | 56.96 | | |
| 7. | Rikke Ronholt | 57.30 | | |
| 8. | Radhiya Teagle | 57.72 | | |
| q | LaKendra McColumn | 57 85 | | |



| THEF | TATHLON | | |
|------|--------------------------|------|------|
| 1. | Grete Sadeiko | 5813 | 2015 |
| 2. | Melissa-Maree Farrington | 5735 | 2016 |
| 3. | Carmelia Shivers | 5410 | 1991 |
| 4. | Deanna Lane | 5391 | 2005 |
| 5. | Chinette Johnson | 5262 | 2000 |
| 6. | Kim Stephens | 5251 | 1991 |
| 7. | Candi Odom | 4911 | 1991 |
| 8. | Latoshia Crews | 4900 | 1985 |
| 9. | Ella Madson | 4773 | 2023 |
| 10. | Heather LeBlanc | 4775 | 2005 |
| | | | |



| LON | IG JUMP | | | |
|-----|--------------------|-------|---------|------|
| 1. | Esmeralda Garcia | 6.59m | 21-7.5 | 1986 |
| 2. | Trinette Johnson | 6.55m | 21-6 | 1993 |
| 3. | Der'Renae Freeman | 6.54m | 21-5.5 | 2016 |
| 4. | Jogaile Petrokaite | 6.50m | 21-4 | 2016 |
| 5. | Rougui Sow | 6.49m | 21-3.5 | 2019 |
| 6. | Kim Jones | 6.46m | 21-2.5 | 2003 |
| 7. | Alonie Sutton | 6.43m | 21-1.25 | 2021 |
| | Amy Harris | 6.43m | 21-1.25 | 2012 |
| 9. | Kimberly Williams | 6.42m | 21-0.5 | 2011 |
| 10. | Kim Batten | 6.32m | 20-9 | 1988 |



| TRI | PLE JUMP | | | |
|-----|-------------------|--------|----------|------|
| 1. | Kimberly Williams | 14.25m | 46-9 | 2011 |
| 2. | Ruta Lasmane | 14.20m | 46-7.25 | 2021 |
| 3. | Teresa Bundy | 13.75m | 45-3 | 2002 |
| 4. | Esmeralda Garcia | 13.68m | 44-10.75 | 1986 |
| 5. | Michelle Jenije | 13.59m | 44-7 | 2012 |
| 6. | Latoya LaGree | 13.44m | 44-1.25 | 2006 |
| 7. | Alonie Sutton | 13.17m | 43-2.5 | 2021 |
| 8. | Alyce Williams | 13.25m | 43-8.75 | 2006 |
| 9 | Tiara Swanagan | 13.21m | 43-4.25 | 2008 |
| 10. | Kayla Pinkard | 13.74 | 41-9.75 | 2023 |
| | a second | - | SAG | |



| ł | HIC | SH JUMP | | | |
|---|-----|-------------------|--------|---------|------|
| 1 | 1. | Wendy Markham | 1.87m | 6-1.75 | 1983 |
| | | Holly Kelly | 1.87m | 6-1.75 | 1991 |
| 3 | 3. | Indianne Henry | 1.84m | 6-0.25 | 1993 |
| 4 | 4. | Eleonora Omoregie | 1.82m | 5-11.5 | 2017 |
| 5 | 5. | Stacy Taylor | 1.80m | 5-10.75 | 2002 |
| 6 | б. | Christine Daniels | 1.78m | 5-10 | 1997 |
| 7 | 7. | Grete Sadeiko | 1.76m | 5-9.25 | 2015 |
| 8 | З. | Carmelia Shivers | 1.75m^ | 5-9 | 1990 |
| 9 | 9. | Kayla Maczuga | 1.75m | 5-8.75 | 2019 |
| | | Kiara Wright | 1.75m | 5-8.75 | 2016 |
| | | Michaela Steele | 1.75m | 5-8.75 | 1999 |

^ - 5-9 was clearance mark; no metric equivalent



| SHI | DT PUT | | | |
|-----|----------------------|--------|----------|------|
| 1. | Gleneve Grange | 17.29m | 56-8.75 | 2017 |
| 2. | leva Zarankaite | 16.58m | 54-4.75 | 2018 |
| 3. | Caisa-Marie Lindfors | 16.51m | 54-2 | 2023 |
| 4. | Chelsea Whalen | 16.45m | 53-11.75 | 2013 |
| 5. | Amani Heaven | 16.35m | 53-7.75 | 2022 |
| 6. | Allyn Laughlin | 16.17m | 53-0.75 | 2009 |
| 7. | Sarah Reed | 16.16m | 53-0 | 2007 |
| 8. | Lakitta Johnson | 16.04m | 52-7.5 | 2014 |
| 9. | Kamorean Hayes | 15.90m | 52-2 | 2009 |
| 10. | Shannon Cook | 15.80m | 51-10 | 1997 |



| 10,0 | 10,000 METERS | | | | | |
|------|----------------------|----------|------|--|--|--|
| 1. | Militsa Mircheva | 32:30.07 | 2019 | | | |
| 2. | Vicky Gill | 32:48.63 | 2004 | | | |
| 3. | Lauren Ryan | 32:56.53 | 2022 | | | |
| 4. | Hannah Walker | 32:56.90 | 2014 | | | |
| 5. | Kayleigh Tyerman | 33:20.74 | 2013 | | | |
| 6. | Pasca Cheruiyot | 33:23.63 | 2010 | | | |
| 7. | Elizabeth Funderburk | 33:31.05 | 2019 | | | |
| 8. | Amanda Beach | 33:40.08 | 2022 | | | |
| 9. | Rachel Evjen | 34:01.41 | 2004 | | | |
| 10. | Rebecca Clark | 34:13.93 | 2022 | | | |



| 100 | ME | TER | HURDLES |
|-----|----|-----|---------|
| | | | |

| 1. | Cortney Jones | 12.72 | 2019 |
|-----|---------------------|-------|------|
| 2. | Anne Zagre | 12.83 | 2014 |
| 3. | Peta-Gay Williams | 12.96 | 2017 |
| 4. | Nicole Setterington | 12.98 | 2016 |
| 5. | Alexandra Webster | 13.00 | 2023 |
| 6. | Meme Jean | 13.01 | 2016 |
| 7. | Kim Batten | 13.06 | 1991 |
| 8. | Kim Jones | 13.09 | 2003 |
| 9. | Teona Rodgers | 13.25 | 2011 |
| 10. | Deanna Lane | 13.34 | 2005 |
| | | | |

Women's Outdoor All-Time Top 10



| DIS | CUS | | | |
|-----|----------------------|--------|--------|------|
| 1. | Kellion Knibb | 62.73m | 205-9 | 2017 |
| 2. | Shanice Love | 62.69m | 205-8 | 2019 |
| 3. | Caisa-Marie Lindfors | 60.80m | 199.6 | 2023 |
| 4. | leva Zarankaite | 57.15m | 187-6 | 2018 |
| 5. | Gleneve Grange | 57.02m | 187-1 | 2017 |
| 6. | Sasha-Ann Lebert | 55.65m | 182-7 | 2016 |
| 7. | Makiba Batten | 55.22m | 181-2 | 2003 |
| 8. | Amani Heaven | 54.41m | 178-6 | 2022 |
| 9. | Kamorean Hayes | 49.97m | 163-11 | 2009 |
| 10. | Lindsey Nelson | 49.75m | 163-3 | 2005 |



| 1. | Veronika Kanuchova | 67.37m | 221-0 | 2019 |
|-----|-----------------------|--------|--------|------|
| 2. | Nadia Maffo | 64.53m | 211-8 | 2019 |
| 3. | Katja Vangsnes | 62.51m | 205-1 | 2016 |
| 4. | Megan Cook | 61.25m | 200-11 | 2022 |
| 5. | LaKeisha Mose | 57.22m | 187-9 | 2000 |
| 6. | Briana Cherry-Bronson | 54.57m | 179-0 | 2014 |
| 7. | Sarah Reed | 54.46m | 178-8 | 2007 |
| 8. | Sara White | 52.64m | 172-8 | 2001 |
| 9. | Amanda Kinney | 51.20m | 167-11 | 2003 |
| 10. | Shanea Rufus | 50.86m | 166-10 | 2012 |



POLE VAULT

| 1. | Lacy Janson | 4.58m | 15-0.25 | 2006 |
|-----|----------------|-------|---------|------|
| 2. | Karly Jackson | 4.11m | 13-5.75 | 2015 |
| 3. | Liz Mabry | 4.06m | 13-3.75 | 2011 |
| 4. | Hannah Acton | 4.05m | 13-3.5 | 2015 |
| 5. | Nicole Breske | 4.02m | 13-2.25 | 2017 |
| 6. | Lauren Giffin | 3.95m | 12-11.5 | 2011 |
| 7. | Callie Giffin | 3.90m | 12-9.5 | 2010 |
| | Jazmyn Dennis | 3.90m | 12-9.5 | 2021 |
| 9. | Megan Robbins | 3.87m | 12-8.5 | 2001 |
| 10. | Lindsay Osborn | 3.86m | 12-8 | 2001 |
| | | | | |



| JAV | JAVELIN | | | | |
|-----|------------------|--------|--------|------|--|
| 1. | Sara Zabarino | 55.66m | 182-7 | 2022 | |
| 2. | Lauri Paredes | 55.59m | 182-4 | 2018 | |
| 3. | Kelechi Nwanaga | 55.06m | 180-8 | 2022 | |
| 4. | Kari Keith | 53.30m | 174-10 | 1990 | |
| 5. | Stella Weinberg | 52.45 | 172.1 | 2023 | |
| 6. | Chelsea Whalen | 52.08m | 170-10 | 2013 | |
| 7. | Cheryl Coker | 50.90m | 167-0 | 1985 | |
| 8. | Nancy Townsend | 47.18m | 154-9 | 1980 | |
| 9. | Karen Radenmeyer | 48.89m | 153-10 | 2002 | |
| 10. | Shannon Steele | 45.82m | 150-4 | 2000 | |



| 1. | wilght, Fayne, Ollette, Givens | 42.94 | 1903 |
|-----|--------------------------------------|-----------|------|
| 2. | Hyde, Kirkland, K. Seymour, Odiong | 42.99 | 2021 |
| 3. | Davis, Kirkland, Helps, Seymour | 43.13 | 2019 |
| 4. | Odiong, Toombs, K. Seymour, A. Seymo | our 43.16 | 2022 |
| 5. | Levy, Thompson, Davis, Finn | 43.19 | 1987 |
| 6. | Kirkland, Helps, Jones, Seymour | 43.33 | 2018 |
| | Marcus, McGrone, Jeffrey, Rodgers | 43.33 | 2009 |
| 8. | Davis, Seymour, Jones, Kirkland | 43.38 | 2019 |
| 9. | Finn, Payne, Cliette, Givens | 43.54 | 1984 |
| 10. | Harris, Pemberton, Simpson, St.Louis | 43.65 | 2011 |



4x400M RELAY

| 1. | Davis, Cliette, Givens, Payne | 3:27.72 | 1984 |
|-----|---------------------------------------|---------|------|
| 2. | Givens, Cliette, Wright, Payne | 3:28.46 | 1983 |
| 3. | Wright, Dwyer-Brown, Givens, Payne | 3:28.70 | 1982 |
| 4. | Davis, Cliette, Givens, Payne | 3:28.93 | 1984 |
| 5. | Ichite, Watson, Swanepoel, Funderburk | 3:29.85 | 2015 |
| 6. | Danvers, Edwards, Embon, Ronholt | 3:30.17 | 1997 |
| 7. | Batchelor, Pettus, Smith, Williams | 3:31.12 | 2007 |
| 8. | Danvers, Embon, Shepard, Edwards | 3:31.18 | 1996 |
| 9. | Williams, Pettus, Batchelor, Niako | 3:31.43 | 2006 |
| 10. | Embon, Edwards, Shepard, Ronholt | 3:31.92 | 1997 |
| | | | |

Bold - current member of the team

Updated through 2022

c - converted time using USTFCCCA standardized track event conversion factors chart a - performance came at altitude ^ - performance contested in Imperial measurement





Our House: Home of Champions

Amidst the pines at the northernmost end of the campus' athletic facilities, sits picturesque Mike Long Track. Widely recognized as one of the best facilities in the South, the track remains in the same place it has called home since 1957, making it the longest-tenured home among current FSU athletic facilities.

There is nothing antique, however, about the facilities' amenities, which are befitting of the perennially powerful Florida State track & field program.

Prior to the start of the 2024 season, the 400-meter track and its runways were completely resurfaced with Olypmic-caliber BSS 2000 Performance Series surface, including a renewed asphalt base and it features a force-reduction lay of high performance butyl rummer and full depth color polyurethane, finished with a Hobart surface.

In 2018 FSU cut the ribbon on an 18,000-square foot expansion project, for what is now

called the McIntosh Building. Dedicated on Oct. 28, 2008, the Seminoles' two-story, 22,000-square foot home includes offices, conference rooms, room for support facilities and an expansive press box on the second floor.

Entering the building on the ground level, visitors step into an atrium which features a mural of some of the programs' all-time greats, as well as two large-screen TVs and trophy cases. The first floor also houses a state-of-the-art athletic training room, including a new hot/cold tub, training space, offices and all of the modern modalities needed to keep the Seminoles running, jumping and throwing. Athletes also have access to a lounge, which frequently serves as a study spot before and after practice.

In 2015, the first floor equipment room at the west end of the building was completely remodeled to meet the needs of a program which suits up more than 100 athletes each year between the men and women.







Mike Long Track



Among the many features within the McIntosh Building, are:

- Men's locker room with 50 full-length oak lockers
- · Women's locker room with 70 full-length oak lockers
- Student-athlete lounge that looks out over the track
- Medical preparation area with wet area, approximately 900 square feet

Six coaches' offices, a graduate assistant area, a conference room and a coaches' locker room on the second floor

• Existing building has been modified to have a press area/meet administration area (press box) on the second floor and a storage room and squad room and visiting medical area on the first floor

 Wireless Internet access in all areas and a two-story, vaulted entryway that display the rich tradition and history of the men's and women's track and field and cross country programs.

• All visitors to the track will enter through the Legends Plaza, erected to showcase the best and brightest of the programs' track & field history.

Mike Long Track's primary role is to serve as the training and competitive home to Seminoles, whose men won the 2006 and 2008 NCAA Championships, and whose women




have also claimed a pair of NCAA team titles. Each spring Florida State hosts as many as three events at its facility, kicking things off each March with the FSU Relays. That meet, which now includes an elite collegiate field as well as a high school meet drawing more than 2,000 athletes from multiple states, is one of the largest and most competitive in the South each year.


Named after FSU's first full-time head track & field head coach, the complex has attracted some of the top meets in the nation. Mike Long Track and the City of Tallahassee played host to the USA Track and Field National Junior Championships (1988), the AAU National Championships (1991), in addition to multiple local, regional and national competitions.

Florida State has also hosted the Atlantic Coast Conference Outdoor Track & Field Championships four times (1992, 2005, 2015, 2016). It was the host site for the 2008 NCAA East Regional Championships. Great Britain's Olympic team staged its training camp in Tallahassee and utilized the track prior to the 1996 Atlanta Games.

To this day it still serves as the training home of national and world class athletes - many of them former Seminole greats - who are competing post-collegiately under the guidance of members of the FSU staff.



Mike Long Track



Mike Long Track & Field Records

2008 2008

2021

1994 2008

1986

1982 1983

2019

1985

2008 1992 1997

1982

2008

1992 2009

2016

2021

2016

1987

Men's Records

| 100 Meters 200 Meters 400 Meters 800 Meters 1500 Meters 3000 Steeple | Travis Padgett, Clemson Walter Dix, Florida State Christopher Bailey, Tennessee Mark Everett, unattached Andrew Bumbalough, Georgetown Brian Abshire, Auburn | 9.96 20.10 45.25 1:46.24 3:40.22 8:26.46 42:45.20 |
|---|---|---|
| 5000 Meters 10,000 Meters | Barry Brown, Florida TC Jim Sapienza, Dartmouth | 13:45.20 29:06.56 |
| 4x100m Relay | Florida | 38.74 |
| , | (Ekevwo, Brown, Holloway, Clark) | |
| 4x400m Relay | Georgia Tech | 3:03.34 |
| | (Krehnbrink, Hind, Bernard, Armour) | |
| 110m Hurdles | Jason Richardson, South Carolina | 13.21 |
| 400m Hurdles | Derrick Adkins, Georgia Tech | 48.64 |
| High Jump | Cameron Wright, unattached | 2.30m/7-6 |
| Long Jump | Larry Myricks, unattached | 8.40/27-6.75 |
| Triple Jump | Rafeeg Curry, unattached | 17.23/56-6 |
| Pole Vault | Jeff Bray, Florida State | 5.65/18-6.5 |
| Shot Put | Dorian Scott, unattached | 21.45/70-4.5 |
| Discus | Curtis Thompson, Mississippi State | 81.03/265-10 |
| Javelin | Nils Fischer, Auburn | 73.69/241-9 |
| Hammer | Hilmar Orn Jonsson, Virginia | 71.52/234-7 |
| Decathlon | Gary Armstrong, unattached | 8,203 points |
| | | |

Left to right: With its own athletic training room and all of the necessary modalities in the McIntosh Building, FSU track & field and cross country athletes can easily be treated before or after practice. Fans entering Mike Long quickly recognize not only the beauty of the facility, but also the program's rich history as they stroll through brick-adorned plaza where record-holders, All-Americans, Hall of Fame inductees and national champions are properly recognized.





Women's Records

| 100 Meters | Porscha Lucas, Texas A&M | 11.20 | 2008 |
|---------------|----------------------------------|--------------|------|
| 200 Meters | Shakima Wimbley, Miami | 22.43 | 2015 |
| 400 Meters | Shakima Wimbley, Miami | 50.84 | 2015 |
| | Shana Cox, Penn State | 50.84 | 2008 |
| 800 Meters | Joetta Clark, unattached | 2:01.10 | 1996 |
| 1500 Meters | Megan Moye, NC State | 4:11.91 | 2016 |
| 3000 Steeple | Danielle Winslow, Boston College | 9:57.33 | 2016 |
| 5000 Meters | Breeda Dennehy, unattached | 15:54.00 | 2001 |
| 10,000 Meters | Margo Malone, Syracuse | 33:33.69 | 2015 |
| 4x100m Relay | Texas A&M | 43.18 | 2008 |
| | (Lucas, Facey, Adeoti, George) | | |
| 4x400m Relay | Penn State | 3:28.92 | 2008 |
| | (Blake, Barber, Hunter, Cox) | | |
| 100m Hurdles | Queen Harrison, Virginia Tech | 12.70 | 2008 |
| 400m Hurdles | Kim Batten, Florida State | 54.41 | 1996 |
| High Jump | Chaunte Howard, Ga. Tech | 1.95m/6-4.75 | 2005 |
| Long Jump | Esmeralda Garcia, Florida State | 6.57/21-6.75 | 1986 |
| Triple Jump | Kim Williams, unattached | 14.54/47-8.5 | 2021 |
| Pole Vault | Lacy Janson, Nike | 4.47/14-8 | 2010 |
| Shot Put | Mariam Kevkhishvili, Florida | 18.71/59-6 | 2010 |
| Discus | Shadae Lawrence, unattached | 62.87/206-3 | 2021 |
| Javelin | Marie-Therese Obst, Georgia | 61.26/201-0 | 2021 |
| Hammer | Veronika Kanuchova, unattached | 68.58/225-0 | 2016 |
| Heptathlon | Xenia Rahn, North Carolina | 6,057 points | 2015 |
| | | | |

Apalachee Regional Park

The Noles Showcase Cross Country Home

Excitement abounds for NCAA Championships

It began with Leon County's green light for space utilization, a topographical map, and a couple of machete-wielding men with a passion for running and even bigger dreams back in 2008.

Fast forward to April 18, 2017; roughly nine years after the first machete was swung and eight years from the inaugural race at the Apalachee Regional Park Cross Country Course. On that date, the NCAA made dreams come true when the park was selected to host the 2021 NCAA Cross Country Championships.

"The NCAA Cross Country Championships are a true spectacle," said Bob Braman, the Florida State track & field and men's cross country coach. "There's not a better course in the country than Apalachee Regional Park to come out and experience the beauty and athleticism of our sport."

Braman is biased, but no one has a greater appreciation for the effort required to not only bring the course to new heights, but also deliver Tallahassee just its second NCAA Championship event in any sport. After all, he and Brian Corbin, from the Gulf Winds Track Club, were wielding those machetes after Leon County gave them approval – and financial support – to build one of the nation's elite cross country courses from a county-owned, 140-acre parcel that was once best-known as the Solid Waste Management facility just east of downtown.

Since 2009, Apalachee Regional Park – simply 'The ARP' to those in the running community – has been the Seminoles' home course and a staple in their training schedule. But it has been much more.

More than 30,000 athletes, ranging from elementary school-age to professionals, have raced on the beautifully manicured course, between the FSU Invitational, eight Florida High School state championship meets, five NCAA South Region Championships, the 2015 ACC Championships, 2016 AAU Cross Country National Championship, multiple USA Track & Field National Championships and a multitude of lower-key events.

"The positive economic impact to Tallahassee has been substantial," said Amanda Heidecker, director of sports for the Leon County Division of Tourism/Visit Tallahassee. "Since 2016, an estimated 66,000 runners,



FSU coach Bob Braman, left, and Brian Corbin - the -'The ARP' course desingers - flank Amanda Heidecker, director of sports for Leon County Division of Tourism.

coaches friends and families have attended events at Apalachee Regional Park. This translates directly to millions of dollars spent in Tallahassee at hotels, restaurants, shops and attractions."

According to Leon County Tourism and its Visit Tallahassee arm charged with bringing events to the facility, cross country tourism had netted more than \$20 million in direct spending over the first eight years of the facility. That's a healthy return on investment of the dollars pumped into the facility, which is maintained – and continues to evolve – by Leon County.

"Florida State Athletics and Leon County have worked together to build this world class course and their hard work, on and off the course, culminated in winning this bid," Braman said. "Getting these championships to Tallahassee has been a personal goal since we first laid it out...I knew we had something special and it's great that Leon County, Gulf Winds Track Club and FSU all shared that vision.

"Now I've gotta build a team that can be a contender on our home course."

While Braman and Corbin were the men who plotted and began carving the course from undeveloped land, their dreams would not have been possible were it not for the collaborative efforts of Leon County, Florida State University and the Gulf Winds Track Club, all of whom have provided physical and financial support.

"We would not have been able to do this without that partnership," said Leon County Administrator Vincent Long. "It also opened minds perfectly in everything we're trying to do in our community in the area of tourism. This is just a great fit and we're happy to be a part of it.

"One of the things that makes me most proud about this is I don't think this could have happened if there had been a year-long plan, or a consultant's study or 35-point plan. This happened because people could talk to each other and staff at the university and staff at the county were really able to look at what would work. We would have not had the level of expertise if we had gone out and created this facility ourselves."

From the moment it opened, Braman and others took to calling The ARP, "Florida's Cross Country Playground," and for good reason. The layout can accommodate any traditional racing distance from 3,000 to 10,000 meters. It features a blend of terrains, from spacious and tightly-mowed grass fields at the start to the crushed and packed shell trails – all of which meet or exceed NCAA Championship specifications - which wind through dense woods on the north side of the course, which borders Lower Lake Lafayette.

In all, the cross country course portion of the park covers approximately 125 dedicated acres, which makes it the showcase destination. Prior to the fall of 2019 the improvements included additional split-rail fencing, further defining the race course, and the expansion of spectator areas. And there is more to come in advance of the 2021 NCAA Championships.

"Upgrades began immediately following the 2019 season," Heidecker said. "The multi-million dollar master plan includes permanent structures with space for media and support staff, as well as an awards stage and enhanced communications.

"The goal is to position ARP as the premier cross country venue in the world - and that goal is attainable."

The course itself is already in a league of its own in terms of the racing surface.

From the huge, grassy meadow starting area, runners set off for a gap between huge Live Oak trees as the trail rolls along its downward start, before a gentle incline leads to a left bend. At this point, approximately 800 meters into the race, runners hook up with a 15-meter wide grass-sodded path, which winds through another meadow before the surface transitions to crushed and rolled shell and bends through a pine stand. Just beyond the mile mark runners will navigate a dip and a sharp return turn, moving through a heavily shaded hammock before descending to the lowest point on the course.

Over the next 800 meters the crushed shell trail parallels the lake's edge – bounded on the south side by fencing from where fans line up to cheer on the runners - until it bends to the left. In a span of 70 meters runners make a 40-foot climb – the equivalent of a four-story building - up what is commonly called "The Wall" before emerging at the meadow behind the starting line area.

The first or primary loop of the course, which measures nearly 3,000 meters, can be repeated to achieve the desired race distance. It can also be altered by accessing several additional smaller loops which branch off the main course and are identical in terms of running surface. That flexibility allows Florida State and Visit Tallahassee to lure state, regional and national-level events, including the USATF Junior Olympic Cross Country Nationals and USATF National and Junior National Cross Country Championships.

"Hosting world-class events is something that, until recently, would've only been a dream," Heidecker said. "Now they're a reality."

Those were exactly the kind of events Braman and Corbin had in mind between swings of the machete, and also the reason Leon County has been firmly behind the endeavor.

"We're over the moon excited," said Leigh Davis, Leon County's Director of Parks & Recreation, when asked about landing the NCAA Championships. "What a tribute to what we've been trying to build and what our staff has been doing out there; the vision, the heart and blood, sweat and tears...From my staffs' perspective it becomes a feather in their caps. They've all been part of the vision and made the investment. Seeing its growth from a four-foot wide trail to a national championship meet quality, just takes your breath away. They've taken personal pride in seeing it develop.

"And we wouldn't have done any of this without the board of county commissioners behind it and funding us."

Heidecker - a former Florida State runner - has been in lock-step with her alma mater through the presentation and bidding process, working alongside FSU's facilities and

Apalachee Regional Park



events and cross country staffs to put on the events hosted at Apalachee Regional Park.

"There's no doubt that teamwork builds champions," Heidecker said. "I am extremely proud of the partnership between FSU and Leon County, and it's one of the primary reasons for the success of Apalachee Regional Park"

While The ARP is the crown jewel, it's one of dozens of trails featured on the county's Trailahassee.com website, touting trails for running, hiking, biking and canoing/kayaking locally. Those trails play no small role in Florida State's ability to attract top distance talent, as the Noles have no shortage of places to train daily.

Yet there is something special about The ARP.

"Every local runner who has spent time on the Apalachee Regional Park course has a lot of pride in it - a sense of ownership - a feeling of, 'This is our course,'" said former Seminole All-American distance runner Herb Wills. "That includes the people who run on it as well as the ones who were out there with rakes and shovels the first year when it was being carved out of the jungle. We're so proud of it that we want to show it off. The NCAA Cross Country Championship is the one event that would best display our treasure to the world. That's why just about every time I was at a competition at the ARPXC, someone would ask me, 'Do you think the NCAA Championships will ever be here?' I'd have to say that I didn't know. Now I can say yes."

| <i>FSU Events at</i> Oct. 2-3, 2020 | Apalachee Regional Park FSU Invitational |
|--|---|
| Oct. 15, 2021 | FSU Invite/Pre-Nationals |
| Nov. 20, 2021 | NCAA Cross Country Championships |
| 2026 | World Cross Country Championships |

Apalachee Regional Park Cross Country Course Records

| Male | | | |
|-------------|-------------------------------|----------|-------------------------------|
| HS 5k | Sukhi Khosla, Leon | 14:59.45 | 2013 FSU Invitational |
| College 8k | Connor Mantz, BYU | 22:47.0 | 2021 FSU Invite/Pre-Nationals |
| College 10k | Gilbert Kigen, Alabama | 29:49.50 | 2019 NCAA South Region |
| Open 10k | Shadrack Kipchirch, Nike | 28:53 | 2019 USATF Championships |
| Female | | | |
| HS 5k | Valerie Lastra, Mater Academy | 17:17.58 | 2018 FHSAA 3A State |
| College 5k | Colleen Quigley, FSU | 16:55.53 | 2013 FSU Invitational |
| College 6k | Molly Seidel, Notre Dame | 19:36.2 | 2015 ACC Championships |
| Open 6k | Colleen Quigley, Bowerman TC | 19:31 | 2016 USATF Club Championships |
| Open 10k | Shelby Houlihan, Bowerman TC | 32:47 | 2019 USATF Championships |
| | | | |

2022-23 FLORIDA STATE BOARD OF TRUSTEES



PETER COLLINS Chair



MAXIMO ALVAREZ



KATHRYN BALLARD



DR. ERIC CHICKEN



VIVIAN de las CUEVAS-DIAZ



NIMNA GABADAGE



JORGE GONZALEZ



JIM W. HENDERSON



DEBORAH SARGEANT



BOB SASSER



JOHN THIEL



DREW WEATHERFORD

Athletics Administration



MICHAEL ALFORD Vice President and **Director of Athletics**



STEPHEN PONDER President/CEO Seminole Boosters, Inc.



CINDY HARTMANN Deputy Athletics Director Administration



BEN ZIERDEN Senior Associate Athletics Director for Facilities & Capitol Projects



JANEEN LALIK Deputy Athletics Director External Operations



SCOTT TRULOCK Associate Athletics Director for Health and Performance for Football



BRUCE WARWICK



LISA VARYTIMIDIS Senior Associate Athletics Director/SWA



DR. MIKE BRADY Faculty Athletics Representative



ROSS COBB Senior Associate Athletics Director/CFO



VICKI CUPP Special Assistant for Athletics Administration