

Florida State Track and Field Cross Country



Quick Facts/Table of Contents

CREDITS	What's Inside	
Editors: Tim Hofmann & Christa Salerno	Quick Facts/Table of Contents	1
Writing, Research & Editing Assistance: Elliott Finebloom, Steven	Coaching & Support Staff	
McCartney, Christa Salerno, Bob Thomas, Steve Stone, Chuck Walsh, Bret Clein, Kelsey Wiciniski, Rob Wilson, Bob Perrone.	Bob Braman and Rick Argo	n
Covers & Design: Tim Hofmann & Christa Salerno	Matt Kane and Alex Midgett	
	Doug Reynolds and Leevan Sands	
FSU Photographers: Mitch White, Ryals Lee, Ross Obley, Mike Olivella, Bill Pearce, Perrone Ford, Mike Erdelyi, Susan Erdelyi, Ben	Support Staff	
Ennis, Cheryl Treworgy, Don Juan Moore, Bob Thomas, Michael Scott, Colin Abbey, Kirby Lee, FSU Photography Services (Bill Lax),		
The ACC.	This Is FSU Track & Field/Cross Country	7.0
	USTFCCCA National Awards	
FLORIDA STATE UNIVERSITY	National Academic Honors	
President Richard McCullough Location Tallahassee, Fla.	Awards & Honorees	
Enrollment 42,876	Two-Sport Tradition	
Founded 1851	Olympians.	
Symbol Seminoles Colors Garnet and Gold	USTFCCCA Regional Awards Hall of Famers	
Conference ACC		
Facilities Mike Long Track (Track & Field) Apalachee Regional Park (Cross Country)	Track & Field	
Director of Athletics Michael Alford	Men's All-Time Finishes & Head Coaches	
Faculty Athletics Representative Dr. Pamela Perrewé	Women's All-Time Finishes & Head Coach	
FLORIDA STATE TRACK & FIELD/	National Champions	
CROSS COUNTRTY QUICK FACTS Facilities Mike Long Track (Track & Field)	Men's All-Time All-Americans	
Apalachee Regional Park (Cross Country)	Women's All-Time All-Americans	
Head Coach (M/W Track & Field; M XC) Bob Braman	Men's All-Time ACC Indoor Champions	
Assistant Coach (Men's Sprints) Ricky Argo Assistant Coach (Women's Sprints/Hurdles) Matt Kane	Men's All-ACC Indoor Honors	
Assistant Coach (Women's XC/Distance) Alex Midgett	Men's ACC Indoor Championship Results	
Assistant Coach (Throws) Doug Reynolds Assistant Coach (Jumps) Leevan Sands	Women's All-Time ACC Indoor Champions	
Director of Operations David Beauchem	Women's All-ACC Honors	
Track & Field National Championship Teams 1984 (Women, Outdoor), 1985 (Women, Indoor), 2006 (Men,	Women's ACC Indoor Championship Results	
Outdoor) and 2008 (Men Outdoor).	Men's All-Time ACC Outdoor Champions	
Track & Field ACC Championships	Men's All-ACC Outdoor Honors	
Men: 23 (12 Indoor, 11 Outdoor) Women: 9 (4 Indoor, 5 Outdoor)	Men's ACC Outdoor Championship Results	
Individual National Champions	Women's All-Time ACC Outdoor Champions Women's All-ACC Outdoor Honors	
Men: 35 (21 Outdoor, 14 indoor) Women: 33 (21 Outdoor, 12 Indoor)	Women's ACC Outdoor Championship Results	
Individual ACC Champions	Men's Metro Conference Championship Results	
Men: 225 (126 Outdoor, 99 indoor) Women: 180 (113 Outdoor, 67 Indoor)	Women's Metro Conference Championship Results	
Cross Country ACC Championships	ACC Academic Honors	
Men: 1	Academic Honors	
	Indoor & Outdoor Top-10 Lists	
FLORIDA STATE MEDIA INFO		
All interview requests must be coordinated with Tim Hofmann (Track & Field) or Christa Salerno (Cross	Cross Country	50
Country) in the sports information department at least	NCAA Championships History Men's All-Americans	
24 hours in advance. Media members are prohibited	Women's All-Americans	
from reaching out to athletes directly via phone, email	Cross Country Coaches History	
or social media.	Men's ACC Honors	
Sports Information Contacts	Men's ACC Championship Results	
Tim Hofmann (Track & Field)	Men's South Region History	
thofmann@fsu.edu	Women's ACC Honors	
402-984-4761 Christe Selerne (Swimming and Diving, XC and	Women's ACC Championship Results	
Christa Salerno (Swimming and Diving, XC and Football)	Women's South Region History	
csalerno@admin.fsu.edu	Metro Conference History (Men & Women)	
850-644-5653	Academic Honors (Men & Women)	
CROSS COUNTRY/TRACK & FIELD	· · · · · · · · · · · · · · · · · · ·	
SOCIAL MEDIA	Facilities Mike Long Track	66.00
Twitter @FSU_Track		

/FSUSeminolesCrossCountry/; /FSUTrack/ Instagram Facebook

Coaching Staff



Bob Braman

Head Coach - Men's Cross Country, 21st season Women's Cross Country, 8th Season Men's & Women's Track & Field, 18th season

Bob Braman is in the midst of his second decade at Florida State University as the second-longest tenured head coach in Seminole athletics, leading the men's cross country and both the men's and women's indoor and outdoor track & field teams. Since succeeding Hall of Fame track & field coach Terry Long prior to the 2004 season, Braman's Noles have become a national brand, highlighted by a pair of men's NCAA Outdoor Championships in 2006 and 2008.

He begins his 21st season directing the men's cross country team and 18th season at the helm of the men's and women's track & field programs. Braman also has returned to the role as the women's cross country coach for his eighth season. Along the way, the FSU men have carved out 19 top-10 NCAA Championship finishes after finishing 10th at the 2021 NCAA Outdoor Championships while the women added their seventh top-10 finish at the 2019 NCAA Outdoor meet.

Meanwhile, the men's cross country team has made the NCAA Championships in 14 out of the last 18 years. In 2021, Braman coached Adriaan Wildschutt to a runner-up finish at the 2020 NCAA Cross Country Championships, the highest finish by a Seminole in school history.

Simply put, the Seminoles are synonymous with success on the national stage.

Florida State's trophy case provides substantial evidence. In addition to the two NCAA Championships – among 12 top-four finishing trophies – the U.S. Track & Field and Cross Country Coaches Association (USTFCCCA) bestowed the Seminoles with the John McDonnell Award for the 2010-11 and 2011-12 seasons.

Over the course of his career, the Seminole men have lifted the Atlantic Coast Conference championship trophy 24 times, adding their 12th outdoor title in 2021 to go along with 12 indoor title celebrations. Meanwhile, the women had a successful 2021 season with a Co-ACC Championship on the indoor side and an outright outdoor ACC Championship. The women have now won four indoor titles to go with their four outdoor titles. Their resume includes a pair of ACC Triple Crowns, sweeping cross country, indoor and outdoor team titles in 2008-09 and 2013-14.

Beyond the team success, the Noles have amassed 388 All-American honors between the track & field and cross country programs, producing 40 national champions on the track. In 2011, Ngoni Makusha claimed The Bowerman Award, college track & field's highest honor.

FSU's excellence has allowed Braman to stockpile a total of 49 national, regional and conference Coach of the Year honors. He won three consecutive USTFCCCA National Coach of the Year awards (2006-08) for outdoor track & field, 27 ACC Coach of the Year honors and 19 South Region Coach of the Year awards.

The men's cross country program has advanced to the NCAA Championships 14 times, highlighted by a runner-up finish in 2010 and a fifth-place showing in 2012. Prior to his arrival, the Noles had just one NCAA Championship appearance and two All-Americans.

Eight Noles have earned All-American honors under Braman, who also produced the first four All-American women's honors in FSU's NCAA era.

Prior to his arrival in 2000, the FSU men's cross country team had not finished higher than seventh in nine ACC Championship meets. Braman matched that all-time best finish in his first season and hasn't looked back. The Noles have 15 top-five ACC finishes, highlighted by the program's first ACC title in 2010 and five runner-up finishes.

FSU has won five NCAA South Region titles. The 2012 title was the first at Apalachee Regional Park, FSU's home course, which Braman was instrumental in designing and developing in a joint venture with Leon County, the Gulf Winds Track Club and the university. The course will host the 2021 NCAA Outdoor Championships.

In addition to his work with the men, Braman also laid the foundation for the women's cross country program from 2000-06, guiding them to the first NCAA Championship appearances (2002, 2003 and 2006) in school history.

Prior to his arrival in Tallahassee, Braman enjoyed 17 years of success at the University of South Florida. He began his career as the men's cross country assistant in 1983, was promoted to head coach in 1985 and launched the women's program in 1986. He was named USF's first track & field coach in 1991.

A Tampa, Fla. native, he graduated from the University of Florida in 1980. A three-year captain of the cross country team, he earned All-SEC honors in cross country (1979-80) and indoor track (1979) while setting the school record in the indoor three-mile run.

He is married to the former Debbie Turner. They have two sons, Steven and Tyler, who are Florida State graduates.

Ricky Argro

Assistant Coach (Men's Sprints & Relays, 7th

season)



Ricky Argo enters his sixth season as the men's sprints and relays coach for the Seminoles and has been instrumental in the Noles' recent success on the track.

Over the past three-and-a-half seasons, his charges have piled up 27 All-American honors between the indoor and outdoor campaigns highlighted by 14 All-American honors in the 2021 season. and 18 ACC champions. The Noles captured its 13th ACC Indoor title in May.

Despite the absence of his top sprinter due to injury, Argro saw freshman Taylor Banks and sophomore Jhevaughn Matherson qualify for the 2020 NCAA Indoor Championships, which were cancelled by the Coronavirus pandemic.

Forced to rebuild the roster upon his arrival, Argro replenished the ranks by landing stars Darryl Haraway, Andre Ewers, Kasaun James, Matherson and Banks and surrounding them with quality complementary pieces through resourceful recruiting and development.

That was especially evident in 2019 when James swept ACC Indoor Championship Track MVP and ACC Indoor Track Performer of the Year honors, while Ewers won his second consecutive ACC Outdoor Championship Track MVP honor. Bryand Rincher's accolades spanned the 2019 indoor and outdoor seasons, sweeping ACC Freshman of the Year honors. Rincher was the lone Nole to earn first-team All-American honors in both seasons as the only freshman to advance to the NCAA finals in the 60-meter and 100-meter dashes.

Banks added to the list, claiming the 2020 ACC Indoor Freshman of the Year honors.

FSU's new depth was on display when they charged from sixth place entering the final day of the ACC Indoor Championships to a share of the team title. The Noles qualified a conference-record six men to the 60-meter dash finals and piled up 25 points, and stacked on 29 points in the 200 final with a 1-2-3 finish leading five finalists.

Haraway, the centerpiece to Argro's first recruiting class, was the 2017 ACC Indoor 60- and 200-meter champion, earning Track MVP honors.

In all, Argro's men have amassed 42 All-ACC honors, including 20 first-team selections.

The 2019 4x100 relay team of Rincher, Matherson, Michael Timpson and Ewers broke the NCAA Championship record in a runner-up finish at 38.08.

In 2018, Ewers matched Dentarius Locke's school record in the 60-meter dash (6.52). Totaled, Argro's men have added 16 new additions to the all-time top-10 lists between the indoor and outdoor seasons.

The success further validates Bob Braman's 2015 hiring of Argro, who built his reputation as a high school and private coach in Central Florida since graduating from FSU in 2006. Argro guided Orlando's First Academy to three consecutive 1A boys state runner-up finishes and the girls to back-to-back top-eight showings, producing 15 state champions.

In addition to that team's success, Argro also helped develop former Noles sprinter Marvin Bracy, a 2016 Olympian, and his cousin Levonte Whitfield, who starred for the FSU football team. Together they were the top-ranked 100-meter high school runners nationally from 2011-13. Additionally, he coached future NCAA champion and Team USA member Teahna Daniels at First Academy.

Argro's passion for coaching has roots back to his days at Lyman High School, where he was mentored by Fred Finke and Marcus O'Dell. It was nurtured during his four seasons with the Noles, where he helped qualify two All-American 4×100 relay teams to the NCAA Championship meet, while earning All-ACC honors under Ken Harnden, the man he replaced on the FSU staff.

Argro and his wife lona are the proud parents of four daughters – Tamera, Isis, Yahirah and London.

Coaching Staff

3rd season)



Matt Kane Assistant Coach (Hurdles & Women's Sprints,

Returning to the collegiate ranks in September of 2019, Matt Kane wasted no time putting his stamp on the Florida State women's sprints and the men's hurdle groups.

In 2021, Kane helped the Noles capture two individual titles at the ACC Indoor Championships with Jayla Kirkland (60m) and Trey Cunningham (60m hurdles) each picking up individual titles. Kirkland came back at the ACC Outdoor Championships and captured the 100m title and Cunningham took home the 110m hurdles title. Kane helped three Noles in All-American honors in 2021.

The initial success under Kane should come as not surprise. He arrived in Tallahassee with 18 years of coaching experience and an impressive list of accomplishments, having produced six NCAA champions, an IAAF world champion and 160 first-team All-Americans between the NCAA Division I and NJCAA ranks.

Prior to joining the Noles, Kane coached professionally for four years with Austin, Texas-based Axis Athletics, where he also served as a consultant for Adidas. Prior to that the Oklahoma native spent four seasons (2012-15) as the sprints and hurdles coach at Alabama and two seasons as the men's sprints and hurdles coach at Oklahoma (2010-11).

Seymour and Cunningham were historically good in 2020. Seymour qualified for the NCAA Indoor Championships in both the 60-meter dash (7.17) and 200-meter dash (22.82). Those times came at the ACC Indoor Championships where she became the first woman to win three consecutive championship track MVP honors.

Cunningham, one of three finalists for USTFCCCA Performer of the Year, finished the season ranked No. 1 collegiately in the hurdles. Unbeaten against collegiate competition, he set the ACC record (7.51) and went on to become the first three-time ACC 60-meter hurdles champion.

Both Seymour and Cunningham, who set school records in the 200 dash and 60 hurdles, respectively, were honored as ACC and South Region Track Performers of the Year.

Kane's athletes posted 10 FSU top-10, all-time indoor marks, including four in the men's 60 hurdles. Kirkland shares the No. 2 spot in the 60 (7.17) with Seymour, while Janae Caldwell owns the No. 4 position in the 400.

If not for the cancellation of the NCAA Indoor Championships due to the coronavirus pandemic, Kane would have likely added to the list of NCAA champions he has mentored.

Alabama's Ramona Burchell won three sprint NCAA – two in the 60-meter dash and one in the 100-meter dash – and set the since-broken NCAA record in the 60 when she ran 7.08 to win the 2014 SEC title. In addition to Burchell's 2014 60-meter title, Diondre Batson won the men's indoor 200-meter title the same year. Kane's first NCAA champion was Oklahoma's Ronnie Ash, who won the 60-meter hurdles title in 2010. A year later it was Mookie Salaam who delivered his second NCAA crown, claiming the 200-meter indoor title.

Those efforts did not go unrecognized as Kane was selected by his peers as the 2011 Midwest Region Men's Outdoor Assistant Coach of the Year and the 2013 South Region Men's Outdoor Assistant Coach of the Year.

Kane cut his coaching teeth in the junior college ranks, with a five-year stint (2001-05) as the sprints coach at Butler (Kan.) County Community College. In a four-year run (2006-09) as the head coach at Barton (Kan.) County Community College, he guided the program to a sweep of the NJCAA men's and women's indoor titles in 2006.

Among his junior college pupils, Ryan Brathwaite became the youngest IAAF World Champion in the 110-meter hurdles in 2009, while representing Barbados. Brathwaite's Barton teammate, Panama native Alonso Edward, won silver in the 200-meter dash behind Usain Bolt's world record.

Not surprisingly, Kane earned NJCAA Men's National Coach of the Year honors in 2009.

The connections Kane has made through his time in the collegiate and professional ranks have further enhanced his reputation as an elite recruiter, both domestically and abroad, where he has deep ties in the Caribbean as well as Europe.



Alex Midgett

Assistant Coach (Women's Distance, 2nd

season

Cross Country, 1st season)

Midgett starts her first season as the women's cross country and distance assistant coach after serving as the operations assistant since 2018. In 2022, she will start her second sea-

son as the assistant distance coach for the women's track and field program.

Before assuming this role in her sixth year on the FSU staff, she served as a volunteer assistant coach from 2016-18 before moving into the operations position.

Midgett was also the camp director for two years for the Seminole Trails Running Camp.

In addition to this role, Midgett worked as the General Manager at Capital City Runners LLC for one year. She also coached at a six-week running camp hosted by Gulf Winds Track Club where she led elementary- to high school-age students in warm-ups and trail runs.

Outside of coaching, Midgett started a run-specialty department at Trail and Ski in Tallahassee, which has now grown into Cadence Running.

Midgett graduated from Florida State University in 2016 with a degree in exercise physiology. She competed for four seasons on the cross country and track & field programs. She earned an ACC Honor Roll selection all four years and recorded personal bests in each of her last four meets as a collegiate athlete.

A native of Orange Park, Fla., Midgett ran XC and track in high school and still holds three school records in the 300m hurdles and as a part of the 4×800 and 4×400 relays.

Kane and his wife Diana have two children, Lucas and Emily.

*Coaching Staff*Doug Reynolds



Assistant Coach (Throws, 1st season)

Doug Reynolds enters his first season as a Seminole after a five year stint as the head coach for the New Mexico State track and field and cross country programs. Reynolds will be the assistant throws coach for the Seminoles.

Reynolds comes to Tallahassee with a wealth of experience at

the Division I and Power Five level. Reynolds helped the New Mexico State women to its first ever WAC Indoor Track and Field Championship in 2020 and was named the 2020 Mountain Region Coach of the Year. In his first season with the Aggies, Reynolds helped the Aggies to its second WAC Cross Country Championship in 2017.

Before New Mexico State, Reynolds had several successful stints as a Power Five assistant. At the University of Alabama, Reynolds helped the men's discus team sweep the medals at the 2016 SEC Outdoor Championships. Reynolds was named the South Region Assistant Coach of the Year by the US Track & Field and Cross Country Coaches Association (USTFCCCA) in 2014 after helping Alabama's Hayden Reed to a discus title at the NCAA Outdoor Championships.

Before arriving in Tuscaloosa, Reynolds spent six years at the University of Kentucky where he helped the Wildcats capture nine SEC event titles in his six years. In his first season with the Wildcats, Reynolds was named the 2006 NCAA Mideast Region Throws Coach of the Year.

Reynolds has also held assistant positions at the University of Arizona, Boise State University and the University of Kansas. Reynolds has coached four NCAA champions, a collegiate record holder, 50 All-Americans, 25 conference champions and 79 all-conference performers. Reynolds has also coached three Olympians in Jarred Rome (USA), Scott Russell (Canada) and Rachel Dincoff (USA).

Reynolds graduated from the University of Arizona where he was the Pac-12 champion in discus and earned a No. 1 NCAA ranking. In 1999 and 2003, Reynolds represented the United States at the Pan American Games where he was a finalist both years for discus. He earned a No. 3 ranking in the country and No. 10 ranking in the world in discus during his career.

Reynolds and his wife Tracy have three children, Sadie (12), Owen (8), and Brandtly (6).



Leevan Sands

Assistant Coach (Jumps, 1st season)

Leevan Sands enters his first season as an assistant jumps coach for the FSU track and field program. Sands previously served as an assistant track & field coach at the University of Northern Colorado for two years.

Before turning to coaching, Sands enjoyed a 13-year profes-

sional career that was highlighted by winning the bronze medal at the 2008 Olympic Games in the triple jump, while representing the Bahamas.

He was also the CEO of Sands Pro Apparel for four years and co-owner of Sno Bix and Sand Pit Snacks.

Sands is a four-time Olympian and 12-time Bahamas national champion. He currently holds the Bahamian national record in the triple jump (17.59) for outdoor and the long jump (8.10) in indoor.

He also won the silver medal at the 2015 Pan American Games and bronze medals from the 2002 Commonwealth Games, the 2003 World Championships, and the 2015 North American, Central American, and Caribbean Championships.

Sands took on the role of a spokesperson for the Bahamas in 2008 and helped mentor kids from his home country, including the 2016 NCAA triple jump champion.

Sands served as a volunteer assistant at Auburn High School in Opelika, Alabama, for two seasons where he helped produce two state champions in addition to the No. 3 triple jumper in the country. He also coached local junior basketball and youth baseball teams.

Sands graduated from Auburn University in 2005 with a degree in adult education. He was the 2003 NCAA long jump champion and the NCAA triple jump champion in 2004.

In 2004, Sands was named the SEC Scholar Athlete of the Year.

Prior to his collegiate career, Sands was the Gatorade Athlete of the Year after winning gold in the long, triple, and high jump at the High School National Championships in 1999. He was also the indoor high school champ in the long and triple jump where he set the record in the triple jump (52'8").

Support Staff



Michelle Osborne Assistant AD/Oversight



Logan Speicher Athletic Trainer



Ali Leal Graduate Athletic Trainer

Jackie Atwater

Nutrition (Track &

Field)



Keely Kaklamanos Clinical & Sports Psychology



Erik Myyra Strength & Conditioning



Jaden Hamil Nutrition (Cross Country)




Kristina Artino Academic Advisor



Ian Frazier Operations Assistant



Jared Schatz Operations Assistant



This Is...



USTFCCCA National Awards



Makusha 2011 Winner of The Bowerman Award

Buoyed by an historic performance at the 2011 NCAA Championship, Florida State junior Ngoni Makusha secured The Bowerman Award, presented to the nation's top collegiate track & field athlete.

Makusha, a native of Zimbabwe, won the 2011 NCAA 100-meter title in a collegiate record 9.89, added a long jump crown with a Drake Stadium record leap of 8.40 meters, then combined with teammates to capture the 4x100-meter relay. He became just the fourth man to claim those three golds, joining legends Jesse Owens and Carl Lewis.

His performance capped a career which included six NCAA titles, eight All-American honors and six Atlantic Coast Conference titles. A bronze medal winner in the long jump at the 2011 World Championships, Makusha also was named USTFCCCA NCAA Division I National Men's Track Athlete of the Year, the Atlantic Coast Conference Male Athlete of the Year.

The Bowerman, which debuted in 2009, is presented annually by the USTFCCCA to the most outstanding male and female collegiate track & field athletes in the nation. It is named for legendary Oregon track & field and cross country coach Bill Bowerman served the sport in numerous ways.

"Never in my life did I think I would be standing in front of great people...If I didn't get this opportunity (at Florida State) my life would be very different in Zimbabwe."

- Ngoni Makusha

National Athlete Honors

Men's Outdoor Athlete of the Year

2006 Garrett Johnson (field)2007 Walter Dix (track)2011 Ngoni Makusha (track)

Women's Outdoor Athlete of the Year

2009 Kimberly Williams (field)



Above: Adriaan Wildschutt picked up FSU's first USTFCCA Men's Cross Country Athlete of the Week award since Harry Mulenga in 2016 on Oct. 4, 2021



Left: Kimberly Williams was named the 2009 Women's Outdoor Athlete of the Year by the USTFCCA following her phenomenal 2009 season.

Men's Cross Country Athlete of the Week2016Harry Mulenga (Sept. 7)2021Adriaan Wildschutt (Oct. 4)

Women's Cross Country Athlete of the Week

2017 Militsa Mircheva (Sept. 5)



Left: Harry Mulenga was the first FSU athlete to be honored as the USTFCCA Men's Cross Country Athlete of the Week. Mulenga was the only athlete to win the award for five years until Adriaan Wildschutt was honored in 2021.

USTFCCCA National Awards Cont. National Coaching Honors

Men's Outdoor Coach of the Year

2006Bob Braman2007Bob Braman2008Bob Braman

Men's Outdoor Asst. Coach of the Year

- 2005 Ken Harnden
- 2007 Ken Harnden
- 2012 Ken Harnden



Left: The 2011-2012 men's track and field team picked up the second consecutive John McDonnel Award following the 2012 season.

Two-Time National Program of the Year Men claim back-to-back John McDonnell Awards

The Florida State men's track & field/cross country program has twice been presented the John McDonnell Award by the United States Track & Field and Cross Country Coaches Association (USTFCCCA).

The Seminoles were recognized for having the nation's most outstanding comprehensive program - based on NCAA Championship finishes in cross country, indoor and outdoor track & field - for the 2010-11 and 2011-12 athletic years. FSU ran away from Stanford for the 2010-11 award, following up a second place cross country finish by placing fifth indoors and second outdoors. The Noles edged Indiana by the slimmest of margins in 2011-12 after placing 12th in cross country, eighth indoors and fourth outdoors.


The award is named for the Hall of Fame coach who guided Arkansas to 40 NCAA titles.

Florida State is one of only three programs - joining Oregon and Arkansas - to win the award multiple times. The award was first presented at the conclusion of the 2008-09 school year.



Above: Head Coach Bob Braman was named the USTFCCCA Men's Outdoor Coach of the Year for three consecutive seasons from 2006-09. Above right: Ken Harnden has won three USTFCCCA Men's Outdoor Assistant Coach of the Year.

National Academic Honors



Garrett Johnson

Florida State shot putter Garrett Johnson was awarded a Rhodes Scholarship on November 19, 2005. A four-time All-American and the 2006 NCAA Indoor and Outdoor champion was one of 32 United States college students chosen to study at the University of Oxford in Great Britain.

The Rhodes Scholarships, oldest of the international study awards available to American students, were created in 1902 by the Will of Cecil Rhodes, a British philanthropist and colonial pioneer. The scholarships provide two or three years of study at Oxford. The criteria for the program is based on his academic success, leadership potential, personal integrity and physical vigor.

Johnson was the second of three FSU students to have been selected as a Rhodes Scholar, following Carolina Alexander (1976). At the time of his selection, Johnson was the first ACC student-athlete, and 19th overall conference Rhodes Scholars-elect.

Johnson graduated in April 2005, after just three years, with a double major in political science and English with a GPA of 3.82. He entered the master's program in public administration in September and earned the Golden Torch Award for the highest GPA on the men's track and field team.

The 2005 Arthur Ashe, Jr. Sports Scholar was a member of the Phi Theta Kappa Collegiate Honor Society and the National Society of Collegiate Scholars.

Johnson was as a legislative assistant in Florida Governor Jeb Bush's office, serving on several committees. At FSU, he was the vice-chair of the ACC Student Athlete Advisory Council, president of the FSU Student-Athlete Advisory Council and vice president of Student Seminole Boosters in 2004-05. He piled up countless volunteer hours and represented FSU at the annual NCAA Leadership Conference in Orlando, Fla.

Johnson went on to help lead Florida State to its first NCAA title during the 2006 outdoor season.

2006

2007

2007

2008

2009

2009

2009

2010

2010

2011

2011

STEFAN BRITS DIVISION 1 ACADEMIC ALL-AMERICAN OF THE YEAR MEN'S TRACK & FIELD/CROSS COUNTRY

Best-of-Best: Brits, Quigley, Williams & Johnson

Florida State track & field has a storied history of its top athletes also distinguished by their academic prowess. In 2016, Stefan Brits joined former Noles Colleen Quigley, Kimberly Williams and Garrett Johnson, as the top academic track & field student-athlete in the nation. Brits, one of two four-time CoSIDA Academic All-Americans in program history, was selected as the Division I Track & Field Academic All-American of the Year. The All-American long jumper from South Africa held the distinction of being the lone NCAA Division I athlete competing as a doctoral student. Brits was a doctoral candidate in the Chemistry program, maintaining a 4.0 GPA. He also posted the nation's top regular season long jump, breaking the ACC Outdoor Championship record.

In 2015, Quigley capped her career with an NCAA Outdoor title in the steeplechase; her sixth All-American honor on the track, to go along with three in cross country. A two-time, CoSIDA Academic All-American, she was recognized by the USTFCCCA as the Women's Division I Outdoor Track Scholar Athlete of the Year.

Williams won three of her five career NCAA jumps titles as a sophomore in 2009 and was selected the USTFC-CCA Women's Outdoor Field Scholar Athlete of the Year. The Jamaica native was a two-time CoSIDA Academic All-American, an 11-time All and set the collegiate triple jump record.

Johnson won the 2016 NCAA Indoor and Outdoor shot put titles and guided the Noles to their first outdoor team title. Not only did he pick up his second consecutive CoSIDA Academic All-American honor, but became the first CoSIDA Academic All-American of the Year.

National Scholar Teams of the Year



Right: The 2011 FSU men's track & field team followed up their ACC title with a runner-up NCAA Championships finish and was recognized as the USTFCCCA National Outdoor Scholar Team of the Year.



Left: The 2010 FSU men's cross

country team finished second at

National Cross Country Scholar

Team of the Year.

the NCAA Championships and was recognized as the USTFCCCA

Academic All-America Team All-Time Selections



Wendy Markham Garrett Johnson Tom Lancashire Javier Garcia-Tunon Garrett Johnson Tom Lancashire Lacy Janson Javier Garcia-Tunon Tom I ancashire Javier Garcia-Tunon Susan Kuijken Gonzalo Barroilhet Javier Garcia Tunon Gonzalo Barroilhet Kimberly Williams Ciaran O'Lionaird **Kimberly Williams**

2nd te 2nd te 1st te 1st te 1st te 1st te 2nd te 2nd te 1st te 2nd te 2nd te 1st te 1st te 1st te 3rd te 1st te

1st team

um
eam
eam
am
am
am
am
eam
eam
am
eam
eam
am
am
am
eam
am

2012

2012

2012

2013

2013

2014

2014

2014

2015

2015

2015

2015

2016

2020

2021

Hannah B	rooks	1st team
Gonzalo B	Barroilhet	2nd team
Michelle J	enije	3rd team
Stefan Bri	ts	2nd team
Amanda V	Vinslow	3rd team
Colleen Q	uigley	2nd team
Stefan Bri	ts	3rd team
Alonzo Ru	ssell	3rd team
Stefan Bri	ts	1st team
Colleen Q	uigley	2nd team
Hannah A	cton	2nd team
Jonathan	Reid	3rd team
Stefan Bri	ts	1st team
Shanice L	ove	3rd team
Trey Cunn	iingham	2nd Team
Shanice L	ove	2nd Teams

Award Winners & Honorees

Anthony J. McKevlin Award ACC Male Athlete of the Year



2007 Walter Dix



2011 Ngoni Makusha

ACC Postgraduate Scholarship Winners

Weaver-James Award

1996 Anthony Sasso

Weaver-James-Corrigan Award

- 1997 Casey Jo Custer 1998 **Reid Montini** 2002 Christian Bland 2003 Gary Visser 2006 Andrew Diakos 2006 Garrett Johnson ~ 2006 Lakendra McColumn 2007 Tom Lancashire ~ 2008 Kandia Batchelor 2009 Keyla Smith 2009 Matt Wernke
- 2011 Charles Clark ~
- 2012 **Kimberly Williams**
- 2020 Shanice Love
- 2022 Kelechi Nwanaga
- Jim and Pat Thacker Award 2011 **Gonzalo Barriolhet**

Key: ~ Honorary selections

Walter Dix, Kim Batten First to have Jerseys Retired





Top: Walter Dix is joined by FSU coach Bob Braman as the Noles retired the first two jerseys in program history at the 2018 FSU Relays. Dix won seven NCAA titles and was an 18-time All-American - the all-time leader among FSU men - and helped the Noles hoist three consecutive NCAA Championship trophies. He went on the claim two bronze medals at the 2008 Olympic Games. Bottom: Former coach Terry Long accepts the jersey on behalf of Kim Batten at the 2018 ceremony. Batten, one of the most versatile and talented women in FSU history, was an eight-time All-American and a three-time Metro Conference Most Outstanding Performer, combining for 10 conference titles. She went on to even greater heights as a professional. A two-time Olympian, won a silver medal at the 1996 Atlanta Olympic Games in the 400-meter hurdles. She also set a World Record and won a World title in her specialty event under Long's quidance



Amanda Winslow 2013 Top 30

All-Time FSU Track & Field / Cross Country Nominees

2008 2012

2013

Kandia Batchelor **Kimberly Williams** Amanda Winslow



Colleen Quigley 2015 Finalist

2015 2020

Colleen Quigley Shanice Love

Two-Sport Tradition Football And Track

Merger Produces Stars All Around

The Florida State football and track & field programs have been inextricably connected through the years by the dual participation of some of the finest athletes to ever wear garnet & gold.

Among the Seminole football legends who have followed their passion and returned to the track as collegians were Deion Sanders, Sammie Smith, Bobby Butler, Rohn Stark, Warrick Dunn and Jalen Ramsey, to name a few.

It's a tradition that began in the early years of Seminole football and was heartily endorsed by legendary coach Bobby Bowden. Fifteen of the 19 All-American honors - and multiple Metro and ACC titles - were produced by those whose played football during Bowden's 33 seasons at the helm.

Football coach Mike Norvell supports the continuance of a tradition which has served both programs well.

All-Americans On the Track


Year	Athlete	Event
1975	Jesse Forbes	100
1981	Rohn Stark	Decathlon
1994	Phillip Riley	55 Hurdles (i)
1995	Phillip Riley	55 Hurdles (i)
1996	Phillip Riley	110 Hurdles
1996	Phillip Riley	4x100
1996	Byron Capers	4x100
1996	Warrick Dunn	4x100
2005	Kenny O'Neal	4x100
2006	Michael Ray Garvin	200
2007	Michael Ray Garvin	100
2007	Michael Ray Garvin	4x100
2008	Michael Ray Garvin	60 (i)
2008	Michael Ray Garvin	200 (i)
2008	Michael Ray Garvin	4x100
2009	Michael Ray Garvin	60 (i)
2015	Jalen Ramsey	Long Jump (i)
2015	Jalen Ramsey	Long Jump
2017	Carlos Becker III	Long Jump

On to the National Football League

Among the many two-sport Seminoles, 48 went on to play in the NFL, including:


Billy Allen Greg Allen Shannon Baker **Rufus Brown** Terrell Buckley **Bobby Butler** LeRoy Butler **Rufus Brown Byron Capers** Dexter Carter Laveranues Coles Antonio Cromartie Ronald Darby Ron Dugans Warrick Dunn 'Omar Ellison Victory Floyd Corey Fuller Talman Gardner Michael Ray Garvin Jessie Hester Dexter Jackson **Mike Jennings** Kevin Knox

Ken Lanier **Ronald Lewis** Martin Mayhew Kez McCorvey Eddie McMillan **Travis Minor** Jalen Ramsey Phillip Riley Patrick Robinson **Deion Sanders** Stanley Scott Antone Smith **Barry Smith** Sammie Smith Rohn Stark J.T. Thomas Craphonso Thorpe Tamarick Vanover Javon Walker B.J. Ward Peter Warrick Kermit Whitfield **Brett Williams** Gary Woolford



Above, left to right: Two-time Olympic hurdler Arthur Blake teamed with Seminole football stars and future NFL first-round draft picks Dexter Carter, Sammie Smith and Deion Sanders to win the 1988 Metro Conference 4x100 relay title. Below, left to right: Carter leaps over a South Carolina defender; Smith cuts back against Nebraska and Sanders returns a punt against Miami.









running back. He also stayed excelling on the track, just as he did as Baton Rouge (La.) Catholic. Dunn teamed with fellow football players Phillip Riley and Byron Capers on FSU's All-American 4x100 relay team in 1996.





Above: Jesse Forbes was the first two-sport star to earn All-American honors on the track in 1975. Right: Rohn Stark was an All-American punter and decathlete.





Two-Sport Tradition



to earn long jump All-American honors indoors and outdoors

D'Marcus Adams Billy Allen Greg Allen Jim Arnold Dick Artmeier (BK) Shannon Baker Dave Barton Carmen Battaglia Carlos Becker III Dan Boltz (BK) Marvin Bracy **Dave Braggins** Harry Brinegar (FB/BS) Osborn Brown Rufus Brown **Buddy Bryant** Phillip Bryant Terrell Buckley (FB/BS) Larry Bulger (BK) Bill Bunker (BS) Bobby Butler LeRoy Butler Bill Campbell **Byron Capers** Dexter Carter Jeff Clark Laveranues Coles Avis Commack Antonio Cromartie Ronald Darby Fred Dollar Slade Douglas Ron Dugans Warrick Dunn Tim Edney (BK) 'Omar Ellison Dave Etheridge Norman Eubanks Rudy Falana Tony Falvo

Brenda Cliette was a 9-time All-American on

the track and helped the Noles to a national

title. She also averaged 14.2 points and 9.6

rebounds in two seasons of basketball.

Danny Flandreau (SD) Brian Fleischmann (SD) Jackie Flowers Victor Floyd (FB/BS) Jesse Forbes Davy Ford Ed Fox John Franklin Corey Fuller Talman Gardner Michael Ray Garvin Steve Gilmer Bill Giswold (BK) Vannez Gooch Billy Graham Carl Grenn George Griffin (XC/GF) Kyler Hall W.L. Harper Kent Hearn (GYM) Donald Heaven Jerry Henderson Jessie Hester Georae Hirschberaer (SD) Dave Hortin (BK) Dexter Jackson Lenx Jackson Jerry Jacobs Eddie Johnson Fredrick Jones Greg Jones (BS) Roy Jones Chris Keen Mike Kincaid Ronnie Kina Kevin Knox Ken Lanier Dink Lawrence Ronald Lewis (FB/BS) Craig Lindell (SD)

Jim Liteky (BK) Monte May Martin Mayhew Kez McCorvey Richard McLean Scott McLean Eddie McMillan Tiger McMillon Leonard Melton Mark Meseroll Wayne Messam Travis Minor Wes Minton Marvin Mollnow (FB/VB) George Moore (SD) Joe Moss Bill Musselman Bob Nellums Kenny O'Neal Rod Owens Ralph Parkman Bob Pence (BK) Zach Perkins (BK) Jalen Ramsev James Rhoden John Ricciardi Eric Riley Phillip Riley Patrick Robinson Deion Sanders (FB/BS) Bob Schmelz Carlton Scott Stanley Scott Tom Sebring Antone Smith Barry Smith Sammie Smith Gary Snells **Roosevelt Snipes** Dante Snodgrass

Ray Staab Rohn Stark Oliver Strickland Germaine Stringer Malachi Tatum Clay Terrell J.T. Thomas Johnny Thombleson Shelton Thompson Craphonso Thorpe Sonny Titus Tamarick Vanover Pat Versprille Jim Vining (SD) Javon Walker B.J. Ward Peter Warrick Ronald Weaver (SD) Bill Weigel (BK) Joe Wells Bill Whaley Kermit Whitfield Brett Williams Ross Winter (BK/XC) Gary Woolford Harvey Zion Note: track & field/football two-sport athletes unless indicated ()

12

Key:

FB - football BK - basketball BS - baseball SD - swim & dive VB - volleyball GYM - gymnastics XC - cross country GF - golf

Women's Track & Field **All-Time Multi-Sport Athletes**

Debbie Allen (BK) Rose Benoit (SD) Susan Brand (BK/SD) Deja Bush (SB) Brenda Cliette (BK) Linda Crutchfield (BK/VB) Tiffany Daniels (BK/VB) Cathy Erickson (BK) Vanessa Fuchs (BK) Laura Gibbons (BK/VB) Scooby Golden (BK) Nancy Helms (VB) Jametta Jackson (VB) Margaret Kane (VB) Kari Keith (SB) Avis Latham (VB) Charlene Law (BK/VB) Wendy Markham (VB) Sally Ray ((VB) Sue Ray (VB/SB) Peggy Reed (VB) Pat Sargeant (VB/BK/SD) JoAnne Sharpe (VB/BK/SD) Dawn Shields (BK) Liberty Taylor (BK)



In addition to starring in softball, Kari Keith was an All-American iavelin thrower for the Noles. Susie Thrapp (XC/BK) Nancy Townsend (VB) Kiara Wright (VB)

Note: In addition to track & field, the additional sports are indicated ()

- Key:
- BK basketball SB - softball
- SD swim & dive
- VB volleyball
- XC cross country

Left and right: Phillip Riley was a four-time All-American on the track, starring in the hurdles He won the 1995 NCAA Indoor 55-meter hurdles title. A four-time ACC champion. he was the Most Valuable Performer at the 1994 ACC Indoor Championships as the last man to sweep both the short sprint and hurdles titles. He caught 38 passes for 433 vards and 5 touchdowns as a wide receiver. Michael Ray Garvin, a seven-time sprint All-American on the track - leading all twosport Noles - holds the single-season record for kickoff return vards







Antonio Cromartie competed in the 400-meter dash and the 4x400 relay on the track when he wasn't returning interceptions for touchdowns, like he did against the University of Mian

Bob Perrone, a one-time high jumper for the Noles, is the curator of Florida State athletic history. His nolefan.org website, and his personal assistance, were instrumental in producing this section in particular, and this record book as a whole.

Men's Track & Field All-Time Multi-Sport Athletes

Seminoles Send 13 to Tokyo for 2020 Olympics

The Florida State track and field and cross country programs sent a total of 13 athletes representing 11 different countries to the 2020 Tokyo Olympics in Tokyo, Japan, on July 23-August 8 2021.13 is the second-most Olympians the Seminoles have sent since 2016 when they sent 15 athletes to Rio de Janeiro, Brazil. The Seminoles' 13 athletes were the fifth most among schools in the NCAA. FSU also had the most athletes in the ACC competing in Tokyo.

The Seminole Olympians were led by Kevin Borlee (Belgium), Linden Hall (Linden Hall) and Kimberly Williams (Jamaica) who each placed in the top eight in their respective events.

A 2009 graduate, Borlee helped the Belgium 4x400m mixed relay to a fifth-place finish with a time of 3:11.51. The Belgium team was just under two seconds slower than the gold medalist Poland team.

Hall had the top individual performance from the Seminole Olympians with a sixth-place finish in the 1500m run for the Australian National Team. Hall saved her best for last with a personal-best time of 3:59.01.

Williams had a great showing in the women's triple jump for the Jamaican National Team. Williams placed eighth with a jump of 14.51m.

Other Seminoles to compete in the 2020 Tokyo Olympics included Jonathan Borlee (Belgium), Andrew Coscoran (Ireland), Kemar Hyman (Cayman Islands), Mulem Jean (Haiti), Susan Krumins (Netherlands), Shanice Love (Jamaica), Alonzo Russell (Bahamas), Zac Seddon (Great Britain), Istvan Szogi (Hungary) and Anne Zagre (Belgium).



Linden Hall (Australia) finished sixth in the 1500m run to lead the Seminole Olympians in the 2020 Tokyo Olympics.

NCAA Track & Field Programs with Most 2020 Olympians

- 1. USC (15)
 - Oregon (15) Georgia (15)
- 4. Florida (14)
- 5. Florida State (13)
- 6. LSU (12)
- 7. Florida (11)
- Texas A&M (11)

Olympians



1972 (Munich, Germany) Margaret Coomber (Great Britain) 800m Danny Smith (Bahamas) 110 Hurdles/4x100 Relay



Montréal 1976

1976 (Montreal, Canada)

100m

Esmeralda Garcia (Brazil) Danny Smith (Bahamas) 110 Hurdles/4x100



1984 (Los Angeles, USA)

Bradley Cooper (Bahamas) Discus Ovrill Dwyer-Brown (Jamaica) 400 Hurdles Brenda Cliette (USA) 200m Esmeralda Garcia (Brazil) 100m/Long Jump Randy Givens (USA) 200m Walter McCoy (USA) 4x400 Relay (gold) Marita Payne (Canada) 400m/4x100 Relay (silver) 4x400 Relay (silver)



S E O U L 1 9 8 8 1988 (Seoul, South Korea) Arthur Blake (USA) 110 Hurdles Bradley Cooper (Jamaica) Discus Marita Payne (Canada) 400m/ 4x400 Relay



1992 (Barcelona, Spain)

Arthur Blake (USA) Tom Reither (Chile)

110 Hurdles Michelle Finn (USA) 200m/4x100 Relay (gold) Pole Vault



400 Hurdles (silver)



2000 (Sydney, Australia)

Kim Batten (USA) Samantha George (Canada) lain Harnden (Zimbabwe) Jayson Jones (Belize)

400 Hurdles 4x400 Relay 400 Hurdles 200m



2004 (Athens, Greece) 200m Brian Dzingai (Zimbabwe) Kimberly Walker (Trinidad & Tobago) 4x100 Relay

Olympians Cont.



2008 (Beijing, China)

Gonzalo Barroilhet (Chile) Decathlon Jonathan Borlee (Belgium) 400m/4x400 Relay Kevin Borlee (Belgium) 400m/4x400 Relay Ricardo Chambers (Jamaica) 400m/4x400 Relay Rafeeq Curry (USA) Triple Jump Walter Dix (USA) 100m (bronze)/200m(bronze) Brian Dzingai (Zimbabwe) 200m Jayson Jones (Belize) 200m Tom Lancashire (Great Britain) 1500m Andrew Lemoncello (Great Britain) Steeplechase Ngoni Makusha (Zimbabwe) Long Jump Barbara Parker (Great Britain) Steeplechase Dorian Scott (Jamaica) Shot Put



2016 (Rio de Janeiro, Brazil)

Marvin Bracy (USA)	100m
Stefan Brits (South Africa)	Long Jump
Jonathan Borlee (Belgium)	400m/4x400 Relay
Kevin Borlee (Belgium)	400m/4x400 Relay
Linden Hall (Australia)	1500m
Kemar Hymàn (Cayman Isla	ands) 100m
Meme Jean (Hàiti)	100 Hurdles
Kellion Knibb (Jamaica)	Discus
Susan Kuijken Krumins (Th	e Netherlands) 5000m/10,000m
Violah Lagat (Kenya)	í1500m
Stephen Newbold (Bahama	s) 4x400 Relay (bronze)
Colleen Quialey (USA)	Steeplechase
Alonzo Russell (Bahamas)	400m/4x400 Relay (bronze)
Kimberly Williams (Jamaica) Triple Jump
Anne Zagre (Belgium)	100 Hurdles
• • • /	



2012 (London, England)

Gonzalo Barroilhet (Chile) Decathlon Jonathan Borlee (Belgium) 400m/4x400 Relay Kevin Borlee (Belgium) 400m/4x400 Relay Hannah England (Great Britain) 1500m 100m Kemar Hyman (Cayman Islands) Lacy Janson (USA) Pole Vault Maurice Mitchell (USA) 200m Ciaran O'Lionaird (Ireland) 1500m Barbara Parker (Great Britain)Steeplechase 5000m Dorian Scott (Jamaica) Shot Put Kimberly Williams (Jamaica) **Triple Jump** Anne Zagre (Belgium) 100 Hurdles



2020 (Tokyo, Japan)

Kevin Borlee (Belgium)	400m & 4x400m Mixed Relay
Jonathan Borlee (Belgium) 400m Š
Andrew Coscoran (Ireland	ĺ) 1500m
Linden Hall (Australia)	í 1500m
Kemar Hymàn (Cayman Is	slands) 100m
Mulern Jean (Haiti)	100m Hurdles
Susan Krumins (Netherlar	
Shanice Love (Jamaica)	Discus
Alonzo Russell (Bahamas) 1500m
Zac Seddon (Great Britain	3000m Steeplechase
Istvan Szogi (Hungary)	1500m
Kimberly Williams (Jamaic	
Anne Zagre (Belgium)	100m

USTFCCCA Regional Awards



Indoor Track & Field

South Region Men's Athlete of the Year

2020	Trey Cunningham (track)	
2022	Trey Cunningham (track)	
South Region		
Wome	en's Athlete of the Year	
2011	Kimberly Williams (field)	
2012	Kimberly Williams (field)	
2020	Ka'Tia Seymour (track)	

South Region Men's Coach of the Year

2006	Bob Braman
2007	Bob Braman
2008	Bob Braman
2009	Bob Braman
2012	Bob Braman
2014	Bob Braman



Cross Country

South	Region	
Men's	Athlete of the Year	
2010	Ciaran O'Lionaird	
2011	David Forrester	
2012	Jakub Zivec	
2021	Adriaan Wildschutt	
South Region		
Wome	n's Athlete of the Year	
2002	Vicky Gill	
2003	Vicky Gill	
2006	Susan Kuijken	
2007	Susan Kuijken	
2011	Amanda Winslow	
2012	Violah Lagat	
2013	Colleen Quigley	
2014	Colleen Quigley	

2019 Militsa Mircheva **South Region** Men's Coach of the Year 2004 Bob Braman 2005 **Bob Braman** 2011 Bob Braman Bob Braman 2012 2015 Bob Braman **South Region** Women's Coach of the Year 2007 Karen Harvey 2008 Karen Harvey 2010 Karen Harvey 2012 Karen Harvey

2013 Karen Harvey

2018 Kelly Phillips

Outdoor Track & Field

South Region

Men's Athlete of the Year

2007 Walter Dix (track)

2012 Maurice Mitchell (track)

South Region Women's Athlete of the Year

2008 Hannah England (track)

- 2009 Kimberly Williams (field)
- 2011 Kimberly Williams (field)
- 2019 Ka'Tia Seymour (track)

South Region Men's Coach of the Year

2007 Bob Braman 2008 Bob Braman

2012 Bob Braman



2013 Bob Braman

South Region

Women's Coach of the Year

2016 Bob Braman 2021 Bob Braman

South Region

Men's Asst. Coach of the Year 2012 Ken Harnden

South Region

Women's Asst. Coach of the Year

- 2008 Karen Harvey 2009 Karen Harvey 2012 Karen Harvey
- 2013 Karen Harvev 2017 Dorian Scott

2020	Bob Braman
South	Region
Men's	Asst. Coach of the Year
2010	Ken Harnden
2013	Ken Harnden
2014	Dennis Nobles
2018	Keith Herston
South	Region
Wome	n's Asst. Coach of the Year
2011	Dennis Nobles
2012	Dennis Nobles

Dennis Nobles
Karen Harvey
Brandon Hon
Brandon Hon
Kelly Phillips

Hall of Famers



Two-time NCAA champions Garrett Johnson and Lacy Janson were indicuted into the Florida State Athletics Hall of Fame in 2016. The former Noles were also Academic All-Americans.

FSU Athletic Hall of Fame Inductees

MEN

Ken Misner (1977) Mike Conley (1980) Danny Smith (1981) Jesse Forbes (1983) Bradley Cooper (1984) Mike Roberson (1985) Walter McCoy (1986) Don Merrick (1990) Ken Miller (1991) Carlos Fraundorfer (1993) Jim Casteel, Jr. (1995) Ronald Harrison (1997) Jerry McDaniel (1998) Allen Williams (1999) Leander McKenzie (2002) Herb Wills (2006) John Poston (2008) Jeff Bray (2009) Garrett Jonson (2016) Rafeeq Curry (2017) Walter Dix (2018) Bob Perrone (2018) Ngoni Makusha (2021)

WOMEN

Randy Givens (1989) Michelle Finn (1990) Marita Payne (1991) Kim Batten (1997) Angela Wright (2001) Holly Kelly (2004) Brenda Cliette (2007)

Track & Field Track & Field

Track & Field

Track & Field Moore-Stone Award Track & Field

> Track & Field Track & Field



Tonya Carter (2010) Tonja Brown (2011) Vicky Gill (2015) Esmeralda Garcia (2015) Lacy Janson (2016) Teresa Bundy (2018) Susan Kuijken (2019)

COACHES

Mike Long (1978) Dick Roberts (1989) Terry Long (2005)

MULTI-SPORT*

Barry Smith (1979) Rohn Stark (1986) Ken Lanier (1987) Bobby Butler (1987) Greg Allen (1990) Deion Sanders (1994) Warrick Dunn (2002) Terrell Buckley (2003) Sammie Smith (2013) Verlyn Giles (2016)

* - also competed in track & field, or coached cross country



Batten enshrined in National Track & Field Hall of Fame

Kim Batten, an eight-time All-American at Florida State from 1987-91

across a multitude of events, was the first Seminole inducted

Track & Field

Football

Football

Football

Football

Football

Football

Football

Football

Football

Golf Coach



into The National Track & Field Hall of Fame in 2012.

The Rochester, N.Y. native went on to win six U.S. national titles and an Olympic silver medal at the 1996 Atlanta Games in the 400-meter hurdles. She won the 1995 World Athletics Championships, setting the world record in the process. It was one of three medal finishes at the World Championships for Batten, who also won gold at the 1996 Pan American Games.

The three-time Metro Conference Championships Outstanding Performer guided the Noles to three consecutive team titles, claiming 10 conference titles. She was an eight-time All-American, across four different events.

In addition to the 400-meter hurdles, Batten enjoyed success at the collegiate national level in the 100-meter hurdles, triple jump, long jump and on FSU's 4x100 and 4x400 sprint relay teams.

She is enshired at the Hall of Fame's home inside The Armory in New York City.

Hall of Famers Track & Field Hall of Fame of Florida

FSU well-represented among state's elite

Florida State didn't field its first men's track & field team until 1949, and it wasn't until coach Mike Long's 23-year run (1955-77) that the Seminoles began turning out strong teams. The relative late arrival on the scene has not kept the program from turning out top talent.

Since its inception in 1975, the Track & Field Hall of Fame of Florida. Inc. includes 57 inductees - athletes, coaches and officials with FSU connections. Long was a member of the inaugural class and has been joined by his coaching sons Terry, Jim and Curtiss.

Rafeeq Curry, an NCAA champion and Olympic triple jumper for Noles, was inducted in 2020 along with long-time official John Goldinger.

That there isn't a physical facility to showcase the 279 enshrinees, it's none-the-less an impressive group, representative of the state's standing as one of the top producers of track & field talent around the globe.

From one-time World record-holders Kim Batten, Danny Smith and Don Merrick, to esteemed assistant Dennis Nobles, FSU's Hall of Fame representation is impressive.

Among the enshrined Noles are nine Olympians, including medalists Walter Dix, Michelle Finn, Walter McCoy and Batten, and 11 who won NCAA titles.

Inudctee	Town affiliation	Inducted
Kim Batten	Tallahassee	2006
Alice Bennett-Sims	Tallahassee	2018
Arthur Blake	Haines City	1989
Vesco Bradley	Tampa	1984
Bob Braman	Tallahassee	2009



The last three Florida State track & field coaches - Dick Roberts, Bob Braman and Terry Long - are among the 49 with Seminole connections inducted into the Track & Field Hall of Fame of Florida. They are among 10 on the list who were coaches at FSU, including Mike Long and former cross country head coach Don Brogle. Roberts and Long also competed on the track for the Noles.

John Brogle Bobby Brooks Tonja Brown Jeff Clark Octavius "Ocky" Clark Billy Close Mike Conley **Bradley Cooper** Rafeeq Curry Walter Dix Rudy Falana Michelle Finn Jesse Forbes Carlos Fraundorfer Tyrone Frederick Donnie Frost Joel Garren John Goldinger Robb Gomez David Halliday Charles Harris Ron Harrison Gene Hillesland Andrea Hunter Thompson Orlando Dr. Richard Husband Tallahassee Thomas Johnson

St. Petersburg Dunedin Bradenton Orlando Sanford Tallahassee Tallahassee Tallahassee Coral Gables Coral Springs Largo Orlando Tallahassee Tampa Miami Quincy Bradenton Tallahassee St. Petersburg Palm Coast Sanford Orlando Tallahassee Ft. Lauderdale

-	-
2006 2007	Mike Kelly Holly Kell
1986 1986	Janet Lev Dr. Curtis
1992	Jim Long
2012	Mike Long
1982	Terry Lon
1982	Walter Mo
2020	Jerry Mc
2014	Kim McKe
2001	Leander I
1987	Michael N
1996	Don Merr
1992	Ken Misn
2004	Kathy Mod
2017	Dr. Greg
1986	Dennis N
2020	Bill Rober
2014	Phillip Ro
2017	Del Rame
2002	Phillip Ril
1999	Danny Sr
1991	Sammie S
2016 1996	Ronnie Ta Wilbur "C
2011	Herb Wills
<u>-</u> UII	

ly	Winter Park	1981
lly	Miami	2000
vy	Orlando	1991
ss Long	Tallahassee	2009
9	Tallahassee	1990
ng	Tallahassee	1975
ng	Tallahassee	1981
IcCoy	Daytona Beach	1981
Daniel	Tallahassee	2000
Kenzie	Tallahassee	1993
McKenzie	Tallahassee	2004
McIntosh	West Palm Beach	1987
rick	DeLand	1983
ner	St. Petersburg	1981
ore-Anguish	Miami	2003
Phifer	Tallahassee	1985
lobles	Tallahassee	2012
erts	Tallahassee	1990
olle	Ft. Lauderdale	2018
iers	Dunedin	2006
iley	Orlando	2011
mith	Tallahassee	1978
Smith	Apopka	2014
Taylor	Orlando	2005
Chip" Wells	Orlando	2005
ls	Tallahassee	1987





Photos from left to right: Coach Mike Long (1955-77) was in the inaugural Hall of Fame class. Teammates Mike Roberson and Walter McCoy were highly decorated. Ken Misner was the first All-American distance runner at FSU inducted. Top right: Tonja Brown was the first FSU woman to win an individual NCAA title (400 hurdles), which was also the premier event for Leander McKenzie (below)





Track & Field



<u>Men's Track & Field All-Time</u> Finishes

	<u>en s Irauk o</u>	<u>, , , , , , , , , , , , , , , , , , , </u>	
Me	n - ACC/Metro &	NCAA	
Year	ACC Indoor/Outdoor	NCAA Indoor	NCAA Outdoor
1992	4th /3rd	22nd (t)	25th
1993	3rd /4th	-	31st (t)
1994	1st /2nd	24th (t)	30th (t)
1995	6th/4th	21st (t)	47th (t)
1996	4th/4th	2131(1)	21st (t)
1997	6th/4th	_	74th (t)
1998	4th/4th		7 - 11 (1)
1999	4th/5th	_	-
2000	4th/2nd	_	-
2000	3rd/2nd	26th (t)	64th (t)
2001	2nd/1st	50th	44th (t)
2002	1st/1st	49th (t)	57th (t)
2003	1st/ 2nd	49th (t)	20th (t)
2004	1st/1st	8th	4th (t)
2005	1st/1st	3rd	401(t) 1st
2000	1st/1st	2nd	1st*
2008	1st /1st	2nd	1st
2009	1st/1st (t)	3rd	2nd (t)
2010 2011	1st/1st 2pd/1st	12th 5th	8th
	2nd/1st		2nd
2012	1st/2nd	8th(t)	4th
2013	2nd/1st	18th (t)	9th
2014	1st/1st	4th	20th (t)
2015	2nd/1st	38th (t)	19th (t)
2016	6th/4th (t)	37th (t)	64th (t)
2017	3rd/3rd	58th (t)	51st (t)
2018	1st/1st	21st	11th
2019	1st (t)/3rd	6th (t)	17th
2020	1st/dnc	dnc	dnc
2021	3rd/1st	6th	10th
Year	Metro Outdoor	NCAA Indoor	NCAA Outdoor
1977	1st	28th (t)	-
1977 1978	1st 1st		- 22nd
1977 1978 1979	1st 1st 1st	28th (t) 20th -	- 22nd 11th (t)
1977 1978 1979 1980	1st 1st 1st 1st	28th (t)	- 22nd 11th (t) 3rd (t)
1977 1978 1979 1980 1981	1st 1st 1st 1st 1st	28th (t) 20th - 12th -	- 22nd 11th (t) 3rd (t) 28th (t)
1977 1978 1979 1980 1981 1982	1st 1st 1st 1st 1st 1st	28th (t) 20th -	- 22nd 11th (t) 3rd (t)
1977 1978 1979 1980 1981 1982 1983	1st 1st 1st 1st 1st 1st 1st	28th (t) 20th - 12th - 38th (t)	22nd 11th (t) 3rd (t) 28th (t) 33rd (t)
1977 1978 1979 1980 1981 1982 1983 1984	1st 1st 1st 1st 1st 1st 1st 1st	28th (t) 20th - 12th -	22nd 11th (t) 3rd (t) 28th (t) 33rd (t) - 28th
1977 1978 1979 1980 1981 1982 1983 1984 1985	1st 1st 1st 1st 1st 1st 1st	28th (t) 20th - 12th - 38th (t) - 21st (t)	- 22nd 11th (t) 3rd (t) 28th (t) 33rd (t) - 28th 34th (t)
1977 1978 1979 1980 1981 1982 1983 1984 1985 1986	1st 1st 1st 1st 1st 1st 1st 1st 1st	28th (t) 20th - 12th - 38th (t) - 21st (t) - 13th (t)	- 22nd 11th (t) 3rd (t) 28th (t) 33rd (t) - 28th 34th (t) 31st (t)
1977 1978 1979 1980 1981 1982 1983 1984 1985 1986 1987	1st 1st 1st 1st 1st 1st 1st 1st 1st 1st	28th (t) 20th - 12th - 38th (t) - 21st (t) - 13th (t) 37th (t)	- 22nd 11th (t) 3rd (t) 28th (t) 33rd (t) - 28th 34th (t)
1977 1978 1979 1980 1981 1982 1983 1984 1985 1986 1987 1988	1st 1st 1st 1st 1st 1st 1st 1st 1st 1st	28th (t) 20th - 12th - 38th (t) - 21st (t) - 13th (t)	- 22nd 11th (t) 3rd (t) 28th (t) 33rd (t) - 28th 34th (t) 31st (t)
1977 1978 1979 1980 1981 1982 1983 1984 1985 1986 1987 1988 1989	1st 1st 1st 1st 1st 1st 1st 1st 1st 1st	28th (t) 20th - 12th - 38th (t) - 21st (t) - 13th (t) 37th (t)	- 22nd 11th (t) 3rd (t) 28th (t) 33rd (t) - 28th 34th (t) 31st (t)
1977 1978 1979 1980 1981 1982 1983 1984 1985 1986 1987 1988 1989 1990	1st 1st 1st 1st 1st 1st 1st 1st 1st 1st	28th (t) 20th - 12th - 38th (t) - 21st (t) - 13th (t) 37th (t)	- 22nd 11th (t) 3rd (t) 28th (t) 33rd (t) - 28th 34th (t) 31st (t)
1977 1978 1979 1980 1981 1982 1983 1984 1985 1986 1987 1988 1989	1st 1st 1st 1st 1st 1st 1st 1st 1st 1st	28th (t) 20th 12th 38th (t) 21st (t) 37th (t) 21st (t) -	- 22nd 11th (t) 3rd (t) 28th (t) 33rd (t) - 28th 34th (t) 31st (t)
1977 1978 1979 1980 1981 1982 1983 1984 1985 1986 1987 1988 1989 1990	1st 1st 1st 1st 1st 1st 1st 1st 1st 1st	28th (t) 20th - 12th - 38th (t) - 21st (t) - 13th (t) 37th (t)	- 22nd 11th (t) 3rd (t) 28th (t) 33rd (t) - 28th 34th (t) 31st (t)
1977 1978 1979 1980 1981 1982 1983 1984 1985 1986 1987 1988 1989 1990 1991	1st 1st 1st 1st 1st 1st 1st 1st 1st 1st	28th (t) 20th 12th 38th (t) 21st (t) 13th (t) 37th (t) 21st (t) - - - NCAA Indoor	22nd 11th (t) 3rd (t) 28th (t) 33rd (t) - 28th 34th (t) 31st (t) 21st (t) -
1977 1978 1979 1980 1981 1982 1983 1984 1985 1986 1987 1988 1989 1990 1991 Year	1st 1st 1st 1st 1st 1st 1st 1st 1st 1st	28th (t) 20th 12th 38th (t) 21st (t) 37th (t) 21st (t) -	22nd 11th (t) 3rd (t) 28th (t) 33rd (t) - 28th 34th (t) 31st (t) 21st (t) -
1977 1978 1979 1980 1981 1982 1983 1984 1985 1986 1987 1988 1989 1990 1991 Year 1972	1st 1st 1st 1st 1st 1st 1st 1st 1st 1st	28th (t) 20th 12th 38th (t) 21st (t) 13th (t) 37th (t) 21st (t) - - - NCAA Indoor	22nd 11th (t) 3rd (t) 28th (t) 33rd (t) - 28th 34th (t) 31st (t) 21st (t) -
1977 1978 1979 1980 1981 1982 1983 1984 1985 1986 1987 1988 1989 1990 1991 Year 1972 1973	1st 1st 1st 1st 1st 1st 1st 1st 1st 1st	28th (t) 20th - 12th - 38th (t) - 21st (t) - 13th (t) 21st (t) - - NCAA Indoor - 26th (t)	- 22nd 11th (t) 3rd (t) 28th (t) 33rd (t) 28th 34th (t) 31st (t) 21st (t) - - - - - - - - -
1977 1978 1979 1980 1981 1982 1983 1984 1985 1986 1987 1988 1989 1990 1991 Year 1972 1973 1974	1st 1st 1st 1st 1st 1st 1st 1st 1st 1st	28th (t) 20th - 12th - 38th (t) - 21st (t) - 13th (t) 21st (t) - - NCAA Indoor - 26th (t) 7th (t) 14th (t)	- 22nd 11th (t) 3rd (t) 28th (t) 33rd (t) 28th 34th (t) 31st (t) 21st (t) - - - - - - - - -
1977 1978 1979 1980 1981 1982 1983 1984 1985 1986 1987 1988 1989 1990 1991 Year 1972 1973 1974 1975 1976	1st 1st 1st 1st 1st 1st 1st 1st 1st 1st	28th (t) 20th - 12th - 38th (t) - 21st (t) - 13th (t) 37th (t) 21st (t) - - NCAA Indoor - 26th (t) 7th (t) 14th (t) 20th (t)	- 22nd 11th (t) 3rd (t) 28th (t) 33rd (t) - 28th 34th (t) 31st (t) 21st (t) - - - - - - - - - - - - - - - - - - -
1977 1978 1979 1980 1981 1982 1983 1984 1985 1986 1987 1988 1989 1990 1991 Year 1972 1973 1974 1975 1976 Year	1st 1st 1st 1st 1st 1st 1st 1st 1st 1st	28th (t) 20th - 12th - 38th (t) - 21st (t) - 13th (t) 21st (t) - - NCAA Indoor - 26th (t) 7th (t) 14th (t)	22nd 11th (t) 3rd (t) 28th (t) 33rd (t) 28th 34th (t) 31st (t) 21st (t) - - - - - - - - - - - - - - - - - - -
1977 1978 1979 1980 1981 1982 1983 1984 1985 1986 1987 1988 1989 1990 1991 Year 1975 1976 Year 1975	1st 1st 1st 1st 1st 1st 1st 1st 1st 1st	28th (t) 20th - 12th - 38th (t) - 21st (t) - 13th (t) 37th (t) 21st (t) - - NCAA Indoor - 26th (t) 7th (t) 14th (t) 20th (t)	- 22nd 11th (t) 3rd (t) 28th (t) 33rd (t) - 28th 34th (t) 31st (t) 21st (t) - - - - - - - - - - - - - - - - - - -
1977 1978 1979 1980 1981 1982 1983 1984 1985 1986 1987 1988 1989 1990 1991 Year 1975 1974 1975 1976 Year 1949 1950	1st 1st 1st 1st 1st 1st 1st 1st 1st 1st	28th (t) 20th - 12th - 38th (t) - 21st (t) - 13th (t) 37th (t) 21st (t) - - NCAA Indoor - 26th (t) 7th (t) 14th (t) 20th (t)	- 22nd 11th (t) 3rd (t) 28th (t) 33rd (t) - 28th 34th (t) 31st (t) 21st (t) - - - - - - - - - - - - - - - - - - -
1977 1978 1979 1980 1981 1982 1983 1984 1985 1986 1987 1988 1989 1990 1991 Year 1975 1976 Year 1949 1950 1951	1st 1st 1st 1st 1st 1st 1st 1st 1st 1st	28th (t) 20th - 12th - 38th (t) - 21st (t) - 13th (t) 37th (t) 21st (t) - - NCAA Indoor - 26th (t) 7th (t) 14th (t) 20th (t)	
1977 1978 1979 1980 1981 1982 1983 1984 1985 1986 1987 1988 1989 1990 1991 Year 1972 1973 1974 1975 1976 Year 1949 1950 1951 1963	1st 1st 1st 1st 1st 1st 1st 1st 1st 1st	28th (t) 20th - 12th - 38th (t) - 21st (t) - 13th (t) 37th (t) 21st (t) - - NCAA Indoor - 26th (t) 7th (t) 14th (t) 20th (t)	- 22nd 11th (t) 3rd (t) 28th (t) 33rd (t) - 28th 34th (t) 31st (t) 21st (t) 21st (t) - - - - - - - - - - - - - - - - - - -
1977 1978 1979 1980 1981 1982 1983 1984 1985 1986 1987 1988 1989 1990 1991 Year 1972 1973 1974 1975 1976 Year 1949 1950 1951 1963 1968	1st 1st 1st 1st 1st 1st 1st 1st 1st 1st	28th (t) 20th - 12th - 38th (t) - 21st (t) - 13th (t) 37th (t) 21st (t) - - NCAA Indoor - 26th (t) 7th (t) 14th (t) 20th (t)	
1977 1978 1979 1980 1981 1982 1983 1984 1985 1986 1987 1988 1989 1990 1991 Year 1972 1973 1974 1975 1976 Year 1949 1950 1951 1963 1968 1969	1st 1st 1st 1st 1st 1st 1st 1st 1st 1st	28th (t) 20th - 12th - 38th (t) - 21st (t) - 13th (t) 37th (t) 21st (t) - - NCAA Indoor - 26th (t) 7th (t) 14th (t) 20th (t)	- 22nd 11th (t) 3rd (t) 28th (t) 33rd (t) - 28th 34th (t) 31st (t) 21st (t) 21st (t) - - - - - - - - - - - - - - - - - - -
1977 1978 1979 1980 1981 1982 1983 1984 1985 1986 1987 1988 1989 1990 1991 Year 1972 1973 1974 1975 1976 Year 1949 1950 1951 1963 1968 1969 1970	1st 1st 1st 1st 1st 1st 1st 1st 1st 1st	28th (t) 20th - 12th - 38th (t) - 21st (t) - 13th (t) 37th (t) 21st (t) - - NCAA Indoor - 26th (t) 7th (t) 14th (t) 20th (t)	- 22nd 11th (t) 3rd (t) 28th (t) 33rd (t) - 28th 34th (t) 31st (t) 21st (t) 21st (t) - - - - - - - - - - - - - - - - - - -
1977 1978 1979 1980 1981 1982 1983 1984 1985 1986 1987 1988 1989 1990 1991 Year 1972 1973 1974 1975 1976 Year 1949 1950 1951 1963 1968 1969 1970 1971	1st 1st 1st 1st 1st 1st 1st 1st 1st 1st	28th (t) 20th - 12th - 38th (t) - 21st (t) - 13th (t) 37th (t) 21st (t) - - - - - - - - - - - - - - - - - - -	

All-Time Men's Head Coaches

Ken Miller, 1949-54

Ken Miller was the first head track & field coach in Florida State history, leading the program for six seasons. Miller oversaw the program's launch, including the site of the original track on the old west campus, near where Tallahassee Community College is today. The Seminoles compiled a 20-15 record during his career. After competing at Marin Junior College and the University of Oregon, he began coach at the high school level before moving on to the University of Michigan. Following World War II, Miller was named



head coach at Lock Haven (Pa.) State College, where he earned his doctorate degree before taking the FSU position.

Mike Long, 1955-77

Mike Long came to Florida State as an assistant football coach in the fall of 1953 from Fort Myers, but soon expanded his duties to the basketball court and track, where he settled into the post as the patriarch of the program. In his 23 years at the helm, the Seminoles amassed a remarkable 131-32 record, including five undefeated seasons. On six other occasions his team's lost just one meet. He excelled as a coach in the heat of battle and instilled a fierce sense of competitiveness in his athletes. Universally acknowledged



as the Father of Florida State Track & Field, he put the Seminoles on the national map. The Mike Long Track complex is named in his honor.

Dick Roberts, 1978-88

Dick Roberts spent 18 years as a member of the FSU coaching staff, leading the Seminole to a 92-25-1 record while claiming 11 consecutive Metro Conference titles and nine top 20 finishes. He coached 34 athletes to 71 All-American honors, including four national champions. Among that group was two-time Olympian and national champion Walter McCoy, who returned from the Los Angeles Games with a gold medal in the 4x400 relay. He spent eight seasons as an assistant to Mike Long in addition to serving as the head cross



country coach and an academic advisor. As an FSU student-athlete (1961-64), the St. Petersburg, Fla., native, lettered three times as a middle distance runner, and held several school records.

Terry Long, 1989-2003

Terry Long spent 15 seasons as the head coach of the men's, maintaining the same level of excellence that was established by his father, Mike, and that he enjoyed as an FSU student-athlete. An outstanding hurdler, he had the nation's fastest time in the 220 hurdles as a senior. Long guided FSU to its first Atlantic Coast Conference champions, winning four consecutive league titles - indoor and outdoor - during a three-year span. One of his many highly-acclaimed student-athletes was Kim Batten, who claimed a silver



medal in the 400 hurdles at the 1996 Olympic Games in Atlanta and also competed in the Sydney Games four years later. Long's association with the program began as a 13-year-old, when his father Mike began his FSU legacy in 1953 and stepped into the same role 21 years after his retirement.

Bob Braman, 2004-present

Bob Braman has guided the Noles to their greatest heights since succeeding Long. The three-time National Coach of the Year put the FSU men on top of the podium at the conclusion on three consecutive NCAA Outdoor Championship meets (2006-08). In addition, the Noles have had a stranglehold in the ACC, piling up 24 conference titles between the indoor and outdoor seasons. His complete bio can be found in the coaches' section.



Women's Track & Field All-Time Finishes

All-Time Women's Head Coaches Frankie Hall, 1969

Dr. Frances "Frankie" Hall gave life to the program in 1969. The inaugural season saw Hall take 10 athletes to San Marcos, Texas for the first women's collegiate national track & field championship in history. Florida State placed 11th and produced three All-Americans. Hall, a faculty member in the PE department, was a volunteer. The conference room at the track was dedicated to her in 2017.



Judy Blucker, 1970

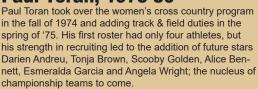
Judy Blucker, a fixture in the early years of FSU women's athletics, succeeded Hall as the coach in 1970 while completing her Ph.D. in Physical Education. She was also the coach of the 1969 volleyball, and 1969 and 1970 softball teams. Under her watch the team competed in the national championship meet for a second consecutive year.




Ken Miller, 1971-74

Ken Miller, the first men's track & field coach, brought stability to the women's program. During his oversight the women transitioned from the DGWS to AIAW. Sharon Burgess emerged as a star under Miller; a three-time All-American in the mile. A professor throughout his 28year career (1949-77), Miller was the acting AD in '57 and was inducted into the Hall of Fame in 1991.

Paul Toran, 1975-80





Roger Smith, 1981-82 Roger Smith arrived from Wyoming and began adding to

Roger Smith arrived from Wyoming and began adding to a nucleus of talent, bent on "producing a national caliber program." He did, after adding would-be legends Randy Givens and Marita Payne to his first class. He produced second and third-place finishes at the '81 AIAW Indoor and Outdoor National Championships and a fourth-place indoor finish in '82, before taking a leave of absence.

Gary Winckler, 1983-85

Gary Winckler, an assistant to Smith, was elevated to interim coach in '82 and appointed head coach in '83. The Noles enjoyed their greatest seasons, winning the '84 NCAA Outdoor - the first by an FSU women's team - and '85 NCAA Indoor titles. In his three seasons the Noles finished out the top-four five times. Winckler departed for Illinois where he finished his Hall of Fame career.

Terry Long, 1986-2003

Terry Long took the helm of the women's program and in an 18-year run continued to turn out strong teams and outstanding individuals. He closed out FSU's Metro Conference era with three team titles behind future Olympic silver medalist Kim Batten. His '91 team finished 9th nationally. FSU won its first ACC outdoor title in 2000 under Long, who produced four NCAA champs and 69 All-Americans.

Bob Braman, 2004-present

Bob Braman has guided the FSU women to nine ACC team titles - five outdoor and four indoor - including sweeps in 2009, 2014 and 2021 as the women claimed the ACC Triple crown. They've posted four top-10 NCAA Indoor and three top-10 NCAA Outdoor finishes, boasting balanced lineups across all event areas.



Wc	omen - ACC/M	letro & NC	CAA
	ACC Indoor/Outdoor	NCAA Indoor	NCAA Outdoor
1992	5th /4th	-	34th (t)
1993	3rd /4th	-	49th (t)
1994	4th/3rd	-	39th (t)
1995	6th/4th	-	-
1996	3rd/2nd	20th	25th (t)
1997	2nd/2nd	28th (t)	25th (t)
1998	4th/3rd	-	-
1999	4th/2nd	55th (t)	55th (t)
2000	2nd/1st	-	38th (t)
2001	7th/3rd	-	-
2002	5th/2nd	42nd (t)	22nd (t)
2003	3rd/2nd	17th (t)	26th (t)
2004	5th/3rd	16th (t)	28th (t)
2005	6th/4th	-	-
2006	3rd/2nd	15th (t)	14th (t)
2007	4th/3rd	30th (t)	14th
2008	3rd/4th	6th	12th
2009	1st/1st	8th	4th
2010	2nd/2nd	7th	20th
2011	2nd/2nd	9th	20th (t)
2012	2nd/3rd	20th	20th
2013	2nd/2nd	15th	29th (t)
2014	1st/1st	39th (t)	16th (t)
2015	2nd/2nd	24th (t)	6th
2016	4th/1st	-	29th (t)
2017	3rd/2nd	-	19th (t)
2018	1st/3rd	26th	14th
2019	2nd/1st	34th	10th (t)
2020	6th/dnc	dnc	dnc
2021	1st/1st	16th	14th
Year	Metro Outdoor	NCAA Indoor	NCAA Outdoor
1981	-	2nd*	3rd*
1982	-	4th*	3rd
1983	-	28th	2nd
1984	-	4th	1st
1985	-	1st	2nd (t)
1986	-	6th (t)	14th (t)
1987	-	16th (t)	10th
1988	-	-	30th (t)
1989	1st	34th	-
1990	1st	-	13th
1991	1st	25th (t)	9th
- L.a.			

* - competed at AIAW National Championships. FSU began NCAA competition with the 1982 outdoor season.



Above: The 2021 women's track and field team swept the indoor and outdoor ACC Championships for the third time in school history.



National Champions

Men Outdoor

1979 Bradley Cooper Discus 200m Dash 1980 Mike Roberson 100m Dash 2005 Walter Dix 2006 Rafeeq Curry Triple Jump 2006 Walter Dix 200m Dash 2006 Garrett Johnson Shot Put 2007 Walter Dix 200m Dash 2007 Walter Dix 100m Dash 400m Dash 2007 Ricardo Chambers 2007 4x100-meter relay Bolden, Dix, Garvin, Clark 2008 Walter Dix 200m Dash 2008 Ngoni Makusha Long Jump Long Jump 2009 Ngoni Makusha 2009 Charles Clark 200m Dash 2009 Jonathan Borlee 400m Dash 2009 4x400-meter relay Williams, K. Borlee, Clark, J. Borlee 2011 Ngoni Makusha 100m Dash 2011 Ngoni Makusha Long Jump 200m Dash 2011 Maurice Mitchell 2011 4x100-meter relay Hyman, Makusha, Mitchell, Byram 2012 Maurice Mitchell 200m Dash


Indoor

1974	Danny Smith	60-yd Hurdles
1975	Danny Smith	60-yd Hurdles
1978	Walter McCoy	600-yd Run
1980	Mile Relay	
	Ross, Boodie, Simmons,	МсСоу
1995	Phillip Riley	55m Hurdles
2006	Walter Dix	200m Dash
2006	Garrett Johnson	Shot Put
2007	Walter Dix	200m Dash
2007	Ricardo Chambers	400m Dash
2008	Gonzalo Barroilhet	Heptathlon
2008	Drew Brunson	60m Hurdles
2011	Ngoni Makusha	Long Jump
2014	James Harris	High Jump
2014	Dentarius Locke	60m Dash
2022	Trey Cunningham	60m Hurdles











Most NCAA Titles - Individual

- **7 -** Walter Dix
- 5 Ngoni Makusha

Most NCAA Titles - Including Relays

- **8 -** Walter Dix
- **6 -** Ngoni Makusha

Women

Out	door	
1981	4x100-meter relay	
	Garcia, Bennett, Payne, C	Givens
1982	Tonja Brown	400m Hurdles
1982	Marita Payne	400m Dash
1983	4x100-meter relay	
	Wright, Payne, Cliette, Gi	vens
1983	4x400-meter relay	
	Givens, Cliette, Wright, Pa	ayne
1984	4x100-meter relay	
	Finn, Payne, Cliette, Give	ns
1984	4x400-meter relay	
	Davis, Cliette, Givens, Pa	
1984	Randy Givens	100m Dash
1984	Randy Givens	200m Dash
1984	Marita Payne	400m Dash
1985	Michelle Finn	100m Dash
1985	Esmeralda Garcia	Triple Jump
1987	4x100-meter relay	
	Levy, Davis, Thompson, F	inn
2002	Teresa Bundy	Triple Jump
2006	Lacy Janson	Pole Vault
2008	Hannah England	1500m Run
2009	Susan Kuijken	1500m Run
2009	Kimberly Williams	Long Jump
2009	Kimberly Williams	Triple Jump
2015	Colleen Quigley	Steeplechase
2015	Kala Funderburk	400m Dash
Ind	oor	
1981	4x200-meter relav	

1981	4x200-meter relay	
	Garcia, Bennett, Payne,	Givens
1982	4x800-meter relay	
	Wood, O.Brown, Borovic	ka, Coomber
1984	4x400-meter relay	
	O. Brown, Cliette, Davis,	Levy
1985	Michelle Finn	55m Dash
1985	Esmeralda Garcia	Triple Jump
2000	Tonya Carter	60 mDash
2003	Lacy Janson	Pole Vault
2008	Hannah England	Mile
2008	Susan Kuijken	3000m
2009	Kimberly Williams	Triple Jump
2010	Kimberly Williams	Triple Jump
2011	Kimberly Williams	Triple Jump



Most NCAA Titles - Individual 5 - Kimberly Williams 2 - Marita Payne, Randy Givens, Michelle Finn, Esmeralda Garcia, Lacy Janson, Hannah England, Susan Kuijken

Most NCAA Titles - Including Relays

7 - Marita Payne & Randy Givens

Men's All-Time All-Americans

1963 Allen Williams - Shot put (4) 1968 Mike Kelly - 120 yd hurdles (5) 1969 Doug Brown (USTFF) - 100m (6) Phillip Parker (USTFF) - Triple jump Mike Kelly (USTFF) - 120 yd hurdles, 440 yd hurdles (8) 1971 Ken Misner — 6-mile run (7); (USTFF) 3-mile run 1972 Joel Garren (USTFF) - 200m 1973 Danny Smith - 60 yd hurdles (i-2) 1974 Tyrone Frederick — 880 yd run (i-4) Danny Smith — 60 yd hurdles (i-1), 120 yd hurdles (3) Rudolph Falana (USTFF) - Long jump Charlie Harris (USTFF) - Triple jump 1975 Jesse Forbes — 100 yd dash (8) Danny Smith — 60 yd hurdles (i-1) Tyrone Frederick (USTFF) - 880 vd run 1976 Michael Roberson — 200m (4) Don Merrick — 60 yd dash (2) Phares Rolle — Pole vault (7) 1977 Michael Roberson — 60 yd hurdles (i-3) 1978 Bradley Cooper — Discus (4) Jesse Forbes - 100m (5) Walter McCoy - 600 yd run (i-1), 400m (8) 4x100m relay (6) - Mike Roberson, Jesse Forbes, Kevin Johnson, Walter McCoy Mile relay (i) - Mike Roberson, Ron Nelson, John Walker, Walter McCoy 4x400m relay (USTFF) — Walter McCoy, Ron Nelson, Mike Roberson, John Walker 1979 Bradley Cooper — Discus (1) Walter McCov — 400m (4) 4x400m relay (3) - Ron Nelson, Palmer Simmons, Earl Caruthers, Walter McCoy 1980 Robb Gomez - 1000 yd run (i-6) Leon Hutchins — Triple jump (4) Walter McCoy — 400m (3) Michael Roberson - 100m (2), 200m (1) Herb Wills — 10,000m (4) Mile relay (i-1) - Reggie Ross, Melford Boodie, Palmer Simmons, Walter McCoy 4x100m relay (3) - Bobby Butler, Kevin Johnson, Michael Roberson, Walter McCoy 1981 Walter McCoy - 400m (4) Phillip Rolle — 800m (7) Rohn Stark — Decathlon (8) Herb Wills — 10,000m (11), 4x100m relay (6)- Chip Wells, Don Frost, Ronnie Taylor, Walter McCoy 4x400m relay (5) - Ron Nelson, Lynn Brown, Philip Rolle, Walter McCoy 1982 Ronnie Taylor - 200m (6) Herb Wills — 10,000m (10) Philip Rolle — 800m (i-4) Leon Hutchins — Triple jump (9) 1984 Leander McKenzie - 400m hurdles (4) Kenny Smith — High jump (5) 4x400m relay — Reggie Ross, Charlie Carr, Leander McKenzie, Vince Washington



Most All-American Honors

IB - Walter Dix

I3 - Maurice Mitchell

12 - Walter McCoy

D - Charles Clark

9 - James Harris & Rafeeg Curry

8 - Ngoni Makusha

1985

Leander McKenzie — 400m hurdles (4) 4x400m relay (8) — Vince Washington, Kevin Gordon, Leander McKenzie, Thomas Johnson 1986 Octavius "Ocky" Clark - 800m (5), 1000m (i-5) Leander McKenzie — 400m hurdles (5) Thomas Johnson - 500m (4) 4x400 relay (i-4) - Thomas Johnson, Vince Washington, Clark Waddell, Carter Williams 4x400m relay (7) — Carter Williams, Clark Waddell, Leander McKenzie. Thomas Johnson 1987 Arthur Blake — 55m hurdles (i-4), 110m hurdles (2) Horatio Garcia — Hammer (3) 1988 Arthur Blake — 55m hurdles (i-2), 110 hurdles (8) 1989 Larry Carr - Pole vault (t7) 1990 Larry Carr - Pole vault (11) 1992 Jeff Bray — Pole vault (i-3), Pole vault (6) Kevin Crist — High jump (2) 1993 Jeff Bray — Pole vault (6), Pole vault (i-9) Kevin Crist — High jump (4) Marcus Dixon — 110m hurdles (6) 4x100m relay (8) — Jonathan Carter, Kevin Ansley, Kelsey Nash, Marcus Dixon 1994 Phillip Riley — 55m hurdles (i-2) Lou Angelo — Javelin (7) Kevin Ansley — 400m (5) John Rothell — 400 hurdles (8) 4x100m relay (7) — Jonathan Carter, Kevin Ansley, Kelsey Nash, Marcus Dixon 1995 Jonathan Carter — 100m (7) Justin Johnson — Javelin (6) Phillip Riley — 55m hurdles (i-1)

1996 Jonathan Carter - 100m (6), 200m Phillip Riley — 110m hurdles (5) Justin Johnson — Javelin (5) 4x100m relay (6) — Byron Capers, Jonathan Carter, Warrick Dunn, Phillip Riley 1997 Justin Johnson — Javelin (8) 1999 Jody Lawrence — Weight throw (i-15) 2001 Joe Allen — Long jump (i-5) Shawn Brown — High jump (i-4), High jump (7) 2002 Shawn Brown — High jump (12), High jump (i-t5) Mario Lowe — Triple jump (4) 2003 Joep Ticheglaar — 10000m (6) Rafeeq Curry — Triple jump (i-6), Triple jump (12) Willie Johnson — Triple jump (11) Dorian Scott - Shot put (i-11) 2004 Rafeeq Curry — Triple jump (i-5), Triple jump (4) Brian Dzingai — 200m (5) Willie Johnson — Triple jump (10) 4x100m relay (3)- Derrick Baker, Rhoan Sterling, Brian Dzingai, Cedric Nabe 2005 Rafeeq Curry — Triple jump (i-6), Triple jump (4) Walter Dix - 60m (6), 100m (1), 200m (i-2), 200m (4) Ricardo Chambers — 400m (i-5), 400m (4) Garrett Johnson — Shot put (i-5) Andrew Lemoncello — 3000m steeplechase (4) Tom Lancashire — Mile (i-5), 1500m (8) Dorian Scott — Shot put (8) 4x100m relay (7) — Derrick Baker, Kenny O'Neal, Rhoan Sterling, Walter Dix 2006 Greg Bolden - 60m (i-7) Ricardo Chambers - 400m (2) Rafeeq Curry – Triple Jump (1), Triple Jump (i-3), Long Jump (6) Walter Dix - 100 (2), 200m (1), 200m (i-2), 60m (i-1) Michael Ray Garvin - 200m (8) Garrett Johnson - Shot Put (1), Discus (5), Shot Put (i-1) Tom Lancashire - 1500m (2), Mile Run (i-4) Andrew Lemoncello - 3000m Steeplechase (4) 2007 Greg Bolden - 60m (i-4), 100m (7) Ricardo Chambers – 400m (1), 400m (i-1) Charles Clark - 200m (i-4), 200m (8) Walter Dix - 100m (1), 200m (1), 200m (i-1), 60m (i-8) Michael Ray Garvin - 100m (6) Luke Gunn - Steeplechase (8) Andrew Lemoncello – Steeplechase (2) 4x100m relay (1) - Greg Bolden, Walter Dix, Michael Ray Garvin, Charles Clark 4x400m relay (i-4) - Tywayne Buchanan, Walter Dix, Ricardo Chambers, Charles Clark 2008 Gonzalo Barroilhet – Decathlon (3), Heptathlon (i-1) Drew Brunson – 110m Hurdles (5), 60m Hurdles (i-1) Charles Clark - 200m (8), 200m (i-2) Walter Dix - 200m (1), 100m (4) Michael Ray Garvin - 60m (i-8), 200m (i-7) Luke Gunn - Steeplechase (3) Ngoni Makusha – Long Jump (1), Long Jump (i-3) Rayon Taylor – Triple Jump (4), Triple Jump (i-8) 4x400m relay (i-6) - Tywayne Buchanan, Pablo Navarrete, Brandon Byram, Charles Clark 4x100m relay (4) - Walter Dix, Ngoni Makusha, Michael Ray Garvin, Brian Chibudu

Men's All-Time All-Americans

2009

Charles Clark – 200m (i-5), 200m (1) Matt Leeder – 3000m (i-6) Kevin Borlee – 400m (4) Jonathan Borlee – 400m (1) Javier Garcia-Tunon – 400m Hurdles (8) Ngoni Makusha – Long jump (1) Michael Ray Garvin – 60m (i-7) Gonzalo Barroilhet – Heptathlon (i-2) Pelle Rietveld – Heptathlon (i-6) 4x400m relay (1) - Kevin Williams, Jonathan Borlee, Charles Clark, Kevin Borlee 4x400m relay (i-2) - Kevin Williams, Kevin Borlee, Brandon O'Connor, Jonathan Borlee

2010

Kevin Borlee – 400m (7) Brandon Byram – 200m (i-2), 200m (3) Brian Chibudu – Long jump (i-7), Long jump (6) Maurice Mitchell – 200m (i-5), 60m (i-7) Michael Putman – Discus (6) 4x100m relay (2) - David Ambler, Brandon Byram, Maurice Mitchell, Brian Chibudu

2011

Brandon Byram - 200m (4), 200m (i-3) Michael Putman - Shot put (6), Discus (9) Ngoni Makusha - 100 (1), Long jump (1), Long jump (i-1) Maurice Mitchell - 100 (3), 200 (1), 60 (i-3), 200 (i-2) Andrew LaHaye - Pole vault (t16) 4x100 (1) - Kemar Hyman, Ngoni Makusha, Maurice Mitchell, Brandon Byram 4x400 (i-9) - Brandon Byram, Phillip Young, Brian Chibudu, Brandon O'Connor

2012

Kemar Hyman - 60m (i-3), 100m (6) Maurice Mitchell - 60m (i-6), 200m (i-3), 100m (3), 200m (1) Michael Putman - Shot Put (i-11) Horatio Williams - 200m (i-5), 200m (3) Phillip Young - Triple Jump (i-6), Triple Jump (10) Gonzalo Barroilhet - Decathlon (4) Michael Fout - 10,000 (15) Andrew LaHaye - Pole Vault (9) 4x100 (2) - Kemar Hyman, Horatio Williams, Maurice Mitchell, Stephen Newbold

2013

Stefan Brits - Long Jump (i-6), Long Jump (12) Michael Fout - 10,000 (4) James Harris - High Jump (i-10), High Jump (4), 400 (5) Andrew LaHaye - Pole Vault (t16) Dentarius Locke - 100 (2) Morne Moolman - Javelin (11) Breandan O'Neill - 10,000 (9) Phillip Young - Triple Jump (i-7) 4x400 (i-3) - Alonzo Russell, Dentarius Locke, James Harris, Stephen Newbold 4x100 relay (8) - Alonzo Russell, Dentarius Locke, Stefan Brits, James Harris

2014

James Harris - High Jump (i-1), 400 (6), 400 (i) Dentarius Locke - 60m (i-1), 100 (2) Paul Madzivire - Long Jump (11) Jonathan Reid - Triple Jump (i-3) 4x400 relay (i-7) - Alonzo Russell, Ricardo Roy, Michael Cherry, James Harris

2015

Jalen Ramsey - Long Jump (i-4), Long Jump (14) Stefan Brits - Long Jump (12) Kendal Williams - 100 (5), 200 (8), 60 (i-9) Michael Cherry - 400 (i-10), 400 (9) Trentavis Friday - 200 (i-11) Jonathan Reid - Triple Jump (5) Zak Seddon - Steeplechase (8) 4x100 relay (9) - Kendal Williams, Alistair Moona, Cejhae Greene, Trentavis Friday

2016

Stefan Brits - Long Jump (i-3) Jake Burton - 800 (i-14) Zak Seddon - Steeplechase (6) Edward Clarke - 100 (16) 4x100 relay (13) - Raheem Robinson, Darryl Haraway, Edward Clarke, Jamal Pitts

2017

Montel Nevers - Triple Jump (i-8), Triple Jump (6) Darryl Haraway - 60 (i-14) Austin Droogsma - Shot Put (i-13), Shot Put (12) Carlos Becker III - Long Jump (7) Emmanuel Onyia - Discus (12) Armani Wallace - Triple Jump (9)

2018

Andre Ewers - 200m (i-8), 100m (2), 200m (3) Trey Cunningham - 60 Hurdles (6), 110 Hurdles (4) Austin Droogsma - Shot Put (i-4), Shot Put (7) Kenneth Fisher - Long Jump (i-8), Long Jump (16) Corion Knight - Long Jump (i-13) Armani Wallace - Triple Jump (i-13) Darryl Haraway - 100m (15) 4x100 relay (5) - Keniel Grant, Darryl Haraway, Darryl Gay, Andre Ewers

2019

Kasaun James - 60m (i-8), 200m (i-2) Armani Wallace - Triple Jump (i-4), Triple Jump (3) Bryand Rincher - 60m (i-5), 100m (5) Trey Cunningham - 60 Hurdles (i-3) Andre Ewers - 200m (12) 4x100 relay (2) - Bryand Rincher, Jhevaughn Matherson, Michael Timpson, Jr., Andre Ewers

2020*

Trey Cunningham - 60 Hurdles (i) Caleb Parker - 60 Hurdles (i) Braxton Canady - 60 Hurdles (i) Taylor Banks - 60m (i) Jhevaughn Matherson - 60m (i) Isaac Grimes - Long Jump (i) Fabian Edoki - Long Jump (i)

2021

Taylor Banks - 60m (i), 100m, 4x100m Relay DaeQwan Butler - 4x400m Relay Ari Cogdell - 4x400m Relay Alex Collier - 4x400m Relay Trey Cunningham - 60m Hurdles (i) Jeremiah Davis - Long Jump Isaac Grimes - Long Jump (i), Long Jump (O) Milton Ingraham - Discus Jacore Irving - Triple Jump Kasaun James - 100m, 200m, 4x100m Relay Damarre Martin - 4x400m Relay Jo'Vaughnn Martin - 100m (O), 200m (i), 4x100m Relay Don'drea Swint - 60m (i) 4x100m Relay Jordan Wesner - High Jump Adriaan Wildschutt - 5,000m, 10,000m

Key

*-2020 Indoor Championships canceled by COVID-19; all qualifiers named All-American



Left: Ngoni Makusha (center) and Maurice Mitchell (left) combined for 21 All-American honors and eight NCAA titles over the course of their careers.

Women's All-Time All-Americans

1969^ Margaret Kane — Shot Put (5) Avis Latham - 100 Hurdles (4) Lee Anne Wojtkowski - Shot Put (2) 1971^ Sharon Burgess — Mile (4) 1972^ Sharon Burgess - Mile (6) Laura Gibbons - Javelin (4) 1973# Sharon Burgess - Mile (5) 1978# Nancy Townsend — Javelin (6) 1981# Darien Andreau — 5000m (i-5) Alice Bennett — Long jump (i-4) Margaret Coomber — 1000m (i-3) Esmeralda Garcia — 60m (i-2), 100m (5), Long jump (i-2), Long jump (2) Randy Givens — 200m (3) Marita Payne — 400m (2) Angela Wright — 400m (i-4), 400m (6) 4x100m relay (1) — Alice Bennett, Esmeralda Garcia, Randy Givens, Marita Payne 4x220m relay (i-1) - Esmeralda Garcia, Marita Payne, Alice Bennett, Randy Givens 4x200m relay (6) — Alice Bennett, Esmeralda Garcia, Randy Givens, Marita Payne 4x400m relay (i-4) — Debbie Moss, Angela Wright, Scooby Golden, Marita Payne 4x400m relay (4) — Janette Wood, Marita Payne, Angela Wright, Scooby Golden 1982# Alice Bennett - Long jump (8) Tonja Brown - 60 yard hurdles (i-7), 100m hurdles (4), 400m hurdles (1) Margaret Coomber - 1000 yard (i-8), 1500m (7) Ovrill Dwyer-Brown - 600 yard (i-t5) Carolvn Faison - 60 yard hurdles (i-6), 100m hurdles (7) Randy Givens - 300 yard (i-2) Wendy Markham — High jump (i-5) Marita Payne - 60 yard dash (i-7), 300 yard (i-4), 200m (4), 400m (1) Angela Wright — 440 yard (i-6), 400m (7) 4x220 yard relay (i-2) - Kim Parrish, Marita Payne, Alice Bennett, Randy Givens Mile relay (i-6) - Tonja Brown, Ovrill Dwyer-Brown, Scooby Golden, Angela Wright Two mile relay (i-1) - Margaret Coomber, Carla Borovicka, Janette Wood, Ovrill Dwyer-Brown 4x100m relay (2) - Randy Givens, Marita Payne, Angela Wright, Alice Bennett 4x400m relay (2) — Ovrill Dwyer-Brown, Randy Givens, Marita Payne, Angela Wright 1983 Wendy Markham — High jump (i-3), High jump (2) Ovrill Dwyer-Brown - 600 yd (i-6), 400m hurdles (8) Brenda Cliette — 100m (3), 200m (4) Randy Givens — 100m (6), 200m (3) Marita Payne — 200m (6), 400m (5) Angela Wright — 400m hurdles (3) 4x100m relay (1) - Randy Givens, Marita Payne, Angela Wright, Brenda Cliette 4x400m relay (1) - Randy Givens, Marita Payne, Angela Wright, Brenda Cliette 1984 Carla Borovicka — 1500m (i-6) Ovrill Dwyer-Brown — 400m hurdles (6) Brenda Cliette — 100m (2), 200m (2) Margaret Coomber — 1500m (i-5) Janet Davis — 200m (6) Michelle Finn — 55m (i-4), 100m (4)



Most All-American Honors

21 - Marita Payne

IE - Michelle Finn & Randy Givens

IS - Esmeralda Garcia

12 - Angela Wright & Ka'Tia Seymour

II - Kimberly Williams

Randy Givens - 100m (1), 200m (1) Kelly Hackler — 800m (i-6) Marita Payne — 200m (3), 400m (1) 4x400m relay (i-2) - Janet Levy, Janet Davis, Ovrill Dwyer-Brown, Brenda Cliette 4x100m relay (1) - Brenda Cliette, Michelle Finn, Randy Givens, Marita Payne 4x400m relay (1) - Brenda Cliette, Janet Davis, Randy Givens, Marita Payne 1985 Michelle Finn — 55m (i-1), 100m (1), 200m (2) Esmeralda Garcia — Triple jump (i-1), Long jump (i-3), . Triple jump (1), 100m (5) Nancy Rettie - 1000m (i-3), 1500m (7) 4x800m relay (i-5) — Kelly Hackler, Chris McKay, Nancy Rettie. Brenda Moore 4x100m relay (3) — Michelle Finn, Esmeralda Garcia, Andrea Thompson, Janet Levy 1986 Michelle Finn — 55m (i-2), 100m (5), 200m (7) Esmeralda Garcia — Triple jump (3), Long jump (i-2) Kari Keith — Javelin (9) 4x100m relay (5) — Michelle Finn, Esmeralda Garcia, Andrea Thompson, Janet Levy 4x400m relay (8) — Janet Levy, Michelle Finn, Carol Samuels, Janet Davis 1987 Janet Davis - 400m (5) Michelle Finn - 55m (i-2), 100m (4), 200m (6) 4x100m relay (1) - Michelle Finn, Janet Davis, Andrea Thompson, Janet Levy 1989 Kim Batten — Triple jump (i-5) 1990 Kim Batten — Triple jump (i-5), 100m hurdles (8), 400m hurdles (2) Sonya Blades — Long jump (9) Trinette Johnson — Long jump (i-6) Kari Keith — Javelin (8) Holly Kelly — High jump (3), High jump (i-4) Carmelia Shivers — Heptathlon (10)

Patrice Verdun — 55m (i), 200m (i-5) 4x100m relay (4) — Patrice Verdun, Lisa Horton, Trinette Johnson, Kim Batten 4x800m relay (i-6) — Carrie Boyd, Tracey Howze, Karla Severs, Angela Harris 1991 Kim Batten — 100m hurdles (4), 400m hurdles (3) Holly Kelly — High jump (i-4), High jump (4) Carmelia Shivers — Heptathlon (10) 4x100m relay (6) — Kim Batten, Patrice Verdun, Andi Lyons, Sheryl Covington 1992 Trinette Johnson — Long jump (6) Patrice Verdun — 200m (9) 4x100m relay (7) - Trinette Johnson, Patrice Verdun, Andi Lyons, Sheryl Covington 1993 Sheryl Covington - 55m (i-8), 200m (i-7) Trinette Johnson — Long jump (i-8), Long jump (7) 1994 Sheryl Covington - 400m (5) Indianne Henry — High jump (10) 4x400m relay (8) — Sheryl Covington, Sophia Danvers, Erica Shepard, Radhiya Teagle 1996 Erica Shepard - 800m (i-7) 4x400m relay (i-2) — Sophia Danvers, Yashiva Edwards, Maria Embon, Erica Shepard 4x400m relay (2) — Sophia Danvers, Yashiva Edwards, Maria Embon, Erica Shepard 1997 Shannon Cook — Shot put (10) 4x400m relay (i-4) — Sophia Danvers, Yashiva Edwards, Maria Embon, Erica Shepard 4x100m relay (7) - Casey Custer, Sophia Danvers, Yashiva Edwards, Zuzette Mullings 4x400m relay (2) - Sophia Danvers, Yashiva Edwards, Maria Embon, Rikke Ronholt 1999 Tonya Carter — 60m (i-9) Samantha George - 400m (6) 2000 Tonya Carter — 60m (i-1), 100m (3) Samantha George — 400m (i-6) Makiba Batten — Discus (9) 2001 Laura Gerber - 800m (i-3) 2002 Teresa Bundy — Triple jump (1) Natalie Hughes — 1500m (8) Lacy Janson — Pole vault (i-6), Pole vault (9) Kim Jones — Long jump (9), Long jump (i-12) 2003 Vicky Gill — 10,000m (6) Laura Gerber — 800m (4) Lacy Janson — Pole vault (i-1), Pole vault (9) Kim Jones — Long jump (12) 4x400m relay (7) — Laura Gerber, Tamara Campbell, Shauna Quinn, Evelyne-Cynthia Niako 2004 Vicky Gill — 5000m (i-4), 10.000m (2) Natalie Hughes — Mile (i-5), 1500m (13) 2006 Natalie Hughes -1500m (3), Mile (i-2) Lacy Janson — Pole vault (i-2), pole vault (1) LaKendra McColumn — 400m hurdles (12) Alyce Williams — Triple jump (7) 2007 Susan Kuijken — 1500m run (2) Barbara Parker — 3000m steeplechase (3), Mile (i-4) Alyce Williams — Triple jump (6), Triple jump (i-7) 4x400m relay (7) - Kandia Batchelor, India Pettus, Keyla

Women's All-Time All-Americans

Smith, Alycia Williams 2008 Susan Kuijken — 1500m (8), 3000m (i-1) Hannah England — 1500m (1), mile (i-1) Kimberly Williams — Triple jump (i-2), Triple jump (4) Teona Rodgers — 100 Hurdles (11) Tiara Swanagan — Triple jump (16) 2009 Susan Kuijken — 3000m (i-2), 1500m (1) Allvn Laughlin — Shot put (7) Kimberly Williams — Triple jump (i-1), Long jump (1), Triple jump (1) Pilar McShine — Mile (i-4) 4X100m relay (2) - Nicole Marcus, Candyce McGrone, Danielle Jeffrey, Teona Rodgers 2010 Pasca Cheruiyot - 10,000m (5) Kimberly Williams - Triple jump (i-1), Long jump (5), Triple jump (4) Pilar McShine - Mile (i-3), 1500m (5) Jennifer Dunn - 3000 steeplechase (10) 2011 Kimberly Williams - Triple jump (i-1), Long jump (i-2), Triple jump (2) Amy Harris - Long jump (i-15), Long jump (14) Amanda Winslow - Mile (i-5) Pasca Cheruiyot - 3000m (i-15), 5000m (i-9) Michelle Jenije - Triple jump (i-13) Marecia Pemberton - 60m (i-11) 4x100 relay (6) - Amy Harris, Marecia Pemberton, Stephanie Simpson, Brittany St. Louis Hannah Brooks - 1500m (6) 2012 Hannah Brooks - Mile (i-6), 1500 (15) Amy Harris - Long jump (i-7) Amanda Winslow - 1500 (7) Michelle Jenije - Triple jump (i-2), Triple jump (5) Marecia Pemberton - 60m (i-11) Violah Lagat - 1500 (8) Astrid Leutert - 3000 steeplechase (4) Colleen Quigley - 3000 steeplechase (5) Chelsea Whalen - Javelin (12)

2013

Amanda Winslow - Mile (i-2), 1500 (8) Linden Hall - 1500m (9) Colleen Quigley - 3000 steeplechase (2) Sage Watson - 400m Hurdles (12)

Chelsea Whalen - Javelin (13), Shot Put (13) Distance Medley relay (i-4) - Jessica Parry, Sage Watson, Georgia Peel, Colleen Quigley 2014 Brianna Cherry-Bronson - Weight Throw (i-12) Colleen Quigley - Mile (i-6) Der'Renae Freeman - Long jump (i-7) Linden Hall - 1500 (3), Mile (i-14) Kellion Knibb - Discus (5) Hannah Walker - 5000m (i-9) Pippa Woolven - 5000m (i-13) Anne Zagre - 100 hurdles (6) 4x100 relay (7) - Marecia Pemberton, Der'Renae Freeman, Jande Pierce, Kali Davis-White 2015 Colleen Quigley - Mile (i-3), Steeplechase (1) Kala Funderburk - 400 (i-5), 400 (1) Der'Renae Freeman - Long Jump (6) Sage Watson - 400 Hurdles (4) Linden Hall - 1500 (8) Grete Sadeiko - Heptathlon (15) 4x400 Relay (3) - Elizabeth Ichite, Sage Watson, Helene Swanepoel, Kala Funderburk 4x400 Relay (i-9) - Helene Swanepoel, Sage Watson, Kala Funderburk, Chelsea Jarvis Distance Medley Relay (11) - Georgia Peel, Chelsea Jarvis, Sydnee Over, Bridget Blake 2016 Der'Renae Freeman - Long Jump (i-10) Jogaile Petrokaite - Long Jump (i-11), Long Jump (13) Chelsea Jarvis - 800 (i-15) Meme Jean - 60 Hurdles (i-11) Sasha-Ann Lebert - Weight Throw (i-16) Kellion Knibb - Discus (2) Grete Sadeiko - Heptathlon (11) 2017 Melissa-Maree Farrington - Pentathlon (i-15) Eleonora Omoregie - High Jump (i-11), High Jump (15) Jogaile Petrokaite - Long Jump (i-14) Kellion Knibb - Discus (3) Veronika Kanuchova - Hammer (5)

Gleneve Grange - Discus (8) Cortney Jones - 100 Hurdles (15) Shanice Love - Discus (12) Peta-Gay Williams - 100 Hurdles (10) **2018**

Cortney Jones - 60 Hurdles (4), 100 Hurdles (3)

Ka'Tia Seymour - 200m (i-6), 200m (4), 60m (i-13), 100m (9) Shauna Helps - 200m (i-12) Jayla Kirkland - 60m (i-11) Gleneve Grange - Shot Put (i-8), Shot Put (11) Lauri Paredes Meza - Javelin (3) Shanice Love - Discus (14) leva Zarankaite - Discus (9) 4x100 relay (8) - Jayla Kirkland, Shauna Helps, Cortney Jones. Ka'Tia Sevmour 2019 Ka'Tia Seymour - 60m (i-3), 100m (8), 200m (dns final) Jayla Kirkland - 60m (i-10), 200m (i-15), 100 (10) Cortney Jones - 60 Hurdles (i-10), 100 Hurdles (6) Rougui Sow - Long jump (i-9), Long Jump (5) Shanice Love - Discus (2) Lauri Paredes Meza - Javelin (7) Jogaile Petrokaite - Long Jump (9) Veronika Kanuchova - Hammer (9) 4x100 relay (7) - Karimah Davis, Jayla Kirkland, Shauna Helps, Ka'Tia Sevmour 2020* Ka'Tia Seymour - 60m (i), 200m (i) Maudie Skyring - Mile (i) Elizabeth Funderburk - 5000m (i) 2021 Yasmine Abbes - DMR (i) Alyson Churchill - 3000m (i), DMR (i) Rebecca Clark - 5000m (i) Shian Hvde - 4x100m Relav Jayla Kirkland - 60m (i), 100m, 4x100m Relay Ruta Lasmane - Triple Jump (i), Triple Jump Caisa-Marie Lindfors - Discus Shanice Love - Discus Kelechi Nwanaga - Javelin Edidiong Odiong - DMR (i), 4x100m Relay Ka'Tia Seymour - 4x100m Relay Maudie Skyring - 3000m (i), DMR (i), 1.500m Alonie Sutton - Triple Jump (i), Triple Jump Sara Zabarino - Javelin

Key

^A Division of Girl's and Womens' Sports National Championships - (DGWS) - 1969-1972
 #-Association of Intercollegiate Athletics for Women Championships - (AIAW) - 1973-1982/indoor
 *-2020 Indoor Championships cancelled by COVID-19; all qualifiers named All-American



Tonja Brown was FSU's' first NCAA individual champ and a 4-time All-American.



Colleen Quigley was a six-time All-American on the track for the Noles.



Left to right: Angela Wright, Marita Payne, Brenda Cliette and Randy Givens combined for 58 All-American honors.



Left to right: Kimberly Williams, Hannah England and Susan Kuijken teamed for 9 NCAA titles and 18 All-American honors.



Three-time All-American Kellion Knibb was Florida State's first in the women's discus.

Men's All-Time ACC Indoor Champions

60-mete	er dash
2005	Walter Dix
2006	Greg Bolden
2010	Maurice Mitchell
2011	Maurice Mitchell
2012	Kemar Hyman
2013	Marvin Bracy
2014	Dentarius Locke
2015	Kendal Williams
2017	Darryl Haraway
2018	Edward Clarke
2019	Kasaun James
200-met	ter dash
1994	Jonathan Carter
2004	Brian Dzingai
2005	Walter Dix
2006	Ricardo Chambers
2007	Walter Dix
2008	Michael Ray Garvin
2009	Charles Clark
2010	Charles Clark
2011	Maurice Mitchell
2012	Maurice Mitchell
2013	Stephen Newbold
2017	Darryl Haraway
2018	Andre Ewers
2019	Kasaun James
400-met	
2005	Ricardo Chambers
2006	Ricardo Chambers
2007	Ricardo Chambers
2008	Charles Clark
2012	Stephen Newbold
800-me 2015	Jake Burton
Mile run	
2003	Maarten van den Heuvel
2005	Tom Lancashire
2005	Tom Lancashire
2000	Tom Lancashire
2008	Daniel Roberts
3000-m	
2004	Joep Tigchelaar
2005	Andrew Lemoncello
2006	Andrew Lemoncello
2007	Andrew Lemoncello
2008	Luke Gunn
2021	Adriaan Wildschutt
5000-m	eter run
2003	Joep Tigchelaar
2006	Andrew Lemoncello
2007	Andrew Lemoncello
60-mete	er hurdles
2008	Drew Brunson
2018	Trey Cunningham
2019	Trey Cunningham
2020	Trey Cunningham (7.60)*
2021	Trey Cunningham
2022	Trey Cunningham (7.40)*

4x400 -	meter relay
2003	Baker, Curry, Robinson, Campbell
2004	Baker, Martin, Paiva, Campbell
2005	Johnson, Wood, Dix, Chambers
2019	Butler, Cunningham, Fearrington, James
	e medley relay
1994	Grey, Middlekoop, Reid, Hampton
2004	Hornabrook, Paiva, Noyes, Lancashire
2005	Nickinson, Johnson, Jesensky, Lancashire
2007	Buckingham, Wood, Wilson, Lancashire
High ju 1993	пр Kevin Crist
2000	Christian Bland
2000	James Harris
2012	James Harris (7-4.25/2.24m)*
Long ju	
1994	Kelsey Nash
1999	Darius Jones
2009	Ngoni Makusha (26-11.25/8.21m)*
2010	Brian Chibudu
2011	Ngoni Makusha
2012	Paul Madzivire
2014	Paul Madzivire
2015	Jalen Ramsey
2018	Kenneth Fisher
2020	Fabian Edoki
2021 Triple i	Isaac Grimes
Triple ju 1994	Kelsey Nash
2000	Joe Allen
2000	Mario Lowe
2002	Mario Lowe
2003	Rafeeq Curry
2004	Rafeeq Curry
2005	Rafeeq Curry
2006	Rafeeq Curry
2014	Jonathan Reid
Shot pu	
2003	Garrett Johnson
2006 2011	Garrett Johnson (66-0.25/20.17m)*
2011	Michael Putman Michael Putman
2012	Austin Droogsma
Pole va	
1992	Jeff Bray
1993	Jeff Bray
1999	Jason Dean
2002	Jeff Atkinson
2003	Jeff Atkinson
2004	Patrick Gerberich
2012	Gonzalo Barroilhet
Weight	
1999	Joseph Lawrence
Heptati	
2008	Gonzalo Barriolhet
2009 Discont	Gonzalo Barriolhet t inued Events
55-met	
JJANUGL	ci uqəli

1994 Phillip Riley **55-meter hurdles** 1994 Phillip Riley

*- ACC Championship Meet record

27

Men's ACC Awards ^SSU Sprinter Kasaun James swept the 2019 ACC Championship Track MVP and ACC Track Performer of the Year awards. **Indoor Awards** ACC Most Valuable Performer Phillip Riley - 1994 Tom Lancashire - 2005 Ricardo Chambers - 2006 **ACC Performer of the Year - Track** Andrew Lemoncello - 2007 Maurice Mitchell - 2010-12 Dentarius Locke - 2014 Kasaun James - 2019 Trey Cunningham - 2020 ACC Performer of the Year - Field Gonzalo Barroilhet - 2008 Ngoni Makusha - 2009 Isaac Grimes - 2021 ACC Freshman of the Year Rafeeq Curry - 2003 Walter Dix - 2005 Gonzalo Barroilhet - 2008 Stephen Newbold - 2012 Kendal Williams - 2015 Trey Cunningham - 2018 Bryand Rincher - 2019 Taylor Banks - 2020 ACC Coach of the Year Terry Long - 1994, 2003 Bob Braman - 2005, 2006, 2007, 2009, 2012, 2014, 2018, 2019, 2020,

ACC Championship MVP - Track Maurice Mitchell - 2010, 2011, 2012 Stephen Newbold - 2013 Darryl Haraway - 2017 Kasaun James - 2019

ACC Championship MVP - Field Phillip Young - 2013

Men's All-ACC Indoor Honors

1992 Kevin Crist Jeff Bray Kelsey Nash 1993 Kevin Crist Jeff Bray. 1994 Tim Middlekoop Kelsey Nash Martin Reid Anthony Washington Phillip Riley Mike Hampton Marc Anderson Jon Carter Mark Grey 1995 Jon Carter 1996 Tim Middelkoop 1997 Gregory Jack 1998 **Darius Jones** 1999 Jason Dean **Darius Jones** Joseph Lawrence Mario Lowe 2000 Joe Allen Jeff Atkinson Christian Bland Iain Harnden Mario Lowe 2001 Mario Lowe Shawn Brown Wade Brett Jason Dean Jeff Atkinson Joe Allen 2002 Jeff Atkinson Shawn Brown Mike Jennings Kolby Jones **BJ** Linnenbrink Mario Lowe Dorian Scott

Maarten van den Heuvel

2003

Jeff Atkinson Derrick Baker Josh Bowling Danyne Brown Sean Campbell Rafeeq Curry Cedrick Robinson Joep Tigchelaar Maarten van den Heuvel **2004**

Derrick Baker Sean Campbell Rafeeq Curry Brian Dzinga Patrick Gerberich Ian Hornabrook Willie Johnson Tom Lancashire Tony Martin Tommy Noyes Joe Paiva Joep Tigchelaar 2005 Shawn Allen **Ricardo Chambers** Rafeeq Curry Walter Dix Johnta Griffin Ian Hornabrook Kenny Jesensky Garrett Johnson Greg Johnson Tom Lancashire Andrew Lemoncello Chris Nickinson Tommy Noves Elliot Wood 2006 Greg Bolden **Ricardo Chambers** Rafeeq Curry Johnta Griffin Garrett Johnson Andrew Lemoncello Tom Lancashire Tommy Noyes 2007 Michael-Ray Garvin Greg Bolden Walter Dix **Ricardo Chambers** Tom Lancashire Mark Buckingham Andrew Lemoncello Drew Brunson Elliot Wood Stephen Wilson

John Fallone 2008

Gonzalo Barriolhet Drew Brunson Mark Buckingham Brandon Byram Brian Chibudu Charles Clark Michael Ray Garvin Luke Gunn Andrew Krumins Tim Reen Daniel Roberts Matt Wernke **2009** Ngoni Makusha

Matt Wernke 2010 Andrew Bachelor Brandon Byram Brian Chibudu **Charles Clark** Matthew Leeder Maurice Mitchell 2011 Brandon Byram Madanha Chibudu Michael Fout Kemar Hyman Ngoni Makusha Maurice Mitchell Brandon O'Connor Michael Putman 2012 Gonzalo Barroilhet Stefan Brits David Forrester Darrin Gibson Kemar Hyman Paul Madzivire Maurice Mitchell Stephen Newbold. Michael Putman Daniel Salgado Chris Snow Horatio Williams 2013 Marvin Bracy Stefan Brits Michael Fout James Harris Andrew LaHaye Denatarius Locke Stephen Newbold Phillip Young Jakub Zivec 2014 James Harris **Dentarius Locke** Paul Madzivire Jalen Ramsev Jonathan Reid Beginning with the 2015 season,

Maurice Mitchell

Tim Reen

Dan Roberts

the top 3 finishers in each individual event and the top relay team at the ACC Indoor Championships earned All-ACC first-team honors. Finishers 4-6 in each individual event, plus the second- and third-place relay team finishers are second-team All-ACC.

2015

Jake Burton (1st) Michael Cherry (1st) Cejhae Greene (1st) C. Hurtado-Arteaga (1st) Paul Madzivire (1st) Jalen Ramsey (1st) Zak Seddon (2nd) Otniel Teixeira (1st) Kendal Williams (1st) Stargell Williams (2nd) 2016 Stefan Brits (1st). Jake Burton (1st) Edward Clarke (2nd) Chadrick DaCosta (2nd) Darryl Haraway (1st) Zak Seddon (2nd) Otniel Teixeira (2nd) 2017 Carlos Becker (1st) Edward Clarke (2nd) Austin Droogsma (1st) Humberto Freire (2nd) Keniel Grant (1st) Michael Hall (2nd) Darryl Haraway (1st) Harry Mulenga (2nd) Montel Nevers (1st) Dante Newberg (2nd) Emmanuel Onyia (2nd) Steven Simpkins (2nd) Armani Wallace (2nd) Ed'Ricus Williams (2nd) 2018 Jakub Andrzejczak (2nd) Edward Clarke (1st) Trey Cunningham (1st) Tye Dickens (2nd) Austin Droogsma (1st) Andre Ewers (1st)

Austin Droogsma (2nd)

Jack Goodwin (2nd)

Austin Droogsma (1st) Andre Ewers (1st) Kenneth Fisher (1st) Darryl Gay (2nd) Corion Knight (1st) Montel Nevers (2nd) Dante Newberg (1st) Brandon Tirado (2nd) Armani Wallace (1st) **2019**

Christoff Bryan (2nd) DaeQwan Butler (1st) Trey Cunningham (1st) Kyle Fearrington (1st) Michael Hall (2nd) Darryl Haraway (2nd) Tyricke Highman (2nd) Jacore Irving (2nd) Kasaun James (1st) Sanjae Lawrence (2nd) David Lott (2nd)

Jhevaughn Matheron (1st) Bryand Rincher (1st/2nd) Michael Timpson (2nd) Brandon Tirado (2nd)

Armani Wallace (1st/2nd) 2020

Taylor Banks (2nd) DaeQwan Butler (1st/2nd) Braxton Canady (1st/2nd) Darius Clark (2nd) Trey Cunningham (1st) Cameron Daniel (2nd) Jeremiah Davis (1st) Fabian Edoki (1st) Kyle Fearrington (2nd) Bert Freire (2nd) Isaac Grimes (1st/2nd) Milton Ingraham (1st) Jacore Irving (2nd) Kasey Knevelbaard (1st) Sanjae Lawrence (1st) Jhevaughn Matheron (1st) Dante Newberg (2nd) Caleb Parker (1st/2nd) Austin Thompson (2nd) 2021 Taylor Banks (2nd) DaeQwan Butler (2nd) Trey Cunningham (1st) Jeremiah Davis (1st) Darryl Gay (2nd) Isaac Grimes (1st) Milton Ingraham (2nd) Jacore Irving (2nd) Riley Ott (2nd) Don'dea Swint (1st) Adriaan Wildschutt (1st) 2022 Taylor Banks (1st) DaeQwan Butler (1st) Trey Cunningham (1st) Jeremiah Davis (1st) Darryl Gay (2nd) Isaac Grimes (1st) Jacore Irving (2nd) Ahmed Muhmed (1st) Riley Ott (2nd) Adriaan Wildschutt (2st) Amir Willis (1st/2nd) **All-Time All-ACC Indoor** Selections by School Florida State 248 North Carolina 214 Virginia Tech 174 NC State 168 Georgia Tech 132 Virginia..... 123 Duke62 Wake Forest 56 Notre Dame 56 Miami 53 Syracuse......37

Maryland25

Pittsburgh 28

Boston College3

Men's ACC Indoor Championship Results

1992

Clemson	136
North Carolina	.112
NC State	68
Florida State	61
Wake Forest	42
Georgia Tech	35
Virginia	33
Maryland	9
Duke	

1993

Clemson North Carolina Florida State	132
Georgia Tech	82
NC State	
Wake Forest	45
Virginia	36
Maryland	6
Duke	

199/

1001	
Florida State	133
Clemson	106
Georgia Tech	94
North Carolina	92
NC State	
Wake Forest	60
Virginia	44
Maryland	
Duke	

1995

1000	
North Carolina	192
Clemson	89.5
Wake Forest	85
NC State	76
O T I-	FO
Georgia Tech	59
Florida State	
Florida State	55.5
	55.5 32
Florida State Virginia	55.5 32 20

1996

North Carolina	148.5
NC State	147.5
Clemson	117
Florida State	53.5
Wake Forest	49
Georgia Tech	41.5
Maryland	30
Virginia	20
Duke	

1997

Clemson	
North Carolina	
Georgia Tech	
NC State	69
Wake Forest	51
Florida State	48.5
Florida State	
Duke	30
	30 29

1998

Clemson	144
North Carolina	134.5
NC State	
Florida State	73
Georgia Tech	64
Virginia	
Maryland	
Duke	
Wake Forest	

1999 Clemson 162 North Carolina 112.5 NC State 108 Florida State 80 Wake Forest .44.5 Virginia 37 Georgia Tech .30 Duke .30 Maryland .20

2000

Clemson	.168
North Carolina	89
NC State	86
Florida State	75
Georgia Tech	65
Wake Forest	58
Duke	
Virginia	31
Maryland	11
-	

2001

2001	
Clemson	. 181
North Carolina	93
Florida State	86
Wake Forest	77
NC State	69
Virginia	68
Duke	22
Georgia Tech	21
Maryland	7
,	

2002

Clemson	132
Florida State	95
Georgia Tech	94
NC State	
North Carolina	77
Wake Forest	60
Duke	32
Virginia	32
Maryland	

2003

Florida State	135.5
Clemson	111.5
Georgia Tech	105.5
North Carolina	
NC State	
Duke	
Virginia	
Wake Forest	19
Maryland	
wary and	

2004

EUUT	
Florida State	164
Clemson	142
NC State	88
North Carolina	83
Georgia Tech	72
Virginia	35
Duke	
Maryland	25
Wake Forest	23

2005

2003	
Florida State	162.5
Clemson	160
North Carolina	
Virginia	54
Georgia Tech	50
Virginia Tech	43.5
Wake Forest	38
NC State	37
Maryland	27
Duke	

Miami10	
2006 Florida State	
2007 Florida State~128 Clemson106.5 NC State70 Georgia Tech63 North Carolina56 Virginia Tech50.5 Virginia Methods Wake Forest49 Wake Forest47 Maryland37 Miami29 Duke	
2008 Florida State	
2009 125 Florida State 98.5 Virginia 94 North Carolina 61.5 Clemson 57 NC State 49 Wake Forest 46 Georgia Tech 31 Duke 28	

2010

Florida State 107 North Carolina 103.5 Virginia 77 Virginia 77 NC State 63 Clemson 61 Georgia Tech 44 Duke 38.5 Miami 29 Wake Forest 21 Maryland 11 Boston College 10
2011 Virginia Tech140 Florida State98 NC State

Virginia.....77

Maryland23 Boston College3

i	Clemson
;	2012 Florida State
i	Virginia Tech
;	2014Florida State
	2015Virginia Tech101Florida State86.5Virginia71North Carolina67Clemson63Syracuse41Duke39Miami37.5Louisville29NC State29Notre Dame26Wake Forest24Georgia Tech20Boston CollegeDNS
	2016 Syracuse88 Clemson

7.5 .47 Pitt28 Wake Forest27 .22 Duke26 20 Georgia Tech25 17 North Carolina23 12 Boston CollegeDNS ...2 2017 Virginia Tech109 123 Virginia98 5.5 4.5 Florida State......86 Clemson76 .80 Syracuse47 .78 Louisville47 .61 NC State39 .47 Notre Dame33 3.5 North Carolina29 28 Georgia Tech28 19 Miami24 Pitt21 .10 2.5 Duke.....14 Wake Forest11 Boston CollegeDNS 153 135 .91 2018 .75 Florida State111 .52 Virginia Tech107 .39 .38 Clemson76 Syracuse62 .35 NC State52 .31 Virginia49 ...9 Louisville44 ...4 Georgia Tech37 Notre Dame35 Duke25 ..97 North Carolina23 .89 Miami21 .84 Wake Forest11 .67 Pitt9 .65 Boston CollegeDNS .54 .44 2019 .44 Florida State117 .39 Virginia Tech117 .31 NC State61 .23 Clemson51 17 Virginia49 ...9 NS Notre Dame41 Syracuse33 Georgia Tech32 101 Louisville29 6.5 Miami28 North Carolina23 .71 .67 Pitt22 .63 Wake Forest20.5 Boston College6 .41 .39 7.5 2020 .29 .29 .29 .29 Florida State140 Virginia Tech109 Virginia87 Notre Dame70 North Carolina47 .24

2021

Virginia.....64

NC State62 Virginia Tech58

Florida State.....55

Notre Dame45

Miami44

Clemson36

NC State34 Wake Forest30 Duke25

Louisville24

Pitt22

Miami16 Georgia Tech11

Syracuse9

Boston College3

Virginia Tech	1 76 8 8 4 10 5 2 5 5 3 3 13
2022 Virginia Tech10 Florida State	72

North Carolina......66 Notre Dame.....61

Miami.....60

Duke45

Louisville.....35

Wake Forest......34

Virginia.....32

Pitt......27

NC State.....24

Syracuse.....12

Georgia Tech.....10

Boston College.....9

Championships

by school	
Maryland	26
Florida State~	.12-1
Clemson	12
Virginia Tech	6-1
North Carolina	3
NC State & Syracu	se1

Championships

by coach
Jim Kehoe, MD15
Bob Pollock, Clem11
Bob Braman, FSU11
Frank Costello, MD6
Nick Kovalakides, MD5
Dave Cianelli, VT6-1
Terry Long, FSU2
Terry Long, FSUZ
Dennis Craddock2
Dennis Craddock2
Dennis Craddock2 Rollie Geiger, NCS1 Chris Fox, SU1
Dennis Craddock2 Rollie Geiger, NCS1
Dennis Craddock2 Rollie Geiger, NCS1 Chris Fox, SU1

Hyphenated Results:

= CO-Championship

~ Participation in 2007 championship vacated by the NCAA Committee on Infractions

29

Women's All-Time A oions

60-mete	ar dach
2000	Tonya Carter (7.15)*
2000	Marecia Pemberton
2018 2019	Jayla Kirkland Ka'Tia Seymour
2020	Ka'Tia Seymour
2021	Jayla Kirkland
	ter dash
1994	Sheryl Covington
2000	Tonya Carter
2018	Ka'Tia Seymour
2019	Ka'Tia Seymour
2020	Ka'Tia Seymour (22.82)*
2022	Edidiong Odiong
	ter dash
2000	Samantha George
	ter dash
1996	Erica Shepard
1997	Erica Shepard
1998	Rikke Ronholt
1999	Laura Gerber
Mile run	
2004	Natalie Hughes
2008	Susan Kuijken
2009	Susan Kuijken
2010	Pilar McShine
2011	Amanda Winslow
2014	Colleen Quigley
2015	Colleen Quigley
2021	Jodie Judd
	eter run
2012	Amanda Winslow
2013	Amanda Winslow
	eter run
2004	Vicky Gill
	er high hurdles
2002	Kim Jones
2003	Kim Jones
2016	Meme Jean
	neter relay
1994	Shepard, Teagle, Charles, Covington
1996	Embon, Danvers, Shepard, Edwards
1999	Gerber, George, Norwood, Johnson
2003	Niako, Campbell, Jackson, Adams
2007	Aly Williams, Batchelor, Massiah, Richemond
	e medley relay
2004	Hofstede, Campbell, Mondragon, Hughes
2006	Hughes, Richemond, Parker, Kuijken
2008	England, Batchelor, Willemse, Kuijken
2009	Snow, Smith, Willemse, Kuijken
2012	Brooks, Pierce, Worden, Winslow
2013	Winslow, Watson, Peel, Quigley (10:57.41)*
2015	Peel, Swanepoel, Over, Quigley
Long jur	
1993	Trinette Johnson

2002

2011

2012

Kim Jones

Amy Harris

Kimberly Williams

CC	' Indoor Champ
2014	Der'Renae Freeman
2017	Jogaile Petrokaite
2019	Rougui Sow
Triple j	ump
2008	Kimberly Williams
2009	Kimberly Williams
2010	Kimberly Williams (14.23m/46-8.25)*
2011	Kimberly Williams
2021	Ruta Lasmane
Shot p	ut
1997	Shannon Cook
2000	Makiba Batten
2009	Kamorean Hayes
2015	Kellion Knibb
Pole va	nult
2002	Lacy Janson
2003	Lacy Janson
2005	Lacy Janson
2006	Lacy Janson (4.31m/14-1.75)*
Weight	throw
2000	Lakeisha Mose
High Ju	Imp
2017	Eleonora Omoregie
	tinued Events
	ter dash
1993	Sheryl Covington
1994	Sheryl Covington
*	Championship most record

* - ACC Championship meet record

Women's ACC Awards



Sprinter Ka'Tia Seymour won her third consecutive ACC Championship Track MVP trophy in 2020.

Indoor Awards

ACC Most Valuable Peformer Sheryl Covington - 1994

ACC Performer of the Year - Track Ka'Tia Seymour - 2019 Ka'Tia Seymour - 2020

ACC Performer of the Year - Field Kimberly Williams - 2010 Michelle Jenije - 2012

ACC Freshman of the Year Kimberly Williams - 2008 Chelsea Jarvis - 2015 Eleonora Omoregie - 2017

ACC Championship MVP - Track Ka'Tia Seymour - 2018 Ka'Tia Seymour - 2019 Ka'Tia Seymour - 2020

Edidiong Odiong - 2022 ACC Coach of the Year Bob Braman - 2009, 2014, 2018

Women's All-ACC Indoor Honors

1992

Patrice Verdun Trinette Johnson. Sheryl Covington 1993 Trinette Johnson

1994

Radhiya Teagle Erica Shepard Indv Henry Sheryl Covington Mvriam Charles. 1996 Sophia Danvers. Yashiva Edwards Marie Embon.

Erica Shepard 1997 Shannon Cook **Rikke Ronholt**

Erica Shepard 1998

Lakeisha Mose 1999

Makiba Batten Samantha George Laura Gerber. Chinette Johnson Fiona Norwood. 2000

Lindsay Adkins-Osbor Makiba Batten Teresa Bundy Tonya Carter Samantha George. Lakeisa Mose **Zuzette Mullings** 2001

Makiba Batten. Teresa Bundv Laura Gerber Megan Robins 2002

Natalie Hughes Kim Jones Stacey Taylor Lacy Janson. Megan Robbins Amanda Kinney. 2003

Kim Adams Tamara Campbell Natalie Hughes Lacy Janson Marla Jackson Kim Jones Evelyne-Cynthia Niako

2004

Tamara Campell Vicky Gill Helen Hofstede Natalie Hughes Deanna Lane Sydney Mondragon 2005 Lacy Janson Deanna Lane Kimberly Walker 2006 Natalie Hughes Lacy Janson Susan Kuijken Barbara Parker Hshkeni Richemond 2007 Kandia Batchelor

Dana Massiah Kaykay Richemond

Alvce Williams 2008 Kandia Batchelor

Hannah England Susan Kuijken Keyla Smith Tiara Swanagan Lvdia Willemse Kim Williams

2009

Susan Kuijken Pilar McShine Teona Rodgers Keyla Smith Linzi Snow Brittany St. Louis Tiara Swanagan **Kim Williams** 2010

Allyn Laughlin Lizbeth Mabry Candyce McGrone Pilar McShine **Kim Williams** Amanda Winslow

2011

Amv Harris Michelle Jenije Marecia Pemberton Kim Williams Amanda Winslow 2012

Hannah Brooks Amy Harris Michelle Jenije Jande Pierce Chelsea Whalen Amanda Winslow Aubree Worden

2013

Jessica Parrv Georgia Peel Colleen Quigley Kayleigh Tyerman Sage Watson Chelsea Whalen Amanda Winslow Anne Zagre 2014 Der'Renae Freeman Linden Hall Elizabeth Ichite Marecia Pemberton Colleen Quigley Hannah Walker Pippa Woolven Anne Zagre

Beginning with the 2015 season, the top three finishers in each individual event and the top relay team at the ACC Indoor Championships earned All-ACC first-team honors. The No. 4-6 finishers in each individual event, plus the secondand third-place relay team finishers were second-team All-ACC

2015

Kali Davis-White (2nd) Der'Renae Freeman (1st) Kala Funderburk (1st) Chelsea Jarvis (2nd) Lakitta Johnson (2nd) Kellion Knibb (1st) Sydnee Over (1st). Georgia Peel (1st/2nd) Colleen Quigley (1st) Grete Sadeiko (1st) Helene Swanepoel (1st) 2016

Bridget Blake (2nd) Shaquania Dorsett (2nd) Melissa-Maree Farrington (1st) Der'Renae Freeman (1st) Chelsea Jarvis (1st/2nd) Meme Jean (1st) Kellion Knibb (2nd) Sasha Lebert (1st) Jogaile Petrokaite (2nd) Georgia Peel (2nd) Nicole Setterington (2nd) Kiara Wright (2nd).

2017

Carmela Cardama Baez (2nd) Melissa-Maree Farrington (1st) Gleneve Grange (1st) Shauna Helps (2nd) Cortney Jones (1st) Kellion Knibb (2nd) Eleonora Omoregie (1st) Jogaile Petrokaite (1st) Peta-Gay Williams (1st) 2018

Gleneve Grange (1st) Shauna Helps (1st/2nd) Cortney Jones (1st) Jayla Kirkland (1st) Mililtsa Mircheva (1st/2nd) Eleonora Omoregie (1st) Ka'Tia Seymour (1st) Maudie Skying (2nd) leva Zarankaite (1st) 2019

Janae Caldwell (2nd) Karimah Davis (1st) Madison Harris (2nd) Cortney Jones (1st) Jodie Judd (2nd) Nadia Maffo (2nd) Militsa Mircheva (1st/2nd) Jogaile Petrokaite (2nd) Ka'Tia Seymour (1st) Maudie Skyring (2nd) Rouqui Sow (1st) 2020

Janae Caldwell (2nd) Kimmie Cunningham (2nd) Jazmyn Dennis (2nd) Trentorria Green (1st) Nadia Maffo (2nd) Edidiong Odiong (2nd) Ka'Tia Seymour (1st/2nd) Maudie Skyring (2nd) 2021

Yasmine Abbes (1st) Alyson Churchill (1st) Jodie Judd (1st) Jayla Kirkland (1st) Ruta Lasmane (1st) Caisa-Marie Lindfors (1st) Edidiong Odiong (2nd) Ka'Tia Seymour (2nd) Maudie Skyring (1st) Alonie Sutton (1st/2nd) 2022

Amani Heaven (2nd) Edidiong Odiong (1st) Lauren Ryan (1st) Ruby Stauber (1st) Alonie Sutton (2nd)

All-Time All-ACC Indoor Selections by School

Selections by School		
North Carolina	247	
Clemson	221	
Florida State	192	
Miami	130	
Duke	130	
NC State	123	
Virginia	120	
Virginia Tech	118	
Georgia Tech	107	
Wake Forest	.69	
Notre Dame	. 58	
Maryland	.49	
Louisville		
Boston College	. 22	
Syracuse	.21	
Pitt	.16	

Women's ACC Indoor Championship Results

1992

107
95
71
57
52
33
12
7
0

1993

2
5
7
5
3
1
5
9
3

1994

TJJT	
North Carolina	152
Virginia	112
Clemson	92.5
Florida State	76.5
Georgia Tech	57
Wake Forest	37
Duke	8
Maryland	8
NC State	2

1006

1990	
North Carolina	192
Clemson	.88
Virginia	.75
Georgia Tech	65
Wake Forest	.48
Florida State	41
Maryland	22
NC State	9
Duke	6

1996

North Carolina	192
Clemson	102.5
Florida State	73
NC State	67
Virginia	63
Georgia Tech	38
Maryland	25
Duke	
Wake Forest	6

1997

North Carolina	163
Florida State	103
Clemson	99
Virginia	.62
Maryland	.53
NC State	43
Georgia Tech	38
Duke	

1998

1999

North Carolina	.184
Clemson	.131
Georgia Tech	61
Florida State	56
NC State	
Maryland	47
Virginia	44
Duke	
Wake Forest	21

2000

North Carolina	158
Florida State	.128
Maryland	71
Georgia Tech	61
Virginia	52
NC State	
Wake Forest	44
Clemson	34
Duke	24

2001

North Carolina	144
Clemson	98
Georgia Tech	83.5
Virginia	80
Wake Forest	63.5
Maryland	58
Florida State	
Duke	36
NC State	12

2002

22
13 3.5
73
53
63
62
.5

2003

North Carolina Georgia Tech Florida State Virginia NC State Wake Forest Duke Maryland.	110.5 85 66 53 53 .40.5
Maryland Clemson	37

2004

North Carolina Georgia Tech	
Clemson	
NC State	91.5
Florida State	78
Maryland	50.5
Maryland Wake Forest	50.5 48.5
Maryland Wake Forest Duke	48.5

2005

Miami	138
North Carolina	100
Georgia Tech	98
Duke	
Clemson	55.5
Florida State	52
Wake Forest	38
NC State	37
Virginia Tech	36.5
Maryland	32
Virginia	11

2006 Miami 117 North Carolina 96 Florida State 81 Virginia Tech 70 Georgia Tech 67.5 NC State 58.83 Maryland 46.5 Duke 43 Virginia 39.5 Wake Forest 18 Clemson 15 Boston College 10.66
2007

Virginia Tech.....136

Miami	
North Carolina	75.5
Florida State~	65.5
Clemson	59.33
Duke	56.50
Georgia Tech	49
Virginia	34
Boston College	32.5
Wake Forest	
NC State	19.66
Maryland	

2008

Virginia Tech North Carolina	138 88.5
Florida State	88.5
Miami	
Virginia	57
Boston College	48
NC State	
Clemson	32
Georgia Tech	30
Wake Forest	29
Duke	18
Maryland	16

2009

Florida State	132
North Carolina	
Clemson	85
Virginia Tech	
Miami	61
NC State	
Georgia Tech	
Virginia	29
Duke	26.3
Wake Forest	
Boston College	23
Maryland	10

2010

EOIO	
Clemson	145.5
Florida State	
Virginia Tech	74
Duke	
Miami	56
NC State	40
North Carolina	37.5
Boston College	36
Georgia Tech	
Virginia	33
Wake Forest	
Maryland	

2

2011	
Clemson	152
Florida State	100
North Carolina	69
Virginia Tech	69.5
Miami	

Virginia NC State Maryland Boston College Wake Forest Georgia Tech	45 31 28 23 20
2012 Clemson Florida State North Carolina Virginia Tech Duke NC State Maryland Miami Boston College Georgia Tech Wake Forest	87 85 59 53 48 47 35 32 26 21
2013 Clemson	.100 82 51.5 59 57 46 46 42 36 16 13
2014 Florida State Duke Notre Dame Miami	83 65

Duke.....45

Note Dame	05
Miami	62
Virginia Tech	52
Maryland	
North Carolina	
Clemson	45
NC State	39
Syracuse	
Virginia	32
Pitt	26
Georgia Tech	
Wake Forest	
Boston College	

2015

Clemson	102
Florida State	81
Notre Dame	74
North Carolina	62.5
Duke	59.5
NC State	
Miam.i	
Virginia Tech	44.5
Virginia	.35.5
Syracuse	
Wake Forest	
Louisville	
Boston College	
Georgia Tech	
Pitt	

20 Mia

	0
2016	
Miami	85
Clemson	83
Notre Dame	82
Florida State	70
Duke	59
North Carolina	47.5

NC State Louisville Virginia Georgia Tech Syracuse Virginia Tech Boston College Wake Forest Pitt.	38.5 37 34 27 25.5 13 9.5
2017 Miami Clemson Florida State	98

FIORIDA State	
Louisville	57.5
Notre Dame	48
Duke	44.5
North Carolina	
Virginia Tech	41
NC State	
Virginia	31
Wake Forest	24
Pitt	19
Georgia Tech	14
Syracuse	
Boston College	

2018

Florida State	91
Virginia Tech	81
Louisville	
Clemson	73
North Carolina	61
Duke	48
Miami	
NC State	36
Virginia	
Notre Dame	
Syracuse	
Pitt	
Georgia Tech	
Wake Forest	10
Boston College	
200000 00000000000000000000000000000000	0

2019

EUIJ	
Miami	91
Florida State	85
Virginia Tech	. 84
Louisville	
Duke	60
NC State	
Clemson	
Notre Dame	
Virginia	
North Carolina	
Syracuse	
Wake Forest	
Georgia Tech	
Pitt	
Boston College	
Booton conogo	
2020	

Virginia Tech105.5 Miami73 Notre Dame.....61 Clemson.....58 Duke53.5 Florida State.....52 Louisville.....50 NC State.....44 Georgia Tech44 North Carolina.....24 Pitt.....19 Boston College13

Syracuse2

2021 Florida State	85 72.5 62.5 62 59 46 43 30.5 28 26.5 22 14 10
2022 Duke	86 75 67 59.5 43 42.5 41.5 29 23.5 17 7 6

Championships hy echool

NY SCHUUI	
North Carolina	15
Clemson	6
Miami	5
Florida State~	4
Virginia Tech	4
Ga Tech	
Virginia	1
Duke	1

Championships by coach

Dennis Craddock, North Carolina ...15 Amy Deem, Miami5 Bob Braman, Florida State 4 Lawrence Johnson, Clemson ..3 Dave Cianelli, Virginia Tech3-1 Fred Binggeli, Virginia1 Mark Elliott, Clemson1 Shawn Cobey, Clemson1 Wayne Coffman, Clemson ...1 Alan Drosky, Georgia Tech1 Shawn Wilborn, Duke...1 ~ Participation in 2007

championship vacated by the NCAA Committee on Infractions

Men's All-Time ACC Outdoor Champions

100-meter dash 1994 Jonathan Carter 2003 Craphonso Thorpe 2005 Walter Dix 2010 Maurice Mitchell 2011 Ngoni Makusha (9.97)* 2012 Kemar Hyman 2013 Dentarius Locke 2014 Dentarius Locke 2018 Andre Ewers 2019 Andre Ewers 200-meter dash 2003 Craphonso Thorpe 2004 Brian Dzingai 2005 Walter Dix 2007 Walter Dix 2008 Charles Clark 2009 Charles Clark 2010 Maurice Mitchell 2011 Maurice Mitchell 2012 Maurice Mitchell 2018 Andre Ewers 2019 Andre Ewers 2021 Kasaun James 400-meter dash 2004 Sean Campbell 2005 Ricardo Chambers 2006 Ricardo Chambers 2007 Ricardo Chambers 2010 Kevin Borlee 2011 Brandon O'Connor 2013 James Harris 2015 Michael Cherry 800-meter run 2001 Maarten van den Heuvel 2002 Sean Campbell 2005 Tom Lanchashire 2014 Otniel Teixeira



Most ACC Titles (combined indoor and outdoor individual event titles)

- 9 Andrew Lemoncello
- 8 Maurice Mitchell
- 7 Tom Lancashire
- 7 Rafeeg Curry
- **6 -** Ricardo Chambers
- **6** Trey Cunningham

1500-meter run 2002 Maarten van den Heuvel 2003 Maarten van den Heuvel 2005 Tom Lancashire 2006 Tom Lancashire 2007 Tom Lancashire 2011 Ciaran O'Lionaird (3:40.69)* 5000-meter run 2005 Andrew Lemoncello 2011 Ciaran O'Lionaird (13:52.11)* 2021 Adriaan Wildschutt 10,000-meter run 2002 Joep Tigchelaar 2003 Joep Tigchelaar 2004 Joep Tigchelaar 2005 Andrew Lemoncello 2009 Steeve Gabart 2012 Breandan O Neill 2013 Breandan O Neill 3000-meter steeplechase 2006 Andrew Lemoncello 2007 Andrew Lemoncello 2008 Luke Gunn 2013 Zak Seddon **110-meter hurdles** 1994 Phillip Riley 1996 Phillip Riley 2021 Trey Cunningham 400-meter hurdles 1993 John Rothwell 2001 Matt Mason 2002 Byron Taylor 2003 Danyne Brown 2005 Elliott Wood 2009 Javier Garcia-Tunon 4x100-meter relay 2005 Argro, O'Neal, Dix, Nabe 2007 Bolden, Dix, Garvin, Clark (38.78)* 2009 Williams, Byran, Mitchell, Clark 2010 Ambler, Byram, Mitchell, Chibudu 2011 Ambler, Makusha, Mitchell, Hyman 2012 Hyman, Williams, Mitchell, Ambler 2013 Russell, Locke, Brits, Harris 2014 Franklin, Locke, Ramsey, Harris 2015 Ramsey, Greene, Williams, Friday 2019 Rincher, Matherson, Timpson, Ewers 2021 Banks, James, Swint, Martin 4x400-meter relay 1999 Langston, Augustine, Smith, Hill 2000 C. Williams, Smith, Jennings, Martin Martin, Campbell, Mason, Jennings 2001 2004 Cromartie, Paiva, Curry, Campbell 2005 G. Johnson, Curry, Wood, Chambers 2008 Williams, Garvin, Clark, Byram 2009 Williams, Clark, Mitchell, O'Connor 2010 Navarrete, Gibson, Mitchell, K. Borlee High jump 1992 Kevin Crist 2001 Shawn Brown (7-4.25/2.25m)* 2014 James Harris

Long jump 1992 James Milton 1999 Zyris Hill 2000 Joe Allen 2001 Joe Allen 2002 Kolby Jones 2006 Rafeeg Curry 2008 Ngoni Makusha 2010 Brian Chibudu 2011 Ngoni Makusha 2012 Paul Madzivire 2013 Stefan Brits 2015 Jalen Ramsey 2016 Stefan Brits (8.22m/26-11.75)* 2017 Armani Wallace 2018 Corion Knight 2021 Isaac Grimes Triple jump 1992 Kelsey Nash 2001 Joe Allen 2002 Mario Lowe 2005 Rafeeg Curry 2006 Rafeeg Curry 2017 Armani Wallace 2018 Armani Wallace Pole vault 1992 Jeff Bray 1993 Jeff Bray 1994 Jeff Bray 2003 Jeff Atkinson 2007 Matt Hurley Shot put 1994 Ryan Carson 2003 Garrett Johnson 2005 Dorian Scott 2006 Garrett Johnson 2018 Austin Droogsma Discus 2001 Marguis Johnson 2011 Michael Putman 2012 Jeff Pelage Javelin 1994 Lou Angelo 1995 Justin Johnston 1997 Justin Johnston Decathlon 1998 Dore Louis 2012 Gonzalo Barroilhet (8065 pts)* * - ACC Championship meet record

Men's ACC Awards



Sprinter Andre Ewers is a two-time ACC Championship Track MVP and the 2018 ACC Track Performer of the Year.

Outdoor Awards

ACC Most Valuable Performer Joe Allen - 2001 Craphonso Thorpe - 2003 Tom Lancashire - 2005 Rafeeq Curry - 2006 **ACC Performer of the Year - Track** Walter Dix - 2007 Charles Clark - 2009 Maurice Mitchell - 2011, 2012 Dentarius Locke - 2013, 2014 Andre Ewers - 2018 **ACC Performer of the Year - Field** Ngoni Makusha - 2011 ACC Freshman of the Year Matt Mason - 2001 Garrett Johnson - 2003 Walter Dix - 2005 Maurice Mitchell - 2009 Stephen Newbold - 2012 Kendal Williams - 2015

Bryand Rincher - 2019 ACC Coach of the Year

Trey Cunningham - 2018

Terry Long - 2000, 2002, 2003 Bob Braman - 2005, 2006, 2007, 2011, 2013, 2014, 2015, 2018

ACC Championship MVP -Track

Maurice Mitchell - 2010, 2011, 2012 Dentarius Locke - 2013, 2014 Andre Ewers- 2018, 2019

ACC Championship MVP - Field Michael Putman - 2011

Armani Wallace - 2017 Corion Knight - 2018

Men's All-ACC Outdoor Honors

1992

James Milton Kelsey Nash Shannon Baker Jeff Bray Eric Chambers Kevin Crist 1993 John Rothell 1994 Phillip Riley Ryan Carson Marc Anderson Justin Johnson Jeff Bray Jonathan Carter Kevin Ansley Lou Angelo 1995 Marc Anderson Lou Angelo Jonathan Carter Justin Johnson Tim Middlekoop 1996 Justin Johnson Jody Lawrence Phillip Riley 1997 Justin Johnson 1998 Jason Dean Darius Jones Jody Lawrence Dore Louis Chris Osborn 1999 Steve Augustine Zyris Hill Kenyun Langston Joseph Lawrence Danny Smith 2000 Joe Allen Christian Bland **Michael Jennings** Darius Jones Mario Lowe Tony Martin Danny Smith Maarten van den Heuvel 2001 Doug Ameigh Joe Allen Danyne Brown Shawn Brown Sean Campbell Jason Dean Zach Heissner **Michael Jennings** Marguis Johnson Kolby Jones

Mario Lowe

Maarten van den Heuvel Toni Martin Matt Mason Dorian Scott Byron Taylor 2002 Jeff Atkinson Josh Bowling Danyne Brown Shawn Brown Sean Campbell Maarten van den Heuvel Michael Jennings David Johnson Kolby Jones Mario Lowe Nabavi Oliver Cedric Robinson Dorian Scott Byron Taylor Joep Tigchelaar 2003 Jeff Atkinson Josh Bowling Danyne Brown Sean Campbell Brian Dzingai Maarten van den Heuvel Garrett Johnson Willie Johnson Kolby Jones Dorian Scott Craphonso Thorpe Joep Tigchelaar 2004 Sean Campbell Antonio Cromartie Rafeeq Curry Andrew Diakos Brian Dzingai lan Hornabrook Marquis Johnson Willie Johnson Tom Lancashire Joe Paiva Eddy Rodriguez Dan Royal Joep Tigchelaar 2005 Ricky Argro Ricardo Chambers Rafeeq Curry Andrew Diakos Walter Dix Ian Hornabrook Garrett Johnson Greg Johnson Willie Johnson Tom Lancashire Andrew Lemoncello Cedric Nabe Kenny O'Neal **Dorian Scott**

Elliot Wood Courtney Wright 2006 Shawn Allen Greg Bolden Ricardo Chambers Rafeeq Curry Javier Garcia-Tunon Michael Ray Garvin Johnta Griffin Matt Hurley Garrett Johnson Tom Lancashire Andrew Lemoncello Tommy Noves 2007 Greg Bolden Drew Brunson Tywayne Buchanan Ricardo Chambers Charles Clark Walter Dix Javier Garcia-Tunon Michael Ray Garvin Matt Hurley Kenny Jesensky Tom Lancashire Andrew Lemoncello Elliot Wood 2008 Drew Brunson Brandon Byram Charles Clark Steeve Gabart Michael Ray Garvin Luke Gunn Andrew Krumins Ngoni Makusha Daniel Roberts Kevin Williams Elliot Wood 2009 Trey Andrews Brandon Byram Brian Chibudu Charles Clark Steeve Gabart Javier Garcia-Tunon Maurice Mitchell Brandon O'Connor Michael Putman Tim Reen Travis Whitfield Kevin Williams 2010 David Ambler Andrew Batchelor Brandon Byram Kevin Borlee Brian Chibudu Nathan Dubv Darrin Gibson Maurice Mitchell

2011 David Ambler Brandon Byram Charles Clark Kemar Hyman Andrew LaHaye Paul Madzivire Ngoni Makusha Maurice Mitchell Brandon O'Connor Ciaran O'Lionaird Michael Putman Wes Rickman 2012 David Ambler Gonzalo Barroilhet Michael Fout Darrin Gibson Kemar Hyman Paul Madzivire Maurice Mitchell Stephen Newbold Horatio Williams Phillip Young 2013 David Ambler Stefan Brits Owen Cain Darrin Gibson James Harris Andrew LaHaye Dentarius Locke Mone Moolman Breandan O Neill Jeff Pelage Alonzo Russell Zak Seddon Markindey Sineus Stargell Williams 2014 John Franklin James Harris Dentarius Locke Paul Madzivire Jalen Ramsev Markindey Sineus Otniel Teixeira Glen Yarham Beginning with the 2015 season, the top three finishers in each individual event and the top relay team at the ACC Indoor Championships earned All-ACC firstteam honors. The Nos. 4-6 finishers in each individual event, plus the

second- and third-place

Pablo Navarrette

Michael Putman

Marlon Woods

relay team finishers were recognized as second-team All-ACC.

2015

Ben Bonhurst (2nd) Stefan Brits (1st) Jake Burton (1st) Michael Cherry (1st) Trentavis Friday (1st) Jack Goodwin (2nd) Cejhae Greene (1st) Cris Hurtado-Arteaga (2nd) Paul Madzivire (2nd) Morne Moolman (2nd) Emmanuel Onyia (2nd) Jalen Ramsey (1st) Jonathan Reid (1st) James Rhoden (2nd) Zak Seddon (1st) Markindey Sineus (2nd) Otniel Teixeira (1st) Kendal Williams (1st) Stargell Williams (2nd) 2016 Stefan Brits (1st)

Jake Burton (2nd) Edward Clarke (1st/2nd) Chad DaCosta (2nd) Keniel Grant (2nd) Jamal Pitts (2nd) Raheem Robinson (2nd) Zak Seddon (1st) Otniel Teixeira (1st) Armani Wallace (1st) 2017

Jake Burton (2nd) Ashton Butler (2nd) Edward Clarke (2nd) Chad DaCosta (2nd) Austin Droogsma (1st) Kyle Fearrington (2nd) Keniel Grant (2nd) Darryl Haraway (2nd) Montel Nevers (1st) Dante Newberg (2nd) Emmanuel Onyia (2nd) James Rhoden (2nd) Raheem Robinson (2nd) Brandon Tirado (2nd) Armani Wallace (1st) Ed'Ricus Williams (1st) 2018

Noah Agwu (2nd) Edward Clarke (2nd) Trey Cunningham (1st) Austin Droogsma (1st/2nd) Andre Ewers (1st/2nd) Kenneth Fisher (1st) Darryl Gay (2nd) Michael Hall (2nd) Darryl Haraway (1st/2nd) Corion Knight (1st)

Brandon Tirado (2nd) Armani Wallace (1st) 2019

Andre Ewers (1st/1st) Kyle Fearrington (1st) Michael Hall (2nd) Jacore Irving (1st) Sanjae Lawrence (2nd) David Lott (1st) Hunter Napier (2nd) Jhevaughn Matherson (1st/2nd) Bryand Rincher (1st/1st) Michael Timpson (1st/2nd) Brandon Tirado (2nd) Armani Wallace (1st)

2020 (Canceled due to COVID-19)

2021

Taylor Banks (1st) DaeQwan Butler (1st) Trey Cunningham (1st) Isaac Grimes (1st) Milton Ingraham (1st/2nd) Jacore Irving (1st/2nd) Kasaun James (1st) Kasey Knevelbaard (2nd) Jo'Vaughn Martin (1st) Ahmed Muhumed (2nd) Riley Ott (1st) Don'Drea Swint (1st) Jordan Wesner (1st) Adriaan Wildschutt (1st)

All-Time All-ACC

Selections by So	:hool
Florida State	301
Clemson	301
North Carolina	231
NC State	185
Virginia	180
Virginia Tech	
Georgia Tech	137
Wake Forest	
Duke	77
Syracuse	43
Maryland	
Miami	
Pitt	
Louisville	
Notre Dame	
Boston College	4

Men's ACC Outdoor Championship Results

1992
North Carolina178.5
Clemson178
Florida State123
Georgia Tech89
NC State74.5
Wake Forest69
Virginia35
Maryland23
Duke8
1993
Clemson 181
North Carolina158
NC State126.5 Florida State112.5
Georgia Tech67
Wake Forest65
Virginia45
Maryland17
Duke5
1994
North Carolina168
Florida State164
Clemson127
NC State105
Virginia79
Georgia Tech78
Wake Forest35
Maryland11
Duke5
1995
North Carolina164
Wake Forest133
Clemson124.5
Florida State98
NC State85
Virginia61
Georgia Tech54
Duke
Maryland15.5
NC State196.5 North Carolina152
Clemson146
Florida State110
Georgia Tech75.5
Wake Forest51
Maryland
Virginia29
Duke21
1997
Clemson
North Carolina174
NC State125.5
Florida State82.5
Georgia Tech59.5
Wake Forest50
Duke
Virginia37
Maryland28
1998
Clemson
North Carolina178
NC State123

Florida State106.33
Georgia Tech82.33
Virginia51
Wake Forest44.33
Duke25
Maryland15
1999
North Carolina178
Clemson157.5
Wake Forest108.5
NC State98.5
Florida State90.5
Virginia57
Georgia Tech55
Duke50
Maryland24
2000
Clemson
Florida State132
NC State117
North Carolina111
Georgia Tech81.67
Wake Forest81
Duke45
Virginia44
Maryland21
2001
Clemson189
Florida State
Virginia108
North Carolina97.5
Wake Forest84.5
NC State
Georgia Tech44
Duke22.5
Maryland12
2002
Florida State201.5
Clemson158
North Carolina118
NC State103
Georgia Tech81
Virginia67.5
Wake Forest63
Maryland17
Duke10
2003
Florida State202
Clemson166
North Carolina98
NC State94
Georgia Tech94
Virginia73.5
Wake Forest45.5
Duke41
Maryland2
2004
Clemson
Florida State176
North Carolina104
Georgia Tech103
-
NC State
NC State81 Virginia
Virginia53 Wake Forest

Duke23
Maryland20
2005
Florida State222.5
Clemson151
North Carolina81.5
Virginia80
Georgia Tech65
Virginia Tech60
NC State47
Wake Forest46
Maryland32
Duke27
Miami5
2006
Florida State161
Clemson119
Wake Forest106
Virginia88
North Carolina85
NC State60
Virginia Tech58
Georgia Tech52.5
Miami
Maryland23.5
Duke23
Boston College3
2007
Florida State~166.5
Clemson118
NC State99.5
Virginia81
North Carolina77
Georgia Tech71
Virginia Tech57
Maryland44
Wake Forest35
Miami30
Duke
Boston College4
2008
Florida State141
Clemson124
NC State 96.5
NC State
Virginia94.5
Virginia94.5 North Carolina93
Virginia94.5
Virginia94.5 North Carolina93 Virginia Tech67
Virginia94.5 North Carolina93 Virginia Tech67 Georgia Tech66
Virginia
Virginia 94.5 North Carolina 93 Virginia Tech 67 Georgia Tech 66 Maryland .54 Miami .36 Duke .36 Wake Forest .7 Boston College .DNS 2009 Florida State .141 Virginia .141 Virginia Tech .130 Georgia Tech .81 North Carolina .72 Clemson .69
Virginia
Virginia 94.5 North Carolina 93 Virginia Tech 67 Georgia Tech 66 Maryland .54 Miami .36 Duke .36 Wake Forest .7 Boston College .DNS 2009 Florida State .141 Virginia .141 Virginia Tech .130 Georgia Tech .81 North Carolina .72 Clemson .69 Duke
Virginia
Virginia 94.5 North Carolina 93 Virginia Tech 67 Georgia Tech 66 Maryland .54 Miami .36 Duke .36 Wake Forest .7 Boston College .DNS 2009 Florida State .141 Virginia .141 Virginia Tech .130 Georgia Tech .81 North Carolina .72 Clemson .69 Duke

Destan College 0
Boston College9
NC State7
2010
Florida State138.5
Virginia Tech130
Virginia125
North Carolina117.5
Clemson75.5
Wake Forest60
Georgia Tech48.5
Duke
NC State37
Miami
Maryland18
Boston College10
2011
Florida State174.5
Virginia Tech153.5
North Carolina112.5
Clemson89
Duke86.5
Virginia67
NC State50
Wake Forest38
Miami21
Maryland20
Georgia Tech5
Boston CollegeDNS
2012
Virginia Tech153.5
Florida State149
Virginia113
North Carolina94.5
Clemson
Duke
NC State58
Maryland
Wake Forest28
Georgia Tech26
Miami22
Boston College4
0010
2013
Florida State149
Florida State149 Virginia Tech138
Florida State149 Virginia Tech138 Clemson114
Florida State149 Virginia Tech138 Clemson114 North Carolina113
Florida State 149 Virginia Tech 138 Clemson 114 North Carolina 113 Duke 66
Florida State 149 Virginia Tech 138 Clemson 114 North Carolina 113 Duke 66 Virginia 63
Florida State 149 Virginia Tech 138 Clemson 114 North Carolina 113 Duke 66 Virginia 63 Georgia Tech 53
Florida State 149 Virginia Tech 138 Clemson 114 North Carolina 113 Duke 66 Virginia 63
Florida State 149 Virginia Tech 138 Clemson 114 North Carolina 113 Duke 66 Virginia 63 Georgia Tech 53
Florida State 149 Virginia Tech 138 Clemson 114 North Carolina 113 Duke 66 Virginia 63 Georgia Tech 53 NC State 39 Miami 36
Florida State 149 Virginia Tech 138 Clemson 114 North Carolina 113 Duke 66 Virginia 63 Georgia Tech 53 NC State 39 Miami 36 Wake Forest 26 Maryland 13
Florida State 149 Virginia Tech 138 Clemson 114 North Carolina 113 Duke 66 Virginia 63 Georgia Tech 53 NC State 39 Miami 36 Wake Forest 26 Maryland 13
Florida State 149 Virginia Tech 138 Clemson 114 North Carolina 113 Duke 66 Virginia 63 Georgia Tech 53 NC State 39 Miami 36 Wake Forest 26
Florida State 149 Virginia Tech 138 Clemson 114 North Carolina 113 Duke 66 Virginia 63 Georgia Tech 53 NC State 39 Miami 36 Wake Forest 26 Maryland 13 Boston College 2 2014 2
Florida State 149 Virginia Tech 138 Clemson 114 North Carolina 113 Duke 66 Virginia 63 Georgia Tech 53 NC State 39 Miami 36 Wake Forest 26 Maryland 13 Boston College 22 2014 Florida State 113
Florida State 149 Virginia Tech 138 Clemson 114 North Carolina 113 Duke 66 Virginia 63 Georgia Tech 53 NC State 39 Miami 36 Wake Forest 26 Maryland 13 Boston College 22 2014 Florida State 113 North Carolina 110
Florida State 149 Virginia Tech 138 Clemson 114 North Carolina 113 Duke 66 Virginia 63 Georgia Tech 53 NC State 39 Miami 36 Wake Forest 26 Maryland 13 Boston College 22 2014 Florida State 110 North Carolina 110
Florida State 149 Virginia Tech 138 Clemson 114 North Carolina 113 Duke 66 Virginia 63 Georgia Tech 53 NC State 39 Miami 36 Wake Forest 26 Maryland 13 Boston College 22 2014 Florida State 110 North Carolina 110 Notre Dame 88 Duke
Florida State 149 Virginia Tech 138 Clemson 114 North Carolina 113 Duke 66 Virginia 63 Georgia Tech 53 NC State 39 Miami 36 Wake Forest 26 Maryland 13 Boston College 22 2014 Florida State 110 North Carolina 110 Notre Dame 88 Duke 81
Florida State 149 Virginia Tech 138 Clemson 114 North Carolina 113 Duke 66 Virginia 63 Georgia Tech 53 NC State 39 Miami 36 Wake Forest 26 Maryland 13 Boston College 22 2014 Florida State 110 Notre Dame 88 Duke 81 Virginia Tech 78 Syracuse 72
Florida State 149 Virginia Tech 138 Clemson 114 North Carolina 113 Duke 66 Virginia 63 Georgia Tech 53 NC State 39 Miami 36 Wake Forest 26 Maryland 13 Boston College 22 2014 Florida State 110 Notrh Carolina 110 Notre Dame 88 Duke 81 Virginia Tech 78 Syracuse 72 Pittsburgh 58
Florida State 149 Virginia Tech 138 Clemson 114 North Carolina 113 Duke 66 Virginia 63 Georgia Tech 53 NC State 39 Miami 36 Wake Forest 26 Maryland 13 Boston College 22 2014 Florida State 110 Notre Dame 88 Duke 81 Virginia Tech 78 Syracuse 72

NC State	.32
Clemson	.31
Georgia Tech	.22
Wake Forest	
Maryland	
Boston CollegeD	
2015	
Florida State	136
Virginia	
Virginia Tech	.98
Clemson	
North Carolina	.67
Duke	.53
Syracuse	.51
Louisville	
Notre Dame	37
Pittsburgh	.37
Miami	36
NC State	33
Georgia Tech	
Wake Forest	18
Boston CollegeD	NS
2016	
Virginia Tech1	29
NC State	93
Virginia	80
Florida State	72
North Carolina	72
Louisville6	1.5
Clemson	
Miami	58
Syracuse	
Pittsburgh	43
Notre Dame	32
Wake Forest	27
Duke26	
Georgia Tech	
Boston CollegeDI	١S
2017	
Virginia Tech1	
Virginia1	
Florida State 1	
NC State	
Louisville	
Clemson	61
North Carolina	
Duke	
Syracuse	
Pittsburgh	34 05
Georgia Tech	25
Notre Dame	
Wake Forest	
Miami	
Boston CollegeDI	15
2018 Florida State1	16
Syracuse1 Virginia Tech10	
Louisville	
Clemson Virginia	50 55
North Carolina5	15
NC State	
Miami	40

	12
Duke	45
Pittsburgh	
Notre Dame	
Georgia Tech	33
Wake Forest	
Boston College	DNS
2019	100
Virginia Tech Virginia	IZƏ 117
Florida State	
Pittsburgh	
Clemson	.52.5
Louisville	
North Carolina	
Miami	
Notre Dame Duke	
Georgia Tech	
Syracuse	
NC State	
Boston College	
Wake Forest	
2020 (Canceled o	due
to COVID-19)	
2021 Florida State	126
Virginia Tech	
Virginia	92
Notre Dame	
North Carolina	
Miami	
Duke	
NC State	
Pittsburgh	
Wake Forest	22
Syracuse	14
Georgia Tech Boston College	
Championships	1
by school	00
Maryland Florida State~	
Clemson	
NC State	
North Carolina Virginia Tech	5
Virginia lech	4 0-1
Championships	
by coach	
Jim Kehoe, MD	15
Bob Braman, FSU Bob Pollock, CU	11 Q
Frank Costello, MD	5
Nick Kovalakides, MD .	5
Rollie Geiger, NCS	5
Dennis Craddock Dave Cianelli, VT	4
Terry Long, FS	2
Tom Jones, NCS	2
Sam Colson, CU Dale Ranson, NC	
Stan Pitts, MD	1
Jason Vigilante, VA	1
~ Participation in 200)7
- championsnin Vacato	+(1 I)V

championship vacated by

the NCAA Committee on

Infractions

Women's All-Time ACC Outdoor Champions

neter dash
Deletea Bradley
Tonya Carter
Teresa Bundy
Marecia Pemberton
Shauna Helps
Shauna Helps
Ka'Tia Seymour
Ka'Tia Seymour (11.1
Jayla Kirkland
neter dash
Tonya Carter
Nakeya Crutchfield
Teona Rodgers
Ka'Tia Seymour
neter dash
Sophia Danvers
Samantha George
Samantha George
Britany St. Louis
neter run
Erica Shepard
Erica Shepard

4)*

1999 Laura Gerber 2000 Samantha George 2003 Laura Gerber



Most ACC Titles (combined indoor and outdoor individual event titles)

I2 - Kimberly Williams

- **8** Lacy Janson
- **8 -** Ka'Tia Seymour
- **6** Kim Jones
- 5 Colleen Quigley
- 5 Kellion Knibb

1500-meter run 20

1500-	meter run
2004	
2006	Natalie Hughes
2009	Pilar McShine
2010	Pilar Mcshine
2015	Colleen Quigley
5000	-meter run
2004	Vicky Gill
2009	Susan Kuijken
2011	Jessica Parry
2012	Hannah Brooks
2013	Amanda Winslow
	-meter steeplechase
2006	Barbara Parker
2007	
2009	
2010	Jennifer Dunn
2013	Colleen Quigley
2014	Colleen Quigley
	neter hurdles
2002	Kim Jones
2003	Kim Jones
2017	Peta-Gay Williams
2019	Cortney Jones
	neter hurdles
1994	Radhiya Teagle
1995	
2015	Sage Watson
)-meter relay
2000	Wobbleton, Crutchfield, Bundy, Carter
2002	Jones, Crutchfield, Walker, Bundy
2003	Jones, Niako, Quinn, Walker
2009	Marcus, McGrone, Jeffery, Rodgers
2021	Hyde, Kirkland, Seymour, Odiong
	D-meter relay
1994	Charles, Danvers, Shepard, Covington
1995	Embon, Teagle, Danvers, Shepard
1996	Danvers, Embon, Shepard, Edwards
1997	Crosby, Shepard, Charles, Danvers
1999	Wobbleton, Norwood, Gerber, George
2000	Carter, Gerber, George, Wobbleton

2000 Carter, Gerber, George, Wobbleton 2003 Quinn, Campbell, Niako, Gerber 2006 Adams, Pettus, Batchelor, Aly. Williams 2007 Smith, Massiah, Batchelor, Alv, Williams 2009 Richemond, St. Louis, Smith, Washington

High jump

1994 Indianne Henry 2017 Eleonora Omoregie

Long jump

- 1992 Trinette Johnson
- 1993 Trinette Johnson
- 1998 Zuzette Mullings
- 2003 Kim Jones
- 2008 Kimberly Williams
- 2009 Kimberly Williams
- 2011 Kimberly Williams
- 2012 Amy Harris
- 2014 Der'Renae Freeman
- 2015 Der'Renae Freeman
- Der'Renae Freeman (6.54m/21-5)* 2016
- 2019 Rougui Sow

Triple iump

2007 Alyce Williams 2008 Kimberly Williams 2009 Kimberly Williams 2010 Kimberly Williams Kimberly Williams (14.05m/46-.25)* 2011 2012 Michelle Jeniie 2021 Ruta Lasmane Pole vault 2002 Lacy Janson 2003 Lacy Janson 2004 Lacy Janson 2006 Lacy Janson (4.58m/15-0.25)* 2011 Lizbeth Mabry Shot put 1996 Shannon Cook 1997 Shannon Cook 2000 Makiba Batten 2013 Chelsea Whalen 2018 Gleneve Grange Discus 2013 Kellion Knibb 2014 Kellion Knibb 2016 Kellion Knibb (60.62m/198-11)* 2017 Kellion Knibb 2018 Shanice Love 2019 Shanice Love 2021 Shanice Love Hammer 1998 Lakeisha Mose 2000 Lakeisha Mose 2016 Katja Vangsnes 2017 Veronika Kanuchova Javelin 2018 Lauri Paredes Meza 2021 Kelechi Nwanaga Heptathion 1998 Chinette Johnson 1999 Chinette Johnson 2000 Chinette Johnson 2014 Grete Sadeiko 2016 Melissa-Maree Farrington 2017 Melissa-Maree Farrington * - ACC Championship meet record

Women's ACC Awards



Three-time ACC discus champion Shanice Love was the 2019 ACC Field Performer of the Year

Outdoor Awards

ACC Most Valuable Peformer Radhiya Teagle - 1995 Tonya Carter - 2000 ACC Performer of the Year - Field Kimberly Williams - 2008, 2009 Kellion Knibb - 2016 Lauri Paredes Meza - 2018 Shanice Love - 2019 **ACC Performer of the Year - Track** Colleen Quigley - 2015 ACC Freshman of the Year Laura Bowerman - 2005 Lydia Willemse - 2006 Kimberly Williams - 2008 Sage Watson- 2013 Shauna Helps - 2016 Ka'Tia Seymour - 2018 **ACC Championship MVP - Track** Ka'Tia Seymour - 2019 ACC Championship MVP - Field Gleneve Grange - 2017 ACC Coach of the Year Terry Long - 2000 Bob Braman - 2009, 2013, 2016, 2019

Women's All-ACC Outdoor Honors

1992

Trinette Johnson Angela Harris Patric Verdun Kim Stephens 1993

Sheryl Covington Trinette Johnson Kim Stephens 1994

Peggy Armand Erica Shepard Radhiya Teagle Indianne Henry Sophia Danvers Sheryl Covington Shannon Cook Myriam Charles 1995

Deletea Bradley Maria Embon Sophia Danvers Catherine Erickson **Rikke Ronholt** Erica Shepard Radhiya Teagle 1996

Shannon Cook Sophia Danvers Yashiva Edwards Maria Embon **Rikke Ronholt** Erica Shepard

1997

Myriam Charles Shannon Cook Marleena Crosby **Christin Daniels** Sophia Danvers Yashiva Edwards LaKeisha Mose **Rikke Ronholt** Erica Shepard

1998

Chinette Johnson LaKeisha Mose **Zuzette Mullings** Avana Townsend 1999

Tonya Carter Samantha George Laura Gerber Chinette Johnson Fiona Norwood Shannon Steele Angela Wobbleton 2000 Makiba Batten

Teresa Bundy Tonya Carter Nakeya Crutchfield Samantha George Laura Gerber

Chinette Johnson LaKeisha Mose Lindsay Osborn Shannon Steele Tangela Wobbleton 2001

Makiba Batten Teresa Bundy Keya Crutchfield Laura Gerber Kim Jones Lindsay Osborn Karen Rademeyer Sara White 2002 Teresa Bundy

Nakeya Crutchfield Natalie Hughes Lacy Janson Kim Jones Karen Rademeyer Megan Robbins Stacey Taylor Kimberly Walker

2003

Makiba Batten Tamara Campbell Laura Gerber Vicky Gill Lacy Janson Kim Jones Deanna Lane LaToya Legree Lakendra McColumn Evelyne Niako Shauna Quinn Kim Walker 2004 Tamara Campbell Vicky Gill Helen Hofstede Natalie Hughes Lacy Janson

LaKendra McColumn Kim Walker 2005

Laura Bowerman Deanna Lane Latoya Legree Kimberly Walker

2006

Kim Adams Kandia Batchelor Natlaie Hughes Lacy Janson LaKendra McColumn Evelyne-Cynthia Niako Barbara Parker India Pettus Sarah Reed Lydia Willemse Alycia Williams

2007

Tori Allen Kandia Batchelor Dana Massiah Barbara Parker Sara Reed Keyla Smith Tiara Swanagan Alyce Williams Alycia Williams 2008 Hannah England Dana MAssiah Britany St. Louis Tiara Swanagan Lydia Williemse Kimberly williams 2009 Danielle Jeffery Susan Kuijken Allyn Laughlin Liz Mabry Kristin Marcus Candyce McGrone Pilar McShine Hshkeni Richmond Teona Rodgers Tieara Swanagan Keyla Smith Brittany St. Louis Christal Washington Lydia Willemse Kimberly Williams 2010 Pasca Cheruiyot Jennifer Dunn Callie Griffin Allyn Laughlin Candyce McGrone Pilar McShine Marecia Pemberton Teona Rodgers Brittany St. Louis Kimberly Williams 2011 Hannah Brooks Kamorean Hayes Michelle Jenije Allyn Laughlin Liz Mabry Jessica Parry Marecia Pemberton Teona Rodgers Brittany St. Louis **Kimberly Williams** Amanda Winslow

2012

Hannah Brooks Amy Harris Michelle Jenije Violah Lagat Astrid Leutert Colleen Quigley Aubree Worden 2013 Elizabeth Ichite Kellion Knibb Marecia Pemberton Colleen Quigley Kayleigh Tyerman Sage Watson Chelsea Whalen Amanda Winslow Anne Zagree 2014 Der'Renae Freeman Kellion Knibb Colleen Quigley Grete Sadeiko Pippa Woolven Hannah Walker Anne Zagre Beginning with the 2015 season, the top three finishers in each individual event and the top relay team at the ACC Indoor Championships earned All-ACC firstteam honors. The Nos. 4-6 finishers in each individual event, plus the second- and third-place relay team finishers were second-team All-ACC. 2015 Der'Renae Freeman (1st/2nd) Kala Funderburk (1st) Lakitta Johnson (2nd) Sydnee Over (2nd) Colleen Quigley (1st) Grete Sadeiko (1st) Nicole Setterington (2nd) Sage Watson (1st)

Chelsi Woodruff (1st)

Pippa Woolven (2nd)

Bridget Blake (1st/2nd)

Melissa-Maree Farrington (1st)

Der'Renae Freeman (1st)

Shauna Helps (1st)

Chelsea Jarvis (1st)

Kellion Knibb (1st/2nd)

Jogaile Petrokaite (1st)

Nicole Setterington (2nd)

Grete Sadeiko (1st)

Meme Jean (2nd)

2016

Katja Vangsnes (1st) Peta-Gay Williams (1st) Kiara Wright (2nd) 2017

Carmela Cardama Baez (2nd) Shaquania Dorsett (2nd) Melissa-Maree Farrington (1st) Gleneve Grange (1st) Shauna Helps (1st) Cortney Jones (1st) Veronika Kanuchova (1st) Kellion Knibb (1st) Shanice Love (2nd) Kayla Maczuga (2nd) Safia Morgan (2nd) Eleonora Omoregie (1st) Jogaile Petrokaite (1st) Peta-Gay Williams (1st) 2018

Shauna Helps (1st) Gleneve Grange (1st) Cortney Jones (1st/2nd) Jayla Kirkland (1st) Shanice Love (1st) Kayla Maczuga (2nd) Eleonora Omoregie (1st) Lauri Paredes Meza (1st) Ka'Tia Seymour (1st/2nd) Hannah Welsh (2nd) leva Zarankaite (1st/2nd)

2019

Janae Caldwell (1st) Karimah Davis (2nd) Elizabeth Funderburk (2nd) Trentorria Green (2nd) Cortney Jones (1st/2nd) Jodie Judd (2nd) Veronika Kanuchova (2nd) Jayla Kirkland (1st/2nd) Shanice Love (1st) Nadia Maffo (2nd) Eleonora Omoregie (1st) Lauri Paredes (1st) Jogaile Petrokaite (1st) Ka'Tia Seymour (1st/2nd) Maudie Skyring (1st) Rougui Sow (1st)

2020 (Canceled due to COVID-19)

2021

Jayla Kirkland (1st) Ruta Lasmane (1st, 2nd) Caisa-Marie Lindfors (2nd) Shanice Love (1st) Kelechi Nwanaga (1st) Edidiong Odiong (2nd) Ka'Tia Seymour (2nd) Maudie Skyring (1st) Alonie Sutton (1st) Sara Zabarino (1st)

All-Time All-ACC

37

Selections by Selections	chool
North Carolina	272
Florida State	258
Clemson	235
Virginia	187
Georgia Tech	120
NC State	121
Miami	124
Virginia Tech	
Duke	107
Wake Forest	74
Notre Dame	55
Maryland	46
Louisville	45
Boston College	22
Syracuse	21
Pitt	

Women's ACC Outdoor Championship Results

1992
North Carolina171
Clemson164
Virginia146
Virginia146 Florida State95
Georgia Tech75
Wake Forest40
Maryland28
NC State15
Duke5
1993
North Carolina198
Clemson 127
Virginia 122
Florida State110.50
Wake Forest92
Georgia Tech47.50
Maryland
NC State 13
Duke 8
1994
North Carolina242
Virginia
Florida State115
Clemson
Georgia Tech 55
Wake Forest49
Maryland15
NC State11
Duke 8
1995
North Carolina199
Virginia118
Clemson 116
Florida State104
Wake Forest 87
Maryland44
Georgia Tech 41
Duke 13
NC State 12
1996
North Carolina 186
Florida State148
Virginia132
Clemson112
Wake Forest58
NC State 45
Georgia Tech44
Duke
Maryland24
1997
North Carolina 199
Florida State134.50
Clemson110
Virginia90.50
NC State
Georgia Tech 69
Maryland43
Wake Forest
Duke
1998
North Carolina187
Clemson148
Florida State97.50

Georgia Tech97
NC State78
Wake Forest59
Virginia54.50
Maryland 53
Duke41
1999
Clemson142.50
Florida State 126.50
North Carolina114
Virginia111.50
Maryland95
Georgia Tech85
Wake Forest66
NC State 58.50
Duke 17
2000
Florida State192
North Carolina 183
Maryland86.50
Virginia86
NC State60.50
Georgia Tech60
Clemson 57
Wake Forest 54
Duke 39
2001
North Carolina181
Clemson167
Florida State116
Virginia109
Georgia Tech 76
Maryland 66
NC State40
Wake Forest
Duke 30
2002
North Carolina176.50
Florida State 128
Georgia Tech127
NC State 99.50
Clemson 99
Virginia
Maryland 49
Wake Forest29
Duke 18
2003
North Carolina238
Florida State157
Virginia138
Clemson
Georgia Tech 64
NC State 51
Wake Forest 43
Duke 33
Maryland 21
Maryland 21 2004
Maryland 21 2004 North Carolina186.50
Maryland 21 2004 North Carolina186.50 Georgia Tech 146
Maryland 21 2004 North Carolina186.50 Georgia Tech 146 Florida State 130
Maryland
Maryland
Maryland

Georgia Tech97	Duke46	Duke
NC State78	Maryland 28	Boston (
Wake Forest59	2005	2010
Virginia54.50	Miami 142	Clemsor
Maryland 53	North Carolina 122	Florida
Duke41	Georgia Tech 112	North Ca
1999	Florida State 82	Miami
Clemson142.50	NC State 67	Duke
Florida State 126.50	Clemson62.50	Virginia
North Carolina114	Virginia 59	Georgia
Virginia111.50	Duke 54.50	Virginia
Maryland95	Virginia Tech 48.50	Marylan
Georgia Tech85	Wake Forest40	Wake Fo
Wake Forest	Maryland	Boston (
	•	
NC State 58.50	2006 Mianai 454	NC State
Duke 17	Miami154	2011
2000	Florida State 112	Clemsor
Florida State192	North Carolina 105	Florida
North Carolina 183	Georgia Tech 86	North Ca
Maryland86.50	Virginia Tech73.50	Duke
Virginia 86	Virginia 56.50	Virginia
NC State60.50	Duke 51	Miami
Georgia Tech60	Maryland 51	Virginia
Clemson 57	NC State 47	NC State
Wake Forest 54	Clemson	Marylan
Duke 39	Wake Forest24	
2001		Georgia Boston (
	Boston College 19	
North Carolina181	2007	Wake Fo
Clemson167	Virginia Tech 144.5	2012
Florida State116	Miami 113	Clemsor
Virginia109	Florida State~101	Virginia
Georgia Tech 76	Georgia Tech 82	Florida
Maryland 66	North Carolina 77	Virginia
NC State40	Virginia 69	Duke
Wake Forest34	Wake Forest54	North Ca
Duke 30	Clemson 47.50	Miami
2002	Duke 45	NC State
North Carolina 176.50	NC State	Marylan
Florida State 128	Maryland 30	Georgia
Georgia Tech127	Boston College18	Boston (
NC State 99.50	2008	Wake Fo
Clemson 99	Virginia Tech 172	2013
Virginia 92	Miami 127	Clemsor
Maryland 49	North Carolina 115	Florida
Wake Forest29	Florida State105.50	NC State
Duke 18	Virginia 92	Duke
2003	Georgia Tech 40	Virginia
North Carolina238	Clemson	North Ca
Florida State157	Boston College 39	Virginia
Virginia138	Maryland	Marylan
Clemson	Wake Forest 28	Wake Fo
Georgia Tech 64	NC State21	
	Duke 11	Georgia Miami
NC State 51		
Wake Forest 43	2009	Boston (
Duke 33	Florida State160	2014
Maryland 21	Virginia Tech 127	Florida
2004	North Carolina123	Notre Da
North Carolina186.50	Virginia74	Miami
Georgia Tech 146	Miami 69	Duke
Florida State 130	Georgia Tech55.50	NC State
NC State 89	NC State52.50	Virginia
Wake Forest 70	Clemson 44	Virginia
Clemson	Wake Forest 35	North Ca
Virginia51.50	Maryland 35	Clemsor
		0.011001

ihinii	μ
Duke	33
Boston College	8
2010	
Clemson	177
Florida State	
North Carolina	
Miami	
Duke	
Virginia Tech	
Georgia Tech	
Virginia	
Maryland	
Wake Forest	
Boston College	31
NC State	28.50
2011	
Clemson	202
Florida State	
North Carolina	
Duke	
Virginia	
Miami	
Virginia Tech	
NC State	
Maryland	
Georgia Tech	19
Boston College	15
Wake Forest	3
2012	
Clemson	185
Virginia	100
Florida State	
Virginia Tech	
Duke	
North Carolina	
Miami	
NC State	
Maryland	
Georgia Tech	
Boston College	
Wake Forest	14
2013	
Clemson	
Florida State	
NC State	
Duke	
Virginia	76
North Carolina	66
Virginia Tech	56
Maryland	
Wake Forest	
Georgia Tech	
Miami	
Boston College	
2014	20
Florida State	111
Notre Dame	
Miami	
-	
Duke	
NC State	
Virginia Tech Virginia	69
Virginia	60
North Carolina	
Clemson	43

Maryland 40
Syracuse 36
Wake Forest 23
Pittsburgh 19
Georgia Tech 15
Boston College 5
2015
Clemson 113.5
Florida State 94.5
Miami 93
North Carolina 78.5
Notre Dame 72
Louisville 61
NC State 59
Duke 51
Virginia 48.5
Syracuse
Virginia Tech 32
Wake Forest 31
Pittsburgh 21
Boston College 19
Georgia Tech 11
2016
Florida State 106.5
Miami 88
Clemson 85
Virginia77
Notre Dame 69
Duke66
NC State56
Louisville47
Virginia Tech 45.1
North Carolina42.4
Syracuse 33
Wake Forest 30
Pittsburgh 29
Boston College 26
Georgia Tech 19
2017
Virginia Tech 124.5
Florida State118.5
Miami108
Clemson95
Duke77.5
Louisville62
Notre Dame 53
Virginia36.5
NC State31
Wake Forest28.5
Syracuse 25
Georgia Tech 19
Pittsburgh 19
North Carolina18.5
Boston College 1
-
2018
Miami117
Virginia Tech111
Florida State102.5
Clemson74
Louisville69.5
Virginia63
Duke51.5
North Carolina50.5
Notre Dame 49

NO 04-4- 07
NC State37
Pittsburgh 25
Syracuse 21
Georgia Tech 19
Wake Forest16
Boston College12
-
2019
Florida State134
Miami92.5
Virginia84
Virginia Tech 77
Clemson66
NC State56
Notre Dame55
Duke51
Louisville45
North Carolina44
Syracuse
Wake Forest29.5
Georgia Tech27
Pitt12
FIII
Boston College6
2020 (Canceled due
to COVID-19)
2021
Florida State110
Duke110
Virginia92
Miami87
Clemson69
NC Stata 60
NC State69
Virginia Tech63
Virginia Tech63 Notre Dame53
Virginia Tech63
Virginia Tech63 Notre Dame53 North Carolina46.5
Virginia Tech63 Notre Dame53 North Carolina46.5 Louisville38.5
Virginia Tech63 Notre Dame53 North Carolina46.5 Louisville38.5 Georgia Tech36
Virginia Tech63 Notre Dame53 North Carolina46.5 Louisville38.5
Virginia Tech63 Notre Dame53 North Carolina46.5 Louisville38.5 Georgia Tech36 Pittsburgh20
Virginia Tech63 Notre Dame53 North Carolina46.5 Louisville
Virginia Tech63 Notre Dame53 North Carolina46.5 Louisville38.5 Georgia Tech36 Pittsburgh20 Wake Forest15 Syracuse
Virginia Tech63 Notre Dame53 North Carolina46.5 Louisville38.5 Georgia Tech36 Pittsburgh20 Wake Forest15 Syracuse8 Boston CollegeN/A
Virginia Tech63 Notre Dame53 North Carolina46.5 Louisville38.5 Georgia Tech36 Pittsburgh20 Wake Forest15 Syracuse8 Boston CollegeN/A Championships
Virginia Tech63 Notre Dame53 North Carolina46.5 Louisville38.5 Georgia Tech36 Pittsburgh20 Wake Forest15 Syracuse8 Boston CollegeN/A Championships by school
Virginia Tech63 Notre Dame53 North Carolina46.5 Louisville38.5 Georgia Tech36 Pittsburgh20 Wake Forest15 Syracuse8 Boston CollegeN/A Championships by school
Virginia Tech63 Notre Dame53 North Carolina46.5 Louisville38.5 Georgia Tech36 Pittsburgh20 Wake Forest15 Syracuse8 Boston CollegeN/A Championships by school North Carolina15
Virginia Tech63 Notre Dame53 North Carolina46.5 Louisville38.5 Georgia Tech36 Pittsburgh20 Wake Forest15 Syracuse8 Boston CollegeN/A Championships by school North Carolina15 Clemson
Virginia Tech63 Notre Dame53 North Carolina46.5 Louisville38.5 Georgia Tech36 Pittsburgh20 Wake Forest15 Syracuse8 Boston CollegeN/A Championships by school North Carolina15 Clemson
Virginia Tech63 Notre Dame53 North Carolina46.5 Louisville38.5 Georgia Tech36 Pittsburgh20 Wake Forest15 Syracuse
Virginia Tech63 Notre Dame53 North Carolina46.5 Louisville38.5 Georgia Tech36 Pittsburgh20 Wake Forest15 Syracuse
Virginia Tech63 Notre Dame53 North Carolina46.5 Louisville38.5 Georgia Tech36 Pittsburgh20 Wake Forest15 Syracuse
Virginia Tech
Virginia Tech63 Notre Dame53 North Carolina46.5 Louisville38.5 Georgia Tech36 Pittsburgh20 Wake Forest15 Syracuse
Virginia Tech63 Notre Dame53 North Carolina46.5 Louisville38.5 Georgia Tech36 Pittsburgh20 Wake Forest15 Syracuse8 Boston CollegeN/A Championships by school North Carolina
Virginia Tech
Virginia Tech63 Notre Dame53 North Carolina46.5 Louisville38.5 Georgia Tech36 Pittsburgh20 Wake Forest15 Syracuse8 Boston CollegeN/A Championships by school North Carolina
Virginia Tech
Virginia Tech
Virginia Tech63 Notre Dame53 North Carolina46.5 Louisville38.5 Georgia Tech36 Pittsburgh20 Wake Forest15 Syracuse8 Boston CollegeN/A Championships by school North Carolina
Virginia Tech63 Notre Dame53 North Carolina46.5 Louisville38.5 Georgia Tech36 Pittsburgh20 Wake Forest15 Syracuse8 Boston CollegeN/A Championships by school North Carolina
Virginia Tech
Virginia Tech63 Notre Dame53 North Carolina46.5 Louisville38.5 Georgia Tech36 Pittsburgh20 Wake Forest15 Syracuse8 Boston CollegeN/A Championships by school North Carolina
Virginia Tech

38

~ Participation in 2007 championship vacated by the NCAA Committee Notre Dame 49 on Infractions

Men's Metro Conference Championship Results

	VIEN 5 I	ME
	JTDOOR TEAM F	RESULTS
19 1.	77 Florida State	236
2.	Georgia Tech	132
3. 4.	Memphis State Cincinnati	97 79
5.	Louisville	32 11
6. 19	Saint Louis 78	
1.	Florida State	231
2. 3.	Georgia Tech Memphis State Cincinnati	142.5 111
4. 5.	Cincinnati Saint Louis	53 22
6.	Louisville	18
7. 19	Tulane 79	8.5
1.	Florida State	253
2. 3.	Memphis State Virginia Tech	142 90
4	Cincinnati	84
6.	Tulane	49 19
7.		11
	80 Florida State	297
2.	Virginia Tech	170 91
4.	Memphis State Tulane	32
5. 6.	Cincinnati Louisville	28 24
7.	Saint Louis	0
	81 Florida State	231
2.	Virginia Tech	156
3. 4.	Memphis State Tulane	104 63
5.	Cincinnati	56
6. 7.	Louisville Saint Louis	37 1
	82 Florido Stata	
	Florida State	222
2.	Virginia Tech	227 170.5
3.	Virginia Tech Memphis State	170.5 87
3. 4. 5.	Virginia Tech Memphis State Cincinnati Tulane	170.5 87 73 70
3. 4. 5. 6.	Virginia Tech Memphis State Cincinnati Tulane Louisville	170.5 87 73
3. 4. 5. 6. 19	Virginia Tech Memphis State Cincinnati Tulane Louisville 83	170.5 87 73 70
3. 4. 5. 6. 19 1. 2.	Virginia Tech Memphis State Cincinnati Tulane Louisville 83 Florida State Virginia Tech	170.5 87 73 70 23.5 188 162
3. 4. 5. 6. 19 1. 2. 3. 4.	Virginia Tech Memphis State Cincinnati Tulane Louisville 83 Florida State Virginia Tech Cincinnati Southern Miss	170.5 87 73 70 23.5 188 162 111 73
3. 4. 5. 6. 19 1. 2. 3. 4. 5.	Virginia Tech Memphis State Cincinnati Tulane Louisville 83 Florida State Virginia Tech Cincinnati Southern Miss Memphis State	170.5 87 73 70 23.5 188 162 111 73 60
3. 4. 5. 6. 19 1. 2. 3. 4. 5. 6. 7.	Virginia Tech Memphis State Cincinnati Tulane Louisville 83 Florida State Virginia Tech Cincinnati Southern Miss Memphis State Tulane Louisville	170.5 87 73 70 23.5 188 162 111 73
3. 4. 5. 6. 19 1. 2. 3. 4. 5. 6. 7. 19	Virginia Tech Memphis State Cincinnati Tulane Louisville 83 Florida State Virginia Tech Cincinnati Southern Miss Memphis State Tulane Louisville 84	170.5 87 73 70 23.5 188 162 111 73 60 55 1
3. 4. 5. 6. 19 1. 2. 3. 4. 5. 6. 7. 19 1. 2. 3. 4. 5. 6. 19	Virginia Tech Memphis State Cincinnati Tulane Louisville 83 Florida State Virginia Tech Cincinnati Southern Miss Memphis State Tulane Louisville 84 Florida State Virginia Tech	170.5 87 73 70 23.5 188 162 111 73 60 55 1 1 181 116
3. 4. 5. 6. 19 1. 2. 3. 4. 5. 6. 7. 19	Virginia Tech Memphis State Cincinnati Tulane Louisville 83 Florida State Virginia Tech Cincinnati Southern Miss Memphis State Tulane Louisville 84 Florida State	170.5 87 73 70 23.5 188 162 111 73 60 55 1 1 181
3. 4. 5. 6. 19 1. 2. 3. 4. 5. 6. 7. 19 1. 2. 3. 4. 5. 6. 7. 19 1. 2. 3. 4. 5.	Virginia Tech Memphis State Cincinnati Tulane B3 Florida State Virginia Tech Cincinnati Southern Miss Memphis State Tulane Louisville B4 Florida State Virginia Tech South Carolina Cincinnati Southern Miss	170.5 87 73 70 23.5 188 162 111 73 60 55 1 181 116 88 84 82
3. 4. 5. 6. 19 1. 2. 3. 4. 5. 6. 7. 19 1. 2. 3. 4. 5. 6. 7. 19 1. 2. 3. 4. 5. 6. 7.	Virginia Tech Memphis State Cincinnati Tulane B3 Florida State Virginia Tech Cincinnati Southern Miss Memphis State Tulane Louisville 84 Florida State Virginia Tech South Carolina Cincinnati	170.5 87 73 70 23.5 188 162 111 73 60 55 1 181 116 88 88
3.4.5.6. 19 1. 2.3.4.5.6.7. 19 1. 2.3.4.5.6.7.8.	Virginia Tech Memphis State Cincinnati Tulane Louisville 83 Florida State Virginia Tech Cincinnati Southern Miss Memphis State Tulane Louisville 84 Florida State Virginia Tech South Carolina Cincinnati Southern Miss Memphis State Tulane Louisville	170.5 87 73 70 23.5 188 162 111 73 60 55 1 181 116 88 84 84 82 64
3.4.5.6. 19 1. 2.3.4.5.6.7. 19 1. 2.3.4.5.6.7.8. 19 1. 2.3.4.5.6.7.8. 19	Virginia Tech Memphis State Cincinnati Tulane Louisville 83 Florida State Virginia Tech Cincinnati Southern Miss Memphis State Tulane Louisville 84 Florida State Virginia Tech South Carolina Cincinnati Southern Miss Memphis State Tulane	170.5 87 73 70 23.5 188 162 111 73 60 55 1 181 116 88 84 84 82 64
3.4.5.6. 19 1. 2.3.4.5.6.7. 19 1. 2.3.4.5.6.7.8 19 1. 2.3.4.5.6.7.8 19	Virginia Tech Memphis State Cincinnati Tulane B3 Florida State Virginia Tech Cincinnati Southern Miss Memphis State Tulane Louisville 84 Florida State Virginia Tech South Carolina Cincinnati Southern Miss Memphis State Tulane Louisville 85 Florida State Cincinnati	170.5 87 73 70 23.5 188 162 111 73 60 55 1 1 181 116 884 82 64 27 9 9 55
3.4.5.6. 19 1. 2.3.4.5.6.7. 19 1. 2.3.4.5.6.7.8. 19 1. 2.3.4.5.6.7.8. 19 1. 2.3.4.5.6.7.8. 19	Virginia Tech Memphis State Cincinnati Tulane Louisville 83 Florida State Virginia Tech Cincinnati Southern Miss Memphis State Tulane Louisville 84 Florida State Virginia Tech Southern Miss Memphis State Tulane Louisville 85 Florida State Cincinnati Southern Miss Memphis State Tulane Louisville 85 Florida State Cincinnati Virginia Tech South Carolina	170.5 87 73 70 23.5 188 162 111 73 60 55 1 181 116 88 84 82 64 27 9 9 55 88 88 83
3.4.5.6. 19 1. 2.3.4.5.6.7. 19 1. 2.3.4.5.6.7.8. 19 1. 2.3.4.5.6.7.8. 19	Virginia Tech Memphis State Cincinnati Tulane Louisville 83 Florida State Virginia Tech Cincinnati Southern Miss Memphis State Tulane Louisville 84 Florida State Virginia Tech South Carolina Cincinnati Southern Miss Memphis State Tulane Louisville 85 Florida State Cincinnati Virginia Tech	170.5 87 73 70 23.5 188 162 111 73 60 55 1 1 181 116 88 84 84 27 9 209 95 88
3.4.5.6. 19. 2.3.4.5.6.7. 19. 2.3.4.5.6.7. 19. 2.3.4.5.6.7.8. 19. 2.3.4.5.6.7.	Virginia Tech Memphis State Cincinnati Tulane Louisville 83 Florida State Virginia Tech Cincinnati Southern Miss Memphis State Tulane Louisville 84 Florida State Virginia Tech South Carolina Cincinnati Southern Miss Memphis State Tulane Louisville 85 Florida State Cincinnati Virginia Tech South Carolina South Carolina	170.5 87 73 70 23.5 188 162 111 73 60 55 1 181 116 88 84 42 27 9 209 95 888 833 52 43 43
3.4.5.6. 11. 2.3.4.5.6.7. 11. 2.3.4.5.6.7.8. 11. 2.3.4.5.6.7.8.	Virginia Tech Memphis State Cincinnati Tulane B3 Florida State Virginia Tech Cincinnati Southern Miss Memphis State Tulane Louisville 84 Florida State Virginia Tech South Carolina Cincinnati Southern Miss Memphis State Tulane Louisville 85 Florida State Cincinnati Virginia Tech South Carolina Southern Miss Memphis State Tulane Louisville	170.5 87 73 70 23.5 188 162 111 73 60 55 1 181 116 88 88 84 82 64 27 9 9 209 95 888 83 32 43
3.4.5.6. 11 .2.3.4.5.6.7. 19 .2.3.4.5.6.7.8 19 .2.3.4.5.6.7.8 19 .	Virginia Tech Memphis State Cincinnati Tulane Louisville 83 Florida State Virginia Tech Cincinnati Southern Miss Memphis State Tulane Louisville 84 Florida State Virginia Tech South Carolina Cincinnati Southern Miss Memphis State Tulane Louisville 85 Florida State Cincinnati Virginia Tech South Carolina Southern Miss Tulane Louisville 85 Florida State Cincinnati Virginia Tech South Carolina Southern Miss Tulane Louisville Memphis State 86 Florida State	170.5 87 73 70 23.5 188 162 111 73 60 55 1 181 116 88 84 82 64 27 9 9 55 88 83 52 43 41 40 181
3.45.6 11 .23.45.67 11 .23.45.67.8 11 .25.8 11 .	Virginia Tech Memphis State Cincinnati Tulane B3 Florida State Virginia Tech Cincinnati Southern Miss Memphis State Tulane Louisville 84 Florida State Virginia Tech South Carolina Cincinnati Southern Miss Memphis State Tulane Louisville 85 Florida State Cincinnati Virginia Tech South Carolina Southern Miss Tulane Louisville 85 Florida State Cincinnati Southern Miss Tulane Louisville 86 Florida State Memphis State B6 Florida State Virginia Tech South Carolina Southern Miss Tulane Louisville	170.5 87 73 70 23.5 188 162 111 73 60 55 1 181 181 116 88 84 84 27 9 9 209 95 88 88 83 52 43 41 40 181 130 115
3.456 11 234567 11 2345678 11 2345678 11 234	Virginia Tech Memphis State Cincinnati Tulane Louisville 83 Florida State Virginia Tech Southern Miss Memphis State Tulane Louisville 84 Florida State Virginia Tech South Carolina Cincinnati Southern Miss Memphis State Tulane Louisville 85 Florida State Cincinnati Virginia Tech South Carolina Southern Miss Tulane Louisville 85 Florida State Cincinnati Virginia Tech South Carolina Southern Miss Tulane Louisville Memphis State B6 Florida State Virginia Tech South Carolina Southern Miss Tulane Louisville Memphis State B6 Florida State Virginia Tech South Carolina Cincinnati	170.5 87 73 70 23.5 188 162 111 73 60 55 1 181 116 88 84 84 82 64 27 9 9 55 209 95 88 88 83 52 43 35 24 41 40 181 130 115 75
3.45.6 11 .23.45.67 11 .23.45.67.8 11 .25.8 11 .	Virginia Tech Memphis State Cincinnati Tulane B3 Florida State Virginia Tech Cincinnati Southern Miss Memphis State Tulane Louisville 84 Florida State Virginia Tech South Carolina Cincinnati Southern Miss Memphis State Tulane Louisville 85 Florida State Cincinnati Virginia Tech South Carolina Southern Miss Tulane Louisville 85 Florida State Cincinnati Southern Miss Tulane Louisville 86 Florida State Memphis State B6 Florida State Virginia Tech South Carolina Southern Miss Tulane Louisville	170.5 87 73 70 23.5 188 162 111 73 60 55 1 181 181 116 88 84 84 27 9 9 209 95 88 88 83 52 43 41 40 181 130 115

1987		400
1. Flo	orida State	198 140
2. 30 3 Cir	ncinnati	140
4. Vir	ginia Tech	102
5. Me	mphis State	55
6. So	uth Carolina ncinnati ginia Tech emphis State uthern Miss uisville	42 14
1988		14
	orida State	208.5
2. So	uth Carolina	164
3. Cir	ncinnati	140
4. So	uthern Miss	82.5
5. LO	uthern Miss uisville emphis State	30 15
7. Vire	ginia Tech	8
1989	9	· ·
1. Flo	orida State	182
2. So	uth Carolina	173.5
3. Cir	ncinnati rainia Tach	91 87
4. VII 5 So	ncinnati ginia Tech uthern Miss emphis State	46.5
6. Me	emphis State	42
7. Lo	emphis State uisville	22
1990		
1. Flo	orida State	172.5
2. So	outh Carolina	131.5 105.3
3. Cir 4 Vir	oinia Tech	78
5. Me	emphis State	63
6. So	uthern Miss	49
7. Tu	uth Carolina ncinnati ginia Tech emphis State uthern Miss lane uisville	35.3
	uisville	8.3
1991	orida State	236
1. FIC	mohis State	115
3. Cir	emphis State emphis State lane ginia Tech uth Carolina	97
4. Tu	lane	59
5. Virg	ginia Tech	54 48
0. 50	uth Carolina	
7 .50	uthern Miss	45 5
1. 50	uthern wiss	45.5 20.5
7. 50 8. Lo	uisville	20.5
7. 50 8. Lo	uthern wiss	20.5
7. 50 8. Lo OUTD 100	uisville	20.5
7. 50 8. Lo OUTD 100 1977	DOOR CHAMPI	20.5
 7. 50 8. Lo OUTE 100 1977 1978 	DOOR CHAMPI DOOR CHAMPI Don Merrick Mike Roberson	20.5
 7. So 8. Lo OUTE 100 1977 1978 1980 	DOOR CHAMPI DOOR CHAMPI Don Merrick Mike Roberson Mike Roberson	20.5
 7. So 8. Lo OUTE 100 1977 1978 1980 1982 	DOOR CHAMPI DOOR CHAMPI Don Merrick Mike Roberson Mike Roberson Chip Wells	20.5
 7. 50 8. Lo OUTE 100 1977 1978 1980 1982 1985 	Don Merrick Mike Roberson Mike Roberson Chip Wells Carlton Scott	20.5
7. 30 8. Lo OUTE 1977 1978 1980 1982 1985 1987	Don Merrick Mike Roberson Mike Roberson Mike Roberson Chip Wells Carlton Scott Sammie Smith	20.5
 So Lo OUTE 1900 1977 1978 1980 1982 1985 1987 1988 	Don Merrick Mike Roberson Mike Roberson Mike Roberson Chip Wells Carlton Scott Sammie Smith Deion Sanders	20.5
 So Lo OUTE 1977 1978 1980 1982 1985 1987 1988 1991 	Don Merrick Mike Roberson Mike Roberson Mike Roberson Chip Wells Carlton Scott Sammie Smith	20.5
 So Lo OUTD 1977 1978 1980 1982 1985 1987 1988 1991 200 	Don Merrick Mike Roberson Mike Roberson Mike Roberson Chip Wells Carlton Scott Sammie Smith Deion Sanders Shannon Baker	20.5
 So Lo OUTE 1977 1978 1980 1982 1985 1987 1988 1991 	Don Merrick Mike Roberson Mike Roberson Mike Roberson Chip Wells Carlton Scott Sammie Smith Deion Sanders Shannon Baker Jesse Forbes	20.5
 So Lo OUTE 100 1977 1978 1980 1982 1985 1987 1988 1991 200 1977 	Don Merrick Mike Roberson Mike Roberson Mike Roberson Chip Wells Carlton Scott Sammie Smith Deion Sanders Shannon Baker	20.5
7. So 8. Lo OUTE 1977 1978 1980 1982 1985 1987 1988 1991 200 1977 1978	Don Merrick Mike Roberson Mike Roberson Chip Wells Carlton Scott Sammie Smith Deion Sanders Shannon Baker Jesse Forbes Walter McCoy Mike Roberson Ronnie Taylor	20.5
 So Lo OUTE 100 1977 1978 1980 1987 1988 1991 200 1977 1978 1980 1982 1980 1982 1986 	Don Merrick Mike Roberson Mike Roberson Chip Wells Carlton Scott Sammie Smith Deion Sanders Shannon Baker Jesse Forbes Walter McCoy Mike Roberson Ronnie Taylor Clark Waddell	20.5
 So Lo DUTE 100 1977 1978 1980 1982 1985 1987 1988 1991 200 1977 1978 1980 1982 1986 1987 	Don Merrick Mike Roberson Mike Roberson Chip Wells Carlton Scott Sammie Smith Deion Sanders Shannon Baker Jesse Forbes Walter McCoy Mike Roberson Ronnie Taylor Clark Waddell Sammie Smith	20.5
 So Lo OUTE 100 1977 1978 1980 1985 1987 1988 1991 200 1977 1978 1980 1982 1986 1987 1988 	Don Merrick Mike Roberson Mike Roberson Mike Roberson Mike Roberson Chip Wells Carlton Scott Sammie Smith Deion Sanders Shannon Baker Jesse Forbes Walter McCoy Mike Roberson Ronnie Taylor Clark Waddell Sammie Smith Deion Sanders	20.5
 So Lo OUTE 100 1977 1978 1980 1985 1987 1988 1991 200 1977 1978 1980 1982 1986 1987 1988 1987 1988 1989 	Don Merrick Mike Roberson Mike Roberson Chip Wells Carlton Scott Sammie Smith Deion Sanders Shannon Baker Jesse Forbes Walter McCoy Mike Roberson Ronnie Taylor Clark Waddell Sammie Smith	20.5
 So Lo OUTE 100 1977 1978 1980 1985 1987 1988 1991 200 1977 1978 1980 1977 1978 1980 1987 1980 1987 1980 1987 1988 1989 400 	Don Merrick Mike Roberson Mike Roberson Mike Roberson Mike Roberson Chip Wells Carlton Scott Sammie Smith Deion Sanders Shannon Baker Jesse Forbes Walter McCoy Mike Roberson Ronnie Taylor Clark Waddell Sammie Smith Deion Sanders Rodney Lawson	20.5
 So Lo OUTE 100 1977 1978 1980 1982 1987 1988 1991 200 1977 1978 1980 1982 1986 1987 1988 1989 400 1977 	Don Merrick Mike Roberson Mike Roberson Mike Roberson Chip Wells Carlton Scott Sammie Smith Deion Sanders Shannon Baker Jesse Forbes Walter McCoy Mike Roberson Ronnie Taylor Clark Waddell Sammie Smith Deion Sanders Rodney Lawson John Walker	20.5
 So Lo OUTE 100 1977 1978 1980 1982 1985 1987 1988 1991 200 1977 1978 1980 1982 1986 1987 1988 1989 400 1977 1978 	Don Merrick Mike Roberson Mike Roberson Chip Wells Carlton Scott Sammie Smith Deion Sanders Shannon Baker Jesse Forbes Walter McCoy Mike Roberson Ronnie Taylor Clark Waddell Sammie Smith Deion Sanders Rodney Lawson John Walker Walter McCoy	20.5
 So Lo OUTE 100 1977 1978 1980 1982 1985 1987 1988 1991 200 1977 1978 1980 1982 1986 1987 1988 1989 400 1977 1978 1977 1978 1977 1978 1989 400 1977 1978 1979 	Don Merrick Mike Roberson Mike Roberson Chip Wells Carlton Scott Sammie Smith Deion Sanders Shannon Baker Jesse Forbes Walter McCoy Mike Roberson Ronnie Taylor Clark Waddell Sammie Smith Deion Sanders Rodney Lawson John Walker Walter McCoy Walter McCoy	20.5
 So Lo OUTE 100 1977 1978 1980 1982 1985 1987 1988 1991 200 1977 1978 1980 1987 1988 1989 400 1977 1978 1979 1980 	DOR CHAMPI DOR CHAMPI DOR CHAMPI Don Merrick Mike Roberson Chip Wells Carlton Scott Sammie Smith Deion Sanders Shannon Baker Jesse Forbes Walter McCoy Mike Roberson Ronnie Taylor Clark Waddell Sammie Smith Deion Sanders Rodney Lawson John Walker Walter McCoy Walter McCoy Walter McCoy	20.5
 So Lo OUTE 100 1977 1978 1980 1982 1985 1987 1988 1991 200 1977 1978 1980 1982 1986 1987 1988 1989 400 1977 1978 1977 1978 1977 1978 1989 400 1977 1978 1979 	DOR CHAMPI DOR CHAMPI DOR CHAMPI Don Merrick Mike Roberson Chip Wells Carlton Scott Sammie Smith Deion Sanders Shannon Baker Jesse Forbes Walter McCoy Mike Roberson Ronnie Taylor Clark Waddell Sammie Smith Deion Sanders Rodney Lawson John Walker Walter McCoy Walter McCoy Walter McCoy	20.5
7. So 8. Lo OUTE 1977 1978 1980 1982 1985 1987 1988 1991 200 1987 1978 1980 1982 1986 1987 1988 1987 1988 1987 1978 1977 1978 1979 1980 1971	DOR CHAMPI DOR CHAMPI DOR CHAMPI Don Merrick Mike Roberson Chip Wells Carlton Scott Sammie Smith Deion Sanders Shannon Baker Jesse Forbes Walter McCoy Mike Roberson Ronnie Taylor Clark Waddell Sammie Smith Deion Sanders Rodney Lawson John Walker Walter McCoy Walter McCoy Walter McCoy	20.5
 So So Lo OUTE 100 1977 1978 1980 1985 1987 1988 1991 200 1977 1978 1980 1987 1988 1989 400 1977 1978 1979 1980 1981 1982 	Don Merrick Mike Roberson Mike Roberson Mike Roberson Mike Roberson Chip Wells Carlton Scott Sammie Smith Deion Sanders Shannon Baker Jesse Forbes Walter McCoy Mike Roberson Ronnie Taylor Clark Waddell Sammie Smith Deion Sanders Rodney Lawson John Walker Walter McCoy Walter McCoy Walter McCoy Walter McCoy	20.5
 So So Lo OUTE 1977 1978 1980 1982 1983 1991 200 1977 1978 1980 1987 1988 1987 1988 1987 1988 1989 400 1977 1978 1979 1980 1981 1982 1985 	Don Merrick Mike Roberson Mike Roberson Mike Roberson Mike Roberson Chip Wells Carlton Scott Sammie Smith Deion Sanders Shannon Baker Jesse Forbes Walter McCoy Mike Roberson Ronnie Taylor Clark Waddell Sammie Smith Deion Sanders Rodney Lawson John Walker Walter McCoy Walter McCoy Walter McCoy Walter McCoy Walter McCoy Walter McCoy Walter McCoy Walter McCoy Walter McCoy	20.5 CONS
 So So Lo OUTE 100 1977 1978 1980 1982 1987 1988 1991 200 1987 1978 1980 1982 1986 1987 1978 1979 1980 1981 1982 1985 1986 	Don Merrick Mike Roberson Mike Roberson Chip Wells Carlton Scott Sammie Smith Deion Sanders Shannon Baker Jesse Forbes Walter McCoy Mike Roberson Ronnie Taylor Clark Waddell Sammie Smith Deion Sanders Rodney Lawson John Walker Walter McCoy Walter McCoy	20.5 CONS
 So Lo OUTE 100 1977 1978 1980 1982 1985 1987 1988 1987 1987 1988 1987 1987 1988 1987 1988 1989 400 1977 1978 1979 1980 1981 1982 1985 1986 1991 800 1977 1977 	Don Merrick Mike Roberson Mike Roberson Mike Roberson Chip Wells Carlton Scott Sammie Smith Deion Sanders Shannon Baker Jesse Forbes Walter McCoy Mike Roberson Ronnie Taylor Clark Waddell Sammie Smith Deion Sanders Rodney Lawson John Walker Walter McCoy Walter Coy Walter McCoy Walter McCoy Walter Coy Walter McCoy Walter Coy Walter McCoy Walter Coy Walter McCoy Walter Coy Walter McCoy Walter Coy Konnie Taylor Vince Washingth Carter Williams Nehemiah Jeffe Phillip Rolle	20.5 CONS
 So So Lo OUTE 100 1977 1978 1980 1985 1987 1988 1991 200 1977 1978 1980 1982 1986 1981 1982 1986 1991 800 1991 800 1977 1981 	Don Merrick Mike Roberson Mike Roberson Mike Roberson Chip Wells Carlton Scott Sammie Smith Deion Sanders Shannon Baker Jesse Forbes Walter McCoy Mike Roberson Ronnie Taylor Clark Waddell Sammie Smith Deion Sanders Rodney Lawson John Walker Walter McCoy Walter Coy Walter McCoy Walter McCoy Walter Coy Walter McCoy Walter Coy Walter McCoy Walter Coy Walter McCoy Walter Coy Walter McCoy Walter McCoy Walter Coy Walter McCoy Walter Coy Walter McCoy Walter McCoy Walter Coy Walter McCoy Walter McCoy W	20.5 CONS
 So So Lo OUTE 100 1977 1978 1980 1982 1985 1987 1988 1991 200 1977 1978 1980 1982 1986 1987 1978 1989 400 1981 1983 	Don Merrick Mike Roberson Mike Roberson Chip Wells Carlton Scott Sammie Smith Deion Sanders Shannon Baker Jesse Forbes Walter McCoy Mike Roberson Ronnie Taylor Clark Waddell Sammie Smith Deion Sanders Rodney Lawson John Walker Walter McCoy Walter Coy Walter McCoy Walter McCoy Walter McCoy Walter Coy Walter McCoy Walter Coy Walter McCoy Walter Coy Walter McCoy Walter McCoy Walter Coy Walter McCoy Walter Coy Walter McCoy Walter McCoy Walter Coy Walter McCoy Walter McCoy Walter McCoy Walter McCoy Walter McCoy Walter McCoy Walter McCoy Walter Coy Walter McCoy Walter McCoy Wa	20.5 CONS
7. 50 8. Lo OUTE 100 1977 1978 1980 1985 1987 1988 1991 200 1977 1978 1980 1977 1978 1980 1987 1988 1989 400 1977 1978 1980 1977 1988 1980 1981 1982 1985 1986 1977 1981 1983 1986	Don Merrick Mike Roberson Mike Roberson Mike Roberson Mike Roberson Chip Wells Carlton Scott Sammie Smith Deion Sanders Shannon Baker Jesse Forbes Walter McCoy Mike Roberson Ronnie Taylor Clark Waddell Sammie Smith Deion Sanders Rodney Lawson John Walker Walter McCoy Walter McCoy Walter McCoy Walter McCoy Walter McCoy Walter McCoy Walter McCoy Walter McCoy Walter McCoy Ronnie Taylor Vince Washingtr Carter Williams Nehemiah Jeffe Phillip Rolle Phillip Rolle Doug Loftus Ocky Clark	20.5 CONS
 So So Lo OUTE 100 1977 1978 1980 1982 1985 1987 1988 1991 200 1977 1978 1980 1982 1986 1987 1978 1989 400 1981 1983 	Don Merrick Mike Roberson Mike Roberson Chip Wells Carlton Scott Sammie Smith Deion Sanders Shannon Baker Jesse Forbes Walter McCoy Mike Roberson Ronnie Taylor Clark Waddell Sammie Smith Deion Sanders Rodney Lawson John Walker Walter McCoy Walter Coy Walter McCoy Walter McCoy Walter McCoy Walter Coy Walter McCoy Walter Coy Walter McCoy Walter Coy Walter McCoy Walter McCoy Walter Coy Walter McCoy Walter Coy Walter McCoy Walter McCoy Walter Coy Walter McCoy Walter McCoy Walter McCoy Walter McCoy Walter McCoy Walter McCoy Walter McCoy Walter Coy Walter McCoy Walter McCoy Wa	20.5 CONS

1991	Rob Circelli
1500	
1977	Cliff Coold
	Cliff Cook
1978	Cliff Cook
1979	Tom Herron
1980	Tom Herron
1989	Allen Williams
	Rob Circelli
1990	
1991	Rob Circelli
110 Hi	urdles
1978	John Citron
1982	Leander McKenzie
1983	Eric Riley
1984	Leander McKenzie
1985	Leander McKenzie
1986	Leander McKenzie
1988	Rodney Lawson
1989	Rodney Lawson
1990	Rodney Lawson
	urdles
1977	John Citron
1978	John Citron
1979	John Citron
1980	Leo Hodges
1	
1982	Leander McKenzie
1983	Eric Riley
1984	Leander McKenzie
1985	Leander McKenzie
1986	Leander McKenzie
1991	John Rothell
3000	Steeplechase
1978	Mike Sautter
1981	Doug Overfelt
1982	
	Doug Overfelt
1987	Jacob Hosely
1988	Richard Corbett
5000	
1978	Donnie Cook
1979	Herb Wills
1	
1980	Doug Overfelt
1981	Herb Wills
1982	Herb Wills
1988	David Keen
10,00	n
-	
1978	Donnie Cook
1979	Herb Wills
1981	Herb Wills
1989	David Keen
4v100) Relay
	-
1977	Jesse Forbes, Don Merrick,
Mike Ro	berson, John Walker
1978	Jesse Forbes, Kevin John-
son. Wa	Iter McCoy, Mike Roberson
1979	Keith Davison, Walter Mc-
	1
1 .	n Nelson, Palmer Simmons
1980	Keith Davison, Walter
McCov.	Ron Nelson, Mike Roberson
1981	Don Frost, Walter McCoy,
1	
	Taylor, Chip Wells
1982	Billy Allen, Don Frost,
Ronnie	Taylor, Chip Wells
1985	Jimmy Daniel, Kevin Gor-
1	
1	rlton Scott, Vince Washington
1988	Arthur Blake, Dexter Carter,
Deion S	anders, Sammie Smith
4x400) Relay
	-
1977	Lynn Brown, Glenn Kette-
nacker,	Phillip Rolle, John Walker
1978	Earl Caruthers, John Citron,
Glenn K	ettenacker, Walter McCoy
1979	Earl Caruthers, John Citron,
1	son, Palmer Simmons
1980	Walter McCoy, Ron Nelson,
Degria	Ross Palmer Simmons

Reggie Ross, Palmer Simmons

	mp nesui
1981	Lynn Brown, Walter McCoy,
Phillip F	Rolle, Ronnie Taylor
1982	Ronnie Taylor, Eric Riley,
Larry No	ewell, Leander McKenzie
1983	Kevin Gordon, Doug Loftus,
Larry No	ewell, Reggie Ross
1984	Vince Bostic, Charlie Carr,
Leande	r McKenzie, Reggie Ross
1988	Tyrone Bligen, Bruce
James,	Rodney Lawson, Chris Sloan
Long j	
1977	Henry Finney
1978	Kevin Johnson
1979	Joe Moss
1980	Kevin Johnson
1987	Billy Close
1989	James Milton
1990	James Milton
1981	jump Leon Hutchins
1982	Leon Hutchins
1983	Greg Allen
1984	Andy Latimer
1989	Erik Robinson
1991	Kelsey Nash
High j	jump
1980	Larry Sayers
1984	Kenny Smith
1986	Tom Stitt
1991	Kevin Crist
Shot j	
1977	Ray Nuredini
1979	Ken Lanier
1980	Ken Lanier
1981	Harry Glenn Mike Bell
1985 1987	Mike Bell
1991	Scott Peterson
Discu	
1978	Brad Cooper
1979	Brad Cooper
1980	Ken Lanier
1986	Earl Johnson
1991	Eric Chambers
Hamn	ner
1986	Horatio Garcia
1987	Horatio Garcia
Javeli	
1977	Erric Allain
1978 1070	Erric Allain
1979 1980	Ericc Allain Hank Langee
1980	Hank Langee
1985	Bill Lickson
1987	Tom Fetters
1989	Tom Fetters
1990	Chris Keen
Pole \	lault
1977	Phares Rolle
1978	Manny Wetherbee
1981	Dusty Harmon
1983	Dusty Harmon
1985	Tom Riether
1986 1987	Brian Fitzsimmons
1907	Larry Carr Jeff Bray
Decat	
1979	Rohn Stark
1982	Leon Massey
1984	Lenx Jackson
1985	Tom Riether

1985

Tom Riether

Most	Outstanding Athlete
1978	Walter McCoy
1991	Rob Circelli
C	oach of the Year
1978	Dick Roberts
1979	Dick Roberts
1980	Dick Roberts
1981	Dick Roberts
1984	Dick Roberts
1986	Dick Roberts
1991	Terry Long
типп	OR TEAM RESULTS
1979	
	ida Stata 165

1. 2. 3. 4. 5.	179 Florida State Memphis State Virginia Tech Louisville Cincinnati Saint Louis	165 159 155.5 34.5 34 4
1. 2. 3.	Virginia Tech Memphis State Cincinnati	207 170 111 38 16
1. 2. 3. 4.	83 Virginia Tech Florida State Memphis State Cincinnati Southern Miss Louisville	122 113 89 59 44 16

INDO	DR CHAMPIONS
400	
1979	Palmer Simmons
1980	Ron Nelson
1983	Reggie Ross
800	Malla Ma
1979 1980	Walter McCoy Walter McCoy
3000	Walter Miccoy
3000 1983	Larry Greene
5000	Larry Oreene
1979	Herb Wills
60 Hu	
1983	Leander McKenzie
	ce Medley Relay
	John Citron, Cliff Cook,
	iomez, Tom Herron
1983	Leander McKenzie, Mike
	, Doug Loftus, Ray Broughton
	Relav
1979	Palmer Simmons. Eddie Williams.
	on, Walter McCoy
Shot p	· ·
1979	Ken Lanier
1980	Ken Lanier
Long j	amp
1979	Joe Moss
1980	Bobby Butler
1983	Mark Freeman
Triple	
1980	Leon Hutchins
Pole V	
1979	Hilmar Skagfield
1980	Dusty Harmon
	Relay teams <u>are not</u> listed ng order

Women's Matro Conference Chemnionshin Deculte

MEN'S OUTDOOR	WOMEN'S OUTDOOR	EVENT CHAMPIONS	1990 Kim Batten	1991 Kim Mann
DIXIE CONFERENCE	METRO CONFERENCE	100	1991 Kim Batten	Heptathion
TEAM RESULTS	TEAM RESULTS	1989 Lisa Horton	400 Hurdles	1989 Candi Odom
	1989	1991 Sheryl Covington	1989 Kim Batten	1990 Carmelia Shivers
49 Mercer 61.3	1. Florida State 261	200	1990 Kim Batten	
Mississippi College 53.8	2. Virginia Tech 111	1989 Lisa Horton	1991 Kim Batten	Most Outstanding Perfor
Howard 47	3. Memphis State 89	1990 Lisa Horton	4x100 Relay	1989 Kim Batten
Florida State 32.8	4. Louisville 55	1991 Patrice Verdun	1990 Kim Batten, Lisa Horton,	1990 Kim Batten 1991 Kim Batten
Oglethorpe 18	5. Southern Miss 29 6. South Carolina 16	400	Trinette Johnson, Patrice Verdun	
Florida Southern 11	6. South Carolina 16 7. Cincinnati 8	1989 Andi Lyons	Long jump	Coach of the Year
50		1990 Andi Lyons	1989 Kim Batten	1989 Terry Long
Florida State 71	1990 1. Florida State 285	1991 Andi Lyons	1990 Trinette Johnson	
Mercer 61.4	2. South Carolina 79	800	Triple jump	
Mississippi College 43.5	3. Memphis State 67		1989 Kim Batten	
Florida Southern 53	4. Tulane 58.5	J	1990 Kim Batten	
Howard 9	5. Virginia Tech 46	1500		
Oglethorpe 8.7	6. Southern Miss 32	1989 Carrie Boyd	High jump	
51	7. Louisville 28.5	1990 Carrie Boyd	1989 Holly Kelly	
Florida State 75	1991	1991 Carrie Boyd	1990 Holly Kelly	
Mercer 68	1. Florida State 227	3000	1991 Holly Kelly	
Mississippi College 61.5	2. South Carolina 148	1990 Carrie Boyd	Discus	
Howard 18 Millsaps 1.5	3. Cincinnati 91	1991 Carrie Boyd	1990 Tanya Grannenman	
1.5 I.5	4. Virginia Tech 76	10,000	1991 Tanya Grannenman	
	5. Memphis State 63 6. Tulane 23	1989 Michelle Farrall	Javelin	
EVENT CHAMPIONS	7. Southern Miss 17	100 Hurdles	1989 Rosa Diaz	
0	8. Louisville 6	1989 Kim Batten	1990 Kari Keith	
51 John Poston		1	I	
0		and a second state of the	and the second state of the second	
51 John Poston	The second second			
0				
50 Dick Mize				
51 Woody Parker	HOME	OF THE SEMINOLES	Se MIKE LONG	TRACK
	///			
50 Pete Fraschetti		and the second		
			In a a a the a	12 2 2 2
D High Hurdles			21111111	
50 Tom Bowman				
400 Relay		· 5. 5. 6 6 6 5	IS TRACE	
51 Dick Mize, Woody Parker,			And at a day	and the second second
nk Pearson, John Poston				
ot put				1. 1 m 1 1 1 1 1 1 1 1 1 1 1 1 1 1 1 1 1
49 Al Bradford		to the Read At at	The Area	
50 Al Bradford		and the month of the		
SCUS		Nor Welling Wellington and the		
n Sebring			E BORNER MAN	
ii oobiiiig	Jan States			the start for the surround statements
volin				
velin 49 Bill Rodger	<i>q</i>			

1951 Joe Fracassi

Clockwise from top: The 1990 Florida State men and women swept the Metro Conference outdoor track & field titles; the second time in a string of three such consecutive sweeps before bolting for the ACC after the 1991 season. Kim Batten won nine individual Metro Conference event titles and was the three-time Most Outstanding Performer at the championships meet. Coach Dick Roberts hoists a Metro Conference Championship trophy in the air as he celebrates with his athletes at baseball's Dick Howser Stadium after winning the crown at home. The FSU men won 15 consecutive Metro outdoor titles; one for every year they were in the conference.

TE O

JA

1

ACC Academic Honors

All-ACC Academic

Men

wen
Indoors
David Ambler2011
Taylor Banks2021
Gonzalo Barroilhet
Stefan Brits 2013-14-16
Owen Cain2013
Brian Chibudu 2009-11
Charles Clark
Trey Cunningham2018, 2020, 2021
Kyle Fearrington2020
David Forrester
Michael Fout 2010-11-13
Humberto Freire2017, 2020
Darryl Gay2018
Javier Garcia Tunon2009
Tremain Grant2011
Cristobal Hurtado-Arteaga2015
Kasaun James2019
Kasey Knevelbaard2020
Matt Leeder 2009-10
David Lott2019
Pablo Navarrete2010
Dante Newberg2020
Caleb Parker2020
Jeff Pelage2013
Jamal Pitts2017
Bryand Rincher2019
Alonzo Russell 2013-14
Kieran Showler-Davis2013
Aaron Steele2009
Otniel Teixeira 2014-15-16
Brandon Tirado 2018-19
Matt Wernke2009
Jordan Wesner2021
Travis Whitfield2009
Stargell Williams 2013-15
Jakub Zivec 2011-13-14

Outdoors

David Ambler	2011-12
Gonzalo Barroilhet	2008-12
Ronald Bolden	
Jonathan Borlee	
Kevin Borlee	2009
Stefan Brits	2012-13-15-16
Mark Buckingham	2008
Brian Chibudu	2011
Madanha Chibuda	2008-10
Charles Clark	
Trey Cunningham	2019 2021
Trey Cunningham Chadrick DaCosta	2017
Andrew Diakos	2006
Kyle Fearrington	2019
Kyle Fearrington David Forrester	2011
Michael Fout	2010-11-12-13
Javier Garcia-Tunon	2006-07-08-09
Tremaine Grant	2011
Bryan Howard	
Cristobal Hurtado-Arteaga	2013-15-16
Andrew Jacobs	2009-10-11
Garrett Johnson	
Kasey Knevelbaard	2020 2021
Kasey Knevelbaard Andrew Krumins	2007
Tom Lancashire	2006
Thomas Lancaster	
Matthew Leeder	
Andrew Lemoncello	2006
David Lott	
Nicholas Maedel	2011
Hubert Mitchell	2007
Ahmed Muhumed	2021
Cedric Nabe	
Hunter Napier	
Pablo Navarette	2008-10
Montel Nevers	
Thomas Noyes	
Ciaran O'Lionaird	
Riley Ott	

Jeff Pelage	2013
Jonathan Reid	
Timothy Reed	
Alonzo Russell	
Aaron Steele	2009-10
Otniel Teixeira	2014-15-16
Brandon Tirado	2017-18-19
Matthew Wernke	2008-09
Jordan Wesner	
Travis Whitfield	2007-08-09
Adriaan Wildschutt	
Stargell Williams	2013-15
Elliot Wood	
Jakub Zivec	

Women

doo	rs

Indoors	
Yasmine Abbes	2021
Hannah Acton	
Janae Caldwell	2019-20
Carmela Cardama Baez	2017
Markye Brits	2014
Hannah Brooks	
Alyson Churchill	
Rebecca Clark	
Caila Coleman	2009
Latera Davis	
Shaquania Dorsett	
Jennifer Dunn	2010
Melissa-Maree Farrington	2016-17
Lauren Giffin	2011-12
Linden Hall	
Amy Harris	
Madison Harris	
Shauna Helps	
Elizabeth Ichite	
Chelsea Jarvis	
Michelle Jenije	2010-11-12
Jodie Judd	2018-19-21
Jayla Kirkland	2019-20-21
Kellion Knibb	2015-10-17
Allyn Laughlin	2011
Ruta Lasmane Caisa-Marie Lindfors	2021
Shanice Love	
Lizabeth Mabry	
Nadia Maffo	2019-20
Militsa Mircheva	2010-20
Safia Morgan	
Kelechi Nwanaga	
Eleonora Omoregie	2018
Sydnee Over.	
Jogaile Petrokaite	
Jessica Parry	2012-13
Georgia Peel	
Marecia Pemberton	2012-13-14
Jande Pierce	2012
Colleen Quigley	. 2012-13-14-15
Nicole Setterington	
Ka'Tia Seymour	2018-19-21
Maudie Skyring	2018-19-20-21
Keyla Smith	
Alonie Sutton	
Brittany St. Louis	
Kayleigh Tyerman	
Hannah Walker	
Sage Watson Chelsea Whalen	
Lydia Willemse Danielle Williams	
Kim Williams	2000_10_11
Peta-Gay Williams	
Amanda Winslow	2010_12_12
Pippa Woolven	2010-12-13
Aubree Worden	
Sara Zabarino	
Outdoors Hannah Acton	2013-14-15

Victoria Allen	
Carmela Cardama Raez	2017
Kandia Batchelor	2006-07-08
Hannah Brooks	
Janae Caldwell	
Sarah Chandler	
Pasca Cheruiyot	
Shaquania Dorsett	2017
lonnifor Dunn	2010
Jennifer Dunn Melissa-Maree Farrington	
Melissa-Maree Farrington	
Elizabeth Funderburk	2019
Callie Giffin	
Linden Hall	2013-14-15
Shauna Helps	2016-17-18-10
Debre Lluce	2010-17-10-13
Debra Huss	
Shian Hyde	2021
Elizabeth Ichite	2013-15
Karly Jackson	
Lacy Janson	2006
Chelsea Jarvis	2000
Meme Jean	
Michelle Jenije	2011-12
Jodie Judd	2019
Jalyla Kirkland	2021
Kellion Knibb	2016 17
Cuson Kuiikon	2010-17
Susan Kuijken	
Allyn Laughlin	
LaToya LeGree	
Astrid Leutert	
Shanice Love	
Lizabeth Mahry	2017-10-13
Lizabeth Mabry	
Kayla Maczuga	
Nadia Maffo	2019
Pilar McShine	2009-10
Lauri Paredes Meza	2018
Militsa Mircheva	
Safia Morgan	
Eleonora Omoregie	
Sydnee Over	2015
Andrea Palen	
Jessica Parry	2011
Marecia Pemberton	2010-11-13-14
	2010-11-13-14
Jogaile Petrokaite	
Jande Pierce	
Amanda Quick	
Colleen Quigley	2012-13-14-15
Nicole Setterington	2014-16
Maudie Skyring	2010
Kaula Creith	
Keyla Smith Brittany St. Louis	
Brittany St. Louis	
Helene Swanepoel	
Kayleigh Tyerman	
Hannah Walker	2014
Sage Watson	
Hannah Welsh	
Chelsea Whalen	
Lydia Willemse	2006-09
Kim Williams	
Peta-Gay Williams	2016-17
Amanda Winslow	2010-17
	2010-11-12-13
Pippa Woolven	
Aubree Worden	
leva Zarankaite	2018

NOTE: The 2006, 2007, and 2008 All-ACC Academic Teams was announced as one team (including student-athletes competing in both indoor and outdoor track & field.

Scholar-Athletes of the Year Trey Cunningham won back-to-back

	oor Scholar-Athlet	
awards	in 2020 and 2021	for just the
	ond time in school	
	ndoor Track & I	
2008 2020	Mark Buckinghan Trey Cunninghan	
2020	Trey Cunninghan	
	utdoor Track 8	
2009	Javier Garcia-Tur	
2003	Ciaran O'Lionairo	
2012	Gonzalo Barroilhe	
2013	Michael Fout	
2016	Stefan Brits	
	Parro	I
Ruckingh		O'Lionaird
Duckingn	am Garcia-Tunon	U LIUNAITU
Barroilh	et Fout	Brits
Barroilh	et Fout S Indoor Track	Brits & Field
Barroille Women ² 2010	et Fout S Indoor Track Kimberly Williams	Brits & Field
Barroilh	et Fout S Indoor Track	Brits & Field
Barroilhi Women' 2010 2011	t Fout S Indoor Track Kimberly Williams Kimberly Williams	Brits 6 Frield
Barroilhi Women' 2010 2011 2012	et Fout S Indoor Track Kimberly Williams Kimberly Williams Michelle Jenije	Brits 6 Frield
Barroilh Women [*] 2010 2011 2012 2013 2014	Fout Fout S Indoor Track Kimberly Williams Kimberly Williams Michelle Jenije Amanda Winslow	Brits 6 Field
Barroilhi Women' 2010 2011 2012 2013 2014 Women' 2009	t Fout Fout S Indoor Track Kimberly Williams Michelle Jenije Amanda Winslow Colleen Quigley S Outdoor Tracl Susan Kuijken	Brits & Frield
Barroilhi Women' 2010 2011 2012 2013 2014 Women' 2009 2013	t Fout Fout S Indoor Track Kimberly Williams Michelle Jenije Amanda Winslow Colleen Quigley S Outdoor Tracl Susan Kuijken Amanda Winslow	Brits & Frield
Barroilhi Women' 2010 2011 2012 2013 2014 Women' 2009	t Fout Fout S Indoor Track Kimberly Williams Michelle Jenije Amanda Winslow Colleen Quigley S Outdoor Tracl Susan Kuijken	Brits & Frield





Winslow

Quigley

Academic Honors **USTFCCCA All-Academic**

2018

James Rhoden

Steven Cross

Bert Freire

Steven Simpkins

Trey Cunningham

Men 2006

Andrew Diakos Javier Garcia-Tunon Matthew Hurley Garrett Johnson Tom Lancashire Andrew Lemoncello 2007

Javier Garcia-Tunon Tom Lancashire Andrew Lemoncello Travis Whitfield

2009

Gonzalo Barriolhet Javier Garcia-Tunon Bryan Howard Matt Leeder Travis Whitfi

2010

Gonzalo Bar Brain Chibud Michael Fout Brvan Howa Ciaran O'Lio William Stee Travis Whitfie 2011

Brian Chibuc Michael Four Ciaran O'Lio 2012

Gonzalo Bai Michael Four Kieran Show Jakub Zivec

2013

Stefan Brits Michael Four Tremaine Grant Jeff Pelage Alonzo Russell Stargell Williams Jakub Zivec

2014

Stefan Brits Alonzo Russell Jonathan Reid **Otniel Teixeira** Jakub Zivec

2015

Stefan Brits Jonathan Reid Otniel Teixeira

2016 Stefan Brits

Jake Burton

	Ttue
eld	20
	Tre
riolhet	Sar
	Ber
du	Kas
t	Ahr
rd	Rile
onaird	Jor
ele	Adr
eld	
	W
du	20
t	Kar
onaird	Lac
	Lak
rroilhet	Lyd
t	Alyo
/ler-Davis	Abi
	20
	Kar
	Kar Deb
t	Kar

Stargell Williams

Otniel Teixeira 2017

2010

2011

2012

2013

Jamal Pitts

Year Team

Men's Team

Florida State

Florida State

Florida State

Florida State

Keyla Smith Lydia Willemse 2009 Kevla Smith

Lydia Willemse Kimberly Williams 2010

Hannah Brooks Jennifer Dunn Callie Giffin Michelle Jenije Andrea Palen Jessica Parrv Kimberly Williams Amanda Winslow 2011 Hannah Brooks Lauren Giffin Callie Giffin Michelle Jenije

Lauren Giffin Linden Hall Elizabeth Ichite

2012

Amanda Winslow

Hannah Brooks

Colleen Quigley

Aubree Worden

Hannah Acton

Linden Hall

Sarah Chandler

Elizabeth Ichite

Colleen Quigley

Sage Watson

Hannah Acton

Elizabeth Ichite

Karly Jackson

Linden Hall

2014

2013

Jennifer Dunn

Stanley Linton Brandon Tirado 2019 David Lott

2020 Steven Cross Trey Cunningham Tyler Dau Bert Freire Kasey Knevelbaard

21

y Cunningham m Field rt Freire sey Knevelbaard med Muhumed y Ott dan Wesner iaan Wildschutt

omen **N**G

cv Janson endra McColumn lia Willemse cia Williams aail Wilshire 07 ndia Batchelor bra Huss n Laughlin

Allyn Laughlin Lizbeth Mabry Jessica Parry

Chelsea Whalen

GPA

3.061

3.04

3 003

3.04

Kimberly Williams

Year

2010

2011

2012

2013

2014

Michelle Jenije Jessica Parry

Istvan Szogi Brandon Tirado

ndia Batchelor

Jande Pierce Colleen Quigley

Nicole Setterington Hannah Walker Sage Watson 2015

2016

Women's Team

Florida State

Florida State

Florida State

Florida State

Florida State

Team

Jande Pierce

2017 Nicole Breske Melissa-Maree Farrington

Shauna Helps

Kellion Knibb

Shanice Love

Nicole Setterington

GPA

3.13

3.187

3 269

3 32

3.26

2015

2016

2017

2018

2019

2020

2021

Florida State

3.30

3 27

3.547

3.42

3.42

3.487

3.566

Ginelle DeMone

2018

Nicole Breske

Emily Edwards Shauna Helps Shanice Love Eleonora Omoregie Ka'Tia Sevmour Maudie Skyring 2019 Kayleigh Tyerman Chelsea Whalen Amanda Winslow Marecia Pemberton Megan Mooney Kayleigh Tyerman 2020 Chelsea Whalen Amanda Winslow Addi Coggins Marecia Pemberton 2021

Chelsea Whalen Pippa Woolven

Hannah Acton Linden Hall Elizabeth Ichite Karly Jackson Chelsea Jarvis Sydnee Over Colleen Quigley Helene Swanepoel Sage Watson

Pippa Woolven

Melissa-Maree Farrington Shauna Helps Chelsea Jarvis Meme Jean Kellion Knibb Nicole Setterington Peta-Gay Williams Carmela Cardama Baez Shaguania Dorsett

Nicole Breske Janae Caldwell Elizabeth Funderburk Madison Harris Shauna Helps Jodie Judd Shanice Love Kayla Maczuga Militsa Mircheva

Jogaile Petrokaite Maudie Skyring

Yasmine Abbes Janae Caldwell Rebecca Clark

> Jazmyn Dennis Flizabeth Funderburk Maudie Skyring Eleanor Wallace

Yasmine Abbes Alyson Churchill Rebecca Clark Kayla Easterly Jodie Judd Jayla Kirkland Jennifer Lima

Caisa-Marie Lindfors Shanice Love Maudie Skyring Alonie Sutton Sara Zabarino

CoSIDA Academic All-District

47

Left: Javier

Garcia-Tunon is

one of two Noles to

earn both CoSIDA

ica and All-District

honors four times

over the course of

his career. Stefan

other Nole to share

that distinction. Left:

Amanda Winslow

three-time CoSIDA

honorees, sharing

that honor with

Colleen Quigley.

Academic All-District

was one of two.

Brits is the only

Academic All-Amer-

Men's Track & Field/Cross Country

2004-05	Garrett Johnson, Tom Lancashire
2005-06	Garrett Johnson, Javier Garcia-Tunon, Tom Lancashire
2006-07	Javier Garcia-Tunon, Tom Lancashire, Andrew Lemoncello
2007-08	Javier Garcia-Tunon
2008-09	Gonzalo Barriolhet, Javier Garcia-Tunon
2009-10	Gonzalo Barriolhet
2010-11	Ciaran O'Lionaird
2011-12	Gonzalo Barriolhet, Michael Fout
2012-13	Stefan Brits, Michael Fout
2013-14	Stefan Brits, Alonzo Russell, Jakub Zivec
2014-15	Stefan Brits, Jonathan Reid, Stargell Williams
2015-16	Stefan Brits, Otneil Teixeira
2019-20	Kasey Knevelbaard
2020-21	Trey Cunningham
Wom	en's Track & Field/Cross Country
2005-06	Lacy Janson
2007-08	Lydia Willemse
2008-09	Susan Kuijken, Lydia Willemse
2009-10	Kimberly Williams
2010-11	Jessica Parry, Kimberly Williams, Amanda Winslow
2011-12	Hannah Brooks, Michelle Jenije, Amanda Winslow

2012-13 Colleen Quigley, Amanda Winslow Hannah Acton, Colleen Quigley 2013-14

Shaquania Dorsett

Addi Coggins, Shanice Love

Shauna Helps

Maudie Skyring

2014-15 Hannah Acton, Linden Hall, Colleen Quigley, Sage Watson

Above: Javier Garcia-Tunon is one of two Noles to earn both CoSIDA Academic

All-America and All-District honors four times over the course of his career. Stefan

Brits is the only other Nole to share that distinction.

WINSLOW

2015-16 Chelsea Jarvis

2016-17

2018-19

2019-20

2020-21

Men's Indoor All-Time Top 10





- --

60 METERS

1.	Andre Ewers	6.52	2018
	Dentarius Locke	6.52-a	2014
3.	Don'drea Swint	6.53	2022
4.	Marvin Bracy	6.54	2013
5.	Kasaun James	6.55	2019
	Maurice Mitchell	6.55	2011
7.	Kendal Williams	6.56	2015
	Kemar Hyman	6.56	2012
9.	Darryl Haraway	6.59	2017
	Michael Ray Garvin	6.59	2009
	Walter Dix	6.59	2006
	Phillip Riley	6.59c	1995
	Brvand Rincher	6.59-a	<u>201</u> 9



200 METERS

1. Walter Dix	20.27	2006
2. Maurice Mitchell	20.41	2011
3. Brandon Byram	20.46	2010
4. Kasaun James	20.49	2019
5. Charles Clark	20.50	2008
6. Andre Ewers	20.60	2018
7. Jo'Vaughn Martin	20.72	2021
8. Horatio Williams	20.77	2012
9. Michael Ray Garvin	20.79	2008
10. Trentavis Friday	20.86	2015



400 METERS				
1. Ricardo Chambers	45.64	2007		
2. James Harris	45.90-a	2014		
3. DaeQwan Butler	46.30	2020		
4. Michael Cherry	46.31	2015		
5. Alonzo Russell	46.44-a	2014		
6. Kevin Ansley	46.73	1993		
Kyle Fearrington	46.94	2020		
8. Stephen Newbold	46.98	2013		
9. Charles Clark	47.03	2008		
10. Ronnie Taylor	47.09c	1982		



800 METERS 1. Jake Burton 1:47.72 2016 Otniel Teixeira 1:48.47 2016 2. 3. Darrin Gibson 1:48.78 2012 Rob Circelli 4. 1:48.87 1991 5. Andrew Krumins 1:49.23 2008 Ocky Clark 1986 6. 1:49.86 Philip Rolle 1:50.59c 1982 7. 8. Bert Freire 1:50.70 2017 9. George Gardner 1:50.94 1986 10. Tim Middlekoop 1:51.12 1993



IVI.			
1.	Tom Lancashire	3:58.52	2006
2.	Kasey Knevelbaard	3:59.00	2020
3.	David Forrester	3:59.13	2012
4.	Michael Hall	3:59.37	2018
5.	Daniel Roberts	4:03.62	2009
6.	Matt Leeder	4:03.65	2009
7.	Zak Seddon	4:04.03	2016
8.	Harry Mulenga	4:04.36	2017
9.	Justin Harbour	4:04.67	2009
10	. Bert Freire	4:05.08	2020



2022

2022

2008

2008

2007

2009

2009

2012

2015

2007

3000 METERS 1. Ahmed Muhumed 7:51.15 2. Adriaan Wildschutt 7:52.38 3. Luke Gunn 7:53.97 4. Mark Buckingham 7:55.98 5. Tom Lancashire 7:56.01 Matt Leeder 6. 7:56.06 7. Daniel Roberts 7:57.62 8. David Forrester 7:57.93 9. Zak Seddon 7:59.40 10. Andrew Lemoncello 8:00.09



5000 METERS

1. Adriaan Wildschutt	13:09.30	2022
2. Ahmed Muhumed	13:26.40	2022
3. Andrew Lemoncello	13:46.00	2007
4. Mike Fout	13:56.52	2011
5. Herb Wills	14:00.10	1982
6. Steven Cross	14:06.78	2020
Steeve Gabart	14:07.50	2009
8. Silas Griffith	14:07.93	2020
9. Breandan O Neill	14:10.96	2013
10. Ciaran O'Lionaird	14:10.99	2010



60 METER HURDLES 1. Trev Cunningham

1. Trey Cunningham	7.38!%	2022
2. Drew Brunson	7.53	2008
3. Arthur Blake	7.59c	1987
4. Caleb Parker	7.61	2020
5. Phillip Riley	7.64c	1995
6. Braxton Canady	7.70	2020
7. Mike Roberson	7.73c	1977
8. Danny Smith	7.74c	1974-75
9. TyRicke Highman	7.78	2020
10. Leander McKenzie	7.85c	1984



HEPTATHLON 1. Gonzalo Barroilhet 5951 2008 5620 2009 2. Pelle Rietveld 3. Dante Newberg 5291 2018 4. Riley Ott 5157 2022 5. Matt Frith 4917 2006 6. David Lott 4857 2019 7. Daniel Salgado 4717 2012 8. Jacob Peacock 4683 2006 9. Hunter Napier 4368 2019 10. Collin Lomagistre 4080 2010

Men's Indoor All-Time Top 10



LONG JUMP

LONG JOINIL			
1. Isaac Grimes	8.35m	27-4.75	2021
Ngoni Makusha	8.21m	26-11.25	2009
Corion Knight	8.02m	26-3.75	2018
Brian Chibudu	8.02m	26-3.75	2010
5. Jalen Ramsey	7.97m	26-1.75	2015
6. Fabian Edoki	7.86m	25-9.5	2020
7. Joe Allen	7.85m	25-9.25	2001
Stefan Brits	7.82m	25-8	2016
9. Kenneth Fisher	7.81m	25-7.5	2018
10. Jeremiah Davis	7.79m	25' 6.75	2022



TRIPLE JUMP

16.72m-a	54-10.25	2019
16.60m-a	54-5.5	2006
16.44m	53-11.25	1994
16.32m	53-6.5	2014
16.22m	53-2.75	2008
16.00m	52-6	2012
16.00m	52-6	2000
15.90m	52-2	2017
15.84m	51-11.75	2022
15.84m	51-11.5	1984
	16.60m-a 16.44m 16.32m 16.22m 16.00m 16.00m 15.90m 15.84m	16.60m-a 54-5.5 16.44m 53-11.25 16.32m 53-6.5 16.22m 53-2.75 16.00m 52-6 16.00m 52-6 15.90m 52-2 15.84m 51-11.75



HI	GH JUMP			
1.	James Harris	2.32m-a!	7-7.25	2014
2.	Shawn Brown	2.23m	7-3.75	2001
3.	Darrell Willis	2.22m-a	7-3.5^	1986
4.	Kenny Smith	2.20m	7-2.75^	1983
5.	Caleb Parker	2.20m	7-2.5	2020
	Kevin Christ	2.20m	7-2.5	1992
	Andrew Batchelor	2.20m	7-2.5	2010
7.	Tom Stitt	2.19m	7-2.25	1987
	Gary Snells	2.19m	7-2.25	1987
9.	Larry Sayers	2.18m	7-1.75^	1980
	Darius King	2.18m	7-1.75	2014



POLE VAULT 1.

1. Jeff Bray	5.50m	18-0.5	1992
2. Tom Riether	5.38m	17-8	1988
3. Gonzalo Barroilhet	5.35m	17-6.5	2012
4. Andrew LaHaye	5.31m	17-5	2013
5. Jason Dean	5.30m	17-4.5	1999
Larry Carr	5.28m	17-4^	1989
7. Jeff Atkinson	5.27m	17-3.5	2002
Phares Rolle	5.23m	17-2	1976
Matt Hurley	5.20m	17-0.75	2007
10. Brian Fitzsimmons	5.03m	16-6	1986



1. Garrett Johnson	20.48m	67-2.25	2006
2. Austin Droogsma	20.10m	65-11.5	2018
3. Michael Putman	19.20m	63-0	2012
4. Ben Bonhurst	19.05m	62-6	2015
Dorian Scott	18.85m	61-10.25	2003
6. Sanjae Lawrence	18.60m	61-0.25	2020
7. Milton Ingraham	18.38m	60-3.75	2020
8. Emmanuel Oniya	18.01m	59-1.25	2017
9. Mike Bell	17.98m	59-0	1987
10. Chad DaCosta	17.91m	58-9.25	2016



WEIGHT THROW 20.91m 68-7.25 2002 1. B.J. Linnenbrink 2. Andrew Diakos 19.97m 65-6.25 2006 3. Markindey Sineus 19.81m 2015 65-0 4. Brandon Tirado 19.79m 64-11.25 2018 5. Jody Lawrence 18.75m 61-6.25 1998 6. Matt Wernke 61-4.75 18.71m 2009 7. William Shirk 18.17m 59-7.5 1997 8. Josh Bowling 18.15m 59-6.75 2002 9. Dan Royal 18.14m 59-6.25 2004 10. Travis Whitfield 18.01m 59-1.25 2010



4x400 RELAY

-14	100 NEEAI		
1.	Russell, Harris, Locke, Newbold	3:05.13!	2013
2.	J. Borlee, K. Borlee, Williams, O'Connor	3:05.48	2009
3.	Williams, K. Borlee, O'Connor, J. Borlee	3:05.97	2009
4.	Russell, Roy, Cherry, Harris	3:06.79	2014
5.	Locke, Russell, Harris, Roy	3:07.26	2014
6.	Buchanan, Dix, Chambers, Clark	3:07.35	2007
7.	Buchanan, Navarette, Clark, Dix	3:07.41	2008
8.	Buchanan, Navarette, Byram, Clark	3:07.47	2008
9.	Russell, Cherry, Locke, Harris	3:07.70	2014
10.	Fearrington, Canady, Daniel, Butler	3:07.53	2020



DISTANCE MEDLEY

DIG IMMOL WILDLL I		
1. Mulenga, Simpkins, Freire, Hall	9:33.39	2017
2. Buckingham, Buchanan, Jesensky, Lancashi	re 9:37.26	2007
3. Teixeira, Rose, Burton, Seddon	9:39.50	2015
4. Freire, Daniel, Dau, Knevelbaard	9:40.80	2020
5. Seddon, Roy, Butler, Mulenga	9:45.56	2016
6. Smyth, Navarette, Gibson, Forrester	9:45.80	2011
7. Hardwick, Golson, Freire, Szogi	9:46.05	2018
8. Teixeira, Rose, Butler, Seddon	9:48.36	2015
9. Seddon, Moona, Teixeira, Mulenga	9:48.37	2016
10. Buckingham, Francis, Noyes, Gunn	9:49.86	2008

KEY

- ! ACC Record
- + ACC Championship & ACC Record
- % ACC Championship Meet Record

c - converted time using USTFCCCA standardized track event conversion factors chart

- a performance came at altitude
- ^ performance contested in Imperial measurement

BOLD - on current roster


Updated through October 21, 2021

Women's Indoor All-Time Top 10



60 METERS

1. Tonya Carter	7.15+	2000
2. Ka'Tia Seymour	7.17	2020
Jayla Kirkland	7.17	2020
4. Michelle Finn	7.19	1987
5. Edidiong Odiong	7.23	2022
6. Marecia Pemberton	7.27	2011
7. Shauna Helps	7.28	2018
8. Marita Payne	7.29c	1984
9. Esmeralda Garcia	7.34	1981
10. Janet Davis	7.36	1984



200 METERS A. Ka'Tia Sa

00 00%	
22.82%	2020
23.00-а	2019
23.02	2018
23.34	2022
23.41	2015
23.42	2009
23.46	2010
23.53	2019
23.68	2009
23.73	1997
	23.02 23.34 23.41 23.42 23.46 23.53 23.68



400 METERS		
1. Kala Funderburk	52.26	2015
2. Samantha George	52.81	2000
3. Karimah Davis	53.02	2019
4. Janae Caldwell	53.37	2020
5. Sage Watson	53.42-a	2014
Brittany St. Louis	53.83	2011
Shaquania Dorsett	53.84	2017
8. Elizabeth Ichite	53.99	2014
9. Janet Davis	54.21	1984
10. Sheryl Covington	54.25	1994



800 METERS 1. Ruby Stauber 2:04.31 2022 2. Chelsea Jarvis 2:04.45 2016 3. Rikke Ronholt 2:05.84 1998 4. Violah Lagat 2:06.94 2011 5. Angela Harris 2:07.24 1991 6. Laura Gerber 2:07.32 2001 2:07.57 2018 7. Madison Harris 8. Samantha George 2:07.88 2000 9. Georgia Peel 2:08.01 2013 10. Christal Washington 2:08.02 2009



1. Colleen Quigley	4:29.67!	2015
2. Amanda Winslow	4:31.08	2013
Susan Kuijken	4:34.11	2009
4. Linden Hall	4:34.94	2014
5. Maudie Skyring	4:34.98	2021
Hannah England	4:35.30	2008
Pilar McShine	4:35.99	2010
8. Lauren Ryan	4:36.76	2022
Georgia Peel	4:37.21	2013
10. Hannah Brooks	4:37.87	2012



2022

2009

2021

2021

2019

2013


2011

2013

2004

2013

3000 METERS	
1. Lauren Ryan	8:47.88!
Susan Kuijken	8:56.27
3. Maudie Skyring	9:04.44
4. Alyson Churchill	9:07.06
5. Militsa Mircheva	9:07.33
6. Amanda Winslow	9:08.13
7. Pasca Cheruiyot	9:13.51
8. Colleen Quigley	9:13.79
9. Vicky Gill	9:15.68
10. Jessica Parry	9:15.97
-	



5000 METERS

1.	Lauren Ryan	15:40.40	2021
2.	Militsa Mircheva	15:43.30	2019
3.	Hannah Walker	15:58.15	2014
4.	Vicky Gill	16:00.62	2004
5.	Rebecca Clark	16:02.47	2021
6.	Pasca Cheruiyot	16:05.36	2011
7.	Elizabeth Funderburk	16:05.56	2020
8.	Carmela Cardama Baez	16:07.49	2017
9.	Alyson Churchill	16:08.27	2021
10	Pippa Woolven	16:08.93	2014



8.02 2018 1. Cortney Jones 2. Teona Rodgers 8.07 2009 8.08 2016 3. Meme Jean Peta-Gay Williams 8.15 2017 4. 5. Anne Zagre 8.21 2013 Kim Jones 8.21 2003 2019 7. Ashley Miller 8.24 8. Nicole Setterington 8.28 2017 1982 Carolyn Faison 8.28c 10. Melissa-Maree Farrington 8.34 2016



PENTATHLON				
1. Grete Sadeiko	4105	2015		
2. Melissa-Maree Farrington	4086	2016		
3. Deanna Lane	3751	2005		
Alejandra Martinez	3620	2015		
5. Margaret Moynihan	3432	1981		
6. Ewa Marcinkiewicz	3405	2013		
7. Heather LeBlanc	3256	2005		
8. Valerie Flournoy	3108	2008		
9. Maryke Brits	3076	2014		
10. Sara Mackey	3053	2010		

Women's Indoor All-Time Top 10



LONG JUMP			
1. Esmeralda Garcia	6.77m	22-2.5	1981
2. Sonya Blades	6.62m	21-8.5	1990
3. Kim Williams	6.55m	21-6	2011
Rougui Sow	6.49m	21-3.5	2019
5. Trinette Johnson	6.45m	21-2	1993
Amy Harris	6.43m	21-1.25	2011
Jogaile Petrokaite	6.38m	20-11.25	2017
Der'Renae Freeman	6.38m	20-11.25	2016
9. Kim Jones	6.35m	20-10	2002
10. Alice Bennett	6.20m	20-4	1981

TRIPLE JUMP

Kim Williams
 Ruta Lasmane

3. Michelle Jenije

6. Alyce Williams

7. Tiara Swanagan

9. Zuzette Mullings

10. Trentorria Green

8. Latoya Legree

Esmeralda Garcia
 Alonie Sutton



POLE VAULT					
Lacy Janson	4.50m	14-9	2006		
Jazmyn Dennis	4.15m	13-7.25	2020		
Liz Mabry	4.05m	13-3.5	2010		
Hannah Acton	3.99m	13-1	2015		
Karly Jackson	3.97m	13-0.25	2014		
Lauren Giffin	3.91m	12-10	2012		
Nicole Breske	3.86m	12-8	2020		
Lindsay Osborn	3.84m	12-7.25	2001		
Madison Schmidt	3.82m	12-6.25	2015		
. Tori Allen	3.81m	12-6	2008		
	Lacy Janson Jazmyn Dennis Liz Mabry Hannah Acton	Lacy Janson4.50mJazmyn Dennis4.15mLiz Mabry4.05mHannah Acton3.99mKarly Jackson3.97mLauren Giffin3.91mNicole Breske3.86mLindsay Osborn3.84mMadison Schmidt3.82m	Lacy Janson 4.50m 14-9 Jazmyn Dennis 4.15m 13-7.25 Liz Mabry 4.05m 13-3.5 Hannah Acton 3.99m 13-1 Karly Jackson 3.97m 13-0.25 Lauren Giffin 3.91m 12-10 Nicole Breske 3.86m 12-8 Lindsay Osborn 3.84m 12-7.25 Madison Schmidt 3.82m 12-6.25		



SH	SHOT PUT					
1.	Gleneve Grange	17.24m	56-6.75	2018		
2.	Caisa-Maries Lindfors	16.41m	53-10.25	2021		
3.	Kamorean Hayes	16.29m	53-5.5	2008		
4.	Chelsea Whalen	16.27m	53-4.5	2014		
5.	Kellion Knibb	16.01m-a	52-6.25	2014		
6.	leva Zarankaite	15.97m	52-4.75	2018		
7.	Cerenity Young	15.73m	51-7.25	2003		
8.	Amani Heaven	15.69m	51-5.75	2022		
9.	Lakitta Johnson	15.58m	51-1.5	2015		
10	. Shannon Cook	15.53m	50-11.5	1997		



14.23m+

14.15m

13.54m

13.51m

13.33m

13.31m

13.21m

13.10m

12.97m

12.94m

46-8.25

46-5.25

44-5.25

44-4

43-9

43-8

43-4.25

42-11.75

42-6.75

42-5.5

2010

2021

2012

1985

2021

2007

2009

2006

2000

2020

HIGH JUMP			
1. Eleonora Omoregie	1.88m	6-2	2017
2. Holly Kelly	1.85m	6-1	1990
3. Wendy Markham	1.81m	5-11.75^	1983
Stacey Taylor	1.80m	5-10.75	2002
5. Indianne Henry	1.79m	5-10.5	1993
Kiara Wright	1.74m	5-8.5	2015
7. Grete Sadeiko	1.73-am	5-8	2014
Carolyn Faison	1.73m	5-8^	1982
9. Melissa-Maree Farrington	1.72m	5-7.75	2017
10. Safia Morgan	1.70m	5-7	2017
Danielle Williams	1.70m	5-7	2011
Tiara Swanagan	1.70m	5-7	2009
Marla Jackson	1.70m	5-7	2005



WEIGHT THROW 1. Briana Cherry-Bronson 20.98m-a 68-10 2014					
20.98m-a	68-10	2014			
20.96m	68-9.25	2016			
20.62m	67-8	2020			
20.15m	66-1.50	2015			
19.02m	62-5	1998			
18.19m	59-8.25	2010			
17.82m	58-5.75	2022			
17.63m	57-10.25	2017			
16.91m	55-5.75	2015			
16.85m-a	55-3.50	2006			
16.85m	55-3.50	2003			
	20.96m 20.62m 20.15m 19.02m 18.19m 17.63m 16.91m 16.85m-a	20.96m 68-9.25 20.62m 67-8 20.15m 66-1.50 19.02m 62-5 18.19m 59-8.25 17.82m 58-5.75 16.91m 57-10.25 16.91m 55-5.75 16.85m-a 55-3.50			



4x400 RELAY

1.	Danvers, Embon, Edwards, Shepard	3:33.59	1996
2.	Swanepoel, Funderburk, Pierce, Watson	3:35.26	2015
3.	Swanepoel, Funderburk, Watson, Jarvis	3:35.41	2015
4.	Aa. Williams, Ae Williams, Richemond, Niako	3:35.92	2006
5.	Danvers, Embon, Shepard, Edwards	3:36.36	1997
6.	Davis, Levy, Dwyer-Brown, Cliette	3:37.47	1984
7.	Caldwell, Seymour, Cunningham, Davis	3:37.66	2020
8.	Richemond, St. Louis, Batchelor, Smith	3:38.13	2008
9.	Chandler, Funderburk, Watson, Pierce	3:39.25	2015
10	Cunningham, Caldwell, Seymour, Odiong	3:38.77	2020



DISTANCE MEDLEY

1	. Churchill,Odiong, Abbes, Skyring	10:57.24	2021
2	. Winslow, Watson, Peel, Quigley	10:57.41+	2013
3	. Parry, Watson, Peel, Quigley	11:00.78	2013
4	Hall, Ichite, Peel, Quigley	11:01.59	2014
5	Jarvis, Swanepoel, Over, Quigley	11:04.53	2015
6	Brooks, Pierce, Worden, Winslow	11:08.17	2012
7	. Peel, Swanepoel, Over, Quigley	11:09.82	2015
8	. England, Batchelor, Willemse, Kuijken	11:11.03	2008
ĉ	. Snow, Smith, Willemse, Kuijken	11:12.96	2009
1	0. Skyring, Caldwell, Harris, Mircheva	11:13.05	2019

KEY

- ! ACC Record
- + ACC Championship & ACC Record
- % ACC Championship Meet Record

c - converted time using USTFCCCA standardized track

- event conversion factors chart a - performance came at altitude
- ^ performance contested in Imperial measurement

BOLD - on current roster

Updated through March 3, 2022

Men's Outdoor All-Time Top 10



10	100 METERS				
1.	Ngoni Makusha	9.89	2011*^		
2.	Walter Dix	9.91	2008		
3.	Jo'Vaughn Martin	9.94	2021		
4.	Kemar Hyman	9.95	2012		
5.	Dentarius Locke	9.96	2013		
6.	Andre Ewers	9.98	2018		
7.	Maurice Mitchell	10.00	2011		
8.	Bryand Rincher	10.06	2019		
9.	Kendal Williams	10.07	2015		
	Mike Roberson	10.07a	1979		



80	D METERS		
1.	Tom Lancashire	1:45.76	2006
2.	Ocky Clark	1:46.19	1986
3.	Phillip Role	1:46.58	1981
4.	Palmer Simmons	1:47.30	1980
5.	Rob Circelli	1:47.42	1991
6.	Mark Grey	1:47.89	1994
7.	Otniel Teixeira	1:48.03	2016
8.	Tim Middlekoop	1:48.06	1994
9.	Darrin Gibson	1:48.08	2012
10.	George Gardner	1:48.37	1986



5,000 METERS 13:28.97 2021 Adriaan Wildschutt 1. Ciaran O'Lionaird 13:33.64 2011 2. 13:41.56 2012 3. Breandan O Neill 4. Ahmed Muhumed 13:42.98 2021 Andrew Lemoncello 13:45.69 2006 5. 13:46.01 2004 6. Joep Tigchelaar 13:46.19 2011 7. Mike Fout 13:47.60 2011 8. David Forrester Herb Willis 13:53.26 1982 13:54.40 2009



200 METERS				
1. Walter Dix	19.69	2007^		
2. Mike Roberson	20.08	1980		
Brian Dzingai	20.12	2004		
Maurice Mitchell	20.13	2012		
5. Andre Ewers	20.14	2019		
6. Jo'Vaughn Martin	20.22	2021		
7. Charles Clark	20.22	2008		
8. Kendal Williams	20.26	2015		
9. Kasaun James	20.36	2021		
Brandon Byram	20.31	2010		
^ Collegiate record				

44.62

44.78

45.01

45.16a

45.23

45.30

45.37

45.51

45.55

45.65

400 METERS

Ricardo Chambers

Jonathan Borlee

Kevin Borlee

Walter McCoy

James Harris

Charles Clark

Michael Cherry

8. Brandon O'Connor

10. DaeQwan Butler

Michael Jennings

1.

2.

3.

4.

5.

6.

7.

9.



1500 METERS

1.	Ciaran O'Lionaird	3:34.46	2011
2.	Kasey Knevelbaard	3:38.07	2021
3.	Tom Lancashire	3:38.92	2005
4.	David Forrester	3:41.44	2012
5.	Zak Seddon	3:42.02	2015
6.	Sam Field	3:42.39	2021
7.	Ahmed Muhumed	3:42.46	2021
8.	Ocky Clark	3:43.02	1986
9.	Maarten van den Heuvel	3:43.10	2002
10.	Rob Gomez	3:43.60	1982



2007

2008

2016

2008

1976

2022

1981

2019

1987

1984

3.000 STEEPLECHASE

2007

2009

2010

1979

2013

2008

2014

2011

2001

2021

1.	Andrew Lemoncello	8:23.74
2.	Luke Gunn	8:28.48
3.	Zak Seddon	8:33.09
4.	Mark Buckingham	8:49.23
5.	Bobby James	8:52.70
6.	Matthew Owens	8:53.22
6. 7.	Matthew Owens Doug Overfelt	8:53.22 8:53.39
7.	Doug Overfelt	8:53.39
7. 8. 9.	Doug Overfelt Michael Hall	8:53.39 8:55.57



10,	10,000 METERS				
1.	Adriaan Wildschutt	27:48.89	2021		
2.	Andrew Lemoncello	28:28.04	2007		
3.	Ciaran O'Lionaird	28:32.30	2011		
4.	Joep Tigchelaar	28:33.81	2003		
5.	Mike Fout	28:34.50	2011		
6.	Ken Misner	28:55.34	1971		
7.	Breandan O Neill	28:57.44	2013		
8.	Herb Willis	28:58.74	1982		
9.	Glen Yarham	29:15.53	2014		
10.	Steeve Gabart	29:18.03	2009		



110 METER HURDLES		
1. Trey Cunningham	13.22	2022
2. Arthur Blake	13.27	1987
3. Drew Brunson	13.30	2008
 Phillip Riley 	13.39	1996
5. Mike Roberson	13.64	1977
Danny Smith	13.64	1974
Marcus Dixon	13.65	1993
Rodney Lawson	13.68	1989
9. Gonzalo Barroilhet	13.72	2008
10. Leander McKenzie	13.81	1984

Men's Outdoor All-Time Top 10



40	400 METER HURDLES					
1.	John Rothell	49.15	1995			
2.	Leander McKenzie	49.33	1985			
3.	lain Harnden	49.68	2000			
4.	Javier Garcia-Tunon	49.99	2009			
5.	Mike Kelly	50.04	1969			
6.	Matt Mason	50.16	2001			
7.	James Rivera	50.21	2022			
8.	Elliot Wood	50.30	2006			
9.	John Citron	50.48	1979			
10.	Danyne Brown	50.60	2003			



DECATHLON	DECATHLON					
1. Gonzalo Barroilhet	8065	2012				
2. Rohn Stark	7612	1981				
3. Darius Jones	7269	1999				
4. Tom Reither	7193	1985				
Dante Newberg	7113	2017				
6. Dore Louis	6848	1998				
Charlie Galloway	6829	1971				
Mark Nugen	6800	1980				
9. Lenx Jackson	6792	1984				
10. David Lott	6682	2019				



TRIPLE JUMP					
2019					
2006					
2015					
1992					
2008					
1982					
2012					
2002					
1985					
2022					




HIGH JUMP

1.	Kevin Crist	2.28m	7-5.75	1993
2.	Jordan Wesner	2.27m	7-5.25	2021
3.	Shawn Brown	2.25m	7-4.5	2001
4.	James Harris	2.24m	7-4.25	2013
	Kenny Smith	2.24m	7-4.25	1984
6.	Ed'Ricus Williams	2.22m	7-3.25	2017
7.	Corion Knight	2.21m	7-3	2018
8.	Christian Bland	2.19m	7-2.25	2002
9.	Darrell Wills	2.19m	7-2.25	1986
10.	Tom Stitt	2.18m	7-2	1987
	Larry Sayers	2.18m	7-2	1980



DIS	SCUS			
1.	Bradley Cooper	64.78m	212-6	1979
2.	Garrett Johnson	60.77m	199-4	2005
3.	Emmanuel Onyia	60.34m	197-11	2017
4.	Milton Ingraham	59.26m	194-5	2021
5.	Michael Putman	57.96m	190-2	2011
6.	Austin Droogsma	57.13m	187-5	2018
7.	Harry Glenn	56.67m	186-0	1981
8.	Jeff Pelage	56.19m	184-4	2013
9.	Jody Lawrence	55.58m	182-4	1999
10.	Chadrick DaCosta	54.99m	180-5	2014



ЦЛ	MMER			
		05.00	015 10	4007
1.	Horatio Garcia	65.80m	215-10	1987
2.	Brandon Tirado	64.80m	212-7	2019
3.	Markindey Sineus	64.08m	210-3	2015
4.	Andrew Diakos	61.07m	200-4	2005
5.	B.J. Linnenbrink	59.48m	195-2	2002
6.	Travis Whitfield	59.33m	194-8	2010
7.	Matt Wernke	58.75m	192-9	2008
8.	Mark Sleeman	58.62m	192-4	1987
9.	Josh Bowling	57.22m	187-9	2002
10.	Jody Lawrence	57.04m	187-2	1999



JA\	JAVELIN					
1.	Morne Moolman	75.17m	246-7	2013		
2.	Lou Angelo	71.28m	233-10	1994		
3.	Justin Johnson	70.96m	232-10	1997		
4.	Tom Fetters	70.23m	230-5	1989		
5.	Bryan Howard	65.04m	213-4	2010		
6.	Garrett Singletary	64.32m	211-0	2015		
7.	Gabe Arola	64.26m	210-10	1997		
8.	Greg Jack	64.22m	210-8	1996		
9.	Dore Lewis	62.70m	205-8	1997		
10.	Pelle Rietveld	61.80m	202-9	2009		



LONG JUMP

1.	Ngoni Makusha	8.40m	27-6.75	2011			
2.	Stefan Brits	8.22m	26-11.75	2016			
3.	Isaac Grimes	8.07m	26-5.75	2021			
4.	Brian Chibudu	8.05m	26-5	2009			
5.	Fabian Edoki	8.01m	26-3.5	2021			
6.	Marlon Woods	7.99m	26-2.75	2010			
7.	Jalen Ramsey	7.96m	26-1.5	2015			
8.	Joe Allen	7.94m	26-0.5	2001			
9.	Jeremiah Davis	7.92m	26-0	2022			
10.	Mark Freeman	7.91m	25-11.5	1983			



68-4.5 66-8

66-3.75

62-2.25

62-0.25

60-8 60-5.75

60-2

60-0.5

59-10

2006 2018

2005

2019

2011

2015 1987

1979

2021

1963

SHOT PUT

1.	Garrett Johnson	20.84m
2.	Austin Droogsma	20.32m
3.	Dorian Scott	20.21m
4.	Sanjae Lawrence	18.95m
5.	Michael Putman	18.90m
6.	Ben Bonhurst	18.49m
7.	Mike Bell	18.43m
8.	Ken Lanier	18,34m
9.	Milton Ingraham	18.30m
10.	Al Williams	18.24m

Men's Outdoor All-Time Top 10



PO	POLE VAULT						
1.	Jeff Bray	5.65m	18-6.5	1992			
2.	Larry Carr	5.51m	18-1	1989			
3.	Gonzalo Barroilhet	5.45m	17-10.75	2012			
4.	Andrew LaHaye	5.40m	17-8.5	2012			
5.	Tom Riether	5.34m	17-6	1986			
6.	Jeff Atkinson	5.25m	17-2.75	2002			
	Matt Hurley	5.25m	17-2.75	2007			
8.	Drew Marcello	5.21m	17-1	2013			
	Phares Rolle	5.21m	17-1	1976			
10.	Jason Dean	5.20m	17-0.75	1999			



4x]	LOOM RELAY		
1.	Rincher, Matherson, Timpson, Ewers	38.08	2019
2.	Hyman, Williams, Mitchell, Newbold	38.57	2012
3.	Bolden, Garvin, Dix, Clark	38.60	2007
	Banks, James, Swint, Martin	38.60	2021
5.	Hyman, Makusha, Mitchell, Byram	38.75	2011
	Garvin, Byram, Mitchell, Clark	38.75	2009
7.	Hyman, Williams, Mitchell, Showler-Davis	38.81	2012
8.	Collier, Willis, Swint, Martin	38.88	2022
9.	Bolden, Wright, Garvin, Nabe	38.90	2006
10.	Baker, Sterling, Dzingai, Nabe	38.92	2004



4x400M RFLAY


	TOONI NELAT		
1.	Williams, K. Borlee, Clark, J. Borlee	2:59.99	2009
2.	Williams, K. Borlee, O'Connor, J. Borlee	3:01.54	2009
3.	Williams, McKenzie, Waddell, Johnson	3:03.78	1986
4.	Nelson, Ross, McCoy, Simmons	3:04.29	1980
	Collier, Cogdell, Martin, Butler	3:04.29	2021
5.	McKenzie, Washington, Gordon, Johnson	3:04.33	1980
6.	Washington, Gordon, McKenzie, Johnson	3:04.56	1985
7.	Taylor, Nelson, Rolle, McCoy	3:04.66	1981
8.	Collier, Watkins, Rivera, Butler	3:04.74	2022
9.	Russell, Cherry, Teixeira, Harris	3:04.95	2014
10.	Taylor, Nelson, Brown, McCoy	3:05.14	1981

Women's Outdoor All-Time Top 10

1. 2. 3. 4. 5. 6. 7. 8. 9. 10.



100	100 METERS					
1.	Ka'Tia Seymour	11.11	2019			
2.	Jayla Kirkland	11.12	2021			
3.	Michelle Finn	11.20	1986			
4.	Edidiong Odiong	11.22	2022			
6.	Brenda Cliette	11.23	1984			
6.	Shauna Helps	11.26	2017/18			
7.	Randy Givens	11.27	1984			
8.	Shian Hyde	11.28	2021			
9.	Marecia Pemberton	11.29	2010			
10.	Tonya Carter	11.30	2000			



IU IVIE I EKJ		
Marita Payne	49.91	
Kala Funderburk	51.09	
Sheryl Covington	51.85	
Brenda Cliette	51.92	
Samantha George	51.98	
Shaquania Dorsett	52.13	
Sophia Danvers	52.18	
Janet Davis	52.37	
Kim Batten	52.53	
. Angela Wright	52.61	

1982 2015



150	IO METERS		
1.	Susan Kuijken	4:05.86	2009
2.	Hannah England	4:06.19	2008
3.	Maudie Skyring	4:09.83	2021
4.	Linden Hall	4:10.41	2015
5.	Amanda Winslow	4:10.79	2013
6.	Colleen Quigley	4:11.61	2015
7.	Violah Lagat	4:13.30	2012
8.	Hannah Brooks	4:14.01	2012
9.	Pilar McShine	4:14.20	2010
10.	Georgia Peel	4:14.40	2013



20	U METERS		
1.	Randy Givens	22.31	1983
2.	Ka'Tia Seymour	22.55	2019
3.	Marita Payne	22.62	1983
4.	Michelle Finn	22.77	1986
5.	Jayla Kirkland	22.78	2021
6.	Brenda Cliette	22.81	1984
	Teona Rodgers	22.81	2010
8.	Candyce McGrone	22.84	2010
9.	Shauna Helps	22.97	2018
10.	Evelyne-Cynthia Niako	22.99	2006



000		
1.	Laura Gerber	2:01.39
2.	Susan Kuijken	2:02.24
3.	Hannah England	2:02.48
4.	Pilar McShine	2:02.89
5.	Ruby Stauber	2:03.54
	Erica Shepard	2:03.54
7.	Violah Lagat	2:04.79
8.	Hannah Brooks	2:04.88
9.	Ovrill Dwyer-Brown	2:04.90
10.	Sydnee Över	2:04.92



3000 STEEPLECHASE					
1.	Colleen Quigley	9:24.92	2015		
2.	Pippa Woolven	9:47.97	2014		
3.	Barbara Parker	9:48.82	2007		
4.	Astrid Leutert	9:52.15	2012		
5.	Lydia Willemse	10:05.36	2009		
6.	Bridget Blake	10:07.87	2016		
7.	Helen Hofstede	10:09.90	2004		
8.	Chelsi Woodruff	10:13.69	2015		
8.	Jennifer Dunn	10:14.58	2010		
10.	Amanda Quick	10:33.27	2009		

Women's Outdoor All-Time Top 10



1.	Vicky Gill	15:42.40	2003
2.	Militsa Mircheva	15:45.97	2019
3.	Kayleigh Tyerman	15:49.07	2013
4.	Amanda Winslow	15:54.66	2013
5.	Maudie Skyring	15:58.70	2021
6.	Colleen Quigley	15:58.90	2013
7.	Alyson Churchill	16:03.16	2021
8.	Astrid Leutert	16:09.51	2012
9.	Hannah Brooks	16:09.81	2011
10.	Jessica Parry	16:12.70	2011



400	METER HURDLES		
1.	Kim Batten	53.98	1991
2.	Sage Watson	55.97	2015
3.	Tonja Brown	56.46	1982
4.	Angela Wright	56.74	1983
5.	Ovrill Dwyer-Brown	56.94	1983
6.	Rikke Ronholt	57.30	1997
7.	Radhiya Teagle	57.72	1995
8.	LaKendra McColumn	57.85	2005
9.	Kristin Thorne	58.06	1997
10.	LaKendra McColumn	58.08	2006



50

TRIPLE	JUMP			
1. Kin	nberly Williams	14.25m	46-9	2011
2. Ru	ta Lasmane	14.20m	46-7.25	2021
3. Ter	esa Bundy	13.75m	45-3	2002
4. Es	meralda Garcia	13.68m	44-10.75	1986
5. Mio	chelle Jenije	13.59m	44-7	2012
6. Lat	oya LaGree	13.44m	44-1.25	2006
7. Alc	nie Sutton	13.17m	43-2.5	2021
8. Aly	ce Williams	13.25m	43-8.75	2006
9 Tia	ra Swanagan	13.21m	43-4.25	2008
10. Kin	n Batten	12.95m	42-6	1991



10,	DO METERS		
1.	Militsa Mircheva	32:30.07	2019
2.	Vicky Gill	32:48.63	2004
3.	Hannah Walker	32:56.90	2014
4.	Kayleigh Tyerman	33:20.74	2013
5.	Pasca Cheruiyot	33:23.63	2010
6.	Elizabeth Funderburk	33:31.05	2019
7.	Amanda Beach	33:40.08	2022
8.	Rachel Evjen	34:01.41	2004
9.	Rebecca Clark	34:19.44	2021
10.	Jennifer Dunn	34:19.73	2012



HEF	PTATHLON		
1.	Grete Sadeiko	5813	2015
2.	Melissa-Maree Farrington	5735	2016
3.	Carmelia Shivers	5410	1991
4.	Deanna Lane	5391	2005
5.	Chinette Johnson	5262	2000
6.	Kim Stephens	5251	1991
7.	Candi Odom	4911	1991
8.	Latoshia Crews	4900	1985
9.	Heather LeBlanc	4775	2005
10.	Karen Rademeyer	4699	2001
10.	Raten Rauenieyei	4033	2001



100	METER HURDLES		
1.	Cortney Jones	12.72	2019
2.	Anne Zagre	12.83	2014
3.	Peta-Gay Williams	12.96	2017
4.	Nicole Setterington	12.98	2016
5.	Meme Jean	13.01	2016
6.	Kim Batten	13.06	1991
7.	Kim Jones	13.09	2003
8.	Teona Rodgers	13.25	2011
9.	Deanna Lane	13.34	2005
10.	Melissa-Maree Farrington	13.40	2016



NG JUMP
Esmeralda Ga
Trinette Johns
Der'Renae Fre
Jogaile Petrol
Rougui Sow
Kim Jones
Alonie Suttor

LON	IO JOINIF			
1.	Esmeralda Garcia	6.59m	21-7.5	1986
2.	Trinette Johnson	6.55m	21-6	1993
3.	Der'Renae Freeman	6.54m	21-5.5	2016
4.	Jogaile Petrokaite	6.50m	21-4	2016
5.	Rougui Sow	6.49m	21-3.5	2019
6.	Kim Jones	6.46m	21-2.5	2003
7.	Alonie Sutton	6.43m	21-1.25	2021
	Amy Harris	6.43m	21-1.25	2012
9.	Kimberly Williams	6.42m	21-0.5	2011
10.	Kim Batten	6.32m	20-9	1988



HI	GH JUMP			
1.	Wendy Markham	1.87m	6-1.75	1983
	Holly Kelly	1.87m	6-1.75	1991
3.	Indianne Henry	1.84m	6-0.25	1993
4.	Eleonora Omoregie	1.82m	5-11.5	2017
5.	Stacy Taylor	1.80m	5-10.75	2002
6.	Christine Daniels	1.78m	5-10	1997
7.	Grete Sadeiko	1.76m	5-9.25	2015
8.	Carmelia Shivers	1.75m^	5-9	1990
9.	Kayla Maczuga	1.75m	5-8.75	2019
	Kiara Wright	1.75m	5-8.75	2016
	Michaela Steele	1.75m	5-8.75	1999

^{^ - 5-9} was clearance mark; no metric equivalent



SHOT PUT					
1.	Gleneve Grange	17.29m	56-8.75	2017	
2.	leva Zarankaite	16.58m	54-4.75	2018	
3.	Chelsea Whalen	16.45m	53-11.75	2013	
4.	Allyn Laughlin	16.17m	53-0.75	2009	
5.	Sarah Reed	16.16m	53-0	2007	
6.	Caisa-Marie Lindfors	16.09m	52-9.5	2021	
7.	Lakitta Johnson	16.04m	52-7.5	2014	
8.	Kamorean Hayes	15.90m	52-2	2009	
9.	Shannon Cook	15.80m	51-10	1997	
10.	Cerenity Young	15.73m	51-7.5	2003	

Women's Outdoor All-Time Top 10



DISCUS					
1. Kellion Knibb	62.73m	205-9	2017		
2. Shanice Love	62.69m	205-8	2019		
leva Zarankaite	57.15m	187-6	2018		
Gleneve Grange	57.02m	187-1	2017		
5. Caisa-Marie Lindfors	56.93m	186.9	2021		
Sasha-Ann Lebert	55.65m	182-7	2016		
Makiba Batten	55.22m	181-2	2003		
8. Amani Heaven	53.13m	174-4	2021		
Kamorean Hayes	49.97m	163-11	2009		
Lindsey Nelson	49.75m	163-3	2005		



51

JAV	JAVELIN						
1.	Lauri Paredes	55.59m	182-4	2018			
2.	Kelechi Nwanaga	55.06m	180-8	2022			
3.	Sara Zabarino	54.48m	178-9	2021			
4.	Kari Keith	53.30m	174-10	1990			
5.	Chelsea Whalen	52.08m	170-10	2013			
6.	Cheryl Coker	50.90m	167-0	1985			
7.	Nancy Townsend	47.18m	154-9	1980			
8.	Karen Radenmeyer	48.89m	153-10	2002			
9.	Shannon Steele	45.82m	150-4	2000			
10.	Rena Antanelis	45.62m	149-8	1983			



1.	Veronika Kanuchova	67.37m	221-0	2019
2.	Nadia Maffo	64.53m	211-8	2019
3.	Katja Vangsnes	62.51m	205-1	2016
4.	Megan Cook	61.25m	200-11	2022
5.	LaKeisha Mose	57.22m	187-9	2000
6.	Briana Cherry-Bronson	54.57m	179-0	2014
7.	Sarah Reed	54.46m	178-8	2007
8.	Sara White	52.64m	172-8	2001
9.	Amanda Kinney	51.20m	167-11	2003
10	Shanea Rufus	50.86m	166-10	2012



POI F	VAIII1
FULC	VAUL

PULE VAULI				
 Lacy Janson 	4.58m	15-0.25	2006	
Karly Jackson	4.11m	13-5.75	2015	
Liz Mabry	4.06m	13-3.75	2011	
4. Hannah Acton	4.05m	13-3.5	2015	
Nicole Breske	4.02m	13-2.25	2017	
Lauren Giffin	3.95m	12-11.5	2011	
Callie Giffin	3.90m	12-9.5	2010	
Jazmyn Dennis	3.90m	12-9.5	2021	
9. Megan Robbins	3.87m	12-8.5	2001	
10. Lindsay Osborn	3.86m	12-8	2001	



1.	Wright, Payne, Cliette, Givens	42.94	1983
2.	Hyde, Kirkland, K. Seymour, Odiong	42.99	2021
3.	Davis, Kirkland, Helps, Seymour	43.13	2019
4.	Levy, Thompson, Davis, Finn	43.19	1987
5.	Kirkland, Helps, Jones, Seymour	43.33	2018
	Marcus, McGrone, Jeffrey, Rodgers	43.33	2009
7.	Davis, Seymour, Jones, Kirkland	43.38	2019
8.	Finn, Payne, Cliette, Givens	43.54	1984
9.	Harris, Pemberton, Simpson, St.Louis	43.65	2011
10.	Wright, Payne, Bennett, Givens	43.73	1982



4x400M RELAY

1.	Davis, Cliette, Givens, Payne	3:27.72	1984
2.	Givens, Cliette, Wright, Payne	3:28.46	1983
3.	Wright, Dwyer-Brown, Givens, Payne	3:28.70	1982
4.	Davis, Cliette, Givens, Payne	3:28.93	1984
5.	Ichite, Watson, Swanepoel, Funderburk	3:29.85	2015
6.	Danvers, Edwards, Embon, Ronholt	3:30.17	1997
7.	Batchelor, Pettus, Smith, Williams	3:31.12	2007
8.	Danvers, Embon, Shepard, Edwards	3:31.18	1996
9.	Williams, Pettus, Batchelor, Niako	3:31.43	2006
10.	Embon, Edwards, Shepard, Ronholt	3:31.92	1997

Bold - current member of the team

Updated through 2022

c - converted time using USTFCCCA standardized track event conversion factors chart a - performance came at altitude ^ - performance contested in Imperial measurement



Cross Country



NCAA Championships History



2010 NCAA Championships Men's & Women's Runner-Ups

Men's NCAA Championship Team Results

- 1. UTEP (17)... 8. Florida State (257) 1981
- 1. Stanford (24)... 29. Florida State (733) 2003
- 2004 1. Colorado (90)... 17. Florida State (438)
- 2005 1. Wisconsin (37)... 18. Florida State (471)
- 2006 1. Colorado (94)... 30. Florida State (602)
- 2007 1. Oregon (85)... 20. Florida State (454)
- 2008 1. Oregon (93)... 26. Florida State (576)
- 2009 1. Oklahoma St. (127)... 30. Florida State (612)
- 1. Oklahoma St. (73)... 2. Florida State (193) 2010
- 2011 1. Wisconsin (97)... 12. Florida State (348)
- 2012 1. Oklahoma St. (72)... 5. Florida State (238)
- 1. Colorado (65)...31. Florida State (822) 2014
- 2015
- 1. Syracuse (82)...29. Florida State (598)
- 2018 1. Northern Arizona (83)...31. Florida State (845)
- 2019 1. BYU (109)...29. Florida State (694)

Individual Qualifier Results

- 1968 Ken Misner (55th)
- 1969 Ken Misner (13th); Del Ramers (142nd)
- 1970 Ken Misner (42nd); Del Ramers (192nd)
- 1971 Del Ramers (128th); Robert Brooks (256th)
- 1980 Larry Greene (151st)
- 2001 Joep Tigchelaar (71st); Kim Bergdahl (208th)
- 2002 Joep Tigchelaar (107th)
- 2013 Bryant Blahnik (220th)
- 2016 Harry Mulenga (82nd)
- 2017 Michael Hall (132nd)
- 2020 Adriaan Wildschutt (2nd)
- 2020 Ahmed Muhumed (123rd)

Women's NCAA Championship Team Results

- 1. BYU (85)...28. Florida State (657) 2002
- 2003 1. Stanford (120)...18. Florida State (455)
- 2006 1. Stanford (195)...21. Florida State (436)
- 2007 1. Stanford (145)...3. Florida State (236)*
- 2008 1. Washington (79)...3. Florida State (163)
- 1. Villanova (86)...2. Florida State (133) 2009
- 1. Villanova (120)...2. Florida State (154) 2010
- 2011 1. Georgetown (162)...4. Florida State (189)
- 2012 1. Oregon (114)...4. Florida State (202)
- 2013 1. Providence (141)...8. Florida State (278)
- 2014 1. Michigan State (83)...12. Florida State (393)
- 2018 1. Colorado (65)...26. Florida State (584)
- 2019 1. Arkansas (96)...12. Florida State (308)
- 2020 1. BYU (96)...15. Florida State (363)

Individual Qualifier Results


- 2001 Vicky Gill (122nd)
- 2005 Laura Bowerman (127th)
- 2016 Carmela Cardama Baez (73rd)

AIAW Championship Team Results

The Association for Intercollegiate Athleteics for Women (AIAW) was founded in 1971 and governed women's athletics through the 1981-82 academic year:

- 1977 1. Iowa State... 15. Florida State
- 1978 1. Iowa State... 15. Florida State
- 1979 1. NC State... 22. Florida State^
- 1980 1. NC State ... 21. Florida State
- 1981 1. Iowa State... 11. Florida State
- [^] meet hosted by FSU at the Seminole Golf Course

Men's All-Americans



1969



Herb Wills 1981



Andrew Lemoncello 2005



Ciaran O'Lionaird 2010



Mike Fout 2010, 2011



David Forrester 2011



Jakub Zivec 2012



Breandan O Neill 2012



Adriaan Wildschutt 2020

Location

FSU All-American Performances

Year	Athlete	Place/Time
1969	Ken Misner	13th/29:57.9
1981	Herb Wills	16th/29:44.9
2005	Andrew Lemoncello	21st/30:07.5
2010	Ciaran O'Lionaird	18th/30:14.0
	Michael Fout	28th/30:20.9
2011	David Forrester	16th/29:40.6
	Michael Fout	32nd/29:59.2
2012	Jakub Zivec	21st/29:47.7
	Breandan O Neill	28th/29:52.7
2020	Adriaan Wildschutt	2nd/29:48.2

Van Cortland Park, Bronx, N.Y. Echo Hills Golf Course, Wichita, Kan. LaVern Gibson Course, Terre Haute, Ind. E.P "Tom" Sawyer Park, Louisville, Ky. E.P. "Tom" Sawyer Park, Louisville, Ky. OSU Cross Country Couse, Stillwater, Okla.



Above, Mike Fout, a one-time Foot Locker national champion, is the only two-time All-American for the men.



Adriaan Wildschutt became the first Seminole to finish the NCAA XC Championships in the top 10. He won silver with a time of 23:48.2 on one of the nation's toughest courses.

Women's All-Americans

FSU All-American Performances

Year	Athlete	
1981	Darien Andreu	
2002	Vicky Gill	
2003	Vicky Gill	
2003	Natalie Hughes	
2006	Susan Kuijken	
2007	Susan Kuijken	
2007	Barbara Parker	
2008	Susan Kuijken	
2008	Pilar McShine	
2008	Lesley Van Meirt	
2009	Susan Kuijken	
2009	Pasca Cheruiyot	
2009	Amanda Winslow	
2010	Pilar McShine	
2010	Pasca Cheruiyot	
2010	Jessica Parry	
2011	Hannah Brooks	
2011	Amanda Winslow	
2012	Violah Lagat	
2012	Colleen Quigley	
2012	Amanda Winslow	
2013	Colleen Quigley	
2014	Colleen Quigley	
2018	Militsa Mircheva	
2020	Maudie Skyring	
2020	Rebecca Clark	
# - AIAW All-American		

Place/Time 20th / 18:28 15th / 20:07.4 11th / 20:08.5 43rd / 20:50.1 27th / 21:17.1 3rd / 19:57.2 7th / 20:17.0 2nd / 19:34.9 29th / 20:34.5 38th / 20:41.7 3rd / 19:57.7 16th / 20:22.2 39th / 20:43.7 9th / 20:24.4 17th / 20:30.7 22nd / 20:38.3 28th / 20:18.1 34th / 20:24.3 11th / 19:52.7 12th / 19:53.2 17th / 20:02.4 6th / 20:11.3 23rd / 20:29.9 25th / 20:32.9 23rd/20:40.5 40th/20:59.3

Location Highland Golf Course, Pocatello, Idaho# LaVern Gibson Course, Terre Haute, Ind. Irv Warren Golf Course, Waterloo, Iowa Irv Warren Golf Course, Waterloo, Iowa LaVern Gibson Course, Terre Haute, Ind. LaVern Gibson Course, Terre Haute, Ind. LaVern Gibson Course. Terre Haute. Ind. LaVern Gibson Course. Terre Haute. Ind. LaVern Gibson Course, Terre Haute, Ind. LaVern Gibson Course. Terre Haute. Ind. LaVern Gibson Course, Terre Haute, Ind. LaVern Gibson Course. Terre Haute. Ind. LaVern Gibson Course, Terre Haute, Ind. LaVern Gibson Course. Terre Haute. Ind. LaVern Gibson Course. Terre Haute. Ind. E.P. "Tom" Sawyer Park, Louisville, Ky. E.P. "Tom" Sawyer Park, Louisville, Ky. E.P. "Tom" Sawyer Park, Louisville, Ky. LaVern Gibson Course, Terre Haute, Ind. LaVern Gibson Course, Terre Haute, Ind. Zimmer Course, Madison, Wisc.

OSU Cross Country Course/Stillwater, Okla. OSU Cross Country Course/Stillwater, Okla.



Darien Andreu 1981



Natalie Hughes 2003



Barbara Parker 2007



55



Susan Kuijken 2006-2009



Pilar McShine 2008, 2010



Lesley Van Meirt 2008



Pasca Cheruiyot 2009, 2010



Amanda Winslow 2009, 2011, 2012



Jessica Parrv 2010



Maudie Skyring 2020



Hannah Brooks 2011



Rebecca Clark 2020



Violah Lagat 2012



Colleen Quigley 2012, 2013, 2014



Militsa Mircheva 2018




Cross Country Coaches History

All-Time Men's Coaches



Verlyn Giles 1962



Mike Long 1963, 1966-68



Dick Roberts 1964-65, 1969-77



Al Schmidt 1985-88



Scott Irving 1992-99



John Brogle 1978-84



Sue Addison 1989-91




Bob Braman 2000-present

All-Time Women's Coaches



Paul Toran 1974-79



Al Schmidt 1982-88



Scott Irving 1994-99



Kelly Phillips 2015-2021



Roger Smith 1980-81



Sue Addison 1989-93



Karen Harvey 2007-2014



Bob Braman 2000-06; 2021-Present

Men's ACC Honors

All-ACC Honors

2001 Joep Tigchelaar 2002 Joep Tigchelaar 2003 Joep Tigchelaar Ian Hornabrook 2004 Andrew Lemoncello* Ian Hornabrook Tom Lancashire Eddie Rodriguez 2005 Andrew Lemoncello* Tom Lancashire Sean Burris Phil Nicholls 2006 Tom Lancashire Andrew Lemoncello 2008 Steeve Gabart Matt Leeder 2009 Matt Leeder Ciaran O'Lionaird

Daniel Roberts 2010 David Forrester Matt Leeder Ciaran O'Lionaird Wes Rickman Jakub Zivec 2011 Michael Fout David Forrester Breandan O Neill Seth Proctor 2012 Breandan O Neill David Forrester Jakub Zivec 2013 Matt Mizereck **Bryant Blahnik** Josh Gracia 2014 Tyler Udland Jáck Goodwin Zak Seddon 2015 Harry Mulenga

Stanley Linton 2016 Harry Mulenga 2017 David Barney 2018 Caleb Pottorff 2019 Kasey Knevelbaard Paul Stafford

* - ACC Individual Champion

FSU Multiple All-ACC Selections

David Forrester3 Tom Lancashire3 Matt Leeder3 Andrew Lemoncello ...3 Joep Tigchelaar3 Harry Mulenga2 Ciaran O'Lionaird2 Breandan O Neill2 Jakub Zivec......2

ACC Performers of the Week

2004		2016
Sept. 7	Luke Beevor	Sept.
Sept. 14	Andrew Lemoncello	Sept.
	ndrew Lemoncello	Sept.
	Andrew Lemoncello	Oct.
2005		Oct.
Sept. 19	Andrew Lemoncello	Oct. Oct.
	ndrew Lemoncello	gari
2006		2017
Oct. 16	Andrew Lemoncello	Sept.
2007		Oct.
Sept. 4	Mark Buckingham	2018
2008		Sept.
Sept. 22	Luke Gunn	Sept.
Oct. 6	Luke Gunn	2019
Oct. 20	Daniel Roberts	Sept.
2010		Oct.
Oct. 11	Justin Harbor	Oct. 2
2011		2020
	Scott Proctor	Sept.
Oct. 4	Michael Fout	Oct.
2012		Feb.
	Paul Lagno	schutt
Sept. 18	Zak Seddon	Marcl
Oct. 2	Jakub Zivec	2021
2013		Sept.
Sept. 4	Zak Seddon	
Oct. 15	Sean Quinn	Sept.
2015		
	Jack Goodwin	
Sept. 22	Zak Seddon	
•		

Sept. 2 Steven Cross* Sept. 6 Harry Mulenga Sept. 20 Harry Mulenga Steven Cross* Oct. 4 Steven Cross* Oct. 11 Michael Calle-Oct. 11 aari 2017 Sept. 20 David Barney Oct. 11 Michael Hall 2018 Sept. 5 Caleb Pottorff Sept. 19 Caleb Pottorff 2019 Sept. 4 Kasey Knevelbaard Oct. 16 Jacob Holmes Oct. 23 Kasey Knevelbaard 2020 Sept. 23 Paul Stafford Oct. 21 Paul Stafford Feb. 10 Adriaan Wildschutt March 10 Adriaan Wildschtt 2021 Sept. 7 Adriaan Wildschutt Sept. 21 Adriaan Wildschutt

FSU ACC Runner of the Week Leaders Andrew Lemoncello 6 Adriaan Wildschutt 4 Zak Seddon 3 Steven Cross 3* Luke Gunn 2 Kasey Knevelbaard 2 Harry Mulenga 2 Caleb Pottorff 2 Paul Stafford 2 * - Freshman of the Week

All-Time All-ACC **Selections by School** NC State 122 Virginia 60 Florida State 44 Wake Forest 47 Syracuse 44 North Carolina 32 Duke25 Virginia Tech 23 Notre Dame 16 Maryland 12 Louisville9 Georgia Tech7 Boston College 6 Pitt17



Andrew Lemoncello won back-to-back ACC individual cross country titles in 2004 and 2005.

Men's ACC Awards

ACC Freshman of the Year Joep Tigchelar - 2001 Wes Rickman - 2009 Jakub Zivec - 2010 A.J. del Valle -2011





Tigchelaar

Rickman



del Valle

ACC Coach of the Year

Bob Braman - 2003 Bob Braman - 2010



Men's ACC Championship Results

	/IEII (5 AL
199	1 @Chapel Hi	II, NC
1. 2.	NC State Wake For	52 rest 61
2. 3.	North Car	
4.	Clemson	68
5.	Virginia	147
6. 7.	Georgia To Florida St	ech 152 tate 200
8.	Maryland	210
9.	Duke	235
199 1.	12 @Raleigh , NC State	, NC 46
2.	Wake For	-
3.	Clemson	91
4.	North Car	
5. 6.	Georgia To Virginia	ech 106 122
7.	Maryland	211
8.	Florida St	
9.	Duke 1 3 @Clemso r	233
1.	Wake For	
2.	NC State	59
3.	Clemson	69
4. 5.	Georgia To Virginia	ech 92 118
6.	Duke	183
7.	North Car	
8. 9.	Florida St Maryland	tate 220 237
	14 @Atlanta ,	
1.	Wake For	rest 46
2.	NC State	53
3. 4.	Georgia To North Car	ech 108 olina 110
. 5.	Clemson	114
6.	Virginia	127
7. 8.	Duke Maryland	176 200
8.	Florida St	tate 273
199	15 @Winston-Sale	em, NC
1.	NC State	18
2. 3.	Wake For North Car	est 67 olina 121
4.	Virginia	olina 121 133
5.	Duke	148
6. 7.	Clemson	152 ech 161
7. 8.	Georgia To Maryland	161
9.	Florida St	tate 230
199	16 @College Par	
1.	NC State Wake For	30 rest 40
2. 3.	North Car	
4.	Duke	114
5. 6.	Clemson	127 143
7.	Virginia Florida St	
8.	Georgia T	ech 222
9.	Maryland	231
199 1.	7 @Tallahasse NC State	ж е, FL 24
2.	Wake For	
3.	Clemson	75
4. 5.	North Car	olina 86 117
э. 6.	Duke Virginia	184
7.	Georgia Te	ech 188
8.	Maryland	220

-			
9.	Florida State	232	8.
	38 @Charlottesville, VA		9.
1.	NC State	26	1(
2.	Duke	75	11
3.	Clemson	94	20
4.	Virginia	101	1.
5	North Carolina		2.
6.	Wake Forest	169	3.
7	Georgia Tech	201	4.
<u>8</u>	Florida State	210	5.
9.	Maryland	248	6.
	B9 @Chapel Hill, NC	240	7.
1.	NC State	16	8.
2.	Duke	70	9.
2. 3.	Wake Forest	99	9.
3. 4.	Virginio		
4.	Virginia	106 126	11
Э. С	Clemson Georgia Tech		12
0.	Georgia rech	162	20
	North Carolina		1.
8.	Florida State	218	2.
9.	Maryland	249	3.
200	00 @Raleigh, NC		4.
1.	Duke	39	5.
	NC State	49	6.
3.	Virginia	54	7.
4.	Wake Forest	84	8.
	North Carolina	163	9.
6.	Clemson	180	1(
7.	Florida State	188	11
8.	Georgia Tech	218	12
9.	Maryland	262	20
200	01 @Clemson, SC		1.
1.	NC State	26	2.
2.	Wake Forest	45	3.
3.	Duke	94	4.
4.	Virginia	114	5.
	Florida State		6.
6.	Georgia Tech	153	7.
6. 7.	Clemson	187	8.
8.	North Carolina		9.
9.	Maryland	274	1(
	02 @Atlanta, GA		11
1.	NC State	17	12
2.	Duke	69	20
3.	Virginia	95	1.
4.	Clemson	103	2.
5.	Florida State	123	3.
6.	Wake Forest	148	4.
7.	North Carolina		5.
8.	Maryland	219	6.
9.	Georgia Tech	243	7.
	D3 @Winston-Salem, NC	240	8.
1.	NC State	27	9.
2.	Florida State	66	10
	Virginia	83	11
3. 4.		130	12
	Clemson	100	14
5. 6	Wake Forest	139	
6.	Georgia Tech	156	20
7.	Maryland	161	1.
8.	North Carolina	183	2.
9.	Duke	206	3.
	D4 @College Park, MD	47	4.
1.	NC State	47	5.
2.	Florida State	48	6.
3.	Virginia	85	7.
4.	Clemson	87	8.
5.	Duke	99	9.
6.	Wake Forest	172	10
7.	Maryland	198	11
			1

8. Georgia Tech 227	
9. Virginia Tech 249 10. North Carolina 299	
11. Miami 313	
2005 @Tallahassee, FL	3 2
1. Virginia 30) 4
2. Florida State 3	
2. Florida State383. NC State1034. Wake Forest136	3 6
4. Wake Forest 136	
5. Duke 142	
6. Virginia Tech 174	4 9
7. Clemson 175	5 1
8. North Carolina 198	3 1
9. Boston College 20	
10 Maryland 304	4 2
11. Miami 342	
12. Georgia Tech 356 2006 @Charlottesville, VA	6 2 3
1. NC State 3 ⁻ 2. Florida State ~ 79	
3. Virginia 87	
4. Duke 124	
5. Clemson 132	
5. Clemson 132 6. Virginia Tech 145	5 9
7. Boston College 19	6 1
8. North Carolina 213	3 1
9. Wake Forest 21	7 1
10. Maryland 26	1 2
11. Georgia Tech 31	5 1
12. Miami 348	
2007 @Charlottesville, VA	3
1. Virginia 32	
2. NC State 39	
3. Florida State ~ 13	0 6
4. Clemson 135. Virginia Tech 139	
5. Virginia Tech 139	
6. Duke 156 7. Wake Forest 193	
7. Wake Forest 193 8. Boston College 199	
9. Maryland 206	
10. North Carolina 246	
11. Georgia Tech 27	5 1 1 2
12. Miami 38	
2008 @Chapel Hill, NC	4
1. Virginia 40	
2. NC State 56	
3. Virginia Tech 75	5 7
4. Florida State 8	
5. Duke 12	
6. Maryland 199	
7. Boston College 199	
8. North Carolina 209 9. Clemson 212	9 1
9. Clemson 212 10. Georgia Tech 239	
11. Wake Forest 342	2 1
12. Miami 372	$\frac{2}{2}$
12.1viidi111 012	2 2 3
2009 @Cary, NC	4
1. NC State 56	
2. Virginia 7	
3. Florida State 72	
3. Florida State724. Duke74	
5. Virginia Tech 122	2 9
North Carolina 138	3 1
7. Maryland 219	9 1
8. Georgia Tech 239	9 1
9. Wake Forest 28	
10. Boston College 28	
11. Clemson 293	3 1
	1

JUILJ	
12.Miami	395
2010 @Boston, MA	
1. Florida State	43
NC State	81
3. North Carolina	
 4. Virginia 5. Duke 	92
5. Duke	93
6. Wake Forest	209
7. Virginia Tech	242
8. Maryland	244
9. Boston College	254
10. Clemson	267
11. Georgia lech	271
12. Miami	357
2011 @Clemson, SC	
1. NC State	51
2. Florida State	55
3. North Carolina	84
4. Virginia lech	116
5. Duke	116
6. Virginia	169
7. Wake Forest	212
8. Maryland	232
9. Georgia Tech	239
10.Clemson	268
11. Boston College	281
12. Miami	372
2012 @Blacksburg, VA	
1. Virginia Tech	55
2. Virginia	61
3. Florida State	62
NC State	74
5. Duke	112
6. North Carolina	149
Wake Forest	209
8. Boston College	246
9. Georgia Tech	272
10. Clemson	280
	242
2013 @Kernersville, NC	
1. Syracuse	64
 North Carolina Notre Dame 	84
3. Notre Dame	105
4. Virginia	108
5. Virginia Tech	120 137
6. Duke	137
7. Florida State	145
8. NC State	154
9. Georgia Tech 10.Wake Forest	256
10. Wake Forest	274
11. Clemson 12. Pitt	341
	366
13. Miami	409
2014 @Charlottesville, VA	
1. Syracuse	32
2. NČ State	90
 North Carolina Virginia 	95
4. Virginia	121
5. Florida State	158
6. Virginia Tech	163
7. Notre Dame	189
8. Louisville	191
9. Clemson 10.Georgia Tech	245 277
10. Georgia lech	2//
11. Wake Forest	291
12.Duke	296
13. Pitt	353
14. Boston College	435
15. Miami	500

2015 @Tallahassee, FL 1. Syracuse 46 2. NC State 95 3. Virginia 115 4. Virginia Tech 120 5. Louisville 130 6. Notre Dame 147 7. Florida State 172 8. Duke 187 9. North Carolina 189 10. Georgia Tech 209 11. Clemson 318 12. Boston College 360 13. Pitt 368 14. Wake Forest 410 15. Miami 488 2016 • @Cary, N.C. 1. 1. Syracuse 29 2. Virginia 72 3. NC State 82 4. Virginia Tech 128 5. Florida State 134 6. North Carolina 182 120 7. Louisville 203 8. Georgia Tech 224 9. Pitt 246 10. Notre Dame 257 11. Duke 311	 Wake Forest Florida State Duke NC State Georgia Tech North Carolina Pitt Louisville Boston College Clemson Miami 2020 @Cary, N.C. Notre Dame NC State Wake Forest Virginia Duke Syracuse North Carolina Virginia Tech Florida State Pittsburgh Clemson Georgia Tech Louisville Boston College Kirginia Tech Florida State Louisville Boston College Hami
12. Boston College 337 13. Wake Forest 345 14. Clemson 346 15. Miami 440 2017 @Louisville, KY 1. 1. Syracuse 27 2. Virginia Tech 73 3. NC State 98 4. Virginia 100 5. Florida State 152 6. Wake Forest 182 7. Notre Dame 206 8. Georgia Tech 238 9. Duke 261 10.Pitt 285 11. North Carolina 315 12. Clemson 12. Clemson 345 13. Miami 370 14. Boston College 378 15. Louisville 384 2018 @Boston, MA 1. 1. Notre Dame 57 2. Syracuse 61 3. NC State 85 4. Virginia 128 5. Wake Forest 154 6. Virginia Tech 183 7. Florida State 186 8. Duke 205 9. North Carolina 232 10. Louisville	Championships by school NC State Maryland North Carolina Clemson Duke Syracuse Virginia Wake Forest Florida State Notre Dame Virginia Tech Florida State Notre Dame Virginia Tech Virginia Tech Sby coach Rollie Geiger, NCS

5	8	

5. Wake Forest 116 6. Florida State 155 7. Duke 162 8. NC State 164 9. Georgia Tech 255 10. North Carolina 298 11. Pitt 315 12. Louisville 341 13. Boston College 405 14. Clemson 412 15. Miami 466 2020 @Cary, NC. 1 1. Notre Dame 40 2. NC State 54 3. Wake Forest 86 4. Virginia 92 5. Duke 134 6. Syracuse 135 7. North Carolina 196 Virginia Tech 8. Virginia Tech 222 9. Florida State 225 10. Pittsburgh 282 11. Clemson 335 12. Georgia Tech 342 13. Louisville 384 14. Boston College 457 15. Miami
Championships by school NC State
Championships by coach Rollie Geiger, NCS15 Jim Kehoe, MD8 Chris Fox, SYR6 Al Buehler, DU6 Dale Ranson, NC6 Sam Colson, CU5 John Goodridge, WF 4 Dennis Craddock, VA/ NC 2 Bob Dean, MD2 Jason Dunn, VA2 Bob Braman, FSU1 Bill Cason, CU1 Paul Derr, NCS1

Joe Hilton, NC1 Bill Lamm, NC1

Norm Ogilvie, DU1 Stan Pitts, MD1

Bob Pollock, CU1

Sean Carlson, ND ...1

Ben Thomas, VT1 Jason Vigilante, VA1

Men's South Region History



FSU won its fifth and most recent NCAA South Region title in 2015 at Alabama.

All-Region Honors

Dave Guerra 2001 Kim Bergdahl Dave Guerra Joep Tigchelaar 2002 Nathan Adams Joep Tigchelaar Maarten van de Heuvel 2003 Luke Beevor Kevin Cook Ian Hornabrook Eddie Rodriguez Joep Tigchelaar 2004 Andrew Lemoncello* Ian Hornabrook Tom Lancashire Eddie Rodriguez 2005 Andrew Lemoncello* Sean Burris Kevin Cook Tom Lancashire Phil Nicholls 2006 Mark Buckingham Luke Gunn Tom Lancashire Andrew Lemoncello 2007 Mark Buckingham Luke Gunn Steeve Gabart Matt Leeder Daniel Roberts 2008 Steeve Gabart

2000

Jason Lakritz Matt Leeder Daniel Roberts Nick Sunseri 2009 Matt Leeder Ciaran O'Lionaird Wes Rickman **Daniel Roberts** 2010 Ciaran O'Lionaird* Michael Fout Matt Leeder Seth Proctor Wes Rickman Alex Smyth 2011 David Forrester* Michael Fout Breandan O Neill Seth Proctor Jakub Zivec 2012 Jakub Zivec* Breandan O Neill Wes Rickman Seth Proctor **David Forrester** Zak Seddon Paul Lagno 2013 Brvant Blahnik Josh Gracia Zak Seddon Kevin Johnson 2014 Tyler Udland Jack Goodwin Zak Seddon 2015 Harry Mulenga

Jack Goodwin Stanley Linton Grant Nykaza 2016 Harry Mulenga 2017 Michael Hall David Barnev Stanley Linton 2018 Caleb Pottorff Steven Cross Toby Hardwick Paul Stafford 2019 Caleb Pottorff Steven Cross * - NCAA South Region champion Multiple All-Region Selections Matt Leeder4 Zak Seddon4 Joep Tigchelaar3 Tom Lancashire3 Andrew Lemoncello .3 Daniel Roberts3 Wes Rickman3 Kevin Cook, Luke Gunn, Mark Buckingham, Steve Gabart, Ciarăn O'Lionaird, Michael Fout, David Forrester, Breandan O Neill, Jakub Zivec, Jack Goodwin, Harry Mulenga, Stanley Linton, Caleb Pottorff, Steven Cross2

Zak Seddon

NCAA South Region Finishes 200

2000	1.Alabama (47)9. Florida State (253)
2001	1. Alabama (55) 3. Florida State (85)
2002	1. Tennessee (51) 4. Florida State (104)
2003	1. Georgia (37) 2. Florida State (64)
2004	1. Florida State (59) 2. Florida (71)
2005	1. Alabama (40) 2. Florida State (47)
2006	1. Florida State (67) 2. Alabama (88)
2007	1. Alabama (28) 2. Florida State (52)
2008	1. Alabama (49) 3. Florida State (66)
2009	1. Alabama (45) 2. Florida State (80)
2010	1. Alabama (30) 2. Florida State (55)
2011	1. Florida State (40) 2. Florida (68)
2012	1. Florida State (27) 2. Georgia (48)
2013	1. Georgia (72) 3. Florida State (101)
2014	1. Mississippi (52)2. Florida State (94)
2015	1. Florida State (58)2. Mississippi (62)
2016	1. Mississippi (46)3. Florida State (127)
2017	1. Middle Tennessee (71)4. Florida State (128
2018	1. Mississippi (45)2. Florida State (92)
2019	1. Mississippi (69)4. Florida State (136)
2020	NO MEET



NCAA South Region Athlete of the Year

2010 Ciaran O'Lionaird 2011 **David Forrester** 2012 Jakub Zivic 2020 Adriaan Wildschutt

NCAA South Region Coach of the Year

	· · · · · · · · · · · · · · · · · · ·
2004	Bob Braman
2005	Bob Braman
2011	Bob Braman
2012	Bob Braman
2015	Bob Braman

Women's ACC Honors

All-ACC Honors

1995 Kirsten Birmelin 2000 Amy Pleckaitis 2001 Vicky Gill 2002 Vicky Gill 2003 Vicky Gill 2006 Susan Kuijken 2007 Susan Kuijken* Barbara Parker 2008 Susan Kuijken* Pilar McShine Linzi Snow Lesley Van Miert Lydia Willemse 2009 Susan Kuijken* Pasca Chéruiyot

Jessica Parry 2010 Pasca Cheruiyot Pilar McShine Astrid Leutert 2011 Amanda Winslow Hannah Brooks Jessica Parry Violah Lagat Colleen Quigley Kayleigh Tyerman 2012 Violah Lagat* Colleen Quigley Kayleigh Tyerman Amanda Winslow Georgia Peel 2013 Colleen Quigley Hannah Walker Linden Hall Pippa Woolven Carly Thomas 2014 Colleen Quigley

Linden Hall Pippa Woolven 2015 Carmela Cardama Baez 2016 Carmela Cardama Baez 2017 Militsa Mircheva 2018 Militsa Mircheva Elizabeth Funderburk 2019 Lauren Ryan Elizabeth Funderburk Maudie Skyring 2020 Addi Coggins Elizabeth Funderburk * - ACC Individual Champion **FSU Multiple All-ACC** . Selections Susan Kuijken 4 Colleen Quigley 4 Elizabeth Funderburk......3 Vicky Gill 3 Pilar McShine 3

Amanda Winslow	2
Jessica Parry	2
Violah Lagat	2
Kayleigh Tyerman	2
Linden Hall	2
Pippa Woolven	2
Carmela Cardama Baez .	2
Militsa Mircheva	2
Elizabeth Funderburk	2

All-Time All-ACC Coloctions by Cob

NC State113	
North Carolina59	
Florida State50	
Virginia49	
Wake Forest44	
Duke37	
Clemson27	
Boston College23	
Notre Dame20	
Virginia Tech16	
Syracuse13	
Georgia Tech14	
Maryland8	
Louisville5	
Pitt2	



country titles (2007-09)

Women's ACC Awards



Violah Lagat won the inaugural ACC Performer of the Year award in 2012.

ACC Performer of the Year lah Lagat - 2012 en Quigley - 2013

shman of the Year Colleen Quigley - 2011



ACC Coach of the Year Karen Harvey - 2007 Karen Harvey - 2008 Karen Harvey - 2009 Karen Harvey - 2010 Karen Harvey - 2011 Karen Harvey - 2012 Karen Harvey - 2013

ACC Performers of the Week

Sept. 20 Militsa Mircheva 2007 Sept. 4 Susan Kuijken Sept. 15 Pilar McShine Oct. 2 Susan Kuijken Oct. 16 Susan Kuijken Oct. 23 Susan Kuijken 2008 Oct. 20 Susan Kuijken Nov. 3 Susan Kuijken 2009 Oct. 19 Susan Kuijken 2010 Oct. 18 Amanda Winslow 2011 Amanda Winslow Oct. 4 Oct. 18 Amanda Winslow 2012 Sept. 4 Linden Hall Oct. 2 Colleen Quigley Oct. 16 Violah Lagat Oct. 30 Violah Lagat 2013 Sept. 4 Hannah Walker

Oct. 15

Oct. 22

2014

Oct. 7

2015

2016

Oct. 11

Oct. 11 2017

Sept. 6

Sept. 16 Carmela Cardama Baez

Bridget Blake

Megan Mooney*

Militsa Mircheva

2021 Colleen Quigley Colleen Quigley Sept. 23 Colleen Quigley **Colleen Quigley** Sept. 8 Georgia Peel

Week Leaders	
Susan Kuijken	7
Colleen Quigley	5
Militsa Mircheva	4
Amanda Winslow	3
Elizabeth Funderburk	3
Lauren Ryan	2
Violah Lagat	2
Erin Phelps	2
Yasmine Abbes	2

Jennifer Dunn Pilar McShine

Militsa Mircheva Oct. 11 Oct. 11 Jodie Judd* 2018 Militsa Mircheva Sept. 5 Sept. 5 Elizabeth Funderburk* Oct. 2 Elizabeth Funderburk* Oct. 23 Ella Swigler * 2019 Sept. 4 Lauren Ryan Oct. 2 Erin Phelps Oct. 2 Yasmine Abbes* Oct. 16 Erin Phelps Oct. 16 Yasmine Abbes* Oct. 23 Elizabeth Funderburk 2020 Oct. 7 Alyson Churchill* Oct. 21 Addi Coggins Sept. 7 Lauren Ryan * - Freshman of the Week

FSU ACC Runner of the

Vio
Colle
ACC Fre
Colle

Women's ACC Championship Results

y	VUMEN	5
19	91 @Chapel Hill, NC	
1.	NC State	25
2.	Clemson	59
3.	0	70
4.		90
5.		154
6.		179
7. 8.		181 205
9.		200
	92 @Raleigh, NC	201
1.	NC State	38
2.		41
3.		57
4.		57
5 .		164 165
7.		176
8.	Duke	200
9.	Maryland	245
	93 @Clemson, SC	
1.		46
2.		64
3. 4.		72 73
4. 5.		118
6.		178
7.		195
8.		199
9.	Maryland	224
	94 @Atlanta, GA	
1.		40
2. 3.		48 68
3. 4.		87
5.	0	97
6.		171
7.		194
8.		235
	95 @Winston-Salem, NC	40
1. 2.		40
2.	Wake Forest North Carolina	70 108
4.		116
5.		128
6.		135
7.	Duke	153
8.		212
9.		220
19 1.	96 @College Park, MD NC State	20
2.		38 49
3.		98
4.		101
5.	Wake Forest	103
6.	Georgia Tech	133
7.		199
8.		218
9.		247
1.	97 @Tallahassee, FL NC State	28
2.	Wake Forest	48
3.	North Carolina	70
4.	Virginia	110
5.		111
6.		157
7. 8.		161
о. 9.	,	227 247
9.		271

	18 @Charlottesville, VA	
1.	NC State	32
2.	North Carolina	65
3.	Wake Forest	75
4.	Clemson	99
5.	Virginia	114
6.	Duke	155
7.	Georgia Tech	161
8.	Florida State	220
9.	Maryland	223
	19 @Chapel Hill, NC	
1.	North Carolina	44
2.	NC State	56
3.	Virginia	77
4.	Wake Forest	96
5.	Duke	104
6.	Clemson	163
7.	Georgia Tech	167
8.	Florida State	214
9.	Maryland	259
	0 @Raleigh, NC	
1.	NC State	43
2.	North Carolina	52
3.	Wake Forest	92
4.	Duke	106
. 5.	Virginia	107
6 .	Florida State	128
7.	Georgia Tech	143
7. 8.	Clemson	253
9.	Maryland	263
	11 @Clemson, SC	205
1.	NC State	39
2.	North Carolina	55
		80
3. 4.	Virginia	107
4. 5.	Georgia Tech Duke	136
6. 7	Wake Forest Florida State	149 156
7. 8.	Maryland	263
o. 9.		203 273
	Clemson	215
1.	12 @Atlanta, GA NC State	61
	Wake Forest	61 61
2. 3.		78
	Virginia	
4.	Duke	81
5. 6	North Carolina	88 134
6 .	Florida State	134 203
7.	Maryland	203
8. 0	Georgia Tech	214
9.	Clemson	284
	13 @Winston-Salem, NC	40
1.	North Carolina	40
2.	NC State	44
3.	Wake Forest	62
4.	Duke	120
5 .	Florida State	135
6.	Virginia	142
7. o	Maryland	209
8.	Georgia Tech	229
9.	Clemson	282
	04 @College Park, MD	00
1.	Duke	29
2.	North Carolina	56
3.	NC State	71
4.	Wake Forest	94
5.	Virginia	163
6.	Florida State	168
7.	Virginia Tech	197
8.	Maryland	205
1		

_		
9.	Clemson	270
10	Georgia Tech	272
11.		305
200	5 @Tallahassee, FL	
	Duke	20
	NC State	91
3.	Wake Forest Boston College	104
4.	Roston College	106
- T.	Narth Oaralian	
	North Carolina	128
6.	Virginia	177
7.	Florida State	196
8.	Maryland	214
9.	Virginia Tech	235
	Georgia Tech	281
11.		323
12.	Clemson	327
	6 @Charlottesville, VA	
		50
1.	NC State	59
2.	Duke	88
3.	Virginia	104
5.		
4.	Florida State	118
5.	Virginia Tech North Carolina	123
6	North Carolina	
6.	North Carolina	138
7.	Boston College	150
	Wake Forest	166
9.	Georgia Tech	194
10.	Maryland	217
	Clemson	343
12.		384
200	7 @Charlottesville, VA	
1.	Florida State ~	64
2.	NC State	102
3.	Boston College	106
4.	North Carolina	
4.	North Carolina	118
5.	Virginia Tech	121
6.	Duke	123
6. 7.	Duke Wake Forest	123 127
6. 7. 8.	Duke Wake Forest Virginia	123 127
6. 7. 8.	Duke Wake Forest Virginia	123 127 160
6. 7. 8. 9.	Duke Wake Forest Virginia Maryland	123 127 160 236
6. 7. 8. 9. 10.	Duke Wake Forest Virginia Maryland Clemson	123 127 160 236 257
6. 7. 8. 9. 10.	Duke Wake Forest Virginia Maryland Clemson	123 127 160 236 257
6. 7. 8. 9. 10. 11.	Duke Wake Forest Virginia Maryland Clemson Georgia Tech	123 127 160 236 257 277
6. 7. 9. 10. 11. 12.	Duke Wake Forest Virginia Maryland Clemson Georgia Tech Miami	123 127 160 236 257
6. 7. 9. 10. 11. 12. 200	Duke Wake Forest Virginia Maryland Clemson Georgia Tech Miami 8 @Chapel Hill, NC	123 127 160 236 257 277 390
6. 7. 9. 10. 11. 12. 200	Duke Wake Forest Virginia Maryland Clemson Georgia Tech Miami 8 @Chapel Hill, NC	123 127 160 236 257 277 390
6. 7. 9. 10. 11. 12. 200 1.	Duke Wake Forest Virginia Maryland Clemson Georgia Tech Miami 8 @Chapel Hill, NC Florida State	123 127 160 236 257 277 390 27
6. 7. 9. 10. 11. 12. 200 1. 2.	Duke Wake Forest Virginia Maryland Clemson Georgia Tech Miami 8 @Chapel Hill, NC Florida State Boston College	123 127 160 236 257 277 390 27 106
6. 7. 9. 10. 11. 12. 200 1. 2. 3.	Duke Wake Forest Virginia Maryland Clemson Georgia Tech Miami 8 @Chapel Hill, NC Florida State	123 127 160 236 257 277 390 27 106 112
6. 7. 9. 10. 11. 12. 200 1. 2. 3.	Duke Wake Forest Virginia Maryland Clemson Georgia Tech Miami 8 @Chapel Hill, NC Florida State Boston College Wake Forest	123 127 160 236 257 277 390 27 106 112
6. 7. 8. 9. 10. 11. 12. 200 1. 2. 3. 4.	Duke Wake Forest Virginia Maryland Clemson Georgia Tech Miami 8 @Chapel Hill, NC Florida State Boston College Wake Forest Duke	123 127 160 236 257 277 390 27 106 112 124
6. 7. 8. 9. 10. 11. 12. 200 1. 2. 3. 4. 5.	Duke Wake Forest Virginia Maryland Clemson Georgia Tech Miami 8 @Chapel Hill, NC Florida State Boston College Wake Forest Duke Virginia	123 127 160 236 257 277 390 27 106 112 124 124
6. 7. 8. 9. 10. 11. 12. 200 1. 2. 3. 4. 5. 6.	Duke Wake Forest Virginia Maryland Clemson Georgia Tech Miami 8 @Chapel Hill, NC Florida State Boston College Wake Forest Duke	123 127 160 236 257 277 390 27 106 112 124 124 137
6. 7. 8. 9. 10. 11. 12. 200 1. 2. 3. 4. 5. 6.	Duke Wake Forest Virginia Maryland Clemson Georgia Tech Miami 8 @Chapel Hill, NC Florida State Boston College Wake Forest Duke Virginia North Carolina	123 127 160 236 257 277 390 27 106 112 124 124 137
6. 7. 8. 9. 10. 11. 12. 200 1. 2. 3. 4. 5. 6. 7.	Duke Wake Forest Virginia Maryland Clemson Georgia Tech Miami 8 @Chapel Hill, NC Florida State Boston College Wake Forest Duke Virginia North Carolina Virginia Tech	123 127 160 236 257 277 390 27 106 112 124 124 137 150
6. 7. 8. 9. 10. 11. 2. 3. 4. 5. 6. 7. 8.	Duke Wake Forest Virginia Maryland Clemson Georgia Tech Miami 8 @Chapel Hill, NC Florida State Boston College Wake Forest Duke Virginia North Carolina Virginia Tech Clemson	123 127 160 236 257 277 390 27 106 112 124 124 137 150 170
6. 7. 8. 9. 10. 11. 12. 200 1. 2. 3. 4. 5. 6. 7.	Duke Wake Forest Virginia Maryland Clemson Georgia Tech Miami 8 @Chapel Hill, NC Florida State Boston College Wake Forest Duke Virginia North Carolina Virginia Tech Clemson	123 127 160 236 257 277 390 27 106 112 124 124 137 150 170 236
6. 7. 8. 9. 10. 11. 12. 200 1. 2. 3. 4. 5. 6. 7. 8. 9.	Duke Wake Forest Virginia Maryland Clemson Georgia Tech Miami 8 @Chapel Hill, NC Florida State Boston College Wake Forest Duke Virginia North Carolina Virginia Tech Clemson Maryland	123 127 160 236 257 277 390 27 106 112 124 124 137 150 170 236
6. 7. 8. 9. 10. 11. 12. 200 1. 2. 3. 4. 5. 6. 7. 8. 9. 10.	Duke Wake Forest Virginia Maryland Clemson Georgia Tech Miami 8 @Chapel Hill, NC Florida State Boston College Wake Forest Duke Virginia North Carolina Virginia Tech Clemson Maryland NC State	123 127 160 236 257 277 390 27 106 112 124 137 150 170 236 262
6. 7. 8. 9. 10. 11. 12. 200 1. 2. 3. 4. 5. 6. 7. 8. 9. 10. 11.	Duke Wake Forest Virginia Maryland Clemson Georgia Tech Miami 8 @Chapel Hill, NC Florida State Boston College Wake Forest Duke Virginia North Carolina Virginia Tech Clemson Maryland NC State Georgia Tech	123 127 160 236 257 277 390 27 106 112 124 124 137 150 170 236 262 289
6. 7. 8. 9. 10. 11. 2. 3. 4. 5. 6. 7. 8. 9. 10. 11. 12.	Duke Wake Forest Virginia Maryland Clemson Georgia Tech Miami 8 @Chapel Hill, NC Florida State Boston College Wake Forest Duke Virginia North Carolina Virginia Tech Clemson Maryland NC State Georgia Tech Miami	123 127 160 236 257 277 390 27 106 112 124 137 150 170 236 262
6. 7. 8. 9. 10. 11. 2. 3. 4. 5. 6. 7. 8. 9. 10. 11. 12.	Duke Wake Forest Virginia Maryland Clemson Georgia Tech Miami 8 @Chapel Hill, NC Florida State Boston College Wake Forest Duke Virginia North Carolina Virginia Tech Clemson Maryland NC State Georgia Tech Miami	123 127 160 236 257 277 390 27 106 112 124 124 137 150 170 236 262 289
6. 7. 8. 9. 10. 11. 2. 3. 4. 5. 6. 7. 8. 9. 10. 11. 12. 200 1. 2. 3. 4. 5. 5. 6. 7. 8. 9. 10. 11. 2. 3. 4. 5. 5. 5. 5. 5. 5. 5. 5. 5. 5. 5. 5. 5.	Duke Wake Forest Virginia Maryland Clemson Georgia Tech Miami 8 @Chapel Hill, NC Florida State Boston College Wake Forest Duke Virginia North Carolina Virginia Tech Clemson Maryland NC State Georgia Tech Miami 9 @Cary, NC	123 127 160 236 257 277 390 27 106 112 124 137 150 170 236 262 289 392
6. 7. 8. 9. 10. 11. 12. 200 1. 2. 3. 4. 5. 6. 7. 8. 9. 10. 11. 12. 200 1. 2. 3. 4. 5. 6. 7. 8. 9. 10. 11. 12. 200 1. 2. 3. 4. 5. 6. 7. 8. 9. 10. 11. 12. 7. 8. 9. 11. 12. 12. 13. 14. 14. 14. 14. 14. 14. 14. 14. 14. 14	Duke Wake Forest Virginia Maryland Clemson Georgia Tech Miami 8 @Chapel Hill, NC Florida State Boston College Wake Forest Duke Virginia North Carolina Virginia Tech Clemson Maryland NC State Georgia Tech Miami 9 @Cary, NC Florida State	123 127 160 236 257 277 390 27 106 112 124 124 124 137 150 170 236 262 289 392 37
6. 7. 8. 9. 10. 11. 12. 200 1. 2. 3. 4. 5. 6. 7. 8. 9. 10. 11. 12. 200 1. 2. 3. 4. 5. 6. 7. 8. 9. 2. 2. 2. 2. 2. 2. 2. 2. 2. 2. 2. 2. 2.	Duke Wake Forest Virginia Maryland Clemson Georgia Tech Miami 8 @Chapel Hill, NC Florida State Boston College Wake Forest Duke Virginia North Carolina Virginia Tech Clemson Maryland NC State Georgia Tech Miami 9 @Cary, NC Florida State Duke	123 127 160 236 257 277 390 27 106 112 124 137 150 170 236 262 289 392
6. 7. 8. 9. 10. 11. 12. 200 1. 2. 3. 4. 5. 6. 7. 8. 9. 10. 11. 12. 200 1. 2. 3. 4. 5. 6. 7. 8. 9. 2. 2. 2. 2. 2. 2. 2. 2. 2. 2. 2. 2. 2.	Duke Wake Forest Virginia Maryland Clemson Georgia Tech Miami 8 @Chapel Hill, NC Florida State Boston College Wake Forest Duke Virginia North Carolina Virginia Tech Clemson Maryland NC State Georgia Tech Miami 9 @Cary, NC Florida State Duke	123 127 160 236 257 277 390 27 106 112 124 124 124 137 150 170 236 262 289 392 37 71
6. 7. 8. 9. 10. 11. 12. 200 1. 2. 3. 4. 5. 6. 7. 8. 9. 10. 11. 12. 200 1. 2. 3. 4. 5. 6. 7. 8. 9. 10. 2. 3. 3. 4. 5. 6. 7. 8. 9. 10. 11. 12. 3. 9. 10. 12. 3. 10. 12. 3. 10. 12. 3. 10. 11. 12. 3. 10. 11. 12. 3. 10. 12. 3. 10. 12. 3. 10. 12. 3. 10. 11. 12. 3. 10. 12. 10. 11. 12. 12. 10. 11. 12. 12. 10. 10. 11. 12. 12. 10. 11. 12. 12. 10. 10. 11. 12. 12. 10. 11. 12. 12. 10. 11. 12. 12. 12. 10. 11. 12. 12. 10. 11. 12. 12. 10. 10. 11. 12. 12. 10. 11. 12. 12. 12. 12. 12. 13. 12. 13. 12. 13. 13. 13. 13. 13. 13. 13. 13. 13. 13	Duke Wake Forest Virginia Maryland Clemson Georgia Tech Miami 8 @Chapel Hill, NC Florida State Boston College Wake Forest Duke Virginia North Carolina Virginia Tech Clemson Maryland NC State Georgia Tech Miami 9 @Cary, NC Florida State Duke Virginia	123 127 160 236 257 277 390 27 106 112 124 124 124 137 150 170 236 262 289 392 37 71 84
6. 7. 8. 9. 10. 11. 2. 3. 4. 5. 6. 7. 8. 9. 10. 11. 2. 3. 4. 5. 6. 7. 8. 9. 10. 11. 12. 200 1. 2. 3. 4. 5. 6. 7. 8. 9. 10. 11. 12. 200 10. 11. 12. 200 10. 11. 12. 200 10. 11. 12. 200 10. 11. 12. 200 10. 11. 12. 200 10. 11. 12. 200 10. 11. 12. 200 10. 11. 12. 200 10. 11. 12. 200 10. 11. 12. 200 10. 11. 12. 200 10. 11. 12. 200 10. 11. 12. 200 10. 11. 12. 200 10. 11. 12. 200 10. 11. 12. 200 10. 11. 12. 200 10. 11. 12. 200 10. 12. 200 10. 12. 200 10. 12. 200 10. 200 200 10. 200 200 200 200 200 200 200 200 200 2	Duke Wake Forest Virginia Maryland Clemson Georgia Tech Miami 8 @Chapel Hill, NC Florida State Boston College Wake Forest Duke Virginia North Carolina Virginia Tech Clemson Maryland NC State Georgia Tech Miami 9 @Cary, NC Florida State Duke Virginia NC State	123 127 160 236 257 277 390 27 106 112 124 124 137 150 236 262 289 392 37 71 84
6. 7. 8. 9. 10. 11. 2. 3. 4. 5. 6. 7. 8. 9. 10. 11. 2. 3. 4. 5. 6. 7. 8. 9. 10. 11. 12. 200 1. 2. 3. 4. 5. 6. 7. 8. 9. 10. 11. 12. 200 10. 11. 12. 200 10. 11. 12. 200 10. 11. 12. 200 10. 11. 12. 200 10. 11. 12. 200 10. 11. 12. 200 10. 11. 12. 200 10. 11. 12. 200 10. 11. 12. 200 10. 11. 12. 200 10. 11. 12. 200 10. 11. 12. 200 10. 11. 12. 200 10. 11. 12. 200 10. 11. 12. 200 10. 11. 12. 200 10. 11. 12. 200 10. 11. 12. 200 10. 11. 200 10. 200 200 10. 200 200 200 200 200 200 200 200 200 2	Duke Wake Forest Virginia Maryland Clemson Georgia Tech Miami 8 @Chapel Hill, NC Florida State Boston College Wake Forest Duke Virginia North Carolina Virginia Tech Clemson Maryland NC State Georgia Tech Miami 9 @Cary, NC Florida State Duke Virginia NC State Duke Virginia NC State NC State	123 127 160 236 257 277 390 27 106 112 124 124 137 150 236 262 289 392 37 71 84 109 137
6. 7. 8. 9. 10. 11. 2. 3. 4. 5. 6. 7. 8. 9. 10. 11. 2. 3. 4. 5. 6. 7. 8. 9. 10. 11. 12. 200 1. 2. 3. 4. 5. 6. 7. 8. 9. 10. 11. 12. 200 10. 11. 12. 200 10. 11. 12. 200 10. 11. 12. 200 10. 11. 12. 200 10. 11. 12. 200 10. 11. 12. 200 10. 11. 12. 200 10. 11. 12. 200 10. 11. 12. 200 10. 11. 12. 200 10. 11. 12. 200 10. 11. 12. 200 10. 11. 12. 200 10. 11. 12. 200 10. 11. 12. 200 10. 11. 12. 200 10. 11. 12. 200 10. 11. 12. 200 10. 11. 200 10. 200 200 10. 200 200 200 200 200 200 200 200 200 2	Duke Wake Forest Virginia Maryland Clemson Georgia Tech Miami 8 @Chapel Hill, NC Florida State Boston College Wake Forest Duke Virginia North Carolina Virginia Tech Clemson Maryland NC State Georgia Tech Miami 9 @Cary, NC Florida State Duke Virginia NC State Duke Virginia NC State NC State	123 127 160 236 257 277 390 27 106 112 124 124 137 150 236 262 289 392 37 71 84 109 137
6. 7. 8. 9. 10. 11. 12. 200 1. 2. 3. 4. 5. 6. 7. 8. 9. 10. 11. 12. 200 1. 2. 3. 4. 5. 6. 7. 8. 9. 10. 11. 12. 200 1. 2. 3. 4. 5. 6. 5. 5. 6. 5. 5. 5. 5. 5. 5. 5. 5. 5. 5. 5. 5. 5.	Duke Wake Forest Virginia Maryland Clemson Georgia Tech Miami 8 @Chapel Hill, NC Florida State Boston College Wake Forest Duke Virginia North Carolina Virginia Tech Clemson Maryland NC State Georgia Tech Miami 9 @Cary, NC Florida State Duke Virginia NC State	123 127 160 236 257 277 390 27 106 112 124 124 137 150 236 262 289 392 37 71 84 109 137 144
6. 7. 8. 9. 10. 11. 2. 3. 4. 5. 6. 7. 8. 9. 10. 11. 2. 3. 4. 5. 6. 7. 8. 9. 10. 11. 12. 200 1. 2. 3. 4. 5. 6. 7. 8. 9. 10. 11. 12. 20. 10. 11. 12. 20. 10. 11. 12. 20. 10. 11. 12. 20. 10. 11. 12. 20. 20. 10. 11. 12. 20. 20. 20. 20. 20. 20. 20. 20. 20. 2	Duke Wake Forest Virginia Maryland Clemson Georgia Tech Miami 8 @Chapel Hill, NC Florida State Boston College Wake Forest Duke Virginia North Carolina Virginia Tech Clemson Maryland NC State Georgia Tech Miami 9 @Cary, NC Florida State Duke Virginia NC State Duke Virginia	123 127 160 236 257 277 390 27 106 112 124 124 137 150 236 262 289 392 37 71 84 109 137 144
6. 7. 8. 9. 10. 11. 2. 3. 4. 5. 6. 7. 8. 9. 10. 11. 2. 3. 4. 5. 6. 7. 8. 9. 10. 11. 2. 3. 4. 5. 6. 7. 8. 9. 10. 11. 12. 3. 4. 5. 6. 7. 8. 9. 10. 11. 12. 3. 4. 5. 6. 7. 8. 9. 10. 11. 12. 3. 4. 5. 6. 7. 8. 9. 10. 11. 12. 3. 4. 5. 6. 7. 8. 9. 10. 11. 12. 3. 4. 5. 6. 7. 8. 9. 10. 11. 12. 12. 10. 11. 12. 12. 10. 11. 12. 12. 10. 11. 12. 12. 10. 11. 12. 12. 12. 10. 11. 12. 12. 12. 12. 12. 12. 12. 12. 12	Duke Wake Forest Virginia Maryland Clemson Georgia Tech Miami 8 @Chapel Hill, NC Florida State Boston College Wake Forest Duke Virginia North Carolina Virginia Tech Clemson Maryland NC State Georgia Tech Miami 9 @Cary, NC Florida State Duke Virginia NC State	123 127 160 236 257 390 27 106 112 124 124 124 137 150 236 262 289 392 37 71 84 109 137 144 192 204
6. 7. 8. 9. 10. 11. 2. 3. 4. 5. 6. 7. 8. 9. 10. 11. 2. 3. 4. 5. 6. 7. 8. 9. 10. 11. 2. 3. 4. 5. 6. 7. 8. 9. 10. 11. 12. 3. 4. 5. 6. 7. 8. 9. 10. 11. 12. 3. 4. 5. 6. 7. 8. 9. 10. 11. 12. 3. 4. 5. 6. 7. 8. 9. 10. 11. 12. 3. 4. 5. 6. 7. 8. 9. 10. 11. 12. 3. 4. 5. 6. 7. 8. 9. 10. 11. 12. 12. 10. 11. 12. 12. 10. 11. 12. 12. 10. 11. 12. 12. 10. 11. 12. 12. 12. 10. 11. 12. 12. 12. 12. 12. 12. 12. 12. 12	Duke Wake Forest Virginia Maryland Clemson Georgia Tech Miami 8 @Chapel Hill, NC Florida State Boston College Wake Forest Duke Virginia North Carolina Virginia Tech Clemson Maryland NC State Georgia Tech Miami 9 @Cary, NC Florida State Duke Virginia NC State North Carolina Boston College Maryland Wake Forest	123 127 160 236 257 390 27 106 112 124 124 124 137 150 236 262 289 392 37 71 84 109 137 144 192 204
6. 7. 8. 9. 10. 11. 2. 3. 4. 5. 6. 7. 8. 9. 10. 11. 2. 3. 4. 5. 6. 7. 8. 9. 10. 11. 2. 3. 4. 5. 6. 7. 8. 9. 10. 11. 12. 3. 4. 5. 6. 7. 8. 9. 10. 11. 12. 3. 4. 5. 6. 7. 8. 9. 10. 11. 12. 3. 4. 5. 6. 7. 8. 9. 10. 11. 12. 3. 4. 5. 6. 7. 8. 9. 10. 11. 12. 3. 4. 5. 6. 7. 8. 9. 10. 11. 12. 12. 10. 11. 12. 12. 10. 11. 12. 12. 10. 11. 12. 12. 10. 11. 12. 12. 12. 10. 11. 12. 12. 12. 10. 11. 12. 12. 12. 10. 11. 12. 12. 10. 11. 12. 12. 12. 10. 11. 12. 12. 12. 12. 12. 12. 12. 12. 12	Duke Wake Forest Virginia Maryland Clemson Georgia Tech Miami 8 @Chapel Hill, NC Florida State Boston College Wake Forest Duke Virginia North Carolina Virginia Tech Clemson Maryland NC State Georgia Tech Miami 9 @Cary, NC Florida State Duke Virginia NC State Duke Virginia NC State North Carolina Boston College Maryland Wake Forest Clemson	123 127 160 236 257 390 27 106 112 124 124 124 137 150 236 262 289 392 37 71 84 109 137 144 192 204 221
6. 7. 8. 9. 10. 11. 12. 3. 4. 5. 6. 7. 8. 9. 10. 11. 12. 200 1. 2. 3. 4. 5. 6. 7. 8. 9. 10. 11. 12. 3. 4. 5. 6. 7. 8. 9. 10. 11. 12. 3. 4. 5. 6. 7. 8. 9. 10. 11. 12. 3. 4. 5. 6. 7. 8. 9. 10. 11. 12. 3. 4. 5. 6. 7. 8. 9. 10. 11. 12. 3. 4. 5. 6. 7. 8. 9. 10. 11. 12. 12. 12. 12. 12. 12. 12. 12. 12	Duke Wake Forest Virginia Maryland Clemson Georgia Tech Miami 8 @Chapel Hill, NC Florida State Boston College Wake Forest Duke Virginia North Carolina Virginia Tech Clemson Maryland NC State Georgia Tech Miami 9 @Cary, NC Florida State Duke Virginia NC State North Carolina Boston College Maryland Wake Forest Clemson Virginia Tech	123 127 160 236 257 390 27 106 112 124 124 124 137 150 236 289 392 37 71 84 109 137 144 192 204 221 284
6. 7. 8. 9. 10. 11. 12. 3. 4. 5. 6. 7. 8. 9. 10. 11. 12. 200 1. 2. 3. 4. 5. 6. 7. 8. 9. 10. 11. 12. 3. 4. 5. 6. 7. 8. 9. 10. 11. 12. 3. 4. 5. 6. 7. 8. 9. 10. 11. 12. 3. 4. 5. 6. 7. 8. 9. 10. 11. 12. 3. 4. 5. 6. 7. 8. 9. 10. 11. 12. 3. 4. 5. 6. 7. 8. 9. 10. 11. 12. 12. 12. 12. 12. 12. 12. 12. 12	Duke Wake Forest Virginia Maryland Clemson Georgia Tech Miami 8 @Chapel Hill, NC Florida State Boston College Wake Forest Duke Virginia North Carolina Virginia Tech Clemson Maryland NC State Georgia Tech Miami 9 @Cary, NC Florida State Duke Virginia NC State Duke Virginia NC State North Carolina Boston College Maryland Wake Forest Clemson	123 127 160 236 257 390 27 106 112 124 124 124 137 150 236 262 289 392 37 71 84 109 137 144 192 204 221
6. 7. 8. 9. 10. 11. 12. 3. 4. 5. 6. 7. 8. 9. 10. 11. 12. 200 1. 2. 3. 4. 5. 6. 7. 8. 9. 10. 11. 12. 3. 4. 5. 6. 7. 8. 9. 10. 11. 12. 3. 4. 5. 6. 7. 8. 9. 10. 11. 12. 3. 4. 5. 6. 7. 8. 9. 10. 11. 12. 3. 4. 5. 6. 7. 8. 9. 10. 11. 12. 3. 4. 5. 6. 7. 8. 9. 10. 11. 12. 3. 4. 5. 6. 7. 8. 9. 10. 11. 12. 3. 4. 5. 6. 7. 8. 9. 10. 11. 12. 12. 12. 12. 12. 12. 12. 12. 10. 11. 12. 12. 12. 12. 12. 12. 12. 12. 12	Duke Wake Forest Virginia Maryland Clemson Georgia Tech Miami 8 @Chapel Hill, NC Florida State Boston College Wake Forest Duke Virginia North Carolina Virginia Tech Clemson Maryland NC State Georgia Tech Miami 9 @Cary, NC Florida State Duke Virginia NC State North Carolina Boston College Maryland Wake Forest Clemson Virginia Tech Georgia Tech Georgia Tech Georgia Tech	123 127 160 236 257 390 27 106 112 124 124 124 137 150 236 262 289 392 37 71 84 109 137 144 192 204 221 284 312
6. 7. 8. 9. 10. 11. 12. 3. 4. 5. 6. 7. 8. 9. 10. 11. 12. 200 1. 2. 3. 4. 5. 6. 7. 8. 9. 10. 11. 12. 3. 4. 5. 6. 7. 8. 9. 10. 11. 12. 3. 4. 5. 6. 7. 8. 9. 10. 11. 12. 3. 4. 5. 6. 7. 8. 9. 10. 11. 12. 3. 4. 5. 6. 7. 8. 9. 10. 11. 12. 3. 4. 5. 6. 7. 8. 9. 10. 11. 12. 3. 4. 5. 6. 7. 8. 9. 10. 11. 12. 3. 4. 5. 6. 7. 8. 9. 10. 11. 12. 12. 12. 12. 12. 12. 12. 12. 10. 11. 12. 12. 12. 12. 12. 12. 12. 12. 12	Duke Wake Forest Virginia Maryland Clemson Georgia Tech Miami 8 @Chapel Hill, NC Florida State Boston College Wake Forest Duke Virginia North Carolina Virginia Tech Clemson Maryland NC State Georgia Tech Miami 9 @Cary, NC Florida State Duke Virginia NC State North Carolina Boston College Maryland Wake Forest Clemson Virginia Tech	123 127 160 236 257 390 27 106 112 124 124 124 137 150 236 289 392 37 71 84 109 137 144 192 204 221 284

	COUILO	
	10 @Boston, MA	
1.	Florida State	52
2.	Virginia	75
3.	Duke	99
4.	Boston College North Carolina	100
э. 6.	North Carolina NC State	123 137
0. 7.	Wake Forest	206
7. 8.		200
9.	Clemson	208
). Maryland	311
11		315
	2. Miami	353
	11 @Clemson, SC	
	Florida State	20
2.	Boston College	79
3.	Virginia	113
	NC State	113
5. 6.	North Carolina Clemson	118 159
0. 7.		161
7. 8.	Virginia Tech	180
9.	Maryland	258
). Wake Forest	264
	. Georgia Tech	328
12	2. Miami	369
	12 @Blacksburg, VA	
1.	Florida State	35
2.		67
	Boston College	82
4.	NC State	86
5.		152
6.		170
7. 8.	Clemson Wake Forest	191 222
о. 9.	Georgia Tech	258
). Virginia Tech	260
11	. Maryland	296
	2. Miami	350
	13 @Kernersville, NC	
1.	Florida State	52
2.	Virginia	65
3.	Syracuse	108
4.	Notre Dame	124
5.	Duke	130
6.	Boston College	151
7.	NC State	183
8.	Virginia Tech	188
9.	North Carolina). Wake Forest	204 246
11	. Clemson	336
	2. Georgia Tech	389
	B. Pitt	399
	. Maryland	404
	5. Miami	447
	14 @Charlottesville, VA	
1.	North Carolina	57
2.	Florida State	99
3.		109
4.	NC State	119
5.	Notre Dame	132
6.		161
7.	-	162
8. 9.	Syracuse Wake Forest	162 233
	Wake Forest). Duke	233 276
	. Georgia Tech	289
12	2. Louisville	200
13	B. Clemson	369


14. Pitt	388
15. Miami 2015 @Tallahassee, FL	505
1. Virginia	71
2. NC State	75
3. Notre Dame	96
 Syracuse North Carolina 	141 150
6. Boston College	159
 Boston College Florida State 	172
 8. Virginia Tech 9. Pitt 	213 241
10. Clemson	241
11. Duke	275
12. Wake Forest	290
13. Louisville 14. Georgia Tech	312 407
15. Miami	450
2016 - @Cary, NC	
 NC State Notre Dame 	53 74
2. Notre Dame	74 153
 Virginia Tech Louisville 	157
5. Syracuse	184
6. Clemson	207
 Pitt Wake Forest 	207 207
9. Florida State	213
10. Virginia	220
11. Duke 12. Boston College	245 247
13. North Carolina	299
14. Georgia Tech	347
15. Miami	446
2017 @Louisville, KY 1. NC State	43
2. Louisville	109
3. Virginia Tech	129
 Syracuse Wake Forest 	134 166
6. Notre Dame	175
7. Duke	180
 Virginia Florida State 	182
9. Florida State 10. Pitt	210 210
11. North Carolina	244
12. Georgia Tech	258
13. Boston College 14. Clemson	348 378
15. Miami	461
2018 @Boston, MA	
1. NC State	67
 Notre Dame Syracuse 	68 83
4. Florida State	128
5. Virginia Tech	161
 Duke Georgia Tech 	179 184
 Georgia Tech Wake Forest 	184 195
9. Virginia	230
10. Boston College	291
11. Clemson 12. North Carolina	294 294
13. Pitt	320
14. Louisville	324
15. Miami	497
2019 @Blacksburg, VA 1. NC State	64
2. Florida State	76
1	

 Notre Dame Virginia Tech Syracuse Wake Forest Boston College North Carolina Duke Georgia Tech Virginia Louisville Clemson Pitt Miami 2020 @Cary, N.C. NC State Georgia Tech Florida State Duke North Carolina Syracuse Boston College Wake Forest Virginia Syracuse Boston College Wake Forest Virginia Tech Louisville Clemson Pitt 	116 146 154 158 159 196 202 238 276 314 352 410 493 47 99 91 114 116 205 237 261 287 292 303 320 406 457
by school NC State25	
)-1
Florida State~	6
Florida State~ North Carolina	. . 6 .4
Florida State~ North Carolina Virginia Duke	6 .4 .3 2
Florida State~ North Carolina Virginia Duke Clemson	6 .4 .3 2 .1
Florida State~ North Carolina Virginia Duke Clemson Wake Forest0 Championships	6 .4 .3 2 .1
Florida State~ North Carolina Virginia Duke Clemson Wake Forest0 Championships by coach	6 .4 .3 .2 .1 -1
Florida State~ North Carolina Virginia Duke Clemson Wake Forest Championships by coach Rollie Geiger, NCS.	 6 .4 .3 .2 .1 -1
Florida State~ North Carolina Uirginia Duke Clemson Wake Forest Championships by coach Rollie Geiger, NCS. Karen Harvey, FSU Laurie Henes, NCS.	6 .4 .3 .2 .1 -1 19-1 ~ 5
Florida State~ North Carolina Uirginia Duke Clemson Wake Forest Championships by coach Rollie Geiger, NCS. Karen Harvey, FSU Laurie Henes, NCS. Kevin Jermyn, DU	6 .4 .3 .2 .1 -1 19-1 ~6 5 2
Florida State~ North Carolina Uirginia Duke Clemson Wake Forest Championships by coach Rollie Geiger, NCS. Karen Harvey, FSU Laurie Henes, NCS. Kevin Jermyn, DU Michael Whittlesey, NC	6 .4 .3 .2 .1 -1 19-1 ~6 2 2
Florida State~ North Carolina Uirginia Duke Clemson Wake Forest Championships by coach Rollie Geiger, NCS. Karen Harvey, FSU Laurie Henes, NCS. Kevin Jermyn, DU Michael Whittlesey, NC Wayne Coffman Russ Combs, NCS.	6 .4 .3 .2 .1 -1 -1 -1 -1 -1 -1 -1 -1 -1 -1 -1 -1 -1
Florida State~ North Carolina Uirginia Duke Clemson Wake Forest Championships by coach Rollie Geiger, NCS. Karen Harvey, FSU Laurie Henes, NCS. Kevin Jermyn, DU Michael Whittlesey, NC Wayne Coffman Russ Combs, NCS Joan Nesbit, NCS	6 .4 .3 .2 .1 -1 -1 -1 -1 -1 -1 -1 -1 -1 -1 -1 -1 -1
Florida State~ North Carolina Uirginia Duke Clemson Wake Forest Championships by coach Rollie Geiger, NCS. Karen Harvey, FSU Laurie Henes, NCS. Kevin Jermyn, DU Michael Whittlesey, NC Wayne Coffman Russ Combs, NCS Joan Nesbit, NCS Mark VanAlstyne, N	6 .4 .3 .2 .1 -1 -1 -1 -1 -1 -1 -1 -1 -1 -1 -1 -1 -1
Florida State~ North Carolina Uirginia Duke Clemson Wake Forest Championships by coach Rollie Geiger, NCS. Karen Harvey, FSU Laurie Henes, NCS. Kevin Jermyn, DU Michael Whittlesey, NC Wayne Coffman Russ Combs, NCS Joan Nesbit, NCS Mark VanAlstyne, N Todd Morgan, VA Martin Smith, VA	6 .4 .3 .2 .1 -1 19-1 ~6 5 2 1 1 C.1 1
Florida State~ North Carolina Uirginia Duke Clemson Wake Forest Championships by coach Rollie Geiger, NCS. Karen Harvey, FSU Laurie Henes, NCS. Kevin Jermyn, DU Michael Whittlesey, NC Wayne Coffman Russ Combs, NCS Joan Nesbit, NCS Mark VanAlstyne, N	6 .4 .3 .2 .1 -1 19-1 ~6 2 2 2 2 1 1 C1 1 1
Florida State~ North Carolina Uirginia Duke Clemson Wake Forest Championships by coach Rollie Geiger, NCS. Karen Harvey, FSU Laurie Henes, NCS. Kevin Jermyn, DU Michael Whittlesey, NC Wayne Coffman Joan Nesbit, NCS Joan Nesbit, NCS Markt VanAlstyne, N Todd Morgan, VA Martin Smith, VA John Vasvary, VA Annie Bennett, WF	6 .4 .3 .2 .1 -1 -1 19-1 ~6 5 2 2 1 C. 1 1 1 1 1
Florida State~ North Carolina Uirginia Duke Clemson Wake Forest Championships by coach Rollie Geiger, NCS. Karen Harvey, FSU Laurie Henes, NCS. Kevin Jermyn, DU Michael Whittlesey, NC Wayne Coffman Russ Combs, NCS Joan Nesbit, NCS Joan Nesbit, NCS Markt VanAlstyne, N Todd Morgan, VA Annie Bennett, WF ~ - vacated by NCA/	6 .4 .3 .2 .1 -1 -1 -1 -1 -1 -1 -1 -1 -1 -1 -1 -1 -1
Florida State~ North Carolina Uirginia Duke Clemson Wake Forest Championships by coach Rollie Geiger, NCS. Karen Harvey, FSU Laurie Henes, NCS. Kevin Jermyn, DU Michael Whittlesey, NC Wayne Coffman Russ Combs, NCS Joan Nesbit, NCS Joan Nesbit, NCS Markt VanAlstyne, N Todd Morgan, VA Martin Smith, VA John Vasvary, VA Annie Bennett, WF	6 .4 .3 .2 .1 -1 -1 -1 -1 -1 -1 -1 -1 -1 -1 -1 -1 -1
Florida State~ North Carolina Uirginia Duke Clemson Wake Forest Championships by coach Rollie Geiger, NCS. Karen Harvey, FSU Laurie Henes, NCS. Kevin Jermyn, DU Michael Whittlesey, NC Wayne Coffman Russ Combs, NCS Joan Nesbit, NCS Joan Nesbit, NCS Markt VanAlstyne, N Todd Morgan, VA Annie Bennett, WF ~ - vacated by NCA/	6 .4 .3 .2 .1 -1 -1 -1 -1 -1 -1 -1 -1 -1 -1 -1 -1 -1
Florida State~ North Carolina Uirginia Duke Clemson Wake Forest Championships by coach Rollie Geiger, NCS. Karen Harvey, FSU Laurie Henes, NCS. Kevin Jermyn, DU Michael Whittlesey, NC Wayne Coffman Russ Combs, NCS Joan Nesbit, NCS Joan Nesbit, NCS Markt VanAlstyne, N Todd Morgan, VA Annie Bennett, WF ~ - vacated by NCA/	6 .4 .3 .2 .1 -1 -1 -1 -1 -1 -1 -1 -1 -1 -1 -1 -1 -1

Women's South Region History

NCAA South Region Finishes

2000	1. South Florida (71)5. Florida State (134)
2001	1. Georgia Tech (54) 3. Florida State (113)
2002	1. Tennessee (72) 2. Florida State (74)
2003	1. Tennessee (71) 2. Florida State (93)
2004	1. Tennessee (78) 4. Florida State (176)
2005	1. Tennessee (76) 3. Florida State (118)
2006	1. Georgia (35) 4. Florida State (84)
2007	1. Florida State (40) 2. Georgia (75)*
2008	1. Florida State (41) 2. Florida (64)
2009	1. Florida (33) 2. Florida State (54)
2010	1. Florida State (24) 2. Florida (67)
2011	1. Florida State (34) 2. Vanderbilt (54)
2012	1. Florida State (27) 2. Vanderbilt (54)
2013	1. Florida State (35) 2. Vanderbilt (116)
2014	1. Vanderbilt (52)2. Florida State (53)
2015	1. Vanderbilt (65)4. Florida State (139)
2016	1. Mississippi State (66)7. Florida State (208
2017	1. Mississippi (59)4. Florida State (129)
2018	1. Florida State (60)2. Florida (64)
2019	1. Florida State (42)2. Mississippi (100)



FSU won its second consecutive and eighth all-time South Region title at home in 2019.

All-Region Selections

2000 Brooke Bastien Katie Jeffrey 2001 Vicky Gill Natalie Hughes Katie Jeffrey 2002 Vicky Gill* Natalie Hughes Misty Harper Allisón Lind 2003 Vicky Gill Natalie Hughes Anne Clinton Helen Hofstede 2004 Laura Bowerman Natalie Hughes 2005 Laura Bowerman Abi Wilshire 2006 Susan Kuijken* Jessica Crate Amy Huss Abi Wilshire 2007 Susan Kuijken* Hannah England Kirsten Hagen Audrey Hand Pilar McShine Barbara Parker Lydia Willemse 2008 Kacey Gibson Susan Kuijken Pilar McShine Linzi Snow Lydia Willemse Christina Woytalewicz 2009 Pasca Cheruivot

Jennifer Dunn

Pilar McShine Jessica Parry Amanda Winslow 2010 Pasca Cheruivot Pilar McShine Jessica Parry Jennifer Dunn Hannah Brooks Amanda Winslow Astrid Leutert 2011 Amanda Winslow* Hannah Brooks Violah Lagat Collen Quigley Kayleigh Tyerman Aubree Worden Jessica Parry 2012 Violah Lagat* Colleen Quialev Amanda Winslow Kayleigh Tyerman Georgia Peel Jessica Parry Jennifer Dunn 2013 Colleen Quigley* Hannah Walker Linden Hall Pippa Woolven Carly Thomas 2014 Colleen Quigley* Pippa Woolven Linden Hall **Bridget Blake** Chelsi Woodruff 2015 Carmela Cardama Baez **Bridget Blake** Christine Griggs 2016 Carmela Cardama Baez 2017

Jodie Judd Emily Edwards **2018** Militsa Mircheva* Elizabeth Funderburk Maudie Skyring Megan Mooney Jodie Judd **2019** Maudie Skyring Elizabeth Funderburk Addi Coggins Jodie Judd Lauren Ryan Rebecca Clark

* - NCAA South Region champion

Multiple	All-Region	Selec
tions	•	




NCAA South Region Athlete of the Year

2002 Vicky Gill
2003 Vicky Gill
2006 Susan Kuijken
2007 Susan Kuijken
2011 Amanda Winslow
2012 Violah Legat
2013 Colleen Quigley
2014 Colleen Quigley
2018 Militsa Mircheva
NCAA South Region Coach of the Year
2007 Karen Harvey
2008 Karen Harvey
2010 Karen Harvey

- 2012 Karen Harvey
- 2013 Karen Harvey
- 2018 Kelly Philips
- 2019 Kelly Philips

Metro Conference History

Men's	s All-Metro		
1976	Donnie Cook		
	Ron Montgomery		
1977	Donnie Cook		
1978	Herb Wills*		
	Tom Herron		
	John Hodge		
	Doug Overfelt		
1979	Doug Overfelt		
1010	Marc Trigg		
	Marc Trigg John Hodge		
	Herb Wills		
	Tom Herron		
1980	Larry Greene*		
1900	Herb Wills		
	Brett Hoffman		
	John Hodge		
1001	Marc Trigg		
1981	Herb Wills*		
	Larry Greene		
	Marc Trigg		
	Doug Overfelt		
	Ron Treadway		
	Phillip Rolle		
	Scott Taylor		
1982	Phillip Rolle*		
	Ron Treadway		
	Paul Waldron		
	Richard Lewis		
	Robert Shackleford		
1983	Gregg Doss		
	Paul Waldron		
1984	Greg Doss		
1001	Jeff Muth		
1985	Matt Farnen		
1986	Jacob Hosely		
1500	David Keen		
1987	David Keen		
1988	David Keen		
1989	David Keen		
1909	Allen Williams		
	Jason Frank		
1000	Andy Penick		
1990	Jason Frank		
	Matthew Dobson		
	Rob Circelli		
* - Metro Individual Champion			



At right: Herb Wills won the first of his two Metro Conference cross country titles as a

freshman in 1978,



FSU's 1978 men's team won the first of three Metro Conference cross country titles under coach John Brogle.

Men's Metro Championship Results

1976 - @St. Louis, MO		1980 - @St. Louis, MO		7. Louisville	153	3. Cincinnati	87
1. Memphis State	43	1. Virginia Tech	30	8. Tulane	164	Florida State	92
2. Georgia Tech	65	2. Florida State	38	1984 - @Tallahassee, FL		South Carolina	93
3. Cincinnati	73	3. Memphis State	86	1. Virginia Tech	25	Southern Miss	155
Florida State	78	4. Cincinnati	101	2. Florida State	94	Memphis State	170
5. Georgia Tech	79	5. Louisville	154	3. Louisville	112	1988 - @Hattiesburg, MS	
6. Louisville	173	6. Tulane	185	4. Memphis State	116	1. Virginia Tech	33
1977 @Cincinnati, OH		Saint Louis	NTS	5. South Carolina	118	2. South Carolina	83
1. Saint Louis	38	1981 - @New Orleans, LA		6. Tulane	130	3. Florida State	85
2. Cincinnati	59	1. Virginia Tech	24	7. Cincinnati	140	4. Cincinnati	115
3. Memphis State	71	2. Florida State	31	8. Southern Miss	156	5. Southern Miss	117
4. Florida State	78	3. Cincinnati	97	1985 - @Louisville, KY		Louisville	123
5. Georgia Tech	99	4. Memphis State	119	1. Virginia Tech	38	7. Memphis	139
6. Louisville	142	5. Louisville	124	2. Cincinnati	71	1989 - @Blacksburg, VA	
1978 @Tallahassee, FL		6. Tulane	169	3. Memphis State	98	1. Virginia Tech	22
1. Florida State	43	1982 @Blacksburg, VA		4. South Carolina	99	2. Florida State	55
2. Saint Louis	55	1. Florida State	37	5. Louisville	101	3. South Carolina	98
3. Virginia Tech	58	2. Virginia Tech	41	Florida State	110	4. Cincinnati	101
4. Cincinnati	90	3. Cincinnati	75	Southern Miss	165	5. Memphis	128
5. Memphis State	92	4. Memphis State	91	1986 - @Memphis, TN		6. Tulane	133
6. Louisville	157	5. Louisville	124	1. Virginia Tech	39	7. Louisville	162
7. Tulane	218	6. Tulane	155	2. South Carolina	55	8. Southern Miss	226
1979 @Memphis, TN		7. Southern Miss	170	3. Cincinnati	72	1990 - @Cincinnati, OH	
1. Florida State	39	1983 @Cincinnati, OH		4. Florida State	102	1. Virginia Tech	24
2. Virginia Tech	51	1. Virginia Tech	42	5. Louisville	115	2. Florida State	64
3. Memphis State	54	2. South Carolina	93	6. Memphis State	120	3. South Carolina	79
4. Cincinnati	98	3. Cincinnati	97	7. Southern Miss	127	4. Louisville	123
5. Saint Louis	140	4. Florida State	105	1987 - @Columbia, SC		5. Cincinnati	139
6. Louisville	152	5. Memphis State	111	1. Virginia Tech	31	6. Memphis	145
7. Tulane	196	6. Southern Miss	135	2. Louisville	74	7. Tulane	182
				2. 200/07/110	. 4	I	

Women's All-Metro

Women's Metro Results

helping the Noles	Women's	Metro Kes	ults	Women's All-Metro
to their first team title. His second title came as a senior in 1981.	4 Minaria Talah 00	1988 @Hattiesburg, MS1.South Carolina412.Florida State463.Virginia Tech724.Cincinnati1125.Memphis State1126.Louisville1187.Southern Miss1841989 @Blacksburg, VA1.South Carolina392.Florida State543.Virginia Tech624.Louisville815.Cincinnati1366.Tulane1587.Memphis State1998.Southern Miss225	1990 @Cincinnati, 0H1. South Carolina262. Louisville523. Virginia Tech754. Florida State835. Cincinnati1456. Tulane1847. Memphis State1888. Southern Miss226	 1985 Brenda Moore* Barbara Matthews Colleen O'Reilly Sue Pockell 1986 Carrie Boyd Barbara Matthews Adrienne Politiowitz Sharon Farrall Colleen O'Reilly 1987 Carrie Boyd Michelle Farrall 1988 Carrie Boyd Michelle Farrall Colleen O'Reilly 1989 Carrie Boyd* Michelle Farrall Colleen O'Reilly 1989 Carrie Boyd* Michelle Farrall 1989 Carrie Boyd* Michelle Farrall 1989 Carrie Boyd* 1989 Carrie Boyd* 1989 Carrie Boyd* 1990 Tracy Howze * - Metro Individual Champion

Academic Honors

Men

2005 Tom Lancashire Andrew Lemoncello Phil Nicholls

2006

Tom Lancashire Andrew Lemoncello

2007

Mark Buckingham Matt Leeder Daniel Roberts

2008

Matt Leeder Jason Lakritz

2009 Matt Leeder

Michael Fout 2010

Michael Fout David Forrester

2011 Michael Fout

Seth Proctor

Seth Proctor Paul Lagno

Jakub Zivec 2013 Kevin Johnson

Jakub Zivec

2014 Antony Taylor

Otniel Teixeira Tyler Udland

2015

Bryce Kelley Stanley Linton

2016 Bryce Kelley

Steven Cross

David Barney Stanley Linton

Istvan Szogi 2018

Steven Cross Caleb Pottorff Istvan Szogi

2019

Steven Cross Kasey Knevelbaard Caleb Pottorff Paul Stafford

Women 2005

Laura Bowerman Abi Wilshire 2006

Amv Huss

Abi Wilshire 2007 Hannah England Kirsten Hagen Susan Kuijken Lydia Willemse

2008 Lydia Willemse Lesley Van Miert 2009 Susan Kuiiken Pasca Cheruiyot Jennifer Dunn Jessica Parrv Amanda Winslow 2010 Jennifer Dunn Pasca Cheruiyot Pilar McShine Jessica Parry Hannah Brooks Amanda Winslow 2011 Hannah Brooks Amanda Winslow Jessica Parry Colleen Quigley Kayleigh Tyerman Aubree Worden 2012 Jennifer Dunn Jessica Parry Colleen Quialev Kayleigh Tyerman Amanda Winslow 2013 Colleen Quigley Linden Hall Hannah Walker Pippa Woolven 2014 Colleen Quigley Linden Hall Pippa Woolven Georgia Peel 2015 Carmela Cardama Baez **Christine Griggs** Georgia Peel 2016 Carmela Cardama Baez Catherine Blanev 2017 Emily Edwards Jodie Judd Militsa Mircheva 2018 Flizabeth Funderburk Jodie Judd Militsa Mircheva Megan Mooney Maudie Skyring 2019 Addi Coggins Elizabeth Funderburk Jodie Judd Erin Phelps Lauren Ryan Maudie Skyring

2018


Florida State

3.14

2011

Florida State

3.33





Facilities



Mike Long Track



Our House: Home of Champions

Amidst the pines at the northernmost end of the campus' athletic facilities, sits picturesque Mike Long Track. Widely recognized as one of the best facilities in the South, the track remains in the same place it has called home since 1957, making it the longest-tenured home among current FSU athletic facilities.

There is nothing antique, however, about the facilities' amenities, which are befitting of the perennially powerful Florida State track & field program.

Prior to the start of the 2013 season, the 400-meter track and its runways were completely resurfaced with the next generation of the Hobart Texture Synthetic Surface; the same surface installed at Oregon's historic Hayward Field, home to the NCAA Championships and the US Olympic Trials.

The resurfacing came just five years after an 18,000-square foot expansion project, for

what is now called the McIntosh Building. Dedicated on Oct. 28, 2008, the Seminoles' two-story, 22,000-square foot home includes offices, conference rooms, room for support facilities and an expansive press box on the second floor.

Entering the building on the ground level, visitors step into an atrium which features a mural of some of the programs' all-time greats, as well as two large-screen TVs and trophy cases. The first floor also houses a state-of-the-art athletic training room, including a new hot/cold tub, training space, offices and all of the modern modalities needed to keep the Seminoles running, jumping and throwing. Athletes also have access to a lounge, which frequently serves as a study spot before and after practice.

In 2015, the first floor equipment room at the west end of the building was completely remodeled to meet the needs of a program which suits up more than 100 athletes each year between the men and women.







Mike Long Track



Among the many features within the McIntosh Building, are:

- Men's locker room with 50 full-length oak lockers
- · Women's locker room with 70 full-length oak lockers
- Student-athlete lounge that looks out over the track
- Medical preparation area with wet area, approximately 900 square feet

Six coaches' offices, a graduate assistant area, a conference room and a coaches' locker room on the second floor

• Existing building has been modified to have a press area/meet administration area (press box) on the second floor and a storage room and squad room and visiting medical area on the first floor

 Wireless Internet access in all areas and a two-story, vaulted entryway that display the rich tradition and history of the men's and women's track and field and cross country programs.

• All visitors to the track will enter through the Legends Plaza, erected to showcase the best and brightest of the programs' track & field history.

Mike Long Track's primary role is to serve as the training and competitive home to Seminoles, whose men won the 2006 and 2008 NCAA Championships, and whose women




have also claimed a pair of NCAA team titles. Each spring Florida State hosts as many as three events at its facility, kicking things off each March with the FSU Relays. That meet, which now includes an elite collegiate field as well as a high school meet drawing more than 2,000 athletes from multiple states, is one of the largest and most competitive in the South each year.


Named after FSU's first full-time head track & field head coach, the complex has attracted some of the top meets in the nation. Mike Long Track and the City of Tallahassee played host to the USA Track and Field National Junior Championships (1988), the AAU National Championships (1991), in addition to multiple local, regional and national competitions.

Florida State has also hosted the Atlantic Coast Conference Outdoor Track & Field Championships four times (1992, 2005, 2015, 2016). It was the host site for the 2008 NCAA East Regional Championships. Great Britain's Olympic team staged its training camp in Tallahassee and utilized the track prior to the 1996 Atlanta Games.

To this day it still serves as the training home for of national and world class athletes - many of them former Seminole greats - who are competing post-collegiately under the guidance of members of the FSU staff.



Mike Long Track



Mike Long Track & Field Records

Men's Records

100 Meters 200 Meters 400 Meters 800 Meters 1500 Meters 3000 Steeple 5000 Meters 10,000 Meters	Travis Padgett, Clemson Walter Dix, Florida State Christopher Bailey, Tennessee Mark Everett, unattached Andrew Bumbalough, Georgetown Brian Abshire, Auburn Barry Brown, Florida TC Jim Sapienza, Dartmouth	9.96 20.10 45.25 1:46.24 3:40.22 8:26.46 13:45.20 29:06.56
4x100m Relay	Florida	38.74
	(Ekevwo, Brown, Holloway, Clark)	
4x400m Relay	Georgia Tech	3:03.34
	(Krehnbrink, Hind, Bernard, Armour)	
110m Hurdles	Jason Richardson, South Carolina	13.21
400m Hurdles	Derrick Adkins, Georgia Tech	48.64
High Jump	Cameron Wright, unattached	2.30m/7-6
Long Jump	Larry Myricks, unattached	8.40/27-6.75
Triple Jump	Rafeeq Curry, unattached	17.23/56-6
Pole Vault	Jeff Bray, Florida State	5.65/18-6.5
Shot Put	Dorian Scott, unattached	21.45/70-4.5
Discus	Curtis Thompson, Mississippi State	81.03/265-10
Javelin	Nils Fischer, Auburn	73.69/241-9
Hammer	Hilmar Orn Jonsson, Virginia	71.52/234-7
Decathlon	Gary Armstrong, unattached	8,203 points
	-	

Women's Records

	00100		
100 Meters	Porscha Lucas, Texas A&M	11.20	2008
200 Meters	Shakima Wimbley, Miami	22.43	2015
400 Meters	Shakima Wimbley, Miami	50.84	2015
	Shana Cox, Penn State	50.84	2008
800 Meters	Joetta Clark, unattached	2:01.10	1996
1500 Meters	Megan Moye, NC State	4:11.91	2016
3000 Steeple	Danielle Winslow, Boston College	9:57.33	2016
5000 Meters	Breeda Dennehy, unattached	15:54.00	2001
10,000 Meters	Margo Malone, Syracuse	33:33.69	2015
4x100m Relay	Texas A&M	43.18	2008
	(Lucas, Facey, Adeoti, George)		
4x400m Relay	Penn State	3:28.92	2008
	(Blake, Barber, Hunter, Cox)		
100m Hurdles	Queen Harrison, Virginia Tech	12.70	2008
400m Hurdles	Kim Batten, Florida State	54.41	1996
High Jump	Chaunte Howard, Ga. Tech	1.95m/6-4.75	2005
Long Jump	Esmeralda Garcia, Florida State	6.57/21-6.75	1986
Triple Jump	Kim Williams, unattached	14.54/47-8.5	2021
Pole Vault	Lacy Janson, Nike	4.47/14-8	2010
Shot Put	Mariam Kevkhishvili, Florida	18.71/59-6	2010
Discus	Shadae Lawrence, unattached	62.87/206-3	2021
Javelin	Marie-Therese Obst, Georgia	61.26/201-0	2021
Hammer	Veronika Kanuchova, unattached	68.58/225-0	2016
Heptathlon	Xenia Rahn, North Carolina	6,057 points	2015

Left to right: With its own athletic training room and all of the necessary modalities in the McIntosh Building, FSU track & field and cross country athletes can easily be treated before or after practice. Fans entering Mike Long quickly recognize not only the beauty of the facility, but also the program's rich history as they stroll through brick-adorned plaza where record-holders, All-Americans, Hall of Fame inductees and national champions are properly recognized.





Apalachee Regional Park

The Noles Showcase Cross Country Home

Excitement abounds for NCAA Championships

It began with Leon County's green light for space utilization, a topographical map, and a couple of machete-wielding men with a passion for running and even bigger dreams back in 2008.

Fast forward to April 18, 2017; roughly nine years after the first machete was swung and eight years from the inaugural race at the Apalachee Regional Park Cross Country Course. On that date, the NCAA made dreams come true when the park was selected to host the 2021 NCAA Cross Country Championships.

"The NCAA Cross Country Championships are a true spectacle," said Bob Braman, the Florida State track & field and men's cross country coach. "There's not a better course in the country than Apalachee Regional Park to come out and experience the beauty and athleticism of our sport."

Braman is biased, but no one has a greater appreciation for the effort required to not only bring the course to new heights, but also deliver Tallahassee just its second NCAA Championship event in any sport. After all, he and Brian Corbin, from the Gulf Winds Track Club, were wielding those machetes after Leon County gave them approval – and financial support – to build one of the nation's elite cross country courses from a county-owned, 140-acre parcel that was once best-known as the Solid Waste Management facility just east of downtown.

Since 2009, Apalachee Regional Park – simply 'The ARP' to those in the running community – has been the Seminoles' home course and a staple in their training schedule. But it has been much more.

More than 30,000 athletes, ranging from elementary school-age to professionals, have raced on the beautifully manicured course, between the FSU Invitational, eight Florida High School state championship meets, five NCAA South Region Championships, the 2015 ACC Championships, 2016 AAU Cross Country National Championship, multiple USA Track & Field National Championships and a multitude of lower-key events.

"The positive economic impact to Tallahassee has been substantial," said Amanda Heidecker, director of sports for the Leon County Division of Tourism/Visit Tallahassee. "Since 2016, an estimated 66,000 runners,



FSU coach Bob Braman, left, and Brian Corbin - the -'The ARP' course desingers - flank Amanda Heidecker, director of sports for Leon County Division of Tourism.

coaches friends and families have attended events at Apalachee Regional Park. This translates directly to millions of dollars spent in Tallahassee at hotels, restaurants, shops and attractions."

According to Leon County Tourism and its Visit Tallahassee arm charged with bringing events to the facility, cross country tourism had netted more than \$20 million in direct spending over the first eight years of the facility. That's a healthy return on investment of the dollars pumped into the facility, which is maintained – and continues to evolve – by Leon County.

"Florida State Athletics and Leon County have worked together to build this world class course and their hard work, on and off the course, culminated in winning this bid," Braman said. "Getting these championships to Tallahassee has been a personal goal since we first laid it out...I knew we had something special and it's great that Leon County, Gulf Winds Track Club and FSU all shared that vision.

"Now I've gotta build a team that can be a contender on our home course."

While Braman and Corbin were the men who plotted and began carving the course from undeveloped land, their dreams would not have been possible were it not for the collaborative efforts of Leon County, Florida State University and the Gulf Winds Track Club, all of whom have provided physical and financial support.

"We would not have been able to do this without that partnership," said Leon County Administrator Vincent Long. "It also opened minds perfectly in everything we're trying to do in our community in the area of tourism. This is just a great fit and we're happy to be a part of it.

"One of the things that makes me most proud about this is I don't think this could have happened if there had been a year-long plan, or a consultant's study or 35-point plan. This happened because people could talk to each other and staff at the university and staff at the county were really able to look at what would work. We would have not had the level of expertise if we had gone out and created this facility ourselves."

From the moment it opened, Braman and others took to calling The ARP, "Florida's Cross Country Playground," and for good reason. The layout can accommodate any traditional racing distance from 3,000 to 10,000 meters. It features a blend of terrains, from spacious and tightly-mowed grass fields at the start to the crushed and packed shell trails – all of which meet or exceed NCAA Championship specifications - which wind through dense woods on the north side of the course, which borders Lower Lake Lafayette.

In all, the cross country course portion of the park covers approximately 125 dedicated acres, which makes it the showcase destination. Prior to the fall of 2019 the improvements included additional split-rail fencing, further defining the race course, and the expansion of spectator areas. And there is more to come in advance of the 2021 NCAA Championships.

"Upgrades began immediately following the 2019 season," Heidecker said. "The multi-million dollar master plan includes permanent structures with space for media and support staff, as well as an awards stage and enhanced communications.

"The goal is to position ARP as the premier cross country venue in the world - and that goal is attainable."

The course itself is already in a league of its own in terms of the racing surface.

From the huge, grassy meadow starting area, runners set off for a gap between huge Live Oak trees as the trail rolls along its downward start, before a gentle incline leads to a left bend. At this point, approximately 800 meters into the race, runners hook up with a 15-meter wide grass-sodded path, which winds through another meadow before the surface transitions to crushed and rolled shell and bends through a pine stand. Just beyond the mile mark runners will navigate a dip and a sharp return turn, moving through a heavily shaded hammock before descending to the lowest point on the course.

Over the next 800 meters the crushed shell trail parallels the lake's edge – bounded on the south side by fencing from where fans line up to cheer on the runners - until it bends to the left. In a span of 70 meters runners make a 40-foot climb – the equivalent of a four-story building - up what is commonly called "The Wall" before emerging at the meadow behind the starting line area.

The first or primary loop of the course, which measures nearly 3,000 meters, can be repeated to achieve the desired race distance. It can also be altered by accessing several additional smaller loops which branch off the main course and are identical in terms of running surface. That flexibility allows Florida State and Visit Tallahassee to lure state, regional and national-level events, including the USATF Junior Olympic Cross Country Nationals and USATF National and Junior National Cross Country Championships.

"Hosting world-class events is something that, until recently, would've only been a dream," Heidecker said. "Now they're a reality."

Those were exactly the kind of events Braman and Corbin had in mind between swings of the machete, and also the reason Leon County has been firmly behind the endeavor.

"We're over the moon excited," said Leigh Davis, Leon County's Director of Parks & Recreation, when asked about landing the NCAA Championships. "What a tribute to what we've been trying to build and what our staff has been doing out there; the vision, the heart and blood, sweat and tears...From my staffs' perspective it becomes a feather in their caps. They've all been part of the vision and made the investment. Seeing its growth from a four-foot wide trail to a national championship meet quality, just takes your breath away. They've taken personal pride in seeing it develop.

"And we wouldn't have done any of this without the board of county commissioners behind it and funding us."

Heidecker - a former Florida State runner - has been in lock-step with her alma mater through the presentation and bidding process, working alongside FSU's facilities and

Apalachee Regional Park



events and cross country staffs to put on the events hosted at Apalachee Regional Park.

"There's no doubt that teamwork builds champions," Heidecker said. "I am extremely proud of the partnership between FSU and Leon County, and it's one of the primary reasons for the success of Apalachee Regional Park"

While The ARP is the crown jewel, it's one of dozens of trails featured on the county's Trailahassee.com website, touting trails for running, hiking, biking and canoing/kayaking locally. Those trails play no small role in Florida State's ability to attract top distance talent, as the Noles have no shortage of places to train daily.

Yet there is something special about The ARP.

"Every local runner who has spent time on the Apalachee Regional Park course has a lot of pride in it - a sense of ownership - a feeling of, 'This is our course,'" said former Seminole All-American distance runner Herb Wills. "That includes the people who run on it as well as the ones who were out there with rakes and shovels the first year when it was being carved out of the jungle. We're so proud of it that we want to show it off. The NCAA Cross Country Championship is the one event that would best display our treasure to the world. That's why just about every time I was at a competition at the ARPXC, someone would ask me, 'Do you think the NCAA Championships will ever be here?' I'd have to say that I didn't know. Now I can say yes."

FSU Events at Oct. 2-3, 2020	t Apalachee Regional Park FSU Invitational			
Oct. 15, 2021	FSU Invite/Pre-Nationals			
Nov. 20, 202	NCAA Cross CountryChampionships			
	NCAA			

Apalachee Regional Park Cross Country Course Records

Male

Interio			
HS 5k	Sukhi Khosla, Leon	14:59.45	2013 FSU Invitational
College 8k	Connor Mantz, BYU	22:47.0	2021 FSU Invite/Pre-Nationals
College 10k	Gilbert Kigen, Alabama	29:49.50	2019 NCAA South Region
Open 10k	Shadrack Kipchirch, Nike	28:53	2019 USATF Championships
Female			
HS 5k	Valerie Lastra, Mater Academy	17:17.58	2018 FHSAA 3A State
College 5k	Colleen Quigley, FSU	16:55.53	2013 FSU Invitational
College 6k	Molly Seidel, Notre Dame	19:36.2	2015 ACC Championships
Open 6k	Colleen Quigley, Bowerman TC	19:31	2016 USATF Club Championships
Open 10k	Shelby Houlihan, Bowerman TC	32:47	2019 USATF Championships

Administration



RICHARD MCCULLOUGH University President



MICHAEL ALFORD Director of Athletics



CINDY HARTMANN Deputy Athletics Director for Administration



ROSS COBB Senior Associate Athletics Director/CFO



JIM CURRY Senior Associate Athletics Director

2021-22 **Florida State Board of Trustees**





Peter Collins Chair



Maximo **Alvarez**



Craig Mateer



Eric Chicken



Vivian de las **Cuevas-Diaz**



Jorge Gonzalez



Jim W. Henderson



Nastassia "Tazzy" **Janvier**



Kathryn

Ballard

Deborah Sargeant



Bob Sasser



John Thiel



Drew Weatherford





