### 2020-21 Florida State

Men's Tennis

**Record Book** 

# FLORIDA STATE® QUICK FACTS

	University Information	
Location		Tallahassee, Fla.
Founded		1851
SYMBOL		Seminoles
Colors		Garnet and Gold
Conforance		4۲,870 ΛΗρητίο Γοροτ
Affiliation		NCAA Nivisinn T
Interim Athletics Directo	or	David Coburn
Sport Oversight		Elliott Finebloom
	OTD T (	
Accietant AN/STN	SID Information	Elliatt Einahlaam
Men'e Tennie STD		Fllintt Finehloom
Phone Number		(85N) 445-6952
Email		efinebloom@fsu.edu
Twitter/Instagram		@FSU_MTennis
Facebook	www.fac	cebook.com/FSUMTennis
	Men's Tennis Information	
Head Coach	Men a Tennia Information	Dwavne Hultquist
Alma <u>Mater</u>		Penn State, '86
FSU Record		352-214/21 seasons
Career Record		520-262/29 seasons
Associate Coach		.Chris Doerr/2nd Season
Alma Mater		Mississippi St, '10
Volunteer Assistant Coac	ch <i>P</i>	xel Damiens/1st Season
Alma Mater	tions	Ual Poly, 18
Director or remins operar		Widili de Dollileliy
	<u>Facilities</u>	
Outdoor Courts	Scott	t Speicher Tennis Center
Capacity		
Address		
Indoor Courto		Tallanassee, FL 32306
Addroce		2566 Dottedamor Dd
Auu1655		Tallahassee, FL 32316
		- Tanana
51	<u>Program History</u>	
First Year of Program		1948
All-Time NCAA Record	ranga (ainas 1076)	1115-634-4 (.63/)
NCAA TOURNAMENT Appeal	rances (since 1976)I	23 (18 CONSECUTIVE) 19-22
ACC Tournament Record	J	10-23 25-29
Aco roamament necora.		LU LU
	Team Information	
2020 Overall Record	/r· · ı	11-4
2020 Conference Record	/Finish	
2018 ACC Tournament		Cancelled/CUVID-19
CU18 NUAA Tournament	10)	Lancelled/CUVIU-19
Tillal TTA Natikilly (Walcil	10]	C0

		<u>Schedule</u>	
Jan. 15	Tro		Tallahassee, Fla.
Jan. 17	UNT/M		Tallahassee, Fla.
Jan. 22	South Al	abama	Tallahassee, Fla.
Jan. 24	Geor	gia	Athens, Ga.
Jan. 31	Flori	da	Tallahassee, Fla.
Feb. 6	Furman/FAU/G	a. Southern	Tallahassee, Fla.
Feb. 12	Aubı	ırn	Tallahassee, Fla.
Feb. 13	Tula	ne	Tallahassee, Fla.
Feb. 19	Clems	on*	Tallahassee, Fla.
Feb. 21	Georgia	Tech*	Tallahassee, Fla.
Mar. 5	at Virg	inia*	Charlottesville, Va.
Mar. 7	at Virgini	a Tech*	Blacksburg, Va.
Mar. 12	at NC S	tate*	Raleigh, N.C.
Mar. 14	at Wake	Forest*	Winston-Salem, N.C.
Mar. 19	UC	F	Tallahassee, Fla.
Mar. 26	Notre D	ame*	Tallahassee, Fla.
Mar. 28	Louisv	ille*	Tallahassee, Fla.
Mar. 31	at Florida		Gainesville, Fla.
Apr. 7	Mia	Tallahassee, Fla.	
Apr. 9	Tennessee Tech/BC*		Tallahassee, Fla.
Apr. 16	at Duke		Durham, N.C.
Apr. 18	at UNC		Chapel Hill, N.C.
Apr. 21-25	ACC Championships		All Day
May 7-8	NCAA Regional (TBD)		All Day
May 14-15	Super Regional (TBD)		All Day
May 20-29	NCAA Final Site		All Day
	*AC	C Match	
		<u>C Standings</u>	
	(Season Cancel	<u>ed due to COVI</u>	<u>D-19)</u>
	ACC	Overall	<u>Final Nat'l Rank</u>
Miami	3-0	10-2	21
North Carolina	1-0	11-1	5
Wake Forest	1-0	12-3	13
NC State	1-0	11-3	
Florida State	2-1	11-4	28
Virginia	2-1 11-4		35
Louisville	2-1 9-6		
Notre Dame	2-1	6-7	
Duke	1-1	12-2	32
Georgia Tech	1-2	7-5	44
Clemson	0-3	7-6	
Virginia Tech	0-3	5-6	
Boston College	0-3	2-5	

### **2021 ROSTER**

NAME	YEAR	HGT	HOMETOWN/PREVIOUS SCHOOL
Sebastian Arcila	R-JR	5-11	Turjillo Alto, Puerto Rico/Ogburn Online School
John Bernard	FR	6-0	Naples, Fla./Florida Virtual School
Alex Knaff	R-SR	6-5	Luxembourg, Luxembourg/Sportlycee Luxembourg
Enzo Le Seguillon	R-JR	6-3	La Lavandou, France/Cned Rennes
Bryn Nahrung	R-SO	6-4	Brookfield, Queensland, Australia/Brisbane Boy's College
Andreja Petrovic	SO		Oslo, Norway/Univ. of North Dakota
Loris Pourroy	R-FR		Gap, France/Mouratoglou Tennis Academy
Mark Silagy	FR		Palm Beach Gardens, Fla./IMG Academy
Rana-Roop Singh Bhullar	R-SR	6-1	Oslo, Norway/NTG Baerum
Richard Thongoana	R-SO	5-11	Johannesburg, South Africa/St. Stithians College
Marcus Walters	R-SR		Nottingham, UK
Chase Wood	R-JR	5-11	Knoxville, Tenn./Ogburn Online School

### **COACHING STAFF**

Head Coach: Dwayne Hultquist (22nd Season)
Associate Coach: Christopher Doerr (2nd Season)
Volunteer Assistant Coach: Alex Damiens (1st Season)
Director of Operations: Monroe Donnelly (1st Season)





**Sebatian Arcila** SO Trujillo Alto, Puerto Rico



John Bernard FR Naples, Fla.



Alex Knaff R-SR Luxembourg, Luxembourg



Enzo Le Seguillon R-JR Le Lavandou, France



**Bryn Nahrung**R-SO
Brisbane, Queensland, Australia



Andreja Petrovic SO Oslo, Norway



Loris Pourry R-FR Gap, France



Maks Silagy FR Palm Beach Gardens, Fla.



Rana-Roop Singh Bhullar R-SO Oslo, Norway



**Richard Thongoana** R-SO Johannesburg, South Africa



Marcus Walters R-SR Nottingham, UK



Chase Wood R-JR Knoxville, Tenn.





Dwayne Hultquist Head Coach 22nd Season



Chris Doerr Associate Coach 2nd Season



Alex Damiens
Volunteer Assistant Coach
First Season

### **2020 SEASON STATISTICS**

### Record Overall: 11-4\*

ACC: 2-1 / Home: 8-0 / Away: 2-2 Neutral: 1-2 / vs. Ranked: 0-2

\*Season Canceled Due to COVID-19

				SINGL	.ES						
Player	Overall	Dual	Tour	ACC	1	2	3	4	5	6	vs. Ranked
Sebastian Arcila	12-7	7-4	5-3	1-1		2-1	3-2	2-1			1-2
Rana Roop Bhullar	19-9	10-2	8-7	2-0			5-0	2-1	3-0	3-1	1-1
Juan Martin Malif	7-5	3-2	4-3	0-0		3-2					0-0
Alex Knaff	7-3	7-3	0-0	0-1	7-3						2-1
Bryn Nahrung	0-7	0-0	0-7	0-0							0-7
Loris Pourroy	14-8	8-4	6-4	2-0		0-2	3-0	1-0	4-2		0-0
Enzo Le Seguillon	7-1	4-1	3-0	1-0					4-1		0-0
Richard Thongoana	4-6	2-1	2-5	0-0				1-0		1-1	0-0
Marcus Walters	3-6	3-6	0-0	0-1			1-3	2-3			0-1
Chase Wood	9-4	5-0	4-4	1-0						5-0	0-0
Totals	82-56	50-23	32-33	7-3	7-3	5-5	9-5	8-5	11-3	10-2	4-5
Percentage	.594	.685	.492	.700	.750	.500	.643	.615	.786	.833	.444

		D	OUBLES					
Team	Overall	Dual	Tour	ACC	1	2	3 v	s. Ranked
Martin Jalif/Poutty	3-3	1-2	2-1	0-0		1-2		0-0
Bhullar/Le Seguillon	2-1	0-0	2-1	0-0				0-0
Arcila/Pourroy	l-l	0-0	1-1	0-0				0-0
Nahrung/Thongoana	9-3	3-1	6-2	0-0		1-0	2-1	0-0
Arcila/ Martin Jalif	1-1	0-0	1-1	0-0				0-0
Pourroy/Wood	0-1	0-0	0-1	0-0				0-0
Arcila/Roop Bhullar	1-1	0-0	1-1	0-0				0-0
Arcila/Knaff	4-3	4-3	0-0	0-0	4-3			1-1
Roop Bhullar/Wood	0-1	0-1	0-0	0-0			0-1	0-0
Martin Jalif/Walters	1-0	1-0	0-0	0-0	1-0			0-0
Pourroy/Walters	0-2	0-2	0-0	0-0		0-2		0-0
Walters/Wood	0-1	0-1	0-0	0-0			0-1	0-0
Thongoana/Walters	0-1	0-1	0-0	0-0			0-1	0-0
Nahrung/Wood	0-1	0-1	0-0	0-0			0-1	0-0
Knaff/Pourroy	3-1	3-1	0-0	1-1	3-1			0-1
Nahrung/Walters	0-5	0-2	0-0	0-0		0-2		0-0
Roop Bhullar/Thongoana	4-1	4-1	0-0	2-1			4-1	0-0
Arcila/Walters	1-2	1-2	0-0	1-2		1-2		0-1
Totals	31-26	18-18	13-8	4-4	8-4	3-8	7-6	1-3
Percentage	.544	.500	.616	.500	.667	.273	.538	.250

### **ALL-TIME RECORD VS OPPONENTS**

### **VS. 2020 OPPONENTS**

	W	L	First	Last
Auburn	16	10	1953	5050
Boston College	15	0	1979	2018
Clemson	24	50	1962	5050
UCF	11	1	83	2017
Duke	14	30	1957	2018
Florida	55	58 ()	1) 1956	5050
FAU	16	0	1982	5050
Furman	37	3	1962	2014
Georgia	15	58 (J	1) 1950	2015

W	L	First	Last
37	30	1954	5050
29	5	1969	2010
6	0	1978	2018
21	0	1948	2014
19	51	1951	5050
12	34	1966	2018
11	1	1985	2014
26	3	1981	2018
6	10	1964	2018
	37 29 6 21 19 12 11 26	37 30 29 5 6 0 21 0 19 51 12 34 11 1 26 3	37 30 1954 29 5 1969 6 0 1978 21 0 1948 19 51 1951 12 34 1966 11 1 1985 26 3 1981

	W	L	First	Last
South Alabama	21	6	1979	5050
Tennessee Tech	6	1	1972	5050
Troy	10	0	1948	2016
Tulane	4	2 (1)	1964	1997
Virginia	14	27	1968	2018
Virginia Tech	9	8	1984	2018
Wake Forest	55	14	1972	2018

### **VS. ALL OTHER OPPONENTS**

<u>-</u>			
	W L	First	Last
Abraham Baldwin Ag. Coll.	9 0	1978	1991
Akron	1 0	1984	1984
Alabama	11 14	1961	2016
Alabama-Birmingham	7 2	1980	2013
Amherst	7 0	1960	1967
Anderson JC	3 0	1982	1984
Appalachian State	1 0	1979	1979
<u>Arizona</u>	0 1	2004	2004
Arizona State	0 2	1986	5005
Arkansas	0 2	1988	1991
Arkansas-Little Rock	1 1	1979	1986
Auburn-Montgomery	5 2	1983	1989
Austin-Peay	1 0	1983	1983
Ball State	1 0	2005	2005
Baylor	2 3	1970	2016
Belhaven	1 0	1987	1987
Bethune-Cookman		2013	2016
Birmingham Southern	0 1	1950	1950
Boise State	2 0	2010	2012
Brown University	10	2001	<u>2001</u>
<u>Buffalo</u>	1 0	2020	<u> 2020</u>
CSU-Long Beach	3 0	1984	1991
California	0 1	2013	2013
Calvin	3 0	1969	1976
Central Florida CC	4 N	1978	1981
Chapultepec Sport Club	0 1	1950	1950
Charleston	1 0	1949	1949
	3 0	1962	
Cincinnati			1978
The Citadel	5 0	1962	2018
College of Charleston	2 0	2015	2017
<u>Colorado</u>	0 1	1993	1993
<u>Columbia</u>	5 0	1963	1989
<u>Columbus</u>	8 0	1968	1973
Concordia	4 0	1951	1960
Cumberland (TN)	1 0	1973	1973
Dartmouth	1 0	2015	2015
Davidson	1 2	1950	1954
Denver	1 0	2015	2015
DePaul	4 0	1967	1990
Drake	2 0	2013	2018
East Carolina	1 0	1961	1961
East Tennessee State	1 0	2018	2018
	3 0		
Eastern Kentucky		1969	1975
Emory	15 1	1948	1985
Evansville	1 0	1984	1984
<u>Flagler</u>	12 3	1975	1998
Florida A&M	14 0	1970	5050
Florida International	14 3 (1)	1973	1999
Florida Gulf Coast	6 0	2013	2018
Florida JC	4 0	1983	1987
Florida Southern	15 3	1948	1961
Florida Tech	3 2	1973	1978
Fort Eustis	5 0	1963	1963
Fresno State	2 0	2005	2011
George Washington	10	2017	2017
Georgia-Savannah		1948	1948
Georgia State	14 1	1984	2017
<u>Hampton</u>	1 2	1976	1987

Hawaii		W	L	First	Last
Houston	Hawaii	4	0	2005	2018
Howard	Hope	3	0		1964
Howard	Houston	0	3	1969	1974
Illinois	Howard	5			
Illinois-Chicago	Huntingdon	1	1	1989	1989
Illinois State	Illinois	3	2	1970	2005
Illinois State	Illinois-Chicago	1	0	1980	1980
Jacksonville		1	0		
Jacksonville Navy	Indiana	6	8	1950	1987
Jacksonville Navy	Jacksonville	25	1	1959	2005
Jacksonville State (AL)   3 0   1953   2009		0	1		
Kalamazoo         15 1         1967         1988           Kansas         1 5         1976         1997           Kent State         1 0         1977         1977           Kentucky         6 3         1960         2005           Kenyon         1 0         1953         1953           Lamar Tech         0 1         1962         1962           Lander         1 0         1983         1983           Liberty         2 0         2016         2018           Louisiana Monroe         2 0         1979         1984           Louisiana Tech         0 1         1986         1986           Louisiana State         6 8         1953         2010           Louja (La.]         1 2         1951         1953           Manhattan         1 0         2007         2007           Maryland         23 2         1982         2012           McNeese State         2 2 (1)         1985         1990           Memphis (State)         2 0         1984         1991           Mischigan         4 4         1952         2015           Michigan State         5 3         1957         1969		3			
Kansas         1         5         1976         1997           Kent State         1         0         1977         1977           Kentucky         6         3         1960         2005           Kenyon         1         0         1953         1953           Lamar Tech         0         1         1962         1962           Lander         1         0         1983         1983           Liberty         2         0         2016         2018           Louisiana Monroe         2         0         1979         1984           Louisiana Tech         0         1         1986         1986           Louisiana State         6         8         1953         2010           Loyla (La.)         1         2         1951         1953           Manhattan         1         0         2007         2007           Maryland         23         2         1982         2012           McNeese State         2         2 (1)         1985         1990           Memphis (State)         2         0         1984         1991           Michigan         4         4         1952			ī		
Kent State         1         0         1977         1977           Kentucky         6         3         1960         2005           Kenyon         1         0         1953         1953           Lamar Tech         0         1         1962         1962           Lander         1         0         1983         1983           Liberty         2         0         2016         2018           Louisiana Monroe         2         0         1979         1984           Louisiana Tech         0         1         1986         1986           Louisiana State         6         8         1953         2010           Lovola (La.)         1         2         1951         1953           Manhattan         1         0         2007         2007           Maryland         23         2         1982         2012           McNeese State         2         2 (1)         1985         1990           Memphis (State)         2         0         1984         1991           Miami (Ohio)         1         0         1994         1994           Michigan State         5         3         19		1	5		
Kentucky         6         3         1960         2005           Kenyon         1         0         1953         1953           Lamar Tech         0         1         1962         1962           Lander         1         0         1983         1983           Liberty         2         0         2016         2018           Louisiana         12         10         1976         2020           Louisiana Monroe         2         0         1979         1984           Louisiana State         6         8         1953         2010           Loyola (La.)         1         2         1951         1953           Manhattan         1         0         2007         2007           Maryland         23         2         1982         2012           McNeese State         2         2 (1)         1985         1990           Memphis (State)         2         0         1984         1991           Michigan         4         4         1952         2015           Michigan State         5         3         1957         1969           Middle Georgia         2         0         1948<		ī			
Kenyon         1         0         1953         1953           Lamar Tech         0         1         1962         1962           Lander         1         0         1983         1983           Liberty         2         0         2016         2018           Louisiana         12         10         1976         2020           Louisiana Monroe         2         0         1978         1984           Louisiana Tech         0         1         1986         1986           Louisiana State         6         8         1953         2010           Loyola (La.)         1         2         1951         1953           Manhattan         1         0         2007         2007           Maryland         23         2         1982         2012           McNeese State         2         2 (1)         1985         1990           Memphis (State)         2         0         1984         1991           Miami (Ohio)         1         0         1994         1994           Michigan State         5         3         1957         1968           Middle Tennessee State         4         0					
Lamar Tech         0         1         1962         1962           Lander         1         0         1983         1983           Liberty         2         0         2016         2018           Louisiana         12         10         1976         2020           Louisiana Monroe         2         0         1979         1984           Louisiana Tech         0         1         1986         1986           Louisiana State         6         8         1953         2010           Loyola (La.)         1         2         1951         1953           Manhattan         1         0         2007         2007           Maryland         23         2         1982         2012           McNeese State         2         2 (1)         1985         1990           Memphis (State)         2         0         1984         1991           Miami (Ohio)         1         0         1994         1994           Michigan         4         4         1952         2015           Michigan State         5         3         1957         1969           Middle Tennessee State         4         0 <td></td> <td></td> <td></td> <td></td> <td></td>					
Lander					
Liberty         2         0         2016         2018           Louisiana         12         10         1976         2020           Louisiana Monroe         2         0         1979         1984           Louisiana Tech         0         1         1986         1986           Louisiana State         6         8         1953         2010           Loyola (La)         1         2         1951         1953           Manhattan         1         0         2007         2007           Maryland         23         2         1982         2012           McNeese State         2         2 (1)         1985         1990           Memphis (State)         2         0         1984         1991           Miami (Ohio)         1         0         1994         1994           Michigan         4         4         1952         2015           Middle Georgia         2         0         1948         1948           Middle Tennessee State         4         0         1970         1992           Millsaps         1         0         1949         1949           Mississippi         4         4<					
Louisiana         12 10         1976         2020           Louisiana Monroe         2 0         1979         1984           Louisiana Tech         0 1         1986         1986           Louisiana State         6 8         1953         2010           Loyola (La.)         1 2         1951         1953           Manhattan         1 0         2007         2007           Maryland         23 2         1982         2012           McNeese State         2 2 (1)         1985         1990           Memphis (State)         2 0         1984         1991           Miami (Ohio)         1 0         1994         1994           Michigan         4 4         1952         2015           Middle Georgia         2 0         1948         1948           Middle Georgia         2 0         1948         1948           Milsaps         1 0         1949         1949           Minesosta         4 0         1959         1973           Mississippi         4 4         1955         2009           Mississippi College         4 0         1949         1950           Mississippi State         11         19         19					
Louisiana Monroe         2         0         1979         1984           Louisiana Tech         0         1         1986         1986           Louisiana State         6         8         1953         2010           Loyola (La.)         1         2         1951         1953           Manhattan         1         0         2007         2007           Maryland         23         2         1982         2012           McNeese State         2         2 (1)         1985         1990           Memphis (State)         2         0         1984         1991           Mismin (Ohio)         1         0         1994         1994           Michigan State         5         3         1957         1968           Middle Georgia         2         0         1948         1948           Middle Tennessee State         4         0         1970         1992           Millsaps         1         0         1949         1949           Mississippi         4         0         1959         1973           Mississippi State         11         19         1958         2020           Murray State					
Louisiana Tech         0         1         1986         1986           Louisiana State         6         8         1953         2010           Loyola (La.)         1         2         1951         1953           Manhattan         1         0         2007         2007           Maryland         23         2         1982         2012           McNeese State         2         2 (1)         1985         1990           Memphis (State)         2         0         1984         1991           Miami (Ohio)         1         0         1994         1994           Michigan         4         4         1952         2015           Michigan State         5         3         1957         1969           Middle Georgia         2         0         1948         1948           Middle Tennessee State         4         0         1970         1992           Millsaps         1         0         1948         1948           Millsaps         1         0         1949         1949           Minnesota         4         0         1959         1973           Mississispipi College         4					
Louisiana State         6         8         1953         2010           Loyola (La.)         1         2         1951         1953           Manhattan         1         0         2007         2007           Maryland         23         2         1982         2012           McNeese State         2         2 (1)         1985         1990           Memphis (State)         2         0         1984         1991           Miami (Dhio)         1         0         1994         1994           Michigan         4         4         1952         2015           Michigan State         5         3         1957         1969           Middle Georgia         2         0         1948         1948           Middle Tennessee State         4         0         1970         1992           Millsaps         1         0         1949         1948           Minnesota         4         0         1970         1992           Mississisppi State         4         1955         2009           Mississisppi State         11         19         1958         2020           Murray State         5         0			_		
Loyola (La.)         1         2         1951         1953           Manhattan         1         0         2007         2007           Maryland         23         2         1982         2012           McNeese State         2         2 (1)         1985         1990           Memphis (State)         2         0         1984         1991           Miami (Ohio)         1         0         1994         1994           Michigan         4         4         1952         2015           Michigan State         5         3         1957         1969           Middle Georgia         2         0         1948         1948           Middle Tennessee State         4         0         1970         1992           Millsaps         1         0         1949         1949           Millsaps         1         0         1949         1949           Mississisppi         4         4         1955         2009           Mississippi State         11         19         1958         2020           Murray State         5         0         1957         1984           Navy         9         0					
Manhattan         1         0         2007         2007           Maryland         23         2         1982         2012           McNeese State         2         2 (1)         1985         1990           Memphis (State)         2         0         1984         1991           Miami (Ohio)         1         0         1994         1994           Michigan         4         4         1952         2015           Michigan State         5         3         1957         1969           Middle Georgia         2         0         1948         1948           Middle Tennessee State         4         0         1970         1992           Millsaps         1         0         1949         1948           Millsaps         1         0         1959         1973           Mississippi         4         4         1955         209           Mississippi College         4         0         1949         1950           Mississippi State         11         19         1958         2020           Murray State         5         0         1957         1984           Navy         9         0					
Maryland         23         2         1982         2012           McNeese State         2         2 (1)         1985         1990           Memphis (State)         2         0         1984         1991           Miami (Ohio)         1         0         1994         1994           Michigan         4         4         1952         2015           Michigan State         5         3         1957         1963           Middle Georgia         2         0         1948         1948           Middle Tennessee State         4         0         1970         1992           Millsaps         1         0         1949         1949           Minnesota         4         0         1959         1973           Mississippi         4         4         1955         2009           Mississippi College         4         0         1949         1950           Mississippi State         11         19         1958         2020           Murray State         5         0         1957         1984           Navy         9         0         1960         1966           New Mexico         2 <t< td=""><td></td><td></td><td></td><td></td><td></td></t<>					
McNeese State         2         2 (1)         1985         1990           Memphis (State)         2         0         1984         1991           Miami (Ohio)         1         0         1994         1994           Michigan         4         4         1952         2015           Michigan State         5         3         1957         1969           Middle Georgia         2         0         1948         1948           Middle Tennessee State         4         0         1970         1992           Millsaps         1         0         1949         1949           Minnesota         4         0         1959         1973           Mississispipi College         4         0         1959         1973           Mississispipi State         11         19         1958         2020           Murray State         5         0         1957         1984           Navy         9         0         1960         1966           Nebraska         4         1         1982         2014           New Mexico         2         0         1997         2000           New Orleans         4					
Memphis (State)         2         0         1984         1991           Miami (Ohio)         1         0         1994         1994           Michigan         4         4         1952         2015           Michigan State         5         3         1957         1969           Middle Georgia         2         0         1948         1948           Middle Tennessee State         4         0         1970         1992           Millsaps         1         0         1949         1949           Minnesota         4         0         1959         1973           Mississippi College         4         0         1949         1950           Mississippi State         11         19         1958         2020           Murray State         5         0         1957         1984           Navy         9         0         1960         1966           Neb Netraska         4         1         1982         2014           New Mexico         2         0         1997         2000           New Orleans         4         0         1979         2018           Nicholls State         1 <t< td=""><td></td><td></td><td></td><td></td><td></td></t<>					
Miami (Ohio)         1         0         1994         1994           Michigan         4         4         1952         2015           Michigan State         5         3         1957         1968           Middle Georgia         2         0         1948         1948           Middle Tennessee State         4         0         1970         1992           Millsaps         1         0         1949         1949           Millsaps         1         0         1949         1949           Minnesota         4         0         1959         1973           Mississippi         4         4         1955         2009           Mississisppi College         4         0         1949         1950           Mississisppi State         11         19         1958         2020           Murray State         5         0         1957         1984           Navy         9         0         1960         1966           Nebraska         4         1         1982         2014           New Mexico         2         0         1997         2000           New Orleans         4         0					
Michigan         4         4         1952         2015           Michigan State         5         3         1957         1969           Middle Georgia         2         0         1948         1948           Middle Tennessee State         4         0         1970         1992           Millsaps         1         0         1949         1949           Millsaps         1         0         1949         1949           Minnesota         4         0         1959         1973           Mississisppi         4         4         1955         2009           Mississisppi College         4         0         1949         1950           Mississisppi State         11         19         1958         2020           Murray State         5         0         1957         1984           Navy         9         0         1960         1966           Nebraska         4         1         1982         2014           New Mexico         2         0         1997         2018           Nicholls State         1         2         1979         1982           UNC-Wilmington         2         0 <td></td> <td></td> <td></td> <td></td> <td></td>					
Michigan State         5         3         1957         1968           Michigan State         2         0         1948         1948           Middle Georgia         2         0         1948         1948           Middle Tennessee State         4         0         1970         1992           Milsassissip         1         0         1949         1949           Mississippi         4         0         1959         1973           Mississippi College         4         0         1949         1950           Mississippi State         11         19         1958         2020           Murray State         5         0         1957         1984           Navy         9         0         1960         1966           Nebraska         4         1         1982         2014           New Mexico         2         0         1997         2000           New Orleans         4         0         1979         2018           Nicholls State         1         2         1979         1982           UNC-Asheville         3         0         1983         2000           UNC-Wilmington         2					
Middle Georgia         2         0         1948         1948           Middle Tennessee State         4         0         1970         1992           Millsaps         1         0         1949         1949           Minnesota         4         0         1959         1973           Mississippi         4         4         1955         2009           Mississippi College         4         0         1949         1950           Mississippi State         11         19         1958         2020           Murray State         5         0         1957         1984           Navy         9         0         1960         1966           Nebraska         4         1         1982         2014           New Mexico         2         0         1997         2000           New Orleans         4         0         1979         2018           Nicholls State         1         2         1979         1982           UNC-Asheville         3         0         1983         2000           UNC-Wilmington         2         0         2012         2014           Northeast Missouri State         1					
Middle Tennessee State         4         0         1970         1992           Millsaps         1         0         1949         1949           Minnesota         4         0         1959         1973           Mississispipi         4         4         1955         2009           Mississippi State         11         19         1958         2020           Mississippi State         11         19         1958         2020           Murray State         5         0         1957         1984           Navy         9         0         1960         1966           Nebraska         4         1         1982         2014           New Mexico         2         0         1997         2000           New Orleans         4         0         1979         2018           Nicholls State         1         2         1979         1982           UNC-Asheville         3         0         1983         2000           UNC-Wilmington         2         0         2012         2014           Northeast Missouri State         1         0         1965         1965           Northeast Missouri State					
Millsaps         1         0         1949         1949           Minnesota         4         0         1959         1973           Mississippi         4         4         1955         2009           Mississippi College         4         0         1949         1950           Mississippi State         11         19         1958         2020           Murray State         5         0         1957         1984           Navy         9         0         1960         1966           Nebraska         4         1         1982         2014           New Mexico         2         0         1997         2000           New Orleans         4         0         1979         2018           Nicholls State         1         2         1979         1982           UNC-Asheville         3         0         1983         2000           UNC-Wilmington         2         0         2014         2014           Northeast Missouri State         1         0         1965         1965           Northern Illinois         2         0         1968         1972           Northwestern         2					
Minnesota         4         0         1959         1973           Mississippi         4         4         1955         2009           Mississippi College         4         0         1949         1950           Mississippi State         11         19         1958         2020           Murray State         5         0         1957         1984           Navy         9         0         1960         1966           Nebraska         4         1         1982         2014           New Mexico         2         0         1997         2000           New Orleans         4         0         1979         2018           Nicholls State         1         2         1979         1982           UNC-Wilmington         2         0         2012         2014           Northeast Missouri State         1         0         1985         1965           Northern Illinois         2         0         1968         1972           Northwestern         2         3         1963         1970           Oglethorpe         2         0         1949         1968           Ohio State         3         <					
Mississippi					
Mississippi College					
Mississippi State         11         19         1958         2020           Murray State         5         0         1957         1984           Navy         9         0         1960         1966           Nebraska         4         1         1982         2014           New Mexico         2         0         1997         2018           New Orleans         4         0         1979         2018           Nicholls State         1         2         1979         1982           UNC-Asheville         3         0         1983         2000           UNC-Wilmington         2         0         2012         2014           Northeast Missouri State         1         0         1965         1965           Northern Illinois         2         0         1988         1972           Northwestern         2         3         1963         1970           Oglethorpe         2         0         1949         1968           Ohio State         3         3         1955         2007           Ohio Wesleyan         2         0         1984         1984           Oklahoma         2         6<	Mississippi Mississippi Callaga				
Murray State         5         0         1957         1984           Navy         9         0         1960         1966           Nebraska         4         1         1982         2014           New Mexico         2         0         1997         2000           New Orleans         4         0         1979         2018           Nicholls State         1         2         1979         1982           UNC-Asheville         3         0         1983         2000           UNC-Wilmington         2         0         2012         2014           Northeast Missouri State         1         0         1965         1965           Northern Illinois         2         0         1968         1972           Northwestern         2         3         1963         1970           Oglethorpe         2         0         1949         1968           Ohio Wesleyan         2         0         1949         1968           Okaloosa-Walton CC         1         0         1984         1984           Oklahoma         2         6         1968         2020           Oklahoma         2         6 <td></td> <td></td> <td></td> <td></td> <td></td>					
Navy         9         0         1960         1966           Nebraska         4         1         1982         2014           New Mexico         2         0         1997         2000           New Orleans         4         0         1979         2018           Nicholls State         1         2         1979         1982           UNC-Asheville         3         0         1983         2000           UNC-Wilmington         2         0         2012         2014           Northeast Missouri State         1         0         1965         1965           Northern Illinois         2         0         1968         1972           Northwestern         2         3         1963         1970           Oglethorpe         2         0         1949         1968           Ohio Wesleyan         2         0         1949         1968           Okaloosa-Walton CC         1         0         1984         1984           Oklahoma         2         6         1968         2020           Oklahoma         2         6         1968         2000           Old Dominion         6         0 <td></td> <td></td> <td></td> <td></td> <td></td>					
Nebraska         4         1         1982         2014           New Mexico         2         0         1997         2000           New Orleans         4         0         1979         2018           Nicholls State         1         2         1979         1982           UNC-Asheville         3         0         1983         2000           UNC-Wilmington         2         0         2012         2014           Northeast Missouri State         1         0         1965         1965           Northern Illinois         2         0         1968         1972           Northwestern         2         3         1963         1970           Oglethorpe         2         0         1949         1968           Ohio State         3         3         1955         2007           Ohio Wesleyan         2         0         1966         1966           Okaloosa-Walton CC         1         0         1984         1984           Oklahoma         2         6         1968         2020           Oklahoma         2         6         1968         2009           Olid Dominion         6 <t< td=""><td></td><td></td><td></td><td></td><td></td></t<>					
New Mexico         2         0         1997         2000           New Orleans         4         0         1979         2018           Nicholls State         1         2         1979         1982           UNC-Asheville         3         0         1983         2000           UNC-Wilmington         2         0         2012         2014           Northeast Missouri State         1         0         1965         1965           Northern Illinois         2         0         1968         1972           Northwestern         2         3         1963         1970           Oglethorpe         2         0         1949         1968           Ohio State         3         3         1955         2007           Ohio Wesleyan         2         0         1966         1966           Okaloosa-Walton CC         1         0         1984         1984           Oklahoma         2         6         1968         2020           Oklahoma         2         6         1         1         1886         2009           Olid Dominion         6         0         1978         2005					
New Orleans         4         0         1979         2018           Nicholls State         1         2         1979         1982           UNC-Asheville         3         0         1983         2000           UNC-Wilmington         2         0         2012         2014           Northeast Missouri State         1         0         1965         1965           Northern Illinois         2         0         1968         1972           Northwestern         2         3         1963         1970           Oglethorpe         2         0         1949         1968           Ohio State         3         3         1955         2007           Ohio Wesleyan         2         0         1966         1966           Okaloosa-Walton CC         1         0         1984         1984           Oklahoma         2         6         1968         2020           Oklahoma State         1         1         1986         2009           Old Dominion         6         0         1978         2005					
Nicholls State         1         2         1979         1982           UNC-Asheville         3         0         1983         2000           UNC-Wilmington         2         0         2012         2014           Northeast Missouri State         1         0         1965         1965           Northern Illinois         2         0         1968         1972           Northwestern         2         3         1963         1970           Oglethorpe         2         0         1949         1968           Ohio State         3         1955         2007           Ohio Wesleyan         2         0         1966         1966           Okaloosa-Walton CC         1         0         1984         1984           Oklahoma         2         6         1968         2020           Oklahoma State         1         1         1986         2009           Old Dominion         6         0         1978         2005					
UNC-Asheville         3         0         1983         2000           UNC-Wilmington         2         0         2012         2014           Northeast Missouri State         1         0         1965         1965           Northern Illinois         2         0         1968         1972           Northwestern         2         3         1963         1970           Oglethorpe         2         0         1949         1968           Ohio State         3         1955         2007           Ohio Wesleyan         2         0         1966         1966           Okaloosa-Walton CC         1         0         1984         1984           Oklahoma         2         6         1968         2020           Oklahoma State         1         1         1986         2009           Old Dominion         6         0         1978         2005					
UNC-Wilmington         2         0         2012         2014           Northeast Missouri State         1         0         1965         1965           Northern Illinois         2         0         1968         1972           Northwestern         2         3         1963         1970           Oglethorpe         2         0         1949         1968           Ohio State         3         1955         2007           Ohio Wesleyan         2         0         1966         1966           Okaloosa-Walton CC         1         0         1984         1984           Oklahoma         2         6         1968         2020           Oklahoma State         1         1         1986         2009           Old Dominion         6         0         1978         2005					
Northeast Missouri State         1         0         1965         1965           Northern Illinois         2         0         1968         1972           Northwestern         2         3         1963         1970           Oglethorpe         2         0         1949         1968           Dhio State         3         3         1955         2007           Ohio Wesleyan         2         0         1966         1966           Okaloosa-Walton CC         1         0         1984         1984           Oklahoma         2         6         1968         2020           Oklahoma State         1         1         1986         2009           Old Dominion         6         0         1978         2005					
Northern Illinois         2         0         1968         1972           Northwestern         2         3         1963         1970           Oglethorpe         2         0         1949         1968           Dhio State         3         1955         2007           Ohio Wesleyan         2         0         1966         1966           Okaloosa-Walton CC         1         0         1984         1984           Oklahoma         2         6         1968         2020           Oklahoma State         1         1         1986         2009           Old Dominion         6         0         1978         2005					
Northwestern         2         3         1963         1970           Oglethorpe         2         0         1949         1968           Ohio State         3         3         1955         2007           Ohio Wesleyan         2         0         1966         1966           Okaloosa-Walton CC         1         0         1984         1984           Oklahoma         2         6         1968         2020           Oklahoma State         1         1         1986         2009           Old Dominion         6         0         1978         2005					
Oglethorpe         2         0         1949         1968           Dhio State         3         3         1955         2007           Dhio Wesleyan         2         0         1966         1966           Okaloosa-Walton CC         1         0         1984         1984           Oklahoma         2         6         1968         2020           Oklahoma State         1         1         1986         2009           Old Dominion         6         0         1978         2005					
Ohio State         3         3         1955         2007           Ohio Wesleyan         2         0         1966         1966           Okaloosa-Walton CC         1         0         1984         1984           Oklahoma         2         6         1968         2020           Oklahoma State         1         1         1986         2009           Old Dominion         6         0         1978         2005					
Ohio Wesleyan         2         0         1966         1966           Okaloosa-Walton CC         1         0         1984         1984           Oklahoma         2         6         1968         2020           Oklahoma State         1         1         1986         2009           Old Dominion         6         0         1978         2005					
Okaloosa-Walton CC         1         0         1984         1984           Oklahoma         2         6         1968         2020           Oklahoma State         1         1         1986         2009           Old Dominion         6         0         1978         2005		<u>ქ</u>			
Oklahoma         2         6         1968         2020           Oklahoma State         1         1         1986         2009           Old Dominion         6         0         1978         2005					
Oklahoma State         1         1         1986         2009           Old Dominion         6         0         1978         2005					
Old Dominion         6 0         1978         2005					
<u>uregon 1 U 2005 2005</u>					
	<u>uregon</u>	_1_	U	ረሀሀኃ	<u> </u>

	W L	First	Last
Orlando AFB	1 0	1952	1952
Palm Beach CC	1 0	1984	1984
UT-Pan American	5 5	1970	1980
Penn State	1 1	2001	2002
Pennsylvania	5 0	1962	2006
Pepperdine Pepperdine	5 4	2006	2018
Pensacola Navy	4 3	1950	1967
Presbyterian	8 6	1950	1974
Princeton	1 1	1981	2004
Purdue	3 0	1981	2018
Rice	8 5	1969	2012
Rollins	17 22	1951	1992
Rutgers	5 0	1965	1965
St. Francis	1 0	1979	1979
St. Mary's	1 0	2008	2008
<u>Samford</u>	3 0	1974	2008
San Diego	0 2	2003	2004
San Diego State	0 5	1989	2003
South Carolina	6 6	1971	2006
South Florida	26 22	1969	2016
Southeastern Louisiana	6 4	1979	1991
Southern Illinois	10 2	1956	1986
Southern Methodist	<u>l l</u>	1992	2003
Southern Mississippi	11 0	1960	2000
Southwestern (Tenn.)	1 0	1966	1966
Spring Hill	1 0	1953	1953
Stanford	1 0	2007	2007
Stetson	15 2	1948	<u>2015</u>
St. John's	1 0	2015	2015
<u>Tampa</u>	3 0	1954	1970
Tennessee	1 3 1 N	1966	1976
UT-Chattanooga	1 U	1998 1985	1998
<u>UT-Martin</u>	1 11		1985
Texas ACM	5 9	1996	<u>2020</u> 20177
Texas ASM Carnus Christi	0 l	1983	
Texas A&M Corpus Christi TCU	1 4	2005 1994	2005 2014
Texas-Dallas	1 0	1977	1977
	3 1	1970	5018
Texas Tech Texas State	3 I 1 N	1991	1991
Trinity	0 1	1974	1974
Trinity of Ireland	5 0	1989	1989
Valdosta State	26 0	1952	1989
Vanderbilt	1 3	1987	2020
VCU	2 4	1989	1997
UC-Irvine	0 1	1983	1983
UCLA	0 5	2008	2011
UC-Santa Barbara	2 0	1990	1991
USC	0 2	2011	2011
Washington (Mo.)	10	1966	1966
West Florida	3 0	1971	1986
West Virginia	5 0	1985	2001
Western Carolina	1 0	1984	1984
Western Kentucky	1 0	1979	1979
Western Michigan	3 0	1979	1982
vvootern wiichigan	U U	1010	TOUE

### **MATCH-BY-MATCH RESULTS**



### DON LOUCKS (1948-50; 52-53)

CAREER RECORD: 53-20 Loucks became the first coach of the men's tennis program in 1948 after coaching every sport

at the Florida State College for Women in 1936. Under his leadership, the 'Noles went 29-13 during his first stint from 1948-50, then went 24-7 after returning for another two years in 1952-53. He went on to be named Dean of Men from 1957-67. The courts at the Scott Speicher Tennis Center are named in his honor, and Loucks was named to the Florida State Athletics Hall of Fame in 1985.

10/10	(9-4)
1340	19-41

Stetson	L	6-3
Florida Southern	L	8-1
at Mercer	W	9-0
at Middle Georgia	W	9-0
at Georgia-Savannah	W	9-0
at Troy	W	9-0
Emory	W	5-2
at Stetson	W	6-3
at Emory	L	6-1
Middle Georgia	W	9-0
Georgia-Savannah	W	9-0
at Florida Southern	L	9-0
Troy	W	8-1

#### 1949 (11-2)

10 10 (11 L)			
Mercer	W	6-l	
Oglethorpe	W	5-1	
at Mississippi College	W	9-0	
at Millsaps	W	9-0	
Charleston	W	5-3	
Florida Southern	W	5-4	
Mississippi College	W	6-3	
Mississippi College	W	7-2 5-3	
at Florida Southern	L	5-3	
at Stetson	L	5-4	
Emory	W	5-2	
at Mercer	W	8-1 6-3	
Stetson	W	6-3	

#### 1950 (9-7)

1930 (9 1)		
Pensacola Navy	L	9-0
Davidson	L	9-0
Mississippi College	W	7-0
Mercer	W	9-0
Emory	W	8-1
Indiana	L	6-3
Florida Southern	W	9-0
at Mercer	W	9-0
at Georgia	L	5-4
at Emory	W	7-2
Presbyterian	L	7-1
Stetson	W	6-3
at Florida Southern	W	8-1
at Stetson	W	6-3
Birmingham Southern	L	6-l
Chapultepec Sporting Club	L	9-0



### RALPH MATHERLY (1951)

career RECORD: 7-8

Matherly had the honor of taking over the tennis team between Loucks' stints, and in his only

year leading the men's tennis team, they won the Dixie Conference Championship in the last year the Seminoles were in the league. After coaching the tennis team in 1951, Matherly was named the head baseball coach in 1952. He played collegiate football, baseball, and basketball at Colgate.

### 1951 (7-8)

Georgia	L	<u>5-3</u>
Concordia	W	5-1
at Miami	L	8-1
at Florida Southern	W	9-0
at Rollins	L	9-0 6-3
Davidson	L	6-3
Loyola (La.)	L	5-1 7-2
Indiana	L	7-2
Emory	W	8-1
Mercer	W	6-3
at Emory	W	7-2
at Jacksonville Navy	L	7-2 6-2
at Mercer	W	7-2
Miami	Ĺ	9-0
Florida Southern	W	9-0

### 1952 (9-5) - Don Loucks

Loyola (La.)	L	5-2
Mercer	W	5-4
Concordia	W	5-0
at Mercer	W	6-3
at Georgia	W	6-3
Michigan	L	7-2
Indiana	L	9-0
at Valdosta State	W	9-0
Valdosta State	W	9-0
Miami	L	9-0
Florida Southern	W	9-0 7-2
at Florida Southern	W	9-0
at Orlando AFB	W	9-0 7-2
at Rollins	L	7-2

#### 1953 (15-2) - Don Loucks

Georgia	W	6-3
Jacksonville State	W	8-1
at Spring Hill	W	8-1
at Louisiana State	L	8-1
at Loyola (La.)	W	5-4
Kenyon	W	7-2
Auburn	W	8-1
Mercer	W	9-0
Valdosta State	W	9-0
at Florida Southern	W	9-0
at Rollins	L	9-0
at Valdosta State	W	9-0
at Georgia	W	7-1
at Emory	W	7-2
at Mercer	W	9-0
at Auburn	W	8-1
Florida Southern	W	9-0



at Tampa

### KEITH PITCHFORD (1954-58)

CAREER RECORD: 45-36
The Seminoles went
13-5 in Pitchford's first
season after taking over
from Don Loucks in 1954.

Unfortunately, the program managed fewer wins than the previous year in each successive season under Pitchford, before rallying for a 9-7 record in his final year. Like his two predecessors, Pitchford also coached another sport at FSU, taking the helm of the FSU Men's Golf team in 1967, going 8-1 on the season.

### 1954 (13-5)

at lampa	W	/-U
at Miami	L	9-0
at Florida Southern	W	8-1
at Rollins	L	8-1
at Stetson	W	10-0
Davidson	W	5-4
Georgia Tech	W	8-1
Stetson	W	10-0
Emory	W	9-0
Louisiana State	L	8-2
Concordia	W	7-0
at Georgia	W	6-3
at Emory	W	7-1
at Georgia Tech	L	6-3
Rollins	L	8-1
Mercer	W	8-1
Tampa	W	7-0
Florida Southern	W	6-1

### 1955 (10-6)

Presbyterian	L	9-0
Georgia	W	9-0
Auburn	W	7-1
Ohio State	W	8-1
Pensacola Navy	L	6-3
Georgia Tech	W	5-4
at Florida Southern	W	8-1
at Rollins	L	9-0 6-1
at Stetson	W	6-1
Mississippi	W	9-0
Indiana	L	8-]
Emory	W	8-]
at Auburn	W	8-0
at Georgia Tech	L	5-4
at Pensacola Navy	L	8-]
at Emory	W	9-0

### Did You Know:


The Seminoles have played in three different conferences as a men's tennis program: the Dixie Conference from 1948-1951, the Metro Conference from 1977-1991, and the ACC from 1992-present. From 1952-1976, the Seminoles were independent.

### MATCH-BY-MATCH RESULTS 1959 (14-6)

1956 (8-7)		
Georgia	L	6-3
Ohio State	W	9-0
Southern Illinois	W	7-2
Georgia Tech	W	9-0 7-2 6-3
Miami	L	9-0 9-0 6-3
Florida	L	9-0
Indiana	L	6-3
Emory	W	9-0 7-2 6-3
at Mercer	W	7-2
at Georgia	L	6-3
at Georgia Tech	L	9-0
at Emory	W	8-1
Florida Šouthern	W	7-2
Mercer	W	8-1 7-2 7-2
at Florida	L	7-2

1957 (5-11)		
Georgia	L	5-0
Mercer	W	8-1
Georgia Tech	L	6-3
Michigan State	L	6-3
Duke	L	7-1
at Florida	L	8-1
Murray State	W	4-3
Miami	L	9-0
Indiana	L	7-2
Florida	L	7-2
at Rollins	L	9-0
at Florida Southern	W	9-0
at Mercer	W	6-3
at Georgia	L	7-2
at Georgia Tech	L	7-2
at Emory	W	7-2
-		

	1958 (9-7)	
Georgia	W	5-4
Georgia Tech	L	7-2
Michigan State	W	5-4
Jacksonville State	W	9-0
Howard	W	8-1
Indiana	W	6-3
at Florida	L	8-1
Mississippi State	W	7-2
Louisiana State	L	7-0
Rollins	L	8-1
Florida	L	9-0
Mercer	W	9-0
Stetson	W	8-1
at Georgia	L	8-1
at Georgia Tech	L	8-1
at Mercer	W	9-0



### JOHN POWLESS (1959-60)

CAREER RECORD: 25:14-1
Powless came to Florida
State after graduating from
Murray State in 1957 and being
inducted into the school's Hall

of Fame the same season as part of the inaugural class. At Florida State, he was also an assistant coach with Bud Kennedy for the Seminole basketball team. After leaving Tallahassee, he went on to be the head basketball coach of Wisconsin and coach the USTA Davis Cup Junior Team that included, among others, future legends Arthur Ashe and Sam Smith.

at Louisiana State	L	<u>5-4</u>
Georgia	W	5-4
Miami	L	9-0
Georgia Tech	L	5-4
Southern Illinois	W	7-2
Minnesota	W	6-3
Florida	W	6-3
Michigan State	W	8-1
Indiana	W	6-3
Indiana	W	8-1
Howard	W	8-1
at Florida	W	6-3
Murray State	W	7-2
at Jacksonville	W	9-0
Pensacola Navy	W	8-1
at Georgia	W	5-4

at Georgia Tech

at Stetson

at Rollins

at Miami

1960 (11-8-1)		
Presbyterian	L	7-2
Georgia	W	5-4
at Pensacola Navy	W	9-0
Southern Illinois	W	5-4
Minnesota	W	7-2
Southern Mississippi	W	9-0
Louisiana State	W	9-0
vs. Navy	W	5-4
vs. Amherst	W	7-2
Michigan State	L	5-4
Michigan State	L	5-4
Miami	L	7-0
Concordia	W	7-0
Kentucky	W	9-0
Mississippi State	W	5-4
Rollins	L	5-4
at Georgia	Ţ	4-4
at Florida	L	7-2
at Miami	L	9-0
at Rollins	L	4-3



### BUBBA McGOWAN (1961)

CAREER RECORD: 16-5
McGowan was starting
his second season as an
assistant football coach
with the Seminoles when

he was named the head tennis coach before the 1961 season. In his only season in charge, the 'Noles went 16-5.

ucuigia	VV	I L
Georgia	W	8-1
Georgia Tech	W	8-1
Southern Illinois	W	7-2
Auburn	W	9-0
at Navy	W	8-1
at Navy	W	7-2
Florida	L	7-2
Amherst	W	7-2

East Carolina	W	8-1
Florida Southern	W	7-0
at Louisiana State	W	6-1
at Rollins	W	8-1
at Miami	L	7-2
at Auburn	W	9-0
at Mississippi State	W	6-3
at Alabama	W	9-0
at Florida	L	6-3
Miami	L	9-0
Mississippi State	W	7-2
Rollins	Ĺ	6-3



9-0

8-1

5-4

8-1

### EDDIE CUBBON (1962-63)

CAREER RECORD: 27-13

One of a number of connections between the Seminoles and West Virginia, Cubbon came

to Florida State in 1954 as the Business Manager of Athletics. In 1962, he became head tennis coach and began teaching Physical Education. However, his greatest contribution came away from the courts during World War II, when he became a Naval officer after the bombing of Pearl Harbor and served until the end of the war.

### 1962 (11-8)


Lamar Tech	L	8-0
Georgia	L	7-2
Georgia	L	5-4
Pennsylvania	W	5-4
Georgia Tech	W	6-3
Navy	W	4-3
Navy	W	6-3
<u>Presbyterian</u>	L	6-3
Furman	W	6-3
Норе	W	6-3
Amherst	W	5-4 6-3
Cincinnati	W	6-3
The Citadel	W	4-3
Presbyterian	L	4-3
Clemson	L	7-0
Furman	W	4-3
Clemson	L	9-0
Rollins	W	5-4
Florida	L	5-4

### 1963 (16-5)

Fort Eustis	W	ე-1
Fort Eustis	W	5- <u>1</u> 5-3
Georgia	W	5-3
Georgia	W	5-4
vs. Mississippi State	L	5-4
Georgia Tech	W	5-4 6-3
Northwestern	L	6-3
at Florida	W	6-3
Valdosta State	W	10-0
at Valdosta State	W	9-0
Amherst	W	9-0
Норе	W	8-1
Columbia	W	7-2
Columbia	W	6-3
Columbia	W	7-2

### **MATCH-BY-MATCH RESULTS**

#### 6-3 <u>Presbyterian</u> Cincinnati 11-0 at Georgia Tech 6-3 at Georgia 6-3 at Mercer W <u>8-1</u> at Rollins 5-4




### PAUL SCARPA (1964)

CAREER RECORD: 12-11 The legendary coach began his coaching career in 1964 with the Seminoles after graduating from Florida State in

1962. Although 1964 was his only season with FSU, he took over Furman in 1967 and stayed with the Paladins until 2011, when he retired as the longest tenured coach in Furman and Southern Conference history with 853 wins and 17 SoCon titles.

100//	(10 11)
19b4	(112-111)

Valdosta State	W	9-0
Florida	L	5-4
Tulane	L	5-3
vs. Mississippi State	L	7-2
Georgia	L	5-4
Georgia	L	8-1
vs. Navy	W	5-4
vs. Navy	W	5-4
Northwestern	L	7-2
Northwestern	L	8-1
Notre Dame	W	5-4
Notre Dame	W	5-4
Clemson	W	5-4
Georgia Tech	W	5-4
Amherst	W	9-0
Норе	W	9-0 7-2
at Valdosta State	W	7-0
at Florida	L	5-4
at Clemson	W	5-4
at Presbyterian	W	7-2
at Georgia Tech	L	6-3
at Miami	L	7-2
at Miami	L	7-2



### **LEX WOOD** (1965-69)

CAREER RECORD: 81-33-1 Wood came to play at Florida State from South Africa in 1962. In 1963, his singles match record was 22-1 and finished his

career with 51 victories in 54 singles matches. Immediately after playing, Wood became the eighth Seminole head coach and was inducted into the Florida State Hall of Fame for his playing and coaching careers in Tallahassee in 1982.

1965 (1	1-7)	
Mississippi State	L	7-2
Northeast Missouri State	W	8-0
at Valdosta State	W	9-0
Florida	W	8-1
Kentucky	W	6-0
Pensacola Navy	W	7-2
Mississippi State	L	7-2
Georgia Tech	L	7-2
Navy	W	8-1
Rutgers	W	9-0
Rutgers	W	9-0
Valdosta State	W	9-0
at Rollins	L	5-4
at Florida	W	5-4
at Presbyterian	W	<u>5-4</u>
at Georgia Tech	L	5-4
Miami	L	6-3
Indiana	L	<u>5-4</u>

### 1966 (13-10)

1300 (1	19 <u>-</u> 10)	
vs. Mississippi State	Ĺ	7-2
Florida	W	7-2
Southwestern (Tenn.)	W	9-0
at Florida	W	5-4
Rollins	L	5-4
at Mississippi State	L	7-2 7-2
at Alabama	W	7-2
Tennessee	W	5-4
Ohio Wesleyan	W	9-0
Ohio Wesleyan	W	8-1
Navy	W	7-2
Georgia Tech	L	8-1
Amherst	W	6-3
Washington (Mo.)	W	9-0
at Georgia Tech	L	5-4
at Tennessee	L	7-0
vs. Kentucky	W	8-1
North Carolina	W	5-4
North Carolina	L	5-4
Murray State	W	5-4
at Miami	L	9-0
at Miami	L	9-0
at Rollins	L	5-4
·		

### 1967 (15-7)

vs. Mississippi State	L	<u>8-1</u>
Florida	L	6-3
Pensacola Navy	W	9-0
Jacksonville	W	9-0
<u>Presbyterian</u>	W	8-1
at Florida	L	9-0
Rollins	W	5-4
Tennessee	L	7-2
Michigan State	W	6-3
Kalamazoo	W	7-2
Georgia Tech	L	5-4
DePaul	W	8-1
<u>DePaul</u>	W	<u>6-1</u>
Amherst	W	8-1
at Valdosta State	W	9-0
Auburn	W	9-0
at Rollins	W	5-4
at Jacksonville	W	9-0
at Georgia Tech	L	6-3
Miami	L	9-0
Murray State	W	7-2
at Auburn	W	9-0

1968 (20-4)			
vs. Mississippi State	L	6-3	
at Jacksonville	W	9-0	
at Florida	L	7-2	
Kalamazoo	W	9-0	
Kalamazoo	W	8-1	
Virginia	W	9-0	
vs. Michigan State	W	7-2	
at Mississippi State	L	7-2	
vs. Oklahoma	W	8-1	
Columbia	W	9-0	
at Auburn	W	9-0	
Alabama	W	9-0	
Northern Illinois	W	9-0	
at Rollins	W	7-2	
Oglethorpe	W	7-2	
Furman	W	9-0	
Auburn	W	8-1	
at Miami	L	7-2	
at Valdosta State	W	9-0	
Rollins	W	5-4	
Georgia Tech	W	5-4	
Valdosta State	W	9-0	
Georgia Tech	W	8-1	
Columbus	W	6-3	

#### 1969 (22-5-1)

vs. Mississippi State	W	9-(
at Houston	L	5-4
at Rice	L	6-]
at Louisiana State	W	7-2
at Tulane	T	3-3
<u>Presbyterian</u>	W	9-0 7-2
Florida	L	7-2
Michigan State	W	7-8
Southern Illinois	W	6-3
at Valdosta State	W	9-0
Kalamazoo	W	9-(
Calvin	W	9-(
Kalamazoo	W	8-]
Virginia	W	8-]
Virginia	W	6-3
Indiana	W	7-8
at Rollins	W	6-3
at Florida	L	8-]
Columbus	W	7-6
Miami	L	5- <i>L</i>
Eastern Kentucky	W	9-(
Valdosta State	W	9-(
Georgia Southern	W	9-0
Mississippi State	W	6-8
Jacksonville	W	9-0
Georgia Tech	W	5-4
at Columbus	W	7-6
South Florida	W	9-0

### **MATCH-BY-MATCH RESULTS**



### PETE BARIZON (1970-71)

CAREER RECORD: 37-13 Barizon went 18-3 in his second of two seasons with the Seminoles in

1971. Before coaching the Seminoles, Barizon graduated from the University of Arizona, spent time teaching in Nigeria through the Peace Corps, played in the 1961 U.S. Open and played doubles with Arthur Ashe in the 1961 National Clay Court competition. After leaving Tallahassee, Barizon coached and taught at Ray High School in Corpus Christi, Texas.

1070	(19-10)
19711	119-101


10.0 (1	U 1U,	
Mississippi State	L	6-3
Louisiana State	W	6-3
UT-Pan American	L	6-1
Texas Tech	L	5-2 5-2
Baylor	W	5-2
Georgia Southern	W	<u>8-1</u>
Houston	L	8-1
Furman	W	8-1
Florida	W	6-3
Presbyterian	W	5-4
Georgia	W	5-0
Middle Tennessee State	W	9-0
Northwestern	W	8-1
Northwestern	W	7-1
Calvin	W	8-1
North Carolina	L	5-3

Illinois	W	5-2
Miami	L	9-0
Georgia	L	8-1
Georgia Tech	W	6-3 6-3
Columbus	W	6-3
Florida	L	9-0
Tampa	W	9-0
Rollins	L	5-4
South Florida	W	9-0
Miami	L	9-0
Jacksonville	W	9-0
Florida A&M	W	5-1
Columbus	W	5-4

### 1971 (18-3)

Mississippi State	W	8-0
at Miami	L	8-1
Florida	W	6-3
Presbyterian	W	5-3
Southern Illinois	W	5-4
Kalamazoo	W	7-2
West Florida	W	7-0
at Florida A&M	W	9-0
Alabama	W	5-4
Georgia Tech	L	5-4
South Carolina	W	7-2
Wingate	W	6-3
Tulane	W	6-3
Rollins	W	6-3
at Georgia	L	9-0
at Georgia Southern	W	5-4
South Florida	W	7-2
at Florida	W	5-4
Jacksonville	W	8-1
Valdosta State	W	9-0
Columbus	W	8-1






### SCOTT **BRISTOL** (1972)

CAREER RECORD: 18-4 Bristol first made his mark in Tallahassee as a player for legendary coach Lex Wood in 1968

as a sophomore from Burlington, Vt. In his only year at the helm, the 'Noles went 18-4 and finished ranked No. 33 in the country at the end of the season while making the NCAA Tournament for the first time.

### 1972 (18-4)

at West Florida	W	9-0
Middle Tennessee State	W	7-2
Presbyterian	W	6-3
Tennessee Tech	W	7-2
Minnesota	W	7-2
Southern Illinois	W	6-3
Kalamazoo	W	8-1
South Carolina	W	6-3
Northern Illinois	W	8-1
at Florida	W	5-4
Wake Forest	W	6-3
Virginia	W	5-4
at Jacksonville	W	7-2
Miami	L	8-1
Georgia	L	6-3
UT-Pan American	L	5-4
at Rollins	L	6-3
at South Florida	W	9-0
Georgia Southern	W	8-1
at Valdosta State	W	9-0
at Columbus	W	8-1
at Alabama	W	5-2



### **RANDY JOBSON** (1973-75; 1980-83)

CAREER RECORD: 101-62 Like his predecessor Bristol, Jobson was on the Seminole tennis team

from 1966-68 under coach Lex Wood. Jobson returned to the Seminoles in 1973 and led the team for three seasons, going 35-18 during his first stint with FSU. Jobson came back to Florida State in 1980 and led the 'Noles to their first two Metro Conference championships, in 1981 and 1983.

### 1973 (11-4)

Mississippi State	W	9-0
at Florida International	W	9-0
at Miami	L	7-2
North Carolina	L	7-2
Kentucky	W	7-2
Kalamazoo	W	7-2
Minnesota	W	8-1
South Florida	W	7-2
Valdosta State	W	9-0
Cumberland	W	9-0


### **MATCH-BY-MATCH RESULTS**



at Florida Tech	W	7-2
Rollins	W	9-0
at Georgia	L	7-2
Columbus	W	7-1
Florida	L	6-3

	1974 (10-8)	
Furman	W	9-0
Presbyterian	W	9-0
Duke	W	8-1
Eastern Kentucky	W	9-0
at UT-Pan American	W	6-0
at Trinity	L	5-4
at Rice	L	<u>5-4</u>
at Houston	L	7-2
Southern Illinois	L	6-3
<u>Kalamazoo</u>	W	7-2
Samford	W	7-2
at South Carolina	W	5-4
at Clemson	W	<u>5-4</u>
Miami	L	7-2
at South Florida	W	6-3
at Alabama	L	6-3
at Florida	L	<u>8-1</u>
at Georgia	L	6-3

<u>at Georgia</u>	L	<u>6-3</u>
1975	(14-6)	
Samford	W	7-2
Florida	L	6-3
Duke	W	6-3
North Carolina	L	7-2
Eastern Kentucky	W	9-0
Florida Tech	W	8-1
South Carolina	L	5-4
<u>Kentucky</u>	L	5-4
Southern Illinois	L	6-3
<u>Louisiana State</u>	W	<u>7-2</u>
<u>Flagler</u>	W	9-0
Alabama	W	5-4
Kalamazoo	W	<u>8-1</u>
Georgia	W	5-4
Wake Forest	W	5-4
<u>Valdosta State</u>	W	<u>6-0</u>
Rollins	W	7-2
Florida International	W	6-3
Miami	L	8-1
South Florida	W	7-2



### KEN VINSON (1976-77)

career record: 9-34-1 Vinson coached the 'Noles for two seasons in 1976-77, compiling just nine wins in that time. He came to FSU in 1969 as a faculty

member in the Florida State College of Law. The coaching gig was the first for the 40-year-old, but he did play football at Rice and North Texas State University.

1976 (4-19)	1
-------------	---

Flagler	W	5-4
Middle Tennessee State	W	5-4
Hampton	L	6-3
North Carolina	L	5-4
Duke	L	8-1
Kentucky	L	<u>8-1</u>
Kansas	L	6-3
Clemson	L	5-4
Tennessee	L	<u>8-1</u>
<u>Calvin</u>	W	9-0
Kalamazoo	L	7-2 7-2
Wake Forest	L	
Miami	L	9-0
<u>at Florida</u>	L	8-1
at Louisiana Lafayette	L	6-3
<u>at Louisiana State</u>	L	<u>8-1</u>
at Alabama	L	7-2
at Rollins	L	<u>8-1</u>
at Florida Tech	W	<u>5-4</u>
at Flagler	L	6-3
at South Carolina	L	<u>8-1</u>
at Georgia	L	<u>8-1</u>
South Florida	L	7-2

1977 (5·	·15-1)
----------	--------

<u>Louisiana Latayette</u>	L	<u>6-3</u>
Valdosta State	W	9-0
South Florida	L	6-3
Furman	L	7-2
Mississippi State	L	9-0

Duke	L	9-0
Kansas	L	5-4
Wake Forest	L	7-2
Kent State	W	7-2 7-2
Auburn	L	6-3
Kalamazoo	W	5-4
Texas-Dallas	W	6-0
Illinois State	W	5-4
Flagler	L	9-0
Georgia Southern	L	7-2
Rollins	L	7-2
Florida Tech	L	9-0
South Florida	L	9-0
Miami	L	9-0
Florida International	T	3-3
Florida	L	9-0
	·	



### JUAN ORTIZ (1978-79)

CAREER RECORD: 34-13
Yet another former Seminole athlete that came back to coach the team, Ortiz led the Seminoles to a second place finish

in the Metro Conference in 1978, his first with the team and Florida State's second in the league. Before FSU, Ortiz was the 1970 national singles champion in his native Puerto Rico.

### 1978 (17-5)

1010 (11 0)			
South Florida	L	8-1	
Georgia Southern	W	5-4	
Furman	W	<u>5-4</u>	
Jacksonville	L	<u>5-4</u>	
Old Dominion	W	5-4	
Mississippi	W	5-4	
Cincinnati	W	8-1	
<u>Louisville</u>	W	7-2	
Kalamazoo	W	6-3	
Indiana	W	6-3	
The Citadel	W	7-2	
Central Florida CC	W	8-1	
Central Florida CC	W	8-1	
Abraham Baldwin Ag. Col.	W	9-0	
Florida International	W	6-3	
Florida Tech	L	6-3	
Rollins	L	<u>5-4</u>	
Florida	L	7-2	
Flagler	W	6-3	
Central Florida CC	W	5-4	
Alabama	W	5-4	
Flagler	W	5-4	
-			

### 1979 (17-8)

<u>Boston College</u>	W	<u>y-U</u>
South Florida	L	7-2
Arkansas-Little Rock	W	8-1
Mississippi State	L	5-4
Western Michigan	W	7-2
North Carolina	W	6-3
Old Dominion	W	6-3
Miami	L	5-4
Appalachian State	W	5-4
Southern Illinois	W	6-3
Western Kentucky	W	9-0

### **MATCH-BY-MATCH RESULTS**

Alabama	L	5-4
Mississippi	W	5-4
Illinois	W	7-2
St. Francis	W	6-3
South Carolina	L	6-3
South Alabama	W	8-1
Indiana	W	5-4
Nicholls State	L	8-1
New Orleans	W	8-1
Southeastern Louisiana	W	5-4
Rollins	W	8-1
Florida	L	6-3
Louisiana Monroe	W	6-3
at South Florida	L	5-4

1980 (12-7) - F	Randy Jobson	
South Florida	W	5-4
vs. UAB	W	7-2
at Valdosta State	W	6-3
at Flagler	L	5-4
Georgia Southern	W	7-2
at Miami	L	9-0
Furman	L	6-3
North Carolina	L	7-2
Illinois-Chicago	W	9-0
UT-Pan American	W	5-4
South Alabama	W	8-1 7-2 7-2
at Alabama	L	7-2
at Auburn	L	7-2
<u>Valdosta State</u>	W	8-1
Southeastern Louisiana	W	7-2 7-2
at South Florida	W	7-2
at Rollins	L	7-2
at Florida	W	5-4
<u>Flagler</u>	W	7-0

1981 (12-14) - Randy Jobson		
South Florida	W	8-1
Central Florida CC	W	9-0
at Valdosta State	W	9-0
vs. UAB	L	5-4
Jacksonville	W	7-2
Georgia Southern	L	7-2
Western Michigan	W	7-2
Auburn	L	8-1
Purdue	W	8-1
North Carolina	L	7-2
Alabama	L	8-1
at Clemson	L	8-1
at Michigan	L	6-3
at NC State	L	6-3
at Princeton	L	6-3
Flagler	W	7-2
at Georgia Southern	W	5-4
at Georgia	L	8-1
at South Carolina	L	6-3
Florida International	W	8-1
Florida	L	6-3
Valdosta State	W	8-1
Rollins	L	5-4
vs. Nicholls State	L	5-4
vs. South Alabama	W	5-4
at UAB	W	7-2

1982 (23-10) - Randy Jobson		
at Louisiana State	Ĺ	7-2
at Nicholls State	W	9-0
at Louisiana Lafayette	L	7-2

at Flagler	W	<u>8-1</u>
at Jacksonville	W	7-2
at Rollins	W	7-2
at South Florida	W	5-4
UAB	W	7-2
Georgia Southern	W	6-3
Florida A&M	W	9-0
<u>Michigan</u>	L	9-0 7-2
Miami	L	7-2
Auburn	L	5-4
Florida International	W	6-3
Western Michigan	W	8-1
at Georgia Southern	W	8-1
at Georgia	L	9-0
Purdue	W	8-1
Hampton	W	9-0
Anderson JC	W	7-2
Mississippi	W	6-3
Miami	L	8-1
Southern Illinois	W	7-2
Maryland	W	5-4
at South Carolina	W	5-4
at Furman	W	5-4
<u>Nebraska</u>	W	7-2
Jacksonville	W	7-2
at Auburn	L	5-4
at Alabama	L	6-3
Valdosta State	W	8-1
Florida Atlantic	W	9-0
at Florida	L	5-3

1983 (19-13) - Randy Jobson			
Abraham Baldwin Ag. Coll.		7-2	
Auburn-Montgomery		9-0	
Michigan	L	6-3	
South Alabama	W	6-3	
UC Irvine	L	5-4	
UCF	W	6-3	
Georgia Southern	L	7-2	
Jacksonville	W	9-0	
South Florida	L	6-3	
South Alabama	L	5-4	
Rollins	W	7-2	
Rice	W	6-3	
<u>Furman</u>	W	6-2	
Florida Atlantic	W	9-0	
North Carolina	W	6-3	
Lander	W	6-3	
Anderson JC	W	9-0	
Wake Forest	W	6-3	
UNC-Asheville	W	9-0	
vs. Texas A&M	L	7-2	
at South Alabama	W	7-2	
Austin Peay		7-2	
Ohio State	W	7-2	
<u>vs. Florida JC</u>	W	9-0	
<u>Auburn</u>	L	7-2	
Louisiana Lafayette	L	5-4	
Abraham Baldwin Ag. Coll.	W	6-1	
<u>at Florida</u>	L	7-2	
<u>at Miami</u>	L	5-1	
Louisiana State	L	5-4	
at Georgia	L	5-4	
at Georgia Southern	L	6-3	



### RICHARD McKEE (1984-90)

CAREER RECORD: 129-65-1
By the time of his departure from Florida State after the 1990 season,
McKee was the longest

tenured and most successful coach in school history, winning more matches than anyone else at the time. In his first season, McKee led the Seminoles to a 31-8 record, the single-season wins record that still stands today.

100/1	[21.0	į

1984 (31-	8J	
Okaloosa-Walton CC	W	9-0
Auburn-Montgomery	W	8-1
Florida JC	W	9-0
vs. Georgia Southern	W	8-1
at South Florida	W	7-2
UCF	W	5-1
Tulane	W	9-0
at New Orleans	W	8-1
vs. Texas A&M	L	7-2
vs. Southeastern Louisiana	W	8-1
at Louisiana State	L	5-1
at South Carolina	L	7-2
at Virginia Tech	W	9-0
at Memphis State	W	5-1
Evansville	W	9-0
Furman	W	8-1
at Florida	W	6-3
at Georgia Southern	W	5-4
at Georgia	L	6-3
Georgia Tech	W	4-2
vs. Palm Beach CC	W	7-2
vs. Florida International	W	9-0
Southern Mississippi	W	9-0
Mississippi	L	5-4
Wake Forest	W	5-4
Western Carolina	W	8-1
Anderson JC	W	9-0
Georgia State	W	9-0
Kalamazoo	W	9-0
Akron	W	8-1
Flagler	W	6-3
New Orleans	W	5-1
at Alabama	L	8-1
at Abraham Baldwin Ag. Coll.	W	6-3
Louisiana Lafayette	L	8-1
vs. Murray State	W	5-1
vs. Maryland	L	5-4
at Louisiana Monroe	W	5-4
vs. CSU-Long Beach	W	9-0

### **MATCH-BY-MATCH RESULTS**

Auburn-Montgomery	W	8-1
North Florida	L	5-4
Florida JC	W	9-0
<u>Yale</u>	W	<u>8-1</u>
South Florida	W W	<u>9-0</u> 7-2
<u>Auburn</u> Florida	vv L	<u></u> 5-4
Emory	W	8-1
Furman	W	8-1
Southern Mississippi	W	9-0
West Virginia	W	9-0
Miami	W	5-4
Alabama	W	6-3
South Alabama	W	6-0
at Flagler	W	6-3
at Georgia Southern	W	<u>6-3</u>
vs. UAB	W	<u>8-1</u>
at Jacksonville	W	8-1
at Miami	<u>L</u>	5-4
vs. South Carolina	<u>L</u> W	<u>5-3</u> 5-3
<u>vs. Kentucky</u> vs. Auburn	W	7-2
vs. Louisiana Lafayette	W	<u></u>
Louisiana Lafayette	W	5-4
Auhurn	W	6-3
McNeese State	W	5-4
at Florida	W	6-3
Rollins	W	5-0
UT-Martin	W	5-1
<b>1986 (1</b> 0 Tulane Auburn-Montgomery	  -191  -191	6-3 5-4
<u>Aubum-wontgomery</u> West Florida	W	9-0
North Florida	W	7-2
Arizona State	i i	9-0
Florida	Ī	7-2
South Florida	L	6-3
at Auburn	L	6-3
<u>vs. Furman</u>	W	6-3
Louisiana Tech	<u>L</u>	6-3
vs. Kentucky	<u>L</u>	6-3
vs. Baylor	W	5-4
vs. Arkansas-Little Rock	<u>L</u>	7-2
<u>vs. Oklahoma State</u> West Virginia	L W	<u>5-1</u> 5-4
Southern Illinois	W	7-2
Mississippi State	W	6-3
at Louisiana Lafayette	Ľ	9-0
at Tulane	W	5-1
at Alabama	Ĺ	7-2
at South Florida	Ĺ	5-4
at Florida	L	8-1
vs. Abraham Baldwin Ag. Coll.	W	8-1
1987 (13	3-10)	
	<u>      L                              </u>	5-4
	W	9-0
Auburn-Montgomery		8-1
Auburn-Montgomery Florida JC	W	
Auburn-Montgomery Florida JC Louisiana Lafayette	W	7-2
Auburn-Montgomery Florida JC Louisiana Lafayette North Florida	W L W	7-2 7-2
Auburn-Montgomery Florida JC Louisiana Lafayette North Florida Florida Atlantic	W L W	7-2 7-2 8-1
Auburn-Montgomery Florida JC Louisiana Lafayette North Florida Florida Atlantic South Alabama	W L W W	7-2 7-2 8-1 6-3
Auburn-Montgomery Florida JC Louisiana Lafayette North Florida Florida Atlantic South Alabama at Florida	W L W W	7-2 7-2 8-1 6-3 4-5
Florida JC Louisiana Lafayette North Florida Florida Atlantic South Alabama at Florida vs. Furman	W L W W W	7-2 7-2 8-1 6-3 4-5 5-4
Auburn-Montgomery Florida JC Louisiana Lafayette North Florida Florida Atlantic South Alabama at Florida	W L W W	7-2 7-2 8-1 6-3 4-5

<u>Alabama</u>

- "		
Belhaven	W	<u>8-1</u>
Hampton	<u> </u>	<u>5-4</u>
at Miami	<u> </u>	<u>6-3</u>
at North Carolina	<u>L</u>	7-2
Louisville	W	<u>8-1</u>
Florida	W	<u>6-3</u>
Kalamazoo	W	6-3
Abraham Baldwin Ag. Coll.	W	7-2
McNeese State	L	7-2
Georgia Southern	W	5-4
at Southern Mississippi	W	9-0
1988 (13-1	IN-11	
Auburn-Montgomery	W	9-0
Southern Mississippi	W	9-0
Virginia Tech	W	9-0
Abraham Baldwin Ag. Coll.	W	9-0
vs. Mississippi State	Ĺ	7-2
vs. Southeastern Louisiana	Ī	5-1
at. Alabama	Ī	5-1
vs. North Carolina	L	5-4
at South Florida	L	6-3
vs. Rice	L	5-4
vs. Furman	W	6-0
vs. Arkansas	L	5-4
vs. Nebraska	W	5-4
vs. Clemson	L	5-1
vs. McNeese State	L	5-3
Georgia Southern	W	7-2
McNeese State	T	3-3
Kalamazoo	W	5-1
<u>Florida</u>	W	6-3
Georgia State	W	<u>8-1</u>
Southeastern Louisiana	L	5-4
South Alabama	W	7-2
at Florida	W	<u>6-3</u>
North Florida	W	<u>6-3</u>
1989 (18-	10)	
Trinity College of Ireland	M TEJ	6-0
Trinity College of Ireland	W	7-2
Valdosta State	W	8-1
vs. Tennessee Tech	W	5-4
at Auburn	L VV	<del>5-2</del>
vs. Auburn-Montgomery	Ĺ	5-2
vs. Huntinadon	W	5-l
Jacksonville	W	7-2
Flagler	W	6-2
South Florida	W	<del>5-4</del>
at Florida	i i	7-2
at South Alabama	ì	6-3
vs. San Diego State	Ī	<del>5-1</del>
vs. Oklahoma	Ī	5-2
vs. Kansas	W	5-4
vs. Louisiana Lafayette	L	5-4
Georgia Southern	W	5-4
Virginia Tech	W	6-2
Columbia	W	8-1
Georgia State	W	5-4
VCU	W	6-0
Huntingdon	L	9-0
vs. Furman	L	5-4
vs. DePaul	W	5-4
at UCF	W	5-1
at Miami	L	5-1
at Florida International	L	<u>5-2</u>
Southern Mississippi	W	6-3
Daniel and Lance Lance	1	0.0

1990 (	19-8)	
Georgia State	W	5-4
Georgia Tech	W	4-3
Auburn	L	5-2
Flagler	W	9-0
Georgia Southern	L	5-4
Jacksonville	W	9-0
<u>Florida</u>	L	7-2
North Florida	W	9-0
Louisiana Lafayette	W	7-2
Abraham Baldwin Ag. Coll.	W	9-0
Georgia Southern	W	6-3
Furman	W	6-3
Clemson	L	7-2
Tennessee Tech	W	6-3
<u>DePaul</u>	W	9-0
Southeastern Louisiana	W	5-1
<u>Texas A&amp;M</u>	L	5-1
McNeese State	W	7-2
Southern Mississippi	W	5-4
Louisiana Lafayette	L	5-4
CSU-Long Beach	W	6-3
<u>UC-Santa Barbara</u>	W	5-1
<u>Virginia</u>	L	5-4
Florida International	W	5-1
Miami	L	5-4
South Florida	W	6-3
Southeastern Louisiana	W	5-1



### **DAVID BARRON** (1991-99)

CAREER RECORD: 141-84 Barron left Florida State as the winningest coach in school history, finishing with 141 victories in

nine seasons with the Seminoles. Before resigning after the 1999 season, Barron led the team into the ACC and made the NCAA Tournament five of his last six seasons.

1991 (16-7	7)	
vs. Arkansas	L	6-3
at Georgia Tech	L	6-3
vs. South Alabama	W	6-4
North Florida	W	9-0
Louisiana Lafayette	W	8-1
Abraham Baldwin Ag. Coll.	W	9-0
Georgia Southern	W	9-0
<u>Furman</u>	W	9-0
vs. Texas State	W	6-0
vs. Memphis State	W	<u>7-0</u>
at Southeastern Louisiana	W	5-1
vs. Texas A&M	L	5-1
vs. Louisiana Lafayette	W	<u>5-4</u>
vs. CSU-Long Beach	W	5-4
<u>vs. UC-Santa Barbara</u>	W	6-0
<u>Virginia</u>	L	<u>5-4</u>
at Florida International	W	<u>5-1</u>
vs. Ohio State	L	5-4
at Miami	L	6-3
South Florida	W	6-3
UAB	L	<u>5-4</u>
Southeastern Louisiana	W	<u>5-1</u>
Rollins	W	8-0

6-0

Southeastern Louisiana

North Florida

6-3


### **MATCH-BY-MATCH RESULTS**

1992 (1	.4-9)	
Rollins	W	5-4
North Florida	W	6-3
Florida International	L	5-4
at South Florida	L	5-4
at Florida	<u> </u>	7-2
Georgia Southern	W	<u>5-1</u>
NC State	W	5-4
North Carolina	<u>L</u>	6-3
vs. Notre Dame	<u> </u>	<u>5-1</u>
vs. Texas A&M	L	<u>5-4</u> 7-2
vs. Southern Methodist	<u>W</u> W	<u></u>
Middle Tennessee State	W W	7-0
Georgia State Louisiana Lafayette	W	6-3
Wake Forest	W	5-l
at Georgia Tech	W	5-4
at Clemson	W	5-4
at Furman	W	5-l
at Maryland	W	5-2
Miami	L	5-3
Duke	<u> </u>	<u>5-2</u>
vs. Wake Forest (ACC)	W	5-3
vs. Duke (ACC)	vv	5-3
		00
1993 (1 Jacksonville	17-8) W	7-0
Louisiana Lafayette	W	6-l
Georgia Southern	W	7-0
Georgia State	W	7-0
Furman	W	5-2
Clemson	W	6-l
at Mississippi State	<u> </u>	5-2
at Mississippi	Ĺ	4-3
vs. Colorado	Ĺ	4-2
vs. South Alabama	i	4-3
vs. Wisconsin	W	4-3
Florida	Ĺ	6-1
Maryland	W	7-0
Virginia	W	6-l
West Virginia	W	6-1
at Wake Forest	W	6-1
at Duke	L	7-0
at North Carolina	L	6-1
at NC State	W	4-3
Georgia Tech	W	4-3
South Florida	W	4-3
at Florida International	W	4-3
at Miami	W	4-3
vs. Clemson (ACC)	W	<u>5-2</u>
vs. North Carolina (ACC)	L	<u>5-2</u>
1994 (1	15-9)	
Georgia Southern	W	7-0
Georgia State	W	7-0
Mississippi State	L	6-l
Jacksonville	W	7-0
Louisiana Lafayette	W	5-2
Miami Flavida Tutawatianal	W	5-2
Florida International	W	4-3
North Carolina	L	4-3
Wake Forest	W	6-1
Duke	<u>L</u>	4-3
at South Florida	W	<u>5-2</u>
NC State	W	7-0
Miami (Ohio)	W	<u>5-2</u>
at VCU	L	<u>6-1</u>
at Furman at Clemson	W L	<u>5-2</u> 4-3

at Texas A&M	L	6-1
at TCU	L	4-3
at West Virginia	W	4-3
at Maryland	W	7-0
at Virginia	W	6-l
at Georgia Tech	W	4-3
vs. Clemson (ACC)	L	4-3
vs. Georgia Tech (NCAA)	L	4-2
1005 (10.0)		
1995 (18-8)	10/	7 N
Georgia Southern	W	<u>7-0</u> 7-0
Georgia State	W	5-2
Louisiana Lafayette Jacksonville	W	7-0
UCF	W	6-1
at Florida	W	5-2
Furman	W	7-0
Old Dominion	W	7-0
South Alabama	Ĺ	5-2
at Georgia	Ī	6-l
Virginia	W	7-0
Texas A&M	W	5-2
at Wake Forest	W	5-2
at NC State	W	6-l
vs. VCU	W	6-l
vs. Maryland	W	7-0
at North Carolina	W	<u>4-3</u>
at Duke	<u>L</u>	4-3
<u>Georgia Tech</u>	W	5-2
Clemson	W	4-3
South Florida	<u>L</u>	4-3
at Miami	L	5-2
at Florida International vs. Virginia (ACC)	W	<u>4-3</u> 5-1
vs. Clemson (ACC)	L	4-2
vs. VCU (NCAA)	<u>L</u>	4-2
V3. V60 (NOAA)	L	76
1996 (15-13)		
Georgia Southern	W	7-0
Georgia State	W	<u>5-1</u>
Louisiana Lafayette	W	<u>6-1</u>
vs. Kansas	L	<u>6-1</u>
vs. South Alabama	<u>L</u>	5-2
<u>Jacksonville</u>	W	7-0
<u>UCF</u>	W	5-2
at South Florida	<u>L</u>	<u>5-2</u>
North Carolina	<u> </u>	6-l
Florida NC State	W	5-2 7-0
	W	4-3
<u>Duke</u> Wake Forest	W	6-1
vs. Kansas	L	4-3
vs. Texas	L	4-3
vs. Alabama	L	4-1
at Furman	W	7-0
at Clemson	Ï	4-3
Florida International	W	4-3
Mississippi State	L	7-0
vs. Maryland	W	7-0
at Virginia	W	5-2
vs. VCU	L	4-0
at Georgia Tech	W	4-3
vs. Wake Forest (ACC)	W	4-2
vs. Duke (ACC)	<u>L</u>	4-2
vs. South Carolina (NCAA)	W	4-2
vs. Duke (NCAA)	L	<u>4-0</u>

1997 (16-12)		
at Mississippi State	L	7-0
Georgia Southern	W	6-0
Georgia State	W	7-0
Florida Atlantic	W	6-1
Southern Mississippi	W	5-2
Jacksonville	W	5-0
UCF	W	5-1
at Florida	W	4-3
<u>Furman</u>	W	6-1
at Florida International	W	4-3
at Miami	L	4-3
Old Dominion	W	5-2
Virginia	L	4-3
vs. Kansas	L	4-2
<u>vs. Tulane</u>	L	Def.
vs. North Carolina	L	Def.
South Florida	L	4-3
at Duke	L	5-2
at North Carolina	L	5-2
New Mexico	W	6-l
Clemson	L	4-3
Georgia Tech	W	4-3
vs. Maryland	W	5-0
at Wake Forest	W	4-0
at NC State	W	4-3
vs. North Carolina (ACC)	W	4-2
vs. Clemson (ACC)	L	4-2
vs. VCU (NCAA)	L	4-0

]	1998 (17-8)	
Stetson	W	7-0
Jacksonville	W	6-1
Old Dominion	W	6-1
Georgia Southern	W	7-0
Georgia State	W	5-2
Southern Mississippi	W	6-1
South Alabama	W	4-3
Florida Atlantic	W	7-0
at Florida	L	6-1
at Wake Forest	W	5-2
at North Carolina	L	5-2
UT-Chattanooga	W	6-1
at Duke	L	4-2
at NC State	W	5-2
Furman	W	5-2
Clemson	W	5-2
Florida International	W	6-1
Miami	L	4-3



### **MATCH-BY-MATCH RESULTS**

at Maryland	W	6-0
Virginia	L	5-2
Georgia Tech	L	4-3
at Georgia Tech (ACC)	W	4-1
vs. Duke (ACC)	L	4-0
Flagler	W	5-1
Virginia (NCAA)	L	4-1

### 1999 (13-10)

Stetson	W	5-2
Jacksonville	W	6-l
Troy	W	5-2
Georgia Southern	W	6-1
at Georgia	L	6-1
vs. Florida International	W	6-1
at Miami	L	4-3
Southern Mississippi	W	4-3
Furman	W	6-1 5-2
at Florida	L	5-2
at Wake Forest	L	4-3
at Maryland	W	7-0
at Duke	L	6-1
<u>Virginia</u>	W	4-3
Clemson	L	6-1
UNC-Asheville	W	7-0 5-2
at NC State	W	<u>5-2</u>
at North Carolina	L	4-3
South Florida	L	5-2 5-2
Florida Atlantic	W	5-2
Georgia State	W	4-3
Georgia Tech	L	6-1
at Georgia Tech (ACC)	L	4-2



### DWAYNE HULTQUIST (2000-PR.)

CAREER RECORD: 352-214
Hultquist is entering
his 22nd season at the
helm of the men's tennis
program, and is the win-

ningest coach in school history with 352 victories. Hultquist has also led the team to the NCAA Tournament in each of the past 17 seasons (2020 not included due to COVID-19), and since 2003 has finished no lower than 47th in the final ITA poll (2020 not included due to COVID-19).

### 2000 (14-10)

CUUU (14-1U)			
at New Mexico	W	4-3	
vs. TCU	L	6-l	
Georgia Southern	W	4-3	
UCF	W	4-3	
Jacksonville	W	7-0	
UNC-Asheville	W	7-0	
Florida Atlantic	W	4-3	
Southern Mississippi	W	4-3	
Stetson	W	6-l	
Wake Forest	W	5-2	
at Texas	L	7-0	
at Clemson	L	5-2	
North Carolina	L	6-1	
at Florida	L	7-0	
at Maryland	W	7-0	
at Virginia	Ĺ	4-3	
NC State	W	4-3	

Duke	L	5-2
South Alabama	L	4-3
at South Florida	L	6-1
at Furman	W	6-1
at Georgia Tech	W	4-3
Florida Ā&M	W	<u>5-2</u>
vs. Virginia (ACC)	L	4-1

### 2001 (10-14)

at Penn State	L	4-3
vs. West Virginia	W	6-1
Georgia Southern	W	6-1
Florida	L	4-3
at Alabama	L	7-0
Tennessee Tech	L	4-3
Furman	W	4-1
Troy	W	4-3
at Miami	L	5-2
Virginia	W	4-3
Vanderbilt	L	4-3
at NC State	W	5-2
at Wake Forest	L	6-l
Texas	L	5-2
Maryland	W	7-0
Clemson	W	4-3
Brown	W	4-3
at North Carolina	L	<u>6-1</u>
at Duke	L	7-0
Georgia Tech	L	5-2
South Florida	L	6-1
Florida A&M	W	7-0
vs. Wake Forest (ACC)	L	4-2
Auburn	L	4-2

### 2002 (12-10)

Tennessee Tech	W	7-0
Jacksonville	W	7-0
Georgia Southern	W	<u>6-1</u>
UCF	W	<u>5-2</u>
Miami	W	<u>6-1</u>
at Vanderbilt	L	4-3
Furman	W	<u>6-1</u>
Stetson	W	7-0
Alabama	L	5-2
at South Florida	L	<u>6-1</u>
Penn State	W	7-0
at Virginia	W	5-2
at Maryland	W	7-0
at Clemson	W	6-1
at Arizona State	L	4-3
at Florida	L	5-2
NC State	W	7-0
Wake Forest	L	<u>6-1</u>
North Carolina	L	<u>6-1</u>
at Georgia Tech	L	4-3
Duke	L	5-2
vs. Georgia Tech (ACC)	L	<u>4-0</u>

### 2003 (15-11)

FIORIDA AGIVI	W	4-U
UAB	W	5-0
at Notre Dame	W	4-3
at Michigan	W	6-1
Florida	L	6-1
Rice	L	6-1
at Alabama	L	4-3
Southern Methodist	L	4-3
Miami	L	5-2
Furman	W	5-2

Georgia State	W	6-1
at Wake Forest	W	4-3
at NC State	W	6-1
at San Diego State	L	6-1 5-2
at San Diego	L	4-3 4-3
Clemson	L	4-3
South Florida	W	5-2
Maryland	W	7-0
Virginia	W	4-3 4-3
at North Carolina	W	4-3
at Duke	L	4-3
Georgia Tech	W	4-3
vs. Georgia Tech (ACC)	W	4-3
vs. Clemson (ACC)	L	4-3
vs. Miami (NCAA)	W	4-2
at Florida (NCAA)	L	4-0

### 2004 (10-13)

		(10 10)		
	Орр	FSU		
Stetson	-	32	W	6-1
San Diego	42	32	L	4-2
at Florida	3	32	L	4-3
Princeton	-	36	W	5-2
UCF	75	36	W	5-2
Texas Tech	61	36	W	5-2
at Rice	23	36	L	4-2
at TCU	13	36	L	4-3
<u>Michigan</u>	44	39	W	4-3 5-2
Furman	-	39	W	5-2
at Maryland	-	45	W	7-0
at Virginia	19	45	L	4-3
at Miami	32	45	W	4-3
NC State	-	45	W	4-3
Illinois	1	41	L	5-2
Duke	4	41	W	4-3
Wake Forest	48	25	L	4-3
at Clemson	-	29	L	4-3
at Georgia Tech	40	29	L	5-2
North Carolina	14	33	L	5-2
Notre Dame	35	33	L	6-1
vs. Virginia (ACC)	10	44	L	6-1 4-1
vs. Arizona (NCAA)	50	47	L	4-3

### 2005 (21-8)

	LUUU	(LI U)		
	Орр	FSU		
at Hawaii	-	41	W	7-0
vs. Oregon	49	41	W	5-2
Jacksonville	-	41	W	7-0
at Illinois	5	41	L	5-2
at Notre Dame	34	41	L	4-3
at Florida	3	40	L	4-3
South Florida	51	42	W	6-l
Rice	25	43	W	6-l
Furman	-	30	W	7-0
at NC State	59	30	L	4-3
at North Carolina	24	30	W	4-3
vs. Old Dominion	64	24	W	4-0
vs. Texas A&M-CC	44	24	L	4-3
vs. Fresno State	59	24	W	4-1
TCU	33	28	W	6-l
Maryland	-	27	W	7-0
at Wake Forest	25	27	W	4-3
at Duke	4	27	L	5-2
Clemson	19	26	W	7-0
at Virginia Tech	45	21	W	7-0
Georgia Tech	34	21	W	5-2
Miami	_	55	W	5-2
vs. Ga. Tech (ACC)	28	25	W	4-2 4-2
vs. LINC (ACC)	45	22	W	4-2

### **MATCH-BY-MATCH RESULTS**

vs. Virginia (ACC)	2	25	L	4-1
vs. Ball State (NCAA)	75	18	W	4-0
at Kentucky (NCAA)	11	18	W	4-2
vs. Illinois (NCAA)	5	18	W	4-2
vs. Florida (NCAA)	3	18	L	4-0

TOT ITTTOTO (TOTAL)				
vs. Florida (NCAA)	3	18	L	4-(
	2006	(18-12)		
	Орр	FSU		
Florida Atlantic		11	W	5-1
Louisiana Lafayette	47	11	L	4-5
at Miami	39	11	L	7-0
Pennsylvania	49	22	W	5-1
Nebraska	75	55	L	4-3
_		-00	141	

	Орр	FSU		
Florida Atlantic	-	11	W	<u>5-2</u>
Louisiana Lafayette	47	11	L	4-3
at Miami	39	11	L	<u>7-0</u>
Pennsylvania	49	22	W	7-0 5-2
Nebraska	75	22	L	4-3
Furman		22	W	7-0
<u>Pepperdine</u>	4	38	L	4-0
South Carolina	10	38	W	4-1
Baylor	8	38	L	<u>4-0</u>
Alabama	51	34	W	5-2
Ohio State	10	30	L	4-1
at South Florida		30	W	5-2
at Rice	57	35	W	4-3
at Texas A&M	60	35	L	4-3
Georgia Tech	18	30	W	7-0
Notre Dame	50	30	L	4-3
Clemson	5	30	W	4-3
at Maryland	68	24	W	6-l
at Boston College		24	W	<u>6-1</u>
at North Carolina	8	27	L	5-2
Duke	4	27	W	4-3
at Virginia Tech	54	23	W	5-2 4-3 5-2 5-2 5-2 7-0
at Virginia	8	23	L	5-2
NC State	34	22	W	<u>5-2</u>
Wake Forest	26	22	W	7-0
vs. Boston Coll. (ACC)		19	W	4-0
vs. UNC (ACC)	11	19	W	4-2
vs. Duke (ACC)	3	19	L	4-2
vs. Auburn (NCAA)	44	17	W	4-2
at Ole Miss (NCAA)	14	17	L	4-2

2007 (17-10)		
21111/11/-1111	2007	וחו דוו
	711117	117-1111

	Орр	FSU		
Florida A&M	-	15	W	<u>7-0</u>
North Florida	-	15	W	<u>6-1</u>
Florida Atlantic	-	15	W	5-0
Georgia State	-	15	W	5-1
<u>Furman</u>	71	15	W	<u>5-0</u>
at Notre Dame	11	13	L	5-0 5-2 7-0 4-3
at Ohio State	3	13	L	<u>7-0</u>
<u>Florida</u>	8	12	W	4-3
Miami	26	10	W	5-2
at Clemson	31	10	L	5-2 4-3
at Georgia Tech	52	10	L	4-3
at Stanford	36	31	W	7-0
at Pepperdine	24	31	L	4-3
Rice	17	31	W	5-2
<u>Maryland</u>	45	29	W	6-l
Boston College	-	29	W	7-0 5-2
at Duke	21	27	L	<u>5-2</u>
at North Carolina	6	27	L	4-3
Virginia Tech	30	25	W	<u>5-2</u>
<u>Virginia</u>	3	25	L	5-2 4-3
at NC State	24	25	W	5-2
at Wake Forest	11	25	W	4-3
vs. Maryland (ACC)	62	19	W	4-0
vs. Duke (ACC)	13	19	W	4-2
vs. UNC (ACC)	6	19	L	4-3
Manhattan (NCAA)	-	16	W	4-0
Florida (NCAA)	9	13	L	4-3

	2008	(21-7)		
	Орр	FSU		
Florida Atlantic	-	18	W	7-0
Mercer		18	W	<u>7-0</u>
vs. St. Mary's	-	18	W	<u>5-2</u>
at Hawaii	-	18	W	4-3
South Alabama	27	17	W	6-l
South Florida	55	17	W	5-2
at Florida	19	14	L	5-2
Pepperdine	21	16	W	4-3
Georgia Tech	36	16	W	5-2
Texas A&M	25	16	W	6-l
at Texas	4	16	L	<u>6-1</u>
at Rice	11	17	W	4-3
at Miami	18	17	W	5-2
Clemson	61	7	W	<u>7-0</u>
North Carolina	13	7	L	4-3
Duke	66	7	W	<u>6-1</u>
at Virginia Tech	28	10	W	4-3
at Virginia	1	10	L	<u>6-1</u>
Wake Forest	28	9	W	7-0
NC State	44	9	W	<u>5-2</u>
at Maryland	58	12	W	5-2
at Boston College	-	12	W	<u>6-1</u>
vs. Duke (ACC)	39	10	W	<u>4-0</u>
vs. Miami (ACC)	25	10	L	4-3
Notre Dame	31	13	L	4-3
Samford (NCAA)		14	W	<u>4-0</u>
So. Alabama (NCAA)	62	14	W	4-3
vs. UCLA (NCAA)	3	14	L	4-0

	2009	(21-9)		
	Орр	FSU		
Tennessee Tech	-	11	W	4-2
Florida Atlantic	-	11	W	5-2
at South Florida	40	11	L	5-2
Texas	2	11	L	4-2
at Notre Dame	30	11	W	4-3
vs. Duke	33	18	W	4-0
vs. Oklahoma St.	21	18	W	4-3
South Alabama		17	W	5-2
vs. Georgia	3	16	L	4-1 4-1
vs. Mississippi	9	16	L	4-1
vs. Michigan	18	16	W	4-3
Furman	70	16	W	7-0
Rice	27	16	W	4-3
Miami	24	16	W	4-3 4-3
Florida	9	15	L	5-2
at Clemson	68	15	W	6-1
at Georgia Tech	58	15	W	<u>5-2</u>
at Pepperdine	12	16	W	5-2 4-3 5-2 5-2 4-3 4-2
at Duke	27	14	W	5-2
at North Carolina	34	14	W	<u>5-2</u>
<u>Virginia</u>	1	15	L	4-3
at Wake Forest	28	16	L	4-2
at NC State	48	16	W	6-1
Maryland		16	W	7-0
Boston College		16	W	7-0
vs. Duke (ACC)	27	16	W	<u>4-1</u>
vs. Virginia (ACC)	1	16	L	4-0
II III O. (NOAA)		10	147	

	2010	(15-10)		
	Орр	FSU		
Georgia Southern	-	13	W	6-0
South Alabama	-	13	W	5-2
Wisconsin	32	13	L	4-3
Louisiana State	29	13	W	4-2
South Florida	42	18	W	7-0
<u>Furman</u>	59	18	W	5-2 5-2 5-2
at Boston College	-	18	W	<u>5-2</u>
Georgia Tech	38	18	W	<u>5-2</u>
Pepperdine	16	19	W	4-3 5-2
at Miami	39	19	W	<u>5-2</u>
at Texas	5	19	L	R-1
at Rice	51	19	W	5-2 4-3 7-0
Notre Dame	44	19	L	4-3
Clemson	29	50	W	7-0
at Virginia Tech	50	55	L	5-2 5-2 5-2
at Virginia	1	22	L	<u>5-2</u>
NC State	40	55	W	<u>5-2</u>
Wake Forest	24	55	L	<u>5-2</u>
at Maryland	-	25	W	5-2 6-1
North Carolina	19	27	L	4-3
Duke	14	27	L	5-2
vs. Clemson (ACC)	49	28	W	4-0
vs. Duke (ACC)	17	28	L	4-0
vs. Boise St. (NCAA)	42	29	W	4-0
at Georgia (NCAA)	12	29	L	4-3
-				

	2011	(9-15)		
	Орр	FSU		
Troy	62	27	W	7-0
Nebraska	42	27	W	4-2
Florida Atlantic	-	27	W	7-0
<u>Furman</u>	-	27	W	6-1
at USC	5	27	L	<u>6-1</u>
vs. Fresno State	28	27	W	4-1
at UCLA	6	27	L	4-1
Florida	7	27	L	4-3
Texas	5	26	L	4-3
Miami	39	28	L	4-3
at Clemson	51	36	W	4-3
at Georgia Tech	17	36	L	6-1
at South Florida	-	36	L	6-1
USC	3	45	L	5-2
Virginia Tech	36	46	L	4-3
Virginia	1	46	L	7-0
at NC State	59	47	W	6-l
at Wake Forest	25	47	L	4-3
Boston College	-	41	W	7-0
Maryland	43	41	W	4-3
at Duke	10	41	L	4-3
at North Carolina	19	41	L	5-2
Maryland (ACC)	48	44	Ĺ	4-2
Miss. State (NCAA)	21	47	L	4-0

16

16

W 4-0

4-1 4-2

J'ville St. (NCAA)

vs. Virginia (NCAA)

Auburn (NCAA)

### **MATCH-BY-MATCH RESULTS**

2012 (19-10)				
	Орр	FSU		
North Florida	74	44	W	7-0
Troy	-	44	W	7-0
Florida A&M	-	44	W	7-0
South Alabama	-	44	W	4-0
UAB	-	44	W	<u>6-1</u>
Furman	-	44	W	7-0
vs. Rice	37	42	W	5-2
at Baylor	8	42	L	4-3
South Florida	53	35	W	7-0
at Florida	5	32	L	6-1
at Boston College	-	32	W	6-1
Georgia Tech	-	31	W	<u>6-1</u>
at Miami	52	23	W	6-1
at Texas	11	23	L	4-2
UNC-Wilmington	33	30	W	6-1
Clemson	71	30	W	4-3
<u>Oklahoma</u>	25	31	L	6-1
Wake Forest		31	W	5-2
NC State	33	31	W	4-3
at Maryland		28	W	4-3 4-3
Duke	7	26	L	4-3
North Carolina	21	26	L	4-3
at Virginia	3	29	L	4-3
at Virginia Tech	51	29	L	4-3
vs. Miami (ACC)	68	30	W	4-0
vs. Va. Tech (ACC)	45	30	W	<u>4-1</u>
vs. Virginia (ACC)	4	30	L	4-0
vs. Boise St. (NCAA)	37	33	W	4-3
at Georgia (NCAA)	5	33	L	4-1

0010 (10 11)	
2013 (18-11)	

	LOTO	(IO II)		
	Орр	FSU		
UCF	-	32	W	7-0
<u>Furman</u>	-	32	W	7-0
Florida Gulf Coast	-	32	W	7-0
UAB	73	32 32	W	7-0
South Alabama	53	32	W	5-2
Bethune-Cookman	-	32	W	7-0
vs. Drake	45	33	W	4-3
at Pepperdine	7	33	L	<u>5-2</u>
Florida Atlantic	-	29	W	5-2 7-0
Mercer	-	29	W	7-0
Florida	11	28	L	5-2
vs. Pepperdine	7	29	L	5-2
Texas	15	44	W	5-2
South Florida	75	44	W	6-l
at Oklahoma	7	28	W	4-3
at Georgia Tech	63	28	W	4-3
Clemson	25	28	L	4-3
Miami	65	16	W	5-2
at NC State	38	18	L	5-2
at Duke	9	18	L	<u>6-1</u>
North Florida	66	26	W	4-1
Boston College	-	26	W	6-l
at Wake Forest	26	27	L	4-3
at North Carolina	69	27	W	5-2
Virginia	1	30	L	7-0 4-3
Virginia Tech	52	30	L	4-3
vs. Ga. Tech (ACC)	-	34	W	4-1
vs. Duke (ACC)	9	34	Ĺ	4-0
vs. California (NCAA)	18	33	Ĺ	4-1

	2014	ł (18-12)		
	Орр	FSU		
North Florida	71	36	W	4-0
Mercer		36	W	4-0
South Alabama		36	W	5-2
Furman		36	W	4-0
Florida Gulf Coast		36	W	6-1
The Citadel		36	W	7-0
Nebraska	60	36	W	5-2
Troy		36	W	<u>6-1</u>
vs. TCU	38	35	L	4-3
vs. UNC-Wilmington	44	35	W	4-0
Oklahoma	7	37	L	4-0
Georgia Tech	42	38	W	6-1
Florida Atlantic		38	W	7-0
at Florida	55	36	L	4-2
South Florida	45	36	W	4-3
at Texas	7	35	L	5-2
at Clemson	55	34	L	5-2
NC State	31	41	W	4-3
Wake Forest	18	41	W	4-3
Florida A&M		41	W	7-0
at Virginia Tech	54	24	L	5-2
at Virginia	4	24	L	6-1
North Carolina	9	30	L	5-2
Duke	13	30	L	5-2
at Boston College		28	W	7-0
at Notre Dame	12	28	L	6-1
at Miami	47	31	W	6-1
vs. Miami (ACC)	53	30	W	4-0
vs. Virginia (ACC)	4	30	L	4-0
vs. South Florida (NCAA)	24	33	L	4-2

### 2015 (20-11)

	Орр	FSU	
South Alabama	-	35	W 4-1
St. John's	70	35	W 4-0
Denver	-	35	W 4-1
Troy		35	W 4-0
Florida Gulf Coast		35	W 4-0
vs. Michigan	42	34	W 4-0
at Texas	9	34	L 4-3
at Alabama	44	33	W 4-2
Florida	14	32	L 4-2
Coll. of Charleston		32	W 5-1
Florida A&M		32	W 7-0
Florida Atlantic	-	31	W 4-0
Stetson		31	W 4-0
at Oklahoma	2	26	L 4-0
at Louisville	33	29	W 4-3
at North Carolina	19	29	I 5-2
at Wake Forest	19	24	L 7-0 W 5-2
at Georgia Tech	68	24	W 5-2
Clemson	64	27	W 6-1
Boston College	-	32	W 6-1
Dartmouth	60	32	W 4-3
Notre Dame	37	32	L 4-3
Miami	-	32	W 7-0
at NC State	34	33	W 5-2
at Duke	6	33	L 7-0
Virginia	4	32	L 6-1
Virginia Tech	14	32	L 4-3
vs. NC State (ACC)	37	33	W 4-2
vs. Virginia (ACC)	5	33	L 4-1
vs. Troy (NCAA)	57	27	W 4-0
at Georgia (NCAA)	7	27	L 4-0
•			

	2016 (	[18-9]		
	Орр	FSU		
South Alabama	73	31	W	7-0
Florida A&M	-	31	W	<u>5-0</u>
Florida Gulf Coast	-	31	W	6-l
USF	13	31	L	4-3
Mississippi State	29	31	W	4-1
Alabama	61	29	W	6-l
Troy	68	29	W	4-1
at Texas A&M	3	28	L	4-3
The Citadel	-	25	W	6-1
Liberty	-	25	W	4-0
at Florida	41	35	L	7-0
at Clemson	-	47	W	7-0
at Miami	-	47	L	4-3
North Carolina	1	51	W	4-3
Duke	66	51	W	5-2
at Virginia Tech	40	23	W	4-3
at Virginia	1	23	L	7-0
Georgia Tech	32	50	W	5-2
Wake Forest	13	20	L	6-1
at Notre Dame	51	22	W	4-3
Oklahoma	18	20	L	4-0
Louisville	-	23	W	4-3
NC State	41	23	W	7-0
Bethune-Cookman	-	23	W	6-0
at Boston College	-	22	W	5-2
vs. Virginia Tech (ACC)	36	21	L	4-3
vs. Baylor (NCAA)	35	22	L	4-3

### 2017 (18-12)

	COT	(TO TE)		
	Орр	FSU		
<u>Louisiana</u>	73	-	W	4-0
South Alabama	-	-	W	4-3
Georgia State	-	-	L	4-2
Florida Gulf Coast	-	-	W	7-0
FAMU	-	-	W	4-0
Georgia Southern	-	-	W	7-0
Mississippi State	50	-	L	4-3
at Texas Tech	-	-	W	4-1
George Washington	-	-	W	4-0
Col. of Charleston	-	-	W	4-0
Pepperdine Pepperdine	40	37	W	4-1
Texas A&M	-	37	L	4-3
at Georgia Tech	12	33	L	5-2
Florida	15	36	W	4-2
Clemson	-	28	W	6-l
Miami	67	28	W	7-0
at Louisville	34	29	W	4-0
UCF	47	29	L	4-1
at Duke	-	28	L	5-2
at North Carolina	11	27	L	5-2
Notre Dame	-	30	L	4-2
Boston College	-	30	W	7-0
at Wake Forest	1	33	L	5-2
at NC State	-	33	W	5-2
Virginia tech	-	32	W	4-2
Virginia	5	32	L	4-0
vs. Clemson (ACC)	-	32	W	5-2
vs. UNC (ACC)	12	32	L	4-1
vs. Arkansas (NCAA)	36	33	W	4-1
vs. TCU (NCAA)	6	33	L	4-1

### **MATCH-BY-MATCH RESULTS**

	<u>2018</u>	<u>(28-5)</u>		
	Орр	FSU		
at Hawaii	-	21	W	7-0
<u>at Hawaii</u>		21	W	7-0
vs. Texas Tech	25	21	W	6-l
Louisiana	-	21	W	4-0
Georgia State		21	W	4-0
Furman	-	21	W	4-0
FGCU		20	W	4-0
ETSU	-	20	W	4-1
Purdue	-	21	W	4-0
Baylor	ll	21	L	4-1
vs. Florida (USTA)	8	22	W	4-3
Florida A&M	-	17	W	4-0
The Citadel		17	W	6-l
New Orleans		16	W	4-0
Liberty	-	16	W	4-0
at Clemson	50	12	W	5-2
vs. Miami (USTA)	-	16	W	4-0
at Pepperdine	-	16	W	4-0
Drake	-	19	W	6-l
Georgia Tech	-	19	W	5-2
NC State	23	20	W	4-0
Wake Forest	1	50	W	4-3
Louisville	38	9	W	5-2
at Virginia Tech	-	12	L	4-3
Virginia	42	12	W	5-2
at Boston College	-	13	W	6-l
Notre Dame	28	13	W	4-3
North Carolina	7	11	Ĺ	4-1
Duke	22	11	W	4-1
Duke (ACC)	29	11	W	4-1
North Carolina (ACC)	6	11	Ï	4-0
Alabama State (NCAA)	-	11	W	4-0
Alabama (NCAA)	42	11	ï	4-2
masama (norm)	IL.	**		

	<u> 2019</u>	<u>(19-11)</u>		
	Орр	FSU		
Georgia Southern	-	20	W	4-0
Mercer		20	W	4-0
New Orleans	-	20	W	4-0
UAB	-	20	W	4-0
FAU	-	20	W	4-0
South Alabama	-	20	W	5-2
Cal	-	20	W	4-3
Texas Tech	-	19	W	4-1
<u>Tulane</u>	-	19	L	4-2
vs. Florida (USTA)	4	22	L	4-1
<u>Auburn</u>	-	22	W	4-0
Clemson	-	19	W	4-0
at Georgia Tech	-	21	L	4-3
at Oklahoma	24	21	L	4-1
vs. Miami (USTA)	43	37	L	4-0
Abilene Christian		41	W	4-0
Boston College	-	41	W	7-0
Notre Dame	11	41	W	4-3
at Louisville	-	27	W	4-3
at NC State	23	26	L	4-1
at North Carolina	11	26	L	6-1
Virginia	5	31	L	4-1
Virginia Tech	43	31	W	4-3
Florida A&M	-	31	W	4-0
at Wake Forest	4	29	L	4-0
at Duke	49	29	W	4-3
vs. Duke (ACC)	-	31	W	4-2
vs. Virginia (ACC)	5	31	L	4-0
vs. UCF (NCAA)	30	28	W	4-3
at Florida (NCAA)	4	28	L	4-0
·				_

2019 (19-11)*				
	Орр	FSU		
FAU			W	7-0
Louisiana			W	5-2
FAMU	-	-	W	4-0
South Alabama	-	-	W	5-2
Mississippi St	21	-	W	5-2
Vanderbilt	-	-	W	4-2
at Texas	l	-	L	4-0
Florida	5	-	L	4-1
at Auburn	-	-	W	4-3
Tennessee Tech	-	-	W	5-2
Buffalo	-	-	W	6-l
Oklahoma	42	-	L	4-3
Georgia Tech	-	-	W	4-1
at Clemson	46	-	W	4-0
Miami	31		L	4-0
*Season Canceled Due To COVID-19				

### **SEASON RECORDS**

Year	Head Coach	W-L-T	Conf. (finish)	Post-Season	Final Rank
1948	Don Loucks	9-4	Dixie (2nd)	-	-
1949	Don Loucks	11-2	Dixie (1st)	-	-
1950	Don Loucks	9-7	Dixie (1st)	-	-
1951 1952	Ralph Matherly Don Loucks	7-8 9-5	Dixie (1st)	<del>-</del>	-
1953	Don Loucks	9-5 15-2	Independent Independent	- -	-
1954	Keith Pitchford	13-5	Independent	-	-
1955	Keith Pitchford	10-6	Independent	<u>-</u> -	-
1956	Keith Pitchford	8-7	Independent	-	-
1957	Keith Pitchford	5-11	Independent	-	-
1958	Keith Pitchford	9-7	Independent	-	-
1959	John Powless	14-6	Independent	<del>-</del>	-
1960 1961	John Powless Bubba McGowan	11-8-1 16-5	Independent Independent		-
1962	Eddie Cubbon	11-8	Independent	Eastern Intercollegiate	-
1963	Eddie Cubbon	16-5	Independent	-	-
1964	Paul Scarpa	12-11	Independent	-	-
1965	Lex Wood	11-7	Independent	-	-
1966	Lex Wood	13-10	Independent	-	-
1967	Lex Wood	15-7	Independent	-	#29
1968 1969	Lex Wood Lex Wood	20-4 22-5-1	Independent Independent	<del>-</del>	- #23
1970	Pete Barizon	19-10	Independent Independent	- -	#EƏ -
1971	Pete Barizon	18-3	Independent	<del>-</del>	#15
1972	Scott Bristol	18-4	Independent	NCAA Championship	#33
1973	Randy Jobson	11-4	Independent	-' '	#19
1974	Randy Jobson	10-8	Independent	-	-
1975	Randy Jobson	14-6	Independent	-	#25
1976	Ken Vinson	4-19	Independent	-	-
1977 1978	Ken Vinson Juan Ortiz	5-15-1 17-5	Metro (3rd) Metro (2nd)	- -	-
1979	Juan Ortiz	17-3 17-8	Metro (3rd)	- -	-
1980	Randy Jobson	12-7	Metro (2nd)	-	-
1981	Randy Jobson	12-14	Metro (1st)	-	-
1982	Randy Jobson	23-10	Metro (3rd)	-	-
1983	Randy Jobson	19-13	Metro (1st)	-	-
1984	Richard McKee	31-8	Metro (1st)	-	-
1985 1986	Richard McKee	25-4 10-13	Metro (2nd)	<del>-</del>	#16 -
1987	Richard McKee Richard McKee	13-10	Metro (2nd) Metro (2nd)	- -	
1988	Richard McKee	13-10-1	Metro (1st)	-	-
1989	Richard McKee	18-12	Metro (2nd)	-	-
1990	Richard McKee	19-8	Metro (2nd)	-	-
1991	David Barron	16-7	Metro (2nd)	-	-
1992	David Barron	14-9	ACC (5-2, 3rd)	-	-
1993 1994	David Barron David Barron	17-8 15-9	ACC (6-2, 3rd)	NCAA Regionals	#35
1995	David Barron	18-8	ACC (5-3, T-4th) ACC (7-1, T-1st)	NCAA Regionals	#24
1996	David Barron	15-13	ACC (6-2, T-2nd)	NCAA Regionals	#37
1997	David Barron	16-12	ACC (4-4, 6th)	NCAA Regionals	#34
1998	David Barron	17-8	ACC (4-4, T-5th)	NCAA Regionals	#47
1999	David Barron	13-10	ACC (3-5, T-5th)	-	#56
2000	Dwayne Hultquist	14-10	ACC (4-4, T-5th)	-	#46
2001	Dwayne Hultquist	10-14	ACC (4-4, T-5th)	<del>-</del>	#59 #55
2003 2002	Dwayne Hultquist Dwayne Hultquist	12-10 15-11	ACC (4-4, 5th) ACC (6-2, T-2nd)	NCAA Regionals	#55 #32
2004	Dwayne Hultquist	10-13	ACC (3-5, T-6th)	NCAA Regionals	#47
2005	Dwayne Hultquist	21-8	ACC (7-2, 3rd)	NCAA Quarterfinals	#13
2006	Dwayne Hultquist	18-12	ACC (8-3, T-4th)	NCAÀ Regionals	#19
2007	Dwayne Hultquist	17-10	ACC (6-5, T-5th)	NCAA Regionals	#18
2008	Dwayne Hultquist	21-7	ACC (9-2, 3rd)	NCAA Round of 16	#13
2009	Dwayne Hultquist	21-9	ACC (8-2, 3rd)	NCAA Round of 16	#13
2010 2011	Dwayne Hultquist Dwayne Hultquist	15-10 9-15	ACC (6-5, 7th) ACC (4-7, 8th)	NCAA Second Round NCAA First Round	#29 #47
2012	Dwayne Hultquist	9-15 19-10	ACC (7-4, T-4th)	NCAA FIRST ROUND NCAA Second Round	#47 #32
2013	Dwayne Hultquist	18-11	ACC (4-6, T-7th)	NCAA First Round	#37
2014	Dwayne Hultquist	18-12	ACC (5-6, T-6th)	NCAA First Round	#37
2015	Dwayne Hultquist	20-11	ACC (6-6, T-7th)	NCAA Second Round	#31
2016	Dwayne Hultquist	18-9	ACC (9-3, 3rd)	NCAA First Round	#26
2017	Dwayne Hultquist	18-12	ACC (6-6, 6th)	NCAA Second Round	#31
2018	Dwayne Hultquist	28-5	ACC (10-2, 3rd)	NCAA Second Round	#13 #10
2019 2020	Dwayne Hultquist Dwayne Hultquist	19-11 11-4	ACC (6-6, t-6th) ACC*	NCAA Second Round NCAA*	#26 Rank*
Total	Divayno narraaro	1087-629-4	1100	HUNN	nuin

### **COACHING RECORDS**

CHRONOLOGICALLY				
Don Loucks	1948-50; 52-53	53-20		
Ralph Matherly	1951	7-8		
Keith Pitchford	1954-58	45-36		
John Powless	1959-60	25-14-1		
Bubba McGowan	1961	16-5		
Eddie Cubbon	1962-63	27-13		
Paul Scarpa	1964	12-11		
Lex Wood	1965-69	81-33-1		
Pete Barizon	1970-71	37-13		
Scott Bristol	1972	18-4		
Randy Jobson	1973-75; 80-83	101-62		
Ken Vinson	1976-77	9-34-1		
Juan Ortiz	1978-79	34-13		
Richard McKee	1984-90	129-65-1		
David Barron	1991-99	141-84		
Dwayne Hultquist	2000-pr.	352-214		

BY WINS					
Dwayne Hultquist	2000-pr.	352-214			
David Barron	1991-99	141-84			
Richard McKee	1984-90	129-65-1			
Randy Jobson	1973-75; 80-83	101-62			
Lex Wood	1965-69	81-33-1			
Don Loucks	1948-50; 52-53	53-20_			
Keith Pitchford	1954-58	45-36			
Pete Barizon	1970-71	37-13			
Juan Ortiz	1978-79	34-13			
Eddie Cubbon	1962-63	27-13			
John Powless	1959-60	25-14-1			
Scott Bristol	1972	18-4			
Bubba McGowan	1961	16-5			
Paul Scarpa	1964	12-11			
Ken Vinson	1976-77	9-34-1			
Ralph Matherly	1951	7-8_			

<b>BY PERCENTAGE</b>						
Scott Bristol	1972	18-4	.818			
Bubba McGowan	1961	16-5	.762			
Pete Barizon	1970-71	37-13	.740			
Don Loucks	1948-50; 52-53	53-20	.726			
Juan Ortiz	1978-79	34-13	.723			
Lex Wood	1965-69	81-33-1	.709			
Eddie Cubbon	1962-63	27-13	.675			
Richard McKee	1984-90	129-65-1	.664			
John Powless	1959-60	25-14-1	.638			
David Barron	1991-99	141-84	.627			
Dwayne Hultquis	t 2000-pr.	352-214	.625			
Randy Jobson	1973-75; 80-83	101-62	.620			
Keith Pitchford	1954-58	45-36	.556			
Paul Scarpa	1964	12-11	.522			
Ralph Matherly	1951	7-8	.467			
Ken Vinson	1976-77	9-34-1	.216			

Total 1087-629-4

\*2020 Season Canceled Due To COVID-19

### **ACC TOURNAMENT**

Overall Record: 24-28

First Round: 9-1 Second Round/Quarterfinals: 14-13 Semifinals: 1-13

Best Finish: 2005 Finals Worst Finish: 2011 First Round Boston College: 1-0 Clemson: 3-4 Duke: 5-6 Ga. Tech: 4-2 Maryland: 1-1 Miami: 2-1 UNC: 3-4 NC State: 1-0 Virginia: 1-8 Va. Tech: 1-1 Wake Forest: 2-1

### **ACC YEAR-BY-YEAR RESULTS**

Second Round: FSU def. Wake Forest 5-3 Semifinals: Duke def. FSU 5-3

1993 (Charlotte, N.C.)

Second Round: FSU def. Clemson 5-2 Semifinals: North Carolina def. FSU 5-0

1994 (Charlotte, N.C.)

Second Round: Clemson def. FSU 4-3

1995 (Greenwood, S.C.)

Second Round: FSU def. Virginia 5-1 Semifinals: Clemson def. FSU 4-2

1996 (Greenwood, S.C.)

Second Round: FSU def. Wake Forest 4-2 Semifinals: Duke def. FSU 4-2

1997 (Norcross, Ga.) Second Round: FSU def. North Carolina 4-2 Semifinals: Clemson def. FSU 4-2

1998 (Atlanta, Ga.)

Second Round: FSU def. Georgia Tech 4-1 Semifinals: Duke def. FSU 4-0

1999 (Norcross, Ga.)

Quarterfinals: Georgia Tech def. FSU 4-2

2000 (Norcross, Ga.)

Quarterfinals: Virginia def. FSU 4-1

Quarterfinals: Wake Forest def. FSU 4-2

2002 (Raleigh, N.C.)

Quarterfinals: Georgia Tech def. FSU 4-0

2003 (Raleigh, N.C.)

Quarterfinals: FSU def. Georgia Tech 4-3 Semifinals: Clemson def. FSU 4-3

2004 (Raleigh, N.C.)

Quarterfinals: Virginia def. FSU 4-1

2005 (Cary, N.C.)

Quarterfinals: FSU def. Georgia Tech 4-2 Semifinals: FSU def. North Carolina 4-2 Finals: Virginia def. FSU 4-1

2006 (Cary, N.C.)

First Round: FSU def. Boston College 4-0 Quarterfinals: FSU def. North Carolina 4-2 Semifinals: Duke def. FSU 4-2

2007 (Cary, N.C.)

First Round: FSU def. Maryland 4-3 Quarterfinals: FSU def. Duke 4-2 Semifinals: North Carolina def. FSU 4-3

2008 (Altamonte Springs, Fla.)

Quarterfinals: FSU def. Duke 4-0 Semifinals: Miami def. FSU 4-3

2009 (Carv. N.C.)

Quarterfinals: FSU def. Duke 4-1 Semifinals: Virginia def. FSU 4-0

2010 (Cary, N.C.) First Round: FSU def. Clemson 4-0 Quarterfinals: Duke def. FSU 4-0

First Round: Maryland def. FSU 4-2

2012 (Cary, N.C.) First Round: FSU def. Miami 4-0 Quarterfinals: FSU def. Virginia Tech 4-1 Semifinals: Virginia def. FSU 4-0

**2013 (Cary, N.C.)**First Round: FSU def. Georgia Tech 4-1
Quarterfinals: Duke def. FSU 4-0

**2014 (Cary, N.C.)**First Round: FSU def. Miami 4-0 Quarterfinals: Virginia def. FSU 4-0

2015 (Cary, N.C.) First Round: FSU def. NC State 4-2 Quarterfinals: Virginia def. FSU 4-1

2016 (Chapel Hill, N.C.)

Quarterfinals: Virginia Tech def. FSU, 4-3

First Round: FSU def. Clemson 4-2 Quarterfinals: North Carolina def. FSU 4-1

2018 (Cary, N.C.)

Ouarterfinal: FSU def. Duke 4-1 Semifinal: North Carolina def. FSU 4-0

**2019 (Cary, N.C.)** Second Round: FSU def. Duke 4-2 Quarterfinal: Virginia def. FSU 4-0

\*2020 Season Canceled Due To COVID-19

### NCAA TOURNAMENT

Overall Record: 17-22

First Round (Regional): 0-4 Semifinals (Regional): 1-1 Finals (Regional): 0-1

First Round: 12-4 Second Round: 3-9 Round of 16: 1-2

Best Finish: 2005 Quarterfinals

Athens, Ga.: 4-5 Atlanta, Ga.: 0-2 College Station, Texas: 1-2 Columbia, S.C.: 0-1 Gainesville, Fla.: 2-5 Lexington, Ky.: 2-0 Norfolk, Va.: 0-1 Oxford, Miss.: 1-1 Richmond, Va.: 0-1 Tallahassee, Fla.: 6-2 Tulsa (Ikla: 0-1 Tulsa, Okla.: 0-1 Fort Worth, Texas: 1-1

Alabama State: 1-0 Aladama State: 1 Arizona: 0-1 Arkansas: 1-0 Auburn: 2-0 Ball State: 1-0 Baylor: 0-1 Boise State: 2-0 California: 0-1 Duke: 0-1 Florida: 0-3 Georgia: 0-3 Ga. Tech: 0-1 Illinois: 1-0 Jacksonville State: 1-0 Kentucky: 1-0 Manhattan: 1-0 Miami: 1-0 Ole Miss: 0-1 Ule Miss: U-1 Mississippi State: 0-1 Samford: 1-0 South Alabama: 1-0 South Carolina: 1-0 South Florida: 0-1 TCU: 0-1 Troy: 1-0 UCLA: 0-1 Virolinia: 0-2

### **NCAA YEAR-BY-YEAR RESULTS**

1994 (Columbia, S.C.)

Regionals - First Round: Ga. Tech def. FSU 4-2

1995 (Norfolk, Va.)

Regionals - Semifinals: VCU def. FSU 4-2

1996 (Athens, Ga.)

Regionals - Semifinals: FSU def. South Carolina 4-2 Regionals - Finals: Duke def. FSU 4-0

1997 (Atlanta, Ga.)

Regionals - First Round: VCU def. FSU 4-0

1998 (Richmond, Va.)

Regionals - First Round: Virginia def. FSU

2003 (Gainesville, Fla.)

First Round: FSU def. Miami 4-2 Second Round: Florida def. FSU 4-0

2004 (Gainesville, Fla.)

First Round: Arizona def. FSU 4-3

2005 (Lexington, Ky.) First Round: FSU def. Ball State 4-0 Second Round: FSU def. Kentucky 4-2 Final Site (College Statsion, Texas)

Round of 16: FSU def. Illinois 4-2 Quarterfinals: Florida def. FSII 4-0.

2006 (Oxford, Miss.)

First Round: FSU def. Auburn 4-2 Second Round: Ole Miss def. FSU 4-2

**2007 (Tallahassee, Fla.)**First Round: FSU def. Manhattan 4-0 Second Round: Florida def. FSU 4-3

2008 (Tallahassee, Fla.) First Round: FSU def. Samford 4-0 Second Round: FSU def. South Alabama 4-3 Final Site (Tulsa, Okla.)
Round of 16: UCLA def. FSU 4-0

2009 (Tallahassee, Fla.) First Round: FSU def. Jacksonville St. 4-0

Second Round: FSU def. Auburn 4-0 Final Site (College Station, Texas) Round of 16: Virginia def. FSU 4-2

2010 (Athens. Ga.)

First Round: FSU def. Boise State 4-0 Second Round: Georgia def. FSU 4-3

2011 (Atlanta, Ga.)

First Round: Mississippi St. def. FSU 4-0

2012 (Athens, Ga.)

First Round: FSU def. Boise State 4-3 Second Round: Georgia def. FSU 4-1

2013 (Gainesville, Fla.)

First Round: California def. FSU 4-1

2014 (Gainesville, Fla.) First Round: South Florida def. FSU 4-2

2015 (Athens, Ga.) First Round: FSU def. Troy 4-0

Second Round: Georgia def. FSU 4-0

2016 (Athens, Ga.) First Round: Baylor def. FSU, 4-3

2017 (Fort Worth, Texas)

First Round: FSU def. Arkansas 4-1 Second Round: TCU def. FSU 4-1

2018 (Tallahassee, Fla.)

First Round: FSU def. Alabama State 4-0 Second Round: Alabama def. FSU 4-2

**2019 (Gainesville, Fla.)**First Round: FSU def. UCF 4-3 Second Round: Florida def. FSU 4-0

\*2020 Season Canceled Due To COVID-19

Year	Champion	Head Coach	Runner Up	Site
	ONFERENCE			
1976	Memphis State	Tommy Buford	Georgia Tech	Memphis
1977	Memphis State	Tommy Buford	Cincinnati	Memphis
1978	Memphis State	Tommy Buford	Florida State	Tallahassee
1979	Memphis State	Tommy Buford	Virginia Tech	Tallahassee
1980	Memphis State	Tommy Buford	Florida State	Tallahassee
1981	Florida State	Randy Jobson	Memphis State	Tallahassee
1982	Virginia Tech	Joe Collins	Memphis State	Memphis
1983	Florida State	Randy Jobson	Memphis State	New Orleans
1984	Florida State	Richard McKee	Memphis State	New Orleans
1985	South Carolina	Kent DeMars	Monipino otato	Memphis
1986	South Carolina	Kent DeMars		Columbia, S.C.
1987	South Carolina	Kent DeMars	Florida State	Hattiesburg, Miss.
1988	Florida State	Richard McKee	South Carolina	Tallahassee
1000	Memphis State	Tommy Buford	Journ Garonna	Midiabooo
1989	South Carolina	Kent DeMars	Florida State	Cincinnati
1990	South Carolina	Kent DeMars	Florida State	Louisville
1991	South Carolina	Kent DeMars	Florida State	Memphis
	C COAST CONFERENCE	none zomare	1101144 04440	
1992	North Carolina	Allen Morris	Duke	Charlotte
1993	Duke	Jay Lapidus	North Carolina	Charlotte
1994	Duke	Jay Lapidus	Georgia Tech	Charlotte
1995	Duke	Jav Lapidus	Clemson	Greenwood, S.C.
1996	Duke	Jay Lapidus	North Carolina	Greenwood, S.C.
1997	Clemson	Chuck Kriese	Duke	Norcross, Ga.
1998	Duke	Jay Lapidus	Virginia	Atlanta ´
1999	Duke	Jay Lapidus	Georgia Tech	Norcross, Ga.
5000	Duke	Jay Lapidus	Nortň Carolina	Norcross, Ga.
2001	Duke	Jay Lapidus	Clemson	Orlando
5005	North Carolina	Sam Paul	Georgia Tech	Raleigh
2003	Duke	Jay Lapidus	Clemson	Raleigh
2004	Virginia	Brian Boland	Clemson	Raleigh
2005	Virginia	Brian Boland	Florida State	Cary, Ň.C.
2006	Duke	Jay Lapidus	Virginia	Cary, N.C.
2007	Virginia	Brian Boland	North Carolina	Cary, N.C.
5008	Virginia	Brian Boland	Miami_	Altamonte Springs, Fla.
2009	Virginia	Brian Boland	Wake Forest	Cary, N.C.
2010	Virginia	Brian Boland	Duke	Çary, N.Ç.
2011	Virginia	Brian Boland	Duke	Cary, N.C.
2012	Virginia	Brian Boland	Duke	Cary, N.C.
2013	Virginia	Brian Boland	Wake Forest	Cary, N.C.
2014	Virginia	Brian Boland	North Carolina	Cary, N.C.
2015	Virginia	Brian Boland	Wake Forest	Cary, N.C.
2016	Wake Forest	Tony Bresky	Virginia	Cary, N. C.
2017	Virginia	Brian Boland	Wake Forest	Rome, Ga.
2018	Wake Forest	Tony Bresky	North Carolina	Cary, N.C.
2019	Wake Forest	Tony Bresky	Virginia	Cary, N.C.
5050	*2020 Season Canceled	Due to COATD-18		

ACC TITLES BY SC	ACC TITLES BY SCHOOL				
<u>School</u>	Titles	Last			
North Carolina	25 (2 co-titles)	2002			
Virginia	12	2017			
Duke	12	2006			
Clemson	11	1997			
Maryland	2	1964			
NC State	2 (1 co-title)	1979			
South Carolina	1 (1 co-title)	1968			
Wake Forest	3	2019			
114.10 1 61 60 1		2010			
ACC TITLES BY CO	ACH				
<u>Coach</u>	School	<u>Titles</u>			
Don Skakle	UNC	18			
Brian Boland	Virginia	12			
Jay Lapidus	Duke	11			
Chuck Kriese	Clemson	10			
John Kenfield	UNC	5			
Allen Morris	UNC	2			
Doyle Royal	Maryland	2			
J.W. Isenhour	NC State	5			
Tony Bresky	Wake Forest	3			
Duane Bruley	Clemson	1			
Vladimir Cermik	UNC	1			
John LeBar	Duke	1			
Sam Paul	UNC	1			
Ham Strayhorn	UNC	1			
Bill McClain	South Carolina	1			



### CONFERENCE TOURNAMENT

	ACC POSTSEASON HONORS					
<u>Year</u>	Player of the Year	Coach of the Year	Rookie of the Year	Tournament MVP		
1992	Bryan Jones, UNC	Allen Morris, UNC	-	Bryan Jones, UNC		
1993	Roland Thornqvist, UNC	Jay Lapidus, Duke	-	Willy Quest, Duke		
1994	David Caldwell, UNC	Jean Desdunes, Ga. Tech	Paul Harsanyi, UNC	Chris Pressley, Duke		
1995	David Caldwell, UNC	Jay Lapidus, Duke	Bruce Li, Clemson	Phillippe Moggio, Duke		
1996	David Caldwell, UNC	Sam Paul, UNC	Dmitry Muzyka, Duke	Rob Chess, Duke		
1997	Mitch Sprengelmeyer, Clemson	Chuck Kriese, Clemson	Doug Root, Duke	Bruce Li, Clemson		
1998	Roberto Bracone, NC State	Jay Lapidus, Duke	Brian Vahaly, Virginia	Dmitry Muzyka, Duke		
1999	Benjamin Cassaigne, Ga. Tech	Kenny Thorne, Ga. Tech	Bjorn Rencken, UNC	Pedro Escudero, Duke		
2000	Brian Vahaly, Virginia	Sam Paul, UNC	Roger Anderson, Ga. Tech	Ramsey Smith, Duke		
2001	Brian Vahaly, Virginia	Jay Lipidus, Duke	Phillip King, Duke	Ramsey Smith, Duke		
5005	Phillip King, Duke	Sam Paul, UNC	Derrick Spice, Wake Forest	Marcio Petrone, UNC		
2003	Mat Cloer, FSU	Jay Lapidus, Duke	Doug Stewart, Virginia	Michael Yani, Duke		
2004	Mat Cloer, FSU	Sam Paul, UNC	Todd Paul, Wake Forest	Marko Milko, Virginia		
2005	Nathan Thompson, Clemson	Brian Boland, Virginia	Somdev Devvarman, Virginia	Darrin Cohen, Virginia		
2006	Luigi D'Agord, Miami	Mario Rincon, Miami	Daniel Vallverdu, Miami	Jonathan Stokke, Duke		
2007	Luigi D'Agord, Miami	Sam Paul, UNC	Chris Kearney, UNC	Teddy Angelinos, Virginia		
5008	Somdev Devvarman, Virginia	Brian Boland, Virginia	Guillermo Gomez, Ga. Tech	Treat Huey, Virginia		
2009	Jean-Yves Aubone, FSU	Brian Boland, Virginia	Luka Somen, Va. Tech	Dominic Inglot, Virginia		
2010	Henrique Cunha, Duke	Brian Boland, Virginia	Henrique Cunha, Duke	Houston Barrick, Virginia		
2011	Guillermo Gomez, Ga. Tech	Brian Boland, Virginia	Alex Domijan, Virginia	S. Singh/M. Shabaz, Virginia		
2012	Jarmere Jenkins, Virginia	Brian Boland, Virginia	Mitchell Frank, Virginia	Drew Courtney, Virginia		
2013	Henrique Cunha, Duke	Tony Bresky, Wake Forest	Amerigo Contini, Va. Tech	Julen Uriguen, Virginia		
2014	Alex Domijan, Virginia	Sam Paul, UNC	Brayden Schnur, UNC	Alex Domijan, Virginia		
2015	Noah Rubin, Wake Forest	Jim Thompson, Va. Tech	Noah Rubin, Wake Forest	J.C. Aragone, Virginia		
2016	Christopher Eubanks, Georgia Tech	Tony Bresky, Wake Forest	Petros Chysochos, Wake Forest	Dennis Uspensky, Wake Forest		
2017	Christopher Eubanks, Georgia Tech	Kenny Thorne, Georgia Tech	William Blumberg, North Carolina	J.C. Aragone, Virginia		
2018	William Blumberg, North Carolina	Dwayne Hultquist, Florida State	Benjamin Siguin, North Carolina	Skander Mansouri, Wake Forest		
2019	Carl Soderlund, Virginia	Andres Pedroso, Virginia	Brandon Nakashima, Virginia	Borna Gojo, Wake Forest		
5050	*2020 Season Canceled Due To COVID-19					



### **SCHOOL RECORDS**

### **CAREER SINGLES WINS**

1.	Joey Rive	1982-85	126
2	Jeff Horine	1983-86	100
3	Jason White	1993-96	94
4.	Maciek Sykut	2005-09	93
	Scott Blessing	1982-85	93
6	Clint Bowles	2008-11	92
	Benjamin Lock	2011-16	92
8.	Yvo Niks	1995-99	89
9.	Michael Ingham	1996-00	86
10.	Sam Chang	2004-08	84
	Marco Abilhoa	1980-84	84

### **SEASON SINGLES WINS**

1.	Paul Haarhuis	1988	37
	Joey Rive	1983	37
3.	Stephen Noteboom	1991	36
	Joey Rive	1985	36
5.	Paul Haarhuis	1987	35
	Joey Rive	1984	35
7.	Hernan Luque	1983	34
8.	Jeff Horine	1983	33
9.	Scott Blessing	1983	31
	Geoff Roper	1984	31
	Hernan Luque Jeff Horine Scott Blessing	1983 1983	33 31

### SEASON SINGLES WIN PERCENTAGE

1.	Lex Wood	1963	.956 (22-1)	
2.	Joey Rive	1984	.944 (34-2)	
3.	Richard Legendre	1971	.900 (18-2)	
4.	Paul Haarhuis	1988	.881 (37-5)	
5.	Paul Haarhuis	1987	.875 (35-5)	
6.	Joey Rive	1983	.868 (33-5)	
7.	Don Caton	1963	.864 (19-3)	
8.	Lucas Poullain	2018	.857 (30-5)	
9.	Ray Bellamy	1960	.850 (17-3)	
	Paul Bennett	1963	.850 (17-3)	

Minimum 20 matches played

### CAREER OVERALL WINS

l.	Joey Rive	1982-85	126,107 (233)
2.	Jeff Horine	1983-86	100,94 (194)
3.	Benjamin Lock	2012-16	92,90 (182)
	Scott Blessing	1982-85	93,89 (182)
5.	Maciek Sykut	2006-09	93,82 (175)
6.	Jason White	1993-96	94,76 (170)
7.	Marco Abilhoa	1980-84	84,84 (168)
8.	Chris Westerhof	2003-06	68,94 (162)
9.	Clint Bowles	2008-11	92,69 (161)
10.	Jose Gracia	2014-18	80,80 (160)
	Jean-Yves Aubone	2007-10	82,78 (160)

### **CAREER DOUBLES WINS**

<u>l.</u>	Joey Rive	1982-85	102
2.	Chris Westerhof	2002-06	94
	Jeff Horine	1983-86	94
4.	Benjamin Lock	2011-16	90
5.	Scott Blessing	1982-85	89
6.	Marco Abilhoa	1980-84	84
7.	Maciek Sykut	2005-09	82
8.	Jose Gracia	2013-18	80
9.	Anderson Reed	2010-13	78
	Jean-Yves Aubone	2007-10	78

### **SEASON DOUBLES WINS**

1.	Hernan Luque/Joey Rive	1983	32-14
	Joey Rive/Geoff Roper	1985	32-6
3.	Jean-Yves Aubone/Clint Bowles	2008	28-15
	Scott Blessing/Jeff Horine	1984	28-5
5.	Jeff Groslimond/Chris Westerhof	2005	27-7
	Scott Blessing/Jeff Horine	1983	27-13
	Marco Abilhoa/Geoff Roper	1984	27-4
8.	Ken McKenzie/Brian Stanton	1995	26-8
	Jeff Groslimond/Chris Westerhof	2004	26-10
10.	Paul Haarhuis/Henner Lenhardt	1987	25-5
	Antonio Prieto/Jason White	1995	25-4
	Alex Herrera/Romain Jurd	2003	25-13

### SEASON DOUBLES WIN PERCENTAGE

1.	Marco Abilhoa	1984	.867 (26-4)
2.	Jason White	1995	.862 (25-4)
3.	Jeff Horine	1984	.848 (28-5)
4.	Joey Rive	1985	.846 (33-6)
	Geoff Roper	1985	.846 (33-6)
6.	Geoff Roper	1984	.838 (31-6)
7.	Antonio Prieto	1994	.833 (25-5)
8.	Scott Blessing	1985	.828 (24-5)
9.	Lex Wood	1963	.826 (19-4)
<u>10.</u>	Scott Blessing	1984	.821 (32-7)

Minimum 20 matches played

### SINGLE SEASON 20-MATCH WIN CLUB

_	CO-IVIATER WI	N CLUB
1963	Lex Wood	22-1
1982	Marco Abilhoa	26-13
TOOL	Robert Burgess	22-6
	Hernan Luque	26-11
1983	Scott Blessing	26-12
1000	Jeff Horine	26-13
	Joey Rive	33-5
	John McLean	22-16
	Hernan Luque	27-15
1984	Scott Blessing	27-14
1304	Joey Rive	34-2
	Geoff Roper	30-10
1985	Scott Blessing	26-9
1000	Jeff Horine	22-7
	Joey Rive	35-7
	Alex Rucker	26-9
1987	Paul Haarhuis	35-5
1988	Paul Haarhuis	37-5
1989	Greg Gusky	26-8
1990	Stephen Noteboom	22-10
1000	Scott Shields	22-9
1991	Stephen Noteboom	36-8
1001	Neil Krefsky	20-10
1995	Jason White	20-3
1000	Antonio Prieto	26-9
1996	Jason White	27-14
1997	Michael Ingham	26-7
1998	Yvo Niks	29-7
5005	Romain Jurd	28-11
2003	Mat Cloer	29-12
2004	Mat Cloer	21-13
2005	Chris Westerhof	23-12
2000	Jeff Groslimond	22-10
2006	Sam Chang	29-16
2000	Maciek Sykut	25-13
2007	Chris Cloer	24-10
2008	Jean-Yves Aubone	21-9
	Clint Bowles	27-16
	Sam Chang	23-15
	Chris Cloer	22-16
	Brad Mixson	22-12
	Maciek Sykut	21-14
2009	Clint Bowles	25-19
	Chris Cloer	20-14
	Maciek Sykut	28-13
2010	Jean-Yves Aubone	21-12
	Clint Bowles	26-12
	Vahid Mirzadeh	25-9
2011	Vahid Mirzadeh	22-11
2012	Andres Bucaro	27-9
	Jason Zafiros	23-12
2013	Dominic Cotrone	27-15
	Michael Rinaldi	23-10
	Anderson Reed	21-14
	Benjamin Lock	21-15
2014	Cristian G. Mendez	27-8
	Grayson Goldin	23-10
	Dominic Cotrone	20-15
2015	Cristian G. Mendez	22-14
	Benjamin Lock	20-12
2016	Benjamin Lock	25-14
	Michael Rinaldi	21-18
	Jose Gracia	21-9
2017	Lucas Poullain	23-7
	Guy Iradukunda	21-17
2018	Chase Wood	20-9
	Guy Iradukunda	25-11
	Lucas Poullain	30-5

#### **NOTABLE NOLES**

#### MARCO ABILHOA

Marco Abilhoa, a native of Brazil, was one of the great Florida State Seminole tennis players who made an impact on the collegiate scene. Prior to enrolling, he was ranked No. 3 in the Brazilian Juniors,

when former Florida State head coach Randy Jobson discovered him.

A five-year member of the Seminole tennis program from 1980 through 1984, Abilhoa was at the top of the Metro Conference. He was the No. 1 singles and doubles champion in 1981 and 1982. Upon his return in 1984, Abilhoa went back to the place where he left off, at the top of the Metro Conference. His dominating presence earned him a record three Metro MVP awards in 1981, 1982 and 1984.



JEAN-YVES AUBONE

Singles All-American, 2008 & 2009

Jean-Yves Aubone stepped onto Florida State's campus for the 2006-2007 school year and left a legacy that will be forever etched in Seminole lore. The Miami native is Florida State's only two-time singles All-American and 2009's ACC Player of the Year. Aubone is a two-time All-ACC team member, two-time All-ACC Academic Team member and two-time honoree of the ACC Academic Honor Roll. In September of 2009, Aubone was ranked at No. 8 in singles, the highest in Florida State history. In 2008, Aubone and Clint Bowles teamed up to record the second-most doubles victories in a single season with 28 wins. He finished his career named the ACC Men's Tennis Scholar Athlete of the Year.

#### DR. RAY BELLAMY

FSU Hall of Fame, 1992

His accolades go far beyond the tennis courts, yet Dr. Ray Bellamy's triumphs at the net still stand out as one of the best as he was inducted into the FSU Athletics Hall of Fame in 1992. He served as his team's captain in 1960 and 1961, and during those two years only lost a total of three matches.

After leaving FSU and joining the United States Navy, Bellamy went on to become the All-Navy doubles champion and played on the All-Navy team in 1967 and 1968 while serving as a flight surgeon. After returning to Florida to begin his practice, Bellamy became the state's

35-and-over singles and doubles champion in the 1970's.

#### MAT CLOER

Singles All-American, 2005

Mat Cloer, a native of Brevard, N.C., became one of the greatest players in not only FSU history, but also conference history during his outstanding senior season in 2004-05. During that year, the two-time ACC Player of the Year became the first player in school history to earn All-American honors in singles. He also received the national ITA/Arthur Ashe Leadership and Sportsmanship Award, the first national award for any FSU men's tennis player. He finished his FSU campaign with 83 singles victories and 70 doubles wins. Cloer returned as an assistant coach at Florida State from 2007-11.

#### PAUL HAARHUIS

FSU Hall of Fame, 1993

Paul Haarhuis, the "Dutchman" from Eindhoven, The Netherlands, came to FSU in 1986 after transferring from Armstrong State College in Savannah, Ga. He went on to become one of the best tennis players ever to come out of FSU and was inducted into the FSU Athletics Hall of Fame in 1993. With the Seminoles, his first season was

a true success as he went 35·5 in singles competition and 25·5 in doubles.

At one point, Haarhuis had 24 consecutive wins. Once his collegiate career was finished Haarhuis had a 70-10 overall singles record for his two years and consecutive Metro Conference MVP awards.

As successful as Haarhuis was for FSU,

his career flourished even more once he turned professional in 1989. Through the 2003 season, Haarhuis had career earnings totaling over \$7.7 million dollars. During his 14-year run on the ATP tour, Haarhuis amassed 54 doubles titles including six Grand Slam championships. He won the career Grand Slam with three French Open titles and

one championship at Wimbledon, the US Open and Australian Open. He won his lone singles title in 1995 during an event in Jakarta.

#### DON LOUCKS

FSU Hall of Fame, 1985

After six decades of service to FSU athletics, Don Loucks was inducted into the Florida State Athletics Hall of Fame in 1985. In 1936, Loucks started off his relationship with FSU as the coach of every sport at the Florida State College for Women. He was the "pioneer" of many of the current athletic programs. In 1947, he was the first coach for the men's basketball team and a year later was named the first tennis coach. His hoops team scored the first victory for the newly-formed athletics program. His tennis team was the first to have a winning season, going 9-4.

Loucks served as Dean of Men from 1957 through 1967 and during this time, he served as a lead figure in the Seminole athletics program, as well as in the department of education. He retired from the athletics department in 1980 as professor emeritus in physical education. His dedication did not go unnoticed as the varsity tennis courts were renamed in his honor. The Scott Speicher Tennis Center was built around his courts.

#### VAHID MIRZADEH & CONNOR SMITH

Doubles All-Americans, 2011

Vahid Mirzadeh spent three years as a member of the tennis team and the last two as the captain of the team. Mirzadeh capped off his career as an All-American in doubles alongside Connor Smith. In 2011, he was also the second Seminole to receive the national ITA/Arthur Ashe Leadership and Sportsmanship Award. Mirzadeh started his junior season ranked at No. 115 in the nation and worked his way to a career best of No. 21. In doubles play, he and Smith teamed up to play stellar tennis and boasted a 38-19 record together over two seasons. He was named to the ACC Honor Roll and Academic All-ACC Team all three seasons.

#### STEPHEN NOTEBOOM

After earning NATA All-American honors at Huntington College in Montgomery, Ala., Stephen Noteboom was the second "Dutchman" to thrive at Florida State for the 1990-92 seasons.

Almost immediately making his presence known, Noteboom grabbed the Metro Conference's coveted MVP award for winning the title at No. 1 singles and doubles. That same year, he earned an invitation to the 1991 NCAA Championships for singles.

During his pro career, Noteboom captured a pair of doubles



### **NOTABLE NOLES**

titles. He joined up with Fernon Wibier to win the Ordina Open. Two years later, he teamed up with Lan Bale to win the BMW Open.

#### ANTONIO PRIETO

Antonio Prieto, a native of Curitiba, Brazil, was an outstanding player during his time here at Florida State. His best year came in 1995 when he was an All-ACC performer, ACC Flight Champion in No. 2 doubles, and received an invitation to the NCAA Tournament. In 1996, his final season, he won the National Collegiate Tennis Classic. He turned pro in 1997 and had a successful doubles career, including an appearance in the 2001 Australian Open. He was consistently ranked in doubles throughout his career and posted a career best mark of

95th in the world during the 2000 season.

#### JOEY RIVE

FSU Hall of Fame, 1999

Joey Rive, a West Palm Beach native, played for the Seminoles from 1981 through 1985. As one of the top players ever to compete at Florida State, Rive led the team in wins in 1983, 1984 and 1985. During his period at number one singles, he was nationally ranked among the Top 25.

His stellar performance for the Tribe resulted in three Metro Conference

singles championships in 1983, 1984 and 1985 and two doubles championships in 1983 and 1985, including the conference's top crown, the MVP in 1985. His Metro success led to his invitation to the 1985 NCAA Tournament and to the 1987 Tennis Magazine Sportsman of the Year award.

Following his FSU career, Rive played the ATP tour where he reached as high as No. 57 in the world in 1988. He returned back to Tallahassee where he served as an assistant from 1993 to 1994. He is currently running his own collegiate tennis consulting company.

#### HAL SCHAUS

FSU Hall of Fame, 2015

Hal Schaus, from Mansfield, Ohio, was inducted into the Seminole Hall of Fame in September 2015. He played No. 1 singles throughout his time in Tallahassee and was the team captain from 1954-56. Schaus won over 75 percent of his matches for the Seminoles at a time when the university was beginning to play tougher opponents on a regular basis. His overall win percentage still remains in the Top 15 on FSU's all-time list. Schaus became the sixth member of the FSU Hall of Fame with a tennis connection

#### BRIAN STANTON & KEN MCKENZIE

Doubles All-Americans, 1995

Brian Stanton of Coral Springs and Ken McKenzie of Tallahassee finished up their playing careers with the Tribe in 1995. As a doubles team, the duo ended their final campaign earning collegiate tennis' top honor, an ITA All-America award.

The doubles pair received the 1995 accolade after a superb run in the NCAA Championships. What may be the most impressive feat for them was being ranked among the nation's top 10 doubles pairs throughout the season.

During his stay at FSU, Stanton won back to back Junior Davis Cup singles titles in 1993 and 1994, won the 1993 Junior Davis Cup in doubles, and was named to the AlFACC team his sophomore and iunior seasons.

McKenzie left behind a void in doubles that was a great challenge to fill. He and Stanton guided No. 1 doubles to an impressive No. 3 national ranking, the highest ranking the program has ever received. He also was impressive on the singles side, earning ACC Flight Championships at No. 2 singles in 1994 and No. 3 singles in 1995.



Maciek Sykut is one of a handful of successful Seminoles under the tutelage of head coach Dwayne Hultquist. From 2005-09,

Sykut tallied 93 singles victories (second in school history) and 82 doubles victories (fifth). Combined, his 175 victories are good for third on the school's all-time wins list and the most for a Seminole in the past quarter-century.

Nationally, "Magic" ranked as high as No. 76 in singles in 2007. Playing with Andrew Bailey in 2009, the duo took down the No. 4 doubles team in the country from Virginia.

Professionally, Sykut reached as high as No. 145 in the world in doubles play in 2012. For his efforts at FSU his senior season, he was named to the All-ACC team.

#### JASON WHITE

Jason White finished his four-year run with the Seminoles in 1996, his best season as a player by far. As the top singles and doubles player, White was given a lot of responsibility as FSU's captain.

Even though he won the ACC Championship at No. 4 singles in 1994 and a pair of championships at No. 2 doubles in 1994 and 1995, White was still on top of ACC tennis in 1996. Nationally ranked

for most of the year, the senior from Longwood received a bid to the 1996 NCAA Tournament after being edged out for the championships at No. 1 singles.

#### LEX WOOD

FSU Hall of Fame, 1982

In 1982, Lex Wood became the first player from the Florida State tennis program to be inducted into the FSU Athletics Hall of Fame. He was a player for the Seminoles from 1963-64, then the program's head coach from 1965 through 1969.

When Wood arrived from his native South Africa in 1962, head coach Eddie Cubbon knew he had a leader amongst his new crop of tennis players. For the following three seasons he would become a mainstay among the nation's top 20 players, playing at No. 1 singles and doubles.

In 1963, his singles match record was 22-1 and his career mark was 51 victories in 54 singles matches. Over the course of his Florida State career, Wood defeated many great collegiate players including a former U.S. Davis Cup player, Marty Riessen. As head coach, his Seminoles went an impressive 81-33-1 during his tenure. His last two teams in 1968 and 1969 went 20-4 and 22-5-1 in dual match play, respectively.

#### BENJAMIN LOCK

2016 ITA All-Americcan

Benjamin Lock graduated in spring of 2016 as one of the most decorated student-athletes in program history. After a 25-win 2016 campaign that saw Lock rise to a career-best singles ranking of ninth in the country, he was named the ITA Most Improved Player in the nation, an ITA All-American, and ITA Arthur Ashe Sportsmanship and Leadership winner for the Southeast region. Lock finished with 90 singles and 90 doubles wins, ranking sixth and fourth in school history, respectively, while his 180 total career wins rank third all-time in school history.

A native of Harare, Zimbabwe, Lock lead his country with a 4-1 record in the Davis Cup, the world cup of tennis, to advance to Group II for the first time since 2006, and in 2015 claimed the singles title in the first-ever ITF tournament held in Mozambique. Lock, a two-time All-ACC player and the Player of the Year runner up in 2016, finished his career at FSU with a 3.92 GPA, earning All-ACC Academic honors in 2015 while majoring in finance. Lock was awarded the Golden Nole award upon graduation in 2016.



		HONOR
AII-ACC		Connor Smith
Ken McKenzie	1992, 1994, 1995	Dominic Cotrone
Brian Stanton	1993, 1994, 1995	Blake Davis
Antonio Prieto	1995	Benjamin Lock 20
Jason White	1995, 1996	Marco Nunez
Michael Ingham	2000	Aziz Dougaz
Xavier Luscan	2000, 2001, 2002	Guy Irdaukunda
Mat Cloer	2003, 2004, 2005	<u>Lucas Poullain</u>
Jonathas Sucupira	2004	
Chip Webb	2005	Florida Intercolleg
Ytai Abougzir	2006, 2007	Lex Wood
Jean-Yves Aubone	2008, 2009, 2010	Hernan Luque
Clint Bowles	2008, 2009	Darryl Weiner
Sam Chang	2008	
Maciek Sykut	2009	ITA Championships
Vahid Mirzadeh	2010, 2011	Paul Haarhuis
Jordan Kelly-Houstor	n 2012	
Dominic Cotrone	2013, 2014 (Second Team)	Rolex Region II Ch
Cristian Gonzalez Me	endez 2014 (Third Team)	Brian Stanton
Benjamin Lock2015 (	2nd Team), 2016 (1st Team)	Ken McKenzie
Michael Rinaldi	2015 (Third Team)	
Marco Nunez	2016 (Second Team)	ITA Southeast Region
Aziz Dougaz	2017 & 2018 (First Team)	Clint Bowles
Guy Iradukunda 2	017 & 2018 (Second Team)	Guy Iradukunda
Lucas Poullain	2017 (Third Team), 2018	-
(Secon	d Team), 2019 (First Team)	Bedford Cup - State
Alex Knaff	2019 (Second Team)	Andres Bucaro
		Benjamin Lock
NCAA Invitations		Cristian Gonzalez M
Ricardo Bernd	1972 (Singles)	Chase Wood
Rejean Genois	1973 (Singles)	
Gordon Jones	1976 (Singles)	USTA Clay Court In
Joey Rive	1985 (Singles)	Cristian Gonzalez M
Paul Haarhuis 1987	(Doubles), 1988 (Singles)	Benjamin Lock
Henner Lenhardt	1987 (Doubles)	Marco Nunez
Stephen Noteboom	1991 (Singles)	Marco Nunez
Ken McKenzie	1995 (Doubles)	Jose Gracia
Antonio Prieto	1995 (Singles)	
Brian Stanton	1995 (Singles/Doubles)	Seminole Fall Class
Jason White	1996 (Singles)	Ken McKenzie
Xavier Luscan	2002 (Singles)	Brian Stanton
Mat Class	000 000/L 000E (G:22/22)	Lord Lowletord

2003, 2004, 2005 (Singles)

Clint Bowles 2008 (Doubles); 2009 (Singles)

2006 (Singles/Doubles)

2006 (Doubles) 2008, 2009 (S/D);

2010 (Singles)

2009 (D); 2010 (S);

2011 (Singles/Doubles)

Mat Cloer

Ytai Abougzir

Chris Westerhof

Jean-Yves Aubone

Vahid Mirzadeh

LIONOD			
HUNUR	S & AWARDS		
Connor Smith	2011 (Doubles)		
Dominic Cotrone	2013 (Doubles)		
Blake Davis	2013 (Doubles)		
Benjamin Lock 20	115, 2016 (Singles/Doubles)		
Marco Nunez	2015, 2016 (Doubles)		
Aziz Dougaz	2017, 2018 (Singles)		
Guy Irdaukunda	2018 (Singles)		
Lucas Poullain	2018, 2019 (Singles)		
Florida Intercolleg			
Lex Wood			
	1980 (No. 2 Singles)		
Darryl Weiner	1980 (No. 4 Singles)		
ITA Championships			
Paul Haarhuis	1987 (Singles)		
Dolov Dogion II Ch	amnianahina		
Rolex Region II Ch			
•	1995 (Doubles)		
Ken McKenzie	<u>1995 (Doubles)</u>		
ITA Southeast Region	anal Chamnionchine		
_	2009 (Singles)		
Guy Iradukunda			
<u>ouy fradakanaa</u>	LOTO (OIIIGICO)		
Bedford Cup - Stat	e Championships		
Andres Bucaro	2012 (Doubles)		
Benjamin Lock	2012 (Doubles)		
•	endez 2013 (Singles)		
Chase Wood	2018 (Singles)		
•			
<b>USTA Clay Court In</b>	vitational at Disney		
<u>Cristian Gonzalez M</u>	endez 2012 (Singles)		
Benjamin Lock	2014 (Doubles)		
Marco Nunez	2014 (Doubles)		
Marco Nunez	2016 (Doubles)		
Jose Gracia	<u> 2016 (Doubles)</u>		
Seminole Fall Class			
Ken McKenzie	1991-94 (Singles)		
Brian Stanton	1991-94 (Doubles)		
Ford Lankford	1991, 1992 (Doubles)		
Rick Jacob	1993 (Doubles)		
Jason White	1993 (Singles); 1994 (S/D)		
Antonio Prieto	1994 (Singles/Doubles)		
Alex Golub	1994 (Singles)		
Scott Schuriemen	1994 (Singles)		
Ty Braswell	1995, 1998 (Singles)		

<del>-</del>	1998 (Singles/Doubles)
Chad Mooney	1998 (Doubles)
_	ennis Classic Champions
Jason White	1995 (Singles)
Antonio Prieto	1996 (Singles)
ITA Arthur Ashe Leaders	hip & Sportsmanship Award
	2005 (National)
Vahid Mirzadeh	2011 (National)
	2015 (Southeast)
 ITA Most Improved I	Plaver
Benjamin Lock	2016
Guy Iradukunda	2018 (Southeast)
ITA Senior Player of	the Veer
•	2010 (Southeast)
	2018 (Southeast)
ouy Irauukunua	LOTO (JOURNEGER)
ITA Player to Watch	0000 (1111 )
	2003 (Mideast)
	2008 (Mideast)
Aziz Dougaz	2018 (Southeast)
ITA/Rafael Osuna Sp	ortsmanship Award
Vahid Mirzadeh	2010 (Southeast)
ITA Coach of the Yea	r
Dwayne Hultquist	2013 (Southeast)
Dwayne Hultquist	2018 (Southeast)
IISTA/TTA National Ca	ampus & Community
Outreach Award	ampuo o oommamey
	2013 (National)
ITA Assistant Coach	
Ty Braswell	2003 (Mideast)
	ideast), 2013, 2015 (Southeast)
<u>Mat Cloer</u>	2010 (Southeast)
<u>Kyler DeHeart</u>	2018 (Southeast)
USTA Florida Junior (	Coach of the Year
Nick Crowell	2010
Metro Conference C	oach of the Year
Randy Jobson	1981
Dixie Conference Ch	amnions
	Class B Singles/Doubles)
. , == /5 (	,

1996 (Singles)

Steve Weinstein

### **HONORS & AWARDS**

Davis Cup	Years	Record
Ricardo Bernd (Brazil)	1970	0-1
Rejean Genois (Canada)	1973-1983	13-14
Enrique Andrade (Ecuador)	1974	0-2
Paul Haarhuis (Netherlands)	1990-2005	31-18
Joey Rive (Puerto Rico)	1992-1994	10-9
Benjamin Lock (Zimbabwe)	2010-2015	19-6
Marco Nunez (Mexico)	2011	0-1
Andres Bucaro (Guatemala)	2013-2014	0-3
Alex Knaff (Luxembourg)	2014-18	1-4
Aziz Dougaz (Tunisia)	2015-18	5-4
Sebastian Arcia (Puerto I	Rico) 2018	0-1

1949 (Class C Singles)

1949 Class B Doubles)

Metro	Tournament N	IVP
-------	--------------	-----

Marco Abilhoa	1981, 1982, 1984
Joey Rive	1985
Paul Haarhuis	1987, 1988

### **ACC Champions**

Robert Lanigan Donald Seiffert

ACC Champions	
Brian Stanton	1992 (No. 3 Doubles)
Ford Lankford	1992 (No. 3 Doubles)
Ken McKenzie	1994 (No. 2 Singles),
	1995 (No. 3 Singles)
Art Martinez	1994 (No. 2 Doubles)
Jason White	1994, 1995 (No. 2 Doubles);
	1995 (No. 4 Singles)
Scott Schuriemen	1994 (No. 6 Singles)
Antonio Prieto	1995 (No. 2 Doubles)
Alex Golub	1996 (No. 5 Singles)
Ty Braswell	1997 (No. 2 Doubles)
Yvo Niks	1997 (No. 2 Doubles)
Rodrigo Laub	2002, 2003 (Doubles)
Xavier Luscan	2002 (Doubles)
Mat Cloer	2003 (Doubles)

### **Metro Champions**

Scott Gilmore	1977 (No. 5 Singles)
Allan Bellamy	1979 (No. 3 S/No. 1 D)
Jose Salbi Neto	1979 (No. 1 Doubles)
John McLean	1980 (No. 2 Singles);
1981 (No. 1 Doubles	); 1983 (No. 3 Doubles)
Steve Layton	1980 (No. 5 Singles)
Marco Abilhoa	1980 (No. 2 Doubles);
1981 (No. 1 S/D); 1982 (No. 1 Singles)	
Hernan Luque	1980 (No. 2 Doubles);
1981, 1982 (	No. 3 D); 1983 (No. 1 D)

Robert Burgess	1981 (No. 5 Singles/No. 3
Doul	oles); 1982 (No. 3 Doubles)
Jeff Horine 1983 (No	o. 3 Singles/No. 2 Doubles)
Joey Rive 1983 (No	. 4 Singles/No. 1 Doubles);
	1984, 1985 (No. 1 Singles)
Scott Blessing	1983 (No. 5 Singles/
	No. 2 Doubles)
Myron Flainski	1983 (No. 3 Doubles)
Todd Collings	1987 (No. 5 Singles)
Cary Sochin	1988 (No. 5 Singles)
Neil Krefsky	1991 (No. 1 Doubles)
Stephen Noteboom	1991 (No. 1 Doubles)

### **ITA Achievement Award**

Tom Cundy, '55	2006
-	

### **Team Golden Torch**

<u>'87, '88, '89, '90, '91, '98, '09, '10, '13, '14, '15</u>

### **ITA All-Academic Scholar Athletes**

V ' 1	0000
Xavier Luscan	2002
Andrew Bailey	2009
Chris Reiman	2009
Andres Bucaro	2010
Keith Embree	2010
Jordan Kelly-Houston	2010
<u>Vahid Mirzadeh</u>	2011
Cristian Gonzalez Mendez	2012-15
Blake Davis	2013, 2014
Jack Haffey	2015
Marco Nunez	2015, 2016
Michael Rinaldi	2015, 2016
Jacob Albo	2016
Parker Eversten	2016
Benjamin Lock	2016
Jake Albo	2017
Alex Knaff	2017, 2018
Lucas Poullain	2018

### **FSU Hall of Fame**

Lex Wood	<u>1982</u>
Don Loucks	1985
Dr. Ray Bellamy	1992
Paul Haarhuis	1993
Joey Rive	1999
Hal Schaus	2015

### Jim McKay Scholarship Winner

Cristian Gonzalez Mendez	2015

ACC Academic Honor	Roll
Adam Baron	1993, 1996
Dean Ehrlich	1993, 1994
Patrick Filipsson	1993
Jason White	1993, 1994, 1995
Kenneth McKenzie	1994
Ty Braswell	1996, 1998, 1999
-	7, 1998, 1999, 2000, 2001
Yvo Niks	1997, 1998, 1999
Jay Travis	1997, 1998, 2000
Chad Mooney	1998, 2001
Elliott Elias	2000, 2001
Romain Jurd	2001, 2002, 2003
Xavier Luscan	2001, 2002
Noah Schnell	2001, 2002
Joseph Bassett	5005
Gustav Bucht	5005
Alex Herrera	5005
Chip Webb	2003, 2005
J.P. Bounassar	2004
Jeff Groslimond	2005
Stefan Shaw	2005, 2006
	2005, 2006
Jonathas Sucupira Chris Westerhof	2005, 2006
-	2006, 2007, 2008, 2009
Andrew Bailey Sam Chang	2006, 2007, 2009
Ytai Abougzir	2007, 2009
Jean-Yves Aubone	2007, 2008, 2009, 2010
Michael O'Shea	2007, 2008, 2009
Andres Bucaro	2010, 2011, 2012, 2013
Keith Embree	2010, 2011, 2012, 2013
Owen Long	2010, 2011
Vahid Mirzadeh	2010, 2011
Anderson Reed	2010, 2011, 2013
Connor Smith	2010, 2011, 2010
Dominic Cotrone	2012, 2013, 2014
Blake Davis	2012, 2013, 2014
	dez 2012, 2013, 2014, 2015
D   F	001// 0015 0010
João Gauer	<u>2014, 2015, 2016</u> 2015
	2014, 2015, 2016, 2017
Mayaa Niwaa	201/1 2015 2010
Michael Rinaldi	2015, 2016
Jake Albo	2016, 2017
Aziz Dougaz	2017, 2018
Alex Knaff	2017, 2018
Lucas Poullain	2017, 2018
Lucas Poullalli	בטוו, בטוא

### **ALL-TIME LETTERWINNERS**

Marco Abilhoa, 1979-84 Ytai Abougzir, 2004-07 Jake Albo, 2014-17 Kenny Alcorn, 1963 Brian Alden, 2012 Greg Anderson, 1988-89 Enrique Andrade, 1974-76 Sebastian Arcila, 2018-19 Jean-Yves Aubone, 2007-10

Thomas Babione, 1950-52 Andrew Bailey, 2006-09 Dale Baker, 1969-70 Mike Baldwin, 1963 Adam Baron, 1993-96 Mike Barton, 1966 Joe Bassett, 2000-04 Mick Bassinger, 1970-73 Tom Batchelor, 1955 Stephan Becouarn, 1996 Allan Bellamy, 1976-79 Rebel Bellamy, 1959-61 Paul Bennett, 1963-65 Chet Benson, 1976 Adnris Bergvalds, 1978-79 Ricardo Bernd, 1972-74 Jeff Bingo, 1987 Donald Blair, 1991 Scott Blessing, 1982-84 Dan Boda, 1950-53 Robert Boland, 197-73 João Paolo Bounassar, 2004 Anthony Boulle, 1980-82 Antiony Boune, 1980-62 Clint Bowles, 2008-2011 Ryan Boyajian, 2006-08 Richard Bradley, 1950 David "Ty" Braswell, 1996-99 Shelby Brewer, 1955 Scott Bristol, 1968-70 Scott Bristol, 1968-70 Steward Bruner, 1964-66 Andres Bucaro, 2010-13 Gustav Bucht, 2001 Mark Burchett, 1979 Robert Burgess, 1980-82 Steve Burtt, 1963

Dave Calvert, 1974-76
Randy Cameron, 1963
Andre Cantin, 1974-76
Joe Carnley, 1996-97
Gerald Casas, 1998-99
Don Caton, 1963
Henri Cawthon, 1973
Sam Chang, 2005-08
Don Chao, 1966-67
Chris Cloer, 2006-09
Mat Cloer, 2006-09
Ma

David Danielson, 1967-69 Blake Davis, 2011-14 Jim DeLoach, 1948
Bobby Deye, 2006-08
John De Zeeuw, 1966-71
Steve Diamond, 1972-74
Reggie Dickey, 1963
Lawrence Dickson, 1949-51
Charlie Diggans, 1972-74
Aziz Dougaz, 2016-19
Martin Dundics, 1966-68
Chris Durham, 1988-91
John Dwight, 1977-80

Dean Ehrlich, 1991-95 Jack Egan, 1953 Keith Embree, 2009-10 Hagen Endler, 2003 Scott Espenship, 1987 Mike Etchevarria, 1977 Parker Evertsen, 2015-16

Myrin Falinski, 1982-84 Hamid Faqui, 1969-70 Dick Fischer, 1963 Patrick Filipsson, 1993

Jim Gardner, 1965-67
João Gauer, 2013-15
Rejean Genois, 1972-74
Sterling Gibson, 1974
Scott Gilmore, 1976-79
Robert Golin, 1979-80
Grayson Goldin, 2014
Alex Golub, 1995-98
Cristian Gonzalez Mendez, 2012-15
Jose Gracia, 2014-18
Jason Green, 1994
Kevin Green, 1980-81
Jeff Groslimond, 2003-05
Steve Guse, 1965-66
Greg Gusky, 1989-91

Paul Haarhuis, 1987-88 Jack Haffey, 2014-17 Chris Hagman, 1978-79 Joe Harris, 1955 Herb Hatcox, 1955 Jack Heiss, 1980-81 Alex Herrera, 2001-03 Lex Hester 1957-59 Randy Hock, 1983-85 Jason Hood, 2004-08 Jeff Horine, 1983-84 Bernard Houle, 1972

Michael Ingham, 1997-2000 Guy Iradukunda 2017

Rick Jacob, 1992-93 Juan Martin Jalif, 2019 Jack Jemison, 1963 Randy Jobson, 1966-68 Gordon Jones, 1974-76 Romain Jurd, 2001-03

Neal Karadbil, 1972-73 Jordan Kelly-Houston, 2010-13 Dave Kennedy, 1953 Shawn Kerns, 1982-83 Muhammed Baber Ali Khan, 1978-79 Drew Kirkley, 1993-94 Alex Knaff, 2017-19 Bruce Knittle, 1976-78 Bartosz Koldej, 2001-02 Brad Kolowich, 2002 Davidson Kozlowski, 1998-99 Nel Krefsky, 1989-92 Shannon Krieger, 1987-88 Jeff Krotenberg, 1976

Brian Lafferman, 1989-90 Brad Lamontagne, 1977-78 Ford Lankford, 1992 Russ Langstroth, 1966 Robert Lanigan, 1950 Rodrigo Laub, 2000-03 Steve Layton, 1978-80 Enzo Le Śeguillon, 2019 Richard Legendre, 1972-73 Mike Lelieuvre, 1972 Henner Lenhardt, 1987 Howard Levy, 1958 Richard Lewis, 1966-67 Benjamin Lock, 2012-13; 15-16 Charles Lockhart, 1956 Owen Long, 2009-11 Hernan Luque, 1980-83 Xavier Luscan, 2000-02

Jim Maddock, 1956-58
Bobby Marcher, 1966-68
George Martin, 1950
Joel Martin, 1976
Art Martinez, 1993-94
Bill McClain, 1959
Reid McCree, 2001
Dave McElroy, 1953
Ken McKenzie, 1992-95
Bill McKernie, 1956
John McLean, 1980-83
Vahid Mirzadeh, 2009-11
Bradley Mixson, 2006-08
Don Monk, 1963
Chad Mooney, 1998-2001
Tom Morgan, 1953-55
Clint Murphy, 1966-68

Bryn Nahrung, 2019 Bob Neinken, 1976 Yvo Niks, 1996-99 Jose Salibi Neto, 1978-80 Charles Nordlingh, 1956-57 Stephen Noteboom, 1990-91 Marco Nunez, 2014-16

Mike O'Neil, 1972-74 Juan Ortiz, 1972-74 Michael O'Shea, 2006-08 Jarrod Owen, 2001-02, 04

Murphy Payne, 1994-97 Craig Pendrys, 1982 Terry Poore, 1964-66 Lucas Poullain, 2017-19 Antonio Prieto, 1994-97 Peter Prinos, 1979-81 Al Procopio, 1968-70 Herbert Ouay, 1950 Herb Rap, 1968-70 Anderson Reed, 2010-13 Chris Reiman, 2008-09 Dave Reinhart, 1956 Michael Rinaldi, 2013-16 Joey Rive, 1982-84 Jack Rogers, 1966-68 Russ Rollinger, 1958 Rana Roop Bhullar, 2017 Geoff Roper, 1984 Alex Rucker, 1987-88 Jeff Russell, 1978

Jeff Scarella, 1999-2002 Paul Scarpa, 1960-62 Hal Schaus, 1953-56 Biran Schleiffer, 1991 Noah Schnell, 1999-2001 Scott Schuhriemen, 1993-96 Adam Scwartz, 1989-92 Donald Seifert, 1950 Sonny Sellers, 1957 Fred Serrett, 1956-57, 59 Scott Shepard, 1989 Scott Shields, 1988-91 Rana-Roop Singh Bhullar, 2017-19 Connor Smith, 2010-2011 Sam Smith, 1950 Cary Sochin, 1987-88 Brian Stanton, 1992-95 Sidney Stringer, 1950 John Stupka, 1989-90 Jonathas Sucupira, 2004-07 Alex Sutor, 1958 Dick Sweetman, 1956 Maciek Svkut. 2006-09

Hiro Takata, 1991-92 Heiner Tadault, 2003 Rick Thomas, 1974-77 Richard Thongoana, 2019 Matt Thoren, 1989 Dave Tiedt, 1957 Jay Travis, 1997-2000 Nathan Turney, 1995-96

Erik Ullsten, 1991-92

Doug Vepchula, 1963 Jim Vick, 1968 Jean Paul Vissepo, 1996

Jimmy Wade, 1955
Dick Walker, 1955
Chip Webb, 2002-03
Bill Weeks, 1968
Darryl Weiner, 1981-82
Steve Weinstein, 1996-99
Chris Westerhof, 2003-06
Jason White, 1993-96
Terrance Whitehurst, 2015-18
Terrell Whitehurst, 2015-18
George Williams, 1955
Lex Wood, 1963-65
Chase Wood, 2018-19
Don Wyly, 1953, 55

Jason Zafiros, 2012

# FLORIDA STATE® ESU MEDIA INFORMATION

### A NOTE TO THE MEDIA, FANS AND OPPONENTS

Assistant Athletics Director Elliott Finebloom of the Florida State Sports Information Office is ready to assist you with any questions or requests you may have regarding the 2020 women's tennis program, almanac, coaches and student-athletes. Please do not hesitate to phone - (850) 644-1065, cell - (850) 445-6952, or email – efinebloom@efsu.edu. All package shipments should be sent to Florida State Sports Information, 403 Stadium Drive West, Room D0107, Tallahassee, Fla., 32306.

#### **PLAYERS AND COACHES INTERVIEWS**

All player and coach interviews must be arranged through the Florida State Sports Information Office by contacting Elliott Finebloom at (850) 644-1065 or via cell at (850) 445-6952. Player's home phone numbers and cell phone numbers will not be given to members of the media. Players and coaches should not be called directly under any circumstances including contact through Facebook, Twitter or any other social media outlet.

#### **HOW TO COVER THE SEMINOLES**

Members of the media can access thw 2020 record book online at www.seminoles.com. Updated individual and team stats will be available following every match. Game stories with a box score will be emailed and posted to the official athletic department website at www.seminoles. com following each match. If you would like to be included on an email list, please contact Elliott Finebloom. Media wishing to cover the game from the Scott Speciher Stadium or the stands do not need to request credentials for regular season home matches. Credentials are required for all photographers wishing to gain access during a match. Credentials are also required if Florida State hosts any NCAA Tournament matches.

#### **FSU ON THE WEB**

All game stories, updated stats, weekly releases, photo galleries, live stat links and Seminole soccer news you could ever ask for is available 24 hours a day, seven days a week at www.seminoles.com, the official athletic website for Florida State University. Be sure to make Seminoles.com your first stop for all Florida State women's tennis information.

#### **SPORTS INFORMATION DIRECTORY**



Elliott Finebloom Asst. AD/SID & Digital Media M&W Tennis Contact



Chuck Walsh Deputy SID



Derek Satterfield Sr. Assoc. Communications Director



Steven McCartney
Assistant SID



Christa Salerno Assistant SID



Steve Stone Assistant SID



Bret Clein

Contact Us At: Phone: 850-644-1403 / Fax: 850-644-3820

Address Inquiries To: Florida State Sports Information PO Drawer 2195 Tallahassee, FL 32316

Ship Overnight Packages To: Florida State Sports Information 403 Stadium Drive West, Room D0107 Tallahassee, FL 32306

#### **DIGITAL MEDIA DIRECTORY**



Layne Herdt Assistant Director



Jamaal Simmons Digital Media Producer



Kelsey Wiscinski SID/Social/Digital Media Assistant