BASKETBALL



2017-18 NUMERICAL ROSTER

No.	Name	Pos.	Hgt.	Wgt.	Yr.	Hometown/Last School
0	Phil Cofer	F	6-8	218	Sr.	Fayetteville, Ga./Whitewater
1	RaiQuan Gray	F	6-8	250	Fr.	Ft. Lauderdale, Fla./Dillard
2	CJ Walker	G	6-1	195	So.	Indianapolis, Ind./Arsenal Tech
3	Trent Forrest	G	6-5	215	So.	Chipley, Fla./Chipley
5	PJ Savoy	G	6-4	200	Jr.	Las Vegas, Nev./Sheridan College
11	Braian Angola	G	6-6	195	Sr.	Villanueva, Casanare, Colombia/North Idaho College
12	Ike Obiagu	C	7-0	240	Fr.	Abuja, Nigeria/Greenforest Christian Academy (Ga.)
13	Anthony Polite	G	6-6	210	Fr.	Lugano, Switzerland/St. Andrew's Christian School (Fla
14	Terance Mann	G	6-6	215	Jr.	Lowell, Mass./Tilton School (N.H.)
15	Justin Lindner	G	6-1	175	So.	Memphis, Tenn./Christian Brothers
50	Travis Light	G	6-5	175	RFr.	Vienna, Va./IMG Academy
21	Christ Koumadje	C	7-4	233	Jr.	N'Djamena, Chad/Montverde Academy (Fla.)
23	M.J. Walker	G	6-5	205	Fr.	Jonesboro, Ga./Jonesboro
25	Mfiondu Kabengele	F	6-8	245	RFr.	Burlington, Ontario, Canada/Don Bosco Prep (In.)
31	Wyatt Wilkes	F	6-8	210	Fr.	Orlando, Fla./Winter Park
33	Will Miles	F	6-6	550	RFr.	Orlando, Fla./Trinity Prep
35	Harrison Prieto	F	6-8	215	So.	Mandeville, La./St. Paul's School
40	Brandon Allen	F	6-6	209	Sr.	Milton, Fla./Milton

2017-18 ALPHABETICAL ROSTER

No.	Name	Pos.	Hgt.	Wgt.	Yr.	Hometown/Last School
40	Brandon Allen	F	6-6	209	Sr.	Milton, Fla./Milton
11	Braian Angola	G	6-6	195	Sr.	Villanueva, Casanare, Colombia/North Idaho College
0	Phil Cofer	F	6-8	218	Sr.	Fayetteville, Ga./Whitewater
3	Trent Forrest	G	6-5	215	So.	Chipley, Fla./Chipley
1	RaiQuan Gray	F	6-8	250	Fr.	Ft. Lauderdale, Fla./Dillard
25	Mfiondu Kabengele	F	6-8	245	RFr.	Burlington, Ontario, Canada/Don Bosco Prep (In.)
21	Christ Koumadje	C	7-4	233	Jr.	N'Djamena, Chad/Montverde Academy (Fla.)
50	Travis Light	G	6-5	175	RFr.	Vienna, Va./IMG Academy
15	Justin Lindner	G	6-1	175	So.	Memphis, Tenn./Christian Brothers
14	Terance Mann	G/F	6-6	215	Jr.	Lowell, Mass./Tilton School (N.H.)
12	Ike Obiagu	C	7-0	240	Fr.	Abuja, Nigeria/Greenforest Christian Academy (Ga.)
13	Anthony Polite	G	6-6	210	Fr.	Lugano, Switzerland/St. Andrew's Christian School (Fla.)
35	Harrison Prieto	F	6-8	215	So.	Mandeville, La./St. Paul's School
33	Will Miles	F	6-6	550	RFr.	Orlando, Fla./Trinity Prep
5	PJ Savoy	G	6-4	500	Jr.	Las Vegas, Nev./Sheridan College
5	CJ Walker	G	6-1	185	So.	Indianapolis, Ind./Arsenal Tech
23	M.J. Walker	G	6-5	205	Fr.	Jonesboro, Ga./Jonesboro
31	Wyatt Wilkes	F	6-8	210	Fr.	Orlando, Fla./Winter Park

HEAD COACH

Leonard Hamilton

(16th season at Florida State)

ASSOCIATE HEAD COACH

Stan Jones

(16th season at Florida State)

ASSISTANT COACH

Dennis Gates

(Seventh season at Florida State)

ASSISTANT COACH

Charlton Young

(Fifth season at Florida State)

DIRECTOR OF OPERATIONS

Jacob Ridenhour

STRENGTH AND CONDITIONING

Michael Bradley

BASKETBALL TRAINER

Amanda Robinson

VIDEO COORDINATOR

Dickey Nutt



BY CLASS

FRESHMAN

RaiQuan Gray, Ike Obiagu, Anthony Polite, M.J. Walker, Wyatt Wilkes

SOPHOMORE

CJ Walker, Trent Forrest, Mfiondu Kabengele, Travis Light, Justin

Lindner, Will Miles, Harrison Prieto

IIINTOR

Christ Koumadje, Terance Mann, PJ Savoy

SENIO

Brandon Allen, Braian Angola, Phil Cofer

BY STATE/COUNTRY

Canada Mfiondu Kabengele Colombia Braian Angola

Florida Brandon Allen, Trent Forrest, RaiQuan

Justin Lindner

Travis Light

Gray, Will Miles, Wyatt Wilkes

Phil Cofer, M.J. Walker Georgia Indiana CJ Walker Harrison Prieto Louisiana Massachusetts Terance Mann Nevada PJ Savoy Nigeria: Ike Obiagu Christ Koumadje Senegal: Switzerland: Anthony Polite

BY HEIGHT

Tennessee Virginia

Justin Lindner, CJ Walker PJ Savoy 6'4: M.J. Walker, Trent Forrest, Travis 6'5: Braian Angola, Brandon Allen, 6'6: Terance Mann, Anthony Polite, Will Phil Cofer, RaiQuan Gray, Mfiondu R'R Kabegnele, Harrison Prieto, Wyatt Wilkes 7'0: Ike Obiagu 7'4: Christ Koumadje

BY BIRTHDAY

Jan. 19, 1996: Phil Cofer March 24, 1997: CJ Walker March 28, 1998 M.J. Walker April 6, 1994: Braian Angola April 7, 1999 RaiQuan Gray April 9, 1999 Wyatt Wilkes April 13, 1998: Harrison Prieto June 12, 1998: Trent Forrest June 14, 1996 Travis Light June 21, 1997 Anthony Polite June 27 1998 Ike Obiagu July 7, 1996 Christ Koumadje August 14, 1997: Mfiondu Kabegnele Brandon Allen August 15, 1991: August 25, 1997: Justin Lindner Oct. 6, 1996: PJ Savoy Terance Mann Oct. 18, 1996: Oct. 27. 1997: Will Miles

BY MAJOR

Electrical Engineering: Brandon Allen Social Science: Braian Angola Sociology: Phil Cofer Sport Management: Trent Forrest Marketing: Ike Obiagu

Studies: RaiQuan Gray, Wyatt Wilkes, MJ Walker International Affairs: Christ Koumadje, Mfiondu Kabegnele

Business Management: Travis Light
Math Education: Justin Lindner
Criminology: Terance Mann
Finance: Will Miles, Anthony Polite

Meteorology: Harrison Prieto Social Science: PJ Savoy Sport Management: CJ Walker

TABLE OF CONTENTS

2	Media Information	48	Justin Linder	92	Statistics by Class
4	2017-18 Season Preview	49	Harrison Prieto	94	Year-by-Year Statistics
6	Head Coach Leonard Hamilton	50	Mfiondu Kabegnele	108	Year-by-Year Team Leaders
10	Associate Head Coach Stan Jones	51	Travis Light	109	Single Game and Season Team Records
12	Assistant Coach Dennis Gates	52	Will Miles	110	Miscellaneous and Tucker Center Records
14	Assistant Coach Charlton Young	53	RaiQuan Gray	111	Year-by-Year Results
16	Jacob Ridenhour / Michael Bradley	54	Ike Obiagu	114	Individual ACC Records
17	Erick Casto / Dickey Nutt / Chase Goldstein	55	Anthony Polite	116	Team ACC Records
18	Charlie Hogan / Amanda Robinson / Danielle Bowden	56	M.J. Walker	118	ACC Series Anatomies
19	FSU President John Thrasher / 2017-18 Board of Trustees	57	Wyatt Wilkes	119	Margins / Tournament History
20	Stan Wilcox / Cindy Hartmann / Karl Hicks	59-6	8 2016-17 SEASON REVIEW	120	Tournament History
21	Matt Behnke / Jim Curry / Vanessa Fuchs	60	2016-17 Individual Statistics	124	NCAA Tournament History
22	Dr. Greg Beaumont / Dr. Pam Perrewe / Michele Osborne	61	2016-17 Box Scores	126	All-Time Series Records
23-50	6 2017-18 SEMINOLES	68	2016-17 Individual Game-by-Game Statistics	134	All-Time Results
24	Brandon Allen	69	2016-17 Game-by-Game Team Statistics	141	FSU in the National Polls
28	Braian Angola	70	2016-17 Individual Highs / ACC Review	142	All-Time Versus Opponents in the AP Poll
30	Phil Cofer	71-15	4 RECORDS AND HISTORY	146	Coaching History
34	Christ Koumadje	72	Records and Leaders	148	Basketball Letterman Club
38	Terance Mann	74	1,000 Point Scorers	150	Award Winners
42	PJ Savoy	79	Career School Records by Category	151	FSU All-Americans
44	Trent Forrest	86	All-Time Scoring	152	All-Time Uniform Numbers
46	CJ Walker	91	All-Time Leaders by Category	154	Seminoles in the Pros

2017-18 FLORIDA STATE MEN'S BASKETBALL MEDIA GUIDE CREDITS

The 2017-18 Florida State Men's Basketball Almanac is written and edited by Deputy Director of Sports Information Chuck Walsh with considerable help Elliott Finebloom, Kelsey Bibik, Steven McCartney, Scott Moriak, Derek Satterfield, Bob Thomas, Christa Salerno, Steve Stone, Bret Clein, Blake VonCannon, Sean Asher, Christian Smith, Emily Kirk, Jake Rosuck and Ivan Torres.

Special thanks to Bob Perrone and Andrew Brady for their incredible historical perspectives, statistical help and complete archives of the history of the Florida State Department of Athletics.

Thanks for Old Hat Creative for helping produce another outstanding publication for Florida State University. Thanks to Grant Hawkins for his outstanding designs which give the media guide a great deal of personality.

Photos appear courtesy of Colin Abbey, Steve Chase, Jeremy Esbrandt, Mike Ewen, Perrone Ford, Keenan Hairston, Phil Kelly, Don Juan Moore, Maury Neipris, Ross Obley, Mike Olivella, Bill Pearce, Jeff Romance, Brice Schwartzman, Mitch White and NBA Photos.

Thanks to Nancy, my wife, who is the guiding light in my life. You are absolutely the most amazing person I know.





MEDIA INFORMATION

Welcome to Florida State University. Head Coach Leonard Hamilton, his staff and players welcome your interest and hope you enjoy your visit to Tallahassee, the capital city of the Sunshine State.

COVERING THE 2017-18 SEMINOLES

The 2017-18 Florida State basketball almanac has been produced to assist the media in the coverage of the Seminole men's basketball team. Additional information, including press releases, game notes, photographs, video footage and recent news clips are available upon request to all members of the media. Any questions not covered in this publication may be directed to the Sports Information Office.

Before Your Visit

Credentials for Florida State home games are issued to accredited members of the media only. Working space along press row at the Tucker Center is limited and seats are expressly reserved to those working on deadline, with no exceptions. Children and other non-workers are not allowed in the press area. Requests for credentials should be made to Chuck Walsh, Deputy Director of Sports Information. If you would rather e-mail your request, please do so. The e-mail address is cwalsh@fsu.edu. These requests are accepted from sports editors and sports directors only. Credential requests are carefully screened to insure proper working conditions in the press area. When time permits, a working press pass and a parking pass will be mailed. When mailing is not possible, they will be left at the Media Will Call entrance near the bottom level at the Elephant Doors located in the southwest corner of the Tucker Center. The Media Will Call is located near the television trucks and directly opposite the Florida State Basketball Training Center. Media Will Call is located at this entrance and is open 90 minutes prior to tip-off.

Procedures

All media who wish to cover Florida State athletics will be expected to comply with all of the procedures of Florida State University, the NCAA, the ACC and the FSU Sports Information Office in order to be credentialed.

Photography Credentials

Photographers, too, should make their credential requests at least one week in advance. Strobe lights may be installed in the Tucker Center; arrangements must be made through the Tucker Center at least two weeks prior to gameday. Space for strobe lights is available on a first come, first served basis. Arrangements may be made by calling Brett Eustice at (386) 209-4198. The NCAA has an established policy to control congestion within photography areas on the basketball court. Only photographers on assignment will be issued photo passes along with members of the working television media. Admission to the court and photo baseline is by photo pass only. Photographers, both still and electronic, must shoot from the baselines at the Northeast (visiting bench) or Southeast (Florida State bench) corners of the court. Photographer's floor access is governed by Atlantic Coast Conference and NCAA policy. Please note, only game photographers, no runners, assistants, or producers will have access to the photography areas. Photographer positions are at the complete discretion of the basketball game officials and the members of the Sports Information office at ALL TIMES

Photographers

Florida State reserves the right to admit only those photographers deemed to be on the premises for legitimate media purposes. All photographers working Florida State games should be prepared to show a media ID card and equipment designed to photograph major college basketball. Still photographers will have access to the court only. Any secondary or commercial use of any picture taken by the accredited organization or photographer to whom the credential has been issued (including, but not limited to delayed editorial, advertising sales promotion or merchandise) is prohibited without prior specific, written approval of Florida State University.

Video Services

Florida State's Sports Information Office has the ability to assist networks and television stations by providing video services through Seminole Productions, Inc. (SPI). Please call general manager Mark Rodin at (850) 644-6275 to arrange for the services.

Social Media

The Florida State Sports Information Office is making an effort in 2017-18 to utilize social media as another way of passing information to our fans and those who cover our programs. Media can utilize twitter by following @chuckwalshfsu. Fan feeds for the department of athletics (@seminoles) and the basketball program (@FSUHoops) are available as well. Our Facebook home is located at http://www.facebook.com/fsuseminoles.

<u>Parking</u>

Parking for media covering the Seminoles at the Tucker Center is available on a very limited basis. The media parking lot is located in the main Tucker Center parking lot. Access is via media parking pass only. Vehicles should enter the Tucker Center lot from Pensacola Street. They will then be directed to the appropriate area. Please contact the Sports Information Office in plenty of time to request a parking pass to be mailed or left at your hotel.

Media Services

Weekly Interview Schedule: The Sports Information office will, in conjunction with head coach Leonard Hamilton, establish a weekly interview schedule throughout the 2017-18 season. The schedule, which will vary in accordance with the Seminoles' practice and game schedule, is established to assist the media in their coverage of the Seminoles. The interviews will take place in the Florida State Basketball Training Center and will provide the media with an opportunity to speak with Coach Hamilton as well as various Seminole players. All interview requests must be made in advance and must be made with at least a 24-hour notice. Player's (nor their parents) individual phone numbers will not be given to the media and game day interviews will not be granted until the end of each game. Players will return phone calls at a mutually convenient day and time. Media requests for specific players to be made available should be made to Deputy Director of Sports Information Chuck Walsh.



ACC Coaches' Teleconference

Media members wishing to speak with Head Coach Leonard Hamilton are encouraged to call the Atlantic Coast Conference's weekly coaches' teleconference. Each of the 15 ACC coaches will be featured each Monday from 10:30 a.m. to 1:00 p.m. beginning January 8 and concluding February 26. Each coach will be available for comments and the field questions for 10 minutes beginning with Brad Brownell of Clemson and concluding with Mike Brey of Notre Dame. Florida State's Leonard Hamilton is available from 11:40 a.m. – 11:50 a.m. The weekly press conference can be accessed by calling (800) 679-2940. Coaches that have a Monday night game will not take part on that day's teleconference.

ACC Basketball Coaches Teleconference

Brad Brownell, Clemson	10:30
Josh Pastner, Georgia Tech	10:40
Kevin Keatts, NC State	10:50
Kevin Stallings, Pittsburgh	11:00
Tony Bennett, Virginia	11:10
Danny Manning, Wake Forest	11:20
Jim Christian, Boston College	11:30
Leonard Hamilton, Florida State	11:40
David Padgett, Louisville	11:50
Jim Boeheim, Syracuse	Noon
Jim Larrañaga, Miami	12:10
Roy Williams, North Carolina	12:20
Buzz Williams, Virginia Tech	12:30
Mike Krzyzewski, Duke	12:40
Mike Brey, Notre Dame	12:50

Covering Practice

Florida State practices are generally closed. However, a select number of practices will be open to the media. Please contact Chuck Walsh for a schedule of open practices.

Website: www.seminoles.com

All of Florida State's news releases and statistics, as well as other information pertaining to the athletic department may be accessed via the World Wide Web at www.seminoles. com. Feature stories on each of the players can be found directly on their individual bio pages.

XOS Digital Exchange

The Florida State Sports Information Office has partnered with XOS Digital in order to provide over-the-air television stations with instantaneous access to video content. The partnership involves the use of the company's Digital Media Xchange Server that will allow television stations to pull down video content year round. The data transfer is much faster than a traditional FTP service allowing very large files to be downloaded in just minutes. The password protected video FTP site will host weekly interviews and video from home game. Please contact Chuck Walsh (cwalsh@fsu.edu) if you are interested in creating an account that gives you access to video clips.

MEDIA / SID STAFF

Seminoles.com/FSU Athletics Digital Media

The Digital Media Office at the Florida State Department of Athletics is responsible for presenting the Seminoles online. The Digital Media Offices are located of the second floor of the Moore Athletics Center. The office manages Florida State's official website along with social media, online stores, auctions and promotional and championship links associated with the sites. Seminoles.com provides live game audio featuring the "Voice of the Seminoles" Gene Deckerhoff and Keith Jones, live in-game statistics, unique written and video content aimed at engaging and informing Seminole fans, access to Florida State Facebook and Twitter pages (/FSUMBaskeball; @Seminoles; @fsuhoops) was well as rosters, schedules, media guides, game notes and more).

GAME DAY SERVICES

Media Room

The media room at the Tucker Center is located beneath the west side of the arena in Meeting Room B.

Visiting Radio

Phone lines are reversed for both the Florida State and visiting radio network on the court level of press row. The broadcast rights to the game are granted to visiting radio stations on a reciprocal basis. Phone lines are available through an ACC agreement. Please contact Chuck Walsh of the Sports Information Office for the details.

Press Meals

A buffet dinner is available in the Seminole Spirit Room to members of the media with a meal ticket attached to their credential. Television crews may be provided with meal tickets to accommodate talent and producers. Any catering needs for television crews should be addressed to Brett Eustice of the Tucker Center (386) 209-4198.

Postgame Press Conference

Postgame interviews with the respective head coaches are held in the media room (Meeting Room B) at the conclusion of the game. The head coach of the visiting team will be brought to the interview room immediately after the game. He will be followed by Seminole head coach Leonard Hamilton. The Florida State locker room is open to credentialed media for a brief period after Coach Hamilton concludes his comments to the team. This is in accordance with ACC rules. The visiting team's locker room access policy is determined by officials of that school. On the road, the Florida State players will be available in the locker room after Coach Hamilton concludes his remarks to the team and has left for the interview room. No live television shots, except those by the network televising the game live, will be allowed until after Coach Hamilton and the players have fulfilled their usual postgame interview responsibilities.

Postgame Statistics

Statistical packets, including running play-by-play, first half and final box scores and postgame quotes, are compiled and available to the media at press row and in the press room following each game.

BASKETBALL HISTORY

First Year of Basketball 1948 All-Time Record 1,141-811 (.584) Years in NCAA Tournament 15 All-Time NCAA Postseason Record 16-15 (.516) Years in NIT Tournament 10 All-Time NIT Postseason Record 11-10 (.524) Last NCAA Appearance 2017/Second Round Opponent/Result Xavier def. Florida State, 91-66

BASKETBALL COACHING STAFF

Head Coach/Alma Mater/Year Record at School/Years Career Record/Years **Basketball Office Phone Best Time To Reach Coach Associate Head Coach** Assistant Coach **Assistant Coach Director of Operations** Athletic Trainer Coach Hamilton's Assistant Coaches' Assistant Strength Coach Video Coordinator Video Assistant **Equipment Manager**

Leonard Hamilton/Tennessee Martin/1971 282-196 (Entering 16th year) 482-406 (Entering 30th year) (850) 644-1461 Through Sports Information Stan Jones/Memphis/1984 Dennis Gates/California/2002 Charlton C.Y. Young/Ga. Southern/1994 Jacob Ridenhour/Auburn/1995 Amanda Robinson/UCF/2012, FSU/2014, 2016 Keenah Lambert Renee Andrews Mike Bradley Dickey Nutt

TEAM INFORMATION

2016-17 Overall Record 2016-17 Conference record/finish Final Ranking (poll)

Starters returning/lost Letterwinners returning/lost

SPORTS INFORMATION OFFICE

Assistant AD/Sports Information Director Deputy Director of Sports Information/ Men's Basketball Contact

Office Phone Cell Phone Fmail Address Twitter Web Address

Sports Information Fax Press Row Phone Director of Football Communications

Associate Sports Information Director Assistant Sports Information Director Assistant Sports Information Director Assistant Sports Information Director Assistant Sports Information Director Sports Information Assistant Digital Media Producer Assistant Director of Digital Media Senior Writer / Digital Media **Digital Media Specialist**

Associate Sports Information Director

SID Mailing Address

Overnight Address

26-9 12-6/2nd

Chase Goldstein

Erick Casto

T16 - Associated Press 24 - USA Today

1/4 8/5

Elliott Finebloom

Chuck Walsh (850) 644-1077 (850) 694-2540 cwalsh@fsu.edu @chuckwalshfsu www.seminoles.com (850) 644-3820 (850) 224-2098 Derek Satterfield **Bob Thomas** Kelsey Bibik Christa Salerno Steven McCartney Scott Moriak Steve Stone **Bret Clein**

Layne Herdt Tim Linafelt Eric Todoroff

Corrina Dolan

P.O. Box 2195 Tallahassee, Fla. 32316 2216 University Center D Tallahassee, Fla. 32315

MEDIA INFORMATION

Radio Network Seminole/IMG Radio Network

Radio Contact Phil Brame IMG College 540 N. Trade St. Winston-Salem, NC 27101 (336) 529-8799

Play-By-Play Announcer Gene Deckerhoff 2704 Vassar Road Tallahassee, Fla. 32309 (850) 599-2051

Color Announcer Keith Jones 3068 Hawks Landing Dr. Tallahassee, Fla. 32308 (850) 878-5200



Chuck Walsh Elliott Finebloo Digital Media



Derek Satterfield Director of Football **Bob Thomas** Communications



Scott Moriak Steven McCartney





Christa Salerno





2017-18 SEASON PREVIEW



Seminoles one of the top guard tandems in the ACC. With one season of Division I play and a summer as a starter for the national team of Colombia, Angola will play with a great deal of confidence as a senior. His shooting display in scoring 17 points against Notre Dame in the semifinals of the 2017 ACC Tournament illustrated his importance to the Seminoles during the upcoming season. Junior PJ Savoy, a long range shooting specialist who led the Seminoles with his .400 mark from 3-point range, proved multiple times last season that there are not many better shooters in college basketball when he sees the orange on the rim.

Hamilton has built Florida State to excel at the defensive end of the court and this year will be no different. Expect center Christ Koumadje (40 blocked shots in 35 games) and freshman Ike Obiagu to patrol the paint. The two will prove to be a potent defensive pair and two of the top shot blockers in the nation. Phil Cofer, a senior, has been one of the Seminoles' best frontcourt finishers during his career and Mfiondu Kebengele, who redshirted last season, is waiting to display his offensive and defensive talents after polishing his skills last year.

he Florida State men's basketball team is the third winningest team in ACC play since the start of the 2006 season. During that period of 12 years, the Seminoles have won nearly 65 percent of their games, played in the NCAA Tournament five times and cemented themselves as one of the most exciting teams in college basketball.

Led by two-time ACC Coach of the Year Leonard Hamilton, Florida State is one of the most experienced teams in the nation's best conference. The Seminoles return eight players who averaged in double-figure minutes last season when they finished in second place in the ACC standings and tied the program record with a No. 3 seed in the NCAA Tournament.

Forward Terance Mann returns as the Seminoles' leading scorer (8.4 ppg) and rebounder (4.5 rpg) after starting 34 of 35 games as a sophomore. Mann has played in 69 games during the first two seasons of his career. The versatile leader has displayed the ability to get to the basket and has proven to be one of the ACC's strongest rebounders throughout his career. His skill set allows him to play as a big guard and as a powerful, athletic forward who is ranked in the top-20 in school history with a career shooting percentage of nearly 60 percent.

Sophomores CJ Walker and Trent Forrest, along with junior college transfers Braian Angola and PJ Savoy will anchor the Seminoles' backcourt. All four were valuable contributors both offensively and defensively a year ago as Florida State came within one win of matching the school record for victories in a season.

Walker's success as a freshman handling the basketball (1.8:1 assist:turnover ratio) and Forrest's defensive ability on the perimeter (1.3 steals per game) give the



2017-18 SEASON PREVIEW






"We have a strong group of players who have come together as a team. Each player makes us better as a team." - FSU HEAD COACH LEONARD HAMILTON

The Seminoles' recruiting class – headlined by McDonald's All-American M.J. Walker – is once again one of the top groups of newcomers in the ACC. Joining Walker is Obiagu, 6-8 power forward RaiQuan Gray, guard Anthony Polite and forward Wyatt Wilkes.

Walker, a well-built wing player, could have the most impact of any of the newcomers on the Seminoles' roster. His addition to its roster gives Florida State a terrific shooter (both inside and outside of the 3-point line) and a player who is excellent in the open court.

"Our summer trip to Jamaica really helped our team," said Hamilton, the eighth-winningest coach in ACC history. "We have a strong group of players who have come together as a team. Each player makes us better as a team and all of them really understand the team concept. We are going to continue to play a lot of guys a lot of minutes because that's the type of roster we have assembled. We are going to win by committee and that's a formula that has worked very well for us here at Florida State."





LEONARD HAMILTON

- HEAD COACH
- 16TH SEASON AT FLORIDA STATE
- TENNESSEE-MARTIN, 1971 | AUSTIN PEAY, 1973



16TH SEASON AT FLORIDA STATE (282-196, .590 WINNING PERCENTAGE)

30TH SEASON AS A COLLEGIATE HEAD COACH (482-406, .543 WINNING PERCENTAGE)

The most successful coach in Florida State history, Leonard Hamilton is the Seminoles' all-time winningest coach and is the eighth winningest coach in ACC history. He became the Seminoles' winningest coach as Florida State defeated Pittsburgh on March 7, 2015 and became the eighth all-time winningest coach in ACC history as he guided the Seminoles past Samford on Dec. 19, 2016. Hamilton enters the 2017-18 season as the eighth winningest coach in ACC history (282 overall wins) and is less than 50 wins behind Terry Holland of Virginia for seventh highest win total in the nation's most storied and illustrious conference – the ACC.

Under Hamilton and since the start of the 2005-06 season, the Seminoles are the third winningest overall program in the ACC with 282 wins and are one of only three teams that have won at least 60 percent of its games. Florida State is one of only three teams in the ACC that averages at least 21 wins or more per season and is one of only three teams that has won at least 20 games in a season nine times in the last 12 years.

Under Hamilton, the Seminoles have won at least 20 games in nine of his 15 years and have advanced to the postseason in 11 of his 15 seasons at Florida State.

Hamilton has earned three National Coach of the Year awards, two Atlantic Coach Conference Coach of the Year awards, two Big East Coach of the Year awards, led his teams to eight NCAA Tournament appearances and 19 postseason appearances, to the 2012 ACC Championship (as the head coach at Florida State) and to the 1978 National Championship (as an assistant coach at Kentucky). He is the only person to earn Coach of the Year honors multiple times in both the ACC and the Big East.

Hamilton led the Seminoles to the first ACC basketball championship in school history in 2012, is among the leaders in the ACC and the nation in recruiting and coaching NBA talent, has made appearing in the NCAA Tournament an expected part of the Seminoles' schedule each season and made the program one of the tougher teams to prepare for on a nightly basis.

In 2012, Hamilton led the Seminoles to a school-record fourth consecutive NCAA Tournament appearance, to a school record-tying 12-4 record in ACC play, to a third consecutive third place finish in the ACC standings, to two wins each over Duke and North Carolina (two of the top four winningest programs in college basketball history), to wins over an ACC-leading six nationally ranked teams and to victories over each of the four Tobacco Road teams in the ACC (Duke, North Carolina, NC State and Wake Forest) for the first time in school history. While finishing the season in the NCAA Tournament for the fourth consecutive season, the Seminoles were ranked No. 10 in the final Associated Press poll and No. 15 in the final ESPN/USA Today poll.

Hamilton was named the ACC Coach of the Year in 2012 for the second time in his career as the Seminoles solidified their position as one of the top teams in the ACC. With their 3-0 record in the 2012 ACC Tournament, the Seminoles won a single-season school-record 15 ACC games. With wins over No. 4 North Carolina and No. 6 Duke to begin the ACC 2012 schedule, the Seminoles spent the majority of the conference season in first place in the ACC standings.

"Leonard Hamilton has done a brilliant job at Florida State," said the Duke Basketball Report.

Hamilton was the Washington Wizards' head coach in 2001 and the head coach at the University of Miami (1991-2000) and at Oklahoma State University (1987-90) before he was named the seventh head coach in Florida State men's basketball history on March 19, 2002.

In a recent Athlon Sports ranking of the ACC's top coaches, Hamilton was an easy choice among the top ACC coaches.

Said Athlon's editors: "Leading one of the stingiest defensive teams in the country, Hamilton coached Florida State to one of the best four-year runs at Florida State from 2009-12. For the first time in program history, the Seminoles won at least 20 games and at least 10 ACC games in four consecutive seasons. A one-point loss in overtime to VCU in 2011 prevented the Seminoles from reaching the Elite Eight. In 2012, the Seminoles became only the second team not named Duke or North Carolina to win the ACC Tournament since 1996. Hamilton has proven himself capable of building consistent basketball programs at football schools by leading Miami to three consecutive NCAA Tournament appearances to wrap up his 10-season tenure with the Hurricanes in 2000. The coaches were ranked on a mix of past accomplishments with consideration for career trajectory over the next five seasons or so. Rankings take Xs and Os acumen and recruiting prowess into account along with success in the regular season and postseason."

More important in Hamilton's eyes than the championships, the NCAA Tournament appearances and the wins, is the overwhelming success that his players have achieved in the classroom.

Florida State enjoyed its best year ever in the classroom in 2017. The Seminoles earned a team grade point average of 3.034 - the highest during Head Coach Leonard Hamilton's 15-year tenure at Florida State and the highest among all male athletic teams at Florida State. The Seminoles had nine players earn a 3.0 or better GPA during the fall semester and 13 players finished with a GPA of 3.0 or better during the spring semester when they earned a team GPA of 3.222 Florida State was one of nine teams who played in the 2017 NCAA Tournament and earned an NABC Team Academic Excellence award. The Seminoles were joined by Butler, Gonzaga, Princeton, Purdue, Kansas, Louisville, Notre Dame and West Virginia on that select list. The Seminoles were one of three ACC teams with cumulative GPA's at 3.0 or above, nine Seminoles were named to the ACC Honor Roll (Brandon Allen, Dwayne Bacon, Phil Cofer, Trent Forrest, Justin Lindner, Will Miles, Michael Ojo (graduate student), Harrison Prieto and CJ Walker) while Forrest was named to the 2017 ACC All-Academic Basketball team.


For Florida State under Hamilton, the academic achievements of his players is a long standing tradition of classroom success. During Hamilton's tenure as a head coach at Florida State, Miami and Oklahoma State dating back to 1988, more than 94 percent of his players have earned their degrees. Under Hamilton, the Seminoles were one of seven ACC teams credited with a perfect APR score in 2016 and are among the ACC leaders in the most recent five-year period.

The Academic Progress Rate, which was developed in 2003, holds institutions accountable for the academic progress of their student-athletes through a team-based metric that accounts for the eligibility and retention of each student-athlete for each academic term.

Hamilton is the first coach to lead Florida State to nine consecutive postseason appearances as the Seminoles participated in the 2009, 2010, 2011 and 2012 NCAA Tournaments and played in the NIT in 2006, 2007, 2008, 2013 and 2014. Hamilton has guided 12 of his 15 Seminole teams into postseason play.

Under Hamilton, Florida State has developed and lived up to its reputation as the nation's best defensive team.

The Seminoles led the NCAA in field goal percentage defense in both 2010 and 2011, becoming one of only six teams in NCAA history to lead the nation in field goal percentage defense in consecutive seasons. The Seminoles' .363 field goal percentage mark in 2011 was the best in the ACC since 1960 (a span of 52 years). Florida State led the ACC in field goal percentage defense during each of the four consecutive years (2009, 2010, 2011 and 2012) it played in the NCAA Tournament under Hamilton. It marked the first time in ACC history that any team led the league for four consecutive seasons in the field goal percentage defense category. Florida State led the ACC in blocked shots and steals in 2012 in becoming only the fourth team in history to lead the ACC in bloth blocked shots and steals in the same season.



EXPERIENCE AS A COACH

2002-Pr.	Head Coach, Florida State University
2000-01	Head Coach, Washington Wizards
1990-00	Head Coach, University of Miami
1986-90	Head Coach, Oklahoma State
1980-86	Assoc. Head Coach, Univ. of Kentucky
1974-80	Assistant Coach, Univ. of Kentucky
1973-74	Assistant Coach, Austin Peay State
1971-73	Grad. Assistant, Austin Peay State

AS A PLAYER

1969-71	Two-year letterman,
	University of Tennessee-Martin
1966-68	Two-year letterman,
	Gaston Community College

EDUCATION

1973	M.A. Physical and Health Education,
	Austin Peay State
1971	B.S. Physical Education,
	University of Tennessee-Martin

PERSONAL

Full Name J. Leonard Hamilton

The Seminoles have also earned great success against ranked teams under Hamilton. The Seminoles defeated No. 1 ranked Duke in Tallahassee on Jan. 12, 2011 to mark the third time under Hamilton that Florida State has defeated the nation's top ranked team. Hamilton has guided Florida State to wins over No. 1 ranked Duke twice (Jan. 12, 2011 and March 1, 2006), as well as No. 1 North Carolina on March 14, 2009, in the semifinals of the ACC Tournament).

Under Hamilton, Florida State has defeated 39 nationally ranked teams during his 15 years in Tallahassee. Included in those wins are seven victories over nationally ranked Duke teams. With two victories over nationally ranked Duke, North Carolina and Virginia teams in 2012, the Seminoles led the ACC with six victories over nationally ranked teams in winning Florida State's first ever ACC Championship.

Hamilton annually attracts the nation's top talent to Tallahassee and helps those players reach their goals of not only playing at the next level, but of excelling academically and earning their degrees.





CAREER HIGHLIGHTS

- 2009 Basketball Times National Coach of the Year
- 2000 BCA National Coach of the Year
- · 1995 United Press International National Coach of the Year
- 1999 Eastern Basketball Coach of the Year
- 2009 and 2012 ACC Coach of the Year
- 1995 and 1999 Big East Coach of the Year
- The only coach to win ACC and Big East Coach of the Year honors multiple times
- One of 15 men to earn ACC Coach of the Year and Big East Coach of the Years honors multiple times in each league
- Led Florida State to the 2012 ACC Championship the first ACC basketball championship in school history
- Led Florida State to a school-record four consecutive NCAA Tournaments (2009-12)
- Led Florida State to the 2009 NCAA Tournament after a 10-year absence from the tournament for the program
- Led Miami to three consecutive NCAA Tournament appearances for the first time in school history (1998-00)
- Led the Hurricanes to the school's first NCAA Sweet 16 appearance in 1999-00
- Led the Hurricanes to back-to-back 20-win seasons for the first time since 1965 in 1999 and 2000
- Led Florida State to three consecutive NIT appearances 2006, 2007, 2008
- Led Florida State to the second round of the NIT in 2004 for the Seminoles' first postseason appearance since 1998
- · Led Florida State to the semifinals of the 2014 NIT
- Led Miami to NIT appearances in 1995 and 1997 the first postseason appearances in 31 years (1964)
- Led Oklahoma State to back-to-back NIT appearances (1989, 1990), the first consecutive postseason appearances for OSU since 1954
- Ended the 2011-12 season ranked 10th by the Associated Press the Seminoles' highest ranking since 1993
- Ended the 1998-99 season ranked 10th by the Associated Press the Hurricanes' highest AP ranking since 1960
- The Seminoles ranked No. 1 nationally in field goal percentage defense in 2010 and 2011
- · The Hurricanes ranked nationally in field goal percentage defense in 1998
- 55 of 60 seniors who completed their eligibility under Hamilton while he has been the head coach at Florida State have earned their degrees
- 28 of 31 seniors who completed their eligibility under Hamilton while he was the head coach at Miami earned their degrees.
- 11 Top-20 recruiting classes
- A member of the athletics Hall of Fame at Tennessee-Martin (charter member), Austin Peay, University of Miami and Gaston County in his home state of North Carolina.
- First Associate Head Basketball Coach in Kentucky history
- · Was an assistant coach on Kentucky's 1978 NCAA Championship team



At Florida State, Hamilton has recruited and coached three of the Seminoles' four all-time All-ACC First Team selections Tim Pickett (2004), Al Thornton (2007) and Toney Douglas (2009) as well as the only two players in school history to earn ACC Defensive Player of the Year honors (Toney Douglas in 2009 and Chris Singleton in 2010 and 2011). Hamilton has coached 15 All-ACC selections in his first 15 seasons (only 15 Seminole players had earned All-ACC honors in Florida State's first 11 years in the ACC), 12 selections to the ACC All-Defensive Team, six members of the ACC All-Rookie Team and five members of the All-ACC Tournament team. Following Florida State's victory over North Carolina in the 2012 ACC Tournament Championship game, Michael Snaer was named the Most Valuable Player of the Tournament (a first in Seminole basketball history) while Snaer and Luke Loucks were named to the All-Tournament First-Team. Dwayne Bacon (five) and Malik Beasley (three) won the ACC Rookie of the Week award a combined eight times during the 2015-16 season.

Hamilton has also coached two All-Americans at Florida State – Thornton in 2007 and Douglas in 2009. Thornton and Douglas were both All-American Third-Team and All-ACC First-Team selections during their Seminole careers.

With 11 NBA Draft selections under Hamilton since 2004, the Seminoles are tied for fourth in the ACC for the most draft picks. Five Seminoles have been selected in the first round (Al Thornton in 2007, Toney Douglas in 2009, Chris Singleton in 2011, Malik Beasley in 2016 and Jonathan Isaac in 2017). Isaac was the third Draft Lottery selection in school history and the second highest overall pick in school history. Only North Carolina (21), Duke (20), Syracuse and (16) and Louisville (11) have more NBA Draft picks since 2004 than Hamilton and Florida State among the current 15 ACC Teams.

Hamilton attended the 2017 NBA Draft as he celebrated with both Jonathan Isaac and Dwayne Bacon as they were both selected and appeared on stage at the draft at the Barclays Center in New York. He was also at the 2007 NBA Draft to watch as Al Thornton became only the second Draft Lottery selection in school history as he was picked with the 14th overall selection by the Los Angeles Clippers. He was with 2009 NBA First Round selection Toney Douglas when his amme was called by the Los Angeles Lakers. Hamilton watched as Solomon Alabi and Ryan Reid were selected in the second round of the 2010 NBA Draft and reveled when Chris Singleton became the first round pick of the Washington Wizards in 2011.

Hamilton watched with great pride as All-ACC selection Bernard James was selected in the second round of the 2012 NBA Draft. James arrived at Florida State in 2010 after serving in the United States Air Force during three tours of duty in Iraq, Afghanistan and Qatar and only two years of junior college basketball at Tallahassee Community College. He left Florida State after two years with his Bachelor's Degree in Social Science and an ACC Championship to begin his professional career with the Dallas Mavericks.

Florida State has had at least one player selected in the NBA Draft in 10 of the last 13 seasons. Under Hamilton, the Seminoles have been represented in the NBA Draft by Jonathan Isaac (2017 by the Orlando Magic), Dwayne Bacon (2017 by the New Orleans Pelicans and traded on draft night to the Charlotte Hornets). Malik Beasley (2016 by the Denver Nuggets in the first round), Bernard James (2012 by the Cleveland Cavaliers and traded on draft night to the Dallas Mavericks), Chris Singleton (2011 by the Washington Wizards), Solomon Alabi (2010 by Dallas and traded on draft night to Toronto), Ryan Reid (2010 by Indiana and traded on draft night to Oklahoma City) and Toney Douglas (2009 by the Los Angeles Lakers and traded on draft night to the New York Knicks). Douglas was a member of the Miami Heat's NBA Eastern Conference Champions and NBA Finals runner-up team in 2014.

With top-10 recruiting classes in 2015 and 2016, Hamilton has continued to stock the Seminoles' program with the nation's top talent. The Seminoles recruiting class was ranked No. 3 in 2015 and No. 8 in 2016. Florida State's 2015 recruiting class included High School All-American Dwayne Bacon, NBA First Round selection Malik Beasley, the Gatorade Player of the Year (in New Hampshire) Terance Mann, and center Christ Koumadje (a member of the 2015 high school national championship team). The Seminoles' 2016 class is just as loaded with High School All-American Jonathan Isaac, one of the leading all-time scorers in Florida prep basketball history in Trent Forest and the runner up for the Mr. Basketball award in the tradition rich state of Indiana in CJ Walker.

Hamilton came to Florida State after 10 seasons at the University of Miami.

In his final season at Miami, Hamilton guided the Hurricanes to their second straight 20-win season, a share of the Big East regular season championship and the school's first trip to the Sweet 16 of the NCAA Tournament. The Hurricanes finished 23-11, including a 13-3 conference record, and were ranked 23rd in the nation in the final Associated Press poll and 20th in the final USA Today/ESPN poll.

Under Hamilton's leadership, Miami became one of the nation's top programs, advancing to postseason play five times in his final six seasons with three consecutive NCAA Tournament appearances in 1998, 1999 and 2000. Miami's winning records in his final six seasons meant the Hurricanes joined Syracuse and Connecticut as the only Big East schools to have an overall winning record from 1995-2000. The Hurricanes' 48-22 Big East mark over his last four seasons tied Connecticut for the best conference record over that period. Over his last two seasons, Miami registered a league-best 28-6 conference record for an .824 winning percentage.



In his final season at Miami, Hamilton's Hurricanes recorded three wins over ranked teams including a 74-70 home win over No. 18 St. John's, marking the sixth straight season Miami had defeated a ranked opponent in the Miami Arena. In the 40 seasons prior to Hamilton's arrival, the Hurricanes reached the postseason just four times including one NCAA tournament appearance (1960).

Along with the rise of the Hurricanes' program, Hamilton's players also continued to develop and win individual awards. In 2000, guard Johnny Hemsley earned All-Big East Second Team honors while center Mario Bland earned All-Conference Third-Team honors. In 1999, Hemsley and forward Tim James earned All-Big East First Team honors. The Hurricanes and Syracuse (twice) were the only schools to have two players earn All-Big East First Team honors in the same season at least once during Hamilton's tenure at Miami. In 10 seasons under Hamilton, the Hurricanes had 13 All-Conference selections.

In 1998-99, Tim James was named Big East Co-Player of the Year, along with Connecticut's Richard Hamilton, and Johnny Hemsley was selected as the league's Most Improved Player.

Miami's rise began in 1994-95 when Hamilton led the Hurricanes to the greatest single season turn-around in Big East history. Picked to finish at the bottom of the Big East Conference standings, Hamilton guided the Hurricanes to a fifth-place finish and a berth in the National Invitational Tournament – Miami's first postseason appearance in 31 years. The Hurricanes' nine-win conference win increase tied Louisiana Tech for the best in the nation. Miami's eight-win overall improvement tied for the third best single season increase in school history.

At the conclusion of the 1995 season, Hamilton was named the United Press International National Coach of the Year. He was also recognized as the Big East Coach of the Year for the first time. He was named Big East Coach of the Year for the second time in 1999 and was honored as the Eastern Basketball Coach of the Year. In 2000, he was named the Black Coaches Association (BCA) Coach of the Year.

For his work both on and off the court, Hamilton was honored as one of four finalists for the 2000 Coach Wooden "Keys to Life" Award. The award is given annually to a coach who best exemplifies Coach John Wooden's philosophy of emphasizing that impacting the life of a student is more significant than any winning percentage. He was named one of Tallahassee's Top 33 citizens in 2004 by the Tallahassee Democrat, inducted into the Gaston County (N.C.) Hall of Fame in 2007 and was honored by his hometown of Gastonia, N.C. in 2012 for his accomplishments during his career.

He played at Gaston College where he set a school record by scoring 54 points in a game, and later at the University of Tennessee-Martin.

LEONARD HAMILTON'S COACHING RECORD

COLL	CCTATE	COACHING	DECODE
1.111	FISIAIF	I.IIAI.HINIT	KFI.IIKII

1987-88	Year	School	Record	Winning Pct.	Postseason
1988-89	1986-87	Oklahoma State	8-20	.286	
1989-90 Oklahoma State 17-14 .548 NIT 2nd Rou 1990-91 Miami 9-19 .321 1991-92 Miami 8-24 .250 1992-93 Miami 10-17 .370 1993-94 Miami 7-20 .259 1994-95 Miami 15-13 .536 NIT 1st Rou 1995-96 Miami 15-13 .536 1996-97 Miami 16-13 .552 NIT 1st Rou 1997-98 Miami 18-10 .643 NCAA 1st Rou 1998-99 Miami .23-7 .767 NCAA 2nd Rou 1999-90 Miami .23-11 .676 NCAA Sweet 2002-03 Florida State .1+15 .483 2003-04 Florida State .1+15 .387 2004-05 Florida State .12-19 .387 2005-06 Florida State .1-19 .387 2005-07 Florida State 2006-07 Florida State 2007-08 Florida State 2008-09 Florida State 2009-10 Florida State 2009-10 Florida State 2010-11 Florida State 2011-12 Florida State 2011-13 Florida State 2011-15 Florida State	1987-88	Oklahoma State			
1990-91 Miami	1988-89	Oklahoma State	17-13		NIT 2nd Round
1991-92 Miami	1989-90	Oklahoma State	17-14		NIT 2nd Round
1992-93 Miami 10-17 .370	1990-91	Miami	9-19	.321	
1993-94 Miami 7-20 .259	1991-92	Miami	8-24	.250	
1994-95 Miami	1992-93	Miami	10-17	.370	
1995-96 Miami	1993-94	Miami	7-20	.259	
1996-97 Miami	1994-95	Miami	15-13	.536	NIT 1st Round
1997-98 Miami	1995-96	Miami	15-13	.536	
1998-99 Miami 23-7	1996-97	Miami	16-13	.552	NIT 1st Round
1999-00 Miami 23-11	1997-98	Miami	18-10	.643	NCAA 1st Round
2002-03	1998-99	Miami	23-7	.767	NCAA 2nd Round
2003-04	1999-00	Miami	23-11	.676	NCAA Sweet 16
2003-04	2002-03	Florida State	14-15	.483	
2004-05					NIT 2nd Round
2006-07	2004-05	Florida State	12-19	.387	
2006-07	2005-06	Florida State	20-10	.667	NIT 2nd Round
Professional State	2006-07	Florida State		.629	NIT Quarterfinals
ACC Championship Gar	2007-08	Florida State	19-15	.559	NIT 1st Round
2009-10 Florida State 22-10 .688 NCAA First Rou	2008-09	Florida State	25-10	.714	NCAA First Round
2010-11 Florida State 23-11 .676 NCAA Sweet					ACC Championship Game
2011-12	2009-10	Florida State	22-10	.688	NCAA First Round
ACC Champio 2012-13 Florida State 18-16 .529 NIT 1st Rou 2013-14 Florida State 22-14 .611 NIT Semifin. 2014-15 Florida State 17-16 .515 2015-16 Florida State 20-14 .588 NIT 2nd Rou 2016-17 Florida State 26-9 .743 NCAA Second Rou Totals 482-406 .543 19 Postseason Appearanc APPEARANCES At Oklahoma State 56-63 .471 2 Postseason Appearanc At Miami 144-147 .495 5 Postseason Appearanc At Florida State 256-187 .578 11 Postseason Appearanc AF Florida State 256-187 .578 11 Postseason Appearanc	2010-11	Florida State	23-11	.676	NCAA Sweet 16
ACC Champio 2012-13 Florida State 18-16 .529 NIT 1st Rou 2013-14 Florida State 22-14 .611 NIT Semifina 2014-15 Florida State 17-16 .515 2015-16 Florida State 20-14 .588 NIT 2nd Rou 2016-17 Florida State 26-9 .743 NCAA Second Rou Totals 482-406 .543 19 Postseason Appearanc APPEARANCES At Oklahoma State 56-63 .471 2 Postseason Appearanc At Miami 144-147 .495 5 Postseason Appearanc At Florida State 256-187 .578 11 Postseason Appearanc At Florida State 256-187 .578 11 Postseason Appearanc	2011-12	Florida State	25-10	.714	NCAA 3rd Round
2012-13					ACC Champions
2013-14 Florida State 22-14 .611 NIT Semifin. 2014-15 Florida State 17-16 .515 2015-16 Florida State 20-14 .588 NIT 2nd Rou 2016-17 Florida State 26-9 .743 NCAA Second Rou Totals 482-406 .543 19 Postseason Appearanc APPEARANCES At Oklahoma State 56-63 .471 2 Postseason Appearanc At Miami 144-147 .495 5 Postseason Appearanc At Florida State 256-187 .578 11 Postseason Appearanc PROFESSIONAL COACHING RECORD	2012-13	Florida State	18-16	.529	NIT 1st Round
2014-15 Florida State 17-16 .515 2015-16 Florida State 20-14 .588 NIT 2nd Rou 2016-17 Florida State 26-9 .743 NCAA Second Rou Totals 482-406 .543 19 Postseason Appearanc APPEARANCES At Oklahoma State 56-63 .471 2 Postseason Appearanc At Miami 144-147 .495 5 Postseason Appearanc At Florida State 256-187 .578 11 Postseason Appearanc PROFESSIONAL COACHING RECORD PROFESSIONAL COACHING RECORD 10 Postseason Appearanc		Florida State	22-14	.611	NIT Semifinals
2016-17 Florida State 26-9 .743 NCAA Second Rou Totals 482-406 .543 19 Postseason Appearanc APPEARANCES At Oklahoma State 56-63 .471 2 Postseason Appearanc At Miami 144-147 .495 5 Postseason Appearanc At Florida State 256-187 .578 11 Postseason Appearanc PROFESSIONAL COACHING RECORD	2014-15		17-16	.515	
APPEARANCES 482-406 .543 19 Postseason Appearance At Oklahoma State 56-63 .471 2 Postseason Appearance At Miami 144-147 .495 5 Postseason Appearance At Florida State 256-187 .578 11 Postseason Appearance PROFESSIONAL COACHING RECORD	2015-16	Florida State	20-14	.588	NIT 2nd Round
APPEARANCES At Oklahoma State 56-63 .471 2 Postseason Appearance At Miami 144-147 .495 5 Postseason Appearance At Florida State 256-187 .578 11 Postseason Appearance PROFESSIONAL COACHING RECORD	2016-17	Florida State	26-9	.743	NCAA Second Round
At Oklahoma State 56-63 .471 2 Postseason Appearance At Miami 144-147 .495 5 Postseason Appearance At Florida State 256-187 .578 11 Postseason Appearance PROFESSIONAL COACHING RECORD	Totals		482-406	.543	19 Postseason Appearances
At Oklahoma State 56-63 .471 2 Postseason Appearance At Miami 144-147 .495 5 Postseason Appearance At Florida State 256-187 .578 11 Postseason Appearance PROFESSIONAL COACHING RECORD	APPEARA	NCES			
At Miami 144-147 .495 5 Postseason Appearance At Florida State 256-187 .578 11 Postseason Appearance PROFESSIONAL COACHING RECORD	At Oklahoma	State	56-63	.471	2 Postseason Appearances
At Florida State 256-187 .578 11 Postseason Appearance PROFESSIONAL COACHING RECORD			144-147	.495	5 Postseason Appearances
	At Florida Sta	ate	256-187		11 Postseason Appearances
2000-01 Washington Wizards (NBA) 19-63 .231	PROFESS:	IONAL COACHING RECO	ORD		
	2000-01 Was	shington Wizards (NBA)	19-63	.231	

Hamilton was inducted into the Tennessee Sports Hall of Fame in 2013. As one of the top players at the University of Tennessee-Martin during his playing career, Hamilton's roots run deep in the state of Tennessee. A walk-on at the UT-Martin, he served as a team captain during his senior season. Hamilton received both the team's Most Valuable Player Award

and the Best Defensive Player award his senior season and is

a charter member of the school's Hall of Fame.

50th Anniversary Gala on May 16, 2015.

Hamilton's induction into the Tennessee Sports Hall of Fame marks the fifth Hall of Fame he will be a member of during his illustrious career. He is also a member of the Austin Peay State University, University of Tennessee at Martin and University of Miami athletic Hall of Fames. Hamilton received the 2015

Alumnus of Distinction award from Gaston (N.C.) College at its

In 2016 he was the commencement speaker at Chipola College in Florida.

Hamilton went to Miami from Oklahoma State where he spent four years rebuilding the Cowboys' program. He led them to consecutive appearances in the NIT, the first back-to-back postseason appearances for OSU since the 1953 and 1954 seasons. While at Oklahoma State, he recruited and coached former Florida State assistant coach Corey Williams who, as the head coach at Stetson, led the Hatters to the cusp of the NCAA Tournament in 2016.

Prior to his tenure at Oklahoma State, Hamilton was on the staff at the University of Kentucky where he spent 12 seasons with one of the top programs in the country. From 1974-80, he

served as an assistant coach, and in 1980 he was honored by being named the first associate head coach in Kentucky basketball history. During his 12 seasons at Kentucky, the Wildcats registered a 296-83 (.781) record, won eight SEC regular season championships, two SEC tournament titles, went to three Final Fours and won the national title in 1978.

Hamilton's coaching career began at Austin Peay State University where he served as a graduate assistant from 1971-73 and then as a full-time assistant from 1973-74. The Governors won back-to-back Ohio Valley Championships in Hamilton's last two seasons at the school. Hamilton recruited and coached James "Fly" Williams, the 1974 conference Player of the Year and two-time all-conference selection. Williams was a two-time consensus All-America in 1973 and 1974, the only two-time All-America in school history. The Governors won the OVC Championship and played in the NCAA Tournament in 1973.

Hamilton's legacy extends across the nation as eight of his former assistant coaches have moved on to become head coaches at the Division I level. Included on the list are Corey Williams (Stetson), Tim Carter (South Carolina State), Andy Enfield (Southern California), Tony Sheals (Virginia Union), Dwight Freeman, Randy Lee, Dickey Nutt (Southeast Missouri), John Phillips and Bill Self (Kansas).

He earned his Bachelor's Degree in Physical Education from Tennessee-Martin in 1971 and received his Master's Degree in Physical and Health Education from Austin Peay State in 1973.



STAN JONES

- ASSOCIATE HEAD COACH
- 16TH SEASON AT FLORIDA STATE
- MEMPHIS, 1984 | MEMPHIS, 1990



Stan Jones, the longest tenured assistant coach in the ACC, is in his 16th season at Florida State and 22nd as an assistant to Seminole head coach Leonard Hamilton. He has helped the Seminoles compile an impressive list of accomplishments including the 2012 ACC Championship, a school-record four consecutive NCAA Tournament appearances (2009-12), a school-record nine consecutive postseason appearances (2006-14), the first two appearances in the ACC Championship game in school history (2009 and 2012) and 125 ACC victories.

His drive and determination as both a recruiter and a coach are two of the main reasons why Florida State is the third-winningest program in the ACC since the start of the 2005-06 season. Since the 2009 season, Florida State is tied for third in ACC Tournament championship game appearances and is one of only four teams to make multiple ACC tournament championship game appearances.

Jones helped direct the Seminoles to their first-ever ACC Championship (2012) and has been on the bench for more wins over the nation's No. 1 ranked team (three), more wins over nationally ranked teams (39) and more 20-win seasons (nine) than any coach in school history. In 2017, the Seminoles won a near school-record 26 games, tied the Florida State record with 12 ACC wins, finished in second place in the ACC standings and earned a No. 3 seed in the NCAA Tournament.

Jones is consistently recognized as one of the top assistant coaches in the nation and has worked tirelessly to help build the Seminoles into a consistent winner – into a program that is the third winningest in the ACC in the last 12 years. Jones has been on the bench for three of the Seminoles' top five-winningest seasons in school history and helped lead Florida State to 95 wins from 2009-12 – the winningest four-year period in Florida State history. The Seminoles also set a four-year Florida State record with 43 regular season ACC wins and 48 overall ACC wins.

Jones has coached in five of the last nine NCAA Tournaments and helped the Seminoles to the Sweet 16 of the 2011 NCAA Tournament. He helped guide Florida State to the first ACC Championship in school history in 2012 and to four straight NCAA Tournament appearances from 2009-12. The Seminoles have won more ACC games in 15 years with Jones on the sideline (125) than they did in their first 11 years in the ACC (70) and he has helped the program increase its winning percentage in conference games by more than 10 percent.

Jones has systematically helped assemble then expertly coached winning basketball players and teams to heights unmatched in the programs he has worked to build. He helped coach Miami to a regular season championship in the Big East in 2000, only six years after the Hurricanes went winless in Big East play. He helped coach Mississippi State to the SEC Tournament Championship in 2002 – a title that marked only the second tournament championship in school history. At Florida State, Jones helped the Seminoles win the ACC Tournament in 2012. Florida State's ACC Championship is the most significant championship in Jones' career considering the Seminoles defeated two of the top four all-time winningest programs (Duke and North Carolina) in the semifinals and championship games of the event.

Jones has helped the Seminoles build a solid program by doing what he does as well as any coach in the country: recruit outstanding talent and develop those signees into NBA level players. A total of 11 Seminoles have become NBA Draft choices during his tenure at Florida State.

His coaching philosophies have helped Florida State become one of the nation's top defensive teams and his ability to teach the game of basketball has transformed the Seminoles in to one of the most fundamentally sound teams in the nation.

FLORIDA STATE IN THE NCAA TOURNAMENT

Jones has helped Florida State advance to five NCAA Tournaments including coaching the Seminoles to an appearance in the Sweet 16 of the 2011 NCAA Tournament. The Seminoles played in a school-record four consecutive NCAA Tournaments (2009-12) after playing in the NCAA Tournament only four times in the 13 years prior to Jones' arrival in Tallahassee. After winning a school-record tying 12 ACC regular season games and winning the 2012 ACC Championship, the Seminoles tied the school record by earning a No. 3 seed in the East Region in the NCAA Tournament. It had been 19 years since the Seminoles had earned a seed higher than No. 5 in the NCAA Tournament. Florida State was a No. 5 seed in the 2009 NCAA Tournament. The Seminoles tied the school record in both 2012 and 2017 as they earned a No. 3 seed in the 2017 NCAA Tournament.

2017 SEASON

Florida State enjoyed one of the most successful seasons in school history in 2017 as it finished with a 26-9 overall record, a 12-6 mark in ACC play, a second place finish in the ACC standings, a school-record tying No. 2 seed in the ACC Tournament and a school-record tying No. 3 seed in the NCAA Tournament. Florida State's 26 wins fell one win short of tying the school record for wins while its 12 ACC wins during the regular season tied the school record for ACC wins in a single season. Jones helped coach Florida State to a school-record tying seven wins over nationally ranked teams including wins over five nationally ranked teams in a six-game stretch in December and January.

AN INCREDIBLE SIX-GAME STRETCH IN 2017

Jones helped the Seminoles prosper during one of the greatest six-game stretches in NCAA history as Florida State burst onto the national scene with a 5-1 record with wins over No. 11 Virginia (60-58, Dec. 31), No. 21 Virginia Tech (93-78, Jan. 7), No. 7 Duke (88-72, Jan. 10), No. 15 Notre Dame (83-80, Jan. 15) and No. 12 Louisville (Jan. 21, 73-68) in one of the greatest six-game spans in school and ACC history. The Seminoles' 5-1 record in the six-game stretch is the best by an ACC team in league history against six consecutive nationally ranked teams. Florida State was ranked No. 6 nationally following its win over Louisville.

2012 SEASON

Florida State won its first ever ACC Championship in 2012 as it swept through the ACC Tournament with wins over Miami in the quarterfinals, No. 2 seeded and No. 6 ranked Duke in the semifinals and No. 1 seeded and No. 4 ranked North Carolina in the Championship game. The Seminoles finished the 2012 season with a 25-10 overall record and a school-record tying 12-4 mark in ACC play. Florida State earned the automatic bid to the NCAA Tournament as the ACC Champion and played in its school-record fourth consecutive NCAA Tournament where it advanced to the third round for the second consecutive season. The Seminoles defeated an ACC-high six ranked teams including both Duke and North Carolina twice and defeated each of the four Tobacco Road teams in the ACC (Duke, North Carolina, NC State and Wake Forest) in the same season for the first time since joining the ACC for the 1991-92 season.

FLORIDA STATE AND THE NATIONAL POLLS

Florida State has become a fixture in the national rankings with Jones on the Seminoles' bench. The Seminoles were ranked No. 6 in the nation during the 2016-17 season and finished the year ranked No. 16 by the Associated Press and No. 24 in the ISA Today Coaches poll. On the strength of its first ACC Tournament championship and second 25-win season in four years, Florida State was ranked in the top 15 of both major national polls to end the 2012 season - No. 10 by the Associated Press and No. 15 in the ESPN/USA Today Coaches polls.

FLORIDA STATE VS. RANKED TEAMS

Florida State has defeated 39 nationally ranked teams during Jones's 15 years as the associate head coach of the program. Included in those 39 wins over ranked teams are six victories over nationally ranked Duke teams including two when the Blue Devils were ranked No. 1 in the country at the time (March 1, 2006, 79-74 and Jan. 12, 2011, 66-61). Florida State has defeated four top-five and six top-10 ranked Duke teams with Jones on Florida State's staff. Jones has also helped Florida State earn three of the programs four all-time victories over the nation's No. 1 ranked team. In addition, with two victories over nationally ranked Duke, North Carolina and Virginia teams in 2012, the Seminoles led the ACC with six victories over nationally ranked teams on the way to winning Florida State's first ever ACC Championship. The Seminoles defeated No. 11 ranked Virginia and No. 20 Notre Dame during the 2015-16 season – both teams advanced to the Elite Eight of the NCAA Tournament. Florida State tied the school record as it defeated seven nationally ranked teams during the 2016-17 season.

NATIONAL RECOGNITION

As one of the top coaches in all of college basketball, Jones has been recognized several times for his achievements. As recently as 2012, he was selected as part of the elite group of assistant coaches from the input of more than 450 head and assistant coaches from around the nation.

COLLEGE COACHES WITH EXTRAORDINARY PROMISE

Jones was praised for his high basketball IQ, success, incredible ability to coach players, the respect he has earned from each of the players he has coached during his career, his teaching ability and knowledge of how to implement strategy as a member of a select panel at the 2012 NCAA Final Four in New Orleans. Said ESPN. com Insider David Thorpe: 'I consider Stan Jones the best "coach" that works as an assistant in the NCAA. He has been Leonard Hamilton's right-hand man when they turned around the programs at the University of Miami and now at Florida State. But unlike many assistant coaches, Jones had extensive experience and incredible success as a high school coach in Tennessee, winning multiple state titles while being considered one of the top-five prep coaches in the country. In addition to becoming a top recruiter, Jones is a big part of what Florida State does from a philosophical standpoint (like fronting the post at all times — no other team does so) as well as being the loudest voice at every FSU practice. His command of the game and its nuances rival that of Roy Williams and Coach K… both of whom incidentally lost to FSU a combined four times (in 2012)."

AN IMPACT RECRUITER ACCORDING TO ESPN'S JAY BILAS

Jones was also praised for his recruiting and teaching abilities by expert analyst Jay Bilas of ESPN who selected an outstanding group of five recruiters who have a huge impact in recruiting players and building programs. Said Bilas: "Jones is one of the most respected assistant coaches in basketball and is another



basketball man who is not at all about being flashy. He is about teaching and coaching, and about giving back to the game and those who play it. There is a perception out there that the best recruiters are younger assistant coaches. Jones is clear evidence that is not always the case. He has been in the game forever, never misses an important detail and really does his homework. The results are clear. There is no way that Florida State would be as successful in identifying and securing talent without Jones. He is truly outstanding."

HAILED AS A TOP ASSISTANT COACH IN 2014 BY SPORTS ILLUSTRATED

In 2014 Jones was on a short list of assistant coaches deemed ready for head coaching jobs as determined by Pete Thamel and Brian Hamilton of Sports Illustrated. He was characterized by two current Division I head coaches as "a guy ready for the leap who is detail-oriented and has helped rebuild after rebuild."

ONE OF THE TOP-15 BEST ASSISTANT COACHES IN COLLEGE BASKETBALL

Jones was named as one of the top-15 assistant coaches in all of college basketball by Daniel O'Brien of the Bleacher Report in 2012. He is one of only three assistant coaches from the ACC named to the list. Said Daniels: "It's tough to give North Carolina and Duke a run for their money in the ACC, but with Stan Jones' help, the Florida State Seminoles have achieved that and more. During his tenure assisting Leonard Hamilton, Jones has guided the team toward the top of the conference. The Seminoles went from a cellar-dwelling squad eight years ago to ACC tournament champs in 2012. The program has seen a drastic improvement in recruiting during Jones' decade in Tallahassee, and he's been able to maximize almost every prospect's potential."

POSTSEASON AND NBA DRAFT

In his 21 years as a coach at the collegiate level (all under Seminole head coach Leonard Hamilton), Jones has helped 17 different teams into postseason play including nine into the NCAA tournament. He has also recruited and coached 17 different NBA Draft selections, including seven first round picks.

DRAFT PICKS

With 11 NBA Draft selections in the last 15 years, including five first round selections, Jones has helped Florida State become one of the top collegiate producers of NBA talent since his arrival in 2002. Florida State's five first round selections in the NBA Draft in the last 14 seasons is more than Florida State produced during the decade of the 1990's (four) and nearly as many as were produced in the first 50 years of the program (six). Jonathan Isaac was the No. 6 overall pick in the 2017 NBA Draft by the Orlando Magic while Dwayne Bacon began his NBA career with the Charlotte Hornets in 2017 after he was the 40th overall pick in the 2017 NBA Draft. After

leading Florida State to the 2012 ACC Championships, Bernard James was the 33rd overall selection in the 2012 NBA Draft. Chris Singleton was selected as the 18th overall selection in the 2011 NBA Draft and joined Al Thornton (14th overall selection in 2007) and Toney Douglas (29th overall selection in 2009). Singleton was a two-time ACC Defensive Player of the Year, Thornton was only the second NBA Draft Lottery selection in school history and Douglas was an All-ACC First Team selection as a senior. In the 2010 NBA Draft, Solomon Alabi and Ryan Reid became the first Seminole duo to be drafted in the same year since Doug Edwards and Sam Cassell were both chosen as first round selections in 1993. Tim Pickett, who earned All-America Honorable Mention and All-ACC First Team honors during his two year career at Florida State, was a second round pick of the New Orleans Hornets in 2004, while Von Wafer was a second round pick of the Los Angeles Lakers in 2005. Alexander Johnson was an All-ACC pick and was selected in the second round of the 2006 NBA draft by the Indiana Pacers, With 12 draft selections since 2004, Florida State



radels. With 12 trains selections since 2004, 1 white Seminoles were one of only two ACC teams to have at least one player drafted each year from 2004-07, and in 2010 were one of two ACC teams (Georgia Tech) to have two players selected in the same draft.

BERNARD JAMES - FROM THE AIR FORCE TO THE NBA

Jones took particular pride in his coaching success when Florida State's Bernard James was selected with the 33rd overall selection in the 2012 NBA Draft. Jones was a driving force behind the incredible all-around improvement of James who did not play high school basketball and served three tours of duty in Afghanistan and Qatar in the United States Air Force. James came to Florida State two years of junior college basketball experience under his belt and left for the NBA after earning All-ACC, All-ACC Tournament and ACC All-Defensive Team honors in becoming the face of the Seminole program for two years. James closed his career ranked in the top-five for blocked shots and field goal shooting percentage despite playing only two years as a Seminole

NBA DRAFT CHOICE SOLOMON ALABI

In 2009, Jones helped sophomore center Solomon Alabi achieve All-ACC Third Team and ACC All-Defensive honors after earning Freshman All-America Honorable Mention and All-ACC Freshman honors in 2008. Jones was largely responsible for the development of Alabi who led the ACC in blocked shots in both 2008 and 2009. The 7-footer came to Tallahassee with seemingly limitless potential and Jones helped Alabi reach that potential. Alabi earned ACC All-Defensive team honors and became only the seventh freshman in league history to lead the conference in blocked shots with 73. In his second full season of action, Jones helped the center reach even greater heights as he improved in nearly every category including rebounds per game (6.6 to 6.2), points per game (8.4 to 11.7), blocked shots (73 to 75), and free throw percentage (.680 to .794). Alabi led the team in points and blocked shots per game as well as free throw percentage. Alabi's development allowed him to become the second round draft choice of the Dallas Mavericks in 2009.

NBA DRAFT PICKS AL THORNTON, TIM PICKETT AND DWAYNE BACON

Jones is also largely credited with the development of 2007 NBA Lottery Draft pick Al Thornton, who came to Florida State as a little-known freshman in 2004 and finished his career as one of the top players in school history. After averaging just 2.8 points and 7.9 minutes played as a freshman, Thornton left Florida State for the NBA as an All-America Third Team and All-ACC First Team selection, the runner-up ACC Player of the Year and the eighth-leading all-time scorer in Seminole basketball history. Thornton was named to the NBA All-Rookie Team in his first professional season. Jones's coaching talents have also been extolled for his work with Tim Pickett, who came to Florida State as a junior college transfer and left as an All-ACC First Team selection and an NBA Draft pick. Dwayne Bacon, who led the Seminoles in scoring in both the 2016 and 2017 seasons, was the 40th overall pick in the 2017 NBA Draft, and begins his professional career with the Charlotte Hornets this season.

FIRST ROUND NBA DRAFT PICKS IN 2016 AND 2017

Jonathan Isaac (No. 6 overall pick by the Orlando Magic in 2017) and Malik Beasley (No. 19 overall pick by the Denver Nuggets in 2016) have both been selected in the first round of the last two NBA Drafts. Isaac became the third Draft Lottery selection following his freshman All-American season in 2017 while Beasley was the fourth Seminole player picked in the first round during the Jones era at Florida State following his freshman All-American season in 2016

Year	School	Overall/Conference F	Record Accomplishments
1995-96	Miami		
	***************************************	15-13/8-10 Big East	Big East Tournament, Quarterfinals
1996-97 1997-98	Miami Miami	16-13/9-9 Big East	NIT, Big East Tournament, Quarterfinals
	***************************************	18-10/11-7 Big East	NCAA South Region, First Round
1998-99	Miami	23-7/15-3 Big East	NCAA East Region, Second Round
1999-00	Miami	23-11/13-3 Big East	Big East Co-Champions
0004.00	Missississi Otali	07.040.0000	NCAA South Region Semi-Finalis
2001-02	Mississippi State	27-8/10-6 SEC	SEC Champions
0000 00	Florida Otali	44.45/4.40.400	NCAA Midwest Region, Second Round
2002-03	Florida State	14-15/4-12 ACC	ACC Tournament Quarterfinals
2003-04	Florida State	19-14/6-10 ACC	NIT Second Round
2004-05	Florida State	12-19/4-12 ACC	Defeated No.3-Ranked Wake Fores
2005-06	Florida State	20-10/9-7 ACC	NIT Second Round- Defeated No.1-Ranked Duke
2006-07	Florida State	22-13/7-9 ACC	NIT Quarterfinals-Defeated No. 3-Ranked Florida
2007-08	Florida State	19-15/7-9 ACC	NIT First Round- Defeated No. 24- ranked Florida
2008-09	Florida State	25-10/10-6 ACC	NCAA Tournamen
			ACC Tournament Championship Game
			Defeated Four Ranked Teams
2009-10	Florida State	22-10/10-6 ACC	NCAA East Regional, First Round
2010-11	Florida State	23-11/11-5 ACC	NCAA Southwest Regional Sweet 10
2011-12	Florida State	25-10/12-4 ACC	NCAA Tournament East Region, Third Round
			ACC Champions
2012-13	Florida State	18-16/9-9 ACC	NIT First Round
2013-14	Florida State	22-14/9-9 ACC	NIT Semifinals
2014-15	Florida State	17-16/8-10 ACC	Defeated No. 23 Miami (Fla.
2015-16	Florida State	20-14/8-10 ACC	NIT Second Round
2016-17	Florida State	26-9/12-6 ACC	NCAA Tournament, 2nd Round

ALL-ACC SELECTIONS

Since joining the ACC in 1992, Florida State has produced four All-ACC First Team selections, and Jones has helped coach three of them - Tim Pickett, Al Thornton and Toney Douglas. In total, he has coached 11 all-conference selections, with four All-ACC Second Team selections and four Third Team All-ACC selections on top of the three first team selections. In helping the Seminoles become the nation's most dominant defensive team, Jones has played an integral role in coaching the ACC Defensive Player of the Year four times at Florida State. All-American Toney Douglas was named the league's top defender in 2009 while Chris Singleton earned the honor in both 2010 and 2011. Michael Snaer was named to the ACC All-Defensive Team in 2013 and Okaro White was named to the team in 2014.

FSU TEAM STATISTICAL IMPROVEMENT

Jones is an extraordinary teacher of defensive principles and the Seminoles have deservedly earned the reputation as the best defensive team in all of college basketball. The statistics validate the reputation. Florida State has ranked in the nation's top-10 in field goal percentage defense in four of the last seven seasons and has advanced to the NCAA Tournament each time they ranked in the top 10. Not only was Florida State's .363 field goal percentage defense in 2011 the fifth best mark in NCAA history – but it was the best in the ACC since 1960. The Seminoles led the NCAA in field goal percentage defense in both 2010 and 2011. Jones' coaching helped Miami lead the nation in field goal percentage defense during the 1998-99 season. Florida State has led the ACC in field goal percentage defense four of the last seven years including a league record four consecutive seasons (2009-12) and led the ACC in blocked shots and steals in 2012, becoming only the furth team in league history to lead the ACC in both blocked shots and steals in the same season. Florida State has led the ACC in blocked shots in four of the last six seasons and is the league's best overall shot blocking team in the last seven years

SUCCESS AT MISSISSIPPI STATE

Jones helped lead Mississippi State to a school-best No. 3 seed in the 2002 NCAA tournament. The Bulldogs captured the school's second SEC tournament championship with victories over No. 11-ranked Florida and No. 8-ranked Alabama in the title game of the SEC Tournament. Mississippi State also recorded the school record for most wins in a single season with 27 in his only season in Starkville.

IN THE NBA WITH THE WASHINGTON WIZARDS

Jones was an assistant coach to Leonard Hamilton with the Washington Wizards in 2001.

MIAM:

Jones began his collegiate assistant coaching career at Miami under Hamilton in 1996. During his career at Miami, he helped guide the Hurricanes to a 95-54 record for a .638 winning percentage and three NCAA Tournament appearances. The 95 wins (19.0 wins per season) were the most in a five-year period for the program since the 1959 through 1964 seasons. Miami won 23 games in both 1999 and 2000 to mark only the third time in program history (and first time since 1964) that the program had won at least 20 games in consecutive seasons.

MIAMI POSTSEASON

In his final four seasons at Miami, Jones helped guide the Hurricanes to four postseason tournament appearances, a regular season Big East championship and the school's first ever NCAA Tournament "Sweet 16" appearance in 2000. Miami won a then-school record 23 games in 1999 on its way to the school's first ever top-10 national ranking. The Hurricanes were ranked No. 10 in the season ending Associated Press poll in 1999.

INCREDIBLE HEAD COACHING SUCCESS

Jones won four state championships and had a winning percentage of nearly 80 percent as the head coach at First Christian Academy in Memphis (1981-90) and at Jackson Academy in Mississippi (1990-95). He won two association championships at First Christian and two at Jackson Academy while earning Coach of the Year Honors twice in Mississippi (state Coach of the Year) and three times in Tennessee (district Coach of the Year). Jones won a total of eight district championships (five at First Christian and three at Jackson Academy) and was the head coach of the state of Tennessee All-Star team in 1989 and the head coach of the state of Mississippi All-Star team in 1994. He amassed a head coaching record of 353-91 for a .795 winning opercentage.

PERSONA

The 57-year-old Jones is married to the former Olga Campos. The couple has a daughter, Shannon (35) (son-in-law Kass Bottini), and a son, Adam (33). Shannon and Kass welcomed the family's first grandchild, Kaleb (eight), into the world right after the Seminoles' run in the ACC Tournament championship game and the NCAA Tournament in March of 2009, his second grandchild, Jacob (six), just after the Final Four in 2011 and his third, Daniel (three), during the summer recruiting period in 2014.



DENNIS GATES

- ASSISTANT COACH
- SEVENTH SEASON AT FLORIDA STATE
- CALIFORNIA, 2002

Dennis Gates, who has distinguished himself as one of the top coaches and recruiters in all of college basketball, is in his seventh season as a member of Leonard Hamilton's coaching staff at Florida State University. With three NBA Draft picks in the last two seasons – including one lottery pick – Gates has helped revitalize the Seminoles' pipeline to the NBA. Florida State is recruiting at a level never before seen in Tallahassee and Gates' tireless efforts as a national and worldwide recruiter have helped the Seminoles recruit the nation's top talent to Tallahassee.

Gates' ability to recruit star basketball players since joining Hamilton's staff in 2011 is evident when one scans Florida State's current and recent rosters. The players who have helped the Seminoles reach the postseason and who make up their 2017-18 roster ranked in the nation's top-100 players when they were recruited including 2017 NBA Lottery pick Jonathan Isaac (No. 9), 2017 NBA Draft choice Dwayne Bacon, (No. 22), NBA free-agent signee Xavier Rathan-Mayes (No. 24), freshman M.J. Walker (No. 24), sophomore Trent Forrest (No. 45), senior Phil Cofer (No. 56), sophomore CJ Walker (No. 82), and junior Terance Mann (No. 94).

Gates connects with players and families like very few college basketball coaches can. It's his ability to connect with a recruit and then help them reach the next level of basketball during their collegiate careers that makes Gates so incredibly successful.

With Gates on the staff, the Seminoles have firmly established themselves as the third-winningest program in the ACC in the last 12 years (since the 2005-06 season) in total wins (259). The Seminoles are joined by only Duke and North Carolina as the three teams who have won more than 60 percent of their ACC games in the last 12 seasons.

Gates was an integral member of the Seminoles' coaching staff in 2012 when the Seminoles won their first ACC Championship in school history, played in the NCAA Tournament for the school-record fourth time (also in 2012), finished the season ranked in the top-15 by the major polls, defeated an ACC-best six ranked teams, tied the school record for ACC wins with a 12-4 mark in ACC play, beat Duke and North Carolina twice each for the first time in school history, beat all four Tobacco Road teams in the same season for the first time and finished in the top-10 in the NCAA statistics in both field goal percentage defense and blocked shots.

One of the sharpest minds in college basketball, Gates was hired as a graduate assistant at Florida State in 2005. After stops at Marquette, Cal and in the NBA with the Los Angeles Clippers, he coached at Northern Illinois in 2008 and was elevated to the position of associate head coach after just one season with the Huskies. At only 28 years of age, was one of the youngest associate head coaches in all of college basketball. He was Northern Illinois' lead recruiter, coached the Huskie guards and helped numerous players earn All-Mid-American Conference and MAC All-Freshman honors during his two years there.

OUTSTANDING RECRUITING SUCCESS

Gates has been instrumental in bringing in four consecutive top-15 ranked recruiting classes full of talent to Florida State and works daily to ensure that effort continues. In the last three recruiting cycles, Gates has helped recruit 11 players who were judged to be four- or five-star recruits including McDonald's All-American M.J. Walker (a freshman on the Seminoles' 2017-18 team), Jordan-Brand All-American Jonathan Isaac (the No. 6 overall section in the 2017 NBA Draft) and McDonald's All-American Dwayne Bacon (the No. 40 overall selection in the 2017 NBA Draft). He has helped assemble top-ranked recruiting classes at each of his first four coaching stops -- Florida State, Cal, Nevada and Northern Illinois. The many players he has had a hand in recruiting have become the cornerstones of their respective programs and future NBA and professional players. His 2006 class at Cal included four top-150 recruits; Taylor Harrison, All Pac-10 guards Patrick Christopher, Jerome Randle and All Pac-10 power forward and 2008 NBA first-round draft pick Ryan Anderson. Following the 2006-07 season, Anderson was selected to the Pac-10 All-Freshman team. Malik Beasley, a freshman on Florida State's 2015-16 roster, was a first round selection of the Denver Nuggets in the 2016 NBA Draft.

GATES' SUCCESS WITH FLORIDA STATE'S GUARDS

Gates, who excelled as a combo guard during his playing career, has mentored the Seminoles' guards during his career in Tallahassee. He has worked with Luke Loucks (who set an ACC Tournament championship game record with 13 assists in the Seminoles' 2012 ACC Championship clinching victory over North Carolina), Ian Miller (who was named as the ACC's Sixth Man of the Year in 2014), Devon Bookert (one of the greatest shooters in school history), Xavier Rathan-Mayes (who earned All-ACC Freshman and All-ACC Honorable Mention honors in 2015 and All-ACC Defensive Team honors in 2017) and Beasley (who was a first round NBA selection in 2016).



POSTSEASON EXPERIENCE

Gates helped coach the Seminoles into the 2017 NCAA Tournament – the fifth team at Florida State he has helped coached into the postseason. The Seminoles tied the school record as they earned a No. 3 seed and advanced to the second round of the tournament. Gates has helped coach the Seminoles to five postseason appearances in his first six years at Florida State – the NCAA Tournaments in 2012 and 2017 and to the NIT in 2013, 2014 and 2016. Gates helped the Seminoles reach the semifinals of the NIT in 2014 to mark only the second time in school history they had advanced to the Final Four of the NIT. He also helped coach Cal into the 2006 NCAA Tournament and Nevada into the 2010 NIT. As a player, Gates was a three-year team captain (and four-year varsity letterwinner) at Cal and led the Bears to NCAA Tournament appearances in 2001 and 2002, the 1999 NIT title and the 2000 NIT Final Eight.

INCREASED WINS

In his first season as an assistant coach at Cal the Golden Bears saw their win total increase from 13 (2004-05) to 20 (2005-06). In his first season as an assistant at Florida State, the Seminoles saw their win total increase from 23 (2010-11) to 25 (2011-12).

PROFESSIONAL EXPERIENCE

Gates began his career as a coaching assistant with the Los Angeles Clippers as a skill development coach during the 2002-03 season. He worked with a strong collection of players that included 10 prospects with three or fewer years of experience including future All-Stars Elton Brand and Lamar Odom. Brand finished the 2003 season as the Clippers' leading scorer with an 18.5 points per game average while Odom ranked third on the team with a 14.6 points per game average. Brand and Odom formed one of the NBA's highest scoring and best shooting front court duos in the NBA with Gates on the Clippers' staff. The Clippers finished in the top-10 in the NBA statistics for blocked shots, free throws made and free throws attempted.

PREPARING PLAYERS TO REACH THE NBA

Gates recruited, coached and oversaw the development of 2017 NBA Draft Lottery pick Jonathan Isaac – the No. 6 overall selection by the Orlando Magic. It marked the second consecutive season Gates had recruited and coached a first round NBA draft pick. Malik Beasley was selected as the 19th overall pick in the first round of the 2016 NBA Draft by the Denver Nuggets. He averaged 3.8 points in his first season in the NBA. In addition to working with Beasley and Isaac (who were both named to the All-ACC Freshman team), Gates also worked with Bernard James (second round pick of the Cleveland Cavaliers in 2012 / played three years with the Dallas Mavericks), worked with power forward Leon Powe at Cal (second round pick of the Denver Nuggets in 2006), as well as Travis Diener (second



round pick of the Orlando Magic in 2005) and Steve Novak (second round pick of the Houston Rockets in 2006) at Marquette. Gates worked with two NBA players during his coaching tenure at Nevada: Armon Johnson was a second round draft choice of the Portland Trail Blazers in 2010 and has played for the Trail Blazers and the New Jersey Nets while Luke Babbitt was the No. 16 overall selection in the 2010 NBA Draft by the Minnesota Timberwolves. Babbitt currently plays for the Atlanta Hawks. Gates also coached Okaro White of the Heat during his Florida State career.

STATISTICAL IMPROVEMENT

In each of his stops as an assistant coach, Gates has played a significant role in helping his teams improve statistically. Northern Illinois finished his second season (2008-09) ranked among the topfive in six different statistical categories in the Mid-American Conference including third in scoring (66.2 ppg), third in three-point field goal percentage (34.7) and fourth in assists (12.4 apg). All were significant improvements from the 2007-08 campaign. The 2008-09 season saw the Huskies go 7-5 at home, their first winning record since the 2005-06 season. Overall, Northern Illinois improved its win total by four wins in Gates first season as the Huskies associate head coach. During his second season at Nevada, the Wolf Pack finished third in the league statistics in rebounding (36.8 rpg), fourth in blocked shots (3.7 bpg) and fourth in field goal percentage defense (.426). The Wolf Pack also ranked in the top-15 in the nation in scoring and field goal percentage, and broke school single-season marks for scoring and field goals made and attempted in 2010. In his two seasons as an assistant coach at Cal, the Bears averaged 18 wins a season and won 20 games in advancing to the NCAA Tournament in 2006. Florida State won 65 games in Gates' first three seasons under Hamilton - an average of 21.7 wins per season. In his first season at Florida State, he helped Florida State continue to stand as one of the nation's top defensive teams. Florida State finished fifth in the nation in field goal percentage defense and seventh in blocked shots in 2012. The Seminoles defeated an ACC-high six ranked teams and defeated all four Tobacco Road teams in the ACC (Duke, North Carolina, NC State and Wake Forest) in the same season for the first time in school history. In his second season, the Seminoles led the ACC in blocked shots and finished second in free throw shooting percentage. It marked the school-record fourth consecutive season the Seminoles had led the ACC in blocked shots while their second place finish in the team statistics in free throw percentage shooting marked an improvement of 10 positions in the league statistics. The Seminoles led the ACC in field goal shooting percentage in 2014 – the first time in school history they led the ACC in that category since joining the ACC for the 1992 season.

SECOND TIME AROUND

Gates was a graduate assistant at Florida State under Hamilton during the 2004-05 season - a year the foundation for the current Seminole program began to take shape. The Seminoles counted a victory over No. 3 Wake Forest in their win total. Gates played a part in the development of future pros Al Thornton, Alexander Johnson and Von Wafer during his first season in Tallahassee with Thornton becoming only the second NBA Draft Lottery selection in Florida State history in 2007. Johnson and Wafer were second round NBA Draft selections.

COACHING TREE

Gates has learned the game from some of basketball's all-time greatest coaches including Hamilton who is one of the top-10 all-time winningest coaches in ACC history. He played and coached under Ben Braun at Cal (a finalist for the 2003 Naismith National Coach of the Year award), Tom Crean at Marquette (the 2012 National Coach of the Year by ESPN.com), Ricardo Patton at Northern Illinois





and David Carter at Nevada. Braun took eight teams to the NCAA Tournament while Crean has guided eight teams to the NCAA Tournament including his 2003 Marquette team which advanced to the Final Four of the NCAA Tournament. Crean led Indiana to the 2013 Big Ten Championship and led the Hoosiers to an incredible 10 weeks at the No. 1 ranking during the 2012-13 season. Gates also worked under Alvin Gentry (current head coach of the New Orleans Pelicans) and the late Dennis Johnson while he was a coaching assistant with the Los Angeles Clippers.

PLAYTNG CAREER

During his playing career at Cal the Golden Bears compiled an 83-46 record, winning 20 games in a season three times. In 2002, the Bears reached the semifinals of the Pac-10 Tournament and the second round of the NCAA Tournament. Gates was named to the All-Tournament team at the Golden Bear Classic in 2001 after hitting a three-pointer to beat Penn State, 76-73, in the closing seconds of the championship game. He played in 114 career games, started 34 games and finished his career with a scoring average of 3.8 points per game as well as 100 steals and 148 assists.

SPECIAL HONORS

Gates was a two-time Pac-10 First Team All-Academic Team selection, was named Cal's Most Inspirational Player (2001) and was twice named the Bears' Outstanding Student-Athlete (1999 and 2001). In addition, he was awarded the 2002 Pac-10 Medal of Honor (given to the Pac-10 Universities Top Graduating Student-Athlete).

COACHING IS A FAMILY AFFAIR

Gates' younger brother, Armon, is in his fourth season as a member of Chris Collins' staff at Northwestern. He was a driving force in the Wildcats' first-ever appearance in the NCAA Tournament in 2017. Armon has coached at Loyola of Chicago (two seasons, 2012-13), TCU (2011), Kent State (two seasons, 2009-10) and was a graduate assistant at Western Kentucky as he helped the Hilltoppers advance to the Sweet 16 of the NCAA Tournament in 2008. As a player Armon led Kent State to an 88-42 overall record and three postseason appearances.

EDUCATION

Gates earned his bachelor's degree in sociology from Cal in just three years and played as a master's degree candidate in education during his senior campaign. He earned his Master of Science degree in adult education & human resource development from Florida State University in 2005.

ASSIS	TANT COAC	HING POSITION	IS
Year	School	Overall/Conference Re	cord Accomplishments
2003-04	Marquette	19-12/8-8 Conference L	SA NIT Quarterfinals
2004-05	Florida State	12-19/4-12 ACC	Defeated No. 3 Wake Forest
2005-06	Cal	20-11/12-6 PAC-10	NCAA First Round
2006-07	Cal	16-17/6-12 PAC-10	Defeated No. 4 ranked UCLA,
			No. 15 ranked Oregon
2007-08	Northern Illinois	6-22/3-12 MAC	Coached the MAC Freshman of the Year
2008-09	Northern Illinois	10-20/5-11 MAC	Coached two All-MAC selections
2009-10	Nevada	21-13/11-5 WAC	NIT First Round
2010-11	Nevada	13-19/8-8 WAC	Coached the WAC Freshman of the Year
2011-12	Florida State	25-10/12-4 ACC	NCAA East Regional Third Round
			ACC Champions
2012-13	Florida State	18-16/9-9 ACC	NIT First Round
2013-14	Florida State	22-14/9-9 ACC	NIT Semifinals
2014-15	Florida State	17-16/8-10 ACC	Defeated No. 23 Miami (Fla.)
2015-16	Florida State	20-14/8-10 ACC	NIT Second Round
2016-17	Florida State	26-9/12-6 ACC	NCAA Tournament, 2nd Round



CHARLTON YOUNG

- ASSISTANT COACH
- FIFTH SEASON AT FLORIDA STATE
- GEORGIA SOUTHERN, 1994

Charlton Young is in his fifth season as an assistant coach at Florida State and his 22nd season as a coach at the collegiate level. He was the successful head coach at Georgia Southern where he helped the Eagles become one of the top teams in the Southern Conference. Young has been an assistant coach in seven different conferences including the ACC and the SEC.

In his first four seasons at Florida State, he has played a major role in helping the Seminoles win 85 games (an average of nearly 22 games a season), 37 ACC games (an average of 9.3 conference wins per season) and play in three postseason tournaments including the 2017 NCAA Tournament. In 2016-17, the Seminoles came within one win of the school record for wins in a season, tied the school record for ACC wins in a season, finished in a school record-tying second place in the ACC standings, advanced to the semifinals of the ACC Tournament for only the fourth time in school history and earned a school record-tying No. 3 seed in the NCAA Tournament.

Young's work as a player development coach helped Florida State to a 26-9 overall record and a 12-6 record in the ACC in 2016-17. The Seminoles played in the NCAA Tournament, defeated a school record-tying seven teams and were ranked as high as No. 6 nationally. The Seminoles set the school record with 24 regular season wins and won 12 conference games for just the second time in school history.

Young helped develop Florida State's 2016-17 team into one of the most effective and dynamic teams both offensively and defensively in school history. Florida State finished third in the ACC in scoring (82.1 points per game), second in steals (7.4 steals per game) and third in blocked shots (5.1 blocks per game). The Seminoles' 82.1 points per game scoring average was the best at Florida State since the 1992-93 season and they ranked as one of only two teams in the ACC to rank in the top five of both the steals and blocked shots categories.

During the 2017 season, Young coached Florida State during its incredible early ACC season run that saw the Seminoles win five of six consecutive games against nationally ranked teams. The Seminoles played and defeated No. 11 Virginia (60-58, Dec. 31), No. 21 Virginia Tech (93-78, Jan, 7), No. 7 Duke (88-72, Jan, 10), No. 15 Notre Dame (83-80, Jan. 15) and No. 12 Louisville (73-68, Jan. 21) in one of the greatest six-game spans in school and ACC history. Florida State's 5-1 record in the six-game stretch is the best by an ACC team in league history against six consecutive nationally ranked teams.

Young specifically worked with Seminole point guard Xavier Rathan-Mayes who finished third in the ACC in assist:turnover ratio (2.6:1) and was named to the All-ACC Defensive Team in 2017. Rathan-Mayes was signed as a free agent by the New York Knicks following the 2016-17 season.

Young's ability to identify and successfully recruit the nation's top talent to Florida State is another of the big reasons why the Seminoles are in the national picture and contenders for the ACC Championship every year. He is a top-notch recruiter as well as a coach who can teach and coach the game as it is played by today's superstar athletes. Young annually makes Florida State a big player for the most important recruits and his closing ability has helped the Seminoles land top-10 recruiting classes in each of his first four seasons in Tallahassee. Young has helped recruit three of the top classes in school history including the Seminoles' 2015 class which was ranked as the third best class in the nation.

Young's recruiting successes in the last three seasons have enabled the Seminoles to chart a course for long-term winning in Tallahassee. The caliber of each player currently on Florida State's roster, and those who have pledged to become Seminoles, will continue to help the program flourish now and into the future as it becomes one of the top programs in college basketball.

During his first four seasons at Florida State, he helped coach the Seminoles to the semifinals of the NIT (in 2014), has coached two NBA first round Draft selections (Malik Beasley in 2016 and Jonathan Isaac in 2017), five All-ACC selections, three All-ACC Freshman team selections and helped Florida State cement itself as the third winningest program in the ACC in the last 12 seasons.

Young was instrumental in the recruitment and development of talented forward Dwayne Bacon. Bacon emerged as one of the top players in all of college basketball during his two-year career at Florida State as he led the Seminoles in scoring in both of his two seasons in Tallahassee, earned Freshman All-American and All-ACC Second Team honors and led the Seminoles to the 2017 NCAA Tournament.



As a coach and a player at the highest levels of college basketball during his career, Young has developed a shining reputation as one of the standout people in the coaching profession. He has crafted his reputation through hard work, a stellar eye for talent and the incredible ability to help each player he coaches become the best they can be at everything they want to accomplish – both on and off of the basketball court. As a player, he was an all-conference performer who played professionally. As a coach, he has made it his mission to help the players he coaches achieve the same lofty goals.

Prior to his arrival in Tallahassee, Young spent four seasons as the head coach at his alma mater, Georgia Southern. Georgia Southern won 15 games during the 2012 season – more wins than it had earned in any of the five previous seasons and won 29 games in his final two seasons. He led the Eagles to success in the Southern Conference as they won 12 conference games during the 2011-12 season to tie the school record for Southern Conference wins in a single season. Young coached five players who earned All-Southern Conference honors including two (Willie Powers in 2010 and Eric Ferguson in 2012) who earned all-conference first team honors.

A 1994 graduate of Georgia Southern, Young led the Eagles to the 1992 Trans America Athletic Conference Championship – only the third conference championship in school history. The Eagles made the third NCAA Tournament appearance in school history in 1992 playing Oklahoma State at the Omni in Atlanta. Ga.

HEAD COACHING EXPERIENCE

Young was the head coach at his alma mater, Georgia Southern, from 2010-13 where he led the Eagles to the same success as their head coach as he did as a star player at the school from 1990-93. The Eagles were collectively and individually successful during his four seasons as the head coach at the Statesboro, Ga., school. He led the Eagles to a second place finish in the Southern Conference standings in 2012 as the team earned the second-best turnaround in league history. For his efforts he was honored as the Southern Conference Coach of the Year by multiple publications (including rushthecourt.net) and was a finalist for the Ben Jobe Award which is presented annually to the top Division I minority head coach. Young coached five All-Southern Conference selections including Willie Powers (all-conference third team in 2010) and Eric Ferguson (all-conference first team in 2013, all-conference first-team and All-Southern Conference Tournament team in 2012 and the All-Freshman team in 2011). The selections of Powers and Ferguson to the all-conference team in 2013 marked the first time since 2007 that multiple Georgia Southern players had earned all-conference accolades in the same season. In 2013, he led the Eagles to a victory over Virginia Tech for the first win in program history over a team from the ACC.

CONSISTENTLY RECOGNIZED AS A RESPECTED RECRUITER

Young has been recognized throughout his career as one of the nation's best evaluators of talent. He was named one of the nation's top recruiters by InsiderHoops.com in 2002 and recognized again for his ability to evaluate and recruit talent as one of the nation's top-25 assistant coaches by Rivals.com in 2007.



ONE OF THE NATION'S TOP RECRUITERS

Young's recruiting roots run deep and his list of recruiting success has run long throughout his career on the Division I level. The Seminoles' recruiting class in 2015 (his first full class at Florida State) was ranked third nationally by 247sports.com and included Malik Beasley, a first round pick of the Denver Nuggets in the 2016 NBA Draft. His 2016 class at Florida State included one of the top ranked high school players in school history in Jonathan Isaac, the No. 6 overall selection in the 2017 NBA Draft by the Orlando Magic. The Seminoles' 2016 recruiting class was ranked No. 8 nationally. His first recruiting class at Auburn (2001) was ranked as the nation's third best by ESPN.com. His 2010 recruiting class (his first full class at Georgia Southern) was ranked as the sixth best nationally and the best in the Southern Conference and among mid-majors by ESPN.com. His first class at Georgia Tech (2006) was ranked as the nation's seventh best by Dave Telep of Scout.com and his only recruiting class at Northeastern (2000) is still considered to be the best in school history.

RECRUITING SUCCESS

While an assistant at Georgia Tech, Young recruited and signed Derrick Favors - the nation's No. 1 recruit. Favors was the No. 3 overall selection by the New Jersey Nets in the 2010 NBA Draft and currently plays for the Utah Jazz. In his only season at Georgia Tech, Favors was named to the ACC All-Freshman Team as he averaged 12.4 points, 8.4 rebounds and shot .611 from the field. Young also recruited Iman Shumpert (a current member of the Cleveland Cavaliers who played in the 2015 and 2016 NBA Finals) to the Atlanta-based ACC school. Shumpert was a member of the Cavaliers 2016 NBA World Championship team. Young also helped recruit Thaddeus Young (the 12th overall pick of the 2007 NBA Draft by the Philadelphia 76ers) and Javaris Crittenton (the 19th overall selection in the 2007 NBA Draft by the Los Angeles Lakers) to Georgia Tech while he was an assistant with the Yellow Jackets. He recruited 5-star guard and McDonald's All-American Dwayne Bacon to Florida State in 2015. Bacon was the only 5-star player to sign at an ACC school other than Duke for the 2015-16 season. Bacon earned ACC All-Freshman team honors and was named the ACC Rookie of the Week a school-record five times in his first season as a Seminole. Young was with Bacon at the Barclays Center when he was selected in the second round of the 2017 NBA Draft. He will play for the Charlotte Hornets in his first professional season. He recruited Malik Beasley to play at Florida State. Beasley, the first one-and-done player in school history, was selected in the first round of the 2016 NBA Draft by the Denver Nuggets.

FLORIDA STATE CONNECTION

Young was an assistant coach at Jacksonville (1997-99) under Head Coach Hugh Durham, a Hall of Fame coach in Florida State basketball history. With Young on the staff, the Dolphins improved their overall and conference win totals in both years he worked with the legendary Florida State Hall of Fame member who took the Seminoles to the championship game of the 1972 NCAA Tournament against basketball legend John Wooden and UCLA.

NATIVE FLORIDIAN

Young is a native of Miami, Fla., where he began to make a name for himself at Carol City High School. He led the Chiefs to a state championship as a junior and earned a nomination for the prestigious McDonald's All-American team as a senior. Young was part of the Carol City teams that earned a 66-7 record (.904 winning percentage) during his junior and senior seasons.

ASSISTANT COACH AT GEORGIA TECH

In four years as an assistant coach under Paul Hewitt at Georgia Tech (2006-09) he helped coach the Yellow Jackets into the NCAA Tournament in 2007 and to seven victories over ranked teams. Included in the Jackets' victories over ranked teams were wins over No. 4 ranked Wake Forest on January 31, 2009, No. 8 North Carolina on March 1, 2007 and No. 11 Duke on January 10, 2007. During his career at Georgia Tech, he helped develop the careers of eight players who have or who are playing in the NBA including first round draft choices Thaddeus Young, Derrick Favors, Iman Shumpert and second round picks Gani Lawal and Glen Rice, Jr.

ASSOCIATE HEAD COACH AT TENNESSEE CHATTANOOGA

Young was named the Associate Head Coach at the University of Tennessee Chattanooga where he earned success as a coach on the collegiate level. The Mocs won the North Division championship of the Southern Conference, won the Southern Conference Championship and played in the schools' first NCAA Tournament since 1997 in his only season at Chattanooga in 2005.

HELPED BUILD A WINNER AT AUBURN

Young helped build Auburn into one of the top programs in the SEC during two different and very successful stretches with the Tigers (1994-97 and 2000-04). During his time at Auburn, he helped recruit Chris Porter and Marquis Daniels to the Plains. Porter was a second round pick of the Golden State Warriors in 2000 while Daniels was signed as a free agent by the Dallas Mavericks in 2003. Porter led Auburn to the Sweet 16 of the NCAA Tournament in 2000 while Daniels led the Tigers to the Sweet 16 of the NCAA Tournament in 2003.

YOUNG AT NORTHEASTERN

Young was an assistant coach at Northeastern for one season (2000) where he worked with Marcus Blossom, one of the top-10 scorers in school history. Blossom earned all-conference honors in the America East during Young's only season with the Huskies. He is currently the Associate Director of Athletics for Business and Administrative Operations at Boston College.

RECORD HOLDER AT GEORGIA SOUTHERN

One of the greatest players in Georgia Southern history, Young is one of only nine payers in school history to score more than 1,500 career points (ninth, 1,517 career points) and still has his name etched prominently in the Georgia Southern record book. One of the greatest shooters in school

history, Young is still the school's career leader in 3-point field goal shooting percentage (.409), is ranked third in school history in career free throw shooting percentage (.781) and shot nearly .460 from the field during his four-year varsity letter winning career. More than 20 years after his playing career ended in 1993, Young is still ranked in the top 10 in school history for career assists (second, 530), career 3-point field goals made (fourth, 241), career 3-point field goals attempted (fifth, 589), career steals (sixth, 162), career field goals attempted (ninth, 1,166) and career field goals made (tied for 10th, 533). He led the Eagles with a career high 17.1 points per game scoring average as a senior in 1993, led the team in 3-point field goals made three times (1991, 1992 and 1993) and led the team in assists each of his four seasons as the Eagles' starting point guard. Young was Georgia Southern's leader in points scored (479), points per game (17.1 ppg), 3-point field goals attempted (225), 3-point field goal percentage (.413), free throw percentage (.754), steals (52) and assists (143) during his senior season (1992-93).

HONORS AS A PLAYER

Young was a three-time all-conference selection at the point guard position in two different leagues during his four years on the varsity at Georgia Southern (1990-93). He earned all-conference second team honors in the Trans America Athletic Conference in 1991 and 1992 and all-conference first team honors in the Southern Conference during his senior season in 1993. Young was named the Most Valuable Player of the TAAC Tournament in 1992 as he led the Eagles to one of three conference championships in school history. He is one of only two players in school history to earn conference tournament MVP honors. The Eagles' victory over Georgia State in the 1992 TAAC Tournament propelled Georgia Southern into the NCAA Division I Men's Basketball Tournament for only the third time in school history. Young was recognized as a Basketball Legend by the Southern Conference during the Southern Conference Tournament in 1995.

GEORGIA SOUTHERN ATHLETICS HALL OF FAME

Young is one of 10 players in school history who has been inducted into the Men's Basketball Hall of Fame at Georgia Southern. He was inducted into the school's Athletic Hall of Fame in 2008.

PROFESSIONAL CAREER

Young played professionally in France in 1994 before returning to Georgia Southern to earn his degree in broadcasting.

PERSONAL

Young, 46, and his wife, Carolyn, have four children: daughters Ariel and Audia and sons Isaiah and Nehemiah. Carolyn is a two-time Kodak All-American selection who led Auburn to a pair of Final Four appearances during her career. At Auburn she was named the SEC Player of the Year in 1991 and played for the Portland Fire of the WNBA. She was a member of the 1992 United States Olympic National Team that won the Bronze Medal at the 1992 Barcelona Olympics.

Year	School	Overall/Conference Re	cord Accomplishment
1996-97	Auburn	16-15/6-10 SEC	UAB Holiday Hoopfest Champion
1997-98	Jacksonville	8-19/6-12 Sun Belt	Helped improve overall and conference
			win total by 20°
1998-99	Jacksonville	12-15/7-9 Atlantic Sun I	Helped increase the overall wins by 38
1999-00	Northeastern	7-21/5-13 America East	Highest ranked recruiting class
			in school histo
2000-01	Auburn	18-17/7-9 SEC	NIT Second Rour
2001-02	Auburn	12-16/4-12 SEC	Wins over nationally ranke
			Alabama and Georgia tean
2002-03	Auburn	22-16/8-8 SEC	NCAA Tournament Sweet 1
2003-04	Auburn	14-14/5-11 SEC	Win over ranked LSU Tea
2004-05	Tennessee Chatt	anooga	20-11/10-6 Southern Conference
			NCAA Tournament First Rour
			Southern Conference Champion
2005-06	Georgia Tech	11-17/4-12 ACC	Wins over ranked Boston College ar
	3		NC State team
2006-07	Georgia Tech	20-12/8-8 ACC	NCAA Tournament First Rour
2007-08	Georgia Tech	15-17/7-9 ACC	Win over ranked Clemson tea
2008-09	Georgia Tech	12-19/2-14 ACC	Wins over two ranked teams including
	3		No. 6 Wake Fore
2013-14	Florida State	22-14/9-9 ACC	NIT Semifina
2014-15	Florida State	17-16/8-10 ACC	Win over No. 23 Miami (Fla
2015-16	Florida State	20-14/8-10 ACC	NIT Second Rour
2016-17	Florida State	26-9/12-6 ACC	NCAA 2nd Rour

HEAD COACHING POSITIONS

Year	School	Overall/Conference Record	Accomplishments
2009-10	Georgia Southern	9-23/6-12 Southern Conference	Recognized collectively by
		ESPN for the best recruiting class	in the Southern Conference
2010-11	Georgia Southern	5-27/1-17 Southern Conference	Coached and helped
		developed Eric Ferguson to an	honor of All-Freshman team
2011-12	Georgia Southern	15-15/12-6 Southern Conference	Southern Conference
			Coach of the Year
2012-13	Georgia Southern	14-19/7-11 Southern Conference	Led the Eagles to a
	victory over Virg	ginia Tech marking the first win over a	n ACC team in school history



JACOB RIDENHOUR

- DIRECTOR OF OPERATIONS
- 13TH SEASON AT FLORIDA STATE
- FLORIDA STATE, 2008

Jacob Ridenhour, whose knowledge of the game of basketball extends far beyond the court, is in his 13th season as Florida State's director of basketball operations. His knowledge of the game and his proven ability as an athletic administrator makes him one of the most valuable members of head coach Leonard Hamilton's coaching staff. Ridenhour has an incredible ability to quickly realize big picture issues, assess challenges and develop successful ideas on how to move Florida State's program to the next level.

Ridenhour's administrative and coaching expertise includes coaching experience at the high school, AAU and college levels and 18 years of administrative experience at two successful, Power Five conference schools — Florida State in the ACC and Auburn in the SEC.

Ridenhour has been a member of 20 postseason teams including eight NCAA Tournament teams and three NCAA Sweet Sixteen teams at Florida State (2011) and Auburn (1999 and 2003). He was also a member of the Seminoles' 2012 ACC Championship team.

Ridenhour is a member of the athletics administration team working to renovate the Donald L. Tucker Center. The Seminoles' arena underwent a \$16 million renovation prior to the 2014-15 season. The Seminoles opened their new locker room and medical prep area during the 2016-17 season and are currently in the final planning stage a team lounge area – a completely new aspect of the Tucker Center. The renovation projects have the Seminoles' poised to realize immediate as well as long-term success of the program under Hamilton.

As the director of operations at Florida State, Ridenhour's responsibilities include management of the program, office and team fiscal matters, all aspects of travel, academic development and contracts. He is the primary liaison with University and Athletic Administration, educators, fan groups and opposing schools.

Ridenhour is also director of the Florida State Basketball Camps. His responsibilities include organizing, marketing, and operating the camps. Ridenhour has created and instituted the highly successful Florida State Team Camp with teams from throughout the southeast and numerous international teams — the largest of its kind at Florida State — and brought in annual sessions of the prestigious Five-Star Basketball Camp to Tallahassee, both providing significant economic and financial impact to the Tallahassee community.

Ridenhour has been integrally involved in the day-to-day inner workings of two major Division I athletic departments for over 20 years. He began his collegiate career at Auburn as a team manager in 1993, for the late Tommy Joe Eagles. Later joining the staff at Auburn University for Cliff Ellis, the former head coach at Auburn and Clemson, where he created and administered the programs budget and was primary contact to the University Administration pertaining to the basketball team as well as overseeing player development. Ridenhour was the director of the highly successful Auburn Basketball Camp program.

While at Auburn, Ridenhour was instrumental in taking the Auburn program to unprecedented heights, reaching postseason play six times in his eight years with two trips to the NCAA Sweet Sixteen and the 1999 regular season SEC Championship. The Tigers regular season SEC Championship marked the first time in 40 years that Auburn had won the regular season SEC championship. He was involved in the fundraising, marketing and management of the Auburn Basketball brand. He was also responsible for the design and development of the Auburn Basketball Museum and was instrumental in the redesign of the office and locker room renovations.

Ridenhour has tremendous international experience with teams and programs involving tournaments, traveling, games and all aspects related to legal documents and requirements. Ridenhour has been with teams on three continents including Europe and Africa as well as Canada and the Caribbean.

Ridenhour organized and coordinated the Florida State's trip to Greece during the summer of 2013 and their trip to Jamaica in 2017.

Prior to joining the Seminoles in the fall of 2005, Ridenhour participated in the NBA's Basketball Without Borders and traveled with the NBA to Dakar, Senegal and Johannesburg, South Africa. He co-directed the Island Shootout in Nassau, Bahamas in 2004 and 2005.

Ridenhour has been a color analyst for ESPN3 and the Seminole IMG Radio Network for Florida State games. He made his television debut on ESPN3 in the Seminoles' 2011-12 season opener against Jacksonville.

A native of Salisbury, North Carolina, Ridenhour received his Bachelor's Degree in Education from Auburn in 1995 and his Master's Degree in Sport Administration from Florida State in 2008.

Ridenhour was married to Evette O'Connor in 2011. The couple reside with Evette's two sons James (16) and Will (12) in Tallahassee.



MIKE BRADLEY



- STRENGTH AND CONDITIONING COACH
- 16th SEASON AT FLORIDA STATE
- SAN DIEGO STATE. 1989

Michael Bradley's position with Florida State's Basketball team includes creating rigorous schedules and strength and conditioning endurance regimes. Along with head coach Leonard Hamilton, Bradley brings knowledge and immense energy in maintaining high performance levels in the weight room. He has commitment and dedication with the basketball team in the Basketball Training Facility which keeps the Seminoles as an elite Division I Program.

Bradley helped the Seminoles win the ACC Championship in 2012, play in a school record four consecutive NCAA Tournaments (2009, 2010, 2011 and 2012) and earn a No. 3 seed in the 2017 NCAA Tournament.

Bradley designed and equipped the state-of-the-art weight room in the Seminoles' Basketball Training Facility that opened in 2002. The weight room is considered to be one of the best and most complete in all of Division I sports.

Bradley also worked at the University of Miami under Hamilton from 1995-98 where he worked with eight teams, which included one NCAA Tournament and one NIT appearance by the men's basketball team.

Bradley came to Florida State from Stanford where the athletes he worked with and achieved tremendous success in the weight room and on the field. At Stanford, Bradley worked directly with the men's basketball, men's swimming and field hockey teams. In addition, he assisted with the strength and conditioning efforts for the nationally ranked football, women's basketball, women's swimming and softball team. During his four-year tenure at Stanford, the Cardinal won the Sears' Directors' Cup as the nation's top overall program in Division I athletics four times. Stanford played in the NCAA Tournament each of the four years Bradley worked with the men's basketball team. In 2002, the Cardinal was 31-3 and led the nation in victories.

He has also worked at the U.S. Military Academy (1994-95), South Carolina (1993-94) and Southern Methodist (1990-93) and was an assistant football coach at UC Santa Barbara (1989-90).

Bradley has worked with 11 postseason tournament teams, 12 NBA Draft selections (Tim Pickett, Von Wafer, Alexander Johnson, Al Thornton, Toney Douglas, Solomon Alabi, Ryan Reid, Chris Singleton, Bernard James, Mailk Beasley, Jonathan Isaac and Dwayne Bacon) during his first 15 years at Florida State.

Bradley earned a Bachelor's Degree in Chemistry from San Diego State in 1989 and a Master's Degree in Chemistry from UC Santa Barbara in 1990.

Bradley is married to Dr. Terra Williams Bradley, a faculty member in the College of Medicine's Division of Research and Graduate Programs at Florida State. They have one son, Garr Atticus Bradley, who is three years old.





Erick Casto, has a deep commitment to the men's and women's basketball team; and as equipment manager, he oversees the operations of the team with head coach Leonard Hamilton.

Now in his 11th season, Casto has been involved with the Seminoles basketball teams since 2004. His understanding of the management of the Seminoles' extensive equipment room makes him a vital member to the Florida State Athletics Equipment Department.

Casto performs numerous tasks that range from distribution of all team equipment to the Seminole players and coaches and support staff. He also oversees the Nike accounts for both the men's and women's teams.

Before coming to Florida State in 2004 Casto was the head basketball manager at Mississippi State University.

Casto's responsibilities included overseeing the managerial staff and completing tasks for the coaching staff and members of the department of athletics. During his career at Mississippi State, Casto helped the Bulldogs earn the SEC Western Division Championship in 2003 and the SEC Championship in 2004. Mississippi State advanced to the NCAA Tournament in both seasons.

Casto was the Head Student Basketball Manager from 2000-2002 for the nationally recognized Okaloosa-Walton Community College men's basketball team. In 2002 the Raiders finished sixth in the nation at the NJCAA Tournament. While at OWCC, Casto was responsible for the tracking of all the inventory and equipment for the men's basketball program. In addition, Casto worked with the visiting teams and served as the team's videographer at home and on the road.

Casto earned his bachelor's degree in sport management from Florida State in 2006. Casto earned Dean's List recognition and was a member of the National Honor Society throughout his academic career

In August of 2004, Casto and his wife, Amy, were married. They have two children: seven-year of Caden and three-year old Mason.



Dickey Nutt, most recently the head coach at Southeast Missouri State, is in his third season as a member of Leonard Hamilton's basketball staff at Florida State.

Nutt, the 1998 Sun Belt Conference Coach of the Year, was the head coach at Arkansas State (1996-2008) and at Southeast Missouri State (2009-2015) and led those programs to success on the national and conference levels. He guided Arkansas State to the NCAA Tournament in 1999; the first time the Indians had played in the NCAA Tournament. Nutt led Arkansas State to a pair of regular season championships in the Sun Belt Conference (1998 and 2007) and led Southeast Missouri to two consecutive top-two league finishes (2013 and 2014) in the Ohio Valley Conference. His success at Southeast Missouri came after taking over a program that had a 28-game losing streak before his arrival.

Nutt established the Redhawks as one of the top and most consistent teams in the Ohio Valley Conference. Southeast Missouri annually ranked among the top offensive teams nationally and in the Sun Belt Conference. The team ranked second nationally in field goal percentage (.499), sixth in scoring offense (82.9 ppg) and assists (16.7 apg) during the 2013-14 season.

Nutt began his collegiate coaching as an assistant coach at Oklahoma State (under Hamilton) for two years before moving to Arkansas State, where he was an assistant coach for eight years. While an assistant coach at Oklahoma State, Nutt worked alongside Hamilton and current Kansas head coach Bill Self. In 1995, Nutt was promoted to head coach and led the Indians to a Sun Belt Conference championship during the 1998-99 season, which led the first NCAA Tournament appearance in school history.

Nutt took over as head coach at Southeast Missouri State in 2009, steadily improved the team's record each season

Nutt is the second of four sons, all of whom have had a hand in collegiate athletics throughout their careers.

Dickey's older brother, Houston, is currently a college football studio analyst for CBS. Prior to becoming a television analyst, he was head football coach at Ole Miss, Murray State, Boise State, and Arkansas. His younger brother, Danny, served as an assistant athletics director for player development at Ole Miss during Houston's head coaching tenure, and was the running backs coach at Arkansas and Eastern Illinois. While he was at Arkansas, Nutt coached Daren McFadden – a two-time consensus All-American and a two-time SEC Offensive Player of the Year. Dickey's youngest brother, Dennis, worked as a head basketball coach for Texas State for six years before becoming a scout for the Charlotte Bobcats (now Hornets). Dennis also played in the NBA for the Dallas Mavericks. Currently he is the head coach of men's basketball at Ouachita Baptist.

Nutt, who played at Oklahoma State from 1977-81, began his coaching career as an assistant coach at Stillwater High School in Oklahoma in 1982.

Nutt has two sons, Logan (a supervisor for the Coca-Cola Company in Jacksonville) and Lucas (a high school head coach in Missouri), and a daughter, Lexis. Lexis is an aspiring actress and had a part in the Ben Affleck movie Gone Girl.

Nutt holds a Master of Science degree in Athletic Administration and a Bachelor of Arts Degree in Physical Education, both from Oklahoma State University.



Chase Goldstein is in his first season as the assistant video coordinator on head coach Leonard Hamilton's coaching staff.

Goldstein became of member of the Seminoles' coaching staff in 2017 after serving as the assistant coordinator of operations at Florida Gulf Coast during the 2016-17 season. During the 2017 season, he helped the Eagles to a milestone season. Florida Gulf Coast posted a 26-8 record, matching the program's Division I single-season win record and its first single-digit loss campaign in the Division I era. The Eagles set a Division I program record for regular-season wins with 23, and finished their Atlantic Sun Conference season with a 12-2 record for a program-best .857 winning percentage.

Florida Gulf Coast's 12 conference wins in 2017 helped the Eagles win their first regularseason Atlantic Sun conference title in program history. The Eagles the qualified for the NCAA Tournament as they won their second consecutive Atlantic Sun tournament championship. The Eagles lost to Florida State in the first round of the NCAA Tournament.

During the 2015-16 NBA season, Goldstein was the Charlotte Hornets' video coordinator intern. In his role he edited opponent clips, generated personnel for opponents' offensive and defensive sets and compiled video edits for potential playoff matchups. He worked under NBA Hall of Famer Patrick Ewing in player development where he worked directly with Al Jefferson, Kemba Walker, Michael Kidd-Gilchrist and Nic Batum.

Goldstein graduated from Florida Gulf Coast with a degree in history in December of 2016. He was a manager for the program in 2012-13 and was elevated to the head manager position (2013-15) where he oversaw 10 student managers. As the Eagles' head manager, he assisted with player development and drill work.



CHARLIE HOGAN

- ACADEMIC COORDINATOR
- SIXTH SEASON AT FLORIDA STATE
- LOUISIANA TECH, 2004, 2008

Charlie Hogan joined the Florida State Athletic Department in June 2012 and is the Academic Advisor for men's basketball and the golf teams. In January 2014 he was named Assistant Director for the department. His duties include oversight of the class checking program and the Student-Athlete Academic Services Staff Internship program.

Hogan provides counseling and guidance to student-athletes regarding academic development as well as monitoring eligibility, advisement, and assisting in the recruitment of all prospective student-athletes.

Prior to coming to Florida State Hogan worked at the University of Alabama at Birmingham as the academic advisor for men's basketball, women's cross country and women's track and field. He also served as the community service coordinator for the department. Before working at UAB, Hogan worked at the University of Wyoming where he was the academic coordinator for the men's basketball and wrestling programs.

Hogan got his start in collegiate athletics while attending graduate school at Louisiana Tech. He began working in the athletic academic center as a graduate assistant. During his time there, he was promoted to the academic contact for football and finally to acting assistant athletic director for academics. Other responsibilities for Hogan included working as the academic advisor for men's and women's basketball, directing the student-athlete tutoring program, and overseeing the student-athlete book loan program.

Hogan worked at ESPN 97.7 FM, one of the nation's largest all sports talk stations, from 2003-09. There, he worked as play-by-play talent for collegiate and high school football, basketball, baseball, and softball broadcasts. Hogan also was an on-air producer for the Louisiana Tech, LSU, and Grambling State radio networks.

Hogan is a graduate of Louisiana Tech University where he earned his bachelor's degree in computer information systems in 2004 and a Master's degree in industrial organizational psychology in 2007.

Hogan is an active member of the National Association of Athletic Advisors (N4A). A native of Choudrant, La., Hogan and his wife Jennifer have a son, Ethan, and a daughter was born in the fall of 2015.





AMANDA RORTNSON



- ATHLETIC TRAINER
- FIFTH SEASON AT FLORIDA STATE
- UCF, 2012/FLORIDA STATE, 2014, 2016

Amanda Robinson is in her first season as the head trainer for the Florida State men's basketball team

She joined the Florida State Athletic Department in 2012 and began working with the men's basketball team in 2017. She assists with daily medical operations for the basketball team, provides mentorship for Sports Medicine Department graduate assistants and interns, and coordinates various Sports Medicine staff development initiatives.

Prior to working with the men's basketball team, Robinson served four seasons with Florida State's women's volleyball and women's golf teams.

Robinson received her first Master's Degree in Sport Management in 2014. With the help of an esteemed academic committee that included former Florida State head volleyball coach and FSU Hall of Fame member Dr. Cecile Reynaud, she defended her thesis entitled "Factors Influencing Collegiate Volleyball Shoe Selection: An Institutionalized Perspective".

Robinson completed her MBA from Florida State in 2016. While in her MBA program, she coordinated a medical administration internship focused on the daily supply-chain operations and organizational behavior of the sports medicine department at Florida State.

Robinson earned her Bachelor's Degree in Athletic Training from the University of Central Florida in 2012. As an athletic training student she worked primarily with the women's basketball team while also working with the football, women's track, baseball, and cheer/dance teams.

Robinson is the oldest of four children to Tony and Tanya Robinson.

She is originally from Orlando, Fla.



DANTELLE ROWDEN



- DIETITIAN FOR BASKETBALL
- SECOND SEASON AT FLORIDA STATE
- NEBRASKA. 2015/ALABAMA BIRMINGHAM. 2016

Danielle Bowden joined the Florida State Athletics Department in July of 2016 as a sports dietitian for the men's and women's basketball teams. As a registered dietitian she uses her expansive knowledge of nutrition to assist with the student athletes' goals and individual nutritional needs. Her responsibilities include educating the student-athletes on their fueling needs and optimizing daily recovery to support their daily training regimens.



John Thrasher, a Florida State University alumnus and former state legislator, is the university's 15th president.

Thrasher assumed the presidency on Nov. 10, 2014, after a successful career as a state legislator, businessman, lobbyist and lawyer. As president, Thrasher has focused his efforts on elevating FSU's reputation as a preeminent research institution. He has presided over a \$1 billion fundraising campaign, advanced the university's academic and research mission, championed diversity and inclusion, and welcomed the best and brightest students in the university's history.

Thrasher earned a bachelor's degree in business from Florida State in 1965. After graduating, he joined the U.S. Army where he received the Army Commendation Medal in Germany and was awarded two Bronze Stars for his service in Vietnam. He was honorably discharged as a captain in 1970.

Thrasher then returned to his alma mater to earn a law degree with honors in 1972.

After working in private law practice in Daytona Beach and Tallahassee for several years, Thrasher returned to Jacksonville to serve as general counsel of the Florida Medical Association, a position he held for 20 years. He also served as "of counsel" to the Jacksonville law firm of Smith, Hulsey & Busey from 1996 to 2008. Thrasher was a partner of Southern Strategy Group, a Tallahassee-based governmental relations firm, from 2001 to 2009.

Thrasher's political career began in 1986 when he was elected to the Clay County School Board where he served as vice chairman, then chairman. He then became a state representative in 1992, and he was re-elected without opposition in 1994, 1996 and 1998.



Thrasher was unanimously elected as the speaker of the Florida House of Representatives in 1998. He was elected to the Florida Senate in 2009 and subsequently re-elected. He served as chairman for the Republican Party of Florida in 2010.

From 2001 to 2005, Thrasher was the first chair of Florida State University's Board of Trustees. He was a key supporter of legislation that brought funding to the development of FSU's College of Medicine, and a building at the college is named in his honor.

In 2016, he was inducted into the FSU College of Business Hall of Fame. He currently serves on the College Football Playoff Board of Managers.

Born in Columbia, S.C., Thrasher moved to Florida as a child and grew up in Jacksonville. He and his wife, Jean, have three children and eight grandchildren.

2017-18 FLORTDA STATE BOARD OF TRUSTEES



EDWARD E. "ED" BURR
Chair



LESLIE "LES" PANTIN



TODD ADAMS



MAXIMO ALVAREZ



KATHRYN BALLARD



WILLIAM "BILLY" BUZZETT EMILY FLEMING "JUNE"



DUDA DUDA



MARK HILLIS



CRAIG MATEER



KYLE HILL



BOB SASSER



BRENT W. SEMBLER



Stan Wilcox was named FSU's 11th full-time Director of Athletics in August of 2013 and promoted to Vice President in July of 2016. In his four years on the job the Seminoles won the school's third football National Championship in 2013 and the University's first-ever soccer National Championship in 2014. Also, the athletic department has recorded three top-15 finishes in the Learfield Sports Athletic Director's Cup fielding fewer sports than almost any other school in the top-25 of the standings.

Wilcox has been at the helm during a span that is one of the most successful in the history of Seminole athletics. FSU has claimed 13 ACC Coach of the Year honors in the last three years and won 19 conference titles. During Wilcox's tenure there have been 23 ACC Player of the Year honors awarded to Seminoles and FSU student-athletes have received more than 200

All-America honors. Add to that a Heisman Trophy winner and 17 CoSIDA Academic All-Americans and the arc of the program under his direction is apparent.

Facilities upgrades have also been a major focus since Wilcox arrived in Tallahassee. In the last few years the Tucker Center, home to FSU's men's and women's basketball programs, has been completely transformed with new seating, state-of-the-art scoreboards and numerous infrastructure improvements.



The arena underwent another \$10 million worth of renovations, which included new locker rooms, player lounges, training rooms and auxiliary areas. Seminole football offices, locker rooms, common areas, meeting rooms, coaches' locker rooms and players' lounge areas have all been significantly renovated or newly constructed. In his short time at the helm, locker room renovations for soccer, softball and beach volleyball have also been completed.

Wilcox came to Florida State from Duke where he served as Senior Deputy Director of Athletics from 2008-2013. During his time at Duke, Wilcox's duties included managing the day-to-day operation of the department and oversight of the football program. Other oversight responsibilities included Human Resources, Contracts, Legal Affairs, Athletics Training, Strength and Conditioning, Equipment, Campus Recreation, Physical Education, Marketing and Promotions, Ticketing, Digital Media, Sports Information and Video Operations. In addition, Wilcox was responsible for coordinating football scheduling.

Before arriving at Duke, Wilcox, a former basketball letterman at Notre Dame, spent three years as the deputy director of athletics at his alma mater. Prior to returning to South Bend in 2005, he served 11 years as an associate commissioner of the BIG EAST Conference.

While working at the BIG EAST Conference, Wilcox was the league's representative to the NCAA Management Council from 2000-05 and served on the Management Council subcommittees on incentives and disincentives, governance, nominations and the task force to review the NCAA's one-time transfer exception rule. His national compliance responsibilities extended to the NCAA recruiting task force and the basketball issues committee. His internal BIG EAST Conference duties included handling the league's NCAA governance, legislative, enforcement, compliance services and legal issues. In recognition of his outstanding service, he was awarded the 2001-02 National Association of Athletics Compliance Coordinators Outstanding Achievement Award.

In addition to his Florida State duties, Wilcox currently holds several national and ACC leadership positions including: membership on the NCAA Administrative Cabinet; NCAA Football Oversight Committee; Internal ACC Network Content Committee; Chair of the ACC Women's Basketball Committee; and, LEAD1 Board of Directors.

Throughout his career Wilcox has spent considerable time expanding opportunities for others. He helped to create the Minority Opportunity Athletics Association and subsequently served as a member of its Board, and from 2003 to 2005 he was President of the Black Coaches Association (BCA).

Before his tenure at the BIG EAST Conference, Wilcox worked as a legislative assistant at the NCAA from 1989-94. Prior to that, he worked as a senior court analyst for the Kings County Supreme Court in Brooklyn, N.Y., from 1982-89. Following his graduation from Notre Dame in 1981 with a degree in economics, he spent one year as an account executive for Serres, Visones & Rice Insurance in New York, N.Y. and was a graduate assistant basketball coach at C.W. Post College.

A native of North Babylon, N.Y., Wilcox played in 100 career games on the hardwood for the Fighting Irish and was a member of Notre Dame's 1978 club that faced Duke in the NCAA Final Four in St. Louis, Mo. He helped the Irish to a four-year ledger of 92-26 with four NCAA Tournament berths. Wilcox went on to earn a juris doctor degree from the Brooklyn Law School in 1988 and is a member of the New York State Bar Association.

Stan is married to the former Ramona Harrell and has three daughters: Yasmeen, Nadia, and Soraya (who is married to Adam Kent and has a daughter, Cora). Ramona has three sons: James. Brian, and Charles.



Cindy Hartmann was hired in the spring of 2014 to the newly created position of Deputy Director of Athletics for Administration at FSU. She joined FSU's executive athletic staff with primary responsibility for personnel management and human resources. She also is the sport administrator for soccer, softball and the men's and women's swimming and diving programs.

Prior to Florida State, Hartmann served as Associate Athletic Director for Compliance at Duke for five years. At Duke she administered the compliance office and served as primary sport oversight for the Blue Devil's rowing program and secondary administrator for women's basketball. Before transitioning to her compliance role, Hartmann served as Assistant Director of Athletics for Human Resources beginning in 2008. Prior to her work at Duke, she worked at the University of Dayton for over a decade serving most recently as an Associate Athletics Director and Senior Woman Administrator from 2001-07.

A native of Syracuse, NY, Hartmann's previous experience in college athletics includes stints at Georgia Perimeter College, Georgia State University, the University of Connecticut, and the University of Tennessee.

Hartmann currently serves on the ACC Equity Committee and the ACC Softball Committee. She previously served a four-year appointment on the NCAA Women's Basketball Issues Committee. She also served a four-year term (2002-06) on the NCAA Women's Basketball Committee and one year (2001-02) as a member of the NCAA Academics/Eligibility/Compliance Cabinet.

After earning four varsity letters as a member of the basketball team, Hartmann graduated from Syracuse University in 1991 with a degree in photojournalism. She went on to receive a master's degree in education-sport administration from Georgia State University in 1995.

Hartmann and her husband, Troy, are the parents of two children, Samuel and Olivia.



Karl Hicks was hired in the spring of 2014 to the newly-created position of Deputy Director of Athletics for External Operations at FSU. Hicks oversees all external operations for athletics including tickets, sports information, marketing and promotions, communications, website and risk management and will serve as the staff liaison with Seminole Productions as well as oversight of the men's basketball program.

Hicks was the ACC Senior Associate Commissioner for Men's Basketball Operations from 2007-2014. During his seven years at the league office his responsibilities included oversight of all men's basketball operations, as well as management of the ACC Men's Basketball Tournament and two NCAA Men's Tournament second and third rounds hosted by the conference in 2009 and 2012, respectively.

Prior to his role with the ACC, Hicks served as the Assistant General Manager and Senior Vice President of Basketball Operations for the NBA's Charlotte Bobcats from 2003-2007. His initial foray in professional sports came in 2000 when he was hired by the NBA as Executive Director of the



newly-created National Basketball Development League, where he spent three years. He also served at the Southeastern Conference (1998-2000) as Assistant Commissioner for Institutional and Student Services and at the NCAA (1994-1998) as an Enforcement Representative.

A 1983 graduate of the University of New Hampshire with a B.A. in Communications, Hicks was a member of the men's basketball team and went on to serve as an assistant basketball coach at his alma mater (1984-1985) and at the American University in Washington, DC (1985-1990).

He earned a master's degree in business administration from the University of Maryland in 1992, and resides in Tallahassee with his wife Melanie and son Eli.



Matt Behnke is Florida State Athletics' Senior Associate Athletic Director for Business and Chief Financial Officer. This is his fifth year serving in this role.

As the Department's chief financial officer, Behnke is responsible for all departmental business and financial matters, including budgetary oversight and financial reporting. He will assist in the departments' strategic planning efforts as well as serve as the Department's representative with all other University financial divisions. In addition, he will oversee the department's information technology functions. He serves as the financial liaison to all athletic direct support organizations (DSO's), including Seminole Boosters, Inc. and FSU Financial Assistance, Inc. Under the guiding principles of transparency and enhanced financial reporting, Behnke has led the efforts to simplify the Department's fiscal affairs by consolidating the multiple budgets of the Department and reporting the Department's budget in a transparent and concise manner. The result, the Department's Athletic Budget Reporting Package and the enhanced Annual Financial Statements, have been recognized for its presentation of the fiscal condition of the Department.

Behnke has been involved with Seminole athletic finances since 2004 as a member of the Seminole Boosters, Inc., the University's athletic development and fundraising organization. Becoming the Booster Chief Financial Officer in 2009, he oversaw all financial matters and worked with the department's business functions on all consolidated reporting functions. He was responsible for strategic planning, budgetary development and communication, financial reporting, student-athlete endowment investment implementation, and Seminole athletic facility financing. He led the effort to finance the new Albert J. Dunlap Indoor Training Center (opened in August 2013) and the new Student Housing Facility (opened in August 2014).

A native of Three Oaks, MI, Behnke graduated from Florida State University with a bachelor's degree in accounting in 1998. He began his career at the public accounting firm Thomas Howell Ferguson P.A. in Tallahassee, where he earned his CPA certification from the State of Florida Board of Accountancy.

Behnke has previously served on the FSU Fraud Prevention & Detection Committee as well as numerous Florida Institute of CPA committees. He currently serves as a member of the Atlantic Coast Conference Finance Committee as well as the Seminole Boosters Student-Athlete Endowment

Behnke is married to the former Kelly May, and they have one son, AJ.



Jim Curry was elevated to the position of Senior Associate Athletics Director for Governance and Compliance, and appointed to the department's executive leadership team in 2016. He provides direct oversight for both the compliance and equipment office, and serves as the sport administrator for football, men's tennis and women's tennis.

Curry joined the Seminoles in 2011 as the Assistant Athletics Director for Compliance, having previously served in the same capacity at the University of Maryland and Coastal Carolina University. He was named Florida State's Senior Compliance Administrator and Associate Athletics Director for Compliance in 2012.

Curry has spent more than a decade working in college athletics and is heavily involved in national governance activities. He currently serves on the NCAA Division I Initial-Eligibility Waivers Committee, the board of directors for the National Association for Athletics Compliance, and both the compliance committee and the athletics director advisory group for the United States Tennis Association.

A native of Gardiner, Maine, Curry received his bachelor's degree in political science from Dickinson College where he was a member of the football team and worked as a student athletic trainer. He also earned a master's degree in business administration from Florida State University, as well as a master's degree in sport management studies from California University of Pennsylvania. Jim and his wife Marisa have a one-year-old daughter, Quinn, and are expecting their second child in the fall of 2017



Vanessa Fuchs has a long history at Florida State University as a student-athlete and administrator and in May of 2012 she was promoted to the role of Senior Associate Athletic Director/Senior Woman Administrator after serving as the department's Associate Athletic Director for Compliance since 2010.

As a member of the department's executive leadership team, Fuchs has direct oversight of Women's Basketball, Indoor Volleyball, Beach Volleyball, Sports Performance (Sports Medicine, Nutrition, Strength and Conditioning) and Student Services while also chairing the sport administrator group responsible for day-today administrative support for each of FSU's 20 sports. In addition, Fuchs currently serves as co-chair of the athletics department Substance Abuse and Drug-Testing Program, Title IX Deputy Coordinator for athletics, is a member of the university's Diversity and Inclusion Council Communication Subcommittee and serves on the Atlantic Coast Conference (ACC) Women's Basketball, Women's Volleyball, Autonomy and SAAC Committees. In 2015, Fuchs was appointed to serve on the NCAA Division I Women's Volleyball Committee after completing a four-year term on the Board of Directors for the National Association for Athletic Compilance (NAAC). Fuchs was most recently appointed to serve on the FSU Varsity Club Board of Directors in May 2017.

In June of 2015, Women Leaders In College Sports (formerly NACWAA) named Fuchs the DI Administrator of the Year. Florida State followed that recognition in October 2016 by honoring Fuchs with the Champions Beyond the Game Award (scholarship era), recognizing former FSU women athletes who have excelled in life after college sports.

In June of 2013, former Florida State President Dr. Eric Barron named Fuchs the school's interim Athletics Director as she became the first female to lead the Seminoles' Athletic Department. The former Seminole basketball player was one of just seven females leading an athletics department among the 124 schools that participated at the FBS level in 2012.

Since joining the athletics staff in 2010, Fuchs has focused her time on providing strategic direction for departmental initiatives focused on student-athlete welfare, enhancing athletic performance, gender equity, ethnic diversity and Title IX. Fuchs oversaw the facilities staff from 2012-2015 and during that time, the department's 10-year Master Facilities Plan was completed. Fuchs was also instrumental in building a comprehensive NCAA rules education program, implementing a department-wide recruiting and compliance software system and establishing a new team structure for the compliance office. All of which assisted the department in a successfully fulfilling its NCAA probationary period which concluded in March 2013

Prior to arriving at Florida State, Fuchs committed seven years to the National Collegiate Athletic Association (NCAA) in Indianapolis, Indiana. In 2007, her extensive knowledge of NCAA legislation, interpretations and the NCAA's governance process earned her a promotion to Associate Director of Academic and Membership Affairs (AMA).

Fuchs remained rooted in AMA throughout her tenure with the NCAA. Fuchs was primarily responsible for supervising the functions of the Legislative Relief Waiver team and contributed heavily to issuing interpretations, serving as a staff liaison to NCAA governance committees and leading project teams for the association.

Before embarking on her career with the NCAA, Fuchs got her start working for the Atlantic Coast Conference as a Championships Intern in 2001. The Pompano Beach, Fla., native was a four-year letter winner for the Seminoles' women's basketball team from 1997-2001. She was the team co-captain in her senior year. Fuchs finished her career as a three-time ACC Honor Roll selection.

Fuchs graduated Magna Cum Laude with a bachelor's degree in communications at Florida State University and earned her master's degree from the University of North Carolina in sport administration. Her father, Don, was a pole-vaulter at Florida State and her brother Joseph is also an FSU alumnus.



DR. GREG BEAUMONT

ASSOCIATE DEAN OF UNDERGRADUATE STUDIES/ SENIOR ASSOCIATE ATHLETICS DIRECTOR FOR STUDENT-ATHLETE ACADEMIC SERVICES

Greg Beaumont is both an Associate Dean of Undergraduate Studies, and Senior Associate Athletics Director for Florida State University's Student-Athlete Academic Services.

In his position within the athletic department, Beaumont leads a team of academic advisors and learning specialists who provide quality academic support and counseling for more than 500 student-athletes. Dean Beaumont plays an active role in the leadership team in Undergraduate Studies while being part of the executive staff in the Department of Athletics. Beaumont's Athletic Academic staff is dedicated to the academic support and success of all Seminole student-athletes.

Dr. Beaumont earned his B.S. in Finance from the University of Florida, and earned his M.A. and Ph.D. in English from Florida State University. In addition to being an associate dean of Undergraduate Studies and a senior associate athletics director, he has also served as an adjunct instructor in English, having taught courses covering the Short Story, Women in Literature, British Literature, Contemporary Literature and Freshman Composition. He was also an instructor in the First Year Experience Program and for the Freshman Interest Group Program. He serves as an advisor for Garnet and Gold Scholars, is a member of ODK and Golden Key, is executive director of the national W.E.B. DuBois Honor Society and is past President of the FSU chapter of Phi Kappa Phi Honor Society.

Beaumont has won the Fred Standley award for excellence in teaching from FSU's English Department as well as having received the Phi Eta Sigma Award for Excellence in Teaching. A Vietnam veteran, he supports the campus veterans' programs.

Long-time residents of Tallahassee, Dr. Beaumont is married to his high school sweetheart, Sharon Ann. They have two children, Sarah and Matt, and five grandchildren.



Pamela L. Perrewé (Ph.D.) has spent her entire career at FSU and is in her sixth year as the Faculty Athletics Representative to the NCAA and the Atlantic Coast Conference (ACC). She currently serves as the Past-President for the ACC and serves on the Progress-toward-Degree committee for the NCAA. Dr. Perrewé is the Haywood and Betty Taylor Eminent Scholar of Business Administration and Distinguished Research Professor at Florida State University. She received her Bachelor degree in Psychology from Purdue University and her Master and Ph.D. degrees in Management from the University of Nebraska. Dr. Perrewé has focused her research interests in the areas of job stress, burnout, coping, mentoring, organizational politics, emotion and personality. Dr. Perrewé has published numerous books, over 40 book chapters and over 125 journal articles in journals such as Academy of Management Journal, Journal of Management, Journal of Applied Psychology, and Organizational Behavior and Human Decision Processes. She holds Fellow status in the Society for Industrial and Organizational Psychology, the American Psychological Association, and the Association for Psychological Science.

Dr. Perrewé has maintained a commitment to her profession as well as to Florida State University for over 30 years, and she has won teaching, mentoring, and research awards at Florida State University. She has taught at the undergraduate, MBA, and Ph.D. levels. Further, she has served as the Management Department Chair as well as the Associate Dean for Graduate Programs in the College of Business. She has a passion for all sports (especially at FSU) and enjoys playing tennis and competing in local fitness events. She has served on the Athletics Board since 2004 and she has chaired the Athletics Board since 2011. She is married to Dr. Gerald R. Ferris and together they have six children; Erin, Jennifer, Emily, Ellie, Stephen and Matthew, two granddaughters, Lily and Olivia and a new grandson, William.



Michele Osborne, a 2001 graduate of Florida State University, is a member of the executive staff of the Florida State Department of Athletics and serves as legal counsel to the department. Osborne has served as an Associate in the Office of the General Counsel at Florida State University since 2013.

Prior to focusing her practice on Athletics matters, Osborne advised the Department, the Donald L. Tucker Civic Center, the FSU Facilities Department and the FSU Real Estate Foundation on their daily activities. She was responsible for overseeing legal matters relating to athletics, business and commercial transactions, purchasing, construction, and real estate.

Prior to returning to her alma mater, Osborne served as Judicial Clerk to the Honorable Robert M. Gross, Fourth District Court of Appeal of Florida, Senior Staff Attorney to Justice Raoul Cantero, III, Supreme Court of Florida, and was the Senior Litigator and Advisor to the Board of Trustees of the Internal Improvement Trust Fund of the State of Florida while at the Florida Department of Environmental Protection.

Osborne earned her Bachelor's Degree in History and Political Science from Florida State in 2001. She graduated magna cum laude from the Nova Southeastern University Shepard Broad Law Center in 2005.

Osborne and her husband, Mike, have two sons, Myles and Mayson.

MEN'S BASKETBALL SUPPORT STAFF



KEENAH LAMBERT Special Assistant to Coach Hamilton



RENEE ANDREWS

Administrative Assistant
to the Assistant Coaches



VICKI CUPP
Executive Assistant to
Director of Athletics
Stan Wilcox



WENDY BYERS

Business Operations
for Basketball



DREW LONGENECKER

Director of Marketing



MATT RUDD

Ticket Operations
for Men's Basketball



RYAN ZORNES

Director of Facilities
for Basketball



KEITH CHESLEY Graduate Manager



ROB BUCHER



JASON LANDIS



LUIS GONZALEZ



ADAM BALOG



PERIN FOOTE



JOE SILK Manager



ADAM TRACY



AUSTIN VEAZEY

Manager



AUSTIN LAZZARI

Equipment Staff



KYRA WEBB



KADEAN LAWAL
Athletic Training Student



TREY JOHNSON
Athletic Training Student





40 - BRANDON ALLEN

- SR-3L | FORWARD | 6-6 | 209
- MILTON, FLA.
- MILTON HS



ON ALLEN

In his fifth season as a member of the Seminoles who has excelled in his role as a team leader both on and off of the court...missed the entire 2015-16 season with an injury and will play in his final season at Florida State in 2017-18...close to finishing his bachelor's degree from Florida State in electrical engineering that generally takes five years to complete...a member of three national postseason tournament teams at Florida State... was member of Florida State's NCAA Tournament team in 2017 and its NIT teams in 2014 and 2016...earned playing time in the first NCAA Tournament game of his career against Xavier in 2017...helped Florida State become a fixture in the national rankings during the 2016-17 season...the Seminoles' joined the rankings in week three and spent the final 13 weeks of the season ranked among the nation's top teams...Florida State was ranked as high as No. 6 by the Associated Press and No. 9 in the USA Today poll during week 12 of the season...The Seminoles finished the season tied for 16th by the AP and 24th by the coaches in the USA Today poll...helped the Seminoles prosper during one of the greatest six-game stretches as Florida State burst onto the national scene with a 5-1 record with wins over No. 11 Virginia (60-68, Dec. 31), No. 21 Virginia Tech (93-78, Jan, 7), No. 7 Duke (88-72, Jan, 10), No. 15 Notre Dame (83-80, Jan. 15) and No. 12 Louisville (Jan. 21) in one of the greatest six-game spans in school and ACC history...the Seminoles' 5-1 record in the six-game stretch is the best by an ACC team in league history against six consecutive nationally ranked teams...the Seminoles were ranked No. 6 nationally following their win over Louisville...a valued member of Florida State's self-proclaimed Boom Squad that gained national recognition as one of the top bench bunches in all of college basketball...the Boom Squad was the popular nickname for the Seminoles' players who brought high energy off of the bench and combined to score nearly 40 percent of Florida State's points during the 2016-17 season...joined the Seminoles prior to the 2013-14 season after playing professional baseball as a pitcher in the San Francisco Giants organization for three seasons (2010-12)...the right-handed pitcher was the Giants 18th round selection in the 2010 Major League Baseball Draft...selected to pursue a baseball career and forgo a collegiate baseball career at Auburn...as a member of the Seminole basketball team, he is considered to be a preferred walk-on...is part of ACC history as he made the ACC record 16th 3-point shot of the Seminoles' record-setting victory over Maryland at the Donald L. Tucker Center in Tallahassee during the 2013-14 season...his second career 3-point shot put Florida State up 83-55 and set the ACC record for the most 3-point shots made in a single game in ACC history...Florida State won the game 85-61...his father, Randy, is the Seminoles' No. 14 all-time scorer and played four years for the Garnet and Gold (1984-87)... wears the same number (40) as his father, Randy, did during his college career at Florida State...named to the 2014, 2015 and 2017 ACC Academic Honor Roll...named to the Academic Honors Court by the NABC in 2017 with a GPA of 3.356 in electrical engineering...earned the First Year Academic Achievement Award and named the Seminoles' Outstanding Student-Athlete at the annual Florida State Awards Banquet in 2014... the Seminoles' Outstanding Student-Athlete for the second consecutive season at Florida State's banquet in 2015...named as Florida State's Outstanding Student-Athlete (for the third time) in 2017 by the Seminole coaches, also presented with the Academic Achievement Award and the Sixth Man of the Year Award as a member of the Boom Squad at the Seminoles' 2017 Honors Banquet...the Golden Torch winner for men's basketball in 2014 and 2015...the Golden Torch is presented to a student-athlete on each of Florida State's athletic teams annually and goes to the top student-athlete on each team.

AS A REDSHIRT JUNIOR (2017)

Averaged a career-high 3.0 points (12th on the team), 0.4 rebounds (13th) and shot .435 from the 3-point line while playing in 14 games...enjoyed the best season of his career as he established personal standards for points scored, 42, and average points scored per game, 3.0, while playing in a career-high 6.1 minutes played in 14 games...established single season careerbest for minutes played per game (6.1), field goals made (15), field goals attempted (32), 3-point field goals made (10) and 3-point field goals attempted (23)...best consecutive games scoring effort of his career came against Southern Miss (Dec. 6, 10 points) and Nicholls State (Dec. 8, 11 points) in a pair of early December victories at home for the Seminoles...averaged 10.5 points while shooting .667 from the field (eight of 12) and .625 from the 3-point line (five of eight) in the two game stretch...scored 10 points in 10 minutes played in Florida State's 98-49 win over Southern Miss in Tallahassee... six of his 10 points (all on two made 3-point shots) came in the second half as Florida State pulled away for the victory...scored his career-high of 11 points in Florida State's 118-63 win over Nicholls State at the Donald L. Tucker Center in Tallahassee (Dec. 8)... ranked as one of seven Seminoles who

CAREER HIGHS

PTS	11 vs. Nicholls State (12-8-16)
FGM	4 vs. Nicholls State (12-8-16)
	4 vs. Southern Miss (12-6-16)
FGA	7 vs. Nicholls State (12-8-16)
FG%	1.000 vs. Maryland (1-12-14)
3FGM	3 vs. Clemson (2-5-17)
	3 vs. Nicholls State (12-8-16)
3FGA	5 vs. Nicholls State (12-8-16)
3FG%	1.000 vs. Clemson (2-5-17)
	1.000 vs. Maryland (1-12-14)
	1.000 vs. Charlotte (12-17-13)
FTM	2 vs. 3 teams
	Last vs. Boston College (2-20-17)
FTA	2 vs. 3 teams
	Last vs. Boston College (2-20-17)
FT%	1.000 vs. 3 Teams
	Last vs. Boston College (2-20-17)
OR	2 vs. NC State (1-17-15)
	2 vs. Jacksonville (11-8-13)
DR	3 at Virginia Tech (2-7-15)
REBS	4 at Virginia Tech (2-7-15)
AST	3 vs. Nicholls State (12-8-16)
BLK	1 vs. 4 Teams
	Last vs. Xavier (2-16-17)
STL	1 vs. 6 teams
	Last at Syracuse (1-28-17)

scored in double figures and one of four off the bench who scored in double figures in the Seminoles' victory... totaled eight second half points on two made 3-point shots to help Florida State run away from the Colonels...a career-high three assists against Nichols State which made him directly responsible for 16 points in Florida State's victory...his three made 3-point shots against Nicholls State and later against Clemson (Feb. 5) in scoring nine points ranks as his career-high for 3-point shots made in a single game...the Seminoles defeated the Tigers at home by a 109-61 margin at the Donald L. Tucker Center in Tallahassee...totaled his ACC career-high of nine points in the Seminoles' 109-61 win over Clemson in Tallahassee (Feb. 5)...all nine of his points came on a perfect three of three performance in seven minutes played in the second half of the Seminoles' victory...scored four points in nine minutes of playing time in the Seminoles' victory over Boston College at the Donald L. Tucker Center (Feb. 20).

AS A JUNIOR (2016)

Missed the entire 2015-16 season with an injury...suffered a severe bone bruise in his left ankle joint on April 23, 2015 in an offseason workout...the bruise took over nine months to completely heal...Florida State's medical team treated the bruise with long term immobilization in a fracture boot along with regular MRI scans to monitor the healing process...throughout his injury he learned not to take his health for granted...said Allen: "We need to be thankful for everything the game of basketball has done for us. When I was hurt, I was thinking only about the opportunity to practice with my teammates. That desire helped me realize that I was healthy again I need to come to practice every day excited for the opportunity to work on my game and become a better basketball player."

AS A SOPHOMORE (2015)

Averaged 0.6 points (12th on the team) and 0.6 rebounds (11th) as he played in 24 of the Seminoles' 33 games during the 2014-15 season... his 24 games played are a career high as were his 14 ACC games played... averaged 0.0 points in 2.6 minutes played per game as he earned playing time in eight of the first 11 games of the season.. averaged 0.9 points in 5.9 minutes played per game as he played in the Seminoles' final 16 games of the season - 14 ACC regular season games and both of the Seminoles' games in the ACC Tournament... totaled all 15 of his points and 95 of his 116 total minutes played for the season in the final 16 games of the year...all 15 of his points on the season came in 14 ACC games for an average of 1.1 points per game in conference play...scored his career-high of seven points in Florida State's victory at Virginia Tech in Blacksburg (Feb. 7)...made his career-high of two field goals and four free throws in helping the Seminoles to the 73-65 conference win on the road...also pulled down his career-high of three defensive rebounds and four total rebounds while tying his career highs for free throws made (two), free throws attempted (two) and assists (one) in the win over the Hokies...earned his career-high of 16 minutes of playing time as the Seminoles' played host to Clemson in Tallahassee (Feb. 4)...double figure minutes played came in three different games - 16 against Clemson, 13 at Virginia Tech (Feb. 7) and 10 at Miami (Feb. 25)...scored points in four different games with seven at Virginia Tech, three coming against Wake Forest (Jan. 28) and at Miami (Feb. 25) and two coming against NC State (Jan. 17)...totaled four minutes of playing time in the Seminoles' victory over No. 23 ranked Miami, 55-54 in the Donald L. Tucker Center in Tallahassee (Feb. 1)


AS A FRESHMAN (2014)

Averaged 0.7 points (10th on the team) and 0.3 rebounds (10th) while playing in 14 games during his first season as a Seminole...helped lead Florida State to the semifinals of the NIT marking only the second time in school history the Seminoles had advanced at least as far as the fourth round of its nine NIT appearances in school history... earned playing time during his first season at two of the most historic venues the Seminoles played in during the 2013-14 season - Cameron Indoor Stadium against Duke (Jan. 25) and Madison Square Garden against Minnesota in the semifinals of the NIT (April 1)...earned playing time in five ACC games, including the Seminoles' victories at Maryland in Tallahassee (Jan. 12) and against Virginia Tech in the Donald L. Tucker Center (Feb. 5)...also earned playing time against ACC champion Virginia in Charlottesville (Jan. 18) and against Duke in Cameron Indoor Stadium...earned 26 minutes of playing time for an average of 1.9 minutes played per game...scored his career-high of three points in Florida State's victories over Charlotte (Dec. 17) and Maryland (Jan. 12)...his first career basket (a 3-point shot) came in Florida State's 106-62 victory at home against Charlotte...his 3-point shot with 1:53 remaining in the game gave Florida State a 104-57 lead in its largest margin of victory (+44 points) during the 2013-14 season... his second career basket (also a 3-point shot) came in Florida State's largest margin of victory (+24) in an ACC game...Allen's second half 3-point shot came with 1:22 remaining in the game against the Terps and gave Florida State a commanding 83-55 lead...his 3-point shot was Florida State's 16th of the game and set the ACC record for most 3-point shots in an ACC game in conference history...scored the first two points of his career (on two free throws) in his first career game for the Seminoles against Jacksonville (Nov. 8)...earned his career-high of seven minutes of playing time in the Seminoles' season-opening 91-67 victory over the Dolphins in Tallahassee...earned his career-high of two free throws made, two free throws attempted, two offensive rebounds. two total rebounds and seven minutes of playing time in his first career appearance...earned five minutes of playing time in the first half and two minutes of playing time in the second half...his two first half rebounds helped Florida State to a 43-36 halftime advantage...entered the game at the 12:07 mark with the Seminoles up by two at 18-16 and in five minutes of first half playing time helped the Seminoles increase their lead to 10 before the first half ended...earned one minute of playing time in Florida State's victory over No. 10 VCU in the first round of the Puerto Rico Tip-Off...Florida State defeated the No. 10 ranked Rams by an 85-67 margin for its first of two wins over a ranked team during Allen's first season on the team...first career steal came in the

PERSONALITY PROFILE

- My dream job (if I wasn't an athlete) would be ... An NBA General Manager
- People would be surprised to know that I am afraid of Tight spaces
- My perfect sandwich is ... Buffalo Chicken
- The best cartoon of all time is ... The Simpsons
- My biggest nightmare is ... Giant Snakes
- In a movie about my life, the person to play me would be ... Vince Vaughn
- If you could have any super power what would it be ... Psychic Powers
- My three best personality traits are ... Patience, intelligence and positivity
- The most important thing to me on my bucket list is to ... To play in the NCAA Tournament
- My favorite outdoor activity is ... Fishing
- My favorite day of the week is (why) ... Saturday
 no classes and I enjoy watching college football
- The name of my autobiography is going to be ... Life Is a Garden, Dig It
- My role model is (why) ... I don't have a role model; I learn something from all of the leaders in my life – my parents, coaches and mentors
- My favorite holiday is (and why) ... Christmas Family, good food, gifts and NBA on television
- The song I would sing in a Karaoke contest would be ... I Should Have Been a Cowboy by Toby Keith

Seminoles' victory over UT-Martin at home (Nov. 17)...earned playing time in two games against Minnesota – two minutes in the Seminoles' game against the Gophers in the ACC / Big Ten Challenge at Williams Arena in Minneapolis (Dec. 3) and in the semifinals of the NIT at Madison Square Garden in New York City (April 1)...played in three of the Seminoles foru games in the NIT as the Seminoles advanced to the



2017-18 MEN'S BASKETBALL • PAGE 25

2013-14 GAME-BY-GAME STATS

Pts.	Rebs.	Blk	S
2	2	0	0
0	1	1	0
0	0	0	0
0	0	0	0
0	0	0	0
2	0	0	0
3	0	0	0
0	0	0	0
0	0	0	0
2	0	0	0
0	0	0	0
0	0	0	0
0	0	0	0
0	0	0	0
	2 0 0 0 0 2 3 0	2 2 0 1 0 0 0 0 0 0 0 2 0 3 0 0 0 0 0 0 0 0 0 0 0 0 0 0 0 0 0 0	2 2 0 0 1 1 1 0 0 0 0 0 0 0 0 0 0 2 0 0 3 0

2014-15 GAME-BY-GAME STATS

Opponent	Pts.	Rebs.	Blk	S
Manhattan	0	0	0	0
vs. Providence	0	0	0	0
vs. UMass	0	1	1	0
The Citadel	0	0	0	0
Charleston South.	0	0	0	0
UCF	0	1	0	0
North Florida	0	1	0	0
vs. USF	0	0	0	0
NC State	2	0	0	0
at Clemson	0	3	0	0
at North Carolina	0	0	0	0
Wake Forest	3	0	0	0
Miami	0	0	0	0
Clemson	0	0	1	1
at Virginia Tech	7	4	0	0
Duke	0	0	0	0
at Georgia Tech	0	0	1	0
Boston College	0	1	0	0
at Virginia	0	2	0	1
at Miami	3	1	1	0
Louisville	0	0	0	0
Pittsburgh	0	0	0	0
Clemson (ACC)	0	0	0	0
Virginia (ACC)	0	0	0	0
·				

2016-17 GAME-BY-GAME STATS

Opponent	Pts.	Rebs.	Blk	S
Detroit Mercy	0	0	0	0
at George Washington	3	2	0	0
Southern Miss	10	0	0	0
Nicholls State	11	2	0	0
Samford	3	0	0	0
Virginia Tech	0	0	0	1
Notre Dame	0	0	0	0
Louisville	0	0	0	0
at Georgia Tech	0	1	0	0
at Syracuse	0	0	0	1
Clemson	9	0	1	0
NC State	2	0	0	0
Boston College	4	1	0	0
vs. Xavier (NCAA)	0	0	1	0



WHY I WEAR MY NUMBER

Brandon Allen – "I chose to wear the No. 40 as a tribute to my dad, Randy, who wore the number when he was a Seminole. My dad enjoyed a great career as a Seminole and comes to as many of our games as he can. I wore No. 20 during my career as a professional baseball player."

NUMBER FACT

Only three players have worn the No. 40 in school history and two have been from the same family – the Allen's – Randy (1984-87) and Brandon (Current). Randy Allen ranks 14th in school history in scoring with 1,436 points.

AT MILTON

Graduated from Milton High School in 2010...was a two sport standout in both basketball and baseball...earned All-State Second Team honors in 2009 and All-State Third Team honors in 2010 in basketball...named the Panther's Most Valuable Player in basketball twice – in 2008 and 2009 and earned all-area second-team honors as a sophomore and a junior...named the boys' basketball Player of the Year by the Pensacola News Journal and earned All-State Class 5A Third Team honors during his senior season as named by the Florida Sports Writers Association... former Seminole teammate Okaro White was also named to the All-State Class 5A First-Team that season (2010)... averaged a district leading 17.1 points per game his senior year as he led the Panthres to the district title...scored over 1,000 career points during his high school career...named the Most Valuable Player of the 2009 Alec Kressler Memorial Basketball Tournament...scored his senior season high of 26

points against Fairhope (Alabama) High School and totaled 22 against Fort Walton Beach (Florida)...scored in double figures in each of the first 14 games of his senior season...also a three-year lettlerwinner as a member of his varsity baseball team...named to the 2010 Rawlings Florida All Region First Team and played in the 2009 National High School Showcase...earned a 5-2 record and a 1.74 ERA in earning All-Area Second Team honors as a junior.

PERSONAL

Born August 15, 1991...is the son of Randy and Kelly Allen...comes from a basketball background...his father, who played for the Sacramento Kings in 1988 and 1989, was a Florida State basketball star who played three years under Joe Williams and one under Pat Kennedy...averaged 12.5 points and 6.4 rebounds per game...his mother is an elementary school principal...a brother, Adam Allen, played two years at Florida (2007-08) and finished his playing career at Rollins College (2013-14)...chose to play baseball professionally after signing a scholarship to attend Auburn and play baseball for the Tigers following

his senior year of high school...drafted to the San Francisco Giants as a right-handed pitcher in the 18th round of the 2010 MLB June Amateur Draft... came to Florida State after three seasons of playing minor league baseball...played two years with the Arizona Giants of the Arizona Rookie League and one season with the Salem-Keizer Volcanoes of the Short-Season Class A Northwest League in Oregon... appeared in 32 games during his minor league career...struck out 57 batters in 102 innings pitched as both a starter and reliever...graduated from Milton High School with honors...academic major is electrical endineering.





11 - BRAIAN ANGOLA

- SR-2L | GUARD | 6-6 | 195
- VILLANUEVA, CASANARE, COLOMBIA
- **FINDLAY PREP**



ON ANGOLA

One of three seniors on the Seminoles' rosters who will provide needed leadership and consistent play from the quard position...his position on the team lends itself to one of leadership - both vocally and by example... held in incredibly high esteem by all of his teammates and each member of the coaching staff as he holds an incredible amount of compassion for each member of the Florida State team and community...played in 34 of Florida State's 35 games including 17 of the Seminoles' 18 regular season ACC games, both of their games in the ACC Tournament and both games in the NCAA Tournament during the 2016-17 season...one of the top games of his first season as a Seminole came against Notre Dame in the semifinals of the ACC Tournament as he scored a career-high 17 points, made a career-high four 3-point field goals and was credited with two assists...helped Florida State to a near school record 26 wins, a school record tying 12-6 record in ACC play, a school-record tying second place finish in the ACC standings and to a school-record tying No. 3 seed in the NCAA Tournament in his first season as a Seminole...averaged 0.6 points and 1.6 rebounds as Florida State burst onto the national scene with a 5-1 record with wins over No. 11 Virginia (60-68, Dec. 31), No. 21 Virginia Tech (93-78, Jan, 7), No. 7 Duke (88-72, Jan, 10), No. 15 Notre Dame (83-80, Jan. 15) and No. 12 Louisville (Jan. 21) in one of the greatest six-game spans in school and ACC history...the Seminoles' 5-1 record in the six-game stretch is the best by an ACC team in league history against six consecutive nationally ranked teams...the Seminoles were ranked No. 6 nationally following their win over Louisville...a leading member of Florida State's acclaimed Boom Squad that gained national recognition as one of the top bench bunches in all of college basketball...the Boom Squad was the popular nickname for the Seminoles' players who brought high energy off of the bench and combined to score nearly 40 percent of Florida State's points during the 2016-17 season...the Boom Squad moniker began during the team scoring report for Florida State's game against Florida (Dec. 11)...earned NJCAA All-America First Team honors as he led North Idaho College to a 31-2 record and into the Sweet 16 of the National Junior College Tournament in 2016...led North Idaho and finished 13th nationally with a 21.4 points per game scoring average...ranked ninth nationally among all junior college players with 686 total points scored in 2016...played in the National Junior College Athletic Association Coaches Association All-Star game in 2016...scored four points, pulled down five rebounds and was credited with a game-high tying five assists as he helped the Division I All-Stars to the 118-110 victory over the Division II/III All-Stars in the game played at the Orleans Arena in Las Vegas... earned two awards at the Seminoles' 2017 Basketball Honors Banquet...named the Seminoles' top 3-point shooter and earned the Sixth Man of the Year Award along with the members of Florida State's Boom Squad.

AS A JUNIOR (2017)

Averaged 4.6 points (ninth on the team), 1.6 rebounds (10th) and 1.2 assists (sixth) while making 21 3-point shots (fifth) and shooting .780 from the free throw line (tied for second) as he played in 34 of Florida State's 35 games...led the Seminoles with a .420 3-point shooting and was named as Florida State's top 3-point shooter at the Seminoles' season-ending banquet...averaged 11.8 minutes played per game and was one of 11 players who averaged more than 10 minutes played per game...scored in double figures four times including his highest scoring game of the season (17 points) against Notre Dame in the semifinals of the

ACC Tournament at the Barclays Center in Brooklyn, N.Y. (March 9)...made his career-high of four 3-point shots against the Fighting Irish...also scored in double figures in victories over Winthrop (11 points, Nov. 18), Nicholls State (14 points, Dec. 8) and in ACC play against Clemson (12 points, Feb. 5)...totaled 23 points (11.5 ppg) in two ACC Tournament games against Virginia Tech and Notre Dame and scored seven points (3.5 ppg) in two NCAA Tournament games against Florida Gulf Coast and Xavier...his 16-point second-half performance nearly shot the Seminoles past Notre Dame and into the ACC Tournament finals for the third time in school history...seemingly couldn't miss from the field after halftime with 16 points on five of seven shooting from the field (including four of six shooting from the 3-point line) and was a perfect two of two from the free throw line as Florida State nearly recovered from an 16-point deficit (42-26) at halftime...got rolling with a 3-point shot at the 13:24 mark to pull Florida State to within 13 at 54-41...including that bucket from long range he scored 10 consecutive points to bring the Seminoles to within nine with two of two made free throws at the 10:22 mark...those 10 points came in a time span of 3:02...he scored on two made 3-point shots, a lay-up and two made free throws during the span...he continued his 3-point shooting exhibition with a long-range

CAREER HIGHS

PTS	17 vs. Notre Dame (3-10-17)
FGM	5 vs. Notre Dame (3-10-17)
	5 vs. Winthrop (11-18-16)
FGA	11 vs. Winthrop (11-18-16)
FG%	1.000 vs. Virginia Tech (3-8-17)
	1.000 vs. Clemson (2-5-17)
3FGM	4 vs. Notre Dame (3-10-17)
3FGA	7 vs. Notre Dame (3-10-17)
3FG%	1.000 vs. Boston College (2-20-17)
	1.000 vs. Clemson (2-5-17)
	1.000 vs. Winthrop (11-18-16)
FTM	4 vs. Nicholls State (12-8-16)
FTA	4 vs. 3 teams
	Last vs. Notre Dame (3-10-17)
FT%	1.000 vs. 6 Teams
	Last vs. Virginia Tech (3-9-17)
OR	2 vs. Virginia Tech (3-9-17)
	2 vs. Virginia Tech (1-7-17)
DR	5 vs. lona (11-15-16)
REBS	5 vs. Florida (12-11-16)
	5 vs. lona (11-15-16)
AST	5 vs. Nicholls State (12-8-16)
BLK	1 vs. 4 Teams
	Last at Clemson (2-25-17)
STL	2 vs. Southern Miss (12-6-16)
	2 vs. Winthrop (11-18-16)
MIN	24 vs Notre Dame (3-10-17)
	2 vs. Southern Miss (12-6-16) 2 vs. Winthrop (11-18-16)

bomb at the 9:00 minute mark to pull the Seminoles to within eight at 60-52 and was true on another 3-pointer at the 8:23 mark to bring the score to 63-55...he totaled his 16 second half points in a total of 5:01 and cut the Seminoles' deficit to eight points...Florida State continued to chip away and were within four at 77-73 (the final score) on a late 3-point shot by Xavier Rathan-Mayes...tied his career-high with five made field goals against Notre Dame – he also made five field goals in scoring 11 points against Winthrop...was perfect from the field (four of four), the 3-point line (three of three) and the free throw line (one of one) in scoring his ACC

2016 17 CAME	DV	CARAE	СТЛ	re
2016-17 GAME	Pts.	DAIVIE Rebs.	SIA	3FG-A
Opponent Charleston Southern			ა 1	
	<u>5</u>	<u>1</u> 5	<u> </u>	0-3
lona	<u>Z</u> 11	5 1	2	1-1
Winthrop Detroit Marry	4	3	<u>Z</u> 1	0-1
Detroit Mercy	0	0	0	0-1
vs. Temple vs. Illinois	3	1	0	1-1
vs. IIIInois Minnesota	<u> </u>	1	1	0-0
	3	2	<u> </u>	1-2
at George Washington				
Southern Miss	5	3	2	1-4
Nicholls State	14	2	1	2-3
Florida	6	5	1	1-2
vs. Manhattan	6	2	1	0-0
Samford	7	0	0	1-1
Wake Forest	4	1	0	1-1
at Virginia	0	0	0	0-1
Virginia Tech	3	4	0	0-0
Duke	0	3	0	0-1
at North Carolina	0	1	0	0-1
Notre Dame	0	0	0	0-1
at Georgia Tech	3	3	0	0-0
at Syracuse	4	0	1	1-2
at Miami	0	0	0	0-1
Clemson	12	3	0	3-3
NC State	4	2	0	0-0
at Notre Dame	2	0	0	0-0
at Pitt	5	1	1	1-1
Boston College	9	0	0	2-2
at Clemson	2	1	0	0-2
at Duke	8	1	1	0-1
Miami	4	1	0	0-1
vs. Virginia Tech (ACC)	6	3	0	0-0
vs. Notre Dame (ACC)	17	1	0	4-7
vs. Florida Gulf Coast (NCAA)	2	3	0	0-1
vs. Xavier (NCAA)	5	1	0	1-3

career-high of 12 points in Florida State's 109-61 victory over Clemson at the Donald L. Tucker Center in Tallahassee (Feb. 5)...scored four points in his first career ACC game against Wake Forest (Dec. 28)... all four came in the first half and helped the Seminoles erase an eight-point deficit...first career 3-point shot in ACC play couldn't have come at a better time...cut Florida State's deficit to four points as he began a 9-0 Seminole run with his only made field goal of the game... his 3-point shot cut Florida State's deficit to 19-15 with 12:56 left to play before intermission...a subsequent 3-point shot by Jonathan Isaac and another 3-point shot by CJ Walker gave the Seminoles a 21-19 lead their first lead of the game and brought Florida State back from a 16-8 deficit in just over four minutes...the Seminoles' gained the momentum at home and trailed by only one (40-39) at halftime...Florida State outscored Wake Forest by a 49-32 margin to take the 88-72 victory... one of seven Seminoles with at least 15 steals during his first season in Tallahassee...career-high of two steals came Florida State's victories over Winthrop and Nicholls State...totaled five steals in the first four games of his career (1.3 spg) with two steals coming in the Seminoles' win over Winthrop...among the Seminoles' leaders in assists with 42 and a 1.2 assists per game average, he earned multiple assists in 12 $\,$ different games including his career-high of five assists against Nicholls State...his ACC career-high of four assists came in Florida State's victory over Boston College (Feb. 20)...enjoyed one of the best games of his first season in Tallahassee as he scored 14 points, was credited with five assists, pulled down two rebounds, earned one steal and blocked one shot...was a perfect four of four from the free throw line and was four of six from the field - including making two of his three attempts from the 3-point line...totaled four points on a perfect two of two shooting from the field in the first half and totaled 10 second half points as Florida State earned the 118-63 victory.



SUMMER 2017

Played as a member of the Colombian National Team in the Four Nations and 2017 FIBA AmeriCup Tournaments...averaged 12.7 points and 5.7 rebounds in three games played for the senior national team of bome country...totaled 12 points and 11 rebounds against Brazil, 10 points and three rebounds against Puerto Rico and 16 points and three rebounds against Mexico during qualifying rounds for the championship.

AT NORTH IDAHO

Graduated from North Idaho College in Coeur d'Alene, Idaho in 2016...attended North Idaho College during the 2014-15 and 2015-16 seasons...named to the NJCAA Division I All-America First Team as a sophomore in 2016...named the NJCAA Region 18 Player of the Year and was named to the Region 18 First Team as a sophomore... averaged 21.4 points, 6.5 rebounds and 4.3 assists while shooting 52 percent from the field and 76 percent from the free throw line. also shot 38 percent from the 3-point line...led North Idaho to a 31-2 record including 31 consecutive victories to open the season...led North Idaho to the second round (Sweet 16) of the NJCAA National Tournament where the Cardinals lost to Southwest Tennessee, 73-72... Angola-Rodas scored his career-high of 39 points in North Idaho's 110-81 victory over Columbia-Basin where he displayed his full arsenal shooting six of eight from the 3-point line, five of five from the free throw line, with five rebounds, five steals and four assists in only 22 minutes of playing time...named the NJCAA Division I Player of the Week on Nov. 16, 2016 as he led North Idaho to three wins in the Desert Classic at Arizona Western College...averaged 24.0 points, 9.0 rebounds, 3.0 assists and 2.0 steals in three consecutive victories over South Mountain Community College, Eastern Arizona College and Arizona Western in the championship game of the tournament... named the North Idaho Male Athlete of the Year at the school's annual athletics honors banquet...one of five players on the North Idaho roster to sign with Division I schools in 2016: Kyle Guice (Illinois-Chicago), BJ Blake (Idaho), Lucas Antunez (Toledo) and Trey Burch-Manning (South Dakota) along with Rodas began play in the fall of 2016...averaged 13.8 points, 6.4 rebounds and 3.4 assists in leading North Idaho to a

PERSONALITY PROFILE

- If you could get one superpower, what would it be... Teleportation
- What was your favorite food when you were a child... Pasta
- What was your favorite subject in school... Math
- What chore do you absolutely hate doing... Taking out the garbage
- What is your favorite time of day... Night
- What is your favorite day of the week... Friday
- What is your favorite month of the year... April
- If you could learn to do anything, what would it be... Magic
- If you were immortal for a day, what would you do... Jump out of a plane
- If you could meet anyone, living or dead, who would you meet... Nelson Mandela
- What's your favorite color... Red
- Who is your role model and why... My mom, she is awesome
- What is your biggest fear... Heights
- Have you ever had a nickname? What is it? Who gave it to you... Tiger, my dad

23-7 record in his first season at North Idaho...North Idaho was 54-9 in his two seasons there...led the Cardinals to the championship finals of the Region 18 Tournament in 2015.

AT FINDLAY PREP

Attended Findlay Prep in Henderson, Nevada during the 2012-13 academic year...averaged 10.0 points, 3.0 rebounds and 2.0 assists while shooting 50 percent from the field...helped Findlay to a 35-1 record and an appearance in the Final Four of the Dicks' Sporting Goods National High School Basketball Tournament...the same prep school as former Florida State star Devidas Dulkys who helped lead the Seminoles to the first ACC Championship in school history in 2012... played with Nigel Williams-Goss (currently at Gonzaga) during his one season at Findlay Prep.

PFRSANAI

Born April 6, 1994...Braian is the son of Ofelia Rodas and Hugo Angola...has two brothers (John Fredy, 25 and Michel, 13) and one sister (Karol, 11)...selected Florida State over Texas A&M, Washington, Oregon, Utah, Houston, Texas Tech and Hawaii.

WHY I WEAR MY NUMBER

Braian Angola – "I wear No. 11 because that's the number my dad wore when he played basketball. He loved wearing that number when we played against each other. He passed away in 2014; I have made him a promise that I will always wear No. 11 in his honor."



NUMBER FACT

Sheldon Hilaman was the first Seminole to wear No. 11 – he wore it during the first season of Florida State basketball, 1947-48. Hilaman started seven of the 16 games he played in and averaged 3.9 points score per game. Florida State finished with a 5-13 record in Hilaman's only season as a Seminole.

						CA	REER	STATIS	TCS								
Year	G-GS	FG-A	PCT.	3FG-3FGA	PCT.	FT-FTA	PCT.	PTSAVG.	OR	DR	TR-AVG.	PF-D	AST	TO	BLK	STL	MIN
2016-17	34-0	52-115	.451	21-50	.420	32-41	.780	157-4.6	11	44	55-1.6	40-0	42	18	4	15	402-11.8
Totals	34-0	52-115	.451	21-50	.420	32-41	.780	157-4.6	11	44	55-1.6	40-0	42	18	4	15	402-11.8
						CONF	EREN	ICE STAT	[ST]	CS							
Year	G-GS	FG-A	PCT.	3FG-3FGA	PCT.	FT-FTA	PCT.	PTSAVG.	OR	DR	TR-AVG.	PF-D	AST	TO	BLK	STL	MIN
2016-17	17-0	19-42	.452	8-18	.444	14-19	.737	60-3.5	5	16	21-1-2	15-0	15	7	2	3	159-9.4
Totals	17-0	19-42	.452	8-18	.444	14-19	.737	60-3.5	5	16	21-1-2	15-0	15	7	2	3	159-9.4
						N	CAA S	STATIST	CS								
Year	G-GS	FG-A	PCT.	3FG-3FGA	PCT.	FT-FTA	PCT.	PTSAVG.	OR	DR	TR-AVG.	PF-D	AST	TO	BLK	STL	MIN
2016-17	2-0	1-7	.143	1-4	.250	4-5	.800	7-3.5	0	4	4-2.0	3-0	3	0	0	0	22-11.0
Totals	2-0	1-7	.143	1-4	.250	4-5	.800	7-3.5	0	4	4-2.0	3-0	3	0	0	0	22.11.0



O - PHIL COFER

- SR-3L | FORWARD | 6-8 | 218
- FAYETTEVILLE, GA.
- WHITEWATER HS



ON COFER

Florida State's most experienced player with 76 games played in the first three seasons of his career. has started 29 career games entering his senior season - the second most among the Seminoles' returning players behind only Terance Mann who has started 34 career games...his play during the 2016-17 season helped Florida State earn a 26-9 record, finish in second place in the ACC standings and earn a school-record tying No. 3 seed in the NCAA Tournament...the Seminoles won a near-school record 26 games and tied the school record with 12 ACC wins during the regular season... played in the NCAA Tournament for the first time in his career in 2017...earned playing time in the Seminoles' victory over Florida Gulf Coast and against Xavier...has scored in double figures in seven games during his career with a single season career-high six double figure scoring games coming during his freshman season...missed much of his second season as a Seminole after undergoing ankle surgery on January 4, 2016 – a procedure that kept him out of the lineup for the remainder of the season...has said that the time he spent on the bench sitting next to and learning from Associate Head Coach Stan Jones was incredible enlightening...played in only 11 of 34 games as a sophomore...has been a virtual highlight reel during his career who has exhibited an incredible array of highflying dunks, blocked shots and rebounds that made the nation stand up and take notice of the ultra-talented forward...creates match-up challenges for opponents with his ability to move outside and shoot or post-up smaller players on the blocks...because of his ball handling abilities, he can dribble in traffic and passes well out of the post... a very powerful jumper...his versatility allows him to play on the perimeter and in the post... and is one of Florida State's hardest working players who is a very high character person in addition to being a talented basketball player...his quickness allows him to out-maneuver players who might be taller than he is...runs the floor well and finishes around defenders...can score with his extremely quick first step and has the ability to start a primary break after working hard to earn a defensive rebound...is one of the most popular players inside of the Seminoles' locker room and is known as a player who brings laughter and positivity to the entire team...earned the No. 1 Play of the Day on ESPN with his monstrous, seen and heard around the college basketball world dunk over ACC Player of the Year and No. 3 overall NBA Draft Choice Jahlil Okafor of Duke on February 9, 2015 as the Seminoles played host the No. 5 ranked Blue Devils in Tallahassee... Said ESPN's Shane Battier: "This might be a SportsCenter Top 10 - Phil Cofer sending it in with authority over the big fella. This was a fantastic baseline attack by Cofer. One way to attack a shot blocker is to go right through his chest and that's what he (Cofer) did right there. Very impressive, athletic play by Phil Cofer."...a four-star recruit and the No. 56 overall high school basketball prospect in the nation in 2014 according to ESPN... the No. 8 overall ranked prospect in the talent-laden state of Georgia by the Phenom Hoop Report as a high school senior...the No. 6 ranked prospect in the class of 2014 by Georgia Hoops...one of five players from the state of Georgia who was nominated to play in the McDonald's High School All-American game in 2014...a talented member of the Atlanta-based Team Georgia Elite coached by Al Outlaw...presented with the Mr. Hustle Award by the Florida State coaching staff at the Seminoles' 2015 season-ending honors banquet... presented with the Sixth Man Award as a member of the Boom Squad at the 2017 Florida State Honors Banquet...named to the ACC Academic Honor Roll in 2017 for the first time in his career...the Seminoles were named as an Academic Team of Excellence by the NABC for finishing with a cumulative team GPA of 3.222 for the 2016-17 season

AS A JUNIOR (2017)

Averaged 2.9 points and 1.9 rebounds as he played in 32 of the Seminoles' 35 games including both games in the ACC Tournament and both in the NCAA Tournament...a starter in Florida State's victory over George Washington in the BB&T Classic at the Verizon Center in Washington, D.C. and against Notre Dame in the second round of the ACC Tournament at the Barclays Center in Brooklyn...his two starting assignments as a junior gave him 29 for his career including a career-high 24 starts as a freshman in 2014-15...earned playing time in the NCAA Tournament for the first time in his career with appearances against both Florida Gulf Coast

and Xavier...scored his season-high of 13 points in 20 minutes of play in Florida State's victory over Iona at the Donald L. Tucker Center in Tallahassee (Nov. 15)...pulled down a season-high tying six rebounds in the Seminoles' victory over the Gaels as the Seminoles improved to 2-0 on the season... totaled his season-high of 13 points and pulled down six rebounds in Florida State's victory over the Gaels...scored seven points on a perfect three of three shooting from the field in the first half to lead Florida State to a robust 47-32 halftime lead on their way to a 99-78 win in upping their record to 2-0... finished the game as he made a season high of six field goals on eight attempts... was five of six from the free throw line in scoring nine points in the Seminoles' 83-67 win over Manhattan at the Orange Bowl Classic at the BB&T Center in Sunrise, Fla (Dec. 17)...was a perfect two of two from the field and a perfect four of four from the free throw line in scoring eight points and leading the Seminoles to a 46-41 halftime lead over the Jaspers...scored four consecutive points for the Seminoles in a 50 second span (on a tip-in at the 15:34 mark and a layup at the 14:44 mark) to break a tie and give Florida State a 15-11 advantage...two of two free throws at the 5:18 mark of the first half broke a tie and gave the Seminoles a 34-32 advantage...the Seminoles led for

CAREER HIGHS

PTS	21 at Pitt (1-14-15)
FGM	9 vs. Wake Forest (1-28-15)
FGA	13 vs. Wake Forest (1-28-15)
	13 at Pitt (1-14-15)
FG%	1.000 vs. Stetson (12-22-14)
	1.000 vs. DePaul (11-21-15)
3FGM	2 vs. NC State (2-8-17)
3FGA	3 vs. Clemson (3-11-15)
3FG%	1.000 vs. NC State (2-8-17)
	1.000 at Virginia Tech (2-7-15)
	1.000 at Pitt (1-14-15)
FTM	6 at Pitt (1-14-15)
FTA	10 at Pitt (1-14-15)
FT%	1.000 vs. 8 teams
	Last vs. Virginia Tech (3-9-17)
OR	5 vs. UMass (22-23-14)
DR	7 vs. Clemson (3-11-1)
	7 vs. Boston College (2-18-15)
	7 at Pitt (1-14-15)
	7 vs. UMass (22-23-14)
REBS	12 vs. UMass (22-23-14)
AST	2 at Pitt (1-14-15)
	2 vs. USF (12-20-14)
BLK	2 vs. four teams
	Last vs. Virginia (2-12-15)
STL	3 vs. NC State (1-17-15)
MIN	37 vs. Wake Forest (1-28-15)



the remainder of the game and took a 20-point second half advantage in winning their sixth consecutive Orange Bowl Classic victory...his five of six made free throws were both season-highs...his five made free throws were only one off of his career-high of six that came at Pitt on Jan, 14, 2016...scored his ACC season-high of eight points in Florida State's 95-71 win over NC State...made his career-high of two 3-point shots in the Seminoles' win over the Wolfpack...totaled six points in ACC play in win over Clemson (Feb. 5) and against Virginia Tech (March 8) in the ACC Tournament at the Barclays Center in Brooklyn...scored five points - three in the second half on a 3-point shot - in Florida State's momentum building win over No. 11 Virginia in Charlottesville (Dec. 31)...his second half 3-point shot at the 13:07 mark proved to be one of the biggest shots of the season...his 3-pointer pulled Florida State to within one point at 39-38 after the Seminoles trailed by as many as five early in the second half, began a 25-19 game-ending run that helped Florida State go from a 39-35 deficit with 13:34 remaining to a 60-58 win on a buzzer-beating, game-winning shot by future NBA draft choice Dwayne Bacon with under five seconds remaining to be played in the game...productive with a 1.8 points per game and 2.0 rebounds per game averages in one of the most important six-game stretch in the history of the Seminole basketball program...the Seminoles earned a 5-1 record against six consecutive ranked teams (No. 11 Virginia, No. 23 Virginia Tech, No. 7 Duke, No. 11 North Carolina, No. 15 Notre Dame and No. 12 Louisville) - a streak that vaulted the Seminoles into the nation's No. 6 ranking...totaled 11 points and 12 rebounds during the stretch including two points and four rebounds in Florida State's 83-80 win over Notre Dame at the Donald L. Tucker Center (Jan, 15)...also scored five points in the Seminoles over Virginia in Charlottesville...averaged 11.2 minutes played per game in the season-defining six-game series...the Seminoles' 5-1 record in this six games marked the most success an ACC team has ever had in a string of six consecutive games against nationally ranked teams...his season-high of six rebounds (including a season-high four offensive rebounds) came in Florida State's 99-78 win over Iona and in the Seminoles' ACC game at Pitt (Feb. 18)...also totaled five rebounds in Florida State's victory over Samford (Dec. 19)...closed his junior season well on the boards with nine rebounds in his last three games including three in Florida State's victory over Virginia Tech in the quarter-finals of the ACC Tournament (March 8)...totaled seven steals with one each coming in seven different games...five of his seven steals came against ACC competition with one coming against Notre Dame in the ACC Tournament...played his season-high of 23 minutes in Florida State's game at Pitt and played in double figure minutes in 24 of his 32 appearances...20 minutes or more in four different games - Iona (20), Temple (22), Samford (22) and at Pitt (23)...averaged 12.5 minutes played per game - the third consecutive season he had averaged in double figures in minutes played for the Seminoles.

AS A SOPHOMORE (2016)

Averaged 3.8 points, 2.0 rebounds 0.4 steals and 0.3 blocked shots while shooting .565 from the field in limited playing time because of an ankle injury...played in Florida State's first 11 games of the season (all before the Christmas Holiday break)...was a starter in Florida State's first three games of the season (in victories against Nicholls State and Jacksonville and against Hofstra) and was a top reserve in his final eight games of the season...following the Seminoles' victory over Charleston Southern on Dec. 21 he, along with Florida State's coaching staff, decided to have surgery on a bothersome ankle and put an end to his season...he underwent surgery on Jan. 4, 2016 and did not play in any of the Seminoles' remaining games...scored his season high of nine points in Florida State's season-opening victory over Nicholls State (Nov. 15) and in the Seminoles' victory at home against Southeastern Louisiana (Dec. 13)...scored at least two points in nine of the 11 games in which he played...averaged 4.3 points and 3.3 rebounds as a starter and 3.2 points and 1.3 rebounds as one of the Seminoles' first players off of the bench...scored six points in Florida State's win over DePaul as he was a perfect three-of-three from the field in the Seminoles' victory in the second round of the Paradise Jam (Nov. 21)... pulled down five rebounds against Nicholls State and against Hofstra in the first round of the Paradise Jam at the University of the Virgin Islands (Nov. 20)...totaled at least one rebound in 10 of the 11 games in which he earned playing time...earned 25 minutes of playing time in the Seminoles' 109-62 win over Nicholls State and played in double figure minutes in seven of his 11 appearances...shot the ball well against Nicholls State as he made three of four shots from the field (.750 percent) and three of four shots from the free throw line (.750)... his nine-point performance against Southeastern Louisiana included two of three shots (.667 percent) made from the field and five of shots (.833 percent) made from the free throw line...shot .842 from the free throw line as he was perfect in victories over Jacksonville (two-of-two, 1.000 percent), VCU (two-of-two, 1.000 percent) and Mississippi State (two of two, 1.000 percent)...averaged 3.3 points in those three games with four points against Jacksonville, four against VCU and two against Mississippi State...was 16 of 19 from the free throw line in limited playing time as he worked tremendously hard to improve his stroke from the free throw line...shot .842 from the free throw line in limited playing time as compared to .632 from the free throw line during 34 games as a freshman - an improvement of 21 percentage points.

AS A FRESHMAN (2015)

Averaged 6.9 points (fourth on the team), 4.5 rebounds (second) and 0.6 blocked shots (fourth) while starting 24 of 33 games – the final 24 games of his first season as a Seminole...ranked sixth on the team with a .456 shooting percentage and sixth on the team with a .632 free throw shooting percentage...among the ACC freshmen leaders in scoring (14th) and rebounding (eighth) and was one of only 12 freshmen in the ACC to rank in the top-15 in both scoring and rebounding...also finished 11th in the ACC among freshmen in blocked shots and 15th in field goal shooting percentage...inserted into the Seminoles' starting line-up on

PERSONALITY PROFILE

- What is your favorite board game... Connect Four
- If you could get one superpower, what would it be... Fly
- What was your favorite food when you were a child... Pizza
- What do you miss most about being a kid... Disney
- Do you have any pets? What are they? What are their names... Dog, Champ
- What chore do you absolutely hate doing... Dishes
- What is your favorite time of day... 12 PM
- What is your favorite day of the week... Friday
- What is your favorite month of the year... June
- If you could learn to do anything, what would it be Soccer
- If you were immortal for a day, what would you do... Jump out of a plane
- If you could meet anyone, living or dead, who would you meet... Martin Luther King, Jr.
- What's your favorite color... Gray
- Who is your role model and why... My dad, he's great
- What is your biggest fear... Heights
- Have you ever had a nickname? What is it? Who gave it to you... Phil

December 17 against North Florida and played exceeding well enough to win the starting job at the power forward sport and hold onto the starting job for the remainder of the season...started the Seminoles' final 17 ACC games of the season...the only ACC game he did not start was in December at Notre Dame...started each of the Seminoles' ACC games during the months of January, February and March...his 149 rebounds ranks as the seventh highest total by a Seminole freshman... first career double-double came on the road at Pittsburgh (21 points and 11 rebounds) in his third career ACC road game...the 21 points ranks as his overall career and ACC-high while his 11 rebounds against the Panthers (Jan. 14) ranks as his ACC career-high and his second highest single game rebounding total...pulled down his career-high of 12 rebounds in his fourth career game against UMass in the final round of the Naismith Basketball Hall of Fame Tip-Off Classic (Nov. 23)... his career-high 21-point scoring game was the first time in his career that he has led the Seminoles in scoring...also led the Seminoles in rebounding with his career-high of 12 rebounds against UMass...was one of five Seminoles who scored at least 20 points in a game during the 2014-15 season...scored in double figures six times as a freshman including victories over Wake Forest (Jan. 28, 19 points), Boston College (Feb. 18, 13 points) and against Clemson in his first career ACC Tournament game (March 11, 10 points)... a very consistent scorer who finished fourth on the team in scoring with a 6.9 points per game scoring average despite scoring in double figures only six times... double figures came against ACC opponents four times including three during the regular season and once in the ACC Tournament (10 points against Clemson)...ranked second on the team as he led the team in rebounding eight times including in his first career game against Manhattan (six rebounds on Nov. 15)...also led the Seminoles in rebounding against UMass, North Florida (Dec. 17, eight), Stetson (Dec. 22, eight), at Pittsburgh, against Wake Forest (eight), against Boston College (nine) and against Clemson in the ACC Tournament (March 11, seven)...Florida State was 6-2 during his freshman season when he led the team in rebounding...his 12 rebounds against UMass in the final round of the Naismith Basketball Hall of Fame Tip-Off Classic were the most by any Seminole in a single game during the 2014-15 season...finished fourth among his Seminole teammates in blocked shots with 20...one of only 10 freshmen in the ACC during the 2014-15 season with 20 or more blocked shots...multiple blocked shots in four different games with two each against Northeastern (Nov. 18), UCF (Dec. 6), Wake Forest and at Virginia Tech (Feb. 7)...career-high three steals against NC State (Jan. 17) rank as his career and ACC

2014-15 GA			
Opponent	Pts.	Rebs.	Blk
Manhattan	4	6	1
Northeastern	14	5	2
vs. Providence	7	3	0
vs. UMass	8	12	1
The Citadel	7	3	0
Charleston South.	7	2	0
Nebraska	0	0	0
UCF	4	5	2
at Notre Dame	4	3	0
North Florida	14	8	0
vs. USF	4	5	1
Stetson	7	8	1
Florida	7	6	0
at Mississippi St.	9	0	1
Virginia Tech	9	7	1
at Syracuse	5	5	0
at Pittsburgh	21	11	1
NC State	4	4	1
at Clemson	5	3	1
at North Carolina	4	1	0
Wake Forest	19	8	2
Miami	0	3	1
Clemson	3	4	1
at Virginia Tech	5	3	2
Duke	9	4	0
at Georgia Tech	0	3	0
Boston College	13	9	0
at Virginia	5	3	0
at Miami	3	3	0
Louisville	4	2	0
Pittsburgh	5	1	0
Clemson (ACC)	10	7	1
Virginia (ACC)	9	2	0

Opponent Pts. Rebs. Blk S Nicholls State 9 5 0 0 Jacksonville 4 0 0 0 vs. Hofstra 0 5 0 1 vs. DePaul 6 1 1 0 vs. Ohio 0 1 0 0 at lowa 2 2 0 1	5012-16 GAMF	-RA-	GAME	SIAIS	
Jacksonville 4 0 0 0 vs. Hofstra 0 5 0 1 vs. DePaul 6 1 1 0 vs. Ohio 0 1 0 0 at lowa 2 2 0 1	Opponent	Pts.	Rebs.	Blk	S
vs. Hofstra 0 5 0 1 vs. DePaul 6 1 1 0 vs. Ohio 0 1 0 0 at lowa 2 2 0 1	Nicholls State	9	5	0	0
vs. DePaul 6 1 1 0 vs. Ohio 0 1 0 0 at lowa 2 2 0 1	Jacksonville	4	0	0	0
vs. Ohio 0 1 0 0 at lowa 2 2 0 1	vs. Hofstra	0	5	0	1
at lowa 2 2 0 1	vs. DePaul	6	1	1	0
	vs. Ohio	0	1	0	0
	at lowa	2	2	0	1
vs. VCU 4 2 0 2	vs. VCU	4	2	0	2
Southeastern Louisiana 9 2 0 0	Southeastern Louisiana	9	2	0	0
Mississippi State 2 1 0 0	Mississippi State	2	1	0	0
vs. Florida Atlantic 2 1 1 0	vs. Florida Atlantic	2	1	1	0
Charleston Southern 4 2 1 0	Charleston Southern	4	2	1	0

2016-17 GAME	-BY-	<u>Game</u>	STATS	
Opponent	Pts.	Rebs.	Blk	S
Charleston Southern	4	1	0	0
lona	13	6	0	0
Winthrop	2	1	0	0
vs. Temple	5	2	0	0
vs. Illinois	4	2	0	0
Minnesota	0	0	0	0
at George Washington	2	4	1	0
Florida	0	0	0	0
vs. Manhattan	9	1	0	1
Samford	1	5	0	0
Wake Forest	0	1	0	0
at Virginia	5	4	0	0
Virginia Tech	0	1	0	0
Duke	2	0	0	0
at North Carolina	2	3	0	0
Notre Dame	2	4	0	0
Louisville	0	0	0	1
at Georgia Tech	2	2	0	0
at Syracuse	0	1	0	0
at Miami	2	3	0	0
Clemson	6	1	0	0
NC State	8	1	0	0
at Notre Dame	0	1	1	0
at Pitt	4	6	0	0
Boston College	4	1	0	0
at Clemson	3	0	1	0
at Duke	4	1	0	0
Miami	0	1	0	0 0 0 0 0 0 0 0 0 0 0 0 0 0 0 0 0 0 0
vs. Virginia Tech (ACC)	6	3	0	1
vs. Notre Dame (ACC)	2	2	0	1
vs. Florida Gulf Coast (NCAA)	2	2	0	0
vs. Xavier (NCAA)	0	2	0	0



(3.0 bpg)...averaged a double double of 19.3 points and 12.8 rebounds to go along with 3.0 blocked shots in 24 games as a senior...led Whitewater to an 18-10 record and a berth in the Georgia High School Scholastic Association Class 5A state tournament as a senior...earned All-State First Team honors in 2014 as he was named to the 5A All-State team by the Atlanta Journal-Constitution...led Whitewater to the state championship playoffs and to the best record in Atlanta's Region Class 5A classification...Whitewater won two games in the state playoffs in only the second appearance in the state championship tournament since the school opened in 2005...named the Fayette County Player of the Year and to the All-County First Team by the Fayette County News...an All-State Second Team selection to the American Family

would all wear No. 0 wherever we decided to go to school. Larry Austin wore No. 0 at Xavier (before transferring to Vanderbilt) and CJ Turman wore No. 0 when he played at Florida Atlantic. Jordan Cornish was supposed to get No. 0 at UNLV (before transferring to Cal.) but another player already had the

NUMBER FACT

Phil Cofer is just the second player in school history to wear the number 0. Pierre Jordan wore 0 during the 2010 and 2011 seasons. Tim Wooden was the first Seminole to play in a uniform number below 1 when he wore 00 during the 1995 and 1996 seasons.

number."

Insurance All-Georgia team in 2014...scored his senior season high of 35 points in a win over South Cobb and scored at least 20 points nine times and scored in double figures in 23 of 24 games... totaled his season high of 19 rebounds in a win over Landmark Christian and pulled down at least 15 rebounds in six different games...recorded double figures rebounds in 21 of 24 games...totaled 10 double-doubles in points and rebounds in his 24 games as a senior...played in the Georgia Athletic Coaches Association's North-South All-Star game

Totals

Year

2014-15

2015-16

2016-17

Totals

76-29

G-GS

18-17

18-0

36-17

DNP-INJ

129-278

FG-A

41-104

18-41

59-145

.464

PCT.

394

439

.407

12-32

3FG-3FGA

4-8 .500

5-12

9-20 .450

.375

PCT.

417

95-145

FT-FTA

32-52

3-5

35-57

.655

PCT.

.615

.600

.614

365-4.8

PTS.-AVG.

118-6.6

44-2.4

162-4.5

26

34

51

CONFERENCE STATISTICS

233-3.1

TR-AVG.

77-4.3

31-1-7

108-3.0

98-1

PF-D

36-1

21-0

57-1

15

AST

66

то

19

33

26

BLK STL

10

12

MIN

405-22.5

211-11.7

616-17.1

MIN


16-8.0

16-8.0

following his senior season...averaged a near double-double of 16.7 points and 8.9 rebounds as a junior and scored his season high of 42 points in a win over Landmark Christian...scored 20 points or more seven times as a junior including his 42-point outing and a 30-point scoring game in a victory over Northgate High School...earned All-State Second Team honors in Class 5A from the Georgia Sportswriters Association as a junior.

PERSONAL

Born June 19, 1996...Philip is the son of Michael and Reba Cofer... Michael played football at the University of Tennessee and then in the NFL after being drafted by the Detroit Lions in 1983...played 10 seasons in the NFL, all with the Lions and was named to the Pro Bowl in 1988 after earning 12 sacks...led the Lions in sacks each season from 1987 through 1990...his father played at Tennessee under the legendry Johnny Majors...Reba played women's basketball at Tennessee...originally signed with Tennessee but was released from his National Letter of Intent after a coaching change in Knoxville...narrowed his choices to Florida State, Tennessee, Georgia Tech and Virginia Tech in May of 2014 before deciding to become a Seminole.



NCAA STATISTICS G-GS FG-A PCT. 3FG-3FGA PCT. FT-FTA PCT. PTS.-AVG. TR-AVG. PF-D AST то BLK STL Year .000 .000 2016-17 2-0 1-2 500 0-0 0-0 2-1.0 4-2.0 Totals 2-0 1-2 .500 0-0 2-1.0



21 - CHRIST KOUMADJE

- JR-2L | CENTER | 7-4 | 233
- N'DJAMENA, CHAD
- **MONTVERDE ACADEMY**



ON KOUMADJE

As bright a star as there is in the making in the ACC, who, after two seasons at Florida State continues to improve as much as any player under head coach Leonard Hamilton at Florida State... his most impressive attributes are his ability to run the floor and finish at the rim...while his long reach makes him an intimidating shot blocker, his development of a jumper from inside and outside of the lane has vastly improved his offensive game...is very athletic, has great coordination and an unlimited celling as a basketball player.. impacts each game he plays in with his ability to get his hands in passing lanes and on shots...is the tallest player in the history of the Seminole basketball team and the tallest of any student-athlete in any sport to play at Florida State...his continued development gives the Seminoles one of the great rim protectors in all of college basketball while his improvement on the offensive end continues to make his sweeping jump hook one of the most difficult shots to block in all of college basketball...has tremendous range as a shot blocker... on pace to become one of the great shot blockers in school history with two years of eligibility remaining to be played as the 2017-18 season begins...his 59 blocked shots in his first two seasons at Florida State leaves him only seven shy of moving into the Seminoles' all-time top 25 for career blocked shots...played in both games of the Seminoles' 2017 appearance in the NCAA Tournament with seven points in 21 minutes of playing time in the Seminoles' victory over Florida Gulf Coast and four minutes of playing time in Florida State's game against Xavier in the second round of the tournament...Florida State jumped into the national ranking in November, peaked at No. 6 in January and finished the season ranked 16th in the final Associated Press poll of the 2016-17 season...averaged 1.3 points and 1.2 rebounds as Florida State burst onto the national scene with a 5-1 record with wins over No. 11 Virginia (60-68, Dec. 31), No. 21 Virginia Tech (93-78, Jan, 7), No. 7 Duke (88-72, Jan, 10), No. 15 Notre Dame (83-80, Jan. 15) and No. 12 Louisville (Jan. 21) in one of the greatest six-game spans in school and ACC history...the Seminoles' 5-1 record in the six-game stretch is the best by an ACC team in league history against six consecutive nationally ranked teams...the Seminoles were ranked No. 6 nationally following their win over Louisville...a trusted member of Florida State's self-proclaimed Boom Squad that gained national recognition as one of the top bench bunches in all of college basketball...the Boom Squad was the popular nickname for the Seminoles' players who brought high energy off of the bench and combined to score nearly 40 percent of Florida State's points during the 2016-17 season...returned from a stress fracture in his left leg suffered in pre-season practice to become a formidable player in the Seminoles' rotation during the 2015-16 season...had barley practiced in October and November of his freshman season when he returned to earn 10 minutes of playing time in the Seminoles' 2015-16 season-opening victory over Nicholls State...a 5-star recruit by Florida Hoops...a 4-star recruit and the No. 25 ranked center by ESPN.com...the No. 28 prep prospect at the center position by scout.com...began playing basketball at age 16 after playing soccer growing up...has played organized basketball for four years -- two seasons at Montverde Academy (2014 and 2015) and his first two seasons at Florida State (2016 and 2017)...a double winner at the Seminoles' 2017 Honors Banquet...presented with award as Florida State's top field goal percentage shooter and earned the Sixth Man of the Year Award as a member of the Boom Squad...

AS A SOPHOMORE (2017)

Averaged a career-high 3.4 points (11th on the team), a career-high 1.9 rebounds (tied for eighth) and a career-high 1.1 blocked shots (second) while shooting a career-high .654 from the field as he enjoyed the best of his first two seasons at Florida State...enjoyed a standout sophomore season as he helped lead the Seminoles to 26 wins, a second-place finish in the ACC and an appearance in the NCAA Tournament...played in all 35 games, averaged a career-high 10.1 minutes played, averaged 4.4 points and blocked 40 shots as a sophomore...second on the team (to Jonathan Isaac, the No. 6 overall pick of the 2017 NBA Draft) with his career-high 1.1 blocks per game average...careerhigh four blocked shots in Florida State's victories over Illinois in the final game of the NIT Season Tip Off at the Barclays Center (Nov. 25) and against Florida Gulf Coast in the NCAA Tournament (March 16)...totaled three blocked shots in Florida State's season opener against Charleston Southern, George Washington (Dec. 4), Southern Miss (Dec. 6) and Nicholls State (Dec. 8)...Florida State was 5-0 when Koumadie had three or more blocked shots

CAREER HIGHS

PTS	14 vs. Winthrop (11-18-16)
FGM	7 vs. Winthrop (11-18-16)
FGA	8 vs. Winthrop (11-18-16)
	8 vs. Charleston Southern (11-12-16)
FG%	1.000 vs. 6 Teams
	Last vs. Miami (3-4-17)
FTM	3 vs. Virginia Tech (3-17-17)
FTA	6 vs. Mississippi State (12-16-15)
FT%	1.000 vs. DePaul (11-21-15)
OR	2 vs. 7 Teams
	Last at Clemson (2-25-17)
DR	4 vs. Boston College (2-20-17)
	4 vs. DePaul (11-21-15)
	4 vs. Florida (12-29-15)
REBS	5 vs. Nicholls State (12-8-16)
	5 vs. Detroit Mercy (11-20-16)
	5 vs. DePaul (11-21-15)
AST	2 vs. Southern Miss (12-6-16)
BLK	4 vs. Florida Gulf Coast (3-16-17)
	4 vs. Illinois (11-25-16)
STL	2 vs. Florida Gulf Coast (3-16-17)
	2 at Syracuse (1-28-17)
	2 vs. Virginia Tech (1-7-17)
MIN	21 vs. Florida Gulf Coast (3-16-17)

in the same game as a sophomore...totaled multiple blocked shots in 11 different games as a sophomore...a shot-blocking monster with 16 blocks in six game stretch – against Illinois (four), Minnesota (one), at George Washington (three), Southern Miss (three), Nicholls State (three) and Florida (one)...his ACC season-high of two blocked shots in wins over Louisville (Jan, 21) and Clemson (Feb. 5) in Tallahassee...Florida State's leading shooter from the field with a career-high .654 mark...improved his season-long shooting percentage by more than 17 percentage points (.654 as a sophomore from .481 as a freshman) in his second season as compared to his first season...made his career-high of seven field goals in scoring his career-high of 14 points in Florida State's 100-86 win over Winthrop at the Donald L. Tucker Center in Tallahassee (Nov. 18)...his 14 points marked the first time he had scored in double figures in the first 29 games of his Seminole career...

consistent from field as he made more than half of his shots in 31 of 35 games during the season including his seven of eight performance (.875 percent) in Florida State's victory over Winthrop...perfect on seven consecutive shots in three consecutive games at Miami (Feb. 1, two of two, four points), against Clemson (Feb. 5, three of three, six points) and against NC State (Feb. 8, two of two, four points)...a strong shooting performance against George Washington (four of six, .667 percent) totaled eight points in the Seminoles' victory over the Colonials in the BB&T Classic at the Verizon Center in Washington, D.C. (Dec. 4)...also shot the ball well against Nicholls State (four of six, .667 percent) and totaled nine points in Florida State's win over the Colonels (Dec. 8)...made a career-high nine consecutive shots in six consecutive games - at Miami, Clemson, NC State, at Notre Dame, at Pitt (Feb. 18, one of one, two points) and through his first made shot against Boston College (Feb. 20)...was shooting a phenomenal .688 from the field for the season at that point in time...nearly tripled his scoring average as sophomore (3.4 as a sophomore as compared to 1.3 as a sophomore) while nearly quadrupling his points total during his second year as compared to his first year (118 as a sophomore vs. 33 as a freshman)...career-high of 14 points came in Florida State's win over Winthrop...scored his ACC career-high of six points twice as a sophomore - in the Seminoles' 109-61 win over Clemson (Feb. 5) in Tallahassee and in Florida State's senior day victory over Miami (March 4)...nine points came in the Seminoles season-opening victory over Charleston Southern at the Donald L. Tucker Center in Tallahassee (Nov. 12)...nine points the Seminoles' 118-63 win over Nicholls State (Dec. 8)...six or more points in nine different games - Florida State was 9-0 in those games – during his sophomore season...his career-high of 14 points - to go along with three rebounds and one blocked shot helped Florida State to its 100-86 win over Winthrop (Nov. 18)...his 14 points came on seven of eight shooting from the field (.875 percent)... totaled 10 second half points (his best scoring half of his career) as Florida State outdistanced Winthrop...five of his seven baskets against the Eagles came on dunks...totaled his NCAA Tournament career-high of seven points in Florida State's 86-80 victory over Florida Gulf Coast at the first round of the 2017 NCAA Tournament at the Amway Center in Orlando (March 16)...scored five second half points on two of three

shooting from the field as Florida State defeated the Eagles to advance to the second round...three points in a 26 second span on a made free throw and a layup to give the Seminoles a commanding 51-42 lead with 16:32 remaining to be played in the first round game...added a dunk at the 14:55 mark to give the Seminoles a 10-point advantage at 56-46... totaled two blocked shots against the Eagles - both in the second half – as Florida State held Florida Gulf Coast to 39 percent shooting from the field in the decisive second half...his second blocked shot of the game came at the 5:49 mark of the second half and allowed the Seminoles to hold onto a 71-63 advantage in winning by six points... Florida State totaled nine blocked shots in the game (five in the second half with two by Koumadje) in the defensive effort to help the Seminoles earn the victory...scored nine points in his sophomore season debut against Charleston Southern (Nov. 12)...four first half points (and four points total) as Florida State rushed to a 41-35 halftime lead and a to a 73-68 win over No. 12 Louisville in Tallahassee (Jan 21)...11 total points in consecutive games against Clemson (Feb. 5, six points) and NC State (Feb. 8, five points) - both victories for the Seminoles...increased his playing time as a sophomore as he played in all 35 Florida State games and averaged 10.1 minutes played per game...he played nine games more as a sophomore than he did as a freshman and averaged four minutes more per appearance than he did as a freshman (10.1 as a sophomore as compared to 6.1 as a freshman)...played his career-high of 21 minutes in Florida State's victory over Florida Gulf Coast in the first round of the NCAA Tournament (March 16)...marked the second time in his career that he had played 20 or more minutes in a single game...he also played 20 minutes and scored nine points in Florida State's victory over Nicholls State (Dec. 8)...double figures in minutes played in 20 of his 35 appearances as a sophomore...not only did he increase his minutes played average throughout the season but he increased his minutes played per game average in ACC (8.1 as a sophomore as compared to 5.8 as a freshman)...his ACC career-high of 16 minutes came in Florida State's victory over Boston College (Feb. 20).

PERSONALITY PROFILE

- What was your favorite food when you were a child... Spaghetti
- What chore do you absolutely hate doing... Bathing the dog
- What is your favorite time of day... 6 PM
- What is your favorite day of the week... Thursday
- What is your favorite month of the year... June
- If you were immortal for a day, what would you do... Everything
- If you could meet anyone, living or dead, who would you meet... Nelson Mandela
- What's Your favorite color... Blue
- Who is your role model... My mom
- What is your biggest fear... Heights
- Wilat is your biggest leal... Heights
- Have you ever had a nickname... Big Christ
- If you could share a meal with any 3 individuals, living or dead, who would they be... My uncle Ben, Kanye West, and President Obama
- What's your favorite holiday... New Year's Eve
- What three items would you take with you on a deserted island... A match, my IPod and a torch
- What was your favorite subject in school... History
- What song would you say best sums you up... Amazing by Kanye West
- What was your first job... I worked construction
- How many languages do you speak... What are they? 5 (Arabic, French, Sona, Ngambay, English)



2015-16 GAME-BY-GAME STATS Opponent Nicholls State vs. DePaul vs. Ohio at Iowa vs. VCU Southeastern Louisiana Mississippi State as. Florida Atlantic Charleston Southern at Florida at Clemson North Carolina at Miami at NC State at Louisville Pittsburgh at Boston College Clemson NC State at Wake Forest Miami at Virginia Tech 0 at Duke Notre Dame 0 vs. Boston College (ACC)

-01	77	CI	7 6 4	MAE DI	/ CAR	STATS

COTO-IL PAINE	-D Y - U	AIVIE DIAI	ס
Opponent	Pts.	Rebs.	Blk
Charleston Southern	9	3	3
lona	2	0	<u>3</u>
Winthrop	14	3	1
Detroit Mercy	6	5	1
vs. Temple	2	0	0
vs. Illinois	0	1	4 1 3 3 3 2 0 1
Minnesota	7	3	1
at George Washington	8	4	3
Southern Miss	2	2	3
Nicholls State	9	5	3
Florida	0	2	2
vs. Manhattan	2	3	0
Samford	1	3	1
Wake Forest	2	1	1
at Virginia	0	0	0
Virginia Tech	2	0	1
Duke	0	0	0
at North Carolina	0	3	0
Notre Dame	2	2	0 2 0 1
Louisville	4	2	2
at Georgia Tech	2	1	0
at Syracuse	2	2	1
at Miami	4	2	0 2 1
Clemson	6	1	2
NC State	5	2	
at Notre Dame	0	0	0
at Pitt	2	0	0
Boston College	4	4	0 1 2 1
at Clemson	2	3	1
at Duke	0	0	2
Miami	6	2	1
vs. Virginia Tech (ACC)	5	1	0
vs. Notre Dame (ACC)	1	2	
vs. Florida Gulf Coast (NCAA)	7	3	4
vs. Xavier (NCAA)	0	0	0

AS A FRESHMAN (2016)

Averaged 1.3 points (12th on the team), 1.5 rebounds (10th) and 0.7 blocked shots (third) as he played in 26 games and averaged 6.1 minutes played per game in his first season as a Seminole...shot the basketball well from the field (.481) as he made 13 of the 27 shots he attempted as a freshman...his 19 blocked shots in limited playing time ranked third on the team behind only 59 by Boris Bojanovsky (in 18.0 minutes played per game) and 34 by Jarquez Smith (in 14.4 minutes played per game...his career high for points in a single game (five) came against both DePaul in the second round of the Paradise Jam (Nov. 21) and at Louisville in only his sixth career ACC game (Jan. 20)...scored points in 11 of the 26 games in which he earned playing time...scored three points in his career debut in Florida State's victory over Nicholls State at the Donald L. Tucker Center (Nov. 15)... his first career point came on his first career free throw attempt at the 7:58 mark of the first half against Nicholls State...was one-of-two



Pacers and is ranked seventh in Florida State history with 1,574 career points.

from the free throw line to increase Florida State's lead to 41-22... scored his first career basket on his first career field goal attempt in the Seminoles' 109-62 win over the Colonels...made the basket on a dunk and increased Florida State's lead to 50-24 with 3:44 remaining in the first half...Florida State's victory over the Colonels was its largest margin of victory (+47 points) during the season...one of the Seminoles' top rebounders as he pulled down 38 rebounds in 159 minutes played (one rebound for every 4.2 minutes played)...totaled four rebounds in his career debut against Nicholls State and totaled his career high of five rebounds in Florida State's win over DePaul in the Paradise Jam...multiple rebounds in 11 different games...his career high of five rebounds came in 11 minutes against DePaul as he scored five points, pulled down five rebounds and blocked his career-high of three shots in the Seminoles' victory over the Blue Demons (Nov. 21)...four rebounds also came in 11 minutes of playing time in the Seminoles' victory over Florida (Dec. 29)...a talented shot blocker, he blocked his career-high of three blocked shots in three different victories...three blocked shots

came against DePaul, in Florida State's victory at NC State (Jan. 13) and in the Seminoles' victory over Clemson at the Donald L. Tucker Center in Tallahassee (Jan. 30)....also two blocked shots at Louisville (Jan. 20)...double figure minutes came in seven different games with his career high of 18 minutes coming in the Seminoles' win over Florida.

AT MONTVERDE ACADEMY

Graduated from Montverde Academy in 2015...was a member of the Eagle's National Championship teams as both a junior and as a senior...averaged 2.9 points, 3.4 rebounds and 2.2 blocked shots as a senior in 2015...defeated Oak Hill Academy and Seminole teammate Dwayne Bacon, 70-61, in the national championship at Madison Square Garden on April 4, 2015...a starter in the Eagles' victory over Oak Hill in the national championship game...helped Montverde to a 31-1 record during the 2015 season...was a member of Montverde's undefeated team (28-0)...his record as a two-year varsity letter winner at Montverde was 59-1 (983 winning percentage)...played on the same team as Ben

Simmons of LSU who was generally considered to be the nation's No. 1 prep recruit in 2015...totaled blocked shots in 20 of the 23 games he played in as a senior...totaled a season high five blocked shots against IMG Academy on November 28 and four against Wayne High School on December 19...among his Montverde teammates who Koumadje and Seminoles will face during the 2015-16 season are Noah Dickerson of Florida and Doral More of Wake Forest.

PERSONAL

Born July 7, 1996...Jean Marc is the son of Rose Tormal Mala and Gabin Koumadje...made his recruiting visit to Florida State with Dwayne Bacon and Malik Bealsey and committed soon after the visit to Tallahassee...also played on the Showtime Ballers AAU team along with Bacon...chose to play at Florida State after receiving offers from UConn, Louisville, Tennessee, Washington, Georgia Tech, Auburn and UCLA...academic major is international affairs.





14 - TERANCE MANN

- JR-2L | GUARD | 6-6 | 215
- **LOWELL, MASS.**
- TILTON (N.H.) SCHOOL



ON MANN

Florida State's most outstandingly dependable player who is the Seminoles' leading returning scorer and rebounder for the 2017-18 season...one of the most experienced players in the ACC who has played in 69 consecutive games as he begins his third season - his second consecutive as a starter for the Seminoles... has established himself as a truly consistent scorer as he totaled in double figures in eight of Florida State's ACC games including his career-high of 22 points in a victory over NCAA Tournament participant Virginia Tech during his sophomore season...one of the top field goals shooters in school history who ranks seventh in school history with a career field goal shooting percentage of .579...he is just one of 10 players in school history to shoot better than .575 for his career at Florida State...his .576 field goal percentage during his sophomore season is ranked as the 18th best for a single-season in school history...his .584 shooting percentage during his freshman season would rank as the 14th best in school history if he had attempted the minimum of 175 shots...a member of two postseason teams - the NCAA Tournament in 2017 and the NIT in 2016...a starter in both of Florida State's games against Florida Gulf Coast and Xavier in the 2017 NCAA Tournament and a reserve in the Seminoles' NIT games against Davidson and Valparaiso in the 2016 NIT... played in all 35 of Florida State's games including each of the Seminoles' 18 regular season ACC games, both of their games in the ACC Tournament and both games in the NCAA Tournament during the 2016-17 season...helped Florida State to a near school record 26 wins, a school record tying 12-6 record in ACC play, a school-record tying second place finish in the ACC standings and to a school-record tying No. 3 seed in the NCAA Tournament in his second season as a Seminole...Florida State jumped into the national ranking in November, peaked at No. 6 in January and finished the season ranked 16th in the final Associated Press poll of the season...averaged 11.0 points and 4.5 rebounds as Florida State burst onto the national scene with a 5-1 record with wins over No. 11 Virginia (60-68, Dec. 31), No. 21 Virginia Tech (93-78, Jan, 7), No. 7 Duke (88-72, Jan, 10), No. 15 Notre Dame (83-80, Jan. 15) and No. 12 Louisville (Jan. 21) in one of the greatest six-game spans in school and ACC history...the Seminoles' 5-1 record in the six-game stretch is the best by an ACC team in league history against six consecutive nationally ranked teams...the Seminoles were ranked No. 6 nationally following their win over Louisville...was Florida State's third leading scorer and second leading rebounder during the incredibly important six-game stretch...brings a great deal of energy to the floor and can play any position on the court...one of the Seminoles' most positive players who is characterized as a very caring and compassionate person by his coaches and teammates...one of Florida State's high character players who lets his strong play on the court and his tremendous character off the court as a member of the Florida State student-body speak for itself...played in all 34 games and helped lead Florida State to the second round of the NIT in his first season as a Seminole...scored in double figures three times including once in ACC play (against Georgia Tech) and once in the NIT (against Valparaiso) during his freshman season... prospered in the glow of freshman All-Americans Dwayne Bacon and Malik Beasley during his first season... his basketball IQ puts him in advantageous positions on both the offensive and defensive ends of the court for the Seminoles...one of only three Seminoles with at least 175 points (177, 5.2 ppg), at least 125 rebounds (126, 3.7 rpg), at least 30 assists (30, 0.9 apg) and at least 20 steals (21, 0.6 spg) during the 2015-16 season...a member of the Student Athlete Advisory Council (SAAC) at Florida State...earned two awards at the Seminoles' Honors 2016 Banquet - the Mr. Hustle Award and the Best Field Goal Percentage Award... earned the Mr. Hustle Award at the Seminoles' Honors Banquet in 2017 - the second consecutive year he had won the award

AS A SOPHOMORE (2017)

Averaged a career-high 8.4 points (fourth on the team), a career-high 4.5 rebounds (second), a career-high 1.7 assists (third) and a career-high 1.0 steals (tied for third) while shooting .576 from the field (first)... played in all 35 games for the Seminoles with a single-season career-high 34 starts... the only game he did not start was on the Seminoles' senior day against Miami (March 4)...his .576 field goal shooting percentage is the 18th best single-season field goal shooting percentage in school history... averaged a career-high 25.0 minutes played per game and was one of only four Seminoles to average 25 or more minutes played per game in 2016-17...played 25 or more minutes in 20 his 35 games played.. earned double figure minutes played in all 35 games and played at least 17 minutes in all 35 games...played under 20 minutes only six times during the season - all victories for the Seminoles...increased his scoring average by more than three points (8.4 from 5.2) and his ACC scoring average (8.3 from 5.1) in ACC play as a sophomore as compared to his freshman season...scored in double figures 15 times as a sophomore as compared to three times as a freshman... scored in double figures eight times in ACC play as a sophomore as compared to one time as a freshman...Florida State's fourth

CAREER HIGHS

1.11

PTS	22 vs. Virginia Tech (1-7-17)
FGM	7 vs. 5 Teams
	Last at Notre Dame (2-11-17)
FGA	11 vs. Virginia Tech (1-7-17)
FG%	1.000 vs. 5 Teams
	Last vs. Clemson (2-25-17)
3FGM	2 vs. Virginia Tech (1-7-17)
3FGA	2 vs. 4 Teams
	Last vs. Virginia Tech (1-7-17)
3FG%	1.000 vs. Virginia Tech (1-7-17)
	1.000 vs. Nicholls State (11-15-15)
FTM	6 vs. Virginia Tech (1-7-17)
FTA	9 vs. Louisville (1-12-17)
FT%	1.000 vs. 10 Teams
	Last at Pittsburgh (2-18-17)
OR	6 vs. Virginia Tech (3-9-17)
	6 vs. NC State (2-8-17)
DR	8 vs. Florida (12-11-16)
REBS	10 vs. NC State (2-8-17)
	10 vs. Florida (12-11-16)
AST	5 vs. NC State (2-8-17)
BLK	2 vs. Louisville (1-12-17)
	2 at NC State (1-13-16)
STL	4 vs. Notre Dame (1-18-17)
	4 vs. Nicholls State (11-15-15)
MIN	33 vs. Miami (3-4-17)
	33 at Notre Dame (1-11-17)

leading scorer behind three players – Dwayne Bacon, Jonathan Isaac and Xavier Rathan-Mayes – who are all playing in the NBA...scored in double figures a career-high 15 times including his career-high of 22 points in Florida State's victory over Virginia Tech at home in the Donald L. Tucker Center (Jan. 7)...his 22 points against Virginia Tech ranks as the first time during the first two years of his career that he scored 20 or more points in a single game...his 22 points against the Hokies tied for game-high scoring honors...was a perfect wo of two from the 3-point line and totaled 10 first half points to boost the Seminoles to a 48-37 halftime lead after Virginia Tech had scored the first six points of the game...his first 3-point shot brought the Seminoles to within one at 11-10 at the 15:02 mark of the first half...his second came at the 8:06 mark and gave Florida State a 27-22 lead...tied his career-best with 12 second half points as he made his career-high of six free

throws to help Florida State extend its lead and improve its ACC record to 3-0...scored in double figures in three consecutive games for the first time in his career - 22 against Virginia Tech, 13 against Duke and 10 at North Carolina - to average 15.0 points per game during the three-game span during which Florida State won two of three games against nationally ranked teams...totaled 15 points in Florida State's victory over No. 12 Louisville...totaled nine first half points and six in the second half as Florida State took the 73-68 win in Tallahassee (Jan. 21)...a layup for his first two points of the game gave the No. 10 Seminoles an awe-inspiring 14-0 lead...Louisville never led during the game...scored 15 points at Notre Dame (Feb. 11) and 10 at Pitt (Feb. 18) in back to back road games...scored his ACC Tournament careerhigh of 11 points in Florida State's quarterfinal victory over Virginia Tech at the Barclays Center in Brooklyn, N.Y. (March 8) and totaled 11 points in his NCAA Tournament debut against Florida Gulf Coast (March 16)... his 11 points against Florida Gulf Coast rank as his postseason (NCAA and NIT) career-high for points scored...scored 16 points in Florida State's victory in Tallahassee against NCAA Tournament participant Florida...his 16 points helped Florida State take an extremely important 83-78 win over the Gators...his 16 points came along with a game-high 10 rebounds and counted as his first career double double...eight points in both halves as the Seminoles held a 36-34 halftime lead and increased their advantage to 13 in winning the game at home...scored the first two points of the game on a layup to give Florida State an early advantage...four points on two layups in the final 4:26 of the first half helped the Seminoles recover from a three-point deficit to take the lead at intermission...helped Florida State build its double digit lead in the second half and helped the Seminoles close out the game as he made two of two free throws with 42 seconds remaining to be played to push Florida State's lead to five at 79-74...the Gators did not get any closer in the remaining second of the game...nine second half points helped Florida State distance itself from Florida Gulf Coast in the first round of the NCAA Tournament at the Amway Center in Orlando... an old fashioned three-point play at the 18:57 mark of the second half gave the Seminoles a 43-38 lead...two more free throws at the 18:32 mark

gave the Seminoles a 45-40 lead and a dunk at the 18:04 mark put Florida State up by eight at 48-40...he totaled eight points in the first 2:51 of the second half - with those eight points coming in a span of 1:39...Florida State's lead did not fall below four points after his scoring spree as Florida State advanced to the second round of the NCAA Tournament...Florida State's second leading rebounder behind only Jonathan Isaac - the No. 6 overall selection in the 2017 NBA Draft by the Orlando Magic...recorded his career-high of 10 rebounds twice - as part of a 16-point and 10-rebound double against Florida (Dec. 12) and in ACC play against NC State (Feb. 8)...both games were played in the Donald L. Tucker Center in Tallahassee...a near double double of 22 points and nine rebounds came against Virginia Tech...added a second near double double of 11 points and nine rebounds against Virginia Tech in the ACC Tournament...five or more rebounds came 17 times as a sophomore...increased his free throw shooting percentage by more than 20 percentage points as a sophomore as compared to his freshman season...shot a career-high .663 from the line and made a career-high 59 free throws during the 2016-17 season...made an average of 1.7 free throws as a sophomore as compared to 0.8 as a freshman...made his career-high of six free throws in Florida State's victory over Virginia Tech (Jan. 7) and made at least four free throws in four different games - four in the Seminoles' victory over Florida (Dec. 11), five in Florida State's victory over Detroit Mercy (Nov. 20), five against Samford (Dec 19) and six against Virginia Tech (Jan. 7)... was perfect from the free throw line in 10 different games including a five-for-five performance in the Seminoles' 100-71 victory over Detroit Mercy...increased his ACC free throw shooting percentage by nearly nine percentage points...finished third among his teammates with 58 assists and a 1.7 assists per game average...nearly doubled his assists total (58 from 30) and his assists per game average (1.7 from 0.9) as a sophomore as compared to his freshman season...his career-high of five assists came in the Seminoles' 95-71 win over NC State at the Donald L. Tucker Center (Feb. 8)...also earned four assists in Florida State's 109-61 win over Clemson in Tallahassee (Feb. 5)...

PERSONALITY PROFILE

- My dream job (if I wasn't an athlete) would be ... A historian
- The weirdest thing a fan has ever tweeted me is .. I like your hair
- People would be surprised to know that I am afraid of ... Snakes
- The greatest athlete on the planet right now is ... LeBron James
- In a movie about my life, the person to play me would be ... Denzel Washington
- If you are at an all-you-can-eat-buffet, the first thing I'm going for ... Chicken
- I am a collector of ... Shoes
- If you could have any super power what would it be ... The ability to fly
- The most important thing to me on my bucket list is ... To skydive
- My favorite outdoor activity is ... Soccer
- My role model is (why) ... Allen Iverson The greatest of all time
- I was named after ... My Grandmother
- The television game show I would excel at is ...
- I am superstitious about ... Injuries
- The planet I would like to space travel to is ...
- The person I am most often mistaken for is ... Malik Beasley
- My favorite type of food is ... Mac N Cheese



2015-16 GAME	-BY-	GAME	STATS	
Opponent	Pts.	Rebs.	Α	S
Nicholls State	15	5	1	4
Jacksonville	2	5	2	0
vs. Hofstra	0	0	0	1
vs. DePaul	7	4	2	1
vs. Ohio	0	4	0	0
at Iowa	3	5	0	0
vs. VCU	9	5	1	0
Southeastern Louisiana	7	6	0	0 2 0
Mississippi State	8	3	0	2
as. Florida Atlantic	0	2	0	0
Charleston Southern	1	4	1	0
at Florida	4	3	0	0
at Clemson	2	1	0	0
North Carolina	4	2	0	3
at Miami	1	4	0	0
at NC State	7	9	0	0
Virginia	2	1	0	0
at Louisville	4	1	2	1
Pittsburgh	9	2	1	0 2 1 1
at Boston College	5	5	2	0
Clemson	3	2	1	2
NC State	7	4	2	1
at Wake Forest	4	1	2	1
at Syracuse	8	3	0	1
Miami	4	4	1	0
Georgia Tech	18	5	1	2
at Virginia Tech	2	1	0	0
at Duke	4	4	2	0
Notre Dame	0	2	0	0
Syracuse	8	8	3	0
vs. Boston College (ACC)	6	4	3	0
vs. Virginia Tech (ACC)	7	4	0	0
Davidson (NIT)	6	7	0	0
at Valparaiso (NIT)	10	6	3	2

2016-17 GAME-BY-GAME STATS

FOTO II OVIAIF	иı	OWINT	JINIJ	
Opponent	Pts.	Rebs.	Α	S
Charleston Southern	8	6	0	1
lona	12	6	1	0
Winthrop	8	7	0	1
Detroit Mercy	11	4	0	0
vs. Temple	10	5	1	1
vs. Illinois	1	2	0	0 1 0 2 2 2 3 1 1 1 1 1 1 2 1 1 1 1 0 0 0 0 0 0 0 0 0
Minnesota	4	5	0	2
at George Washington	6	4	0	2
Southern Miss	7	3	0	3
Nicholls State	4	1	0	1
Florida	16	10	0	1
vs. Manhattan	9	5	0	1
Samford	19	5	0	1
Wake Forest	4	2	0	2
at Virginia	6	3	0	1
Virginia Tech	22	9	0	1
Duke	13	7	0	1
at North Carolina	10	5	0	1
Notre Dame	0	0	1	4
Louisville	15	3	2	0
at Georgia Tech	2	5	0	0
at Syracuse	3	3	0	0
at Miami	11	3	0	1
Clemson	11	4	0	1
NC State	8	10	0	0
at Notre Dame	15	4	0	_1
at Pitt	10	7	1	0
Boston College	4	3	0	_1
at Clemson	5	4	0	3
at Duke	3	3	0	_1
Miami	7	6	0	_1
vs. Virginia Tech (ACC)	11	9	0	1
vs. Notre Dame (ACC)	7	1	0	0
vs. Florida Gulf Coast (NCAA)	11	5	0	0
vs. Xavier (NCAA)	1	0	0	1



NUMBER FACT

LaRae Davis, Florida State's all-time leader three-point shooter with a career percentage of .457, wore No. 14 during the 1986 and 1987 seasons. He made a single-season career-high 80 3-point field goals during the 1987 season – the fifth highest single season total in school history.



AS A FRESHMAN (2016)

Averaged 5.2 points (sixth on the team), 3.7 rebounds (fourth) and 0.6 steals (tied for fifth) while leading the team with a .584 field goal shooting percentage...played in all 34 games and averaged 17.0 minutes played per game...displayed his all-around effectiveness as a scorer, a rebounder and a defender as he helped Florida State reach the second round of the NIT during his outstanding freshman season.. an important reserve for the Seminoles who was often times the first substitution into a game...earned double figure minutes played in 31 of Florida State's 34 games with his season-high of 30 minutes coming in the Seminoles' ACC game against Georgia Tech...played 25 minutes or more five times and totaled 20 minutes or more of playing time in 10 different games...ranked in the top-20 among ACC freshmen in scoring (20th, 5.2 ppg), rebounding (11th, 3.7 rpg), field goal percentage (3rd, .584) and steals (15th, 0.6 spg)...quickly displayed his talents as he scored 15 points in the Seminoles' first game of the season against Nicholls State (Nov. 15)...was seven of eight from the field and made his final seven field goal attempts in the Seminoles' 109-62 win over the Colonels at the Donald L. Tucker Center in Tallahassee...made his first career 3-point shot and earned his career-high of four steals as he injected instant energy into the Seminoles' rotation against Nicholls State...a tenacious rebounder with his career-high of nine rebounds in the Seminoles' win over NC State (Jan. 13), eight in the Seminoles regular season ending victory over Syracuse (March 5) and six rebounds in Florida State's second round NIT game against Valparaiso...totaled five or more rebounds in 11 of the Seminoles' 34 games including in four ACC games and during both of Florida State's games in the NIT...also an outstanding performance in the Seminoles'

76-71 victory over NCAA Tournament participant VCU in a game played at Philips Arena in Atlanta (Dec. 6)...he scored nine points and pulled down five rebounds in only 14 minutes played in the Seminoles' neutral site win over the Rams...an outstanding three-game series against VCU, Southeastern Louisiana (Dec. 13) and Mississippi State (Dec. 16) as he averaged 8.0 points and 4.7 rebounds as Florida State won all three games...his performances against the Rams, Lions and Bulldogs gave the Seminole coaching staff an indication of his special abilities and illustrated to the college basketball world that Mann would enjoy an outstanding career wearing the Florida State uniform...double figure scoring came three times as a freshman – 15 against Nicholls State in his collegiate debut, 18 against Georgia Tech in ACC play, and 10 against Valparaiso in the second round of the NIT.

AT TILTON SCHOOL

Graduated from the Tilton School in Tilton, NH in 2015...averaged 23.1 points and 7.8 rebounds while shooting 61 percent from the field as a senior...the Gatorade Boys Basketball Player of the Year in the state of New Hampshire in 2015...the Class AA Player of the Year and an All Class AA First Team selection by the New England Recruiting Report as a senior...was Class AA First-Team selection as a junior...earned First Team honors from the New England Preparatory School Athletic Council (NEPSAC) as a senior...led the Rams to New Hampshire Class AA state championship in 2015...led Tilton with 18 points in the Rams' 68-63 win over Vermont Academy in the NEPSAC championship game in 2015...named the MVP of the 2014 St. Andrew Holiday Classic... starred in the 2eZ All-Star game following his junior season at Tilton... began to make his name following his sophomore season as a standout player at the New England Elite 75 Showcase.

PERSONAL

Born October 18, 1996...Terance is the son of Daynia La-Force and Eustace Mann...his mother, Daynia, is the head women's basketball coach at Rhode Island who enjoyed a standout playing career at Georgetown...learned the game from his mom as he spent much of his time on his mother's practices...would watch practice and shoot at the unused basket during the practices...his family began developing relationship with Seminoles' assistant coach Charlton "C.Y." Young when Terance was just three years old...is very community service oriented and has volunteered as a mentor for children with special needs and as a youth basketball coach...is named after his grandmother, Terancia...his dad, Eustace, was an avid soccer player in his prime - a sport Terance has also excelled in... Terance committed himself to basketball as an eighth grader and began playing for the Boston Amateur Basketball Club - one of the more prominent AAU programs in the nation...was the first of Florida State's incredible 2015 recruiting class to pledge his commitment to head coach Leonard Hamilton and his staff...selected Florida State over Indiana, Boston College, Iowa, Maryland, Florida and West Virginia...academic major is sport management...

						CA	REER	STATIST	FICS								
Year	G-GS	FG-A	PCT.	3FG-3FGA	PCT.	FT-FTA	PCT.	PTSAVG.	OR	DR	TR-AVG.	PF-D	AST	TO	BLK	STL	MIN
2015-16	34-0	73-125	.584	4-13	.308	27-59	.458	177-5.2	44	82	126-3.7	62-1	30	24	7	21	577-17.0
2016-17	35-34	114-198	.576	7-23	.304	50-89	.663	294-8.4	65	94	159-4.5	82-3	58	42	6	35	876-25.0
Totals	69-34	187-323	.579	11-36	.306	77-148	.520	471-6.8	109	176	2854.1	144-4	88	66	13	56	1,453-21.1
						CONF	EREN	ICE STAT	ISTI	CS							
Year	G-GS	FG-A	PCT.	3FG-3FGA	PCT.	FT-FTA	PCT.	PTSAVG.	OR	DR	TR-AVG.	PF-D	AST	TO	BLK	STL	MIN
2015-16	18-0	37-64	.578	2-9	.222	16-32	.500	92-5.1	19	40	59-3.3	33-0	17	13	4	11	323-17.9
2016-17	18-17	58-104	.558	6-13	.462	27-46	.587	149-8.3	45	36	81-4.5	44-1	30	17	4	19	444-24.7
Totals	36-17	95-168	.565	8-22	.364	43-78	.551	241-6.7	64	76	140-3.9	77-1	47	30	8	30	767-21.3
						1	NIT S	TATISTI	CS								
Year	G-GS	FG-A	PCT.	3FG-3FGA	PCT.	FT-FTA	PCT.	PTSAVG.	OR	DR	TR-AVG.	PF-D	AST	TO	BLK	STL	MIN
2015-16	2-0	7-13	.538	0-0	.000	2-4	.500	16-8.0	3	10	13-6.5	6-0	3	0	1	2	45-22.5
Totals	2-0	7-13	.538	0-0	.000	2-4	.500	16-8.0	3	10	13-6.5	6-0	3	0	1	2	45-22.5
						N	CAA S	STATIST	CS								
Year	G-GS	FG-A	PCT.	3FG-3FGA	PCT.	FT-FTA	PCT.	PTSAVG.	OR	DR	TR-AVG.	PF-D	AST	TO	BLK	STL	MIN
2016-17	2-2	3-7	.429	3-7	.429	6-9	.667	12-6.0	1	4	5-2.5	6-0	1	1	0	1	46-23.0
Totals	2-2	3-7	.429	3-7	.429	6-9	.667	12-6.0	1	4	5-2.5	6-0	1	1	0	1	46-23.0



5 - PJ SAVOY

- JR-1L | GUARD | 6-4 | 200
- LAS VEGAS, NEVADA
- LAS VEGAS HIGH



ON SAVOY

One of the top shooters in the ACC who will accept a large role in the Seminoles' rotation during his second season at Florida State...is locked and loaded at all times and is very confident when shooting the basketball from any place on the basketball court...a top junior college transfer from Sheridan College in Wyoming with two years of eligibility remaining a the beginning of the 2017-18 season...shot 40 percent from the 3-point line as a sophomore and finished the 2016-17 season as one of 16 players in the ACC who shot 40 percent or better from long distance...only the 22nd player in school history to shoot better than 40 percent from the 3-point line in a single season...only the 13th player in Florida State history to shoot 40 percent or better or 100 or more 3-point field goal attempts in a single season...helped Florida State to a near school-record 26 wins, a school-record tying 12-6 record in ACC play, a school-record tying second place finish in the ACC standings and to a school-record tying No. 3 seed in the NCAA Tournament in his first season as a Seminole... earned playing time in 17 of Florida State's 18 ACC games, in both of their games in the ACC Tournament and in both games in the NCAA Tournament in Orlando, Fla...incredibly displayed his shooting prowess in the third game of his career as he made a near school-record seven 3-point field goals in Florida State's 98-49 victory over Southern Miss on Dec. 6, 2016 at the Donald L. Tucker Center in Tallahassee...his performance is tied for the fifth best overall single-game 3-point shooting display in school history...only four players in school history (led by George McCloud with 10 3-point shots made against La Salle on Feb. 23, 1989) have made more 3-point shots in a single game...Savoy's seven 3-point shots made tied him for fifth place in school history for a single game along with nine other Seminoles...continued his mastering of the 3-point line only two nights later as he made an incredible six 3-point shots in Florida State's 118-63 win over Nicholls State also in Tallahassee (Dec. 8)...his six 3-points shots made total against Nicholls State is tied for the 15th best single-game effort in school history...shot .542 percent (13 of 24) from the 3-point line in the two game stretch - the second best two consecutive game 3-point shooting exhibition in school history...only 1989 NBA Draft Lottery pick George McCloud made more in a two game stretch...McCloud made 16 of 26 shots from long range (.615 percent) against La Salle (Feb. 23, 1989) and Virginia Tech (March 1, 1989)...his 14 3-point shots attempted against Nicholls State is tied for the fourth highest single-game shooting effort in school history...committed to Florida State and Leonard Hamilton on August 10, 2016 and was the final piece of the Seminoles' 2016 recruiting class...averaged 7.8 points, 1.2 rebounds and shot .455 from the 3-point line (10 of 22) as Florida State burst onto the national scene with a 5-1 record with wins over No. 11 Virginia (60-68, Dec. 31), No. 21 Virginia Tech (93-78, Jan, 7), No. 7 Duke (88-72, Jan, 10), No. 15 Notre Dame (83-80, Jan. 15) and No. 12 Louisville (Jan. 21) in one of the greatest six-game spans in school and ACC history...the Seminoles' 5-1 record in the sixgame stretch is the best by an ACC team in league history against six consecutive nationally ranked teams... the Seminoles were ranked No. 6 nationally following their win over Louisville...a leading member of Florida State's self-proclaimed Boom Squad that gained national recognition as one of the top bench bunches in all of college basketball...the Boom Squad was the popular nickname for the Seminoles' players who brought high energy off of the bench and combined to score nearly 40 percent of Florida State's points during the 2016-17 season...the Boom Squad moniker began during the team scoring report for Florida State's game against Florida (Dec. 11)...earned the Sixth Man of the Year Award as a member of the Boom Squad at the Seminoles' 2017 Basketball Honors Banquet.

AS A SOPHOMORE (2017)

Averaged 5.5 points (fifth on the team) and 0.8 rebounds (12th) while making 40 3-point shots (tied for second), shooting .400 from the 3-point line (first) and averaging 8.1 minutes played per game...played in 28 of Florida State's 35 games including 28 of the final 29 games of the season after missing the first six games of the season because of a toe injury...led the team with a .400 3-point field goal shooting percentage – the 21st highest single-season 3-point shooting percentage in school history...became just the 13th player in school history to shoot 40 percent or better from the 3-point line with a minimum of 100 shots...one of the greatest single-game 3-point shooting displays in school history as he made seven shots from long range in just the third game of his career against Southern Miss (Dec. 6)...his shooting performance is tied for the fourth best

single-game 3-point shooting performance in school history...returned to the court only two nights later and made six 3-point shots against Nicholls State (Dec. 8) to tie for 15th on the single-season school record for 3-point shots made in a game in school history...his 13 combined 3-point shots made in the two-game stretch is the second-best shooting exhibition in school history from the 3-point shots made in the two-game stretch is the second-best shooting exhibition in school history from the 3-point shot factor and shots made by George McCloud against La Salle (Feb. 23, 1989) and Virginia Tech (March 1, 1989)...made multiple 3-point shots in 10 different games...his ACC career-high of three made 3-point shots came in victories over Virginia Tech (thee of six, .500 percent), No. 15 Notre Dame (thee of six, .500 percent and Boston College (three of eight, .375 percent)...made at least one 3-point shot in 17 of the 28 games during which he earned

playing time...Florida State's leader from the 3-point line with two shots made from long distance in the second round of the NCAA Tournament against Xavier...scored in double figures seven times as a sophomore with his career-high of 27 points coming in the third game of his career...was seven of 10 from the 3-point line (.700 percent), a total of eight of 11 from the field (.727 percent) and a perfect four of four (1.000 percent) from the free throw line in scoring his career-high against the Golden Eagles... was the Seminoles' leading scorer and the high scorer for the game as he totaled 27 points in only 14 minutes played (1.93 points per minute) in Florida State's 98-49 win... scored nearly 28 percent of the Seminoles point total for the game...totaled nine first half points and 16 in the second half as he made five of his six 3-point shots in the second half in nearly outscoring the entire Southern Miss team...Savoy scored 16 second half points while helping limit the Golden Eagles to 23 second half points... led the Seminoles with eight field goals made, seven 3-point shots made and four free throws made in the win...no need for a heat-check in his next game as he scored 18 points on six made 3-point shots in

	CHITCH HITCHS
PTS	27 vs. Southern Miss (12-6-16)
FGM	8 vs. Southern Miss (12-6-16)
FGA	14 vs. Nicholls State (12-8-16)
FG%	.727 vs. Southern Miss (12-6-16)
3FGM	7 vs. Southern Miss (12-6-16)
3FGA	14 vs. Nicholls State (12-8-16)
3FG%	.700 vs. Southern Miss (12-6-16)
FTM	4 vs. Xavier (3-18-17)
	4 vs. Boston College (2-20-17)
	4 vs. Southern Miss (12-6-16)
FTA	5 vs. Xavier (3-18-18)
FT%	1.000 vs. 4 Teams
	Last vs. Boston College (2-20-17)
OR	3 at Georgia Tech (1-25-17)
DR	2 vs. 7 Teams
	Last vs. Miami (3-4-17)
REBS	4 at Georgia Tech (1-25-17)
AST	3 vs. Nicholls State (12-8-16)
BLK	1 vs. Notre Dame (1-18-17)
STL	3 vs. Xavier (3-18-17)
	3 vs. Boston College (2-20-17)
MIN	23 vs. Nicholls State (12-8-16)

CARFFR HTGHS

Florida State's 118-63 win over Nicholls State at the Donald L. Tucker in Tallahassee...finished six of 14 (.429 percent) from the field and the 3-point line in the fifth of a school record 12 consecutive win...scored six points on two made 3-point shots in the first half and totaled 12 points on four made 3-point shots in the second half of the win...scored the first six points of his career on two 3-point shots against George Washington (Dec. 4) in the BB&T Classic at the Verizon Center in Washington, D.C...double figure scoring in four different ACC games – 11 against Virginia Tech (Jan. 7), 10 at North Carolina (Jan. 14), 12 against Notre Dame (Jan. 15) and his ACC career-high of 15 in the Seminoles' win at home against Boston College (Feb. 20)...one of five Seminoles in double figure scoring with 11 points on three made 3-point point shots in Florida State's 93-78 victory over Virginia Tech...totaled two 3-point shots for six points in the first half as Florida State took a 48-37 halftime lead and did not trail in the second half of the victory...totaled seven of his 10 points in the first half of Florida State's only game at the Dean E. Smith Center as the Seminoles' worked to keep themselves in the game in Chapel Hill...a huge first half with 12 points on three made 3-point shots in the Seminoles' victory over Notre Dame in Tallahassee...his trio 3-point shots (and three made free throws after he was fouled

2016-17 GAME	-BY-	GAME S	STAT	rs .
Opponent	Pts.	Rebs.	S	3FG-A
Minnesota	0	0	0	0-1
at George Washington	6	1	0	2-4
Southern Miss	27	0	0	7-10
Nicholls State	18	2	0	6-14
Florida	3	0	0	1-3
vs. Manhattan	5	1	0	1-3
Samford	1	0	0	0-4
Wake Forest	0	0	0	0-1
Virginia Tech	11	0	0	3-6
Duke	6	2	0	2-4
at North Carolina	10	3	1	2-4
Notre Dame	12	1	0	3-6
Louisville	0	0	0	0-2
at Georgia Tech	6	4	0	2-7
at Syracuse	0	0	0	0-1
at Miami	3	0	0	1-1
Clemson	6	2	1	1-5
NC State	6	0	0	2-4
at Notre Dame	0	0	0	0-0
at Pitt	4	2	0	0-0
Boston College	15	2	3	3-8
at Clemson	0	0	0	0-0
at Duke	3	1	1	1-2
Miami	3	2	0	1-3
vs. Virginia Tech (ACC)	0	0	0	0-1
vs. Notre Dame (ACC)	0	0	0	0-0
vs. Florida Gulf Coast (NCAA)	0	0	1_	0-2
vs. Xavier (NCAA)	10	0	3	2-4

attempting a 3-point shot) helped the Seminoles take a 39-33 halftime lead on their way to the 83-80 win over the No. 15 ranked Fighting Irish...his first 3-pointer of the game at the 6:24 mark of the first half put the Seminoles up by a 24-23 score...was fouled by Notre Dame's Matt Ryan in the act of shooting a 3-point shot and made all three free throws to give the Seminoles a 29-26 lead...connected from the 3-point line at the 3:53 and 3:17 marks to put Florida State up 32-27 and 35-29 as the intermission approached...totaled 12 of the Seminoles final 18 points of the first half as Florida State outscored Notre Dame by a half-ending 18-10 margin to take the 39-33 halftime advantage... averaged 9.8 points scored per game in the four-game stretch with three games in double figures as Florida State earned a 3-1 record with three wins over ranked teams...scored his ACC career-high of 15 points in Florida State's victory over Boston College...his 15 points came on three made 3-point shots and a perfect four of four free throws made in the Seminoles' 104-72 victory over Boston College...was one of seven Seminoles to shoot .700 percent or better from the free throw line...his career-high of four free throws made came in wins over Southern Miss and Boston College and against Xavier in the NCAA Tournament... made 12 of his final 13 free throw attempts of the year (.923 percent) in the final 12 games of the season to bring his season-long total to .700 percent...worked to improve his free throw shooting percentage from .529 percent in his first 16 games of the season...his career-high of five attempts came against Xavier in the NCAA Tournament - he led the team in free throw attempts and was tied with Michael Ojo with four made free throws against the Musketeers...season-high of 23 minutes in scoring 18 points against Nicholls State and double figure minutes played in 11 of 28 games played...doubled figure minutes in six ACC games and against Xavier in the NCAA Tournament...scored 10 points and totaled a team-high three steals against Xavier.

AT SHERIDAN

Attended Sheridan Community College in Sheridan Wyoming during the 2015-16 academic and athletic season... led the Generals to an 18-12 record in his only season at Sheridan as he finished as the Generals' second leading scorer with 505 total points and a 16.8 points



scored per game average...also averaged 5.1 rebounds per game... started 24 of 30 games, was fourth on the team in rebounding and led the team from the 3-point line with 85 shots made and a .427 3-point shooting percentage...led the team from the free throw line with 120 made free throws and a .863 free throw shooting percentage...scored in double figures in 24 of his 30 games and totaled at least 20 points in 14 games... scored his career-high of 28 points against the Wyoming All-Stars as he was a perfect eight of eight from the free throw line... led all scorers with 26 points (20 in the first half) in the Generals' 101-45 win over Great Falls...a buzzer-beating 3-point shot from the right wing gave Sheridan a 85-82 victory over Casper...his basket against Casper began a raucous court-storming by the Generals' fanbase...scored 18 points in the win over Casper...24 points came against Eastern Wyoming and Northwest College in Wyoming.

AT LAS VEGAS HIGH SCHOOL

Graduated from Las Vegas High School in 2015...attended Las Vegas High School as a junior and a senior...earned All-State First Team honors as a senior as he averaged 17.7 points, 7.1 rebounds, 2.1 assists, 1.6 steals and 1.1 blocked shots as a senior for the Wildcats... considered to be one of the top prospects at the Las Vegas Super 80 Showcase in 2014...nominated to play in the McDonald's High School All-American game...the No. 9 ranked high school player in the state of Nevada as a senior...a season-high 36 points and nine rebounds against Findlay Prep...totaled 21 points and seven rebounds in a win over Valley High School.

AT CHAPARRAL HIGH SCHOOL

Attended Chaparral High School as a freshman and s sophomore... earned All-State and All-Conference First Team honors as a sophomore...led Chaparral in scoring as a sophomore with a 16.7

PERSONALITY PROFILE

- What is your favorite board game... Sorry
- If you could get one superpower, what would it be... Telekinesis
- What was your favorite food when you were a child... Pasta
- What do you miss most about being a kid... Being stress free
- Do you have any pets? What are they? What are their names... A dog, it's a pit bull named Macy
- What chore do you absolutely hate doing... Dishes
- What is your favorite time of day... Bed time
- What is your favorite day of the week... Friday
- What is your favorite month of the year...
- If you could learn to do anything, what would it be... Sing
- If you could meet anyone, living or dead, who would you meet... LeBron James, Drake
- What's Your favorite color... Red, Gold
- Who is your role model, and why... LeBron, he is the best

points per game scoring average...also averaged 6.9 rebounds, 2.7 steals, 1.6 assists and 1.4 blocks per game...scored 27 points and added five rebounds in a state tournament championship victory over Faith Lutheran...a sophomore season high 29 points in a 73-67 win over Sunrise Mountain...also totaled 27 in a victory over Foothills Christian, 26 against South Australia Country Day and Great Falls as well as 21 against Palo Verde.

PERSONAL

Born Oct. 6, 1996...PJ is the son of Consuella and Patrick Savoy, Sr. ... father, Patrick, Sr., played at UNLV for two seasons (1994 and 1995)... led UNLV in scoring during his senior season with a 14.7 points per game scoring average and totaled 734 career points...lied for the team lead in blocked shots in 1994...played professionally in Argentina, Belgium, France, Israel, Mexico, Spain, Venezuela and in the CBA... played for Rollie Massimino at UNLV...played in both Pensacola and West Palm Beach while in the CBA...favorite NBA player is Shaquille O'Neal...selected Florida State over UNLV, Texas A&M, LSU, Texas Tech...academic major is social science.

WHY I WEAR MY NUMBER

PJ Savoy – "I wear No. 5 at Florida State because it represents the number of people in my family – my mom, my dad, my two sisters and me. My father wore No. 5 when he played overseas in Belgium in 1998 and 1999."

5

NUMBER FACT

Bernard James, a second round NBA Draft selection in 2012, wore No. 5 during his two-year career at Florida State. James played in two NCAA Tournaments and helped Florida State win its first ACC Championship in 2012. He finished his career ranked fourth in school history in blocked shots (164) and second in school history with a .627 field goal percentage.

						CA	REER	STATIST	TICS								
Year	G-GS	FG-A	PCT.	3FG-3FGA	PCT.	FT-FTA	PCT.	PTSAVG.	OR	DR	TR-AVG.	PF-D	AST	TO	BLK	STL	MIN
2016-17	28-0	47-114	.412	40-100	.400	21-30	.700	155-5.5	4	19	23-0.8	15-0	7	9	1	10	228-8.1
Totals	28-0	47-114	.412	40-100	.400	21-30	.700	155-5.5	4	19	23-0.8	15-0	7	9	1	10	228-8.1
						CONF	EREN	CE STAT	ISTI	CS							
Year	G-GS	FG-A	PCT.	3FG-3FGA	PCT.	FT-FTA	PCT.	PTSAVG.	OR	DR	TR-AVG.	PF-D	AST	TO	BLK	STL	MIN
2016-17	17-0	27-63	.429	21-54	.389	10-15	.667	85-5.0	4	15	19-1.1	6-0	2	5	1	6	279-15.5
Totals	17-0	27-63	.429	21-54	.389	10-15	.667	85-5.0	4	15	19-1.1	6-0	2	5	1	6	279-15.5
						N	CAA S	STATIST	CS								
Year	G-GS	FG-A	PCT.	3FG-3FGA	PCT.	FT-FTA	PCT.	PTSAVG.	OR	DR	TR-AVG.	PF-D	AST	TO	BLK	STL	MIN
2016-17	2-0	2-7	.286	2-6	.333	4-5	.800	10-5.0	0	0	0-0.0	3-0	0	1	0	4	16-8.0
Totals	2-0	2-7	.286	2-6	.333	4-5	.800	10-5.0	0	0	0-0.0	3-0	0	1	0	4	16-8.0



3 - TRENT FORREST

- SO-1L | GUARD | 6-5 | 215
- CHIPLEY, FLA.
- CHIPLEY HS



ON FORREST

One of Florida State's toughest players and best on-ball defenders who became the first freshman to lead Florida State in steals since the great Charlie Ward during the 1990-91 season...Florida State's leading returner in assists for the 2017-18 season...helped Florida State to one of the most successful seasons in school history in 2016-17 as Florida State finished with a 26-9 overall record, a 12-6 mark in ACC play, a second place finish in the ACC standings, a school-record tying No. 2 seed in the ACC Tournament and a school-record tying No. 3 seed in the NCAA Tournament...Florida State's 26 wins fell one win short of tying the school record for wins while its 12 ACC wins during the regular season tied the school record for ACC wins in a single season...helped Florida State to a school-record tying seven wins over nationally ranked teams including wins over five nationally ranked teams in a six-game stretch in December and January... averaged 2.0 points, 1.2 rebounds and shot .750 from the free throw line as Florida State burst onto the national scene with a 5-1 record with wins over No. 11 Virginia (60-68, Dec. 31), No. 21 Virginia Tech (93-78, Jan, 7), No. 7 Duke (88-72, Jan, 10), No. 15 Notre Dame (83-80, Jan. 15) and No. 12 Louisville (Jan. 21) in one of the greatest six-game spans in school and ACC history...the Seminoles' 5-1 record in the six-game stretch is the best by an ACC team in league history against six consecutive nationally ranked teams...the Seminoles were ranked No. 6 nationally following their win over Louisville...a leading member of Florida State's self-proclaimed Boom Squad that gained national recognition as one of the top bench bunches in all of college basketball...the Boom Squad was the popular nickname for the Seminoles' players who brought high energy off of the bench and combined to score nearly 40 percent of Florida State's points during the 2016-17 season...the Boom Squad moniker began during the team scoring report for Florida State's game against Florida (Dec. 11)...a consensus top 50 prep player who was ranked 45th among all prep players by ESPN.com entering college with the class of 2016...ranked as the seventh best player in the state of Florida, the 11th best shooting guard in the nation, the 48th best player in the country and was a four star player by Sports Illustrated... ranked as the 62nd best high school player in the nation by scout.com...a strong athlete on the wing who is an outstanding athlete and a stellar defender...finishes strong at the rim...has good size and strength for a combo guard...has a very high basketball IQ...the all-time leading scorer in Chipley High School history with 3,103 career points...broke the all-time scoring record in Chipley's run to its second consecutive state championship in 2016...a standout player for the AAU Georgia Stars...led the Stars to the championship of the 2015 Peach Jam - the most important event on Nike's EYBL Summer Season...named to the All-Tournament team at the Nike EYBL and was the Most Valuable Player at both the Nike EYBL and Las Vegas Classic Championships...Participated in the 2015 Nike Global Challenge where he led his team to the championship...named to the 2014-15 MaxPreps Boys Basketball Junior All-American Team...nominated to be a participant in the prestigious McDonald's All-American game in 2016...his wingspan was measured at 6-8 during his senior season...a member of the 2017-18 Student Athlete Advisory Council at Florida State...named to the 2017 ACC Academic Honor Roll...presented with the First Year Academic Achievement Award and the Sixth Man of the Year Award as a member of the Boom Squad at the Seminoles' 2017 Basketball Honors Banquet...because of his academic success as a freshman, the Seminoles were named one of the Academic Teams of Excellence by the NABC for the 2016-17 season.

AS A FRESHMAN (2017)

Averaged 4.9 points (tied for seventh on the team), 2.7 rebounds (seventh), 1.2 steals (first) and 1.6 assists (fourth) as he played in all 35 of Florida State's games during his first season as a Seminole...the first Florida State freshman to lead the team in steals since Charlie Ward during the 1990-19 season...his 43 steals rank as the fourth highest single season steals total by a freshman in school history...his career-high of in ACC play at Georgia Tech (Jan. 25)...totaled multiple steals in 14 of Florida State's 35 games with two of more steals coming in six different ACC games...totaled 12 steals in the first six games of the season with four steals coming gaainst Detroit Mercy and Illinois...totaled three steals in Florida State's victory over Manhattan in the

Orange Bowl Classic in Sunrise (Dec. 17)...his three steals against the Jaspers helped lead Florida State to 11 steals and an 83-67 win...his ACC career-high of four steals against Georgia Tech came on the road...earned three steals in Florida State's 109-61 win over Clemson at the Donald L. Tucker Center in Tallahassee (Feb. 5)...totaled two steals in ACC play in wins over Wake Forest (Dec. 28), at Virginia (Dec. 31), Virginia Tech (Jan. 7) and at Notre Dame (Feb. 11)...the Seminoles' leader with steals in nine different games...finished fourth on the team with 55 assists and a 1.6 assists per game average as a freshman and is Florida State's

returning leader in the assists category for the 2017-18 season...career-high of six assists came in the Seminoles' victory over Nicholls State with five or more assists coming three times...totaled five assists in the Seminoles' wins over Detroit Mercy and at George Washington (Dec. 4) at the Verizon Center in Washington, D.C...Florida State's leader in assists against Detroit Mercy (four) and tied for the team lead in assists against Illinois, Minnesota and at George Washington...led the Seminoles in assists and steals against Detroit Mercy and Illinois...totaled 171 points as he scored in double figures five times as a freshman... double figure scoring came in victories over Iona (10 points, Nov. 15), Detroit Mercy (12 points, Nov. 20), Nicholls State (career-high 13 points, Dec 8) and against Manhattan in the Orange Bowl Classic (10 points, Dec. 17)...his ACC career-high of 12 points came at Notre Dame (Feb. 11)... an outstanding rebounder for a guard, he averaged nearly three rebounds per game with his career-high of nine coming in Florida State's victory over Southern Miss (Dec. 6) and at Duke (Feb. 28)...earned at least five rebounds in seven different games with six coming in his career debut against Charleston Southern (Nov. 12), in the Seminoles' victory over Nicholls State (Dec. 8) and at Georgia Tech (Jan. 25)...was Florida State's leading rebounder in its wins over Southern Mississippi (Dec. 6) with nine,

	OVIVEEN HITOHO
PTS	13 vs. Nicholls State (12-8-16)
FGM	6 vs. Nicholls State (12-8-16)
	6 vs. Detroit Mercy (11-20-16)
FGA	8 at Notre Dame (1-11-17)
	8 vs. Iona (11-15-16)
FG%	.857 vs. Nicholls State (12-8-16)
	.857 vs. Detroit Mercy (11-20-16)
3FGM	1 vs. Nicholls State (12-8-16)
3FGA	1 vs. 8 Teams
	Last. vs. Clemson (2-5-17)
3FG %	1.000 vs. Nicholls State (12-8-16)
FTM	5 at Clemson (2-25-17)
	5 vs. Minnesota (11-28-16)
	5 vs. Winthrop (11-18-16)
FTA	7 at Clemson (2-25-17)
FT%	1.000 vs. 7 Teams
	Last at Pittsburgh (2-18-17)
OR	6 at Duke (2-28-17)
DR	7 vs. Southern Miss (12-6-16)
REBS	9 at Duke (2-28-17)
	9 vs. Southern Miss (12-6-16)
AST	6 vs. Nicholls State (12-8-16)
BLK	1 vs. 5 Teams
	Last at Clemson (2-25-17)
STL	4 vs. 3 Teams
	Last at Georgia Tech (1-25-17)
MIN	26 vs. Illinois (11-25-16)

CARFFR HTGHS

at Clemson (Feb. 25) with five and at Duke (Jan, 28) with nine...totaled five blocked shots with blocks coming in five difference games – Iona, Illinois, Minnesota, against Manhattan and at Clemson – all Florida State victories...also one of Florida State's most effective offensive rebounders and averaged nearly 1.0 offensive rebounds per game...totaled his career-high of six offensive rebounds in pulling down nine rebounds against puke in Cameron Indoor Stadium...averaged 15.4 minutes played per game as a freshman – the fifth highest per game average and second highest returning average among his Seminole teammates for the 2017-18 season...played his career-high of 26 minutes in Florida State's victory over Illinois in the final game of the 2017 NIT Season Tip-Off...scored seven points, added five rebounds and four steals in the Seminoles' victory

2016-17 GAME	-BY-G	AME STATS	5
Opponent	Pts.	Rebs.	Blk
Charleston Southern	7	6	0
lona	10	3	2
Winthrop	9	3	2
Detroit Mercy	12	3	22 24 44 44 44 46 60 60 60 60 60 60 60 60 60 60 60 60 60
vs. Temple	4	1	C
vs. Illinois	7	5	4
Minnesota	5	3	C
at George Washington	2	2	2
Southern Miss	4	9	2
Nicholls State	13	6	2
Florida	8	1	(
vs. Manhattan	10	3	3
Samford	8	4	1
Wake Forest	3	3	2
at Virginia	0	2	2
Virginia Tech	0	1	2
Duke	3	0	(
at North Carolina	3	2	(
Notre Dame	4	2	(
Louisville	2	0	(
at Georgia Tech	7	6	4
at Syracuse	0	0	(
at Miami	2	1	•
Clemson	6	2	3
NC State	3	0	(
at Notre Dame	12	4	2
at Pitt	4	0	((((((((((((((((((((
Boston College	4	4	•
at Clemson	9	5	
at Duke	5	9	(
Miami	0	1	(
vs. Virginia Tech (ACC)	0	0	,
vs. Notre Dame (ACC)	3	2	•
vs. Florida Gulf Coast (NCAA)	2	1	(
vs. Xavier (NCAA)	0	0	(

over the Fighting Illini....played 14 first half minutes and 12 second half minutes as Florida State gained the all-important neutral site victory... earned 20 or minutes of playing time in eight different games including his ACC career-high of 22 minutes played in the Seminoles' 76-74 win at Clemson (Feb. 25)...totaled 20 or more minutes played in six of the Seminoles' first 13 games of the season...Florida State's leading free throw shooter off of the bench with 48 free throws made and a .676 free throw shooting percentage...season-high of five free throws made came in the Seminoles' wins over Iona and at Clemson...his career-high of seven free throws attempted came as the Seminoles rallied to win at Clemson...was a perfect two of two from the free throw line in the first half and three of four from the line in the deciding second half of the victory...his two first half free throws gave the Seminoles a 14-9 lead at the 14:19 mark...helped the Seminoles take a 38-37 halftime lead...made two of his final three free throw attempts from the free throw line in the final 4:22 to help the Seminoles recover to take the win...two free throws at the 4:22 mark gave Florida State at 69-64 lead... Clemson rallied to outscore the Seminoles 7-5 over the next 2:16 to take a 74-71 lead with 2:06 remaining to be played...Florida State scored the final five points of the games including the final point of the game on a free throw by Forrest to earn the 76-74 ACC road win... instrumental in Florida State's victory over Louisville with two first half free throws...his free throws extended Florida State's lead to 19-8 with 13:06 left before halftime...Florida State scored the first 14 points of the game and led 14-0 at the 17:22 mark of the first half...a perfect three of three - including two of two in the second half from the free throw line in the Seminoles' victory over Illinois...a perfect two of two from the free throw line in Florida State's 83-78 win over Florida in Tallahassee (Dec. 11)...a perfect two of two from the line with 8:30 left to play to give



Florida State a commanding 65-56 lead...the Gators closed to within three with 1:37 left but Florida State scored six of the final 10 points of the game to take the victory.

AT CHIPLEY

Graduated from Chipley High School in 2016...named to the USA Today All-State Second-Team in Florida as a senior in 2016...finished third in the voting for the prestigious Mr. Basketball Award in the state of Florida following his senior season...played in the 12th Annual All-Star Classic at Rutherford High School following his senior season...led Chipley in scoring, rebounding and assists in each of his four seasons as a member of the varsity team...named the Player of the Year in Class 1A in the state of Florida as a sophomore, junior and senior... led Chipley to a 29-3 and the school's second consecutive state championship as a senior in 2016... averaged a single-season school record 29.6 points, 9.4 rebounds and 6.2 assists as a senior...shot .664 percent from the field, .387 percent from the 3-point line and .846 percent from the free throw line as a senior...ranked as the fifth best player in the state of Florida as a senior in 2016...totaled 50 points, nine rebounds and four assists in Chipley's 77-63 win over Marianna on Dec, 8, 2015...averaged 31 points, 10 rebounds and 4.0 assists in Chipley's semifinal and finals runs to the state championships in four games in 2015 and 2016...his totals included a 26 point, 11 rebound and six assist effort in the Tigers' championship clinching victory over Paxton in Lakeland, Fla in 2016... scored 18 fourth quarter points to lead Chipley to the come-from-behind victory over Paxton in the fourth quarter...averaged 29.2 points, 8.9 rebounds, 5.3 assists and 3.0 steals while shooting 61 percent from the field and 79 percent from the free throw line in leading Chipley to the Class 1A state championship as a iunior in 2015...a finalist for the Florida Dairy Farmers Mr. Basketball Award as he led Chipley to a 28-3 record and the state championship as a junior...scored 65 points (32.5 ppg), totaled 20 rebounds (10.0 rpg) and 12 assists (6.0 apg) in the semifinals and finals of the state championship tournament...averaged 23 points per game and was Chipley's leading scorer as a sophomore.

PERSONALITY PROFILE

- What is your favorite board game... Monopoly
- If you could get one superpower, what would it be... The ability to teleport
- What was your favorite food when you were a child... Pizza
- What do you miss most about being a kid... Playing outside all day
- Do you have any pets... I have a dog named Boomer
- What chore do you absolutely hate doing... Dishes
- What is your favorite time of day... Night
- What is your favorite day of the week... Friday
- What is your favorite month of the year... June
- If you could learn to do anything, what would it be... Speak all languages
- If you could meet anyone, living or dead, who would you meet... Martin Luther King, Jr.
- What is your biggest fear... Drowning
- Have you ever had a nickname? What is it? Who gave it to you... Chub; my uncle
- What's your favorite holiday... Thanksgiving
- Do you love or hate rollercoasters... Love

PERSONAL

Born June 12, 1998...Trent is the son of Barbara Lee and Lester Forrest...both of his parents played basketball at Chipola Junior College...academically oriented as he graduated from Chipley with a 4.3 grade point average...from a family of Florida State students including his aunt and uncle, Seminole football great Amp Lee (1989-91) who played for the San Francisco 49ers (1992-93), Minnesota Vikings (1994-96), St. Louis Rams (1997-99) and Philadelphia Eagles (2000)...Lee is still one of only 15 players in school history who rushed for over 2,000 career yards as a Seminole...played for head coach Mike Gates at Chipley – a 1983 graduate of Florida State...cousins of Terrance and Terrell Whitehurst who play tennis at Florida State... committed to Seminole head coach Leonard Hamilton and his staff on May 5, 2015 – at the end of his junior season...selected Florida State Over Wichita State, Georgia, Miami, Alabama, Wake Forest, Providence, Georgia Fech and

Tennessee...academic major is sport management.

WHY I WEAR MY NUMBER

Trent Forrest – "I wear No. 3 to honor two of my teammates who have recently passed away. Two of my former AAU teammates (Rod Scott) wore No. 3 and another (Herman Williams) wore No. 13. So with the No. 3 in common in both of their numbers I decided to change to that number at Florida State when it became available. Rod passed away after he was involved in a car crash in 2016 and Herman collapsed while playing in a pick-up game at his church just before his freshman year began at University of Louisiana Monroe."

NUMBER FACT

The No. 3 has been worn by 19 different players (including Forrest) in Florida State history. The most prominent Seminole to wear No. 3 was Bob Sura – the Seminoles' all-time leading scorer with 2,130 points. Sura was the first player in school history to be named the ACC Rookie of the Year (1992) and the first to earn All-ACC First Team honors (1994).

						CA	REER	STATIST	TICS								
Year	G-GS	FG-A	PCT.	3FG-3FGA	PCT.	FT-FTA	PCT.	PTSAVG.	OR	DR	TR-AVG.	PF-D	AST	TO	BLK	STL	MIN
2016-17	35-0	61-129	.473	1-8	.125	48-71	.676	171-4.9	31	63	94-2.7	40-0	55	35	5	43	538-15.4
Totals	35-0	61-129	.473	1-8	.125	48-71	.676	171-4.9	31	63	94-2.7	40-0	55	35	5	43	538-15.4
						CONF	EREN	ICE STAT	[ST]	CS							
Year	G-GS	FG-A	PCT.	3FG-3FGA	PCT.	FT-FTA	PCT.	PTSAVG.	OR	DR	TR-AVG.	PF-D	AST	TO	BLK	STL	MIN
2016-17	18-0	22-58	.379	0-3	.000	23-33	.697	67-3.7	14	28	42-2.3	19-0	21	16	1	19	250-13.9
Totals	18-0	22-58	.379	0-3	.000	23-33	.697	67-3.7	14	28	42-2.3	19-0	21	16	1	19	250-13.9
						N	CAA :	STATIST	CS								
Year	G-GS	FG-A	PCT.	3FG-3FGA	PCT.	FT-FTA	PCT.	PTSAVG.	OR	DR	TR-AVG.	PF-D	AST	TO	BLK	STL	MIN
2016-17	2-0	1-4	.250	0-0	.000	0-0	.000	2-1.0	1	0	1-0.5	0-0	3	2	0	0	17-8.5
Totals	2-0	1-4	.250	0-0	.000	0-0	.000	2-1.0	1	0	1-0.5	0-0	3	2	0	0	17-8.5



2 - CJ WALKER

- SO-1L | GUARD | 6-1 | 195
- INDIANAPOLIS, IND.
- ARSENAL TECHNICAL



ON WALKER

Has earned Florida State's starting point guard duties and is slated to be the Seminoles' court boss for the remainder of his career at Florida State...played in 33 games and averaged 12.5 minutes played per game as a freshman...his leadership capabilities, consistent energy and passion for the game of basketball are the three aspects of his game that he is most proud of...his toughness - both mentally and physically - along with his confidence, his desire to compete and his infectious personality are his greatest personality traits according to the Seminoles' coaching staff...also possesses the vocal leadership abilities to be an outstanding starting point guard in the ACC...played in both games of the Seminoles' 2017 appearance in the NCAA Tournament with four points in seven minutes of playing time in the Seminoles' victory over Florida Gulf Coast and one blocked shot in Florida State's game against Xavier in the second round of the tournament...a heralded member of Florida State's self-proclaimed Boom Squad that gained national recognition as one of the top bench bunches in all of college basketball...the Boom Squad was the popular nickname for the Seminoles' players who brought high energy off of the bench and combined to score nearly 40 percent of Florida State's points during the 2016-17 season...the Boom Squad moniker began during the team scoring report for Florida State's game against Florida...scored in double figures three times as a freshman including 13 points vs. Illinois (Nov. 25) and in ACC play against Wake Forest (Dec. 28)...a top-three finalist for the Mr. Basketball Award as a senior in the tradition-rich state of Indiana...an All-State First-Team selection by the USA Today Newspaper in 2016...named the Player of the Year in 2016 by the Indianapolis Coaches Association...ranked as the 82nd best overall prep player, the 14th best point guard and earned a four-star rating by ESPN.com in 2016...also a four-star recruit by Scout.com...an outstanding point guard who is a rock-solid ball handler and is at his best when attacking the basket...a left-hander who is a very consistent player in all aspects of his game...very effective when penetrating the defense...throughout his career he has displayed an incredible ability to get his teammates the ball in positions where they can be successful getting to the basket...a 2016 Indiana All-Star by the Indianapolis Star Newspaper...totaled 16 points, eight assists and four rebounds for the Maroon Squad at the Kentucky Derby Festival All-Star Classic in a game played at Freedom Hall in Louisville...totaled zero turnovers in 25 minutes of play in the Derby Festival game...was nominated to play in the McDonald's All-American game as a senior...a member of the Indiana Boys All-Star team which faced a team of All-Stars from the state of Kentucky in June of 2016...earned the Sixth Man of the Year Award as a member of the Boom Squad at the 2017 Florida State Basketball Honors Banquet...named to the 2017 ACC Academic Honor Roll...because of his academic success as a freshman, the Seminoles were named one of the Academic Teams of Excellence by the NABC for the 2016-17 season.

AS A FRESHMAN (2017)

Averaged 4.9 points (tied for seventh on the team), 1.3 assists (fifth) and 1.4 rebounds (11th) as he played in 33 of the Seminoles' 35 games in his first season at Florida State...played in all 18 of Florida State's regular season conference games, both of their games in the ACC Tournament and two games in the NCAA Tournament...scored in double figures in three games including tying his career-high of 13 points in the first ACC game of his career against Wake Forest (Dec. 28)...also scored 13 points against Illinois in the Seminoles' final game of the NIT Tip-Off and totaled 11 in Florida State's victory over George Washington in the BB&T Classic at the Verizon Center in Washington, D.C (Dec. 4)...in averaging 12.5 minutes played per game, he played in double figure minutes in 24 of his 33 appearances including his career-high of 25 minutes in the Seminoles' 72-61 win over Illinois at the Barclays Center in the final game of the NIT Season Tip-Off... was the first time in his career that he played 25 or more minutes in a game...enjoyed one of the best games of his career against the Fighting Illini with 13 points (on five of eight shooting from the field) to go along with four rebounds, one assist and one steal...was a also a perfect two of two from the 3-point line...his five made

field goals established his career high...totaled eight first half points and five in the second half as Florida State pulled away in the second half for the victory...scored six first half points on consecutive 3-point shots within 53 seconds of each other...his first (at the 12:52 mark) pulled Florida State to within 11-10 while his second (at the 11:59 mark) tied the game at 13-13...scored what proved to be the game-winning basket and

PTS

added a free throw after he was fouled with under 10 minutes remaining to be played in the game...made a lay-up and the free throw after being fouled at the 9:52 mark to give the Seminoles a 47-44 lead...Florida State never trailed after that basket played very well during Florida State's incredible early ACC season run that saw the Seminoles win five of six consecutive games against nationally ranked teams... the Seminoles played and defeated No. 11 Virginia (60-68, Dec. 31), No. 21 Virginia Tech (93-78, Jan, 7), No. 7 Duke (88-72, Jan. 10), No. 15 Notre Dame (83-80, Jan. 15) and No. 12 Louisville (Jan. 21) in one of the greatest six-game spans in school and ACC history...the Seminoles' 5-1 record in the six-game stretch is the best by an ACC team in league history against six consecutive nationally ranked teams...averaged 4.7 points and 12.3 minutes played per game during the incredible stretch...career-high tying and ACC career-high of 13 points came in the Seminoles' first ACC win of the season over Wake Forest at the Donald. Tucker Center in Tallahassee (Dec. 28)...was four of eight from the field (.500 percent) and made his career-high of three 3-point shots in the come from behind win for the Seminoles Florida State trailed by eight in the first half before outscoring the Demon Deacons by

5 vs. Illinois (11-25-16)
10 at Notre Dame (1-11-17)
1.000 vs. Clemson (2-5-17)
3 vs. Wake Forest (12-28-16)
6 vs. Wake Forest (12-28-16)
1.000 vs. Clemson (2-5-17)
1.000 vs. Illinois (11-25-16)
5 vs. Detroit Mercy (11-20-16)
6 vs. Detroit Mercy (11-20-16)
1.000 vs 6 Teams
Last vs. Boston College (2-20-17)
2 vs. Wake Forest (12-28-16)
4 at Duke (2-28-17)
4 vs. Boston College (2-20-17)
4 vs. Illinois (11-25-16)
4 at Duke (2-28-17)
4 vs. Boston College (2-20-17)
4 vs. Illinois (11-25-16)
6 vs. Clemson (2-5-17)

3 at George Washington (12-4-16)

1 at North Carolina (1-14-17)

25 vs. Illinois (11-25-16)

CAREER HIGHS

13 vs. Wake Forest (12-28-16)


13 vs. Illinois (11-25-16)

a 49-32 margin the second half to win the game...six first half points helped the Seminoles pull within 40-39 going into the locker room while seven in the second half helped Florida State pull away to gain the win in their first conference game of the season...back-to-back 3-point shots in just over a minute late in the first helped the Seminoles climb out of a hole to lead by one at the intermission...first shot from long range came at the 11:08 mark and gave Florida State a 21-19 lead while his second at the 10:05 mark put the Seminoles up 24-22...of his seven second half points, five came in a one minute span of the second half...a jumper tied the game at 47-47 at the 15:20 mark while a third 3-point shot at the 14:21 mark put the Seminoles ahead 50-47...added two of two free throws at the 10:28 mark to begin a 30-14 game-wining and game—ending run... second-highest ACC total of points (nine) came in wins over No. 11 Notre Dame (Jan. 18) and Boston College (Feb. 20)...totaled eight points and three rebounds in his first return home to the state of Indiana to face

BLK

2016-17 GAME	-RY-G	AMF STATS	
Opponent	Pts.	Rebs.	Blk
Charleston Southern	4	2	1
lona	6	1	0
Winthrop	5	2	1
Detroit Mercy	9	1	1
vs. Temple	7	2	1
vs. Illinois	13	4	1
Minnesota	4	0	0
at George Washington	11	1	3
Southern Miss	9	3	0 3 1 2 0
Nicholls State	5	2	2
Florida	0	1	0
Wake Forest	13	2	0
at Virginia	2	0	1
Virginia Tech	7	2	1
Duke	2	1	0
at North Carolina	6	0	0
Notre Dame	9	0	0
Louisville	2	1	0
at Georgia Tech	0	1	0 2 1
at Syracuse	3	0	2
at Miami	2	1	1
Clemson	8	0	0 0 1
NC State	0	3	0
at Notre Dame	8	3	
at Pitt	2	0	0
Boston College	9	4	
at Clemson	0	1	0
at Duke	3	4	1
Miami	3	2	1
vs. Virginia Tech (ACC)	3	2	1
vs. Notre Dame (ACC)	2	0	0
vs. Florida Gulf Coast (NCAA)	4	0	0
vs. Xavier (NCAA)	0	0	0

Notre Dame (Feb. 11) and scored eight points and was credited with a career-high six assists in the Seminoles' 109-61 win over Clemson at home (Feb. 8)...scored nine points in 12 minutes of playing time in the Seminoles' win over Detroit Mercy (Nov. 20)...scored nine points, made five free throws and was credited with one rebound, one assist and one steal in Florida State's victory over the Titans at home...also scored points in bunches with seven in six minutes of playing time against Temple in the semifinals of the NIT Season Tip-Off (Nov. 24)...scored nine points on four of six shooting from the field in Florida State's win over Southern Miss (Dec. 6) and recorded seven points against No. 21 Virginia Tech as he helped the Seminoles to a 93-78 win over the Hokies as Florida State improved to 15-1 and 3-0 in ACC play...among Florida State's leaders with a 1.3 assists per game average...careerhigh six assists came in Florida State's 109-61 victory over Clemson (Feb. 5)...marked one of four times he earned four or more assists in a game as a freshman...six assists against Clemson, five in a win over Southern Mississippi (Dec. 6), four in a win over Nicholls State (Dec. 8) and four in a win over Virginia Tech in the guarterfinals of the ACC Tournament at the Barclay's Center in Brooklyn (March 8)...with 20 steals he was one of six Seminoles with 20 or more steals during the season...career-high three steals came in Florida State's 67-48 win over George Washington...his ACC career-high of two steals came at Syracuse (Jan. 28)...multiple steals came three times as a freshman with three coming against George Washington and two each coming against Nicholls State (Dec. 8) and Syracuse...at least one steal in 16 different games...on fire from the free throw line to begin the season... made 14 of his first 18 shots from the free throw line (.778 percent) in the first four games of the season...was a perfect two of two with four points in his career debut against Charleston Southern (Nov. 12) and made six of his first seven free throws in the first two games of his career (.857 percent)...made a career-high five of six shots from the free throw line (.833 percent) in scoring nine points in Florida State's



victory over Detroit Mercy...two blocked shots with one each coming in Florida State's games against North Carolina (Jan. 14) and Xavier in the NCAA Tournament (March 18).

AT ARSENAL TECH

Graduated from Arsenal Tech in Indianapolis, Ind., in 2016...named one of three finalists for the Mr. Basketball Award in the basketball-rich state of Indiana as a senior...the 2016 Indianapolis Player of the Year as a senior...team captain as a senior...averaged 18.3 points per game during his four-year career as a member of the varsity at Arsenal Tech...totaled 1,394 career points and averaged 18.3 points per game for his career...the Player of the Year in the city of Indianapolis and an All-City First-Team selection by the city's coaches in 2016...led Arsenal Tech to the 4A State Championship title as a sophomore... averaged 24.6 points, 5.4 assists, 3.2 rebounds, and 3.0 steals as a senior...led Arsenal to an 18-6 record and into the 4A state tournament as a senior...led Arsenal to the City of Indianapolis tournament title for the second time in three years in 2016...earned All-City First Team Honors...the preseason and postseason Player of the Year in the City of Indianapolis as a senior...scored his career-high of 53 points in Arsenal Tech's victory over Indiana power Pike High on Feb. 6, 2016... voted Arsenal's Most Valuable Player in back-to-back seasons (2015 and 2016) by the coaching staff...averaged 24 points, 3.7 assists,5.0

PERSONALITY PROFILE

- What is your favorite board game... Monopoly
- If you could get one superpower, what would it be... Read minds
- What was your favorite food when you were a child... Pizza
- What do you miss most about being a kid... Recess
- Do you have any pets? What are they? What are their names... Pitbull- Simba
- What chore do you absolutely hate doing... Washing dishes
- What is your favorite time of day... Night
- What is your favorite day of the week... Friday
- What is your favorite month of the year... March
- If you could learn to do anything, what would it be... Speak all languages
- If you were immortal for a day, what would you do... Fight a lion
- If you could meet anyone, living or dead, who would you meet... My uncle Phil
- What's your favorite color... Red
- Who is your role model and why... Parents

rebounds, and 2.5 steals his junior season... led Arsenal Tech to the state championship averaged 10 points, six assists, and two rebounds to finish third nationally by USA Today his sophomore year...surpassed the coveted 1,000 point mark as a junior during the state tournament... played on the Speice Indy Heat AAU Team.

PERSONAL

Born March 24, 1997...CJ is the son of Brandi Winston and Clarence Walker...has one brother, Jalen, 15, who plays high school football... born in Anchorage, Alaska and moved to Indianapolis at the age of three...played at the same high school as Trey Lyles of Kentucky who was the first round pick of the Utah Jazz in 2015...the second left-handed point guard to play basketball at Florida State following Jerry Cox who played for Hugh Durham as a Seminole...Cox played in 21 games as a Seminole in 1978, 1979 and 1980...selected Florida State over Wichita State, Michigan, Purdue, Butler, Illinois, Pitt, Xavier and Missouri...initially committed to Purdue but re-opened his recruitment during his senior

season...academic major is sport management.

WHY I WEAR MY NUMBER

CJ Walker – "I wear No. 2 at Florida State because my favorite player, Kyrie Irving, wears No. 2. I have been a fan of his for a long time; he has certainly influenced my game and how I play my game. I am looking forward to meeting him sometime during my career."

NUMBER FACT

Marquez White, a starting cornerback on Florida State's nationally ranked football team, wore No. 2 during his career as a member of the Seminoles' basketball team in 2014. He played in six games including the semifinals of the NIT at Madison Square Garden on April 1, 2014. White played in the Rose Bowl (BCS National Championship Game) and Madison Square Garden (NIT Semifinals) in the same season in two different sports.

CAREER STATISTICS Year G-GS FG-A PCT. 3FG-3FGA PCT. FT-FTA PCT. PTS.-AVG. ΩR DR TR-AVG PF-D AST TO BLK STL MIN 2016-17 33-0 54-136 397 17-56 .3-4 36-55 .655 161-4.9 13 33 46-1.4 55-0 44 20 414-12.5 33-0 17-56 .3-4 36-55 414-12.5 **Totals** 54-136 .397 161-4.9 46-1.4 55-0 44 CONFERENCE STATISTICS G-GS PCT. 3FG-3FGA PCT. TR-AVG PF-D AST MIN Year FG-A FT-FTA PCT. PTS.-AVG. OR DR TO BLK STL 2016-17 18-0 27-77 351 11-35 314 14-26 79-4 4 19 25-1.4 28-0 14 219-12.2 **Totals** 18-0 27-77 .351 11-35 .314 .538 79-4.4 19 25-1.4 28-0 219-12.2 **NCAA STATISTICS** G-GS 3FG-3FGA PCT. TR-AVG. MIN Year FG-A PCT. FT-FTA PCT. PTS.-AVG. DR PF-D AST TO **BLK** STL 2016-17 .000 2-4 .500 4-2.0 0-0.0 16-8.0 2-0 .200 0-1 2-0 **Totals** 2-0 16-8.0



15 - JUSTIN LINDNER

- SO-1L | GUARD | 6-1 | 175
- MEMPHIS, TENN.
- **CHRISTIAN BROTHERS**

ON LINDNER

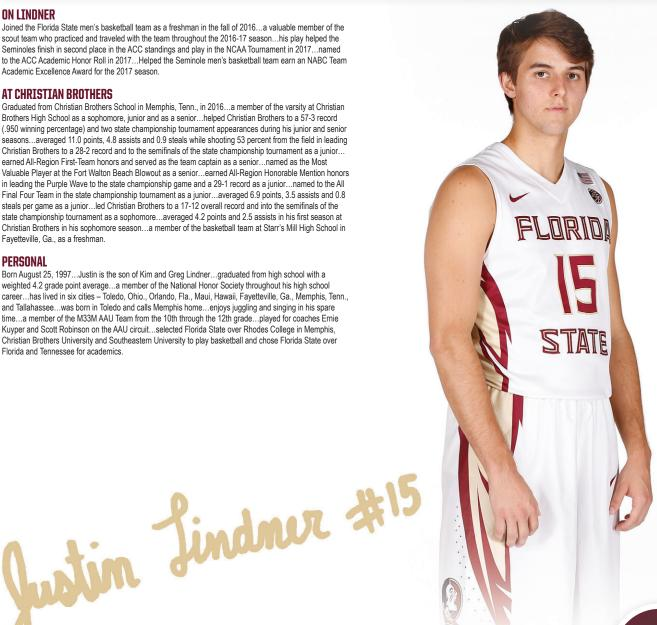
Joined the Florida State men's basketball team as a freshman in the fall of 2016...a valuable member of the scout team who practiced and traveled with the team throughout the 2016-17 season...his play helped the Seminoles finish in second place in the ACC standings and play in the NCAA Tournament in 2017...named to the ACC Academic Honor Roll in 2017...Helped the Seminole men's basketball team earn an NABC Team Academic Excellence Award for the 2017 season.

AT CHRISTIAN BROTHERS

Graduated from Christian Brothers School in Memphis, Tenn., in 2016...a member of the varsity at Christian Brothers High School as a sophomore, junior and as a senior...helped Christian Brothers to a 57-3 record (.950 winning percentage) and two state championship tournament appearances during his junior and senior seasons...averaged 11.0 points, 4.8 assists and 0.9 steals while shooting 53 percent from the field in leading Christian Brothers to a 28-2 record and to the semifinals of the state championship tournament as a junior... earned All-Region First-Team honors and served as the team captain as a senior...named as the Most Valuable Player at the Fort Walton Beach Blowout as a senior...earned All-Region Honorable Mention honors in leading the Purple Wave to the state championship game and a 29-1 record as a junior...named to the All Final Four Team in the state championship tournament as a junior...averaged 6.9 points, 3.5 assists and 0.8 steals per game as a junior...led Christian Brothers to a 17-12 overall record and into the semifinals of the state championship tournament as a sophomore...averaged 4.2 points and 2.5 assists in his first season at Christian Brothers in his sophomore season...a member of the basketball team at Starr's Mill High School in Fayetteville, Ga., as a freshman.

PERSONAL

Born August 25, 1997...Justin is the son of Kim and Greg Lindner...graduated from high school with a weighted 4.2 grade point average...a member of the National Honor Society throughout his high school career...has lived in six cities - Toledo, Ohio., Orlando, Fla., Maui, Hawaii, Fayetteville, Ga., Memphis, Tenn., and Tallahassee...was born in Toledo and calls Memphis home...enjoys juggling and singing in his spare time...a member of the M33M AAU Team from the 10th through the 12th grade...played for coaches Ernie Kuyper and Scott Robinson on the AAU circuit...selected Florida State over Rhodes College in Memphis, Christian Brothers University and Southeastern University to play basketball and chose Florida State over Florida and Tennessee for academics.



WHY I WEAR MY NUMBER

Justin Lindner - "I will wear No. 15 as a Seminole. It's the number I wore my first two seasons playing on the varsity team in high school."

NUMBER FACT

Rick Benson, one of the greatest rebounders in school history, wore No. 15 in final season of his illustrious career as a Seminole in 1955. He pulled down a school record 32 rebounds in Florida State's victory over Florida Southern on January 7, 1955 – a record that stands to this day – after more than 60 years of Seminole basketball.



35 - HARRISON PRIETO

- SO-1L | FORWARD | 6-8 | 214
- MANDEVILLE, LA.
- ST. PAUL'S SCHOOL

ON PRIETO

A hardworking addition to the Seminoles' roster in the fall of 2016...practiced and traveled with the team throughout his first season as a member of the team...helped Florida State finish in second place in the ACC standings and earn a No. 3 seed in the NCAA Tournament in his first season as a Seminole...named to the ACC Academic Honor Roll and helped the Seminoles earn mention as an NABC Academic Team of Excellence in 2017.

AT ST. PAUL'S SCHOOL

Graduated from St. Paul's School in Covington, La., in 2016...totaled 1,178 career points, 736 career rebounds and 206 career blocked shots as a four-year member of the St. Paul's varsity...team captain and St. Paul's Player of the Year as a senior...earned the Jimmy Dunn award in 2016 as Most Outstanding Athlete... highly decorated as a senior as he averaged a career-high 13.4 pints, 8.5 rebounds and a career-high 3.3 blocked shots per game...named the District 6-5A Most Valuable Player and played in the Louisiana High School Coaches Association All-Star game...named to the All-Metro First-team by NOLA.com and to the Metro Area Elite Team by the Clarion Herald...led St. Paul's to a school record 31 consecutive wins and to a 31-2 record during his senior season...led St. Paul's to a district championship as a senior...named Most Valuable Player at the Gene Bennett Memorial Tournament and to the All-Tournament team at the Sugar Bowl Catholic Youth Organization High School Tournament...an All-District selection as a junior in leading St. Paul's to a 23-10 record...averaged 13.2 points, a career-high 8.9 rebounds and 1.8 blocked shots while shooting 38 percent from the 3-point line as a junior...earned All-District honors as he averaged 10.9 points, 5.7 rebounds and 1.5 blocked shots per game as a sophomore...also an outstanding swimmer...a seven-time Northlake Regional Champion, a two-time New Orleans Metro Champion and a four-time All-State honoree...in earning all-state honors, he finished in the top three in the standings in his events at the state championship meet.

PERSONAL

Born April 13, 1998...Harrison is the son of Ernie and Cindy Prieto...graduated high school with a 4.36 grade point average...a four-time St. Paul's School Golden Torch Award winner for academic and extracurricular activities...named to the Louisiana High School Athletic Association All-Academic Team as a senior at St. Paul's...a member of the student council throughout his high school career...his grandfather, J. Ernest Prieto, was a four-year letter winner at the University of Miami...played for the Northshore Titans and baton Rouge Red Storm in AAU basketball...major at Florida State is meteorology...chose Florida State over LSU Alexandria, Millsaps College in Mississippi, Colby College in Maine and South Alabama for basketball and Oklahoma, Mississippi State, NC State, Miami and St. Louis University for academics when making his college choice.



WHY I WEAR MY NUMBER

Harrison Prieto – "My number, 35, actually came to me in a dream. I remember a dream where the No. 35 continued to show up repeatedly. A couple of weeks later, I was texting with one of my buddies from my AAU team and he asked me if I had selected my number. He said I looked like either a 35 of a 15. From that I picked 35."

NUMBER FACT

Dick Kendall, who played on Florida State's 1949 and 1950 teams, wore No. 35 during his senior season as a Seminole. He averaged a career-high 10.7 points and led the Seminoles to a 14-10 record during the 1950 season. Kendall led the Seminoles to eight wins in their final nine games of the season and a 6-3 record in Dixie Conference play.





25 - MFIONDU KABENGELE

- RS-FR | FORWARD | 6-9 | 235
- **BURLINGTON, ONTARIO, CANADA**
- DON BOSCO PREP (IND.)

ON KABENGELE

A highly motivated forward who will earn playing time for the first time in his career during the 2017-18 season...in his second season as a member of the Seminole basketball team after redshirting as a freshman... one of the Seminoles' hardest workers and best teammates who is a great personality inside the Seminoles' locker room...considered to be a smart rebounder who has the ability to grab rebounds before an opposing defender because of his high basketball IQ and quick jumping abilities...his ability to get up off of the floor has also helped him develop into a first-rate shot blocker... has good ball handling skills and is an excellent passer...can both face up and play with his back to the basket with equal success...a strong passer...an outstanding shot-blocker...grew by three inches during his only season at Don Bosco...has been measured with a 7-3 wingspan...ranked as the 65th best prep player nationally by 247sports.com entering college for the 2016-17 season...ranked as a top-10 player in the state of Indiana according to 247sports.com following his prep season at Don Bosco... academically talented as he helped the Seminoles earn a team Academic Excellence Award from the NABC for the 2016-17 season...earned the Unsung Hero Award at the Florida State Basketball Banquet in 2017 as presented by the Seminole coaching staff.

AS A FRESHMAN (2017)

A redshirt season...practiced and traveled with the Seminoles throughout the season...one of the most active Seminoles in terms of preparation as he could regularly be found working on and improving his game...one of the Seminoles' hardest workers in practice...worked directly with Seminoles' Associate Head Coach Stan Jones before and after each daily practice and extensively before every home game...Jones put Kabengele through a more rigorous workout that what many players would see in a game as the two worked to improve his skill and prepare him for the 2017-18 season.

AT DON BOSCO PREP

Averaged a double double of 19.0 points and 10.0 rebounds while shooting 53 percent from the field, 81percent from the free throw line and 38 percent from the 3-point line during his postgraduate year at the school...totaled a double double of 25 points and 11 rebounds against Malcom X Junior College on Dec. 14, 2016...Plays for the Canada Drive Basketball AAU team...Don Bosco Prep is located just about one hour outside of Chicago...Including Kabengele, there are 14 Don Bosco alums playing Division I Basketball including Chris Palombizio of Oakland (Mich.), Zoran Talley of Old Dominion, David Skara of Clemson, Vlatko Granic of Loyola of Chicago and Jaycee Hillsman of San Jose State.

AT BURLINGTON CORPUS CHRISTI

Graduated from Corpus Christi High School in 2015... averaged 14.5 points, 6.7 rebounds and 3.2 assists as a senior at Corpus Christi...totaled a double double of 18 points and 14 rebounds against Vaughn High School... Vaughn is a top five team in the Ontario...hit the game-winning 3-point shot to lift Corpus Christi past Halton High School in the Catholic Cup Finals as a senior.

PERSONAL

Born August 14, 1997...Mfiondu is the son of Tshilongo and Tshimanga Kabengele...played with Notre Dame guard Nikola Djogo at Don Bosco in 2016...the nephew of former NBA standout Dikembe Mutombo... his mother is a sister of Mutombo, who entered the NBA Hall of Fame in 2015 and is widely known for his humanitarian work outside of basketball...selected Florida State over Wisconsin, Georgetown, Kansas State, Georgia and Boston College...academic major is marketing.



WHY I WEAR MY NUMBER

Mfiondu Kabengele - "There is no real significance of why I wear No. 25 at Florida State. I think it's a really good looking number."

NUMBER FACT

Hugh Durham, who was inducted into the National College Basketball Hall of Fame in 2016, wore No. 25 during his career as a Seminole player (1957-59). He is still the 18th leading scorer in school history with 1,381 points and his 18.9 point per game career scoring average is ninth in school history. Durham was the Seminoles'



20 - TRAVIS LIGHT

- RS-FR | GUARD | 6-5 | 175
- VIENNA, VA.
- MONTVERDE ACADEMY

ON LIGHT

In his second season as a member of the Florida State basketball team...joined the Seminoles in the fall of 2016...one of the most coachable student-athletes on Florida State's roster...helped Florida State to a 26-9 overall record, a 12-6 record in ACC play, a second place finish in the ACC standings and a No. 3 seed in the 2017 NCAA Tournament during the 2016-17 season...the Seminoles' 26 wins came within one 3 wind fying the school record for wins in a season while their 12 ACC wins tied the school record for ACC wins in a season... his strengths include his high basketball IQ, his ability to break down defenses with his ball handling and his extremely accurate outside shooting... will add depth and experience at the guard position and help the Seminoles prepare for the rigors of the season...traveled with the Seminoles to Jamaica during the summer of 2017 and gained a great deal of playing experience...is one of three left handed players on the Seminoles' roster which also features left-handed guards CJ Walker and Anthony Polite...played at very high levels throughout his prep career which has helped him become a very competitive player...awarded the Unsung Hero Award by the Seminole coaching staff at the 2017 Florida State Basketball Honors Banquet.

AS A FRESHMAN (2017)

A redshirt season...practiced and traveled with the team throughout the year...one of the Seminoles' top practice players who often emulates the opponent's best shooter in practice...helped Florida State to a 26-9 overall record and a 12-6 record in ACC play...the Seminoles' 12-6 overall record allowed them to finish in second place in the ACC standings and tied the school record for ACC wins in a single season...the Seminoles were ranked as high a No. 6 nationally during the season.

AT IMG ACADEMY

Averaged 10.4 points, 3.6 rebounds and 2.3 assists in 18 games played...shot. 420 percent from the field, 430 percent from the 3-pont line, and .730 percent from the free throw line...totaled a season-high 30 points against Victory Rock and 20 points against D.M.E. Academy.

AT MONTVERDE ACADEMY

Graduated from Montverde Academy in 2015...was a member of the Eagles' prep team coached by former North Carolina shooting guard Dante Calabria...totaled a season-high 26 points against Victory Rock.

AT ST. STEPHEN'S & ST. AGNES

Attended the school during his sophomore, junior and the first semester of his senior year season...the school is located in Alexandria, Va. ...averaged 6.4 points in 24 games as a member of the varsity team as a sophomore in 2013 and averaged 5.2 points in 21 games as a junior in 2014.

AT GONZAGA COLLEGE HIGH SCHOOL

Attended Gonzaga College High School in Washington, D.C. as a freshman during the 2010-11 season...was a member of the freshman basketball team during his one season as a member of the Eagles' program.

PERSONAL

Born June 14, 1996...Travis is the son of Sandra and George Light...his father played basketball at Hampden-Sydney in 1986...an older sister, Jordan, played basketball at American University (2014-17)...a member of the academic Honor Roll throughout his high school career...has trained for over 10,000 hours with Reginald Kitchen.



WHY I WEAR MY NUMBER

Travis Light – "My sister, who played at American University, wears No. 20 and we are very close. She wore No. 20 throughout her high school and college career. I thought it would be a great thing for our family if we both wore No. 20 as players on the Division I level."

NUMBER FACT

Aubry Boyd, who played on three NCAA Tournament teams during his career, wore No. 20 during his career as a Seminole. Boyd is one of the top 3-point shooters in school history and ranked 21st in the Seminole record book for career 3-point shots made (93). Boyd enjoyed a standout career for the Seminoles but was injured during a pick-up football game and paralyzed from the neck down in 1995. The Aubry Boyd Foundation is celebrated each season as all of the proceeds from one Florida State game each year is donated to the Aubry Boyd Foundation.



33 - WILL MILES

- RS-FR | FORWARD | 6-6 | 220
- ORLANDO, FLA.
- TRINITY PREP

ON MILES

In his second season as a member of the Florida State men's basketball team...joined the Seminole men's basketball team for the 2016-17 season...will see his first action as a Seminole after enduring a medical redshirt season in 2016-17...missed his entire first season with a back injury...despite the fact that he couldn't practice or play, he was a very active member of the team...a great teammate who is very well liked in the locker room...a third generation family member who is the fourth member of his family to play basketball at Florida State...his father, an uncle and his grandfather all played basketball at Florida State...a member of the team who will add depth at the forward position...played at a high level in high school and helped lead Lake High Prep to the 2014 Class A State Championship...named to the 2017 ACC Academic Honor Roll for the first time in his career in 2017...helped Florida State earn the distinction of being named an Academic Team of Excellence for the first time in program history by the NABC in 2017...earned the Unsung Hero Award at the Florida State Basketball Banquet in 2017.

AS A FRESHMAN (2017)

A redshirt season...did not play in any games because of a back injury...practiced late in the season with the team and is looking forward to earning playing time for the first as a sophomore...took advantage of the opportunity to travel with the Seminoles throughout the season.

AT TRINITY PREP

Graduated from Trinity Prep in 2016...attended Trinity Prep during his junior (2014-15) and senior seasons (2015-16)...averaged 13.7 points, 9.2 rebounds, 3.7 blocked shots, 3.2 steals and 2.8 assists in 30 games as a senior...led Trinity Prep to a 24-6 record during his senior season and helped the Saints advance to the Class 4A regional finals during his senior season...scored 14 points in Trinity Preps' Class 4A regional final loss to Melbourne Holy Trinity...a triple double of 18 points, 11 rebounds and 11 assists against Lake Highland in the regional semifinals...a double double of 17 points and 12 rebounds in Trinity Prep's victory over Lake Highland in the district championship game...scored 20 points in a win over Central Florida Christian Academy...a double double of 10 points and 12 rebounds to lead Trinity to a victory over St. John's Creekside and to the John Clark Classic Tournament championship during his senior season...totaled his career-high of 25 points in a victory over Oviedo High School...scored 21 points in a win over Boone High School in the Showdown in O-Town Tournament...a double double of 15 points and 13 rebounds in a win over Lake Mary High School and a double double of 12 points and 12 rebounds against Masters Academy.

AT LAKE HIGHLAND PREP

Attended Lake Highland Prep as a freshman (2012-13) and a sophomore (2013-14)...helped lead Lake Highland to the 2014 State Championship as a sophomore...played in 28 games as a sophomore...averaged 1.8 points, 1.9 rebounds, 0.4 assists and 0.3 steals per game while shooting .530 from the field...a member of the junior varsity team as a freshman.

PERSONAL

Born October 27, 1997...Will is the son of Bobby Miles...Will's father, Bobby Miles, played for the Seminoles in 1982, 1983 and 1984...Bobby Miles played in 65 games and scored 141 total points...helped lead Florida State's 1984 team to the second round of the NIT...an uncle, Blake, also played at Florida State in 1989 and 1990...he played in 10 career games and was a member of the Florida State's 1989 NCAA Tournament team...Will's grandfather, Robert Werschel Miles, was a walk-on member of the Seminole men's basketball team during the 1956-57 season...academic major is public relations.



WHY I WEAR MY NUMBER

Will Miles - "I wear No. 33 at Florida State because that's the number my father (Bobby Miles) wore when he was a Seminole (1982-84). I wore No. 24 in high school and now wear No. 33 in college; my father also wore 24 in high school and 33 in college."

NUMBER FACT

Bobby Miles, Will's father, wore No. 33 during his three-year career as a Seminole (1982-84). The elder Miles played in 65 career games, scored 141 career points (2.2 ppg), pulled down 120 rebounds (1.8 rpg) and was a member of Florida State's 1984 NIT team. Bobby Miles was a member of the Seminoles' 1981-82 team - the first to play in the Donald L. Tucker Center.



1 - RAIQUAN GRAY

- **■** FR-HS | FORWARD | 6-8 | 250
- FORT LAUDERDALE, FLA.
- DILLARD HS

ON GRAY

A very versatile player around the basket on both ends of the court...is a playmaker who handles the basketball and makes shots on offense and is a space eater who blocks shots and rebounds well on defense... his game is often compared to that of Draymond Green of the Golden State Warriors...can effectively play both the small and power forward positions...ranked as the 20th best power forward in the country according to ESPN...ranked the 5th best in the state of Florida according to ESPN...helped lead Dillard to consecutive state championship titles in 2016 and 2017 as a junior and a senior...totaled a double double of 16 points and 11 rebounds in Dillard's 2017 Class 7A State championship clinching 75-53 win over Edgewater...played in the 23rd annual Dade-Broward All-Star game in 2017...a member of the Florida Vipers AAU team with fellow FSU teammate Anthony Polite...averaged 10.2 points, 6.6 rebounds and 2.4 assists while playing on the Under Armour circuit during the summer prior to his senior season...helped the Vipors to the Final Four of the Las Vegas Feb 48 Tournament in Las Vegas.

AT DILLARD

Graduated from Dillard High School in 2017...as a senior he led Dillard to a 28-5 record overall while averaging a double-double of 16 points and 12 rebounds...helped the Panthers finish 28-4 and nationally ranked 20th by MaxPreps...was recognized by MaxPreps as a part of the Tour of Champions nationally ranked teams...was selected as a member of the 2016 and 2017 All-Broward County First-Team by the Miami Herald...Dillard was ranked 20th nationally in the final high school ranking by Max Preps...scored 21 points to lead Dillard past St. Raymond (Bronx, N.Y.) in the Kruel Classic Elite Championship...was named to the All-Tournament team in the event as he led Dillard to the team championship...averaged 16.0 points, 11.0 rebounds and 4.0 assists as a junior...helped Dillard to a 28-5 record and the Class 6A state titled in 2016...totaled nine points and 10 rebounds in the championship game victory over Largo High School for the sixth championship in school history...earned All-State Class 6A First Team honors as a junior.

PERSONAL

Born April 7, 1999...Raiquan is the son of Valerie Gray...Chose Florida State and Leonard Hamilton over Baylor, Miami, Florida, Clemson, Virginia Tech, Maryland and Memphis.

"Raiquan Gray is a versatile forward who is equally at ease leading the fast break as he is banging down low and doing the dirty work on the glass. He is a capable scorer from all three levels and can be a matchup nightmare for opposing teams thanks to his size and passing abilities. On the defensive side of the ball, Gray is a solid shot blocker due to his long arms and timing."

- STERLING THOMAS OF THE RUNNER SPORTS



WHY I WEAR MY NUMBER

Raiquan Gray – "I chose to wear No. 1 at Florida State because I wanted to wear a number that was completely different from any number that I had ever worn before. I have worn double digit numbers throughout my career and my favorite number is 7. I wore No. 41 in high school."

NUMBER FACT

Jonathan Isaac, only the second one-and-done player in school history, wore No. 1 during his only season as a Seminoles (2016-17). He earned Freshman All-American, All-ACC Freshman Team and All-ACC Honorable Mention honors in leading the Seminoles to the 2017 NCAA Tournament. Isaac averaged 12.0 points and a team-leading 7.8 rebounds during his one season in Tallahassee. He was the No. 6 overall pick in the 2017 NBA Draft by the Orlando Magic.



12 - IKE OBIAGU

- FR-HS | CENTER | 7-0 | 240
- ABUJA, NIGERIA
- GREENFOREST CHRISTIAN ACADEMY (GA.)

ON OBIAGU

PRONOUNCED: I-Key O-BEE-ah-qu

An incredibly long and athletic player who is considered to be one of the top shot blockers in the incoming class of high school athletes...has an incredible ability to utilize his length, athleticism and his timing as well as any shot blockers in the country...has the ability to become a dominant scorer in the paint...the No. 4 ranked center and the No. 47 overall prep prospect in the Class of 2017 by 247Sports...arguably the best shot blocker in the Class of 2017 and is often compared to four-time NBA Defensive Player of the Year Dikembe Mutombo — the uncle of teammate Mfiondu Kebengele...one of the highest regarded centers in this year's recruiting class...ranked as the 56th best recruit in the nation and third best at his position in the nation by ESPN.com... consensus top 10 recruit out of the state of Georgia... joins RaiQuan Gray, Wyatt Wilkes, Anthony Polite, and M.J. Walker as a part of this 2016-2017 nationally ranked recruiting class...one of the most highly sought after members of the class of 2017...selected to play at the Nike Hoops Summit for the World team where he would finish with three rebounds and two blocks...participated in Georgia Stars 16U Peach Jam Championship team in 2015.

AT GREENFOREST ACADEMY


Graduated from Greenforest Christian Academy in 2017...earned All-State First Team Honors by the Atlanta Journal Constitution for Class A in the state of Georgia as a senior in 2017...a four-year member of the Eagles' varsity...totaled 330 blocked shots during his final two seasons at Greenforest (201 as a senior and 129 as a junior)...averaged 8.4 points, 9.5 rebounds and 7.2 blocked shots as a senior...201 blocked shots as a senior with 11 coming in back to back games against Our Lady of Mercy and Bishop McNamara and 10 coming against Memphis East, Holy Innocents Episcopal and St. Francis...posted two triple-doubles and eight double-doubles during his senior year at Greenforest...the Eagles' Player of the Game six times as a senior...highest scoring game as he posted 17 points against Mountain View... 14 rebounds came against Holy Spirit Prep, North Clayton and Dre Charter School...his best overall game he scored 11 points, pulled down 12 rebounds and blocked 11 shots against Our Lady of Mercy...posted 266 rebounds and 201 blocks in total during his senior year... led his high school men's basketball team to the 2017 class A-Private State Championship where they would be victorious...averaged 8.1 points, 7.8 rebounds, and 6.8 blocked shots in 19 games as a junior at Greenforest...led Greenforest to a 27-5 record, ranking as the seventh best boy's high school basketball team in the state of Georgia as a junior...season-high 17 points came against Drew Charter School...a double-double of 17 points and a season-high 16 rebounds against Drew...three double-doubles as a junior...totaled an incredible 20 blocked shots in Greenforest's victory over Our Lady of Mercy on February 23, 2016...at least six blocked shots in 15 of the 19 games he played in as a junior...led the Eagles to the Class A Private School state championship and a 31-2 record as a junior in 2016...played in the 2017 Nike Hoop Summit - the second consecutive Seminole (Jonathan Isaac in 2016) to play in the event...totaled three rebounds and two blocked shots while playing for the World Team...a member of the Georgia Stars AAU team...blocked an incredible 11 shots and pulled down nine rebounds in a Stars' victory in the 2016 Peach

PERSONAL

Born on June 27, 1998...lives with a guardian while his parents remain in his native home of Nigeria...has a wingspan of 7-4...participated in the Nike Basketball Academy in 2015...selected Florida State over Baylor, Florida, Maryland, Arizona, Butler, NC State, Georgia Tech and Long Beach State.

"Ikechukwu Obiagu is super mobile and can get up and down the floor with ease. He rebounds outside of his area very well. He's also a game changing shot blocker. He will finish anything you put around the rim whether it be a lob or a put back."

- SB NATION



WHY I WEAR MY NUMBER

Ike Obiagu – "There is no real significance to me wearing No. 12 at Florida State. I simply asked the Coach Hamilton and the staff for any number that was available. I wore No. 21 in high school."

NUMBER FACT

Al Thornton, who earned All-America Third-Team Honors as a senior, wore No. 12 during his four seasons as a Seminole (2004-07). He earned All-ACC First-Team honors and was the runner-up for ACC Player of the Year honors as he finished his career ranked seventh in school history in scoring with 1,521 points. Thornton averaged 19.7 points and 7.2 rebounds as a senior and was a finalist for the Wooden, Naismith and Rupp Awards as the National Player of the Year in college basketball.



13 - ANTHONY POLITE

- FR-HS | GUARD | 6-6 | 210
- **LUGANO, SWITZERLAND**
- ST. ANDREW'S CHRISTIAN SCHOOL

ON POLITE

Can effectively play all three perimeter positions...with his great height on the perimeter he has great vision when leading a team and is at his best when the ball is in his hands...is tough with excellent playmaking skills...left-handed...a hard-nose, tough wing who can score, rebound and play defense...ranked as the 40th best shooting guard in the country and the 18th best in the state of Florida according to 247 sports...was named the 2016 Small School Player of the Year in Palm Beach Country by the Palm Beach Post...played for the Florida Vipers Under Armour team that went to the semifinals of the Las Vegas 48 tournament...averaged 12 points, six rebounds and two assists over four games while shooting 51% for the Vipers...played with fellow FSU teammate Raiquan Gray...regarded as a very effective scorer that is efficient from inside and outside the arc.

AT ST. ANDREW'S CHRISTIAN SCHOOL

Graduated from St. Andrew's Christian School in 2017... averaged a double-double of 19.1 points and 11.7 rebounds to go along with 4.6 assists and 2.4 steals in 26 games while leading St. Andrew's to a regional semifinal...scored 24 points in the semifinal loss...in the quarterfinals made a late layup to give St. Andrew's the lead and the victory...finished his high school career with 1545 points...shot an astounding .590 percent from the field and .390 percent from the 3-point line...named the 2017 All-Palm Beach 6A-1A Basketball Player of the Year as he helped St. Andrew's win a district title...St. Andrew's finished the season with a 25-3 record...served as the team captain at St. Andrew's his senior season...led St. Andrew's to a 51-5 record during his junior and senior seasons...as a junior averaged 22.0 points, 8.0 rebounds and 3.0 steals per game...led St. Andrew's to the 4A regional championship game and a 26-2 record...named to the Class 4A-1A All-State First-Team...averaged 18.6 points and 6.5 rebounds per game as a sophomore in leading St. Andrew's to an 18-8 season...led his team to the district championship game...led St. Andrew's to a 14-7 record during his freshman season...St. Andrew's finished the regular season with a 21-1 record, their only loss coming to Oxbridge Academy at the MLK classic...the Scots topped Coral Springs Charter to win their first district title and defeated Calvary Christian in the regional quarterfinals...led St. Andrew's to a victory over Chaminade to send St. Andrew's to the district championship game...a member of the St. Andrew's varsity all four years of high school...named as the St. Andrew's Player of the Year as both a junior and senior...named the St. Andrew's Player of the Game 18 times as both a junior and senior.

PERSONAL

Born June 21, 1997...Anthony is the son of Michael Polite...his father, Michael Polite, played for the Seminoles in 1988-91 and in 99 games averaged 10.8 points and 6.8 rebounds...born in Switzerland in 1997 while his father was playing professionally...moved to the United States when he was 15 for his freshman season...played soccer for four years before deciding to concentrate on basketball...selected Florida State over Duke, Miami, Pitt, Virginia Tech and Southern Cal.

"Anthony Polite is a player that all his teammates are going to love playing with. I don't think you can say that about everybody. I guarantee within a couple weeks, if they play a pickup game and two guys are captains, Anthony will be the first pick."

- ST. ANDREW'S HEAD COACH JOHN O'CONNELL




WHY I WEAR MY NUMBER

Anthony Polite – "I chose to wear No. 13 because it's my grandmother's birthday. It's my grandmother on my mom's side and her birthday is June 13. I wore No. 3 in high school."

NUMBER FACT

Dave Cowens, arguably the greatest player in school history, wore No. 13 during his three-year career as a Seminole (1968-70). He averaged a double-double of 18.9 points and 17.2 rebounds during his 78-game career and led the Seminoles to their first ever NCAA Tournament appearance in 1968. He was inducted into the NBA Hall of Fame and was named as one of the NBA's 50 greatest players following his incredible career.



23 - M.J. WALKER

- FR-HS | GUARD | 6-5 | 205
- JONESBORO, GA.
- JONESBORO HS

ON WALKER

2017 McDonald's All-American who averaged 27.8 points and 6.5 rebounds as a senior at Jonesboro (Ga.) high school...the 12th McDonald's All-American to sign with Florida State and the fifth (Walker, Dwayne Bacon (2015), Michael Snaer (2009), Chris Singleton (2008) and Von Wafer (2003) to sign with Seminole head coach Leonard Hamilton and his staff... ranked as the No. 8 prep prospect by ESPN.com...the No. 1 ranked shooting guard as a high school senior in 2017...the nation's 22nd best prep player according to 247Sports. com...ranked as the No. 28 overall player and the No. 4 shooting guard in the class of 2017 by ScoutHoops... one of the most coveted shooting guards in America as a prep senior...possesses the ability to pull up and shoot and creates his own shot with ease...plays under control and is very fluid in his movements...competed in the 2017 McDonald's All-American game, the Nike Hoops Summit and the Allen Iverson Roundball Classic following his senior season at Jonesboro...a featured player as a member of the winning West squad at the McDonald's All-American game where he totaled four rebounds and four assists...presented with the Jack Daly Sportsmanship Award – given to the player who exhibits the best sportsmanship during the week of the McDonald's All-Star game...a member of the 2017 U.S. Junior Select Team at the Nike Hoop Summit where he scored two points and added one assist in helping the U.S. Select team to a 98-87 victory at the Moda Center in Portland, Oregon...helped the United States win a gold medal at the FIBA Americas U18 Championship during the Summer of 2016...the event was played in Valdivia, Chile...his decision to attend Florida State moved the Seminoles' recruiting class into the nation's top-12 and into the ACC's top-four according to Rivals. com...participated in the Steph Curry SC30 Select Camp prior to his junior season...credits Curry with helping him understand the game better...his athleticism helped him earn football scholarship offers from Clemson, Miami (Fla.) and Michigan...was an outstanding dual-threat athlete as a free safety and as a wide receiver... earned football scholarship offers despite finishing his football career following his sophomore season.

AT JONESBORO

Graduated from Jonesboro High School in 2017...named the 6A Player of the Year in the State of Georgia by the Atlanta Journal-Constitution as he averaged 27.8 points, 6.5 rebounds and 2.4 assists as a senior...led Jonesboro to a 23-6 overall record as a senior...named to the USA Today All-USA Second-Team in 2016... led Jonesboro to its first-ever state championship as a freshman and as a sophomore...led Jonesboro back to the state championship game as a junior...scored a junior season-high 39 points against Bishop Gorman in leading Jonesboro to the state championship title game for the third consecutive season...averaged 22.3 points, 5.6 rebounds and 3.4 assists per game as a junior...named the Player of the Year as a sophomore by the Clayton Daily News in leading Jonesboro to the Class 4A State Championship for the second consecutive season...averaged 17.3 pints as a sophomore...scored 30 points in Jonesboro's state championship semifinal win over Liberty County and scored 22 points in the Cardinals' state title-clinching win over Carrollton...a member of the Atlanta Xpress on the Under Armour AAU circuit...showcased his ability in Indianapolis prior to his senior season as he scored 31 points against New Heights and totaled 26 against the Earl Watson elite... attended the same high school as former Florida State star Toney Douglas who earned All-ACC First Team Honors and was named the ACC Defensive Player of the Year in 2009.

PERSONAL

Born March 28, 1998...M.J. is the son of Jackie and James Walker...Jackie was a starter at Hampton from 1985-88 ...the Pirates had earned a record of 119-13 during her career, capped by a 33-1 national championship winning team in 1988...James played at Norfolk State from 1986-89 where he led the Spartans to a 101-22 record and twice reached the Elite 8 of the NCAA Division II Tournament...a sister, Amoni, plays basketball at Miles College in Alabama...lists LeBron James as his favorite athlete...selected Florida State over Georgia Tech, Ohio State, UCLA, Virginia Tech and NC State.

"M.J. Walker is an athletic 6'5" two-way wing, who is an explosive scorer at all three levels. When he does penetrate or operate in transition, he's easily able to finish through contact and is an excellent free throw shooter. He's got good size for a shooting guard and a college-ready body. Walker has a high basketball IQ and is a very effective passer for a wing. Defensively, he tries to impose his relatively strong physique on his man. He has active hands, which he uses to generate steals in the passing lanes. Walker is very good for a wing at controlling the defensive glass."

- ANDREW SLATER OF 247SPORTS



WHY I WEAR MY NUMBER

M.J. Walker – "I wear No. 23 because LeBron James has been my favorite player for as long as I can remember. I was about four years old when he began playing in the NBA and I have patterned my game after him. I wore No. 23 throughout high school and during AAU ball."

NUMBER FACT

Toney Douglas, the ACC Defensive Player of the Year in 2009, wore No. 23 during his three-year career as a Seminole (2007-09). As a senior, he earned All-America Third-Team honors by the Associated Press and the Sporting News, All-ACC First-Team honors and was the runner-up for ACC Player of the Year honors. Douglas, as is Walker, is from Jonesboro, Ga.



31 - WYATT WILKES

- FR-HS | FORWARD | 6-8 | 210
- ORLANDO, FLA.
- WINTER PARK HS

ON WILKES

A very versatile player and a strong perimeter defender as he often guards the opponents' point guard... ranked as the nation's 25th best power forward by 247sports...ranked as the 30th best power forward in the country according to ESPN.com...ranked the 16th best in the state of Florida according to 247 sports... Future150.com as he ranked as the 20th best small forward in the nation and the sixth best all-around player in the state of Florida...participated in the Nike Elite 100 camp during the summer prior to his junior season...played for the Southeast Elite AAU team in 2015 that won the 17-U Platinum division title...led CP25 Southeastern Elite to the team championship at the 2016 U17 Bob Gibbons Tournament of Champions,... averaged 15.0 points, 7.0 rebounds and 4.0 assists in the Nike Memorial Day Classic in 2016 to lead CP25.

AT WINTER PARK

Graduated from Winter Park High School in 2017...earned All-State Class 8A Second Team honors as a senior...All-Area First Team selection in 2015 and 2016 by the Orlando Sentinel...averaged 17.4 points, 9.5 rebounds and 4.5 assists per game in his senior season... led Winter Park to the 8A state Championship Final Four with a 20-11 record...scored in double figures in 17 of his 31 games as a senior while scoring a season high 31 points in a win over Timber Creek...six double-doubles as a senior...totaled 28 points and eight rebounds against Windermere Prep as a senior...a double-double of 26 points and 10 rebounds came in a win over Clearwater...a double-double of 31 points and 12 rebounds came in a victory over Timber Creek...a double-double of 14 points and 10 rebounds in a win over Apopka...a fourth double-double of 15 points and 11 rebounds came in a win over Dr. Phillips...totaled 27 points in a win over Lake Nona...was a freshman starter for the Wildcats on their 2013-14 state championship team...earned a spot as a starter on the Winter Park varsity as a freshman and averaged in double figures (12.9 ppg in 114 career games) for his career... averaged 7.6 points as a freshman, 13.1 points as a sophomore, a career-high 17.1 points as a junior (totaled eight double-doubles as a junior) and 14.5 points as a senior...averaged 7.1 rebounds during his high school career with a career-high 8.5 rebounds per game coming during his junior season...totaled 1,474 points and 812 rebounds per game as a prep star.

PERSONAL

Born April 9, 1999...Wyatt is the son of Kim and Glenn Wilkes. Jr....his father is the legendary head women's basketball coach at Rollins (Fla.) College...he is in his 32nd season at Rollins and is the winningest coach in Sunshine State Conference history...his mother was a four-time All-American basketball star at Rollins...is the grandson of National Basketball Hall of Famer and long-time Stetson coach Glenn Wilkes Sr. ...the nephew of former Seminole assistant coach Rob Wilkes (2000-02)...received more than 20 Division I scholarship offers... selected Florida State over Duke, Kansas, Florida, Clemson, Georgia, Georgia Tech and Missouri.

"The 6-foot-7 forward possesses a unique game. He uses angles, ball fakes, pace and athleticism to get where he wants off the dribble. His shot is probably his best attribute as he's capable of hitting contested jumpers, either spotting up or off the bounce."

- DAN McDONALD OF RIVALS



WHY I WEAR MY NUMBER

Wyatt Wilkes – "When I signed to play at Florida State and the coaches asked me which number I wanted to wear, I told them I care about wins and not about uniform numbers. There is no significance to the No. 31 that I will wear during my Florida State career. I wore No. 21 in high school."

NUMBER FACT

Ron King, who led Florida State to the 1972 NCAA National Championship game, wore No. 33 during his illustrious career as a Seminole (1971-73). He earned All-America Third-Team honors in 1972. King scored a single-game school-record 46 points against Georgia Southern on February 11, 1971. His finished his career with a 22.7 points per game scoring average – the fifth highest career average in school history.

2017-18 FLORIDA STATE SEMINOLES





2016-17 STATISTICS

2016-17 OVERALL STATISTICS

Record: 26-9	Home:	18-0 Away:	4-6 Neutral	: 4-3												
Player	G-GS	Min-Avg.	FG-FGA	Pct.	3P-A	Pct.	FT-FTA	Pct.	Off-Def	Tot-Avg.	PF-DQ	Α	TO	BL	ST	PtsAvg
Bacon, D.	35-35	1008-28.8	221-489	.452	57-171	.333	104-138	.754	35-112	147-4.2	55-1	61	71	4	35	603-17.2
Isaac, J.	32-32	839-26.2	130-256	.508	31-89	.348	92-118	.780	56-195	251-7.8	70-1	37	48	49	37	383-12.0
Rathan-Mayes, >	<. 35 - 35	969-27.7	134-296	.453	40-124	.323	62-117	.530	22-90	112-3.2	70-0	168	65	4	33	370-10.6
Mann, T.	35-34	876-25.0	114-198	.576	7-23	.304	59-89	.663	65-94	159-4.5	82-3	58	42	6	35	294-8.4
Savoy, PJ	28-0	228-8.1	47-114	.412	40-100	.400	21-30	.700	4-19	23-0.8	15-0	7	9	1	10	155-5.5
Ojo, M.	35-34	426-12.2	57-101	.564	0-0	.000	58-72	.806	55-57	112-3.2	71-0	7	27	30	10	172-4.9
Forrest, T.	35-0	538-15,4	61-129	.473	1-8	.125	48-71	.676	31-63	94-2.7	40-0	55	35	5	43	171-4.9
Walker, CJ	32-0	414-12.5	54-136	.397	17-56	.304	36-55	.655	13-33	46-1.4	55-0	44	25	2	20	161-4.9
Angola-Rodas	34-0	402-11.8	52-115	.452	21-50	.420	32-41	.780	11-44	55-1.6	40-0	42	18	4	15	157-4.6
Smith, J.	35-3	460-13.1	60-115	.522	3-10	.300	30-46	.652	34-65	99-2.8	84-1	17	25	30	8	153-4.4
Koumadje, C.	35-0	355-10.1	53-81	.654	0-1	.000	12-25	.480	19-46	65-1.9	60-1	4	17	40	7	118-3.4
Allen, B.	14-0	86-6.1	15-32	.469	10-23	.435	2-2	1.000	1-5	6-0.4	10-0	4	3	2	2	42-3.0
Cofer, P.	32-2	399-12.5	38-84	.452	6-16	.375	12-20	.600	21-41	62-1.9	32-0	7	25	3	4	94-2.9
Team									42-51	93			5			
FSU	35	7,000	1,036-2,146	.483	233-671	.347	568-824	.689	409-915	1,324-37.8	684-7	511	415	180	259	2,873-82.1
Opponents	35	7,000	857-2,060	.416	259-643	.349	550-769	.715	388-802	1.190-34.0	690-	424	494	176	176	2,523-72.1

Score By Halves

 All Games
 1
 2
 Total

 Florida State
 1,339
 1,534
 2,873

 Opponents
 1,217
 1,306
 2,523

2016-17 ACC STATISTICS

Record: 12-6	Home:	9-0 Away:	: 3-6													
Player	G-GS	Min-Avg.	FG-FGA	Pct.	3P-A	Pct.	FT-FTA	Pct.	Off-Def	Tot-Avg.	PF-DQ	AT	TO	BL	ST	PtsAvg
Bacon, D.	18-18	534-29.7	111-260	.427	38-103	.369	43-61	.705	14-50	64-3.6	34-1	33	42	3	16	303-16.8
Isaac, J.	18-18	459-25.5	70-140	.500	16-45	.356	57-70	.814	32-100	132-7.3	39-0	20	22	30	19	213-11.8
Rathan-Mayes, X.	18-18	513-28.5	70-150	.467	20-61	.328	32-62	.516	10-39	49-2.7	36-0	87	26	3	17	192-10.7
Mann, T.	18-17	444-24.7	58-104	.558	6-13	.462	27-46	.587	45-36	81-4,5	44-1	30	17	4	19	149-8.3
Smith, J.	18-1	279-15.5	40-75	.533	1-6	.167	18-29	.621	28-36	64-3.6	44-0	12	16	19	4	99-5.5
Savoy, PJ	17-0	133-7.8	27-63	.429	21-54	.389	10-15	.667	4-15	19-1.1	6-0	2	5	1	6	85-5.0
Ojo, M.	18-18	215-11.9	27-56	.482	0-0	.000	26-30	.867	25-21	46-2.6	31-0	5	12	11	7	80-4.4
Walker, CJ	18-0	219-12.2	27-77	.351	11-35	.314	14-26	.538	6-19	25-1.4	28-0	23	14	1	8	79-4.4
Forrest, T.	18-0	250-13.9	22-58	.379	0-3	.000	23-33	.697	14-28	42-2.3	19-0	21	16	1	19	67-3.7
Angola-Rodas	17-0	159-9.4	19-42	.452	8-18	.444	14-19	.737	5-16	21-1.2	15-0	15	7	2	3	60-3.5
Cofer, P.	18-0	211-11.7	18-41	.439	5-12	.417	3-5	.600	8-23	31-1.7	21-0	4	14	2	1	44-2.4
Koumadje, C.	18-0	145-8.1	20-28	.714	0-1	.000	3-10	.300	7-18	25-1.4	28-1	1	6	12	4	43-2.4
Allen, B.	8-0	39-4.9	5-11	.455	3-8	.375	2-2	1.000	1-1	2-0.3	4-0	1	0	1	2	15-1.9
Team									16-29	45			4			
FSU	18	3,600	514-1.105	.465	129-359	.359	272-408	.667	215-431	646-35.9	349-3	254	210	90	125	1,429-79.4
Opponents	18	3,600	450-1,030	.437	130-342	.380	285-396	.720	198-438	636-35.3	342-	210	253	58	97	1,315-73.1

Score By Halves

 All Games
 1
 2
 Total

 Florida State
 661
 768
 1,429

 Opponents
 653
 662
 1,315

2016-17 OPPONENT RANKINGS - ALL GAMES

Date	Ranking	Opponent	Site	W/L	Score
Dec. 11, 2016	21/21	Florida	Н	W	83-78
Dec. 31, 2016	11/11	Virginia	Α	W	60-58
Jan. 7, 2017	21/23	Virginia Tech	Н	W	93-78
Jan. 10, 2017	7/7	Duke	Н	W	88-72
Jan. 14, 2017	11/12	North Carolina	Α	L	83-96
Jan. 18, 2017	15/15	Notre Dame	Н	W	83-80
Jan. 21, 2017	12/11	Louisville	Н	W	73-68
Feb. 11, 2017	X/24	Notre Dame	Α	L	72-84
Feb. 28, 2017	17/14	Duke	Α	L	70-75
March 4, 2017	25/25	Miami	Н	W	66-57
March 10, 2017	22/16	Notre Dame	N	L	73-77

2016-17 BOX SCORES

GAME 1 -- FLORIDA STATE 88, CHARLESTON SOUTHERN 67

TALLAHASSEE, Fla. – Florida State's Dwayne Bacon scored 23 points and grabbed nine rebounds in the Seminoles' 88-67 win over Charleston Southern. The 6-foot-7 guard struggled shooting from the perimeter last season, making only 28.1 percent from beyond the arc. On Saturday, he was 4 of 6 on 3-pointers, including one off a ball screen, and 7 of 14 from the field. The rest of the Seminoles also shot well, going 33 of 67 from the field. Xavier Rathan-Mayes scored 12 points and freshman Jonathan Isaac added 10 as FSU improved to 14-1 in openers under Hamilton. Charleston Southern was up 17-12 early in the first half on a Cortez Mitchell 3-pointer before the Seminoles took the lead for good with a 20-5 run. FSU's largest lead was 22 with under a minute remaining. Freshman guard Christian Keeling led the Buccaneers with 16 points while Mitchell added 14 and Jamar Martin 12. They struggled on 3-pointers, making just 7 of 25.

Florida State 88, Charleston Southern 67 Donald L. Tucker Center • Nov. 12, 2016

CSU Howard Mmonu Potter Mitchell Keeling Robinson Wallace Martin Maxwell Jones Thomas Team Totals	Min 34 19 26 24 28 18 13 21 4 1 12	FG 2-3 0-5 1-8 4-10 7-12 1-4 3-6 4-8 0-1 1-1 2 24-60	3FG 0-0 0-1 0-3 2-4 0-1 0-3 0-3 4-8 0-0 0-0 1-2	FT 1-2 0-0 3-4 4-4 2-6 0-0 0-0 0-0 2-2 0-0 0-1	O-D 2-4 0-2 0-2 0-2 2-2 0-1 0-2 1-4 1-2 0-0 1-0 1-1 8-22	Reb 6 2 2 2 4 1 2 5 3 0 1 2 2 30	F 2 3 1 3 0 1 1 4 1 0 3 3 19	A 2 0 2 4 1 2 0 0 0 0 11	T 0 2 2 4 2 0 2 2 0 0 1 1 15	B 2 3 0 0 0 0 1 0 6	\$ 0 0 0 1 0 0 0 0 0 0 0 0 0 0 0 0 0 0 0	Pts. 5 0 5 14 16 2 6 12 2 3 67
FI. State Isaac Ojo Bacon Mann Rathan-Mayes Cofer Walker Forrest Angola-Rodas Koumadje Smith Team Totals	14 14 19	FG 4-8 1-2 7-14 4-7 5-11 2-4 1-3 3-4 1-4 4-8 1-2 33-67	3FG 2-4 0-0 4-6 0-2 1-4 0-0 0-2 0-0 0-3 0-0 0-0 7-21	FT 0-1 2-2 5-6 0-0 1-1 0-0 2-2 1-2 3-4 1-1 0-0 15-19	O-D 1-2 0-3 3-6 1-5 1-4 0-1 1-1 2-4 0-1 2-1 0-1 0-2 11-31	Reb 3 9 6 5 1 2 6 1 3 1 2 42	F 1 0 2 3 2 2 1 0 2 2 3 3 18	A 1 0 2 3 7 1 1 1 0 0 0	T 0 2 0 1 3 1 1 0 1 0 1 0 1 0	B 0 1 1 0 0 0 0 0 0 3 2	\$ 3 0 2 1 1 0 1 0 0 9	Pts. 10 4 23 8 12 4 4 7 5 9 2 88

FG% - Charleston Southern, .400, Florida State, .493. 3FG% - Charleston Southern, .280, Florida State, .333. FT% - Charleston Southern, .632. Florida State, .789. Technical Fouls: Charleston Southern -- None. Florida State -- None. Referees - Jamie Luckie, Lee Cassell, Bill Covington. Attendance: 6.880

Charleston Southern	32	35	-	67
Florida State	38	50	-	88

GAME 2 -- FLORIDA STATE 99, IONA 78

TALLAHASSEE, Fla. — Six players scored in double figures as the Seminoles cruised to a 99-78 victory over lona. It is the first time since the 2014-15 opener against Manhattan that they have had that many players in double figures. Freshman Jonathan Isaac led the way with 20 points as the 2-0 Seminoles shot 58 percent from the floor (34 of 59) and were 30 of 42 when not shooting 3-pointers. Phil Cofer had 13 points and six rebounds while Terrance Mann (12), Jarquez Smith (12), Trent Forrest (10) and Dwayne Bacon (10) also scored in double figures. UConn transfer Sam Cassell Jr., who is the son of former NBA and Florida State standout Sam Cassell Jr., led Iona (0-1) with 28 points. Jordan Washington added 16 and Jon Severe 12. The Gaels, who scored 37.3 percent of their points on 3-pointers last season, were 9 of 31 from beyond the arc.

Florida State 99, Iona 78 Donald L. Tucker Center • Nov. 15, 2016

Iona	Min	FG	3FG	FT	O-D	Reb	F	Α	Т	В	S	Pts
Washington	16	5-9	0-0	6-7	1-1	2	5	0	0	0	1	16
McGill	30	2-5	1-2	3-4	2-2	4	3	2	2	0	1	8
Cassell, Jr.	36	8-21	5-14	7-8	1-1	2	1	3	2	0	1	28
Severe	28	5-6	1-1	1-1	0-5	5	3	3	3	0	3	12
Much	26	2-12	1-8	0-0	0-2	2	0	2	2	1	0	5
Crawford	10	1-3	1-2	0-0	0-0	0	5	0	0	1	0	3
Casimir	10	0-5	0-1	0-0	0-0	0	0	1	2	0	1	0
Turner	11	0-2	0-1	0-2	1-0	1	2	0	0	0	1	0
Svandrlik	14	1-3	0-2	0-0	2-2	4	3	1	2	0	1	2
Williams	19	1-1	0-0	2-2	3-4	7	5	0	0	1	1	4
Team					2-2	4			1			
Totals	200	25-67	9-31	19-24	12-19	31	27	12	14	3	10	78
FI. State	Min	FG	3FG	FT	O-D	Reb	F	Α	Т	В	s	Pts
Isaac	23	6-8	2-3	6-7	2-4	6	1	0	1	1	2	20
Ojo	5	1-1	0-0	1-2	1-1	2	1	0	2	0	0	3
Bacon	26	3-7	1-4	3-3	1-2	3	0	2	2	0	2	10

Mann	23	5-5	0-0	2-2	1-5	6	5	3	4	1	0	12
Rathan-Mayes	21	2-6	1-4	4-8	0-4	4	2	2	2	1	0	9
Cofer	20	6-8	0-0	1-3	4-2	6	1	0	2	0	0	13
Walker	15	1-4	0-2	4-5	1-0	1	1	0	0	0	0	6
Forrest	21	5-8	0-1	0-4	2-1	3	3	2	3	1	2	10
Angola-Rodas	16	1-5	0-2	0-0	0-5	5	2	1	2	0	1	2
Koumadje	7	1-2	0-0	0-0	0-0	0	2	0	1	0	0	2
Smith	23	3-5	0-1	6-6	0-7	7	3	0	0	0	0	12
Team					1-1	2			1			
Totals	200	34-59	4-17	27-40	13-32	45	21	10	20	4	7	99

FG% - Iona, .373, Florida State, .576. 3FG% - Iona, .290, Florida State, .235. FT% - Iona, .792. Florida State, .675. Technical Fouls: Iona – None. Florida State – None. Referees - Brian O'Conner, Wally Rutecki, Gary Prager. Attendance: 4,520

lona	32	46	-	78
Florida State	47	52	-	99

GAME 3 -- FLORIDA STATE 100, WINTHROP 86

TALLAHASSEE, Fla. – Michael Ojo recorded the first double-double of his career – 13 points and 10 rebounds (both career highs) – and Christ Koumadje had a career high 14 points as Florida State defeated Winthrop 100-86. Ojo, a 7-foot-1 senior center, missed last season due to a knee injury. Nine of his points came from the line, where he has struggled in the past. Ojo made only 40.2 percent of his foul shots his first three years but was 9 of 12 and is making 75 percent (12 of 16) for the season. Koumadje a 7-foot-4 sophomore who is the tallest player in Seminoles' history, got the first double-digit scoring game of his career as he was 7 of 8 from the field. During a 10-0 run in the first half that allowed FSU to take a 31-19 lead, he had a pair of alley-oop dunks off assists by Rathan-Mayes and Dwayne Bacon. Dwayne Bacon led the Seminoles with 15 points while Jonathan Isaac added 14 and Braian Angola-Rodas 11. The combination of Ojo and Koumadje allowed the Seminoles to have a 50-32 points-in-the-paint advantage. Winthrop steadily whittled down the lead and got within 58-54 five minutes into the second half on a Fisher free throw before FSU went on a 9-0 run.

Florida State 100, Winthrop 86 Donald L. Tucker Center • Nov. 18, 2016

Winthrop Davenport Okeke Broman, A. Cooks Broman, B. Perkins Pickett Fisher Ferguson Frescott Team	Min 28 20 27 38 33 23 4 7 11 9	FG 1-5 4-5 2-10 9-16 5-10 3-8 0-0 1-1 3-5 0-4	3FG 1-1 0-0 0-6 1-3 2-5 3-7 0-0 0-0 0-1 0-0	FT 4-4 1-1 4-4 4-8 4-5 2-4 1-2 0-0 3-5 0-0	O-D 1-3 1-4 2-7 0-5 1-0 1-3 0-0 0-0 2-0 1-0 2-2	Reb 4 5 9 5 1 4 0 0 2 1 4	F 0 4 2 2 4 5 2 0 2 4	A 4 0 4 2 5 2 0 0 0	T 2 2 0 6 1 0 0 1 1 0	B 0 0 1 1 0 0 0 0 0 0 0	\$ 1 0 0 0 0 0 0 0 0 0 0 0 0	Pts. 7 9 8 23 16 11 1 2 9 0
Totals	200	28-64	7-23	23-33	11-24	35	25	17	13	2	1	86
FI. State Isaac Ojo Bacon Mann Rathan-Mayes Cofer Walker Forrest Angola-Rodas Koumadje Smith Team	4 13 16	FG 5-11 2-4 5-14 4-6 2-8 1-1 1-3 2-4 5-11 7-8 1-2 35-72	3FG 3-6 0-0 3-7 0-0 1-5 0-0 0-1 0-0 1-1 0-0 0-0	FT 1-2 9-12 2-2 0-0 2-2 0-0 3-5 5-6 0-0 0-0 0-0 22-29	O-D 1-4 4-6 0-2 2-5 2-1 0-1 1-1 0-3 1-0 2-1 0-5 0-1 13-30	Reb 5 10 2 7 3 1 2 3 1 3 5 1 43	F 3 4 1 4 1 0 4 2 1 3 3 26	A 0 0 3 1 9 0 2 1 0 0	T 2 1 1 0 1 0 0 0 1 1 0 0 7	B 1 1 0 0 0 0 0 1 0 3	\$ 0 0 0 1 1 0 1 2 2 0 0 7	Pts. 14 13 15 8 7 2 5 9 11 14 2 100

FG% - Winthrop, 438, Florida State, 486. 3FG% - Winthrop, 304, Florida State, 400. FT% - Winthrop, 697. Florida State, .759. Technical Fouls: Winthrop - None. Florida State - None. Referees - Earl Walton, Tony Chiazza, Anthony Franklin. Attendance: 5,197

winurop	40	40	-	00
Florida State	53	47	-	100

GAME 4 -- FLORIDA STATE 100. DETROIT MERCY 71

TALLAHASSEE, Fla. – Florida State accomplished something on Sunday that hasn't happened in Leonard Hamilton's 29 seasons and 879 games as a college coach – hit triple digits in consecutive games. The Seminoles rolled to a 100-71 victory over Detroit Mercy as they were 40 of 70 from the field and had five players in double figures. It is the first time since December of 1996 – against Jacksonville and Tennessee State – that FSU has scored 100 or more in back-to-back games. It is the 15th time – and seventh in 15 seasons at Florida State – that a Hamilton team has reached the century mark. He accomplished it six times in four seasons at Oklahoma State and twice in 10 years at Miami. Dwayne Bacon led the Seminoles (4-0) with 22 points and freshman Jonathan Isaac got his first double-double with 14 points and 10 rebounds. Terrance Mann (11), Xavier Rathan-Mayes (10) and Trent Forrest also scored in double figures. FSU scored 100 points despite making just 1 of 14 3-pointers. They were 39 of 56 inside the perimeter and

had a huge 78-26 advantage on points in the paint. A lot of the Seminoles' paint points came in the transition game as they had 20 fast-break points. Florida State led 48-35 at halftime before Detroit Mercy closed within eight (64-56) with 13:13 remaining on a Chris Jenkins jumper. The Seminoles then put it out of reach with a 32-4 run over an eight-minute span. At one point it was a 22-2 run as they hit 11 straight from the field.

Florida State 100, Detroit Mercy 71 Donald L. Tucker Center • Nov. 20, 2016

Detroit Jenkins Hogan Allen Williams McFolley Robinson, Jr. Black Eicher	Min 31 20 30 18 23 3 18 7	FG 7-15 5-8 3-14 1-4 2-7 1-2 2-5 2-2	3FG 2-5 0-0 0-2 0-0 2-6 1-2 0-1 1-1	FT 2-3 2-4 0-0 0-0 1-4 0-0 0-0 0-0 0-0	O-D 2-4 1-0 1-4 1-2 0-1 0-1 0-0 0-0	Reb 6 1 5 3 1 1 0 0 0	F 4 3 1 4 2 0 2 0	A 2 0 1 2 4 0 3 0	T 3 1 1 1 6 0 0 0	B 0 0 0 0 0 0 0 0 0	S 0 0 0 1 0 0 0	Pts. 18 12 6 2 7 3 4 5
Long	9	0-2	0-1	2-2	0-2	2	0	0	1	0	1	2
Foster-Smith	15	3-4	0-0	0-0	4-3	7	2	0	1	0	0	6
Blacksher	14	0-0	0-0	0-0	1-0	1	2	1	0	2	1	0
Carter III Team	12	2-5	2-4	0-0	1-1 1-1	2	2	1	2	0	1	6
Totals	200	28-68	8-22	7-13	12-19	31	22	14	16	2	4	71
IUlais	200	20-00	0-22	7-13	12-19	31	~~	14	10	_	4	11
Fl. State	Min	FG	3FG	FT	O-D	Reb	F	Α	Т	В	s	Pts.
FI. State	Min 25	FG 7-12	3FG 0-2	FT 0-0	O-D 4-6	Reb 10	2	2	1	1	S	Pts. 14
	25 14	7-12 2-4	0-2 0-0	0-0 0-1	4-6 2-5	10 7	2	2	1	1	1	14 4
Isaac Ojo Bacon	25 14 28	7-12 2-4 9-15	0-2 0-0 0-3	0-0 0-1 4-4	4-6 2-5 1-0	10 7 1	2 1 0	2 0 1	1 0 2	1 1 0	1 0 2	14 4 22
Isaac Ojo Bacon Mann	25 14 28 30	7-12 2-4 9-15 3-6	0-2 0-0 0-3 0-1	0-0 0-1 4-4 5-5	4-6 2-5 1-0 0-4	10 7 1 4	2 1 0 1	2 0 1 2	1 0 2 1	1 1 0 0	1 0 2 0	14 4 22 11
Isaac Ojo Bacon Mann Rathan-Mayes	25 14 28 30 23	7-12 2-4 9-15 3-6 3-8	0-2 0-0 0-3 0-1 1-4	0-0 0-1 4-4 5-5 3-6	4-6 2-5 1-0 0-4 0-2	10 7 1 4 2	2 1 0 1 2	2 0 1 2 4	1 0 2 1 2	1 1 0 0 0	1 0 2 0 2	14 4 22 11 10
Isaac Ojo Bacon Mann Rathan-Mayes Walker	25 14 28 30 23 12	7-12 2-4 9-15 3-6 3-8 2-3	0-2 0-0 0-3 0-1 1-4 0-1	0-0 0-1 4-4 5-5 3-6 5-6	4-6 2-5 1-0 0-4 0-2 0-1	10 7 1 4 2	2 1 0 1 2 2	2 0 1 2 4 1	1 0 2 1 2 0	1 1 0 0 0	1 0 2 0 2	14 4 22 11 10 9
Isaac Ojo Bacon Mann Rathan-Mayes Walker Forrest	25 14 28 30 23 12 20	7-12 2-4 9-15 3-6 3-8 2-3 6-7	0-2 0-0 0-3 0-1 1-4 0-1 0-0	0-0 0-1 4-4 5-5 3-6 5-6 0-2	4-6 2-5 1-0 0-4 0-2 0-1 1-2	10 7 1 4 2 1 3	2 1 0 1 2 2	2 0 1 2 4 1 5	1 0 2 1 2 0 0	1 1 0 0 0 0	1 0 2 0 2 1 4	14 4 22 11 10 9
Isaac Ojo Bacon Mann Rathan-Mayes Walker Forrest Angola-Rodas	25 14 28 30 23 12 20 18	7-12 2-4 9-15 3-6 3-8 2-3 6-7 2-4	0-2 0-0 0-3 0-1 1-4 0-1 0-0 0-1	0-0 0-1 4-4 5-5 3-6 5-6 0-2 0-0	4-6 2-5 1-0 0-4 0-2 0-1 1-2 0-3	10 7 1 4 2 1 3 3	2 1 0 1 2 2 1 1	2 0 1 2 4 1 5	1 0 2 1 2 0 0	1 1 0 0 0 0 0	1 0 2 0 2 1 4 1	14 4 22 11 10 9 12 4
Isaac Ojo Bacon Mann Rathan-Mayes Walker Forrest Angola-Rodas Koumadje	25 14 28 30 23 12 20 18 13	7-12 2-4 9-15 3-6 3-8 2-3 6-7 2-4 3-4	0-2 0-0 0-3 0-1 1-4 0-1 0-0 0-1 0-0	0-0 0-1 4-4 5-5 3-6 5-6 0-2 0-0 0-0	4-6 2-5 1-0 0-4 0-2 0-1 1-2 0-3 2-3	10 7 1 4 2 1 3 3 5	2 1 0 1 2 2 1 1	2 0 1 2 4 1 5 2	1 0 2 1 2 0 0 1 1	1 1 0 0 0 0 0 0	1 0 2 0 2 1 4 1 0	14 4 22 11 10 9 12 4 6
Isaac Ojo Bacon Mann Rathan-Mayes Walker Forrest Angola-Rodas Koumadje Smith	25 14 28 30 23 12 20 18 13	7-12 2-4 9-15 3-6 3-8 2-3 6-7 2-4 3-4 3-4	0-2 0-0 0-3 0-1 1-4 0-1 0-0 0-1 0-0	0-0 0-1 4-4 5-5 3-6 5-6 0-2 0-0 0-0 2-2	4-6 2-5 1-0 0-4 0-2 0-1 1-2 0-3 2-3 1-2	10 7 1 4 2 1 3 3 5 3	2 1 0 1 2 2 1 1 1 2	2 0 1 2 4 1 5 2 0 1	1 0 2 1 2 0 0 1 1 0	1 1 0 0 0 0 0 0 1 3	1 0 2 0 2 1 4 1 0 0	14 4 22 11 10 9 12 4 6 8
Isaac Ojo Bacon Mann Rathan-Mayes Walker Forrest Angola-Rodas Koumadje	25 14 28 30 23 12 20 18 13	7-12 2-4 9-15 3-6 3-8 2-3 6-7 2-4 3-4	0-2 0-0 0-3 0-1 1-4 0-1 0-0 0-1 0-0	0-0 0-1 4-4 5-5 3-6 5-6 0-2 0-0 0-0	4-6 2-5 1-0 0-4 0-2 0-1 1-2 0-3 2-3	10 7 1 4 2 1 3 3 5	2 1 0 1 2 2 1 1	2 0 1 2 4 1 5 2	1 0 2 1 2 0 0 1 1	1 1 0 0 0 0 0 0	1 0 2 0 2 1 4 1 0	14 4 22 11 10 9 12 4 6

FG% - Detroit Mercy, .412, Florida State, .571. 3FG% - Detroit Mercy, .364 Florida State, .071. FT% - Detroit Mercy, .538. Florida State, .731. Technical Fouls: Detroit Mercy - None. Florida State -- Terance Mann. Referees - Tim Nestor. Jeff Pon. Alfred Smith. Attendance: 4,962

Detroit Mercy	35	36	-	71
Florida State	48	52	-	100

GAME 5 - TEMPLE 89, FLORIDA STATE 86

BROOKLYN N.Y. – Quinton Rose scored 26 points, including two free throws with two seconds left and Temple rallied to defeat Florida State, 89-86, in the semifinals of the NIT Season Ti-Off. Shizz Alston Jr. added 22 points and Obi Enechionyia had 16 points and eight rebounds for the Owls. Dwayne Bacon had 22 points for the Seminoles. Jonathan Issac added 19 points. Xavier Rathan-Mayes had 11, and Terance Mann 10. Trailing by 12 with 9-26 left, Temple went on a 15-2 run to take a 73-72 lead. The stretch began when Alston made a 3. That was followed by Rose's putback, Enechionyia's lay-in, two made free throws by Alston, and consecutive three's from Alston and Damion Moore. The Owls were able to extend their advantage to 85-80 after Enechionyia's made 3 with 3:18 left. But Trent Forrest's lay-in with 77 seconds cut the deficit to one, 87-86. Florida State had a chance to win, but Issac air-balled a layup attempt with four seconds left. Rose's two free throws sealed the win.

Temple 89, Florida State 86 Barclays Center • Nov. 24, 2016

Temple Enechionyia Williams Williams Alston Dingle Rose Robbins Aflakpui Team	Min 40 12 12 38 26 32 6 18	FG 7-13 2-3 2-3 7-15 2-6 6-16 0-0 2-4	3FG 2-3 1-2 1-2 4-8 0-0 2-5 0-0 0-0	FT 0-0 0-0 0-0 4-4 1-2 12-15 0-1 3-5	O-D 4-4 0-2 0-2 1-5 3-3 0-0 4-1 3-1	Reb 8 2 2 2 6 6 0 5 4	F 0 4 4 3 4 1 0 4	A 1 1 1 4 1 4 0 0	T 1 1 1 0 3 4 0 2	B 6 1 0 0 0 1 1 1	\$ 0 0 2 3 0 0 0 0 0	Pts. 16 5 8 22 5 26 0 7
Totals	200	29-62		20-27	17-19		18	12	12		5	89
FI. State Isaac Ojo Bacon Mann Rathan-Mayes Cofer Walker Forrest Angola-Rodas Koumadje Smith Team Totals	22 6 18	FG 7-12 2-2 9-12 4-8 4-10 2-6 3-5 1-2 0-1 1-1 0-1	3FG 2-5 0-0 3-4 0-0 1-5 1-1 1-2 0-0 0-1 0-0 0-0	FT 3-4 2-2 1-3 2-2 2-3 0-0 0-0 2-4 0-0 0-0 12-18	O-D 1-6 2-2 0-2 1-4 1-0 1-1 0-1 0-0 0-0 0-1 4-1 11-19	Reb 7 4 2 5 1 2 2 1 0 0 1 5 30	F 0 1 3 5 3 1 2 2 2 1 2 2 2 2 1 2	A 3 1 1 3 6 0 1 0 1 0 1 17	T 0 1 2 0 1 2 0 4 1 0 2 13	B 2 1 0 1 0 0 0 1 0 0 0 5	\$ 1 0 2 1 0 0 0 0 0 0 5	Pts. 19 6 22 10 11 5 7 4 0 2 0 86

2016-17 BOX SCORES

FG% - Temple, .468, Florida State, .550. 3FG% - Temple, .524, Florida State, .444. FT% - Temple, .741. Florida State, .667. Technical Fouls: Temple - None. Florida State - None. Referees - Ed Corbet, Jeff Anderson, Bo Boroski. Attendance: 2,451

Temple 31 58 - 89 Florida State 41 45 - 86

GAME 6 - FLORIDA STATE 72. ILLINOIS 61

BROOKLYN, N.Y. – Dwayne Bacon scored 17 points to lead Florida State to a 72-61 win over Illinois in the third-place game of the NIT Season Tip-Off. Jonathan Isaac had 15 points and seven rebounds. CJ Walker finished with 13 and Xavier Rathan-Mayes had 10 for the Seminoles. Despite getting a game-high 18 points from Malcolm Hill, Illinois lost its third straight. Leron Black chipped in with 15 points, and Te-Jon Lucas had 10. Illinois cut its deficit to 55-50, but as soon as it looked as if the Illini were about to make a game of it. the Seminoles went on an 11-1 run to extend their lead to 66-51.

Florida State 72, Illinois 61 Barclays Center • Nov. 25, 2016

Fl. State	Min	FG	3FG	FT	O-D	Reb	F	Α	Т	В	S	Pts.
Isaac	24	6-7	3-4	0-0	0-7	7	2	1	4	1	0	15
Ojo	22	1-2	0-0	0-0	3-3	6	3	0	0	1	0	2
Bacon	21	6-13	3-5	2-5	1-1	2	0	1	1	0	0	17
Mann	18	0-2	0-0	1-2	0-2	2	2	2	0	0	0	1
Rathan-Mayes	26	3-8	0-2	4-6	0-0	0	3	2	1	0	0	10
Cofer	12	2-4	0-1	0-2	1-1	2	0	1	0	0	0	4
Walker	25	5-8	2-2	1-1	0-4	4	3	1	0	0	1	13
Forrest	26	2-5	0-0	3-3	2-3	5	1	2	1	1	4	7
Angola-Rodas		1-3	1-1	0-0	0-1	1	0	2	0	0	0	3
Koumadje	12	0-1	0-0	0-0	0-1	1	2	0	1	4	0	0
Smith	4	0-1	0-0	0-0	0-0	0	2	0	1	0	0	0
Team					2-1	3						
Totals	200	26-54	9-15	11-19	9-24	33	18	12	9	7	5	72
Illinois	Min	FG	3FG	FT	O-D	Reb	F	Α	т	В	s	Pts.
Illinois Finke	Min 21	FG 0-4	3FG 0-2	FT 2-2	O-D 4-2	Reb 6	F	A	T	B	S	Pts.
Finke												
	21	0-4	0-2	2-2	4-2	6	1	0	0	0	0	2
Finke Thorne, Jr.	21 13	0-4 2-4	0-2 0-0	2-2 0-0	4-2 1-3	6	1	0	0	0	0	2
Finke Thorne, Jr. Tate	21 13 14	0-4 2-4 0-1	0-2 0-0 0-1	2-2 0-0 0-0	4-2 1-3 0-0	6 4 0	1 0 3	0 0 2	0 0 2	0 0	0 0	2 4 0
Finke Thorne, Jr. Tate Abrahams	21 13 14 26	0-4 2-4 0-1 1-7	0-2 0-0 0-1 1-4	2-2 0-0 0-0 2-2	4-2 1-3 0-0 0-1	6 4 0 1	1 0 3 2	0 0 2 1	0 0 2 2	0 0 0	0 0 0	2 4 0 5
Finke Thorne, Jr. Tate Abrahams Hill	21 13 14 26 32 18	0-4 2-4 0-1 1-7 6-13	0-2 0-0 0-1 1-4 2-4	2-2 0-0 0-0 2-2 4-5	4-2 1-3 0-0 0-1 3-5	6 4 0 1 8	1 0 3 2 4	0 0 2 1	0 0 2 2 2	0 0 0 0 0	0 0 0 0 2	2 4 0 5 18
Finke Thorne, Jr. Tate Abrahams Hill Lucas	21 13 14 26 32 18	0-4 2-4 0-1 1-7 6-13 4-8	0-2 0-0 0-1 1-4 2-4 1-3	2-2 0-0 0-0 2-2 4-5 1-2	4-2 1-3 0-0 0-1 3-5 0-1	6 4 0 1 8 1	1 0 3 2 4 3	0 0 2 1 2 4	0 0 2 2 2 1	0 0 0 0 0	0 0 0 0 2	2 4 0 5 18 10
Finke Thorne, Jr. Tate Abrahams Hill Lucas Coleman-Lands	21 13 14 26 32 18 22	0-4 2-4 0-1 1-7 6-13 4-8 0-8	0-2 0-0 0-1 1-4 2-4 1-3 0-5	2-2 0-0 0-0 2-2 4-5 1-2 2-2	4-2 1-3 0-0 0-1 3-5 0-1 1-0	6 4 0 1 8 1	1 0 3 2 4 3 3	0 0 2 1 2 4 2	0 0 2 2 2 1 1	0 0 0 0 0 0 0	0 0 0 0 2 0	2 4 0 5 18 10 2
Finke Thorne, Jr. Tate Abrahams Hill Lucas Coleman-Lands Black	21 13 14 26 32 18 22 24	0-4 2-4 0-1 1-7 6-13 4-8 0-8 4-9	0-2 0-0 0-1 1-4 2-4 1-3 0-5 0-1	2-2 0-0 0-0 2-2 4-5 1-2 2-2 7-8	4-2 1-3 0-0 0-1 3-5 0-1 1-0 4-7	6 4 0 1 8 1 1	1 0 3 2 4 3 3 2	0 0 2 1 2 4 2	0 0 2 2 2 1 1	0 0 0 0 0 0 0	0 0 0 0 2 0 0	2 4 0 5 18 10 2 15
Finke Thorne, Jr. Tate Abrahams Hill Lucas Coleman-Lands Black Morgan	21 13 14 26 32 18 22 24 22	0-4 2-4 0-1 1-7 6-13 4-8 0-8 4-9 1-2	0-2 0-0 0-1 1-4 2-4 1-3 0-5 0-1 0-0	2-2 0-0 0-0 2-2 4-5 1-2 2-2 7-8 0-0	4-2 1-3 0-0 0-1 3-5 0-1 1-0 4-7 1-2	6 4 0 1 8 1 1 11 3	1 0 3 2 4 3 3 2 1	0 0 2 1 2 4 2 0	0 0 2 2 2 1 1 1	0 0 0 0 0 0 0 0	0 0 0 0 2 0 0 0	2 4 0 5 18 10 2 15 2

FG% - Florida State, 481, Illinois, .328. 3FG% - Florida State, .600, Illinois, 227. FT% - Florida State, .579. Illinois, .857. Technical Fouls: Florida State - None. Illinois - None. Referees - Jeff Anderson, Bria O'Connell, Bo Boroski, Attendance: 3,713

Florida State 30 42 - 72 Illinois 27 34 - 61

GAME 7 -- FLORIDA STATE 75. MINNESOTA 67

TALLAHASSEE, Fla. — Dwayne Bacon scored a game-high 18 points and Jonathan Isaac got his second double-double of the season (14 points, 13 rebounds) as the Seminoles defeated Minnesota 75-67 in the ACC/Big Ten Challenge. The Seminoles (6-1) shot just 34.6 percent from the field in the first half and trailed 33-31 at halfitime. They opened the second half by making six of their first eight as part of a 15-5 run over the first five minutes to give them the lead for good. Bacon, who scored 14 points in the second half, had seven points during the run. Later in the half he had a breakaway dunk off an Isaac block to put FSU up 52-39 with 12:44 remaining. The Seminoles would lead by as many as 19 (70-51) with 5:01 remaining before the Golden Gophers started to cut into the lead. Bacon has led Florida State in scoring in six of their seven games while Isaac has been the leading rebounder in the past four. Akeem Springs and Nate Mason led Minnesota with 11 points. The Gophers came into the game shooting 47 percent from the field but was a season-worst 19 of 59 (32.2 percent).

Florida State 75, Minnesota 67 Donald L. Tucker Center • Nov. 28, 2016

Minnesota	Min	FG	3FG	FT	O-D	Reb	F	Α	Т	В	S	Pts.
Murphy	24	0-6	0-1	5-6	1-5	6	4	3	3	2	0	5
Lynch	15	2-6	0-0	3-6	2-2	4	2	0	2	1	0	7
McBrayer	31	2-11	1-6	2-4	0-2	2	2	2	3	0	0	7
Mason	34	4-11	1-2	2-6	1-0	1	5	3	1	0	0	11
Coffey	18	3-10	0-3	1-1	2-0	2	4	0	1	0	1	7
Springs	24	4-7	3-5	0-0	1-1	2	3	0	1	0	1	11
Sharp	2	0-0	0-0	0-0	0-0	0	0	0	0	0	1	0
Konate	14	1-1	0-0	5-7	1-5	6	2	0	1	1	1	7
Curry	25	1-3	0-0	3-4	2-6	8	4	0	2	0	1	5
Cilbert	13	2-4	2-4	1-2	0-0	0	2	0	3	0	0	7
Team					4-0	4						
Totals	200	19-59	7-21	22-36	14-21	35	28	8	17	4	5	67

Fl. State	Min	FG	3FG	FT	O-D	Reb	F	Α	т	В	s	Pts
Isaac	32	5-10	0-3	4-6	3-10	13	2	1	3	2	2	14
Ojo	17	3-4	0-0	6-9	3-2	5	4	0	1	1	0	12
Bacon	33	6-11	2-4	4-6	2-3	5	1	2	2	0	0	18
Mann	28	1-4	0-1	2-2	0-5	5	3	1	2	0	2	4
Rathan-Mayes		3-7	0-2	1-2	0-3	3	3	1	2	0	0	7
Cofer	15	0-3	0-2	0-0	0-0	0	0	0	1	0	0	0
Walker	13	1-5	0-2	2-2	0-0	0	2	1	2	0	0	4
Forrest	13	0-3	0-1	5-6	1-2	3	3	2	0	0	0	5
Savov	1	0-1	0-1	0-0	0-0	0	0	0	0	0	0	0
Angola-Rodas		0-0	0-0	1-2	0-1	1	1	1	2	0	1	1
Koumadje	15	3-4	0-0	1-3	0-3	3	3	1	0	1	0	7
Smith	7	1-2	0-0	1-2	0-0	0	3	0	0	0	0	3
Team		. –			3-0	3	-	-	-	-	-	-
Totals	200	23-54	2-16	27-40	12-29	41	25	10	15	4	5	75

FG% - Minnesota, .322, Florida State, .426. 3FG% - Minnesota, .333, Florida State, .125. FT% - Minnesota, .611. Florida State, .675. Technical Fouls: Minnesota - Florida State - None. Referees - Les Jones, Ted Valentine. Lee Cassell. Attendance: 5.993

Minnesota 33 34 - 65 Florida State 31 44 - 75

GAME 8 -- FLORIDA STATE 67. GEORGE WASHINGTON 48

WASHINGTON, D.C. – Xavier Rathan-Mayes and CJ Walker both scored 11 points as Florida State used a suffocating defense to defeat short-handed George Washington 67-48 at the BB&T Classic. Dwayne Bacon added 10 points for the Seminoles. Florida State never trailed and while badgering George Washington with their size and length. The Seminoles forced the Colonials into 18 turnovers and held them to just .226 shooting from the field and to .174 from the 3-point line. Florida State forced George Washington to struggle in the first half as the Colonials shot just 20 percent from the field, committed 11 turnovers and trailed by a 35-19 deficit. Freshman Kevin Marfo led George Washington with a career-high 18 points. Florida State, which led by as many as 35, dominated inside with a 34-18 scoring advantage in the paint. The Seminoles' held the Colonials' leading scorer – forward Tyler Cavanaugh – to just eight points (10 points below his scoring average of 18.1 points per game).

Florida State 67, George Washington 48 Verizon Center • Dec. 4, 2016

FI. State	Min	FG	3FG	FT	O-D	Reb	F	Α	Т	В	S	Pts.
Cofer	14	1-5	0-0	0-0	0-4	4	0	0	0	0	0	2
Ojo	12	1-2	0-0	1-2	2-2	4	3	0	0	2	0	3
Bacon	22	4-11	0-4	2-3	2-4	6	0	0	1	0	0	10
Mann	31	3-8	0-1	0-0	1-3	4	2	3	3	0	2	6
Rathan-Mayes	22	4-8	3-5	0-0	0-6	6	1	5	2	0	2	11
Walker	18	4-7	1-3	2-2	1-0	1	1	1	2	0	3	11
Forrest	18	1-3	0-0	0-0	2-0	2	1	5	0	0	2	2
Savoy	12	2-5	2-4	0-0	0-1	1	2	1	2	0	0	6
Angola-Rodas	17	1-2	1-2	0-0	1-1	2	2	0	0	0	1	3
Koumadje	12	4-6	0-0	0-0	1-3	4	2	0	0	3	0	8
Smith	14	1-5	0-0	0-1	1-3	4	5	2	0	1	0	2
Allen	8	1-4	1-3	0-0	0-2	2	1	0	2	0	0	3
Team					1-1	2						
Totals	200	27-66	8-22	5-8	12-30	42	20	17	12	6	10	67
GW	Min	FG	3FG	FT	O-D	Reb	F	Α	Т	В	s	Pts.
GW Toro	Min 18	FG 0-6	3FG 0-2	FT 0-0	O-D 4-2	Reb 6	F 3	A 0	T 0	B	S	Pts.
Toro	18								0			
	18	0-6	0-2	0-0	4-2	6	3	0	0	0	0	0
Toro Cavanaugh	18 27	0-6 2-9	0-2 1-3	0-0 3-4	4-2 1-5	6 6 9 5	3	0	0 2 3 2	0	0	0
Toro Cavanaugh Smith	18 27 21	0-6 2-9 0-3	0-2 1-3 0-2	0-0 3-4 2-3	4-2 1-5 2-7	6 6 9 5	3 3 2	0 2 0	0 2 3 2 2	0 0 1	0 2 1	0 8 2 9
Toro Cavanaugh Smith Sina	18 27 21 27	0-6 2-9 0-3 2-9	0-2 1-3 0-2 2-4	0-0 3-4 2-3 3-4	4-2 1-5 2-7 2-3	6 6 9 5 2	3 3 2 0	0 2 0 2	0 2 3 2	0 0 1 0	0 2 1 0	0 8 2 9 2
Toro Cavanaugh Smith Sina Hart	18 27 21 27 20	0-6 2-9 0-3 2-9 1-6	0-2 1-3 0-2 2-4 0-3	0-0 3-4 2-3 3-4 0-0	4-2 1-5 2-7 2-3 1-1	6 6 9 5	3 3 2 0 1	0 2 0 2	0 2 3 2 2	0 0 1 0	0 2 1 0	0 8 2 9
Toro Cavanaugh Smith Sina Hart Bolden	18 27 21 27 20 13	0-6 2-9 0-3 2-9 1-6 1-7	0-2 1-3 0-2 2-4 0-3 0-4	0-0 3-4 2-3 3-4 0-0 0-0	4-2 1-5 2-7 2-3 1-1 1-1	6 6 9 5 2	3 3 2 0 1	0 2 0 2 0 2	0 2 3 2 2 2	0 0 1 0 0	0 2 1 0 0	0 8 2 9 2
Toro Cavanaugh Smith Sina Hart Bolden Williams	18 27 21 27 20 13	0-6 2-9 0-3 2-9 1-6 1-7 0-2	0-2 1-3 0-2 2-4 0-3 0-4 0-1	0-0 3-4 2-3 3-4 0-0 0-0 2-2	4-2 1-5 2-7 2-3 1-1 1-1	6 6 9 5 2 2 3 1	3 3 2 0 1 0	0 2 0 2 0 2 0 2	0 2 3 2 2 1 1 2	0 0 1 0 0 1	0 2 1 0 0 1	0 8 2 9 2 2
Toro Cavanaugh Smith Sina Hart Bolden Williams Mitola	18 27 21 27 20 13 10 6	0-6 2-9 0-3 2-9 1-6 1-7 0-2 0-3	0-2 1-3 0-2 2-4 0-3 0-4 0-1 0-1	0-0 3-4 2-3 3-4 0-0 0-0 2-2 0-0	4-2 1-5 2-7 2-3 1-1 1-1 1-2 0-1	6 6 9 5 2 2 3 1 1 2	3 3 2 0 1 0 1 1 1	0 2 0 2 0 2 0 2	0 2 3 2 2 2 1 1 2 0	0 0 1 0 0 1 1	0 2 1 0 0 1 0 0 1	0 8 2 9 2 2 2
Toro Cavanaugh Smith Sina Hart Bolden Williams Mitola Roland	18 27 21 27 20 13 10 6 13	0-6 2-9 0-3 2-9 1-6 1-7 0-2 0-3 2-6	0-2 1-3 0-2 2-4 0-3 0-4 0-1 0-1 1-4	0-0 3-4 2-3 3-4 0-0 0-0 2-2 0-0 0-0	4-2 1-5 2-7 2-3 1-1 1-1 1-2 0-1 1-0	6 6 9 5 2 2 3 1 1 2 9	3 3 2 0 1 0 1 1	0 2 0 2 0 2 0 2 0	0 2 3 2 2 2 1 1 2 0 2	0 0 1 0 0 1 1 0 0	0 2 1 0 0 1 0 0	0 8 2 9 2 2 2 2 0 5
Toro Cavanaugh Smith Sina Hart Bolden Williams Mitola Roland Goss	18 27 21 27 20 13 10 6 13 19	0-6 2-9 0-3 2-9 1-6 1-7 0-2 0-3 2-6 0-1	0-2 1-3 0-2 2-4 0-3 0-4 0-1 0-1 1-4 0-0	0-0 3-4 2-3 3-4 0-0 0-0 2-2 0-0 0-0	4-2 1-5 2-7 2-3 1-1 1-1 1-2 0-1 1-0 0-2	6 6 9 5 2 2 3 1 1 2	3 3 2 0 1 0 1 1 1	0 2 0 2 0 2 0 0 0 0	0 2 3 2 2 2 1 1 2 0	0 0 1 0 0 1 1 0 0 1	0 2 1 0 0 1 0 0 1	0 8 2 9 2 2 2 2 0 5
Toro Cavanaugh Smith Sina Hart Bolden Williams Mitola Roland Goss Marfo	18 27 21 27 20 13 10 6 13 19	0-6 2-9 0-3 2-9 1-6 1-7 0-2 0-3 2-6 0-1	0-2 1-3 0-2 2-4 0-3 0-4 0-1 0-1 1-4 0-0 0-0	0-0 3-4 2-3 3-4 0-0 0-0 2-2 0-0 0-0	4-2 1-5 2-7 2-3 1-1 1-1 1-2 0-1 1-0 0-2 7-2	6 6 9 5 2 2 3 1 1 2 9	3 3 2 0 1 0 1 1 1	0 2 0 2 0 2 0 0 0 0	0 2 3 2 2 2 1 1 2 0 2	0 0 1 0 0 1 1 0 0 1 0	0 2 1 0 0 1 0 0 1	0 8 2 9 2 2 2 2 0 5

FG% - Florida State, .409, George Washington, .226. 3FG% - Florida State, .364, George Washington, .174. FT% - Florida State, .625. George Washington, .667. Technical Fouls: Florida State -- None. George Washington - None. Referees - Doug Sirmons, Mike Eades, Roger Ayers. Attendance: 8,645

Florida State 35 32 - 67 George Washington 19 29 - 48

GAME 9 - FLORIDA STATE 98. SOUTHERN MISS 49

TALLAHASSEE, Fla. – Florida State sank 14 3-pointers in a 98-49 victory over Southern Mississippi. They came into the game 12th in the Atlantic Coast Conference in 3-point percentage at 32.9 percent but converted 48.3 percent from beyond the arc. PJ Savoy, who missed the first six games due to a turf toe injury, led the way with 27 points and was 7 of 10 from 3-point range. Eddie Davis III led the Golden Eagles (3-4) with 17 points and Cortez Edwards added 11. Southern Miss shot a season low 30.2 percent (19 of 63) from the field. The Seminoles continue to improve on defense. During its four-game winning streak they have held opponents to an average of

56.3 points while holding them to a combined 29.3 percent shooting from the field. Jarquez Smith became the 16th player in school history with 100 career blocks 51 seconds into the game. Smith blocked a 3-point attempt by Michael Ramsey, saved the ball from going out of bounds and then sank a 3-pointer on the ensuing trip down the floor for Florida State's first points. The 6-foot-9 senior forward, who made his first start in two years, had 14 points. two blocks and two steals.

Florida State 98, Southern Miss 49 Donald L. Tucker Center • Dec. 6, 2016

S. Miss.	Min	FG	3FG	FT	O-D	Reb	F	Α	Т	В	S	Pts
Watts	23	2-8	0-2	2-2	0-2	2	3	2	2	0	0	6
Davis	34	7-15	2-7	1-2	2-3	5	3	1	1	0	0	17
Ramey	20	1-6	0-5	0-0	0-0	0	3	0	1	0	0	2
Holland	18	1-5	0-1	0-1	3-0	3	3	1	1	0	0	2
Campbell	26	0-10	0-5	3-4	3-5	8	1	0	4	0	0	3
Edwards	31	5-12	1-5	0-0	1-1	2	0	4	4	0	0	11
Richardson	14	1-2	1-1	0-0	0-1	1	0	2	1	0	1	3
Thomas	9	2-3	1-2	0-0	0-0	0	1	0	1	0	0	5
Abdur-Rahim	11	0-2	0-0	0-0	1-0	1	1	2	2	0	1	0
Weatherspoon	14	0-0	0-0	0-0	2-2	4	0	0	3	0	0	0
Team					2-3	5						
Totals	200	19-63	5-28	6-9	14-17	31	15	12	20	0	2	49
Fl. State	Min	FG	3FG	FT	O-D	Reb	F	Α	Т	В	s	Pts
FI. State Smith	Min 20	FG 5-6	3FG 2-3	FT 2-2	O-D 0-1	Reb 1	F	A 1	T 3	B 2	S	Pts 14
Smith	20	5-6	2-3	2-2	0-1	1	1	1	3	2	2	14
Smith Ojo	20 17	5-6 1-1	2-3 0-0	2-2 0-0	0-1 1-5	1	1	1	3	2	2	14 2
Smith Ojo Bacon	20 17 24 19	5-6 1-1 5-12	2-3 0-0 1-5	2-2 0-0 2-2	0-1 1-5 1-4	1 6 5	1 4 1	1 0 2	3 0 1	2 2 0	2 0 1	14 2 13
Smith Ojo Bacon Mann	20 17 24 19	5-6 1-1 5-12 3-3	2-3 0-0 1-5 0-0	2-2 0-0 2-2 1-2	0-1 1-5 1-4 2-1	1 6 5 3	1 4 1 1	1 0 2 2	3 0 1	2 0 0	2 0 1 3	14 2 13 7
Smith Ojo Bacon Mann Rathan-Mayes	20 17 24 19	5-6 1-1 5-12 3-3 2-4	2-3 0-0 1-5 0-0 0-2	2-2 0-0 2-2 1-2 1-1	0-1 1-5 1-4 2-1 0-2	1 6 5 3 2	1 4 1 1 2	1 0 2 2 7	3 0 1 1 4	2 2 0 0 0	2 0 1 3 3	14 2 13 7 5
Smith Ojo Bacon Mann Rathan-Mayes Walker	20 17 24 19 19	5-6 1-1 5-12 3-3 2-4 4-6	2-3 0-0 1-5 0-0 0-2 1-1	2-2 0-0 2-2 1-2 1-1 0-0	0-1 1-5 1-4 2-1 0-2 0-3	1 6 5 3 2 3	1 4 1 1 2 2	1 0 2 2 7 5	3 0 1 1 4	2 2 0 0 0 0 0	2 0 1 3 3	14 2 13 7 5 9
Smith Ojo Bacon Mann Rathan-Mayes Walker Forrest	20 17 24 19 19 19 21	5-6 1-1 5-12 3-3 2-4 4-6 1-5	2-3 0-0 1-5 0-0 0-2 1-1 0-1	2-2 0-0 2-2 1-2 1-1 0-0 2-2	0-1 1-5 1-4 2-1 0-2 0-3 2-7	1 6 5 3 2 3	1 4 1 1 2 2	1 0 2 2 7 5	3 0 1 1 4 1 0 0 2	2 2 0 0 0 0 0 0	2 0 1 3 3 1 2	14 2 13 7 5 9 4
Smith Ojo Bacon Mann Rathan-Mayes Walker Forrest Savoy	20 17 24 19 19 19 21	5-6 1-1 5-12 3-3 2-4 4-6 1-5 8-11	2-3 0-0 1-5 0-0 0-2 1-1 0-1 7-10	2-2 0-0 2-2 1-2 1-1 0-0 2-2 4-4	0-1 1-5 1-4 2-1 0-2 0-3 2-7 0-0	1 6 5 3 2 3 9	1 4 1 1 2 2 1 0	1 0 2 2 7 5 1 0	3 0 1 1 4 1 0 0	2 2 0 0 0 0 0 0 0	2 0 1 3 3 1 2 0	14 2 13 7 5 9 4 27
Smith Ojo Bacon Mann Rathan-Mayes Walker Forrest Savoy Angola-Rodas	20 17 24 19 19 19 21 14 23	5-6 1-1 5-12 3-3 2-4 4-6 1-5 8-11 2-6	2-3 0-0 1-5 0-0 0-2 1-1 0-1 7-10 1-4	2-2 0-0 2-2 1-2 1-1 0-0 2-2 4-4 0-0	0-1 1-5 1-4 2-1 0-2 0-3 2-7 0-0 0-3	1 6 5 3 2 3 9 0 3	1 4 1 1 2 2 1 0 2	1 0 2 2 7 5 1 0 3	3 0 1 1 4 1 0 0 2	2 2 0 0 0 0 0 0 1	2 0 1 3 1 2 0 2	14 2 13 7 5 9 4 27 5
Smith Ojo Bacon Mann Rathan-Mayes Walker Forrest Savoy Angola-Rodas Koumadje	20 17 24 19 19 19 21 14 23 14	5-6 1-1 5-12 3-3 2-4 4-6 1-5 8-11 2-6 1-1	2-3 0-0 1-5 0-0 0-2 1-1 0-1 7-10 1-4 0-0	2-2 0-0 2-2 1-2 1-1 0-0 2-2 4-4 0-0 0-0	0-1 1-5 1-4 2-1 0-2 0-3 2-7 0-0 0-3 0-2	1 6 5 3 2 3 9 0 3 2	1 4 1 1 2 2 1 0 2 0	1 0 2 2 7 5 1 0 3	3 0 1 1 4 1 0 0 2	2 2 0 0 0 0 0 0 1 3	2 0 1 3 3 1 2 0 2	14 2 13 7 5 9 4 27 5 2

FG% - Southern Miss, .302, Florida State, .600. 3FG% - Southern Miss, .179, Florida State, .483. FT% - Southern Miss, .667. Florida State, .923. Technical Fouls: Southern Miss - None. Florida State - None. Referees - Ted Valentine, Patrick Adams, Tim Clougherty. Attendance: 5,116

Southern Miss 26 23 - 49 Florida State 48 50 - 98

GAME 10 -- FLORIDA STATE 118, NICHOLLS STATE 63

TALLAHASSEE, Fla. — Seven Seminoles scored in double figures in their 118-63 victory over Nicholls State — the most points scored in Leonard Hamilton's 15 seasons. The previous mark was 109 set in last year's opener against Nicholls State. The 55 point margin is the seventh largest in school history. Florida State has been locked in on offense the past two games, especially from the perimeter as they have made 31 3-pointers, including 17 against Nicholls. PJ Savoy led the Seminoles in scoring for the second straight game. The sophomore junior college transfer had 18 points with all of them coming on 3-pointers. He has made 13 in the past two games. Florida State also had 32 assists, which is tied for third in school history, with seven coming from Rathan-Mayes. Dwayne Bacon also scored 16 will be brighted throughout, scoring the game's first 14 points as it was 25 of 37 from the field in the first half and shot 62.5 percent (45 of 72 for the game). It was up by 29 by the time Nicholls State reached double figures with 6:51 remaining in the first half. The Seminoles would lead by as many as 57 late in the game. Jal'Dante Frye led Nicholls State (4-5) with 20 points.

Florida State 118, Nicholls State 63 Donald L. Tucker Center • Dec. 8, 2016

Nicholls	Min	FG	3FG	FT	O-D	Reb	F	Α	Т	В	s	Pts
Frye	36	5-15	1-4	9-11	3-2	5	1	2	4	1	0	20
Thomas	13	1-3	0-0	0-0	2-2	4	2	1	0	2	1	2
Powell	37	5-14	2-6	2-3	0-5	5	2	5	7	0	0	14
O'Neal	25	1-5	0-2	2-3	0-1	1	1	1	4	0	0	4
Bell	31	5-12	0-4	2-2	3-4	7	1	1	2	0	1	12
Young	2	0-0	0-0	0-0	0-0	0	0	0	0	0	0	0
Ward	20	3-6	0-0	2-3	3-0	3	1	0	1	2	0	8
Repichowski	26	1-6	1-6	0-0	0-1	1	1	0	2	0	1	3
Kamber	10	0-1	0-1	0-0	0-0	0	3	1	0	0	1	0
Team					3-1	4						
Totals	200	21-62	4-23	17-22	14-16	30	12	11	20	5	4	63
FI. State	Min	FG	3FG	FT	O-D	Reb	F	Α	Т	В	s	Pts
Smith	7	1-2	0-0	0-0	0-0	0	2	0	0	0	0	2
Ojo	16	5-5	0-0	0-0	1-1	2	3	0	2	3	0	10
Bacon	23	6-10	1-2	3-3	0-5	5	3	4	0	0	1	16
Mann	18	1-3	0-1	2-2	0-1	1	0	0	2	0	1	4
Rathan-Mayes	22	6-9	3-4	1-2	2-5	7	1	7	2	0	3	16
Walker	17	2-3	1-2	0-0	1-1	2	4	4	2	0	2	5
Forrest	18	6-7	1-1	0-0	2-4	6	1	6	2	0	2	13
Savoy	23	6-14	6-14	0-0	0-2	2	0	3	0	0	0	18
Angola-Rodas	19	4-6	2-3	4-4	0-2	2	1	5	0	1	1	14
Koumadie	20	4-6	0-0	1-1	2-3	5	4	0	1	3	0	9

2016-17 BOX SCORES

Allen 17 4-7 3-5 0-0 0-2 2 2 3 0 0 0 11 Team 24 6 Totals 200 45-72 17-32 11-12 10-30 40 21 32 11 7 10 118

FG% - Nicholls State, .339, Florida State, .625. 3FG% - Nicholls State, .174, Florida State, .531. FT% - Nicholls State, .773. Florida State, .917. Technical Fouls: Nicholls State - None. Florida State - None. Referees - Jamie Luckie, Brian O'Connell, Keith Kimble. Attendance: 4,807

Nicholls State 24 39 - 63 Florida State 61 57 - 118

GAME 11 -- FLORIDA STATE 83. FLORIDA 78

TALLAHASSEE, Fla. – Dwayne Bacon scored 24 points to lead Florida State to an 83-78 win over No. 21 Florida. It is the Seminoles' first victory over a ranked nonconference team at home since they beat the Gators on Dec. 7, 2008. Florida State led by 13 midway through the second half before the Gators started to slowly chip away. Florida used a 14-5 run to get within three, but could not get closer. Terance Mann had 16 points and 10 rebounds for his first double-double. Kasey Hill scored a career-high 21 points for Florida, and KeVaughn Allen added 15. The Seminoles have won three straight over the Gators for the first time in eight years. It is the fourth time in series history they have a three-game winning streak over the Gators.

Florida State 83, Florida 78 Donald L. Tucker Center • Dec. 11, 2016

Florida Robinson Leon Egbunu Hill Allen Hester Chiozza Hayes Barry Stone Team Totals	Min 16 21 27 36 20 2 22 13 26 17	FG 2-5 3-3 2-4 10-15 6-13 0-0 2-7 1-3 2-10 1-2 29-62	3FG 0-1 1-1 1-1 1-2 1-3 0-0 0-5 0-0 0-2 0-1	FT 4-5 0-2 3-5 0-0 2-2 2-4 2-2 0-0 16-25	O-D 2-3 0-1 0-5 0-3 0-0 0-0 1-2 3-4 0-2 1-2 2-2 9-24	Reb 5 1 5 3 0 0 3 7 2 3 4 33	F 5 1 1 2 4 0 2 3 3 2 1 24	A 0 1 0 3 0 4 0 1 0 9	T 0 0 1 5 1 0 0 0 9	B 0 0 1 0 0 0 0 0 1 0	\$ 1 1 0 2 0 0 1 0 0 0 5	Pts. 8 7 8 21 16 0 6 4 6 2 78
FI. State Isaac Ojo Bacon Mann Rathan-Mayes Cofer Walker Forest Savoy Angola-Rodas Koumadje Smith Team Totals	4 7 21 5	FG 1-4 1-4 9-18 6-10 3-6 0-0 0-3 3-5 1-3 2-4 0-0 1-2	3FG 1-3 0-0 0-4 0-0 1-2 0-0 0-1 0-0 1-3 1-2 0-0 0-0	FT 6-6 6 6-6 6-7 4-8 0-1 0-0 2-2 0-0 1-1 0-0 0-2 25-33	O-D 1-5 4-3 1-2 2-8 0-3 0-0 1-0 0-1 0-0 1-4 0-2 1-3 0-0 11-31	Reb 6 7 3 10 3 0 1 1 0 5 2 4 0 42	F 2 3 1 1 1 0 0 1 1 1 4 2 17	A 0 1 2 2 2 0 0 1 0 2 0 0 1 1 0 1 0	T 2 0 2 3 3 1 0 2 0 0 1 0 14	B 0 1 0 0 0 0 1 0 0 0 0 0 0 0 0 0 0 0 0	\$ 0 0 1 1 0 0 0 0 1 1 0 0 4	Pts. 9 8 24 16 7 0 0 8 3 6 0 2 83

FG% - Florida, .468, Florida State, .458. 3FG% - Florida, .250, Florida State, .267. FT% - Florida, .640. Florida State, .758. Technical Fouls: Florida - Head Coach (14:04 2nd). Florida State - None. Referees - Michael Stephens, Bill Covington, Jr., Keith Kimble. Attendance: 10,029

Florida 34 44 - 78 Florida State 36 47 - 83

GAME 12 - FLORIDA STATE 83, MANHATTAN 67

SUNRISE, Fla. – Dwayne Bacon scored 12 of his 16 points in the second half to help No. 23 Florida State pull away for its seventh consecutive victory, beating Manhattan 83-67 in the opening game at the Orange Bowl Classic. Bacon took only one shot in the first half but embraced coach Leonard Hamilton's advice to help the Seminoles pull away after halftime. The taller Seminoles dominated inside, scoring 46 points in the paint, drawing 31 fouls and building a 36-23 edge in rebounds. They switched to a zone after the Jaspers shot 57 percent to trail 46-41 at halftime. The Seminoles (11-1) are off to their best start in school history, and the winning streak is their longest since 2012. Xavier Rathan-Mayes had 10 points and five assists for Florida State. Zavier Turner had 18 points and five assists for Manhattan (3-8), which hasn't beaten a ranked team since 1995. Three Jaspers had three or more fouls by halftime, and four finished with four fouls each, but Manhattan's soutside shooting kept the score from being even more lopsided. The Jaspers went 9 for 24 on 3-pointers, and the Seminoles went 2 for 6.

Florida State 83, Manhattan 67 BB&T Center • Dec. 16, 2016

Manhattan	Min	FG	3FG	FT	O-D	Reb	F	Α	Τ	В	S	Pts
Waterman	25	5-8	2-4	0-1	3-1	4	3	0	2	0	0	12
Peart	15	0-1	0-0	0-2	0-0	0	4	0	0	0	0	0
Turner	30	4-10	2-4	8-8	0-2	2	3	5	4	0	3	18
Capuano	36	3-9	1-6	2-2	0-0	0	2	0	2	0	1	9
Usilo	9	0-3	0-0	0-0	1-0	1	4	0	0	0	1	0
Council	17	3-8	2-5	1-1	0-2	2	1	1	1	0	0	9
Wilson	4	0-0	0-0	0-0	0-0	0	1	0	2	0	2	0

Walker, Jr. Crawford Ismail Ehrnvall Team Totals	23 8 25 8 200	4-10 1-2 1-1 0-0 21-52	1-4 1-1 0-0 0-0 9-24	5-8 0-0 0-2 0-0 16-24	2-1 0-0 3-6 0-0 1-1 10-13	3 0 9 0 2 23	3 4 4 2 31	4 0 0 0 10	3 1 1 0 2 18	0 0 0 0	0 0 0 0	14 3 2 0
FI. State	Min	FG	3FG	FT	0-D	Reb	F	A	Ţ	В	S	Pts.
Isaac	26	2-3	0-1	5-5	2-7	9	4	0	4	2	4	9
Bacon	26	4-11	0-0	8-11	4-0	4	3	1	3	0	1	16
Ojo	9	3-3	0-0	1-2	1-0	1	2	0	1	1	0	7
Mann	26	4-5	0-0	1-2	1-4	5	2	3	2	0	1	9
Rathan-Mayes	31	3-6	1-2	3-6	0-4	4	3	5	3	0	0	10
Cofer	16	2-3	0-0	5-6	1-0	1	1	0	0	0	0	9
Forrest	22	4-5	0-0	2-4	1-2	3	2	3	0	1	3	10
Savoy	13	1-4	1-3	2-4	0-	1	3	0	0	0	0	5
Angola-Rodas	13	3-5	0-0	0-0	1-1	2	2	2	1	0	1	6
Koumadje	8	1-2	0-0	0-0	0-3	3	2	0	1	0	0	2
Smith	10	0-1	0-0	0-0	0-2	2	1	0	1	2	1	0
Team				0 0	1-1	2		•		-	•	•
Totals	200	27-48	2-6	27-40	12-25	37	25	14	16	6	11	83
101015	200	21-40	2-0	21740	12-23	31	23	.4	.0	U	• • •	03

FG% - Manhattan, .404, Florida State, .563. 3FG% - Manhattan, .375, Florida State, .533. FT% - Manhattan, .667. Florida State, .675. Technical Fouls: Manhattan -- Aaron Walker, Jr. Florida State -- Dwayne Bacon. Referees - Jamie Luckie, Bert Smith, Lee Cassell. Attendance: 7,182

Manhattan 41 26 - 67 Florida State 46 37 - 83

GAME 13 -- FLORIDA STATE 76, SAMFORD 68

TALLAHASSEE, Fla. — The 21st-ranked Seminoles got a career-high 19 points from Terance Mann as they took control in the second half for a 76-68 victory over Samford. Florida State has won eight straight and is 12-1 for only the third time, matching the 1988-89 and 2008-09 squads. Mann, whose previous career high was 18 last season against Georgia Tech, is on a roll. The 6-foot-6 sophomore guard is averaging 14-7 points and 6.7 rebounds in his past three games along with going 17 of 23 from the field. Samford led for most of the final five minutes of the first half before Florida State scored the final five points to go up 31-27. Xavier Rathan-Mayes, who scored 15 points, had the key shot with a 3-pointer at the buzzer that bounced in off the rim. The Seminoles scored the first six points to start the second half, pushing the lead to double figures. Florida State led by 17 with 6:12 remaining after a 12-2 run. Christen Cunningham led the Bulldogs (7-4) with 16 points while Demetrius Denzel-Dyson added 14.

Florida State 76, Samford 68 Donald L. Tucker Center • Dec. 19, 2016

Samford	Min	FG	3FG	FT	O-D	Reb	F	Α	Τ	В	S	Pts.
Thompson	27	5-11	3-9	0-0	0-6	6	2	0	1	0	0	13
Walker	34	2-4	0-0	0-0	2-6	8	2	1	1	1	0	4
Cunningham	34	7-15	2-6	0-0	0-1	1	0	3	3	0	0	16
Chambers	21	3-5	3-5	0-0	0-1	1	1	0	1	0	0	9
Denzel-Dyson	32	5-11	0-2	4-4	1-3	4	3	0	5	0	0	14
Sharkey	25	2-8	1-3	5-6	1-2	3	4	7	1	0	3	10
Hopkins	8	0-1	0-0	0-0	0-0	0	1	0	0	0	0	0
Brutus	13	0-1	0-0	2-2	1-4	5	2	1	1	0	0	2
Peters	6	0-0	0-0	0-0	0-0	0	4	0	1	0	0	0
Team					0-2	2						
Totals	200	24-56	9-25	11-12	5-25	30	19	12	14	1	3	68
Fl. State	Min	FG	3FG	FT	O-D	Reb	F	Α	т	В	s	Pts.
										_		
Isaac	22	2-6	0-3	1-2	2-2	4	3	0	2	1	0	5
	22 14	2-6 1-2	0-3 0-0	1-2 0-0	2-2 3-0		3		2	1	0	5
Ojo	14	1-2	0-0	0-0	3-0	4 3 6	3 2 0	0 0 2			-	5 2 14
						3	2	0	1	1	0	2
Ojo Bacon Mann	14 29 25	1-2 4-15	0-0 1-5	0-0 5-6	3-0 0-6	3	2	0	1	1	0	2 14
Ojo Bacon	14 29 25	1-2 4-15 7-8	0-0 1-5 0-0	0-0 5-6 5-6	3-0 0-6 1-4	3 6 5	2 0 1	0 2 1	1 2 0	1 0 0	0 1 1	2 14 19
Ojo Bacon Mann Rathan-Mayes	14 29 25 31	1-2 4-15 7-8 6-10	0-0 1-5 0-0 3-6	0-0 5-6 5-6 0-0	3-0 0-6 1-4 0-4	3 6 5 4	2 0 1	0 2 1 5	1 2 0 2	1 0 0	0 1 1 0	2 14 19 15
Ojo Bacon Mann Rathan-Mayes Cofer Forrest	14 29 25 31 22	1-2 4-15 7-8 6-10 0-2	0-0 1-5 0-0 3-6 0-0	0-0 5-6 5-6 0-0 1-2	3-0 0-6 1-4 0-4 3-2	3 6 5 4 5	2 0 1 1	0 2 1 5	1 2 0 2 0	1 0 0 0 0 0	0 1 1 0 1	2 14 19 15 1
Ojo Bacon Mann Rathan-Mayes Cofer Forrest Savoy	14 29 25 31 22 19	1-2 4-15 7-8 6-10 0-2 3-4	0-0 1-5 0-0 3-6 0-0 0-1	0-0 5-6 5-6 0-0 1-2 2-2	3-0 0-6 1-4 0-4 3-2 0-4	3 6 5 4 5 4	2 0 1 1 1 2	0 2 1 5 0	1 2 0 2 0 3	1 0 0 0 0 0 0	0 1 1 0 1	2 14 19 15 1 8
Ojo Bacon Mann Rathan-Mayes Cofer Forrest Savoy Angola-Rodas	14 29 25 31 22 19	1-2 4-15 7-8 6-10 0-2 3-4 0-5	0-0 1-5 0-0 3-6 0-0 0-1 0-4	0-0 5-6 5-6 0-0 1-2 2-2 1-2	3-0 0-6 1-4 0-4 3-2 0-4 0-0	3 6 5 4 5 4	2 0 1 1 1 2 0	0 2 1 5 0 1	1 2 0 2 0 3 1	1 0 0 0 0 0 0 0	0 1 1 0 1 1 0	2 14 19 15 1 8 1
Ojo Bacon Mann Rathan-Mayes Cofer Forrest Savoy	14 29 25 31 22 19 7	1-2 4-15 7-8 6-10 0-2 3-4 0-5 3-5	0-0 1-5 0-0 3-6 0-0 0-1 0-4 1-1	0-0 5-6 5-6 0-0 1-2 2-2 1-2 0-0	3-0 0-6 1-4 0-4 3-2 0-4 0-0 0-0	3 6 5 4 5 4 0	2 0 1 1 1 2 0 1	0 2 1 5 0 1 1	1 2 0 2 0 3 1	1 0 0 0 0 0 0 0 0	0 1 1 0 1 1 0 0	2 14 19 15 1 8 1 7
Ojo Bacon Mann Rathan-Mayes Cofer Forrest Savoy Angola-Rodas Koumadje	14 29 25 31 22 19 7 10	1-2 4-15 7-8 6-10 0-2 3-4 0-5 3-5 0-2	0-0 1-5 0-0 3-6 0-0 0-1 0-4 1-1 0-0	0-0 5-6 5-6 0-0 1-2 2-2 1-2 0-0 1-2	3-0 0-6 1-4 0-4 3-2 0-4 0-0 0-0 1-2	3 6 5 4 5 4 0 0 3	2 0 1 1 1 2 0 1 0	0 2 1 5 0 1 1 1	1 2 0 2 0 3 1 0 0	1 0 0 0 0 0 0 0	0 1 1 0 1 1 0 0 0	2 14 19 15 1 8 1 7
Ojo Bacon Mann Rathan-Mayes Cofer Forrest Savoy Angola-Rodas Koumadje Smith	14 29 25 31 22 19 7 10 6	1-2 4-15 7-8 6-10 0-2 3-4 0-5 3-5 0-2 0-3	0-0 1-5 0-0 3-6 0-0 0-1 0-4 1-1 0-0 0-0	0-0 5-6 5-6 0-0 1-2 2-2 1-2 0-0 1-2 0-0	3-0 0-6 1-4 0-4 3-2 0-4 0-0 0-0 1-2 0-1	3 6 5 4 5 4 0 0 3 1	2 0 1 1 1 2 0 1 0 2	0 2 1 5 0 1 1 1 0 0	1 2 0 2 0 3 1 0 0	1 0 0 0 0 0 0 0 1 0	0 1 1 0 1 1 0 0 0	2 14 19 15 1 8 1 7

FG% - Samford, .429, Florida State, .422. 3FG% - Samford, .360, Florida State, .273. FT% - Samford, .917. Florida State, .727. Technical Fouls: Samford - None. Florida State - None. Referees - Mike Eades, Ted Valentine. Tim Comer. Attendance: .405

Samford 27 41 - 68 Florida State 31 45 - 76

GAME 14 - FLORIDA STATE 88, WAKE FOREST 72

TALLAHASSEE, Fla. — Florida State went on a run of 17 straight points over a four-minute span in the second half as they posted an 88-72 victory over Wake Forest. Dwayne Bacon and Xavier Rathan-Mayes each scored 23 points and led the Seminoles during the decisive run as Bacon had seven points and Rathan-Mayes five. Florida State trailed 66-61 before making

seven straight shots from the field and forcing Wake to commit four turnovers as it took a 78-66 lead with 4:50 remaining. Jonathan Isaac added 13 points and CJ Walker had 12 for Florida State which has won nine straight for the first time since 2003-04 and is off to its best start since going 16-1 in 1988-89. The Demon Deacons were looking for their first road win in a conference opener since 2006-07 but couldn't contend with Florida State's size. Center Doral Moore suffered a leg injury 2 minutes into the game and did not return and leading scorer John Collins was held to two points. Keyshawn Woods and Bryant Crawford led Wake with 16 opints each.

Florida State 88, Wake Forest 72 Donald L. Tucker Center • Dec. 28, 2016

Wake Collins Arians Mitoglou Woods Crawford Childress Moore Wilbekin McClinton Japhet-Mathias Team	Min 18 27 29 28 31 17 2 24 13	FG 1-3 4-5 2-6 7-13 5-15 2-4 0-1 3-8 2-3 0-2	3FG 0-0 3-4 0-1 1-2 2-7 1-2 0-0 3-5 0-0 0-0	FT 0-0 0-0 1-2 1-3 4-4 3-5 0-0 1-2 0-0 0-0	O-D 0-3 1-0 3-4 2-4 0-4 0-0 0-1 1-0 1-1 1-4	Reb 3 1 7 6 4 0 1 1 1 2 5	F 4 2 0 2 4 0 2 1 5	A 0 0 3 4 3 0 1 0 0	T 2 0 1 0 7 3 0 2 0 1	B 0 0 1 0 0 0 1 0 0 0 0	\$ 0 1 1 0 4 0 0 1 1 0	Pts. 2 11 5 16 16 8 0 10 4 0
Totals	200	26-60	10-21	10-16	9-22	31	20	14	16	2	8	72
FI. State Isaac Ojo Bacon Mann Rathan-Mayes Cofer Walker Forrest Savoy Angola-Rodas Koumadje Smith Totals	13 13 14 4	FG 4-11 0-0 8-15 2-4 7-10 0-0 4-8 0-0 0-1 1-2 1-1 1-3	3FG 2-6 0-0 1-5 0-1 2-5 0-0 3-6 0-0 0-1 1-1 0-0 0-0	FT 2-2 2-2 6-7 0-0 7-10 0-0 2-2 3-4 0-0 1-2 0-2 0-0	O-D 2-7 2-1 0-3 1-1 1-6 0-1 2-0 0-3 0-0 0-1 0-1 0-2 0-1 8-27	Reb 9 3 3 2 7 1 2 3 0 1 1 2 1 35	F 1 2 2 2 1 1 1 1 0 2 1 3 17	A 2 0 1 2 2 0 1 1 0 0 1 1 1	T 2 0 1 3 1 1 0 0 1 1 13	B 2 0 0 0 0 0 0 1 1	\$ 2 0 2 2 3 0 0 2 0 0 0 0 11	Pts. 12 2 23 4 23 0 13 3 0 4 2 2 2 88

FG% - Wake Forest, 433, Florida State, 509. 3FG% - Wake Forest, 476, Florida State, 360. FT% - Wake Forest, 625, Florida State, 742. Technical Fouls: Wake Forest - None Florida State - Xavier Rathan-Mayes. Referees - Jamie Luckie, Brian Dorsey, Joe DeRosa. Attendance: 8,873

 Wake Forest
 40
 32
 72

 Florida State
 39
 49
 88

GAME 15 -- FLORIDA STATE 60. VIRGINIA 58

CHARLOTTESVILLE, Va. – Dwayne Bacon hit the game-winning 3-pointer with 2 seconds left as the Seminoles handed the 12th-ranked Cavaliers just their second loss in their last 37 ACC home games, 60-58. His game-winner, giving him 26 of his career-high 29 points after halftime, was a step-back with Virginia defender Issaiah Wilkins in his face. Bacon scored the last seven points during a 9-0 run for the Seminoles (14-1, 2-0 Atlantic Coast Conference) that turned a 51-49 deficit into a 56-51 lead, and then was the obvious choice to try and answer after Guy got free in the right corner, giving Virginia a 58-57 lead. "We went to him repeatedly and he pulled us out." Seminoles coach Leonard Hamilton said. Guy scored 14 points and three others had 10 for Virginia. Xavier Rathan-Mayes added 10 points for the Seminoles. The Seminoles won their 10th straight as they began a stretch of six consecutive games against teams in the Top 25, or likely to be there. Virginia's London Perrantes tried a half-court heave at the buzzer, and it was on line, but came up well short.

Florida State 60, Virginia 58

John Paul Jones Arena • Dec. 31, 2016												
FI. State	Min	FG	3FG	FT	O-D	Reb	F	Α	Т	В	s	Pts.
Isaac	28	1-6	0-1	3-5	3-6	9	1	0	1	2	0	5
Ojo	17	0-4	0-0	0-0	2-4	6	0	0	2	0	0	0
Bacon	28	11-18	6-9	1-4	1-0	1	1	0	1	0	2	29
Mann	24	2-4	0-0	2-6	0-3	3	4	2	2	0	1	6
Rathan-Mayes	3 27	2-5	1-2	5-6	0-4	4	4	3	0	0	0	10
Cofer	12	2-4	1-2	0-0	1-3	4	0	0	0	0	0	5
Walker	9	1-2	0-0	0-0	0-0	0	0	1	1	0	1	2
Forrest	22	0-3	0-0	0-0	1-1	2	1	2	1	0	2	0
Angola-Rodas	10	0-1	0-1	0-0	0-0	0	1	0	0	0	0	0
Koumadje	8	0-0	0-0	0-0	0-0	0	2	0	1	0	0	0
Smith	15	1-2	0-0	1-3	2-1	3	1	0	2	1	0	3
Team					2-1	3			1			
Totals	200	20-49	8-15	12-24	12-23	35	15	8	12	3	6	60
Virginia	Min	FG	3FG	FT	O-D	Reb	F	Α	Т	В	s	Pts.
Wilkins	29	2-2	1-1	0-0	1-3	4	3	0	1	3	1	5
Salt	22	0-2	0-0	0-1	2-5	7	3	0	0	1	0	0
Hall	29	4-9	0-0	2-2	1-4	5	2	0	0	0	0	10
Perrantes	33	4-9	2-3	0-0	0-1	1	1	4	4	0	0	10
Thompson	12	1-4	0-2	0-0	0-0	0	2	1	2	0	1	2
Shayok	15	4-8	2-2	0-0	0-1	1	0	1	2	1	1	10
Guy	23	5-12	4-7	0-0	0-3	3	1	0	1	0	0	14

2016-17 BOX SCORES

Diakite 18 2-3 0-1 1-2 1-2 2 0 0 1 Ω 0-0 0-0 Reuter Team 1-5 200 23-51 9-16 3-5 6-28 34 18 8 13 6 3 58 Totals

FG% - Florida State, .408, Virginia, .451, 3FG% - Florida State, .533, Virginia, .563. FT% - Florida State, .500. Virginia, .600. Technical Fouls: Florida State -- None. Virginia - None. Referees - Les Jones. Ron Groover. Lee Cassell. Attendance: 14.623

Virginia 30 28 58

GAME 16 - FLORIDA STATE 93. VIRGINIA TECH 78

TALLAHASSEE, Fla. -- The 12th-ranked Seminoles defeated No. 21 Virginia Tech 93-78 for their school-record tving 11th straight win. It marks the first time since joining the ACC in 1991 that they have won their first three conference game. Starters Terance Mann (22 points) and Dwavne Bacon (17 points) led the Seminoles in scoring, it was the bench that came up big. The Seminoles' bench outscored the Hokies' reserves 35-6 with six players seeing seven minutes or more of action. Jarquez Smith led the way 12 points and PJ Savoy added 11, including three 3-pointers. The Seminoles also wore the Hokies down with 33 points off their transition game. Virginia Tech coach Buzz Williams called three timeouts during the first half to try and give his team, which doesn't have much depth to begin with, a chance to stay in the game but to no avail. Chris Clarke led the Hokies (12-3, 1-2) with 22 points while Zach LeDay and Ahmed Hill added 19 apiece

Florida State 93, Virginia Tech 78 Donald L. Tucker Center • Jan. 7, 2017

Va. Tech Clarke LeDay Robinson Bibbs Hill Sy Galloway Outlaw Team	Min 39 32 24 38 37 8 1 21	FG 7-15 8-11 3-8 2-9 5-10 1-3 0-0 2-6	3FG 0-0 0-1 1-3 0-3 3-5 0-0 0-0 0-3	FT 8-11 3-3 4-6 0-0 3-6 0-0 0-0 0-0	O-D 3-5 4-3 2-2 0-2 1-5 2-0 0-0 0-3 1-1	Reb 8 7 4 2 6 2 0 3 2	F 5 4 4 4 2 1	A 1 1 4 1 0 0 0	T 2 2 5 3 3 0 0 1	B 0 1 0 0 1 1 1 1	S 2 1 1 1 0 0 1 1	Pts. 22 19 11 4 16 2 0 4
Totals	200	28-62	4-15	18-26	13-21	34	25	7	16	4	7	78
FI. State Isaac Ojo Bacon Mann Rathan-Mayes		FG 4-7 1-2 6-16 7-11 1-4	3FG 0-1 0-0 0-3 2-2 0-1	FT 5-6 0-0 5-5 6-8 2-4	O-D 2-6 1-0 3-3 3-6 0-1	Reb 8 1 6 9	F 2 1 3 2 3	A 2 0 1 1 8	T 1 1 4 1 1 1 1	B 1 0 1 0 1	S 1 1 2 1 0	Pts. 13 2 17 22 4
Cofer Walker Forrest Savoy Angola-Rodas Koumadje Smith Allen Team	12 13 18 7 12 3 16 1	0-0 2-4 0-4 4-7 1-1 1-1 4-6 0-0	0-0 1-3 0-0 3-6 0-0 0-0 1-1 0-0	0-0 2-2 0-0 0-1 1-2 0-0 3-4 0-0	0-1 1-1 0-1 0-0 2-2 0-0 2-2 0-0 0-2	1 2 1 0 4 0 4 0 2	2 2 0 1 1 1 0	0 0 2 0 3 0 0	1 0 2 0 0 1 0 0	0 0 0 0 1 2	0 1 2 0 0 2 0 1	0 7 0 11 3 2 12 0
Totals	200	31-63	7-17	24-32	14-25	39	20	17	13	6	11	93

FG% - Virginia Tech. .452, Florida State. .492, 3FG% - Virginia Tech. .267. Florida State, .412. FT% - Virginia Tech, .692. Florida State, .750. Technical Fouls: Virginia Tech -- None, Florida State -- None, Referees - Tim Comer, James Breeding, Sean Hull. Attendance: 9,149

Virginia Tech 78 Florida State 48 45 93

GAME 17 - FLORIDA STATE 88. DUKE 72

TALLAHASSEE, Fla. -- Xavier Rathan-Mayes scored 18 of his 21 points in the second half, helping the No. 9 ranked Seminoles pull away from the No. 7 Blue Devils for an 88-72 win. Playing its first regular-season game as a ton-10 team since 1993. Florida State rolled to its school-record 12th straight victory, breaking a mark that had stood since 1970. The Seminoles also improved to 4-0 in the Atlantic Coast Conference for the first time. Florida State's reserves outscored their counterparts 21-4, but the biggest difference was points in the paint. With Blue Devils forward Amile Jefferson sidelined by a bone bruise in his right foot, the Seminoles enjoyed a 56-28 scoring advantage inside. When Duke started putting more pressure on Dwayne Bacon (13 points) and Terance Mann (13 points) in the second half, it created more space for Rathan-Mayes, who was 7-for-13 from the floor for the game. The Blue Devils took a 50-48 lead on a Luke Kennard jumper before the Seminoles grabbed control with a 16-4 run over a five-minute span of the second half. All but two of the points came in the paint.

Florida State 88, Duke 72 Donald L. Tucker Center • Jan. 10, 2017

Duke	Min	FG	3FG	FT	O-D	Reb	F	Α	Т	В	S	Pts.
Tatum	38	7-17	3-6	4-5	0-4	4	2	0	4	0	1	21
Giles	10	2-3	0-0	1-2	0-2	2	3	0	2	0	0	5
Allen	26	2-6	0-3	5-7	0-3	3	3	5	3	0	0	9

Kennard	40	8-15	2-6	5-6	2-1	3	1	2	2	U	1	23
Jones	36	4-8	2-5	0-0	1-2	3	4	2	2	0	2	10
Jeter	25	0-2	0-0	1-2	4-2	6	3	0	1	2	1	1
Jackson	21	0-5	0-4	3-4	3-3	6	4	1	1	0	0	3
Bolden	4	0-0	0-0	0-0	0-0	0	1	0	1	0	0	0
Team					0-3	3						
Totals	200	23-56	7-24	19-26	10-20	30	21	10	16	2	5	72
Fl. State	Min	FG	3FG	FT	O-D	Reb	F	Α	Т	В	s	Pts.
Isaac	20	4-7	0-1	3-4	1-4	5	2	1	1	1	2	11
Ojo	13	4-5	0-0	1-1	1-0	1	3	0	0	0	0	9
Bacon	33	6-15	1-2	0-0	3-3	6	3	5	7	0	2	13
Mann	26	6-7	0-0	1-2	5-2	7	3	1	2	0	1	13
Rathan-Mayes	28	7-13	2-4	5-7	2-0	2	2	3	1	0	0	21
Cofer	11	1-4	0-0	0-0	0-0	0	1	0	1	0	0	2
Walker	10	0-0	0-0	2-4	0-1	1	3	1	0	0	0	2
Forrest	10	1-1	0-0	1-2	0-0	0	1	1	1	0	0	3
Savoy	9	2-4	2-4	0-0	0-2	2	0	0	0	0	0	6
Angola-Rodas	13	0-2	0-1	0-0	0-3	3	0	2	1	0	0	0
	5	0-1	0-0	0-0	0-0	0	0	0	0	0	0	0
Smith	22	4-7	0-2	0-0	1-4	5	3	1	0	3	1	8
Team					1-5	6						
Totals	200	35-66	5-14	13-20	14-24	38	21	15	14	4	6	88
	Jones Jeter Jackson Bolden Team Totals Totals Isaac Ojo Bacon Mann Rathan-Mayes Cofer Forrest Savoy Angola-Rodas Koumadje Smith Team	Jones 36 Jeter 25 Jackson 21 Bolden 21 Bolden 4 Team Totals 200 Fl. State Min Isaac 20 Ojo 13 Bacon 33 Mann 26 Rathan-Mayes 28 Cofer 11 Walker 10 Forrest 10 Forrest 10 Savoy 9 Angola-Rodas 13 Koumadje 5 Smith 22 Team	Jones 36 4-8 Jeter 25 0-2 Jackson 21 0-5 Bolden 4 0-0 Team Totals 200 23-56 Fl. State Min FG Isaac 20 4-7 Ojo 13 4-5 Bacon 33 4-5 Bacon 33 6-15 Mann 26 6-7 Rathan-Mayes 28 7-13 Cofer 11 1-4 Walker 10 0-0 Forrest 10 1-1 Savoy 9 2-4 Angola-Rodas 13 0-2 Koumadje 5 0-1 Smith 22 4-7 Team	Jones 36 4-8 2-5 Jeter 25 0-2 0-0 Jackson 21 0-5 0-4 Bolden 4 0-0 0-0 Team Totals 200 23-56 7-24 FI. State Min FG 3FG Isaac 20 4-7 0-1 Ojo 13 4-5 0-0 Bacon 33 6-15 1-2 Mann 26 6-7 0-0 Rathan-Mayes 28 7-13 2-4 Cofer 11 1-4 0-0 Savoy 9 2-4 2-4 Angola-Rodas 13 0-2 0-1 Koumadje 5 0-1 0-0 Smith 22 4-7 0-2 Team	Jones 36 4-8 2-5 0-0 Jeter 25 0-2 0-0 1-2 Jackson 12 0-5 0-4 3-4 Bolden 4 0-0 0-0 0-0 Totals 200 23-56 7-24 19-26 FI. State Min FG 3FG FT Isaac 20 4-7 0-1 3-4 Ojo 13 4-5 0-0 1-1 Bacon 33 6-15 1-2 0-0 Mann 26 6-7 0-0 1-2 2-0 Mann 26 6-7 0-0 1-2 0-0 Walker 11 -0 0-0 0-0 2-4 Forrest 10 0-0 0-0 2-4 2-4 0-0 Mogola-Rodas 13 0-2 0-1 0-0 0-0 2-4 Smith 22 4-7 0-2 0-0 0-	Jones 36 4-8 2-5 0-0 1-2 Jeter 25 0-2 0-0 1-2 4-2 Jeter 25 0-2 0-0 1-2 4-2 Jackson 21 0-5 0-4 3-4 3-3 Bolden 4 0-0 0-0 0-0 0-0 Team Totals 200 23-56 7-24 19-26 10-20 FI. State Min FG 3FG FT 0-D Isaac 20 4-7 0-1 3-4 1-4 Ojo 13 4-5 0-0 1-1 1-0 Bacon 33 6-15 1-2 0-0 3-3 Mann 26 6-7 0-0 1-2 5-2 Rathan-Mayes 28 7-13 2-4 5-7 2-0 Cofer 11 4-0-0 0-0 0-0 0-0 Malker 10 0-0 0-0 2-4 0-1 Forrest 10 1-1 0-0 1-2 0-0 Savoy 9 1-4 2-4 0-0 0-2 Angola-Rodas 13 0-2 0-1 0-0 0-3 Koumadje 5 0-1 0-0 0-0 0-0 Smith 22 4-7 0-2 0-0 1-4 Team	Jones 36 4-8 2-5 0-0 1-2 3 Jeter 25 0-2 0-0 1-2 4-2 6 Bolden 4 0-0 0-0 0-0 0-0 Team 3-3 7 Totals 200 23-56 7-24 19-26 10-20 30 Fl. State Min FG 3FG FT 0-D Reb Bacon 33 6-15 1-2 0-0 3-3 6 Bacon 33 6-15 1-2 0-0 3-3 6 Bacon 35 6-7 0-1 1-0 1 Bacon 36 6-7 0-0 1-2 5-2 7 Rathan-Mayes 28 7-13 2-4 5-7 2-0 2 Cofer 11 1-4 0-0 0-0 0-0 Walker 10 0-0 0-0 0-0 0-0 Savoy 9 2-4 2-4 0-0 0-2 Angola-Rodas 13 0-2 0-1 0-0 0-3 3 Koumadje 5 0-1 0-0 0-0 0-0 Smith 22 4-7 0-2 0-0 1-4 5 Feam	Jones 36 4-8 2-5 0-0 1-2 3 4 Jeter 25 0-2 0-0 1-2 4-2 6 3 Jackson 21 0-5 0-4 3-4 3-3 6 4 Bolden 4 0-0 0-0 0-0 0-0 0 1 Team Totals 200 23-56 7-24 19-26 10-20 30 21 Fl. State Min FG 3FG FT 0-D Reb F Isaac 20 4-7 0-1 3-4 1-4 5 2 Cjo 13 4-5 0-0 1-1 1-0 1 3 Bacon 33 6-15 1-2 0-0 3-3 6 3 Mann 26 6-7 0-0 1-2 5-2 7 3 Rathan-Mayes 28 7-13 2-4 5-7 2-0 2 2 Cofer 11 1-4 0-0 0-0 0-0 0 Walker 10 0-0 0-0 0-0 0 1 Savoy 9 2-4 2-4 0-0 0-2 2 Angola-Rodas 13 0-2 0-1 0-0 0-3 3 0 Koumadje 5 0-1 0-0 0-0 0-0 0 Smith 22 4-7 0-2 0-1 1-4 5 3 Team Team 1-5 6	Jones 36 4-8 2-5 0-0 1-2 3 4 2 Jeter 25 0-2 0-0 1-2 4-2 6 3 0 Jackson 21 0-5 0-4 3-4 3-3 6 4 Bolden 4 0-0 0-0 0-0 0-0 0 1 0 Team Totals 200 23-56 7-24 19-26 10-20 30 21 10 Fl. State Min FG 3FG FT 0-D Reb F A Siaac 20 4-7 0-1 3-4 1-4 5 2 1 Ojo 13 4-5 0-0 1-1 1-0 1 3 0 Bacon 33 6-15 1-2 0-0 3-3 6 3 5 Batina-Mayes 28 7-13 2-4 5-7 2-0 2 2 3 Cofer 11 1-4 0-0 0-0 0-0 0 1 1 Forrest 10 1-1 0-1 1-2 0-0 0-1 1 Forrest 10 1-1 0-0 1-2 0-0 0-1 1 Savoy 9 2-4 2-4 0-0 0-2 2 0 0 Mogula-Rodas 13 0-2 0-1 0-0 0-3 3 0 2 Koumadje 5 0-1 0-0 0-0 0-0 0 0 0 Smith 22 4-7 0-2 0-1 1-4 5 3 1 Team 1-5 6	Jones	Jones	Jones 36 4-8 2-5 0-0 1-2 3 4 2 2 0 2 Jeter 25 0-2 0-0 1-2 4-2 6 3 0 1 2 1 Jackson 21 0-5 0-4 3-4 3-3 6 4 1 0 0 Bolden 4 0-0 0-0 0-0 0-0 0 1 0 1 0 0 Team Totals 200 23-56 7-24 19-26 10-20 30 21 10 16 2 5 I. State Min FG 3FG FT O-D Reb F A T B S Isaac 20 4-7 0-1 3-4 1-4 5 2 1 1 1 2 2 Ojo 13 4-5 0-0 1-1 1-0 1 3 0 0 0 0 Bacon 33 6-15 1-2 0-0 3-3 6 3 5 7 0 2 Bahan-Mayes 28 7-13 2-4 5-7 2-0 2 2 3 1 0 0 Rathan-Mayes 28 7-13 2-4 5-7 2-0 2 2 3 1 0 0 Cofer 11 1-4 0-0 0-0 0-0 0 1 0 0 Walker 10 0-0 0-24 0-1 1 3 1 0 0 Forrest 10 1-1 0-0 1-2 0-0 0 1 1 1 0 0 Savoy 9 2-4 2-4 0-0 0-2 2 0 0 0 0 Koumadje 5 0-1 0-0 0-0 0-0 0 0 0 0 0

FG% - Duke, .411, Florida State, .530, 3FG% - Duke, .292, Florida State, .357. FT% - Duke, .731. Florida State, .650. Technical Fouls: Duke -- None Florida State -- None. Referees - Ted Valentine. Michael Roberts, Jeff Clark. Attendance: 11.675

Florida State 41 47

GAME 18 -- NORTH CAROLINA 96, FLORIDA STATE 83

CHAPEL HILL, N.C. -- Joel Berry II scored 26 points and No. 11 UNC snapped No. 9 Florida State's school-record win streak with a 96-83 victory Saturday. Justin Jackson and Isaiah Hicks each added 22 points for the Tar Heels who led just 82-78 with 5:25 left before putting together a 14-2 run. The Tar Heels finished with a 56-34 rebounding advantage with 21 offensive boards, helping them to 25 second-chance points in a rebounding effort FSU coach Leonard Hamilton described as "relentless." That fit right into an attacking mindset that got the Tar Heels to the line 37 times. Jonathan Isaac had 17 points and 12 rebounds for the Seminoles who had won 12 in a row and stood at 4-0 in the ACC for the first time in their history.

North Carolina 96, Florida State 83 Dean E. Smith Center • January 14, 2017

FI. State Isaac Ojo Bacon Mann Rathan-Mayes Cofer Forrest Angola-Rodas Smith Walker Savoy Koumadje Team	14 5	FG 6-11 2-4 7-16 4-7 2-6 1-3 0-1 0-2 3-3 2-8 4-6 0-0	3FG 2-5 0-0 3-8 0-1 1-4 0-0 0-1 0-1 0-0 1-4 2-4 0-0	FT 3-4 0-0 1-1 2-4 1-4 0-0 3-4 0-2 1-2 1-3 0-2 0-0	O-D 1-11 0-0 0-2 2-3 1-0 2-1 0-2 0-1 2-0 0-0 1-2 0-3 0-0	Reb 12 0 2 5 1 3 2 1 2 0 3 3 0	F 4 1 2 4 2 1 4 2 3 2 0 2	A 2 0 2 1 6 1 1 0 0 0	T 0 0 3 0 5 1 2 2 1 1 0 0	B 0 2 1 0 0 0 0 1 1 0 0	\$ 3 0 1 1 2 0 0 0 0 0 1 0	Pts. 17 4 18 10 6 2 3 0 7 6 10 0
Totals	200	31-67	9-28	12-26	9-25	34	27	15	15	5	8	83
UNC	Min	FG	3FG	FT	O-D	Reb	F	Α	Т	В	s	Pts.
Jackson	29	9-17	3-5	1-2	2-2	4	4	0	1	0	1	22
Hicks	22	5-7	0-0	12-14	4-3	7	3	3	3	0	0	22
Meeks	13	3-7	0-0	0-0	4-3 4-2	6	3	3	3	0	0 1	22 6
Meeks Williams	13 30	3-7 1-7	0-0 1-4	0-0 1-4	4-3 4-2 2-4	6	3 4 1	3 0 1	3 1 0	0 0	0 1 2	22 6 4
Meeks Williams Berry II	13 30 35	3-7 1-7 8-19	0-0 1-4 3-6	0-0 1-4 7-8	4-3 4-2 2-4 0-2	6 6 2	3 4 1 3	3 0 1	3 1 0 2	0 0 0	0 1 2 2	22 6 4 26
Meeks Williams Berry II Maye	13 30 35 25	3-7 1-7 8-19 1-6	0-0 1-4 3-6 0-1	0-0 1-4 7-8 0-0	4-3 4-2 2-4 0-2 5-10	6 6 2 15	3 4 1 3 3	3 0 1 1 2	3 1 0 2 4	0 0 0 0 0	0 1 2 2 0	22 6 4 26 2
Meeks Williams Berry II Maye Britt	13 30 35 25 11	3-7 1-7 8-19 1-6 1-2	0-0 1-4 3-6 0-1 0-0	0-0 1-4 7-8 0-0 0-0	4-3 4-2 2-4 0-2 5-10 0-1	6 6 2 15 1	3 4 1 3 3	3 0 1 1 2 2	3 1 0 2 4 2	0 0 0 0 0	0 1 2 2 0 1	22 6 4 26 2
Meeks Williams Berry II Maye Britt Pinson	13 30 35 25 11 24	3-7 1-7 8-19 1-6 1-2 3-5	0-0 1-4 3-6 0-1 0-0 1-2	0-0 1-4 7-8 0-0 0-0 5-6	4-3 4-2 2-4 0-2 5-10 0-1 2-8	6 6 2 15 1	3 4 1 3 3 3	3 0 1 1 2 2 3	3 1 0 2 4 2 1	0 0 0 0 0 0 0	0 1 2 2 0 1	22 6 4 26 2 2 12
Meeks Williams Berry II Maye Britt Pinson Woods	13 30 35 25 11 24 3	3-7 1-7 8-19 1-6 1-2 3-5 0-2	0-0 1-4 3-6 0-1 0-0 1-2 0-0	0-0 1-4 7-8 0-0 0-0 5-6 0-1	4-3 4-2 2-4 0-2 5-10 0-1 2-8 0-0	6 6 2 15 1 10 0	3 4 1 3 3 1 0	3 0 1 1 2 2 3 0	3 1 0 2 4 2 1 0	0 0 0 0 0 0 0	0 1 2 2 0 1 1 0	22 6 4 26 2 12 0
Meeks Williams Berry II Maye Britt Pinson Woods Robinson	13 30 35 25 11 24 3 4	3-7 1-7 8-19 1-6 1-2 3-5 0-2 0-1	0-0 1-4 3-6 0-1 0-0 1-2 0-0 0-0	0-0 1-4 7-8 0-0 0-0 5-6 0-1 0-2	4-3 4-2 2-4 0-2 5-10 0-1 2-8 0-0 0-0	6 6 2 15 1 10 0	3 4 1 3 3 3 1 0	3 0 1 1 2 2 3 0 0	3 1 0 2 4 2 1 0 0	0 0 0 0 0 0 0 0	0 1 2 2 0 1 1 0 0	22 6 4 26 2 12 0 0
Meeks Williams Berry II Maye Britt Pinson Woods Robinson Rush	13 30 35 25 11 24 3 4	3-7 1-7 8-19 1-6 1-2 3-5 0-2 0-1 0-0	0-0 1-4 3-6 0-1 0-0 1-2 0-0 0-0	0-0 1-4 7-8 0-0 0-0 5-6 0-1 0-2 0-0	4-3 4-2 2-4 0-2 5-10 0-1 2-8 0-0 0-0 0-0	6 6 2 15 1 10 0 0	3 4 1 3 3 3 1 0 0	3 0 1 1 2 2 3 0 0	3 1 0 2 4 2 1 0 0	0 0 0 0 0 0 0 0 0	0 1 2 2 0 1 1 0 0	22 6 4 26 2 12 0 0
Meeks Williams Berry II Maye Britt Pinson Woods Robinson Rush Coker	13 30 35 25 11 24 3 4 1	3-7 1-7 8-19 1-6 1-2 3-5 0-2 0-1 0-0 0-0	0-0 1-4 3-6 0-1 0-0 1-2 0-0 0-0 0-0	0-0 1-4 7-8 0-0 0-0 5-6 0-1 0-2 0-0 0-0	4-3 4-2 2-4 0-2 5-10 0-1 2-8 0-0 0-0 0-0	6 6 2 15 1 10 0 0	3 4 1 3 3 3 1 0 0 0	3 0 1 1 2 2 3 0 0 0	3 1 0 2 4 2 1 0 0 0	0 0 0 0 0 0 0 0 0 0	0 1 2 2 0 1 1 0 0 0	22 6 4 26 2 12 0 0 0
Meeks Williams Berry II Maye Britt Pinson Woods Robinson Rush Coker Rohlman	13 30 35 25 11 24 3 4 1	3-7 1-7 8-19 1-6 1-2 3-5 0-2 0-1 0-0 0-0	0-0 1-4 3-6 0-1 0-0 1-2 0-0 0-0 0-0 0-0	0-0 1-4 7-8 0-0 0-0 5-6 0-1 0-2 0-0 0-0	4-3 4-2 2-4 0-2 5-10 0-1 2-8 0-0 0-0 0-0 0-0	6 6 2 15 1 10 0 0 0	3 4 1 3 3 3 1 0 0 0	3 0 1 1 2 2 3 0 0 0 0	3 1 0 2 4 2 1 0 0 0 0	0 0 0 0 0 0 0 0 0 0 0	0 1 2 2 0 1 1 0 0 0 0	22 6 4 26 2 12 0 0 0 0
Meeks Williams Berry II Maye Britt Pinson Woods Robinson Rush Coker Rohlman White	13 30 35 25 11 24 3 4 1	3-7 1-7 8-19 1-6 1-2 3-5 0-2 0-1 0-0 0-0	0-0 1-4 3-6 0-1 0-0 1-2 0-0 0-0 0-0	0-0 1-4 7-8 0-0 0-0 5-6 0-1 0-2 0-0 0-0	4-3 4-2 2-4 0-2 5-10 0-1 2-8 0-0 0-0 0-0 0-0 0-0	6 6 2 15 1 10 0 0 0 0	3 4 1 3 3 3 1 0 0 0	3 0 1 1 2 2 3 0 0 0	3 1 0 2 4 2 1 0 0 0 0	0 0 0 0 0 0 0 0 0 0	0 1 2 2 0 1 1 0 0 0	22 6 4 26 2 12 0 0 0
Meeks Williams Berry II Maye Britt Pinson Woods Robinson Rush Coker Rohlman	13 30 35 25 11 24 3 4 1	3-7 1-7 8-19 1-6 1-2 3-5 0-2 0-1 0-0 0-0	0-0 1-4 3-6 0-1 0-0 1-2 0-0 0-0 0-0 0-0 0-0	0-0 1-4 7-8 0-0 0-0 5-6 0-1 0-2 0-0 0-0	4-3 4-2 2-4 0-2 5-10 0-1 2-8 0-0 0-0 0-0 0-0	6 6 2 15 1 10 0 0 0	3 4 1 3 3 3 1 0 0 0	3 0 1 1 2 2 3 0 0 0 0	3 1 0 2 4 2 1 0 0 0 0	0 0 0 0 0 0 0 0 0 0 0	0 1 2 2 0 1 1 0 0 0 0	22 6 4 26 2 12 0 0 0 0

FG% - Florida State 463 North Carolina 425 3FG% - Florida State .321, North Carolina, .444. FT% - Florida State, .462. North Carolina, .703. Technical Fouls: Florida State -- None. North Carolina -- None. Referees -Roger Avers, Lee Cassell, Tony Chiazza, Attendance: 21,750

Florida State 83 50 46

GAME 19 -- FLORIDA STATE 83, NOTRE DAME 80

TALLAHASSEE, Fla. -- Jonathan Isaac scored nine of his 23 points during Florida State's game ending 11-1 run that gave the Seminoles an 83-80 win over No. 15 Notre Dame. The talented 6-foot-10 freshman had 10 rebounds

for his second straight game with a double-double and added seven blocked shots. The Fighting Irish, who had their seven-game winning streak snapped, were 15 of 21 from 3-point range and made nine in the second half to remain in the game. Rex Pfluegger brought Notre Dame within 79-77 with 17 seconds remaining with a 3-pointer but CJ Walker made two free throws to put the Seminoles up by four. Steve Vasturia (18 points) and V.J. Beachem (14 points) each made four 3-pointers for Notre Dame, Matt Farrell added 17 points. Dwayne Bacon (11 points) has scored in double figures in 28 straight games, which leads the ACC.

Florida State 83, Notre Dame 80 Donald L. Tucker Center • Jan. 18, 2017

N.D. Beachem Geben Colson Farrell Vasturia Pflueger Torres Gibbs Ryan	Min 31 15 34 37 33 10 13 25 2	FG 5-11 1-1 3-8 6-13 6-15 1-4 0-0 4-5 1-1	3FG 4-5 0-0 0-0 3-4 4-6 1-3 0-0 2-2 1-1	FT 0-0 2-2 3-5 2-2 2-2 0-0 0-0 2-4 0-0	O-D 1-3 0-2 2-6 0-0 0-3 1-1 0-3 0-1	Reb 4 2 8 0 3 2 3 1 0	F 2 0 3 2 2 3 4 3 1	A 2 2 7 1 3 0 1	T 3 0 1 6 4 1 0 2 0	B 0 0 0 0 1 0 1 0 0	S 0 0 1 1 1 2 0 1 0	Pts. 14 4 9 17 18 3 0 12 3
Team					4-2	6	1		1			
Totals	200	27-58	15-21	11-15	8-21	29	21	18	18	2	6	80
Koumadje Smith Allen Team	7 18 10 14 3 7 21 6	FG 7-9 1-2 5-13 0-2 4-7 1-2 3-5 2-4 3-7 0-1 1-1 3-6 0-1	3FG 2-2 0-0 1-3 0-0 0-1 0-0 1-2 0-0 3-6 0-1 0-0 0-1	FT 7-7 0-0 0-3 0-0 0-0 0-0 2-3 0-0 3-3 0-0 0-0 4-7 0-0	O-D 3-7 1-0 0-4 0-0 0-3 1-3 0-0 2-0 0-1 0-0 0-2 4-1 0-0 0-2	Reb 10 1 4 0 3 4 0 2 1 0 2 5 0 0 2	F 1 2 5 0 1 0 1 2 2 0 1 3 0	A 1 0 2 2 7 0 1 1 0 0 0 0 1 0	T 5 3 3 1 1 0 2 0 0 0 1 0 0 0	B 7 1 0 1 0 0 0 1 0 0 1 0 0 1 0	S 1 0 1 4 2 0 0 0 0 0 0 0 0 0 0 0 0 0 0 0 0 0 0	Pts. 23 2 111 0 8 2 9 4 12 0 2 10 0
Totals	200	30-60	7-17	16-23	11-23	34	18	15	16	11	8	83

FG% - Notre Dame, .466, Florida State, .500. 3FG% - Notre Dame, .714, Florida State, .412, FT% - Notre Dame, .733, Florida State, .696, Technical Fouls: Notre Dame - Team. Florida State -- None. Referees - Les Jones, Jamie Luckie, Brent Hampton. Attendance: 10,535

Notre Dame 80 39 83 Florida State

GAME 20 -- FLORIDA STATE 73. LOUISVILLE 68

TALLAHASSEE, Fla. -- In the final game of a run against six straight ranked teams, four of No. 10 Florida State's starting five scored in double figures as it was able to hold off No. 12 Louisville 73-68. The win keeps Florida State tied atop the conference and gave it five wins during this ranked gauntlet. Florida State coach Leonard Hamilton went with his usual plan of having 12 players see action, but this was the first time he has had four starters log 28 or more minutes. Hamilton said he went with his starters more because they had more experience playing against Louisville's matchup zone. Jonathan Isaac had 16 points and 10 rebounds, becoming the first FSU freshman to have three consecutive double-doubles since Corev Lewis in 1994-95. Terance Mann added 15 points and Michael Ojo 10. Florida State started the game by scoring the first 14 points but Louisville slowly worked its way back. It got within one point twice in the second half, including 69-68 with 2:04 remaining before the Seminoles scored the final four points, all at the line. Tony Hicks led Louisville with 16 points while Mangok Mathiang added 13 and Deng Adel 12.

Florida State 73, Louisville 68 Donald L. Tucker Center • Jan. 21, 2017

L'Ville King Johnson Mahmoud	Min 7 16 5	FG 0-4 4-5 0-0	3FG 0-1 0-0 0-0	FT 0-0 2-2 0-0	O-D 0-0 0-1 0-0	Reb 0 1	F 0 5 4	A 0 0 0	T 1 2 0	B 0 0	S 0 1	Pts. 0 10 0
Adel	36	4-13	0-3	4-6	0-6	6	0	2	1	0	1	12
Mitchell	20	2-10	0-3	2-2	1-2	3	4	0	2	1	0	6
Hicks	32	6-17	1-2	3-4	0-3	3	2	1	1	0	0	16
Stockman	1	0-0	0-0	0-0	0-0	0	2	0	0	0	0	0
Mathiang	33	5-6	0-0	3-6	7-6	13	2	1	1	2	1	13
Spalding	23	1-4	0-0	0-2	2-4	6	2	0	2	1	0	2
Levitch	23	3-4	1-2	2-2	1-2	3	4	3	0	0	0	9
McMahon Team	4	0-2	0-2	0-0	0-0 4-4	0	1	0	0	0	0	0
Totals	200	25-65	2-13	16-24	15-28	43	26	7	10	4	3	68
Fl. State	Min	FG	3FG	FT	O-D	Reb	F	Α	Т	В	s	Pts.
Isaac	28	4-7	1-2	7-7	0-10	10	2	2	0	2	0	16
Ojo	15	2-5	0-0	6-7	2-4	6	1	1	0	1	1	10
Bacon	33	6-17	2-8	2-2	0-3	3	0	2	1	0	1	16
Mann	29	6-10	0-1	3-9	2-1	3	3	0	0	2	0	15
Rathan-Mayes	32	2-8	1-2	0-1	2-2	4	1	3	2	0	0	5
Cofer	11	0-2	0-0	0-0	0-0	0	2	0	1	0	1	0

2016-17 BOX SCORES

Walker	10	1-3	0-0	0-0	0-1	1	2	0	2	0	0	2
Forrest	11	0-3	0-1	2-2	0-0	0	0	0	1	0	0	2
Savoy	7	0-2	0-2	0-0	0-0	0	0	0	0	0	0	0
Koumadje	12	1-2	0-0	2-4	2-0	2	5	0	0	2	0	4
Smith	11	0-1	0-0	3-4	2-4	6	3	1	0	1	0	3
Allen	1	0-0	0-0	0-0	0-0	0	0	0	0	0	0	0
Team					2-3	5						
Totals	200	22-60	4-16	25-36	12-28	40	19	9	7	8	3	73

FG% - Louisville, .385, Florida State, .367. 3FG% - Louisville, .154, Florida State, .250. FT% - Louisville, .667. Florida State, .694. Technical Fouls: Louisville. Louisville. Florida State - None. Referees - Ted Valentine, Lamar Sampson, Bill Covington, Jr. Attendance: 11,675

Louisville	35	33	-	68
Florida State	41	32	-	73

GAME 21 -- GEORGIA TECH 78, FLORIDA STATE 56

ATLANTA, Ga. – Josh Okogie scored 35 points, Ben Lammers added 18 and Georgia Tech pulled its second home upset of a Top 10 opponent with a 78-56 victory. Georgia Tech led 41-15 at halftime and 70-47 with 6:52 remaining on Lammers' dunk. Florida State never got closer than 18 points in the second half. Dwayne Bacon, the ACC's eighth-leading scorer, finished with 12 points on 4-for-15 shooting. Quinton Stephens scored 13 points and hit three 3-pointers for the Yellow Jackets. Okogie and Lammers combined for 25 rebounds.

Georgia Tech 78, Florida State 56 McCamish Pavilion • January 25, 2017

FI. State Isaac Ojo Bacon Mann Rathan-Mayes Cofer Walker Forrest Savoy Angola-Rodas Koumadje Smith Allen Team Totals	11 13 19 13	FG 3-10 1-2 4-15 0-3 2-8 1-4 0-6 2-5 2-8 1-3 1-2 3-4 0-1	3FG 0-4 0-0 3-7 0-0 1-3 0-1 0-2 0-0 2-7 0-0 0-0 0-0 0-1	FT 0-0 3-3 1-2 2-2 0-1 0-1 3-3 0-2 1-1 0-0 0-0 0-0 10-16	O-D 3-5 1-0 0-1 1-4 1-2 2-0 0-1 1-5 3-1 0-3 0-1 0-0 1-0 1-2 14-25	Reb 8 1 1 5 3 2 1 6 4 3 1 0 1 3 39	F 1 2 1 3 3 0 0 1 1 1 3 4 1 21	A 1 0 1 3 2 0 1 1 0 0 0 10	T 0 0 3 0 1 2 0 0 1 1 0 1 0 9	B 2 1 0 0 0 0 0 0 0 0 2 0 5	\$ 0 0 2 0 0 0 0 4 0 0 0 1 0 7	Pts. 6 5 12 2 5 2 0 7 6 3 2 6 0 56
GT Stephens Lammers Okogie Heath Heyward Moore Jackson Price Matthews Ogbonda McCormick Gueye Rowland Team Totals	Min 37 32 33 31 22 10 22 1 1 1 1 8 1	FG 5-11 8-18 10-17 0-6 1-2 0-0 1-4 0-1 0-0 0-0 1-2 0-0 26-61	3FG 3-7 0-0 1-4 0-0 1-2 0-0 0-2 0-1 0-0 0-0 0-0 0-0 0-0 5-16	FT 0-0 2-3 14-17 0-0 2-3 1-4 2-4 0-0 0-0 0-0 0-0 0-0 0-0 0-0 0-0 0-0 0	O-D 2-3 3-8 3-11 2-3 1-5 0-1 1-5 0-0 0-0 0-0 0-0 2-1 0-0 0-2 14-39	Reb 5 11 14 5 6 1 6 0 0 0 3 0 2 53	F 0 4 4 3 4 3 0 0 0 0 1 0 19	A 0 4 5 6 2 1 0 0 0 0 0 2 20	T 2 1 2 1 0 4 1 0 0 0 0 0 1 12	B 1 3 0 0 0 0 0 0 0 0 0 0 0 0 0 0 0 0 0 0	\$ 0 0 2 1 1 1 0 0 0 0 0 0 0 5	Pts. 13 18 35 0 5 1 4 0 0 0 0 2 0 78

FG% - Florida State, .282, Georgia Tech, .426. 3FG% - Florida State, .240, Georgia Tech, .313. FT% - Florida State, .625. Georgia Tech, .677. Technical Fouls: Florida State - None. Georgia Tech - Team Bench. Referees - Brian Dorsey, James Breeding, Michael Roberts. Attendance: 6,542

Florida State	15	41	-	56
Georgia Tech	41	37	-	78

GAME 22 -- SYRACUSE 82, FLORIDA STATE 72

SYRACUSE, N.Y. – Andrew White scored 24 points, John Gillon had 21 points and matched his career high with 11 assists, and Syracuse upset No. 6 Florida State 82-72. Syracuse won its second straight close game and gained its first victory over a ranked team. After Dwayne Bacon's third 3-pointer cut Syracuse's lead to 72-70 with 1:48 left, the speedy Gillon got more aggressive, repeatedly driving the lane. He hit a layup to extend the lead to four and then made eight straight free throws in the final minute to help the Orange hold on. Jonathan Isaac also had 19 points for the Seminoles, and Xavier Rathan-Mayes scored 16. Rathan-Mayes' 3 got Florida State within four with 4:08 left in the game, but Syracuse held on from there

Syracuse 82, Florida State 72 Carrier Dome • January 28, 2017

FI. State	Min	FG	3FG	FT	0-D	Reb	F	Α	Т	В	S	Pts.
Mann	25	0-3	0-0	3-4	3-0	3	3	2	2	0	0	3
Rathan-Mayes	32	5-10	4-9	2-6	2-0	2	4	5	2	0	0	16
Ojo	6	0-1	0-0	0-0	1-1	2	0	0	1	0	0	0
Isaac	28	5-9	1-2	8-10	3-9	12	4	0	2	2	0	19
Bacon	33	8-18	3-7	0-0	2-2	4	3	0	2	0	0	19

Cofer Walker Forrest Savoy Angola-Rodas Koumadje Smith Allen Team	6 9 9 2 7 7 27 9	0-1 1-3 0-4 0-2 1-3 1-2 2-3 0-1	0-0 0-2 0-0 0-1 1-2 0-0 0-1 0-1	0-0 1-2 0-0 0-0 1-2 0-0 2-2 0-0	0-1 0-0 0-0 0-0 0-0 0-0 0-2 5-4 0-0 1-3	1 0 0 0 0 2 9 0 4	0 2 0 0 1 0 4 0	0 1 0 1 0 0 4 1	1 0 1 0 1 2	0 0 0 0 1 1	0 0 0 1 2 0	0 3 0 0 4 2 6
Totals	200	23-60	9-25	17-26	17-22	39	21	14	15	4	6	72
Syracuse Lydon Thompson White III Gillon Battle Howard Roberson Team Totals	Min 40 7 40 36 37 7 33	FG 4-8 1-4 8-17 3-8 3-10 1-3 5-8	3FG 2-5 0-1 4-11 2-4 1-3 0-0 0-0	FT 4-4 0-0 4-4 13-14 2-2 0-0 0-6	O-D 4-7 0-1 1-8 2-1 1-3 1-0 3-4 4-2 16-26	Reb 11 1 9 3 4 1 7 6 42	F 3 4 2 3 2 3 3 3	A 1 0 1 11 4 2 1	T 2 1 4 2 1 3 2 1 16	B 6 0 1 0 2 9	S 0 0 4 1 3 0 3	Pts. 14 2 24 21 9 2 10 82

FG% - Florida State, .383, Syracuse, .431. 3FG% - Florida State, .360, Syracuse, .375. FT% - Florida State, .654. Syracuse, .767. Technical Fouls: Florida State - None. Syracuse - None. Referees - Les Jones, Ed Corbett, Tim Clougherty. Attendance: 24,978

Florida State	26	46	-	72
Syracuse	44	38	-	82

GAME 23 -- FLORIDA STATE 75. MIAMI 57

CORAL GABLES, Fla. — Jonathan Isaac scored 15 points and No. 15 Florida State held the Hurricanes scoreless for more than 6 1/2 minutes in the second half to gain a 75-57 victory over Miami. Florida State shot 52 percent and went 14 for 15 from the free throw line. The Hurricanes were outscored 44-23 in the second half and lost for only the second time in their past 25 home games. Bruce Brown had 17 points to lead the Hurricanes, who went 2 for 11 from 3-point range and had trouble finding room to maneuver against the taller Seminoles. Florida State held Miami without a point for 6:37 early in the second half, forcing five turnovers while scoring 13 consecutive points to take a 47-36 lead. The Hurricanes were never closer than seven the rest of the way. Dwayne Bacon had 15 points for the Seminoles. Rathan-Mayes added 13, including three 3-pointers.

Florida State 75, Miami 57 Watsco Center • February 1, 2017

Fl. State	Min	FG	3FG	FT	O-D	Reb	F	Α	Ţ	В	S	Pts.
Isaac	25	5-7	1-1	4-4	3-4	7	1	2	1	1	3	15
Bacon	32	6-16	1-4	2-2	0-1	1	1	3	1	0	0	15
Mann	29	4-6	1-2	2-2	3-0	3	4	2	0	0	1	11
Rathan-Maye		4-8	3-7	2-2	0-3	3	1	4	2	0	2	13
Ojo	18	1-1	0-0	3-3	1-1	2	3	0	2	1	3	5
Cofer	13	1-2	0-0	0-0	1-2	3	1	0	0	0	0	2
Walker	8	1-3	0-1	0-0	0-1	1	1	1	1	0	1	2
Forrest	11	1-3	0-0	0-0	1-0	1	1	0	0	0	1	2
Savoy	4	1-1	1-1	0-0	0-0	0	0	0	1	0	0	3
Angola-Rodas	5 5	0-1	0-1	0-0	0-0	0	1	0	0	0	0	0
Koumadje	6	2-2	0-0	0-0	0-2	2	2	0	1	0	0	4
Smith	17	1-2	0-1	1-2	0-1	1	3	0	0	2	0	3
_					4.0	•						
Team					1-2	- 3						
Team Totals	200	27-52	7-18	14-15	1-2 10-17	3 27	19	12	9	4	11	75
Totals					10-17	27						
Totals Miami	Min	FG	3FG	FT	10-17 O-D	27 Reb	F	Α	Т	В	s	Pts.
Totals Miami Newton	Min 32	FG 4-5	3FG 0-0	FT 4-4	0-D 0-3	27 Reb	F 2	A 2	T 5	B	S	Pts. 12
Totals Miami Newton Lawrence	Min 32 30	FG 4-5 1-4	3FG 0-0 0-3	FT 4-4 0-0	0-D 0-3 0-2	27 Reb 3 2	F 2 2	A 2	T 5	B 0	S 1	Pts. 12 2
Totals Miami Newton Lawrence Reed	Min 32 30 31	FG 4-5 1-4 5-11	3FG 0-0 0-3 1-5	FT 4-4 0-0 1-2	10-17 O-D 0-3 0-2 2-2	27 Reb 3 2 4	F 2 2 1	A 2 1 0	T 5 0 2	B 0 0 0	S 1 0 0	Pts. 12 2 12
Totals Miami Newton Lawrence	Min 32 30 31 36	FG 4-5 1-4 5-11 4-10	3FG 0-0 0-3 1-5 0-1	FT 4-4 0-0 1-2 9-11	0-D 0-3 0-2 2-2 2-3	27 Reb 3 2 4 5	F 2 2 1 3	A 2 1 0 1	T 5 0 2 4	B 0 0 0 0 0	S 1 0 2	Pts. 12 2 12 17
Totals Miami Newton Lawrence Reed	Min 32 30 31	FG 4-5 1-4 5-11 4-10 1-4	3FG 0-0 0-3 1-5 0-1 0-0	FT 4-4 0-0 1-2 9-11 2-3	0-D 0-3 0-2 2-2 2-3 1-4	27 Reb 3 2 4 5 5	F 2 2 1 3 2	A 2 1 0 1 1	T 5 0 2 4 2	B 0 0 0 0 0	S 1 0 2 2	Pts. 12 2 12 17 4
Totals Miami Newton Lawrence Reed Brown	Min 32 30 31 36	FG 4-5 1-4 5-11 4-10	3FG 0-0 0-3 1-5 0-1	FT 4-4 0-0 1-2 9-11	0-D 0-3 0-2 2-2 2-3	27 Reb 3 2 4 5	F 2 2 1 3	A 2 1 0 1	T 5 0 2 4	B 0 0 0 0 0	S 1 0 2	Pts. 12 2 12 17
Totals Miami Newton Lawrence Reed Brown Murphy	Min 32 30 31 36 33	FG 4-5 1-4 5-11 4-10 1-4	3FG 0-0 0-3 1-5 0-1 0-0	FT 4-4 0-0 1-2 9-11 2-3	0-D 0-3 0-2 2-2 2-3 1-4	27 Reb 3 2 4 5 5	F 2 2 1 3 2	A 2 1 0 1 1	T 5 0 2 4 2	B 0 0 0 0 0	S 1 0 2 2	Pts. 12 2 12 17 4
Totals Miami Newton Lawrence Reed Brown Murphy Vasiljevic	Min 32 30 31 36 33 8	FG 4-5 1-4 5-11 4-10 1-4 1-2	3FG 0-0 0-3 1-5 0-1 0-0 1-2	FT 4-4 0-0 1-2 9-11 2-3 0-0	10-17 O-D 0-3 0-2 2-2 2-3 1-4 1-0	27 Reb 3 2 4 5 5	F 2 2 1 3 2 0	A 2 1 0 1 1 0	T 5 0 2 4 2 0	B 0 0 0 0 0 0 0 0	\$ 1 0 0 2 2	Pts. 12 2 12 17 4 3
Miami Newton Lawrence Reed Brown Murphy Vasiljevic Miller	Min 32 30 31 36 33 8 3	FG 4-5 1-4 5-11 4-10 1-4 1-2 0-0	3FG 0-0 0-3 1-5 0-1 0-0 1-2 0-0	FT 4-4 0-0 1-2 9-11 2-3 0-0 0-0	0-D 0-3 0-2 2-2 2-3 1-4 1-0 0-0	27 Reb 3 2 4 5 5 1 0	F 2 2 1 3 2 0 0	A 2 1 0 1 1 0 0	T 5 0 2 4 2 0 0	B 0 0 0 0 0 0 0 0	\$ 1 0 2 2 0 0	Pts. 12 2 12 17 4 3 0
Miami Newton Lawrence Reed Brown Murphy Vasiljevic Miller Isunda	Min 32 30 31 36 33 8 3 5	FG 4-5 1-4 5-11 4-10 1-4 1-2 0-0 0-0	3FG 0-0 0-3 1-5 0-1 0-0 1-2 0-0 0-0	FT 4-4 0-0 1-2 9-11 2-3 0-0 0-0 0-0	0-D 0-3 0-2 2-2 2-3 1-4 1-0 0-0 1-0	27 Reb 3 2 4 5 5 1 0	F 2 2 1 3 2 0 0 0	A 2 1 0 1 1 0 0 0	T 5 0 2 4 2 0 0 1	B 0 0 0 0 0 0 0 0 0	S 1 0 0 2 2 0 0 0	Pts. 12 2 12 17 4 3 0 0

FG% - Florida State, .519, Miami, .452. 3FG% - Florida State, .389, Miami, .182. FT% - Florida State, .933. Miami, .773. Technical Fouls: Florida State - None. Miami - None. Referees - Roger Ayers, Ted Valentine, Jerry Heater. Attendance: 7,279

Florida State	31	34	-	75
Miami	34	23	-	57

GAME 24 -- FLORIDA STATE 109, CLEMSON 61

TALLAHASSEE, Fla. — Sophomore guard Dwayne Bacon tied a career high with 29 points as the 15th-ranked Seminoles rolled to a 109-61 victory over Clemson. Bacon made six 3-pointers and was 10 of 14 from the field. He had 18 points in the first half as the Seminoles built a 51-25 lead at halftime. The Seminoles made 17 3-pointers, which is the most they have had in an ACC game. It is the first time Florida State has reached the century mark in an ACC game since a 111-109 loss in double overtime to Georgia Tech on Feb. 11, 1999. The 48-point margin also marks its biggest win in conference

history, surpassing the 36-point victory over Virginia in 1994. The Seminoles shot 66.1 percent from the field (41 of 62). Terance Mann added 11 points.

Florida State 109, Clemson 61 Donald L. Tucker Center • February 5, 2017

Clemson	Min	FG	3FG	FT	O-D	Reb	F	Α	Т	В	S	Pts.
Blossomgame	32	4-11	2-4	1-2	1-2	3	0	2	3	0	1	11
Thomas	17	2-2	0-0	0-1	0-1	1	3	0	3	1	1	4
Grantham	25	2-7	1-5	0-0	1-5	6	3	1	3	1	1	5
Mitchell	20	0-5	0-1	0-0	1-2	3	0	3	4	0	0	0
Holmes	22	4-8	4-5	3-4	0-0	0	2	1	0	0	0	15
Robertin	5	0-0	0-0	0-2	1-0	1	1	0	0	1	0	0
Hudson	11	0-2	0-1	0-0	0-0	0	0	2	2	0	0	0
Reed	23	4-7	1-2	3-3	1-0	1	1	1	2	0	3	12
Devoe	24	2-8	0-3	0-0	1-2	3	1	0	1	0	0	4
McGillian	3	0-0	0-0	0-0	0-0	0	0	1	0	0	0	0
Djitte	18	3-6	0-0	4-7	8-3	11	4	0	4	0	0	10
Team					1-0	1						
Totals	200	21-56	8-21	11-19	15-15	30	15	11	22	3	6	61
			· - ·			••				•	-	
											•	
Fl. State	Min	FG	3FG	FT	O-D	Reb	F	Α	Т	В	S	Pts.
FI. State	Min 19	FG 1-4	3FG 0-2	FT 0-0	O-D 2-3	Reb 5	F 3	A 0	T	B	1	Pts.
FI. State Isaac Ojo	Min 19 10	FG 1-4 2-4	3FG 0-2 0-0	FT 0-0 2-2	O-D 2-3 1-0	Reb 5 1	F 3 2	A 0 0	T 1 0	B 1	1	Pts. 2
FI. State Isaac Ojo Bacon	Min 19 10 26	FG 1-4 2-4 10-14	3FG 0-2 0-0 6-9	FT 0-0 2-2 3-3	O-D 2-3 1-0 0-3	Reb 5 1 3	F 3 2 0	A 0 0 2	T 1 0 3	B 1 1 0	1 0 0	Pts. 2 6 29
FI. State Isaac Ojo Bacon Mann	Min 19 10 26 17	FG 1-4 2-4 10-14 4-6	3FG 0-2 0-0 6-9 1-1	FT 0-0 2-2 3-3 2-2	O-D 2-3 1-0 0-3 2-2	Reb 5 1 3 4	F 3 2 0 1	A 0 0 2 4	T 1 0 3 1	B 1 1 0 0	1 0 0 1	Pts. 2 6 29 11
FI. State Isaac Ojo Bacon Mann Rathan-Mayes	Min 19 10 26 17 25	FG 1-4 2-4 10-14 4-6 3-6	3FG 0-2 0-0 6-9 1-1 0-2	FT 0-0 2-2 3-3 2-2 0-0	O-D 2-3 1-0 0-3 2-2 0-2	Reb 5 1 3 4 2	F 3 2 0 1	A 0 0 2 4 9	T 1 0 3 1	B 1 1 0 0 0	1 0 0 1 2	Pts. 2 6 29 11 6
FI. State Isaac Ojo Bacon Mann Rathan-Mayes Cofer	Min 19 10 26 17 25	FG 1-4 2-4 10-14 4-6 3-6 2-3	3FG 0-2 0-0 6-9 1-1 0-2 1-2	FT 0-0 2-2 3-3 2-2	O-D 2-3 1-0 0-3 2-2	Reb 5 1 3 4	F 3 2 0 1 1 2	A 0 0 2 4 9 0	T 1 0 3 1	B 1 1 0 0	1 0 0 1	Pts. 2 6 29 11
FI. State Isaac Ojo Bacon Mann Rathan-Mayes	Min 19 10 26 17 25 17	FG 1-4 2-4 10-14 4-6 3-6 2-3 3-3	3FG 0-2 0-0 6-9 1-1 0-2 1-2 2-2	FT 0-0 2-2 3-3 2-2 0-0 1-2 0-1	O-D 2-3 1-0 0-3 2-2 0-2 0-1 0-0	Reb 5 1 3 4 2 1 0	F 3 2 0 1	A 0 0 2 4 9	T 1 0 3 1 1	B 1 0 0 0 0	1 0 0 1 2	Pts. 2 6 29 11 6 6
FI. State Isaac Ojo Bacon Mann Rathan-Mayes Cofer Walker Forrest	Min 19 10 26 17 25	FG 1-4 2-4 10-14 4-6 3-6 2-3	3FG 0-2 0-0 6-9 1-1 0-2 1-2	FT 0-0 2-2 3-3 2-2 0-0 1-2	O-D 2-3 1-0 0-3 2-2 0-2 0-1	Reb 5 1 3 4 2 1	F 3 2 0 1 1 2 2	A 0 0 2 4 9 0 6	T 1 0 3 1 1 1 1 1	B 1 1 0 0 0 0 0	1 0 0 1 2 0	Pts. 2 6 29 11 6 6 8
FI. State Isaac Ojo Bacon Mann Rathan-Mayes Cofer Walker Forrest Savoy	Min 19 10 26 17 25 17 15 13	FG 1-4 2-4 10-14 4-6 3-6 2-3 3-3 3-4	3FG 0-2 0-0 6-9 1-1 0-2 1-2 2-2 0-1	FT 0-0 2-2 3-3 2-2 0-0 1-2 0-1 0-0	O-D 2-3 1-0 0-3 2-2 0-2 0-1 0-0 0-2	Reb 5 1 3 4 2 1 0 2	F 3 2 0 1 1 2 2 0	A 0 0 2 4 9 0 6 1	T 1 0 3 1 1 1 1 1 1	B 1 1 0 0 0 0 0 0	1 0 0 1 2 0 0 3	Pts. 2 6 29 11 6 6 8 6
FI. State Isaac Ojo Bacon Mann Rathan-Mayes Cofer Walker Forrest	Min 19 10 26 17 25 17 15 13	FG 1-4 2-4 10-14 4-6 3-6 2-3 3-3 3-4 2-6	3FG 0-2 0-0 6-9 1-1 0-2 1-2 2-2 0-1 1-5	FT 0-0 2-2 3-3 2-2 0-0 1-2 0-1 0-0 1-1	O-D 2-3 1-0 0-3 2-2 0-2 0-1 0-0 0-2 0-2	Reb 5 1 3 4 2 1 0 2 2 2	F 3 2 0 1 1 2 2 0 0	A 0 0 2 4 9 0 6 1 0	T 1 0 3 1 1 1 1 1 0	B 1 1 0 0 0 0 0 0 0 0	1 0 0 1 2 0 0 3 1	Pts. 2 6 29 11 6 6 8 6 6

FG% - Clemson, .375, Florida State, .661. 3FG% - Clemson, .381, Florida State, .567. FT% - Clemson, .579. Florida State, .833 Technical Fouls: Clemson - None. Florida State - None. Referees - Mike Eades, Pat Driscoll, Raymond Styons. Attendance: 10,868

0-0

200 41-62 17-30 10-12 7-22 29 18 26 14 5 9 109

1 0 0 1 0 9

Clemson	25	36	-	61
Florida State	51	58	-	109

3-3 0-0

GAME 25 -- FLORIDA STATE 95, NC STATE 71

Allen

Team

TALLAHASSEE, Fla. — Jonathan Isaac led 14th-ranked Florida State with 21 points as they defeated North Carolina State 95-71. North Carolina State's Dennis Smith Jr., who is considered the favorite for Freshman of the Year, matched a season-low with eight points and was held scoreless in the first half for the first time this season. Dwayne Bacon added 19 points and Michael Ojo had 11 for FSU, which has won 18 straight at home and at one point led by as many as 26 points in the second half. Bacon has scored in double figures in 34 straight games, which is the longest in program history since Alton Lee Gipson in 1984-85. It is also the longest current streak in the ACC. Terry Henderson led the Wolfpack with 17 points while Maverick Rowan and Abdul-Malik Abu added 16 apiece. FSU has won its last three games by an average margin of 30 points.

Florida State 95, NC State 71 Donald L. Tucker Center • February 8, 2017

NC State Abu Rowan Yurtseven Henderson Smith Dorn Hicks Johnson Kapita Team	Min 36 32 19 37 35 17 3 11	FG 6-11 7-13 3-7 6-14 4-8 2-6 0-1 0-0 0-0	3FG 0-0 1-5 0-1 4-11 0-1 0-2 0-1 0-0 0-0	FT 4-7 1-1 0-0 1-2 0-1 4-4 0-2 0-0 0-0	O-D 0-6 1-2 2-3 0-1 1-1 2-1 0-0 0-1 0-1 2-1	Reb 6 3 5 1 2 3 0 1 1 3	F 4 2 5 3 2 2 1 1 3	A 0 1 3 1 6 0 0 2	T 0 1 3 1 0 1 1	B 0 1 0 0 0 0 1 0	\$ 0 0 0 0 0 0 0 0 0 0 0	Pts. 16 16 6 17 8 8 0 0 0
Totals	200	28-60	5-21	10-17	8-17	25	23	13	11	2	0	71
FI. State Isaac Ojo Bacon Mann Rathan-Mayes Cofer Walker Forrest Savoy Angola-Rodas Koumadje Smith Allen Team Totals	14 11 9 10	FG 6-10 4-7 6-15 4-7 3-5 0-3 1-3 2-4 1-2 2-2 0-4 1-1 34-70	3FG 1-2 0-0 2-7 0-1 0-1 2-2 0-1 0-0 2-4 0-0 0-0 0-0 0-0	FT 8-11 3-4 5-7 0-1 0-2 0-0 1-2 0-0 2-2 1-2 0-0 0-0 0-0 1-2 0-0 0-0 0-0 0-0 0-0 0-0 0-0 0-0 0-0 0	O-D 4-3 4-2 1-8 6-4 0-3 0-1 1-2 0-0 0-0 1-1 1-1 3-1 0-0 0-2 21-28	Reb 7 6 9 10 3 1 3 0 0 2 2 4 0 2 49	F 2 2 2 1 2 1 0 0 0 2 1 2 1 1 16	A 0 3 2 5 4 1 2 1 0 1 0 20	T 1 0 2 0 1 0 0 0 1 0 7	B 1 1 1 0 0 1 0 0 0 1 1 0 6	\$ 1 2 0 0 2 0 0 0 0 0 0 0 5	Pts. 21 11 19 8 8 8 0 3 6 4 5 0 2 95

FG% - NC State, .467, Florida State, .486. 3FG% - NC State, .238, Florida

FLORIDA STATE

2016-17 BOX SCORES

State, .389. FT% - NC State, .588. Florida State, .645. Technical Fouls NC State -- None, Florida State -- None, Referees - Jamie Luckie, Brian O'Connell, Sean Hull. Attendance: 9.432

NC State Florida State 45 50

GAME 26 - NOTRE DAME 84. FLORIDA STATE 72

NOTRE DAME, Ind. -- Bonzie Colson scored a career-high 33 points and grabbed 13 rebounds Saturday to help Notre Dame to an 84-72 win over No. 14 Florida State. Matt Farrell added 15 points and nine assists for Notre Dame and Steve Vasturia chipped in with 15 points and seven boards. Terrance Mann led Florida State with 15 points and Dwayne Bacon and Trent Forrest each had 12. Florida State got within 12 on a Jarquez Smith alleyoop dunk, but Colson hit a pair of free throws then threw down a two-handed slam on a feed from Farrell, and followed with a layup on another give from Farrell with six minutes to play.

Notre Dame 84. Florida State 72 Purcell Pavilion at Joyce Center • February 11, 2017

FI. State Isaac Ojo Bacon Mann Rathan-Mayes Cofer Walker Forest Savoy Angola-Rodas Koumadje Smith Team	Min 32 9 30 33 27 12 15 19 2 3 1	FG 2-6 1-2 5-13 7-9 4-10 0-2 3-10 5-8 0-0 1-1 0-0 3-5	3FG 0-2 0-0 0-4 0-0 1-4 0-1 2-4 0-0 0-0 0-0 0-0	FT 0-0 0-0 2-6 1-2 2-7 0-0 0-1 2-6 0-0 0-0 0-0 0-0 0-0	O-D 1-5 0-3 0-6 2-2 0-1 1-0 1-2 2-2 0-0 0-0 0-0 1-4 1-0	Reb 6 3 6 4 1 1 3 4 0 0 0 5 1	F 2 2 2 0 3 3 3 0 0 0 1 3	A 1 0 1 1 3 0 3 1 0 0 0	T 2 1 0 1 2 1 1 0 0 1 0 0	B 1 1 0 1 1 0 0 0 0 0 2	\$ 3 0 0 1 1 0 1 2 0 0 0 0 0	Pts. 4 2 12 15 11 0 8 12 0 2 0 6
Totals	200	31-66	3-15	7-22	9-25	34	19	10	9	6	8	72
N.D. Beachem Colson Gibbs Farrell Vasturia Pflueger Torres Ryan Geben Team Totals	Min 37 35 21 37 38 25 2 3 2 200	FG 3-9 12-18 0-4 5-13 6-10 3-5 0-0 0-0 0-0	3FG 2-5 1-2 0-2 3-8 0-4 1-1 0-0 0-0 0-0 7-22	FT 1-2 8-8 5-6 2-2 3-3 0-0 0-0 0-0 0-0 19-21	O-D 1-3 2-11 1-3 0-5 0-7 0-2 1-0 0-0 0-0 2-3 7-34	Reb 4 13 4 5 7 2 1 0 0 5 41	F 3 3 4 0 2 4 1 0 0 0	A 0 1 2 9 2 1 0 0 1 15	T 2 1 1 3 2 2 1 0 0 1 13	B 2 1 0 1 0 0 0 0 4	\$ 0 2 1 1 2 0 0 0 0 6	Pts. 9 33 5 15 15 7 0 0 0 84

FG% - Florida State, .470, Notre Dame, 492. 3FG% - Florida State, .200, Notre Dame, .318. FT% - Florida State, .318. Notre Dame, .905. Technical Fouls: Florida State - None. Notre Dame -- None. Referees - Ron Groover. Tony Greene, Jerry Heater. Attendance: 9,149

Notre Dame 40 44

GAME 27 -- PITTSBURGH 80. FLORIDA STATE 66

PITTSBURGH, Pa. -- Sheldon Jeter scored a career-high 29 points and Young had 11 as Pittsburgh upset No. 17 Florida State 80-66. Jeter also had eight rebounds. Four of his 12 field goals were 3-pointers as the 6-foot-8 forward showed his range against bigger Florida State defenders. Pitt led by as many as 15 points in the second half, but a 10-0 Florida State run cut the lead to two with 6:19 to play. The Panthers responded by outscoring the Seminoles 16-4 the rest of the way. Xavier Rathan-Mayes had 12 points for Florida State. Florida State dominated inside, outscoring Pitt 38-26 in the paint. Freshman forward Jonathan Isaac had 11 points and six rebounds.

Pittsburgh 80, Florida State 66 Petersen Events Center • February 18, 2017

Isaac 29	F G 4-8 3-4 0-4	2-4 0-0	FT 1-3 2-4	1-5	Reb 6	F 3	A 1	T 1	B	S	Pts.
	3-4	0-0				3	1	1	0		
Oio 12 1			2-4						J	1	11
0 0 12 1	0-4			2-0	2	1	0	1	0	0	8
Bacon 20		0-2	0-0	0-2	2	1	1	2	0	1	0
Mann 25	4-8	0-1	2-2	5-2	7	4	0	1	0	0	10
Rathan-Mayes 31	5-12	2-7	0-1	0-1	1	1	6	1	0	1	12
Cofer 23	2-3	0-1	0-0	0-6	6	1	1	0	0	0	4
Walker 16	1-4	0-2	0-0	0-0	0	4	1	1	0	0	2
Forrest 16	1-3	0-0	2-2	0-0	0	1	2	2	0	1	4
Savoy 4	1-1	0-0	2-2	0-2	2	1	0	0	0	0	4
Angola-Rodas 10	2-4	1-1	0-0	0-1	1	1	0	0	1	1	5
Koumadje 2	1-1	0-0	0-0	0-0	0	1	0	0	0	0	2
Smith 12	2-5	0-0	0-1	0-2	2	2	0	0	1	0	4
Team				2-0	2						
Totals 200	26-57	5-18	9-15	10-21	31	21	12	9	5	5	66
Pitt Min	FG	3FG	FT	O-D	Reb	F	Α	Т	В	s	Pts.
Young 34	2-7	0-2	7-9	1-3	4	2	6	2	1	1	11
Jeter 29	12-14	4-5	1-1	3-5	8	4	1	2	0	1	29
Atris 28	5-10	3-5	3-4	0-2	2	2	1	1	0	0	16
Jones 33	1-4	0-0	5-6	0-3	3	4	3	1	0	0	7

Johnson	36	3-6	2-4	2-2	0-5	5	1	2	0	0	3	10
Wilson	5	0-2	0-2	0-0	0-0	0	0	0	0	0	0	0
Kithcart	12	0-1	0-0	0-0	1-1	2	1	0	1	1	1	0
Manigault	6	1-3	0-1	0-0	1-2	3	1	0	0	0	0	2
Nix	10	1-1	0-0	0-0	0-2	2	2	1	0	0	0	2
Smith	1	0-0	0-0	0-0	0-0	0	0	0	0	0	0	0
Milligan	6	1-3	1-3	0-0	0-0	0	0	0	0	0	0	3
Team					1-0	1			1			
Totals	200	26-51	10-22	18-22	7-23	30	17	14	8	2	6	80

FG% - Florida State, .456, Pittsburgh, 510. 3FG% - Florida State, .278, Pittsburgh, .455. FT% - Florida State, .600. Pittsburgh, .818. Technical Fouls: Florida State - None. Pittsburgh -- None. Referees - Ed Corbett, Tim Comer, Earl Walton. Attendance: 10,525

Florida State 29 66 41 39 80

GAME 28 -- FLORIDA STATE 104, BOSTON COLLEGE 72

TALLAHASSEE, Fla. -- Dwayne Bacon had 16 points and 13 Florida State players had at least four points, helping the 19th-ranked Seminoles to a 104-72 victory over Boston College. Bacon became only the second sophomore in school history to go over 1,000 career points. He reached the milestone with a 3-pointer early in the second half. PJ Savoy came off the bench and added 15 points as FSU's reserves outscored the Eagles 59-2. Jonathan Isaac (14 points) and Jarquez Smith (10) also scored in double figures. The Seminoles never trailed and led by 34 (75-41) six minutes into the second half. They also dominated in the paint with a 52-16 scoring advantage. Florida State moved into a tie for fourth in the conference standings with Notre Dame as both teams have three games remaining. The Seminoles have reached double-digit wins in conference play for the first time since going 12-4 in 2011-12. FSU won the ACC Tournament that same season. This was the fifth time this season the Seminoles have scored 100 or more points in a game, which is the first time that has happened since 1992-93. It is the third time they have had two or more 100-point games in ACC play and the first since 1992-93.

 O-D
 Reb
 F
 A
 T
 B
 S
 Pts.

 0-1
 1
 2
 2
 3
 0
 0
 13

Florida State 104, Boston College 72 Donald L. Tucker Center • February 20, 2017 Min FG 3FG FT

2-5 1-2

B.C.

Popovic	14	2-5	0-1	0-0	2-3	5	2	1	2	0	1	4
Bowman	34	10-17	2-5	2-3	4-7	11	4	3	3	0	1	24
Robinson	34	6-19	4-9	5-6	0-6	6	1	3	4	1	1	21
Chatman	29	3-10	2-7	0-0	2-1	3	2	2	2	0	0	8
Tava	10	0-0	0-0	0-0	2-2	4	0	0	0	0	0	0
Owens	12	0-2	0-2	2-2	0-4	4	2	0	1	0	0	2
Meznieks	3	0-1	0-1	0-0	0-0	0	0	0	0	0	0	0
Reyes	13	0-2	0-0	0-2	1-3	4	2	1	0	1	0	0
Jeffers	13	0-0	0-0	0-0	0-0	0	1	0	0	0	1	0
Sagay	7	0-2	0-1	0-0	0-0	0	0	0	0	0	0	0
Team					0-0	0						
Totals	200	26-67	10-31	10-15	11-27	38	16	12	15	2	4	72
Fl. State	Min	FG	3FG	FT	O-D	Reb	F	Α	Т	В	s	Pts.
Isaac	23	6-10	1-2	1-1	0-4	4	2	2	1	2	1	14
		0.0										4
Ojo	11	2-3	0-0	0-0	0-0	0	2	1	0	0	0	
Ojo Bacon	26	6-15	4-7	0-2	2-3	5	0	4	2	0	0	16
Bacon Mann	26 15	6-15 2-4	4-7 0-0	0-2 0-0	2-3 1-2	5	0	4	2	0	0	16 4
Bacon Mann Rathan-Mayes	26 15 24	6-15 2-4 3-4	4-7 0-0 1-2	0-2 0-0 0-0	2-3 1-2 1-4	5 3 5	0	4 0 10	0 0	0 0	0 1 1	16 4 7
Bacon Mann Rathan-Mayes Cofer	26 15 24 10	6-15 2-4 3-4 1-2	4-7 0-0 1-2 0-1	0-2 0-0 0-0 2-2	2-3 1-2	5 3 5 1	0 2 1 0	4 0 10 1	2 0 0 3	0 0 0 1	0 1 1 0	16 4 7 4
Bacon Mann Rathan-Mayes Cofer Walker	26 15 24 10 12	6-15 2-4 3-4 1-2 3-6	4-7 0-0 1-2 0-1 1-4	0-2 0-0 0-0 2-2 2-2	2-3 1-2 1-4 0-1 0-4	5 3 5 1 4	0 2 1 0 2	4 0 10 1	2 0 0 3 0	0 0 0 1	0 1 1 0 0	16 4 7 4 9
Bacon Mann Rathan-Mayes Cofer Walker Forrest	26 15 24 10 12 15	6-15 2-4 3-4 1-2 3-6 2-3	4-7 0-0 1-2 0-1 1-4 0-0	0-2 0-0 0-0 2-2 2-2 0-0	2-3 1-2 1-4 0-1 0-4 0-4	5 3 5 1 4 4	0 2 1 0 2	4 0 10 1 1 1	2 0 0 3 0 1	0 0 0 1 0	0 1 1 0 0	16 4 7 4 9 4
Bacon Mann Rathan-Mayes Cofer Walker Forrest Savoy	26 15 24 10 12 15 13	6-15 2-4 3-4 1-2 3-6 2-3 4-9	4-7 0-0 1-2 0-1 1-4 0-0 3-8	0-2 0-0 0-0 2-2 2-2 0-0 4-4	2-3 1-2 1-4 0-1 0-4 0-4 0-2	5 3 5 1 4 4 2	0 2 1 0 2 1 1	4 0 10 1 1 1 1	2 0 0 3 0 1	0 0 0 1 0 0	0 1 1 0 0 1 3	16 4 7 4 9 4 15
Bacon Mann Rathan-Mayes Cofer Walker Forrest	26 15 24 10 12 15 13	6-15 2-4 3-4 1-2 3-6 2-3 4-9 2-3	4-7 0-0 1-2 0-1 1-4 0-0 3-8 2-2	0-2 0-0 0-0 2-2 2-2 0-0 4-4 3-3	2-3 1-2 1-4 0-1 0-4 0-4 0-2 0-0	5 3 5 1 4 4 2	0 2 1 0 2 1 1 0	4 0 10 1 1 1 1 4	2 0 0 3 0 1 0 0	0 0 0 1 0 0 0	0 1 1 0 0 1 3 0	16 4 7 4 9 4 15 9
Bacon Mann Rathan-Mayes Cofer Walker Forrest Savoy Angola Rodas Koumadje	26 15 24 10 12 15 13 14	6-15 2-4 3-4 1-2 3-6 2-3 4-9 2-3 2-4	4-7 0-0 1-2 0-1 1-4 0-0 3-8 2-2 0-1	0-2 0-0 0-0 2-2 2-2 0-0 4-4 3-3 0-0	2-3 1-2 1-4 0-1 0-4 0-4 0-2 0-0 0-4	5 3 5 1 4 4 2 0 4	0 2 1 0 2 1 1 0 0	4 0 10 1 1 1 1 4 0	2 0 0 3 0 1 0 0	0 0 0 1 0 0 0 0	0 1 1 0 0 1 3 0	16 4 7 4 9 4 15 9
Bacon Mann Rathan-Mayes Cofer Walker Forrest Savoy Angola Rodas Koumadje Smith	26 15 24 10 12 15 13 14 16 12	6-15 2-4 3-4 1-2 3-6 2-3 4-9 2-3 2-4 5-6	4-7 0-0 1-2 0-1 1-4 0-0 3-8 2-2 0-1 0-0	0-2 0-0 0-0 2-2 2-2 0-0 4-4 3-3 0-0 0-1	2-3 1-2 1-4 0-1 0-4 0-2 0-0 0-4 2-2	5 3 5 1 4 4 2 0 4 4	0 2 1 0 2 1 1 0 0 2	4 0 10 1 1 1 1 4 0	2 0 0 3 0 1 0 0 1	0 0 0 1 0 0 0 0 0	0 1 1 0 0 1 3 0 0	16 4 7 4 9 4 15 9 4 10
Bacon Mann Rathan-Mayes Cofer Walker Forrest Savoy Angola Rodas Koumadje Smith Allen	26 15 24 10 12 15 13 14	6-15 2-4 3-4 1-2 3-6 2-3 4-9 2-3 2-4	4-7 0-0 1-2 0-1 1-4 0-0 3-8 2-2 0-1	0-2 0-0 0-0 2-2 2-2 0-0 4-4 3-3 0-0	2-3 1-2 1-4 0-1 0-4 0-2 0-0 0-4 2-2 0-1	5 3 5 1 4 4 2 0 4 4 1	0 2 1 0 2 1 1 0 0	4 0 10 1 1 1 1 4 0	2 0 0 3 0 1 0 0	0 0 0 1 0 0 0 0	0 1 1 0 0 1 3 0 0	16 4 7 4 9 4 15 9
Bacon Mann Rathan-Mayes Cofer Walker Forrest Savoy Angola Rodas Koumadje Smith	26 15 24 10 12 15 13 14 16 12	6-15 2-4 3-4 1-2 3-6 2-3 4-9 2-3 2-4 5-6	4-7 0-0 1-2 0-1 1-4 0-0 3-8 2-2 0-1 0-0 0-2	0-2 0-0 0-0 2-2 2-2 0-0 4-4 3-3 0-0 0-1	2-3 1-2 1-4 0-1 0-4 0-2 0-0 0-4 2-2	5 3 5 1 4 4 2 0 4 4	0 2 1 0 2 1 1 0 0 2	4 0 10 1 1 1 1 4 0	2 0 0 3 0 1 0 0 1	0 0 0 1 0 0 0 0 0	0 1 1 0 0 1 3 0 0	16 4 7 4 9 4 15 9 4 10

FG% - Boston College, .388, Florida State, .542. 3FG% - Boston College, .323, Florida State, .414. FT% - Boston College, .667. Florida State, .824 Technical Fouls: Boston College -- None. Florida State -- None. Referees -- Doug Shows, Joe Lindsay, Tim Clougherty. Attendance: 9,609

Boston College

GAME 29 -- FLORIDA STATE 76, CLEMSON 74

CLEMSON, S.C. -- Xavier Rathan-Mayes hit the go-ahead basket with 1:22 left and Florida State defeated Clemson, 76-74. Jonathan Isaac of Florida State blocked Shelton Mitchell's drive with 11 seconds left after Rathan-Mayes' final hoop. After Trent Forrest made a free throw for the Seminoles. Marcquise Reed came up short on a mid-range jumper with 5 seconds to go as the Seminoles held on to win their 23rd game in the regular season for the first time since 2008-09. Florida State kept pace in the Atlantic Coast Conference race, remaining two games behind league leader North Carolina entering the final week of the season. Florida State looked ready to stretch this one out after Forrest had a basket and two foul shots to put the Seminoles up 69-64 with 4:19 to go. But Jaron Blossomgame answered with

a basket and Mitchell hit a 3-pointer to tie things once more. Blossomgame finished with a game-high 24 points. Isaac had 14 points and Dwayne Bacon added 12 for Florida State.

Florida State 76, Clemson 74 Littlejohn Coliseum • February 25, 2017

FI. State	Min 29	FG 5-8	3FG 2-3	FT 2-2	O-D 1-2	Reb 3	F 3	A 1	T 1	B	S	Pts 14
	31	3-14	1-6	5-5	0-3	3	2	1	3	0	1	12
Bacon	31 10	2-3	0-0	5-5 4-4	3-0	3	4	0	0	0	0	8
Ojo								2	1			5
Mann	19	2-2	1-1	0-0	3-1	4	5			0	3	
Rathan-Mayes		5-12	0-3	5-6	0-4	4	3	7	1	0	1	15
Cofer	9	1-1	1-1	0-0	0-0	0	3	0	0	0	0	3
Walker	3	0-1	0-1	0-2	0-1	1	0	0	0	0	0	0
Forrest	22	2-4	0-0	5-7	1-4	5	2	2	0	1	1	9
Savoy	4	0-0	0-0	0-0	0-0	0	1	0	1	0	0	0
Angola-Rodas	9	1-3	0-2	0-0	1-0	1	1	0	0	1	0	2
Koumadje	10	1-1	0-0	0-0	2-1	3	1	0	0	1	0	2
Smith	19	2-4	0-0	2-2	0-2	2	3	0	3	0	1	6
Team					2-2	4						
								40	40		-	70
Totals	200	24-53	5-17	22-28	13-20	33	28	13	10	4	7	76
Totals	200 Min	24-53 FG	5-17 3FG	22-28 FT	13-20 O-D	33 Reb	28 F	13 A	10 T	4 B	s	/ b Pts
Clemson												
	Min	FG	3FG	FT	O-D	Reb	F	Α	Т	В	s	Pts
Clemson Blossomgame	Min 38	FG 7-11	3FG 1-1	FT 9-9	O-D 3-5	Reb 8	F 0	A 0	T 3	B	S	Pts 24
Clemson Blossomgame Grantham	Min 38 23 9	FG 7-11 2-5	3FG 1-1 1-3 0-0	FT 9-9 0-0 0-0	O-D 3-5 0-0 0-1	Reb 8 0 1	F 0 1	A 0	T 3	B 0	S 1	Pts 24 5 2
Clemson Blossomgame Grantham Thomas	Min 38 23 9 24	FG 7-11 2-5 1-1 4-8	3FG 1-1 1-3 0-0 2-3	FT 9-9 0-0 0-0 5-8	O-D 3-5 0-0 0-1 0-3	Reb 8 0 1	F 0 1	A 0 1 0	T 3 1	B 0 0 0	S 1 1 1	Pts 24 5
Clemson Blossomgame Grantham Thomas Mitchell Holmes	Min 38 23 9 24 29	FG 7-11 2-5 1-1 4-8 1-6	3FG 1-1 1-3 0-0 2-3 0-2	FT 9-9 0-0 0-0 5-8 4-5	O-D 3-5 0-0 0-1 0-3 1-2	Reb 8 0 1 3	F 0 1 4 4	A 0 1 0 0 2	T 3 1 0 4 0	B 0 0 0 0 0	S 1 1 1 1 1 1	Pts. 24 5 2 15 6
Clemson Blossomgame Grantham Thomas Mitchell Holmes Hudson	Min 38 23 9 24 29 3	FG 7-11 2-5 1-1 4-8 1-6 0-0	3FG 1-1 1-3 0-0 2-3 0-2 0-0	FT 9-9 0-0 0-0 5-8 4-5 0-0	O-D 3-5 0-0 0-1 0-3 1-2 0-0	Reb 8 0 1 3 3	F 0 1 4 4 1 2	A 0 1 0 0 2 0	T 3 1 0 4	B 0 0 0 0 0 0 0	S 1 1 1 0 1 0	Pts 24 5 2 15 6 0
Clemson Blossomgame Grantham Thomas Mitchell Holmes Hudson Reed	Min 38 23 9 24 29 3 24	FG 7-11 2-5 1-1 4-8 1-6 0-0 3-10	3FG 1-1 1-3 0-0 2-3 0-2 0-0 0-1	FT 9-9 0-0 0-0 5-8 4-5 0-0 4-4	O-D 3-5 0-0 0-1 0-3 1-2 0-0 0-2	Reb 8 0 1 3 3 0 2	F 0 1 4 4 1 2 2	A 0 1 0 0 2 0 4	T 3 1 0 4 0 0 1	B 0 0 0 0 0 0 0	S 1 1 1 0 1 0 1	Pts. 24 5 2 15 6 0 10
Clemson Blossomgame Grantham Thomas Mitchell Holmes Hudson Reed DeVoe	Min 38 23 9 24 29 3 24 19	FG 7-11 2-5 1-1 4-8 1-6 0-0 3-10 0-1	3FG 1-1 1-3 0-0 2-3 0-2 0-0 0-1 0-1	FT 9-9 0-0 0-0 5-8 4-5 0-0 4-4 0-0	O-D 3-5 0-0 0-1 0-3 1-2 0-0 0-2	Reb 8 0 1 3 3 0 2 1	F 0 1 4 4 1 2 2 2	A 0 1 0 0 2 0 4 0	T 3 1 0 4 0 0 1 1	B 0 0 0 0 0 0 0 0	S 1 1 1 0 1 0 1 0	Pts 24 5 2 15 6 0 10 0
Clemson Blossomgame Grantham Thomas Mitchell Holmes Hudson Reed DeVoe Djitte	Min 38 23 9 24 29 3 24	FG 7-11 2-5 1-1 4-8 1-6 0-0 3-10	3FG 1-1 1-3 0-0 2-3 0-2 0-0 0-1	FT 9-9 0-0 0-0 5-8 4-5 0-0 4-4	O-D 3-5 0-0 0-1 0-3 1-2 0-0 0-2 0-1 5-4	Reb 8 0 1 3 3 0 2 1 9	F 0 1 4 4 1 2 2	A 0 1 0 0 2 0 4	T 3 1 0 4 0 0 1	B 0 0 0 0 0 0 0	S 1 1 1 0 1 0 1	Pts. 24 5 2 15 6 0 10
Clemson Blossomgame Grantham Thomas Mitchell Holmes Hudson Reed DeVoe	Min 38 23 9 24 29 3 24 19	FG 7-11 2-5 1-1 4-8 1-6 0-0 3-10 0-1	3FG 1-1 1-3 0-0 2-3 0-2 0-0 0-1 0-1 0-0	FT 9-9 0-0 0-0 5-8 4-5 0-0 4-4 0-0	O-D 3-5 0-0 0-1 0-3 1-2 0-0 0-2	Reb 8 0 1 3 3 0 2 1	F 0 1 4 4 1 2 2 2	A 0 1 0 0 2 0 4 0	T 3 1 0 4 0 0 1 1	B 0 0 0 0 0 0 1	S 1 1 1 0 1 0 1 0	Pts 24 5 2 15 6 0 10 0

FG% - Florida State, .453, Clemson, 449. 3FG% - Florida State, .294, Clemson, .364. FT% - Florida State, .821. Clemson, .813. Technical Fouls: Florida State - None. Clemson -- None. Referees - Tim Nestor, Ron Groover, Jerry Heater. Attendance: 9,000

Florida State 37 Clemson 74

GAME 30 -- DUKE 75, FLORIDA STATE 70

DURHAM N.C. -- Frank Jackson scored a season-best 22 points and Duke beat Florida State 75-70. Amile Jefferson, playing in his final game at Cameron Indoor Stadium, added 14 points and 11 rebounds while Luke Kennard finished with 17 points for the Blue Devils. Jayson Tatum added 15 points for Duke, which avenged a 16-point loss last month in Tallahassee. Dwayne Bacon scored 19 points and Xavier Rathan-Mayes had 15 for the Seminoles who had their two-game winning streak snapped. Florida State pulled to 71-63 on Bacon's free throw with 2:23 to play before Tatum countered with a jumper to put Duke up by 10 points. Jackson then rebounded Jonathan Isaac's missed 3 and Duke went to work on the clock, with Tatum graphing a key rebound of his own miss to help the Blue Devils keep the ball away.

Duke 75. Florida State 70 Cameron Indoor Stadium • February 28, 2017

FI. State Isaac Ojo Bacon Mann Rathan-Mayes Cofer Walker Forrest Savoy Angola-Rodas Koumadje Smith Team	Min 25 10 31 24 31 11 15 19 9 12 6 7 200	FG 3-7 1-5 6-9 1-6 7-13 2-3 3-4 2-5 1-2 3-6 0-2 0-3	3FG 1-3 0-0 2-4 1-2 0-0 0-1 0-0 0-0 1-2 0-1 0-0 0-0 5-13	FT 1-2 0-0 5-5 0-0 1-3 0-0 1-2 1-1 0-0 0-2 0-2 0-0 11-17	O-D 2-6 2-2 2-1 2-1 0-1 0-4 6-3 0-1 1-0 0-0 1-1 1-0 17-21	Reb 8 4 3 3 1 1 4 9 1 1 0 2 1 38	F 2 1 4 1 2 3 2 2 0 1 0 1 1 19	A 1 0 3 0 1 0 1 2 0 0 0 0 8	T 1 0 3 0 2 0 2 2 0 0 0 2 2 1 1 1 1 1 1 1 1 1 1	B 0 1 0 0 0 0 0 0 0 2 0 3	\$ 0 0 0 1 0 0 1 1 0 0 0 4	Pts. 8 2 19 3 15 4 3 5 3 8 0 0 70
Duke Tatum Jefferson Kennard Jones Jackson Giles Allen Bolden Pagliuca Robinson Team Totals	Min 39 31 40 34 33 5 15 1 1 1	FG 5-13 6-6 5-13 2-9 8-15 0-0 1-3 0-0 0-0 27-59	3FG 1-5 0-0 2-5 1-3 3-4 0-0 0-0 0-0 0-0 0-0 7-18	FT 4-4 2-5 5-6 0-0 3-4 0-0 0-0 0-0 0-0 14-19	O-D 1-8 3-8 3-3 3-0 1-3 1-0 0-2 0-0 0-0 0-0 14-24	Reb 9 11 6 3 4 1 2 0 0 0 2 38	F 3 2 3 3 1 0 1 0 0 16	A 4 0 2 0 1 0 0 0 7	T 5 2 3 1 1 0 1 0 0 0 1 14	B 2 4 0 0 0 0 0 0 0 6	\$ 2 1 0 1 0 0 1 0 0 0 5	Pts. 15 14 17 5 22 0 2 0 0 0 0 75

EG% - Florida State, 415 Duke, 458, 3EG% - Florida State, 385 Duke .389. FT% - Florida State, .647. Duke, .737. Technical Fouls: Florida State - None. Duke -- None. Referees - Bill Covington, Jr., Doug Shows, Bert Smith. Attendance: 9.314

2016-17 BOX SCORES

Florida State 23 47 - 70 Duke 34 41 - 75

GAME 31 - FLORIDA STATE 66, MIAMI 57

TALLAHASSEE, Fla. -- Florida State's 66-57 victory over No. 25 Miami on Saturday gave the 15th-ranked Seminoles a double-bye in the Atlantic Coast Conference Tournament and their first unbeaten home season in 41 years. Florida State (24-7, 12-6) will be the second seed for the tournament, which begins Tuesday at Barclay's Center in Brooklyn, New York. It is their highest seeding since they were second in 1993. Florida State, Louisville and Notre Dame are tied for second but the Seminoles have the higher seed based on a better combined record over the Irish and Cardinals. The win also wrapped up the Seminoles' first unbeaten home season since 1975-76 They are 18-0 at the Tucker Center this season, with six wins against ranked teams. They have won 21 straight at home dating to last season. The first half saw five ties and nine lead changes as Florida State led 37-34 at halftime. Miami's Davon Reed, who had 22 points, started the second half with a 3-pointer to tie the game at 37 before FSU went on a 12-3 run to take control. Jarquez Smith, who was one of two seniors playing his final home game, had five of his 11 points during the run. A dunk by Bacon with 4:19 remaining gave the Seminoles a 59-48 lead but the Hurricanes went on a 9-2 run to close within 61-57 with 19 seconds remaining. FSU closed it out by scoring the final five points.

Florida State 66, Miami 57 Donald L. Tucker Center • March 4, 2017

Miami Murphy Newton Lawrence Reed Brown Vasiljevic Izundu Huell Team	Min 33 25 26 39 32 19 11 15	FG 2-5 1-7 0-2 6-11 4-9 3-7 0-0 2-2	3FG 0-0 0-0 0-2 4-7 2-3 2-5 0-0 0-0	FT 0-1 3-4 2-4 6-6 0-0 1-2 0-0 1-2 13-19	O-D 1-8 0-2 0-1 0-6 0-0 0-3 1-1 0-2 2-0 4-23	Reb 9 2 1 6 0 3 2 2 2 2 27	F 1 0 3 2 3 0 3 1	A 0 1 1 6 1 0 0 9	T 1 2 2 3 1 1 1 2	B 0 0 0 0 1 0 0 1	\$ 0 1 0 0 2 0 0 1 4	Pts. 4 5 2 22 10 9 0 5 5 57
iotais	200	10-40	0-17	10-10	4-23	21	10	,	10	-	7	31
FI. State Isaac Smilth Ojo Bacon Rathan-Mayes Cofer Walker Forrest Savoy Angola-Rodas Mann Koumadje Team Totals	5 15 8 5	FG 0-3 5-10 0-2 8-17 3-7 0-0 1-4 0-0 1-3 1-3 3-5 3-3	3FG 0-2 0-0 0-0 2-8 1-4 0-0 0-1 0-0 1-3 0-1 0-0 0-0 4-19	FT 2-2 1-1 0-0 5-7 0-2 0-0 1-1 0-0 2-2 1-2 0-0 12-17	O-D 0-3 3-2 1-3 0-2 0-2 0-1 1-1 0-1 0-2 0-1 4-2 1-1 1-2 11-23	Reb 3 5 4 2 2 1 2 1 2 1 6 2 3 34	F 3 1 2 2 1 0 1 0 0 0 2 4 16	A 1 1 0 2 4 0 1 2 0 0 2 0 1 2 0 1 1 1 1 1 1 1 1 1 1	T 1 1 1 1 2 1 0 0 0 0 0 2 0	B 1 0 1 0 0 0 0 0 0 1 4	\$ 0 0 0 1 0 0 0 1 0 0 3	Pts. 2 11 0 23 7 0 3 0 3 4 7 6

FG% - Miami, .419, Florida State, .439. 3FG% - Miami, .471, Florida State, .211. FT% - Miami, .684. Florida State, .706. Technical Fouls: Miami - None. Florida State - None. Referees - Jamie Luckie, Tim Comer, Ray Styons.

Miami 34 23 - 57 Florida State 37 29 - 66

GAME 32 -- FLORIDA STATE 74, VIRGINIA TECH 68

BROOKLYN, N.Y. – Dwayne Bacon scored 15 of his 17 points in the second half and No. 16 Florida State defeated Virginia Tech, 74-68, in the quarterfinals of the ACC Tournament at the Barclays Center. The Seminoles finished the game with 18 offensive rebounds and 16 second chance points. Freshman Jonathan Isaac added 11 points and 12 rebounds for Florida State which outrebounded the Hokies by a 45-31 margin and outscored them by a 42-20 margin in the paint. Sophomore Terance Mann totaled 11 points including a tie-breaking 3-pointer with 8:49 left in the Seminoles' decisive surge late in the game. Florida State benefitted from second-half runs of 13-0 and 18-1 to take control of the game. Zach LeDay led the seventh-seeded Hokies with 22 points and nine rebounds but Florida State seized control of the game when he went to the bench with four fouls in the second half. Seth Allen scored 17 points.

Florida State 74, Virginia Tech 68 Barclays Center • March 9, 2017

Va. Tech	Min	FG	3FG	FT	O-D	Reb	F	Α	Т	В	S	Pts.
Sy	9	1-2	0-0	0-0	0-1	1	2	0	2	0	0	2
Outlaw	29	1-4	1-4	0-0	0-5	5	3	0	2	0	0	3
Robinson	35	4-9	3-5	3-3	0-2	2	4	6	1	0	0	14
Bibbs	33	3-9	1-5	0-0	1-2	3	2	2	1	0	0	7
Hill	28	1-3	0-1	1-1	0-3	3	2	0	1	0	0	3
Allen	36	4-13	3-8	6-9	1-1	2	1	5	5	0	2	17
Leday, Z.	30	6-12	0-2	10-12	3-6	9	4	1	1	0	1	22
Team					3-3	6			2			
Totals	200	20-52	8-25	20-25	8-23	31	18	14	15	0	3	68

Fl. State	Min	FG	3FG	FT	O-D	Reb	F	Α	Τ	В	S	Pts.
Isaac	32	4-13	1-4	2-2	5-7	12	2	1	1	2	1	11
Ojo	8	3-5	0-0	0-0	0-0	0	3	0	0	1	2	6
Bacon	30	4-17	0-5	9-10	1-6	7	3	0	1	0	3	17
Mann	30	5-7	1-1	0-0	6-3	9	1	1	2	0	1	11
Rathan-Mayes	28	4-11	1-4	0-1	1-3	4	1	6	3	0	1	9
Cofer	18	2-3	0-0	2-2	0-3	3	2	0	0	0	1	6
Walker	12	1-3	0-1	1-2	0-2	2	3	4	1	0	1	3
Forrest	7	0-2	0-0	0-0	0-0	0	1	0	0	0	1	0
Savoy	5	0-1	0-1	0-0	0-0	0	0	0	0	0	0	0
Angola-Rodas	11	2-2	0-0	2-2	2-1	3	0	0	1	0	0	6
Koumadje	10	1-1	0-0	3-4	0-1	1	1	0	0	2	0	5
Smith	9	0-0	0-0	0-0	1-1	2	2	0	1	1	1	0
Team					2-0	2						
Totals	200	26-65	3-16	19-23	18-27	45	19	12	10	6	12	74

FG% - Virginia Tech, .385, Florida State, .400. 3FG% - Virginia Tech, .320, Florida State, .188. FT% - Virginia Tech, .800. Florida State, .826. Technical Fouls: Virginia Tech - None. Florida State - None. Referees - Ted Valentine, Bill Covington, Jr., Brian Dorsey. Attendance: 17,732

Virginia Tech	35	33	-	68
Florida State	33	41	-	74

GAME 33 -- NOTRE DAME 77. FLORIDA STATE 73

BROOKLYN, N.Y. — Steve Vasturia and Bonzie Colson each scored 18 points and No. 22 Notre Dame knocked off No. 16 Florida State 77-73 to advance to the Atlantic Coast Conference tournament title game for the second time in three years. Dwayne Bacon led Florida State with 18 points. Notre Dame used a 23-8 run to end the first half that put the Irish up 42-26. Florida State whittled the lead down thanks to Braian Angola-Rodas, who scored 14 of the Seminoles' 15 points in one stretch, including a 3-pointer that made it 63-55 with 8:23 left in the second half. A driving hoop by Vasturia and a hustle putback by Colson nudged the lead back to 12 a little more than a minute later. The Irish went 13 for 27 from 3-point range.

Notre Dame 77, Florida State 73 Barclays Center • March 10, 2017

ND Beachem Colson Pflueger Farrell Vasturia Torres Gibbs Ryan Geben	Min 33 37 29 36 34 5 9 13 4	FG 2-9 7-13 2-3 6-15 7-13 0-0 0-1 4-5 0-0	3FG 1-6 0-0 2-3 3-8 4-5 0-0 0-1 3-4 0-0	FT 1-1 4-6 2-3 0-1 0-0 1-2 0-0 0-0 0-0	0-D 0-7 2-4 0-5 0-0 1-1 0-1 0-0 0-0	Reb 7 6 5 0 2 1 0 0	F 1 2 2 2 4 1 0 0 2	A 1 2 2 6 2 0 2 1	T 1 1 0 2 3 1 0 0 0	B 1 0 0 1 0 1 0 0	\$ 2 1 1 1 3 0 0 0 0 0	Pts. 6 18 8 15 18 1 0 11 0
Team					0-2	2			1			
Totals	200	28-59	13-27	8-13	3-20	23	14	17	9	4	8	17
FI. State Cofer Isaac Bacon Mann Rathan-Mayes Walker Forrest Savoy Angola-Rodas Smith Koumadje Ojo	8 10 1	FG 1-2 2-7 9-14 3-5 5-12 1-1 1-3 0-0 5-8 0-3 2-2 0-0	3FG 0-0 0-2 0-2 0-1 1-3 0-0 0-0 4-7 0-0 0-0 0-0	FT 0-0 1-3 0-0 1-1 2-3 0-0 1-1 0-0 3-4 1-2 1-2 0-0	O-D 1-1 1-14 2-7 1-0 0-3 0-0 1-1 0-0 0-1 1-1 1-1	Reb 2 15 9 1 3 0 2 0 1 2 2 2 2	F 0 2 1 1 3 0 0 0 4 3 2 1	A 1 2 0 0 5 0 0 2 0 0 0	T 2 4 4 3 1 1 1 0 0 1 1 0 1	B 0 2 0 0 0 0 0 0 0 0 0 0	\$ 1 1 0 0 1 0 0 0 0 0 0 0	Pts. 2 5 18 7 13 2 3 0 17 1 5 0
Team Totals	200	29-57	5-15	10-16	0-2 9-32	2 41	17	10	18	2	4	73

FG% - Notre Dame, .475, Florida State, .509. 3FG% - Notre Dame, .481, Florida State, .333. FT% - Notre Dame, .615. Florida State, .625. Technical Fouls: Notre Dame -- None. Florida State -- None. Referees - Jamie Luckie, Tim Nestor, Bert Smith. Attendance: 18, 109

Notre Dame 42 35 - 77 Florida State 26 47 - 73

GAME 34 -- FLORIDA STATE 86, FLORIDA GULF COAST 80

ORLANDO, Fla. – Third-seeded Florida State held off No. 14 Florida Gulf Coast 86-80 in a West Region game in the 2017 NCAA Tournament. The Seminoles made some clutch free throws and came up with stops in the waning moments to spoil the Eagles' upset bid. Both teams like to dominate the paint, but the Eagles found that hard to do with 7-foot-1 Michael Ojo and 7-4 Christ Koumadje taking turns protecting the rim. That forced FGCU to rely heavily on its perimeter shooting, which wasn't the Eagles strength. The Seminoles had nine blocked shots on the night while holding the Eagles to 29 percent shooting from 3-point range and 41 percent from the field. FSU shot nearly 56 percent from the field while shooting primarily high-percentage shots. Brandon Goodwin led the Eagles with 28 points and Zach Johnson added 17.

Florida State 86, Florida Gulf Coast 80 Amway Center • March 16, 2017

FGCU Morant Norelia Goodwin Johnson Terrell Reid Tucker Mickle Simmons Team Totals	Min 18 32 38 33 29 3 17 15 15	FG 2-3 3-8 12-27 5-16 3-8 0-1 2-5 1-1 1-1 29-70	3FG 0-0 0-0 2-10 3-9 2-6 0-1 1-2 0-0 0-0	FT 1-3 3-5 2-2 4-5 1-2 0-0 3-3 0-0 0-0 14-20	O-D 0-5 1-5 0-1 2-2 0-0 0-0 0-0 1-3 0-1 3-2 7-19	Reb 5 6 1 4 0 0 0 4 1 5 26	F 0 2 4 3 3 1 4 3 23	A 0 3 7 5 3 0 0 0	T 0 1 5 2 2 0 0 0 1 111	B 0 0 0 0 0 1 0 0 1	\$ 0 0 1 2 1 0 1 1 0 6	Pts. 5 9 28 7 9 0 8 2 2 80
FI. State	Min 34	FG 5-8	3FG 1-3	FT 6-9	O-D 0-10	Reb 10	F 2	A 5	T	B	S	Pts. 17
Ojo	11	3-4	0-0	0-9	1-1	2	4	0	2	2	1	6
Bacon	34	11-17	0-3	3-4	0-9	9	0	2	3	0	2	25
Mann	26	3-5	1-0	5-7	1-4	5	4	0	1	0	0	11
Rathan-Mayes			1 0									
		2-7	0-4	5-10	2-3						1	10
Cofer	33 7	2-7 1-1	0-4 0-0	5-10 0-0	2-3 0-2	5	1	5	3	0	1	10 2
Cofer		1-1	0-0	0-0	0-2	5		5	3	0		10 2 4
	7					5	1	5	3	0	0	2
Cofer Walker	7 7	1-1 1-2	0-0 0-0	0-0 2-4	0-2 0-0	5 2 0	1 1 1	5 0 0	3 1 0	0 0	0	2
Cofer Walker Forrest	7 7 8	1-1 1-2 1-1	0-0 0-0 0-0	0-0 2-4 0-0	0-2 0-0 1-0	5 2 0 1	1 1 1 0	5 0 0	3 1 0 2	0 0 0	0 0	2 4 2
Cofer Walker Forrest Savoy	7 7 8 2	1-1 1-2 1-1 0-2	0-0 0-0 0-0 0-2	0-0 2-4 0-0 0-0	0-2 0-0 1-0 0-0	5 2 0 1	1 1 1 0 1 1	5 0 0 1	3 1 0 2 1	0 0 0 0 0	0 0 0 1	2 4 2 0
Cofer Walker Forrest Savoy Angola-Rodas Koumadje Smith	7 7 8 2 11	1-1 1-2 1-1 0-2 0-2	0-0 0-0 0-0 0-0 0-2 0-1	0-0 2-4 0-0 0-0 2-3	0-2 0-0 1-0 0-0 0-3 1-2 0-0	5 2 0 1 0 3 3	1 1 1 0 1	5 0 0 1 0 3	3 1 0 2 1 0	0 0 0 0 0 0	0 0 0 1	2 4 2 0 2
Cofer Walker Forrest Savoy Angola-Rodas Koumadje	7 7 8 2 11 21	1-1 1-2 1-1 0-2 0-2 3-4	0-0 0-0 0-0 0-2 0-1 0-0	0-0 2-4 0-0 0-0 2-3 1-2	0-2 0-0 1-0 0-0 0-3 1-2	5 2 0 1 0 3 3	1 1 1 0 1 1	5 0 0 1 0 3	3 1 0 2 1 0	0 0 0 0 0 0 4 0	0 0 0 1 0 2	2 4 2 0 2 7

FG% - Florida Gulf Coast, .448, Florida State, .556. 3FG% - Florida Gulf Coast, .286, Florida State, .154. FT% - Florida Gulf Coast, .700. Florida State, .615. Technical Fouls: Florida Gulf Coast - None. Florida State - None. Referees - Terry Wymer, Tim Clougherty, Pat Evans. Attendance: 15 880

Florida Gulf Coast 36 44 - 80 Florida State 40 46 - 86

GAME 35 -- XAVIER 91, FLORIDA STATE 66

ORLANDO, Fla. – The 11th-seeded Musketeers dominated third-seeded Florida State 91-66 during Saturday's second round of the NCAA Tournament. Xavier, which knocked off No. 6 Maryland in the first round, hit big shots on the perimeter and then forced FSU to try to shoot long range by sitting in a 2/3 zone much of the game. Led by Gates' four 3-pointers, the Musketeers converted 11 of 17 from beyond the arc, nearly 65 percent shooting. The Seminoles, meanwhile, hit just 4 of 21 3-point attempts as they struggled to make up ground. Xavier's bench outscored the Seminoles 27-17.

Xavier 91, Florida State 66 Amway Center • March 18, 2017

T		2	0-0 1-2	4-5 0-0 0-0	0-0 0-0 0-0 0-0	1-0 0-0 0-5 0-0 0-0	1 0 5 0	0 0 1 0 2	0 0 2 0	0 0 0 1 0	0 0 0 0 1	0 0 0 0 0	0 0 14 0 2
	O'Mara Team Totals	21 200	2-2 30-54	0-0 11-17	7-7 20-26	0-5 3-4 7-29	5 7 36	2 20	3 20	1	3	1	11 91
Istance Istanc	FI. State saacc Djo Bacon Mann Nathan-Mayes Cofer Walker Forrest Bavoy Ingola-Rodas Koumadje Smith Hillen Feam	Min 33 15 34 20 33 9 9 9 14 11 4 7 2	FG 4-7 0-0 9-18 0-2 7-15 0-1 0-3 2-5 1-5 0-0 1-1 0-0	3FG 0-1 0-0 0-5 0-2 1-5 0-0 0-1 0-0 2-4 1-3 0-0 0-0 0-0	FT 0-1 4-4 2-2 1-2 1-3 0-0 0-0 4-5 2-2 0-0 0-0 14-19	O-D 1-11 1-1 2-3 0-0 3-4 2-0 0-0 0-0 0-0 0-1 0-0 1-1 0-0 1-1 11-22	Reb 12 2 5 0 7 2 0 0 0 1 0 2 0 2 3 3	F 5 1 2 2 4 2 1 0 2 2 1 2 0	A 1 0 3 1 3 0 0 2 0 0 0 0	T 0 1 2 0 4 1 1 0 0 0 0 0 0 0	B 1 0 0 0 0 1 0 0 0 0 1	\$ 1 0 1 1 1 0 0 0 3 0 0 0 0 0 0	Pts. 8 4 20 1 16 0 0 0 10 5 0 2 0

FG% - Xavier, .556, Florida State, .400. 3FG% - Xavier, .647, Florida State, .190. FT% - Xavier, .769. Florida State, .737. Technical Fouls: Xavier -- None. Florida State -- None. Referees -- Mike Eades, Tim Clougherty, Pat Adams. .4ttendance: 17.308

 Xavier
 44
 47
 91

 Florida State
 34
 32
 68

2016-17 GAME-BY-GAME STATS

2016-17 GAME-BY-GAME POINTS, REBOUNDS AND ASSISTS

Opponent	Cofer	Isaac	Walker	Forrest	Bacon	Savoy	Angola
Charleston Southern	4-1-1	10-3-1	4-2-1	7-6-1	23-9-2	DNP	5-1-1
lona	13-6-0	20-6-0	6-1-0	10-3-2	10-3-22	DNP	2-5-1
Winthrop	2-1-0	14-5-0	5-2-2	9-3-2	15-2-3	DNP	11-1-1
Detroit Mercy	DNP	14-10-2	9-1-1	12-3-5	22-1-1	DNP	4-3-2
vs. Temple	5-2-0	19-7-3	7-2-1	4-1-0	22-2-1	DNP	0-0-1
vs. Illinois	4-2-1	15-7-1	13-4-1	7-5-2	17-2-1	DNP	3-1-2
Minnesota	0-0-0	14-13-1	4-0-1	5-3-2	18-5-2	0-0-0	1-1-1
at George Washington	2-4-0	DNP	11-1-1	2-2-5	10-6-0	6-1-1	3-2-0
Southern Miss	DNP	DNP	9-3-5	4-9-1	13-5-2	27-0-0	5-3-3
Nicholls State	DNP	DNP	5-2-4	13-6-6	16-5-4	18-2-3	14-2-5
Florida	0-0-0	9-6-0	0-1-0	8-1-1	24-3-2	3-0-0	6-5-2
vs. Manhattan	9-1-0	9-9-0	DNP	10-3-3	16-4-1	5-1-0	6-2-2
Samford	1-5-0	5-4-0	DNP	8-4-1	14-6-2	1-0-1	7-0-1
Wake Forest	0-1-0	12-9-2	13-2-1	3-3-1	23-2-1	0-0-0-	4-1-0
at Virginia	5-4-0	5-9-0	2-0-1	0-2-2	29-1-0	DNP-	0-0-0
Virginia Tech	0-1-0	13-8-2	7-2-0	0-1-2	17-6-1	11-0-0	3-4-3
Duke	2-0-0	11-5-1	2-1-1	3-0-1	13-6-5	6-2-0	0-3-2
at North Carolina	2-3-1	17-12-2	6-0-1	3-2-1	18-2-2	10-3-0	0-1-1
Louisville	2-4-0	23-10-1	9-0-1	4-2-1	11-4-2	12-1-0	DNP
Notre Dame	0-0-0	16-10-2	2-1-0	2-0-0	16-3-2	0-0-0	0-0-0
at Georgia Tech	2-2-0	6-8-1	0-1-1	7-6-1	12-1-1	6-4-0	3-3-1
at Syracuse	0-1-0	19-12-0	3-0-1	0-0-0	19-4-0	0-0-1	2-0-0
at Miami	2-3-0	15-7-2	2-1-1	2-1-0	15-1-3	3-0-0	0-0-0
Clemson	6-1-0	2-5-0	8-0-6	6-2-1	29-3-2	6-2-0	12-3-3
NC State	8-1-1	21-7-0	0-3-2	3-0-1	19-9-2	6-0-0	4-2-1
at Notre Dame	0-1-0	4-6-1	8-3-3	12-4-1	12-6-1	0-0-0	2-0-0
at Pittsburgh	4-6-1	11-6-1	2-0-1	4-0-2	0-2-1	4-2-0	9-1-0
Boston College	4-1-1	14-4-2	9-4-1	4-4-1	16-5-4	15-2-1	2-0-4
at Clemson	3-0-0	14-3-1	0-1-0	9-5-2	12-3-1	0-0-0	9-1-0
at Duke	4-1-0	8-8-1	3-4-1	5-9-2	19-3-3	3-1-0	8-1-0
Miami	0-1-0	2-3-1	3-2-1	0-1-2	23-2-2	3-2-0	4-1-0
vs. Virginia Tech	6-3-0	11-12-1	3-2-4	0-0-0	17-8-0	0-0-0	6-3-0
vs. Notre Dame	2-2-1	5-15-2	2-0-0	3-2-0	18-9-0	0-0-0	17-1-2
vs. Florida Gulf Coast	2-2-0	17-10-5	4-0-0	2-1-1	25-9-2	0-0-0	2-3-3
vs. Xavier	0-2-0	8-12-1	0-0-0	0-0-2	20-5-3	10-0-0	5-1-0



Opponent	Mann	Koumadje	Rathan-Mayes	Smith	Allen	Ojo
Charleston Southern	8-6-3	9-3-0	12-5-7	2-1-0	DNP	4-3-0
lona	12-6-3	2-0-0	9-4-2	12-7-0	DNP	3-2-0
Winthrop	8-7-1	14-3-0	7-3-9	2-5-0	DNP	13-10-0
Detroit Marcy	11-4-2	6-5-0	10-2-4	8-3-1	0-0-0	4-7-1
vs. Temple	10-5-3	2-0-0	11-1-6	0-1-1	DNP	6-4-0
vs. Illinois	1-2-2	0-1-0	10-0-2	0-0-0	DNP	2-6-0
Minnesota	4-5-1	7-3-1	7-3-1	3-0-0	DNP	12-5-0
at George Washington	6-4-3	8-4-0	11-6-5	2-4-2	3-2-0	3-4-0
Southern Miss	7-3-2	2-2-2	5-2-7	14-1-1	10-0-0	2-6-0
Nicholls State	4-1-0	9-5-0	16-5-7	2-0-0	11-2-3	10-2-0
Florida	16-102	0-2-0	7-2-2	2-4-0	DNP	8-7-1
vs. Manhattan	9-5-3	2-3-0	10-3-5	0-2-0	DNP	7-1-0
Samford	19-5-1	1-3-0	15-4-5	0-1-0	3-0-0	2-3-0
Wake Forest	4-2-2	2-1-1	23-7-2	2-2-1	DNP	2-3-0
at Virginia	6-3-2	0-0-0	10-4-3	3-3-0	DNP	0-6-0
Virginia Tech	22-9-1	2-0-0	4-1-8	12-4-0	0-0-0	2-1-0
Duke	13-7-1	0-0-0	21-2-3	8-5-1	DNP	9-1-0
at North Carolina	10-5-1	0-3-0	6-1-6	7-2-0	DNP	4-0-0
Louisville	0-0-2	2-2-0	8-4-7	10-5-1	0-0-0	2-1-0
Notre Dame	15-3-0	4-2-0	5-3-3	3-6-1	0-0-0	10-6-1
at Georgia Tech	2-5-3	2-1-0	5-2-2	6-0-0	0-1-0	5-1-0
at Syracuse	3-3-2	2-2-0	16-3-5	6-9-4	0-0-1	0-2-0
at Miami	11-3-2	4-2-0	13-3-4	3-1-0	DNP	5-2-0
Clemson	11-4-4	6-1-0	6-2-9	2-3-1	9-0-0	6-1-0
NC State	8-10-5	5-2-0	8-3-4	0-4-1	2-0-0	11-6-3
at Notre Dame	15-41	0-0-0	11-1-3	6-5-0	DNP	2-3-0
at Pittsburgh	10-7-0	2-0-0	12-1-6	4-2-0	DNP	8-2-1
Boston College	4-3-0	4-4-0	7-5-10	10-4-1	4-1-0	4-0-0
at Clemson	5-4-2	2-3-0	15-4-7	6-2-0	DNP	8-3-0
at Duke	3-3-0	0-0-0	15-1-1	0-2-0	DNP	2-4-0
Miami	7-6-2	6-2-0	7-2-4	11-5-1	DNP	0-4-0
vs. Virginia Tech	11-9-1	5-1-0	9-4-6	0-2-0	DNP	6-0-0
vs. Notre Dame	7-1-0	1-2-0	13-3-5	5-2-0	DNP	0-2-0
vs. Florida Gulf Coast	11-5-0	7-3-4	10-5-5	0-2-0	DNP	6-2-0
vs. Xavier	1-0-1	0-0-0	16-7-3	2-2-0	0-0-0	4-2-0



2016-17 GAME-BY-GAME TEAM STATS

		The state of the s													
Teams	FGM-A	Pct.	3PM-A	Pct.	FTM-A	Pct.	Ast.	то	Blk.	Stl.	PF-D	OR-DR	Reb.	Half	Final
Charleston Southern Florida State	24-60	.400	7-25	.280	12-19	.632	11	15	6	3	19-0	8-22	30	32	67
	33-67	. 493	7-21	. 333	15-19	.789	17	10	7	9	18-0	11-31	42	38	88
lona	25-67	.373	9-31	.290	19-24	.792	12	14	3	10	27-3	12-19	31	32	78
Florida State	34-59	.576	4-17	.235	27-40	.675	10	20	4	6	21-1	13-32	45	47	99
Winthrop	28-64	.438	7-23	.304	23-33	.697	17	31	2	1	25-1	11-24	35	46	86
Florida State	35-72	. 486	8-20	. 400	22-29	.759	18	7	3	7	26-0	13-30	43	53	100
Detroit Mercy	28-68	.412	8-22	.364	7-13	.538	14	16	2	4	22-0	12-19	31	35	71
Florida State	40-70	. 581	1-14	. 071	19-26	; 731	18	8	6	11	14-0	12-19	41	48	100
Temple	29-62	.468	11-21	.524	20-27	.741	12	12	9	5	18-0	17-19	36	31	89
Florida State	33-60	. 550	8-18	. 444	12-18	. 667	17	13	5	5	22-1	11-19	30	41	86
Florida State Illinois	26-54 19-58	. 481 .328	9-15 5-22	.600 .227	11-19 18-21	.579 .857	12 11	9 11	7 0	5 2	18-0 19-0	9-24 16-25	33 41	30 27	72 61
Minnesota	19-59	.322	7-21	.333	22-36	.611	18	17	4	5	28-1	14-21	36	33	67
Florida State	23-54	. 426	2-16	. 125	27-40	. 685	10	15	4	5	25-0	12-29	41	31	75
Florida State George Washington	27-66 14-62	. 409 .226	8-22 4-23	.364 .174	5-8 16-24	.625 .667	17 6	12 18	6 4	10 7	20-1 14-0	12-30 23-29	42 52	35 19	67 48
Southern Miss	19-63	.302	5-28	.179	6-9	.667	12	20	0	2	15-0	14-17	31	26	49
Florida State	36-60	. 600	14-29	. 483	12-13	.923	23	14	8	14	14-0	7-29	36	48	98
Nicholls State	21-62	.339	4-23	.174	17-22	.773	11	20	5	4	12-0	14-16	30	24	63
Florida State	45-72	.625	17-32	.531	11-12	.917	32	11	7	10	21-0	10-30	40	61	118
Florida	29-62	.458	4-16	.250	16-25	.640	9	9	2	5	24-1	9-24	33	34	78
Florida State	27-59	.458	4-15	. 267	25-33	.758	10	14	4	4	17-0	11-31	42	36	83
Manhattan	21-52	.562	9-24	.375	16-25	.667	10	18	0	7	31-0	10-23	23	41	67
Florida State	27-47	.563	2-6	.333	27-40	. 675	14	16	6	11	25-0	12-25	37	46	83
Samford	24-56	.429	9-25	.360	11-12	.917	12	14	1	3	19-0	5-25	30	27	68
Florida State	27-63	. 422	6-22	.273	16-22	.727	11	12	3	4	15-0	14-27	41	31	76
Wake Forest	26-60	.433	10-21	.475	10-16	.625	14	16	2	8	20-1	9-22	31	40	72
Florida State	28-55	. 509	9-25	. 360	23-31	. 742	11	13	4	11	17-0	8-27	35	39	88
Florida State	20-49 23-51	.408	8-15	. 533	12-24	.500	8	12	3	6	15-0	12-23	35	23	60
Virginia		.451	9-16	.563	3-5	.600	8	13	6	3	18-0	6-28	34	30	58
Virginia Tech	28-62	.452	4-15	.267	18-26	.692	7	16	4	7	25-1	13-21	34	37	78
Florida State	31-63	. 492	7-17	. 412	24-32	. 750	17	13	6	11	20-0	14-25	39	48	93
Duke	23-56	.411	7-24	.292	19-26	.731	10	16	2	5	21-0	10-20	30	37	72
Florida State	35-66	. 530	5-14	. 357	13-20	. 650	15	14	4	6	21-0	14-24	38	41	88
Florida State North Carolina	31-67 31-73	. 463 .425	9-28 8-19	. 321 .444	12-26 26-37	. 462 .703	15 12	15 15	5 0	8 8	27-0 22-0	9-25 21-35	34 56	41 50	83 96
Notre Dame	27-58	.466	15-21	.714	11-15	.733	18	18	2	6	21-0	8-21	29	33	80
Florida State	30-60	.500	7-17	. 412	16-23	. 696	15	16	11	8	18-1	11-23	34	39	83
Louisville	25-65	.385	2-12	.154	16-24	.667	7	10	4	3	26-1	15-28	43	35	68
Florida State	22-60	. 367	4-16	. 250	25-36	. 694	9	7	8	3	19-1	12-28	40	41	73
Florida State Georgia Tech	20-71 26-61	. 282 .426	6-25 5-16	.240 .313	10-16 21-31	.625 .677	10 20	9 12	5 6	7 5	21-0 19-0	14-25 14-39	39 53	15 41	56 78
Florida State Miami	27-52 19-42	. 519 .452	7-18 2-11	.389 .182	14-15 17-22	. 933 .773	12 5	9 14	4 1	11 5	19-0 11-0	10-17 10-16	27 26	31 34	75 57
Clemson	21-56	.375	8-21	.381	11-19	.579	11	22	3	6	15-0	15-15	30	25	61
Florida State	41-62	.661	17-30	. 567	10-12	. 833	26	14	5	9	18-0	7-22	29	51	109
NC State	28-60	.467	5-21	.238	10-17	.588	13	11	2	0	23-1	8-17	25	30	71
Florida State	34-70	.486	7-18	. 389	20-31	. 645	20	7	6	5	16-0	21-28	49	45	95
Florida State Notre Dame	31-66 29-59	.470 .492	3-15 7-22	.200 .318	7-22 19-21	.318 .905	10 15	9 13	6 4	8 6	19-0 17-0	9-25 7-34	34 41	31 40	72 84
Florida State Pittsburgh	26-57 26-51	.456 .510	5-18 10-22	.278 .455	9-15 18-22	.600 .818	12 14	9 8	5 2	5 6	21-0 17-0	10-21 7-23	31 30	37 41	66 80
Boston College	26-67	.388	10-31	.323	10-15	.667	12	15	2	4	16-0	11-27	38	31	72
Florida State	39-72	.542	12-29	. 414	14-17	. 724	26	8	3	7	14-0	6-32	38	55	104
Florida State Clemson	24-52 22-49	.453 .449	5-17 4-11	. 294 .364	23-28 26-32	. 821 .813	13 8	10 11	4 1	7 5	28-1 21-1	13-20 10-19	43 29	38 27	76 74
Florida State Duke	27-65 27-59	.415 .458	5-13 7-18	. 385 .389	11-17 14-19	. 647 .737	8 7	12 14	3 6	4 5	19-0 16-0	17-21 14-24	38 38	23 34	70 75
Miami	18-43	.419	8-17	.471	13-19	.684	9	13	2	4	13-0	4-23	27	34	57
Florida State	25-57	.439	4-19	.211	12-17	. 606	13	9	4	3	16-0	11-23	34	37	66
Virginia Tech	20-52	.385	8-25	.320	20-25	.800	14	15	0	3	18-0	8-23	31	25	68
Florida State	26-65		3-16	. 188	19-23	.826	12	10	6	12	19-0	18-27	45	33	74
Notre Dame Florida State	28-59 29-57	.475 . 509	13-27 5-15	.481 . 333	8-13 10-16	.615 . 625	17 10	9	4 2	8 4	14-0 17-0	3-20 9-32	23 41	42 26	77 83
Florida Gulf Coast	29-70	.414	8-28	.286	14-20	.700	18	11	1 9	6	23-0	7-19	26	36	80
Florida State	30-54	.556	2-13	. 154	24-39	. 615	16	16		9	19-0	9-37	46	40	86
Xavier	30-54	.556	11-17	.647	20-26	.769	20	9	3	4	20-0	7-29	36	44	91
Florida State	24-60	.400	4-21	.190	14-19	. 737	10	9	3	7	24-1	11-22	33	34	66
ioriua otate	Z4-00	.400	4-21	.150	14-13	.131	10	J	3	,	44-1	11-22	JJ	54	00

2016-17 INDIVIDUAL HIGHS/ACC REVIEW

20 POINT GAMES

Dwayne Bacon - 9

22 vs. Detroit Mercy; 22 vs. Temple; 24 vs. Florida; 23 vs. Wake Forest; 29 vs Florida; 29 vs. Clemson; 23 vs. Miami; 25 vs. Florida Gulf Coast; 20 vs. Xavier

Jonathan Isaac - 2

20 vs. Iona; 23 vs. Notre Dame

Xavier Rathan-Mayes - 2

23 vs. Wake Forest: 21 vs. Duke

PJ Savoy - 1 27 vs. Southern Miss

Terance Mann - 1

22 vs. Virginia Tech

10-REBOUND GAMES

Jonathan Isaac - 10

10 vs. Detroit Mercy; 13 vs. Minnesota; 12 vs. North Carolina; 10 vs. Notre Dame; 10 vs. Louisville; 12 vs. Syracuse; 12 vs. Virginia Tech; 15 vs. Notre Dame; 10 vs. Florida Gulf Coast; 12 vs. Xavier

Terance Mann - 2

10 vs. Florida; 10 vs. NC State

Michael Ojo - 1

10 vs. Winthrop

GAMES AS LEADING SCORER

Dwavne Bacon - 22

23 vs. Charleston Southern: 15 vs. Winthrop: 22 vs. Detroit Mercy; 22 vs. Temple; 17 vs, Illinois; 18 vs. Minnesota; 24 vs. Florida; 16 vs. Manhattan; 23 vs. Wake Forest; 29 vs. Florida; 18 vs. North Carolina; 16 vs. Louisville; 12 vs. Georgia Tech; 19 vs. Syracuse; 15 vs Miami; 16 vs. Boston College; 19 vs. Duke; 23 vs. Miami; 17 vs. Virginia Tech; 18 vs. Notre Dame; 25 vs. Florida Gulf Coast; 20 vs. Xavier

Jonathan Isaac - 7

20 vs. Iona; 23 vs. Notre Dame; 16 vs. Louisville; 19 vs. Syracuse; 15 vs. Miami; 21 vs. NC State; 11 vs. Pitt

Xavier Rathan-Mayes - 4

11 vs. George Washington; 23 vs. Wake Forest; 21 vs. Duke; 15 vs. Clemson

Terance Mann - 1

19 vs. Samford; 22 vs. Virginia Tech; 15 vs. Notre Dame

27 vs. Southern Miss: 18 vs. Nicholls State

CJ Walker - 1

11 vs. George Washington

GAMES AS LEADING REBOUNDER

Jonathan Isaac - 16

10 vs. Detroit Mercy; 7 vs. Temple; 7 vs. Illinois; 13 vs. Minnesota; 9 vs. Manhattan; 9 vs. Samford; 9 vs. Virginia; 12 vs. North Carolina; 10 vs. Notre Dame; 10 vs. Louisville; 8 vs. Georgia Tech; 7 vs. Miami; 5 vs. Clemson; 6 vs. Notre Dame; 15 vs. Notre Dame; 10 vs. Florida Gulf Coast: 12 vs. Xavier

Terance Mann - 6

10 vs. Florida; 9 vs. Virginia Tech; 7 vs. Duke; 10 vs. NC State; 7 vs. Pitt; 6 vs. Miami

Dwayne Bacon - 5

9 vs. Charleston Southern; 6 vs. George Washington; 6 vs. Samford; 6 vs. Notre Dame; 5 vs. Boston College

Xavier Rathan-Mayes - 3

6 vs. George Washington; 7 vs. Nicholls State; 5 vs. Boston College

9 vs. Southern Miss; 5 vs. Clemson; 9 vs. Duke

Jarquez Smith - 1

7 vs. lona

Michael Ojo - 1 10 vs. Winthrop

DOUBLE-DOUBLES

Jonathan Isaac - 8

14 points and 10 rebounds vs. Detroit Mercy; 14 points and 13 rebounds vs. Minnesota; 17 points and 12 rebounds vs. North Carolina; 23 points and 10 rebounds vs. Notre Dame: 16 points and 10 rebounds vs. Louisville; 19 points and 12 rebounds vs. Syracuse; 11 points and 12 rebounds vs. Virginia Tech; 17 points and 10 rebounds vs. Florida Gulf Coast

Michael Ojo - 1

13 points and 10 rebounds vs. Winthrop

Terance Mann - 1

16 points and 10 rebounds vs. Florida

2016-17 ACC STANDINGS

		(ONFERE	NCE		OVERALL						
STANDINGS	W	L	Pct	Home	Road	W	L	Pct	Home	Road	Neutral	Vs. Ranked Teams
North Carolina	14	4	.778	9-0	5-4	33	7	.825	16-0	7-5	10-2	10-5
Florida State	12	6	.667	9-0	3-6	26	9	.743	18-0	4-6	4-3	7-4
Louisville	12	6	.667	8-1	4-5	25	9	.735	161	5-5	4-3	5-8
Notre Dame	12	6	.667	7-2	5-4	26	10	.722	162	5-4	5-4	4-8
Duke	11	7	.611	8-1	2-6	28	9	.757	151	3-6	10-2	8-4
Virginia	11	7	.611	6-3	5-4	23	11	.676	12-4	7-5	4-2	4-7
Virginia Tech	10	8	.556	7-2	3-6	22	11	.667	15-2	4-6	3-3	3-7
Miami	10	8	.556	7-2	3-6	21	12	.636	14-2	4-6	3-4	3-6
Syracuse	10	8	.556	8-1	2-7	19	15	.559	17-4	2-8	0-3	3-5
Wake Forest	9	9	.500	6-3	3-6	19	14	.575	11-3	6-8	2-3	1-8
Georgia Tech	8	10	.444	7-2	1-8	21	16	.568	17-4	3-10	1-2	3-4
Clemson	6	12	.333	4-5	2-7	17	16	.515	11-6	4-7	2-3	1-9
NC State	4	14	.222	2-7	2-7	15	17	.469	11-7	2-8	2-2	2-7
Pittsburgh	4	14	.222	3-6	1-8	16	17	.484	11-6	2-8	3-3	3-7
Boston College	2	16	.111	2-7	0-9	9	23	.282	8-10	0-9	1-4	0-7

2017 ACSMA ALL-ACC

ALL-ACC

1ST-TEAM, School, Points Luke Kennard, Duke, *265 Justin Jackson, North Carolina, 256 John Collins, Wake Forest, 255 Bonzie Colson, Notre Dame, 253 Donovan Mitchell, Louisville, 231

SECOND TEAM

Dwayne Bacon, Florida State, 141 Dennis Smith, NC State, 126 Ben Lammers, Georgia Tech, 109 Joel Berry II, North Carolina, 102 London Perrantes, Virginia, 90

Michael Young, Pittsburgh, 85 Jaron Blossomgame, Clemson, 67 Andrew White, Syracuse, 67 Davon Reed, Miami (FL), 66 Jayson Tatum, Duke, 51

HONORABLE MENTION

Kennedy Meeks, North Carolina, 34 Matt Farrell, Notre Dame, 25 Zach LeDay, Virginia Tech, 24 Jerome Robinson, Boston College, 23 Jonathan Isaac, Florida State, 20 Seth Allen, Virginia Tech, 18 Jamel Artis, Pittsburgh, 17 V.J. Beachem, Notre Dame, 12 Steve Vasturia, Notre Dame, 11 Tyler Lydon, Syracuse, 10

ALL-DEFENSIVE TEAM

Ben Lammers, Georgia Tech, 50 Isaiah Wilkins, Virginia, 41 Donovan Mitchell, Louisville, 39 Davon Reed, Miami (FL), 25 Xavier Rathan-Mayes, Florida State, 19 Matt Jones, Duke, 19

ALL-FRESHMAN TEAM

Dennis Smith, NC State, 51 Jonathan Isaac, Florida State, 51 Jayson Tatum, Duke, 50 Josh Okogie, Georgia Tech, 49 Ky Bowman, Boston College, 32

ACC PLAYER OF THE YEAR

Justin Jackson, North Carolina, 24 John Collins, Wake Forest, 15 Bonzie Colson, Notre Dame, 8 Luke Kennard, Duke, 5 Donovan Mitchell Louisville 1

ACC FRESHMAN OF THE YEAR

Dennis Smith, NC State, 36 Jayson Tatum, Duke, 8 Josh Okogie, Georgia Tech, 3 Ky Bowman, Boston College, 3 Jonathan Isaac, Florida State, 3

ACC COACH OF THE YEAR

Josh Pastner, Georgia Tech, 24 Rov Williams, North Carolina, 8 Mike Brev. Notre Dame, 7 Leonard Hamilton, Florida State, 4
Danny Manning, Wake Forest, 3
Buzz Williams, Virginia Tech, 3 Jim Larrañaga, Miami (FL), 2 Rick Pitino, Louisville, 2

ACC DEFENSIVE PLAYER OF THE YEAR

Ben Lammers, Georgia Tech. 37 Isaiah Wilkins, Virginia, 6 Kamari Murphy, Miami (FL), 4 Matt Jones, Duke, 3 Xavier Rathan-Mayes, Florida State, 1 Dennis Smith, NC State, 1

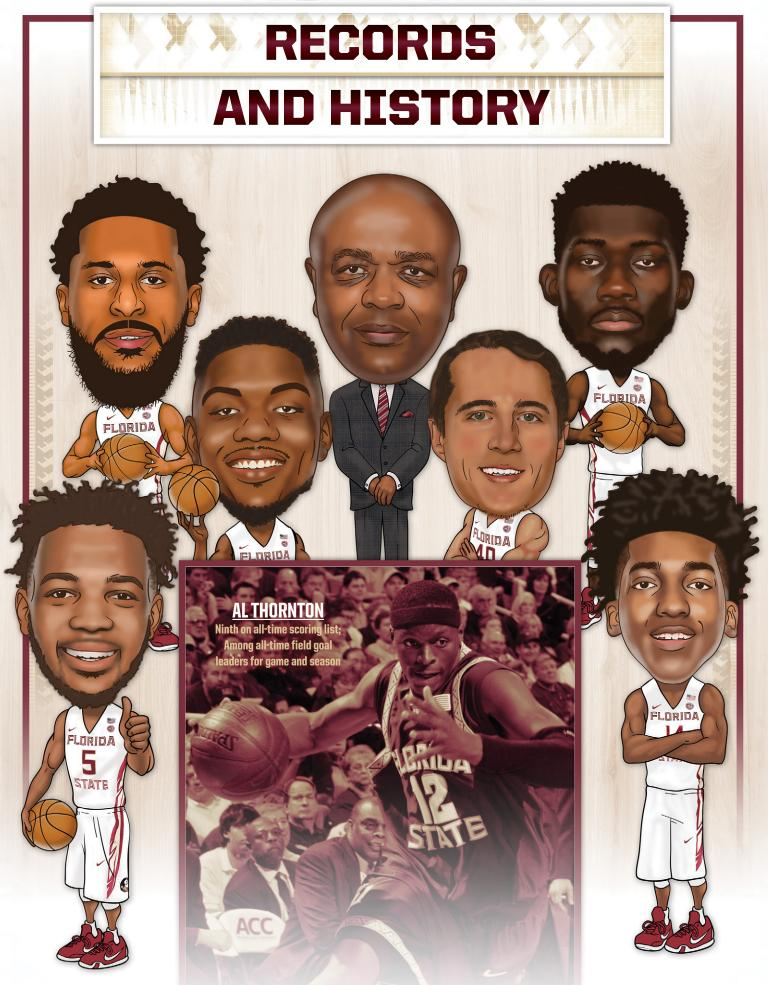
Steve Vasturia, Notre Dame, 1 ACC MOST IMPROVED

John Collins, Wake Forest, 26 Ben Lammers, Georgia Tech. 15 Matt Farrell, Notre Dame, 9 Justin Jackson, North Carolina, 1 Luke Kennard, Duke, 1 Donovan Mitchell, Louisville, 1

ACC SIXTH MAN OF THE YEAR

Seth Allen, Virginia Tech, 43 Tadric Jackson, Georgia Tech. 4 Frank Jackson, Duke, 3 Marcquise Reed Clemson 2 Markell Johnson, NC State, 1

*Denotes unanimous



RECORDS & LEADERS

ALL-TIME INDIVIDUAL RECORDS

MOST POINTS

Game: 46, Ron King vs. Georgia Southern,

Feb. 11, 1971

Season: 751, Toney Douglas, 2008-09 Career: 2,130, Bob Sura, 1991-95

MOST FIELD GOALS

Game: 21, Ron King vs. Georgia Southern,

Feb. 11, 1971

Season: 262, Ron King, 1970-71 Career: 731, Bob Sura, 1991-95

MOST FIELD GOAL ATTEMPTS

Game: 37, Ham Wernke vs. Tampa, Feb. 14, 1953

Season: 558, Ron King, 1971-72 Career: 1,626, Bob Sura, 1991-95

BEST FIELD GOAL PERCENTAGE

Game: 1.000 (10-10), Tat Hunter vs. Tampa,

Nov. 23, 1985;

(10-10), Douglas Edwards vs. UNC Asheville, Jan. 2, 1992

Season: .691 (237-343), Murray Brown, 1978-79 Career: .668 (566-847), Murray Brown, 1976-80

MOST 3-POINT FIELD GOALS MADE

Game: 10, George McCloud vs. La Salle, Feb. 23, 1989 Season: 115, George McCloud, 1988-89

Season: 115, George McCloud, 1988-89 Career: 255, James Collins, 1993-97

MOST 3-POINT FIELD GOALS ATTEMPTED

Game: 17, George McCloud vs. La Salle, Feb. 23, 1989

Season: 270, Tim Pickett, 2003-04 Career: 686, James Collins, 1993-97

BEST 3-POINT FIELD GOAL PERCENTAGE

Game: 1.000 (7-7), Sam Cassell vs. Tulane,

March 20, 1993;

(7-7), James Collins vs. South Florida,

Nov. 29, 1994

Season: .525 (32-61), Devon Bookert, 2012-13 Career: .457 (80-175), LaRae Davis, 1986-87

MOST FREE THROWS

Game: 22, Jim Oler at Rollins, Jan. 31, 1955; Jim Oler vs. Morningside, Dec. 16, 1955

Season: 310, Jim Oler, 1955-56 Career: 761, Jim Oler, 1952-56

MOST FREE THROW ATTEMPTS

Game: 30, Jim Oler vs. Morningside, Dec. 16, 1955

Season: 380, Jim Oler, 1955-56 Career: 975, Jim Oler, 1952-56

BEST FREE THROW PERCENTAGE

Game: 1.000 (16-16), Bob Sura vs. South Florida, Nov.

29, 1994

Season: .895 (51-57), Ken Macklin, 1969-70 Career: .817 (161-197), Granville Arnold, 1983-85

MOST REBOUNDS

Game: 32, Rick Benson vs. Florida Southern,

Jan. 7, 1955

Season: 456, Dave Cowens, 1967-68 Career: 1,340, Dave Cowens, 1967-70

MOST ASSISTS

Game: 16, Otto Petty vs. South Alabama,

Feb. 19. 1972:

Tony William vs. Jacksonville, Feb. 12, 1983

Season: 227, Otto Petty, 1970-71 Career: 688, Delvon Arrington, 1999-02

MOST STEALS

Game: 9, Tony William vs. Memphis State, Feb. 26. 1983: Charlie Ward vs. South

Carolina, March 2, 1991:

Bob Sura vs. Georgia Tech, March 2, 1995

Season: 97, Sam Cassell, 1992-93 Career: 238, Charlie Ward, 1990-94

MOST BLOCKED SHOTS

Game: 9, Andre Reid vs. Bethune-Cookman,

Dec. 5, 1993;

Corey Louis vs. Maryland, Jan. 10, 1995

Season: 111, Rodney Dobard, 1992-93 Career: 240, Rodney Dobard, 1989-93

BEST SCORING AVERAGE

Season: 29.7, Jim Oler, 1955-56 Career: 23.2, Mitchell Wiggins, 1981-83

BEST REBOUNDING AVERAGE

Season: 17.5, Dave Cowens, 1968-69 Career: 17.2, Dave Cowens, 1967-70


SCORING LEADERS

GAME

OAME			
	Name	Date	Points
1.	Ron King vs. Georgia Southern	Feb. 11, 1971	46
2.	Al Thornton vs. Miami	March 3, 2007	45
3.	Hugh Durham vs. Stetson	Jan. 19, 1957	43
	Dave Fedor vs. Miami	Feb. 27, 1960	43
5.	Jim Oler vs. Morningside	Dec. 16, 1955	42
	Murray Brown at Auburn	Dec. 4, 1978	42
7.	Jim Oler vs. Georgia Teachers College	Jan. 14, 1956	41
8.	Pee Wee Barber vs. Miami	Feb. 26, 1987	40
9.	Ham Wernke vs. Tampa	Jan. 12, 1953	38
	Jim Oler vs. Troy State	Feb. 6, 1956	38
	Dave Fedor at Tampa	Feb. 26, 1962	38
	David Thompson vs. South Alabama	Jan. 22, 1977	38
	Tharon Mayes vs. Rhode Island	Dec. 29, 1989	38
14.	Dave Fedor vs. Rollins	Feb. 11, 1960	37
	Mitchell Wiggins vs. Florida	Jan. 11, 1982	37
	Mitchell Wiggins vs. South Carolina	Feb. 22, 1982	37
	Mitchell Wiggins vs. Memphis State	Feb. 26, 1983	37
	Ron Hale vs. Wake Forest	Jan. 4, 2000	37
19.	Hugh Durham at Georgia	Jan. 19, 1959	36
	Mitchell Wiggins at San Diego State	Dec. 29, 1982	36
	George McCloud at La Salle	Feb. 23, 1989	36
22.	Ham Wernke vs. Montana State	March 7, 1955	35
	Vernell Ellzy vs. Biscayne	Dec. 3, 1970	35
	Reggie Royals vs. UC-Irvine	Jan. 30, 1971	35
	Benny Clyde at Oklahoma City	Dec. 30, 1972	35
	Larry Warren vs. Texas A&M	Jan. 4, 1974	35
	Alton Lee Gipson at Virginia Tech	March 3, 1984	35
	Pee Wee Barber vs. Memphis State	Feb. 11, 1987	35
	George McCloud at Jacksonville	Jan. 11, 1989	35
	Bob Sura at Duke	Jan. 22, 1994	35
	Xavier Rathan-Mayes at North Carolina	Jan. 24, 2015	35
	Xavier Rathan-Mayes at Miami	Feb. 25, 2015	35

SEASON AVERAGE

	Name	Year	Avg.
1.	Jim Oler	1955-56	29.7
2.	Mitchell Wiggins	1981-82	23.8
3.	Tharon Mayes	1989-90	23.3
4.	George McCloud	1988-89	22.8
5.	Ron King	1970-71	22.7
	Mitchell Wiggins	1982-83	22.7
7.	Hugh Durham	1958-59	21.9
8.	Toney Douglas	2008-09	21.9
9.	Murray Brown	1978-79	21.7
10.	Ham Wernke	1952-53	21.3
11.	Dave Fedor	1959-60	21.2
	Bob Sura	1993-94	21.2
13.	Jim Oler	1954-55	21.1
14.	Tony Dawson	1988-89	21.0
15.	Dave Fedor	1961-62	20.4
16.	Dave Cowens	1968-69	20.3
	Mickey Dillard	1979-80	20.3



Dave Fedor is ranked in the top 15 for career scoring at Florida State with 1,456 career points.



SCORING LEADERS

SCORING LEADERS

CAREER AVERAGE


	Name	Years	Games-Points	Avg.
1.	Mitchell Wiggins	1981-83	46-1067	23.2
2.	Dave Fedor	1959-62	72-1456	20.2
3.	Jim Oler	1952-56	91-1817	20.0
4.	Ron King	1970-73	64-1252	19.6
	Alton Lee Gipson	1983-85	61-1194	19.6
6.	Tony Dawson	1987-89	60-1161	19.4
7.	Ham Wernke	1951-55	73-1404	19.2
8.	Dave Cowens	1967-70	78-1479	19.0
9.	Hugh Durham	1956-59	73-1381	18.9
	Don Bates	1959-00	23-434	18.9
11.	Sam Cassell	1991-93	66-1211	18.3
12.	Pee Wee Barber	1986-87	59-1062	18.0
13.	Bob Sura	1991-95	119-2130	17.9
14.	Doug Edwards	1990-93	93-1604	17.2
15.	Reggie Royals	1970-73	84-1402	16.7
	Tim Pickett	2002-04	62-1038	16.7
	Dwayne Bacon	2016-17	69-1149	16.7
18.	Toney Douglas	2007-09	99-1655	16.7
18.	Larry Warren	1972-75	51-840	16.5
20	Tharon Mayes	1987-90	77-1260	16 4

500-POINT CLUB (ONE SEASON)

0001	OINT OLOD (ONL OLAO	•	
	Name	Year	Pts.
1.	Toney Douglas	2008-09	751
2.	Jim Öler	1955-56	742
3.	Al Thornton	2006-07	690
4.	George McCloud	1988-89	683
5.	Bob Sura	1992-93	675
6.	Sam Cassell	1992-93	641
7.	Mickey Dillard	1979-80	635
8.	Murray Brown	1978-79	629
9.	Tony Dawson	1988-89	627
10.	Alton Lee Gipson	1983-84	626
11.	Dwayne Bacon	2016-17	603
12.	Ron King	1970-71	589
13.	Murray Brown	1979-80	579
14.	Pee Wee Barber	1986-87	576
15.	Ron King	1971-72	573
	Bob Sura	1993-94	573
17.	Sam Cassell	1991-92	570
18.	Alton Lee Gipson	1984-85	568
	Doug Edwards	1992-93	568
20.	Tharon Mayes	1989-90	559
21.	Jim Oler	1954-55	549
22.	Harry Davis	1977-78	546
	George McCloud	1987-88	546
24.	Mitchell Wiggins	1982-83	544
25.	Tim Pickett	2003-04	543
26.	Dwayne Bacon	2015-16	536
27.	Tony Dawson	1987-88	534
28.	Dave Fedor	1959-60	530
29.	Malik Beasley	2015-16	529
30.	Doug Edwards	1990-91	524
	Toney Douglas	2007-08	524
32.	Mitchell Wiggins	1981-82	523
33.	Aaron Thomas	2013-14	522
34.	Irving Thomas	1989-90	519
35.	Mickey Dillard	1980-81	515
36.	James Collins	1996-97	514
37.	Ham Wernke	1954-55	512
	Doug Edwards	1991-92	512
39.	Hugh Durham	1956-57	509
40.	Dave Cowens	1967-68	508
	Dave Cowens	1968-69	508
42.	Hugh Durham	1958-59	504
43.	Bob Sura	1994-95	502
44.	Reggie Royals	1971-72	501
45.	David Thompson	1976-77	500
			550

1,000-POINT CLUB (CAREER)

•	Name	Years	Games	FG	FT	Pts.	Avg.
1.	Bob Sura	1991-95	119	731	454	2130	17.9
2.	Jim Oler	1952-56	91	528	761	1817	20.0
3.	James Collins	1993-97	112	645	267	1793	16.0
4.	Mickey Dillard	1976-81	115	643	448	1734	15.1
5.	Toney Douglas	2007-09	99	560	357	1655	16.7
6.	Doug Edwards	1990-93	93	621	332	1604	17.2
7.	George McCloud	1985-89	117	529	315	1574	13.5
8.	Michael Snaer	2010-13	134	529	306	1560	11.6
9.	Al Thornton	2003-07	124	546	366	1521	12.3
10.	Harry Davis	1974-78	108	640	234	1514	14.0
11.	Dave Cowens	1967-70	78	582	315	1479	18.9
12.	Murray Brown	1976-80	106	566	338	1470	13.9
13.	Dave Fedor	1959-62	72	585	286	1456	20.2
14.	Randy Allen	1983-87	115	592	254	1438	12.5
15.	Ham Wernke	1951-55	73	505	396	1404	19.2
16.	Reggie Royals	1970-73	84	580	242	1402	16.7
	Okaro White	2011-14	139	466	401	1402	10.1
18.	Hugh Durham	1956-59	73	470	441	1381	18.9
19.	Chuck Graham	1989-94	118	503	216	1337	11.3
20.	Jason Rich	2005-08	129	510	236	1315	10.2
21.	David Thompson	1975-78	83	571	147	1289	15.5
22.	Tharon Mayes	1987-90	77	466	200	1260	16.4
23.	Ron King	1970-73	64	542	168	1252	19.6
24.	Ron Hale	1996-00	120	423	279	1236	10.3
25.	Xavier Rathan-Mayes	2015-17	100	430	148	1235	12.4
26.	Sam Cassell	1991-93	66	440	223	1211	18.3
27.	Alton Lee Gipson	1983-85	61	496	202	1194	19.6
28.	Delvon Arrington	1998-02	118	413	227	1173	9.9
29.	Jeff Hogan	1966-69	79	466	232	1164	14.7
30.	Tony Dawson	1987-89	60	453	229	1161	19.4
31.	Dwayne Bacon	2016-17	69	418	214	1149	16.7
32.	Gary Schull	1963-66	76	408	326	1142	15.0
32.	Corey Louis	1994-98	107	447	232	1127	10.5
34.	Devon Bookert	2013-16	131	359	214	1120	8.5
35.	Lawrence McCray	1971-74	84	492	127	1111	13.2
36.	Larry Warren	1973-76	78	473	162	1108	14.2
37.	Michael Polite	1987-91	99	381	297	1070	10.8
38.	Mitchell Wiggins	1981-83	46	439	189	1067	23.2
39.	Pee Wee Barber	1985-87	59	395	200	1062	18.0
40.	Rodney Dobard	1989-93	122	456	146	1058	8.7
41.	Isaiah Swann	2004-08	120	369	143	1053	8.8
42.	Tim Pickett	2002-04	62	352	140	1038	16.7
43.	LaMarr Greer	1994-98	117	364	171	1022	8.7
44.	Tom McLaughlin	1948-52	92	409	201	1019	11.1
45.	Wayne Smalls	1973-77	104	457	102	1016	9.8
46.	Ray Swain	1959-62	72	403	194	1000	13.9



Bob Sura is Florida State's all-time leading scorer with 2,130 career points and averaged 17.9 points scored per game in his All-American career as a Seminole.

1,000 POINT SCORERS



BOB SURA

2.130 PTS

GUARD | 6-5 | 200 | WILKES-BARRE, PA

Bob Sura tallied 2,130 points during his four seasons at FSU to become the program's all-time leading scorer. After being named ACC Rookie of the Year as a freshman, he went on to become the first player in Florida State history to be named First Team All-

ACC. He was selected with the 17th overall pick in the 1995 NBA Draft by the Cleveland Cavaliers. He played 11 seasons in the NBA, including stints with Cleveland (1995-2000), Golden State (2000-03), Detroit (2003-04), Atlanta (2004) and Houston (2004-05). His #3 jersey was retired by Florida State in 2007.

Year	G	FG-FGA	PCT	FT-FTA	PCT	RB-AVG	PTS-AVG
1991-92	31	124-269	.461	94-150	.627	107-3.5	380-12.3
1992-93	34	241-533	.452	120-188	.638	209-6.1	675-19.9
1993-94	27	202-431	.469	117-179	.654	213-7.9	573-21.2
1994-95	27	164-393	.417	123-179	.687	185-6.9	502-18.6
Totals	119	731-1,626	.450	454-696	.652	714-6.0	2,130-17.9



5 TOI

TONEY DOUGLAS

1,655 PTS.

GUARD | 6-2 | 205 | JONESBORO, GA

Toney Douglas earned All-American Third Team and All-ACC First Team honors during his senior season in leading the Seminoles to the NCAA Tournament for the first time since 1998 and into the championship game of the ACC Tournament for the first time

in school history in 2009. He was named the ACC Defensive Player of the Year and was the ACC Player of the Year runner-up as he led the ACC in scoring with a single-season school record 751 points. Douglas was selected by the Los Angeles Lakers in the first round of the 2009 NBA Draft and traded to the New York Knicks on draft piet.

Year	G	FG-FGA	PCT	FT-FTA	PCT	RB-AVG	PTS-AVG
2006-07	30	143-301	.475	63-80	.788	82-2.7	380-12.7
2007-08	34	178-414	.430	106-131	.809	108-3.2	524-15.4
2008-09	35	239-536	.446	188-232	.810	137-3.9	751-21.5
Totals	99	560-1,251	.448	357-443	.806	327-3.3	1,655-16.7



JIM OLER

1.817 PTS

GUARD | 5-11 | 180 | ECONOMY, IN

After setting the mark as one of the first members of the 1,000-point club, Jim Oler held the top spot on the all-time scoring list for 39 years before passing the torch to Bob Sura. Oler still holds the single-season record for points in a season with 743. He also

holds most of the Florida State free throw records including single game (22), single season (311) and career (762). Oler's career scoring average still ranks as third-best in Florida State history.

Year	G	FG-FGA	PCT	FT-FTA	PCT	RB-AVG	PTS-AVG
1952-53	20	52-139	.374	90-118	.763	_	194-9.7
1953-54	20	96-280	.343	140-188	.745	_	332-16.6
1954-55	26	164-414	.396	221-289	.765	76-2.9	549-21.1
1955-56	25	216-470	.460	311-380	.818	136-5.4	742-29.7
Totals	91	528-1.303	405	761-975	.781	_	1.817-20.0



DOUG EDWARDS

1.604 PTS

FORWARD | 6-9 | 220 | MIAMI, FL

Having received Florida's Mr. Basketball honors in 1989, Doug Edwards was touted as the best high school player in the history of the state. In only three seasons, he moved himself into the sixth position on the FSU all-time scoring list and is the only player in

school history to score more than 500 points in three consecutive seasons. Edwards began his professional career with the Atlanta Hawks who drafted him in the first round in 1993. He was inducted into the FSU Athletics Hall of Fame in 2008.

Year	G	FG-FGA	PCT	FT-FTA	PCT	RB-AVG	PTS-AVG
1990-91	32	200-385	.519	112-158	.709	227-7.1	524-16.4
1991-92	30	197-385	.512	106-142	.747	271-9.0	512-17.1
1992-93	31	224-424	.528	114-158	.722	290-9.4	568-18.3
Totals	93	621-1,194	.520	332-458	.725	788-8.5	1,604-17.2



Year 1993-94 1994-95 1995-96 1996-97 Totals

3

JAMES COLLINS

COLLINS 1,793 PTS

James Collins' distinguished FSU career came to an end in 1997 with 1,793 points.
Collins also ranks among the Seminoles' all-time top 10 in five other categories including

GUARD | 6-4 | 196 | JACKSONVILLE, FL

field goals, field goal attempts, 3-pointers, 3-point attempts and steals.

G	FG-FGA	PCT	FT-FTA	PCT	RB-AVG	PTS-AVG
27	110-270	.407	39-57	.684	104-3.9	298-11.0
27	181-354	.511	72-164	.439	116-4.3	487-18.0
27	172-412	.417	81-120	.675	121-4.5	494-18.3
31	182-397	.458	75-112	.670	158-5.1	514-16.6

267-453



7

GEORGE McCLOUD

1.574 PTS

GUARD | 6-6 | 205 | DAYTONA BEACH, FL

A seldom-used forward in his first two seasons, George McCloud made the transition to guard with ease and instantly made his mark. This deadly accurate 3-point shooter holds both FSU's single-game (10) and single-season (115) 3-point shooting records.

Winning All-Metro Conference honors his junior year, McCloud became a serious NBA prospect and was the first round pick of the Indiana Pacers in 1989. McCloud was Florida State's first NBA Draft Lottery selection.

Year	G	FG-FGA	PCT	FT-FTA	PCT	RB-AVG	PTS-AVG
1985-86	27	42-87	.483	31-49	.633	49-1.8	115-4.4
1986-87	30	87-197	.442	42-68	.618	126-4.2	230-7.7
1987-88	30	193-403	.479	88-112	.786	111-3.7	546-18.2
1988-89	30	207-462	.448	154-176	.875	109-3.6	683-22.8
Totals	117	529-1,149	.460	315-405	.778	395-3.4	1,574-13.5



112



645-1,433

MICKEY DILLARD GUARD | 6-3 | 170 | DANIA, FL

1,734 PTS

1,793-16.0

499-4.5

Mickey Dillard overcame a broken leg during his junior season to rank fifth on FSU's all-time scoring list. Dillard was drafted by the Atlanta Hawks after his junior year but returned for his senior season to total 1,734 points in his FSU career. Dillard was

selected by Cleveland in the third round of the 1981 NBA Draft.

Year	G	FG-FGA	PCT	FT-FTA	PCT	RB-AVG	PTS-AVG
1976-77	25	53-110	.482	40-61	.656	29-1.2	146-5.8
1977-78	29	153-282	.543	92-119	.773	74-2.6	398-13.7
1978-79	2	13-26	.500	14-16	.875	8-4.0	40-20.0
1979-80	31	242-458	.528	151-197	.766	130-4.2	635-20.5
1980-81	28	182-372	.489	151-190	.795	98-3.5	515-18.4
Totals	115	643-1,248	.515	448-583	.768	339-2.9	1,734-15.1





MICHAEL SNAER

1,560 PTS.

GUARD | 6-5 | 205 | MORENO VALLEY, CALIF.

A three-time All-ACC and two-time ACC All-Defensive Team selection who finished his career ranked eighth in school history in scoring with 1,560 career points. Named to the All-ACC Second Team as a junior, to the All-ACC Third Team as a senior and to the All-ACC Freshman team in his first season as a Seminole. Named to the 2013 Lefty Driesell

Defensive All-American Tea and the winner of the Everett Case Award as the Most Valuable Player of the 2012 ACC Tournament in leading the Seminoles to the first ACC Championship in school history. Recognized as the all-time NCAA leader with six career buzzer-beating, game-winning shots during his career.

Year	G	FG-FGA	PCT	FT-FTA	PCT	RB-AVG	PTS-AVG
2009-10	32	101-230	.439	57-87	.655	85-2.7	282-8.8
2010-11	34	106-265	.400	45-58	.776	92-2.7	300-8.8
2011-12	35	167-383	.436	88-104	.846	132-3.8	489-14.0
2012-13	33	155-365	.425	116-142	.817	147-4.5	489-14.8
Totals	134	529-1.243	.426	306-391	.783	459-3.4	1,560-11.6

1,000 POINT SCORERS





AL THORNTON FORWARD | 6-8 | 232 | PERRY, GA

1,521 PTS.

Earning All-America Third Team honors by the Associated Press in 2006-07, Al Thornton was also an All-ACC First Team selection and voted as the ACC Player of the Year runner-up. He enjoyed one of the top senior years in school and ACC history during

the 2006-07 season. The second player in school history to earn mention on the first, second or third team All-America teams by the Associated Press and the first Seminole since the 1989 season to earn All-America honors of third team or better, Thornton was a unanimous selection to the All-ACC First Team—only the third Seminole (Bob Sura in 1993-94 and Tim Pickett in 2003-04) to receive such an honor. Thornton was also a finalist for the Wooden, Naismith and Rupp Awards as the nation's best collegiate player his senior season.

Year	G	FG-FGA	PCT	FT-FTA	PCT	RB-AVG	PTS-AVG
2003-04	30	30-58	.517	21-42	.500	54-1.8	84-2.8
2004-05	29	101-186	.543	57-106	.538	128-4.4	263-9.1
2005-06	30	171-330	.518	122-164	.744	208-6.9	484-16.1
2006-07	35	244-460	.530	166-210	.790	251-7.2	690-19.7
Totals	124	546-1,034	.528	366-522	.701	641-5.2	1,521-12.3



DAVE FEDOR

FORWARD | 6-6 | 192 | ZEPHYRHILLS, FL

A left-hander known for his ability to do almost anything on the court with either hand, Dave Fedor led the Seminoles as co-captain in both his junior and senior seasons.

Fedor's hard work and consistency were evidenced by his streak of 49 consecutive games scoring in double figures. He became the first FSU player ever picked in the NBA Draft when he was selected by Philadelphia in 1962. His iersey was honored at Florida State in 2012.

Year	G	FG-FGA	PCT	FT-FTA	PCT	RB-AVG	PTS-AVG
1959-60	25	214-453	.472	102-131	.779	400-16.0	530-21.2
1960-61	24	185-365	.507	86-107	.804	336-14.0	456-19.0
1961-62	23	186-356	.522	98-125	.784	233-10.1	470-20.4
Totals	72	585-1,174	.498	286-363	.788	969-13.5	1,456-20.2





HARRY DAVIS

FORWARD/CENTER | 6-7 | 220 | CLEVELAND, OH

Gathering the most mileage of possibly any other Seminole, Harry Davis played in several international competitions including a stop in Moscow, Russia. Davis won

Seminole MVP honors as a sophomore and senior. Davis returned to his hometown to play professional ball with the Cleveland Cavaliers

Year	G	FG-FGA	PCT	FT-FTA	PCT	RB-AVG	PTS-AVG
1974-75	26	104-185	.562	27-41	.672	147-5.7	235-9.0
1975-76	27	143-224	.638	45-71	.634	167-6.2	331-12.3
1976-77	27	176-310	.567	50-92	.543	212-7.8	402-14.8
1977-78	28	217-376	.577	112-178	.629	208-7.4	546-19.5
Totals	108	640-1,095	.584	234-382	.613	734-6.8	1,514-14.0



RANDY ALLEN

1.438 PTS

FORWARD | 6-7 | 222 | MILTON, FL

Milton, Florida, native Randy Allen was one of the most dependable players in FSU history. Allen averaged at least 12.0 points and 6.0 rebounds per game his last three years. He was twice named All-Metro and is also a member of Florida State's 500-Board Club

Year	G	FG-FGA	PCT	FT-FTA	PCT	RB-AVG	PTS-AVG
1983-84	30	109-211	.517	37-73	.507	148-4.9	255-8.5
1984-85	28	187-352	.531	62-101	.614	190-6.8	436-15.6
1985-86	27	152-330	.461	67-112	.598	163-6.2	371-13.7
1986-87	30	144-312	.462	88-127	.693	235-7.8	376-12.5
Totals	115	592-1.205	.491	254-413	.615	736-6.4	1.438-12.5





DAVE COWENS

CENTER | 6-9 | 220 | NEWPORT, KY

Honored as one of the 50 greatest players in NBA history, Dave Cowens is arguably the single greatest player in Florida State history. While at FSU, he averaged 18.9 points and 17.2 rebounds per game while shooting 52 percent from the field. Cowens also

owns most Seminole rebounding records including rebounds in a season (456) and career rebounds (1,340). His talent caught the eye of the Boston Celtics who selected him fourth overall in the 1970 NBA Draft. During his rookie season with the Celtics he averaged 17 points and 15 rebounds per game and won NBA Rookie of the Year honors. In 1973 he took home both the All-Star MVP and League MVP trophies. Cowens' intensity and desire earned him seven all-star appearances and two championship rings with the Celtics in 1974 and 1976 and in 1991, an induction into the Basketball Hall of Fame.

Year	G	FG-FGA	PCT	FT-FTA	PCT	RB-AVG	PTS-AVG
1967-68	27	206-383	.538	96-131	.733	456-17.0	508-18.8
1968-69	25	202-384	.526	104-164	.634	437-17.5	508-20.3
1969-70	26	174-355	.490	115-169	.676	447-17.2	463-17.8
Totals	78	582-1,122	.520	315-464	.679	1,340-17.2	1,479-18.9



HAM WERNKE

GUARD | 6-0 | 170 | BATESVILLE, IN

Paul 'Ham' Wernke was one of the best perimeter shooters in the early days of the FSU program. He averaged in double figures in each of his four seasons and at least 18 points in his last three seasons. Wernke has been ranked among the Seminoles' all-time scoring leaders for more than 60 years. He is ranked 15th in career scoring in Seminole history with 1,404 points, despite playing from 1951-55. Wernke's 38 points versus Tampa still ranks in the top ten all-time for Seminole single game scoring. He was a three-time Helms Foundation Third Team NAIA All-American (1953-55). He was elected into the FSU Hall of Fame in 1982.

Teal	G	FG-FGA	FUI	FI-FIA	FUI	KD-AVG	FIS-AVG
1951-52	5	20-71	.282	17-23	.739	55-11.0	57-11.4
1952-53	22	167-422	.396	134-193	.694	_	468-21.3
1953-54	20	128-354	.362	113-148	.746	_	369-18.5
1954-55	26	190-461	.412	132-169	.781	130-5.0	512-19.7
Totals	73	505-1,308	.385	396-533	.743	_	1,404-19.2





MURRAY BROWN

FORWARD | 6-8 | 205 | TAMPA, FL

Known as "Mule" by his coaches for his hard work and determination, Murray Brown led the nation in field goal shooting percentage in the 1978-79 season with a .691 percentage. Brown also holds the distinction as FSU's most accurate shooter ever

with a .668 career field goal percentage. This All-Metro Conference performer was selected by the Cleveland Cavaliers in the 1980 NBA Draft.

Year	G	FG-FGA	PCT	FT-FTA	PCT	RB-AVG	PTS-AVG
1976-77	18	38-50	.760	18-28	.642	48-2.7	94-5.2
1977-78	28	61-98	.622	46-65	.707	111-3.9	168-6.0
1978-79	29	237-343	.691	155-218	.711	242-8.3	629-21.7
1979-80	31	230-356	.646	119-172	.691	238-7.6	579-18.7
Totals	106	566-847	.668	338-483	.700	639-6.1	1,470-13.9



REGGIE ROYALS

FORWARD | 6-10 | 200 | WHITEVILLE, NC

Helping lead the charge for a national title in 1972, Reggie Royals was an exceptional outside shooter for a player of his size. Nicknamed the "Tree" by his teammates. Royals grabbed over 300 rebounds in three consecutive seasons. He is FSU's second leading career rebounder, behind Dave Cowens, with 1,006. Royals took his talents to Philadelphia as one of their 1973 draft selections.

Year	G	FG-FGA	PCT	FT-FTA	PCT	RB-AVG	PTS-AVG
1970-71	26	191-384	.497	89-122	.730	390-15.0	471-18.1
1971-72	32	196-415	.472	109-159	.686	351-11.0	501-15.7
1972-73	26	193-382	.510	44-68	.647	265-10.2	430-16.5
Totals	84	580-1,181	.491	242-349	.693	1,006-12.0	1,402-16.7

FLORIDA STATE

1,000 POINT SCORERS



OKARO WHITE

Forward | 6-8 | 204 | CLEARWATER, FL

One of the most athletically gifted players to play at Florida State. Finished his career ranked among the Seminoles' top 25 career leaders in scoring (1,402 career points), rebounding (704), blocked shots (107), free throws made (401), free throws attempted (502), free throw percentage (.799), games played (139, first) and games started (94).

Year	G	FG-FGA	PCT	FT-FTA	PCT	RB-AVG	PTS-AVG
2010-11	34	71-160	.444	72-87	.828	107-3.1	223-6.6
2011-12	35	91-191	.476	76-101	.752	153-4.4	269-7.7
2012-13	34	138-270	.511	119-146	.815	201-5.9	420-12.4
2013-14	36	166-323	.514	134-168	.798	243-6.8	490-13.6
Totals	139	466-944	.494	401-502	.799	704-5.1	1,402-10.1



HUGH DURHAM

GUARD | 5-11 | 160 | LOUISVILLE, KY

After leading the Seminoles as a player in the '50s, Hugh Durham returned to lead the Seminoles as their head coach in the '60s and '70s. As a player, Durham ranks third in points scored in a single game (43) and also scored more than 500 points in two sea-

sons. During Durham's coaching career at FSU, he led the Seminoles to three NCAA Tournament appearances including a national title game appearance in 1972 and an amazing career winning percentage of .708.

Year	G	FG-FGA	PCT	FT-FTA	PCT	RB-AVG	PTS-AVG
1956-57	26	177-438	.404	155-213	.728	116-4.5	509-19.6
1957-58	24	122-377	.324	124-155	.800	93-3.9	368-13.3
1958-59	23	171-415	.412	162-201	.806	86-3.7	504-21.9
Totals	73	470-1,230	.382	441-569	.775	295-4.0	1,381-18.9



CHUCK GRAHAM GUARD | 5-11 | 160 | LOUISVILLE, KY

With an explosive vertical leap of 41 inches, Chuck Graham was one of the most acrobatic players to ever wear a Seminole uniform. Despite missing a year due to a knee

injury suffered three minutes into his senior season opener. Graham was granted a medical hardship and returned to be a major contributor to the Seminoles' '93-94 campaign.

Year	G	FG-FGA	PCT	FT-FTA	PCT	RB-AVG	PTS-AVG
1989-90	31	126-269	.468	51-69	.739	110-3.5	314-10.1
1990-91	32	131-306	.428	52-73	.712	86-2.7	350-10.9
1991-92	30	143-324	.441	69-85	.812	105-3.5	391-13.0
1992-93	1	0-1	.000	0-0	.000	1-1.0	0-1.0
1993-94	24	103-247	.417	44-58	.759	84-3.5	282-11.8
Totals	118	503-1,147	.439	216-285	.758	386-3.3	1,337-11.3



IASON RTCH

GUARD | 6-3 | 211 | PENSACOLA, FL

A four-year starter who is ranked third in school history with 129 career games played. Jason Rich ranks third in school history with 106 career starts and is one of only three players in school history to start 100 or more games as a Seminole. He played on three postseason tournament teams and helped the Seminoles to six victories over ranked

teams during his career. He is among the top 20 in school history with 133 steals.

Year	G	FG-FGA	PCT	FT-FTA	PCT	RB-AVG	PTS-AVG
2004-05	30	64-156	.410	29-41	.707	61-2.0	163-5.4
2005-06	30	125-267	.468	42-57	.737	93-3.1	300-10.0
2006-07	35	138-263	.525	70-87	.805	121-3.5	360-10.3
2007-08	34	183-410	.446	95-123	.772	148-4.4	492-14.5
Totals	129	510-1.096	.465	236-308	.766	423-3.3	1.315-10.2



DAVID THOMPSON FORWARD | 6-8 | 195 | BOSTON, MA

After transferring from Lake City Junior College, David Thompson made an immediate impact for the Seminoles, making the All-Tournament team in the IPTAY, Cable Car and Vermont Classics in 1976-77. His trademark fall-away jump shot helped him score 1,289 points in his FSU career. Thompson was drafted by Buffalo in 1978.

Year	G	FG-FGA	PCT	FT-FTA	PCT	RB-AVG	PTS-AVG
1975-76	27	166-356	.466	58-78	.744	203-7.5	390-14.4
1976-77	27	230-495	.464	40-69	.579	205-7.5	500-18.5
1977-78	29	175-362	.483	49-69	.710	211-7.2	399-13.7
Totals	83	571-1,213	.471	147-216	.681	620-7.5	1,289-15.5



THARON MAYES GUARD | 6-3 | 175 | NEW HAVEN, CT

A defensive terror because of his lightning-quick hands, Tharon Mayes had 132 steals in his career with Florida State. In the 1989-90 season, Mayes averaged 23.3 points, which is the third-best season scoring average in the FSU record book. Mayes is currently playing professional basketball in Europe

Year	G	FG-FGA	PCT	FT-FTA	PCT	RB-AVG	PTS-AVG
1987-88	30	142-299	.475	66-90	.733	83-2.8	396-13.2
1988-89	23	126-229	.550	29-39	.744	53-2.3	305-13.3
1989-90	24	198-414	.478	105-126	.833	81-3.4	559-23.3
Totals	77	466-942	.495	200-255	.784	217-2.8	1,260-16.4



RON KING

1.252 PTS

FORWARD | 6-4 | 185 | LOUISVILLE, KY

Ron King owns FSU's single-game scoring record with a 46-point outing against Georgia Southern in 1971. He was an All-American in 1972 and the NCAA Mideast Regional MVP in leading the Seminoles to the Final Four. He was selected by the Golden State Warriors

Year	G	FG-FGA	PCT	FT-FTA	PCT	RB-AVG	PTS-AVG
1970-71	26	262-521	.503	65-91	.714	130-5.0	589-22.7
1971-72	32	239-558	.428	95-126	.754	192-6.0	573-17.9
1972-73	6	41-91	.451	8-13	.615	17-3.3	90-16.5
Totals	64	542-1,170	.463	168-230	.730	339-5.3	1,252-19.6



RON HALE FORWARD | 6-9 | 210 | LARGO. FL

Ron Hale, a two-time All-ACC selection, was one of the top scorers in Seminole history during his career. He scored 1,236 career points. Hale's career high of 37 points came against Wake Forest on Jan. 4, 2000. He signed a free-agent contract with the Miami Heat prior to the 2001 season.

Year	G	FG-FGA	PCT	FT-FTA	PCT	RB-AVG	PTS-AVG
1996-97	30	47-110	.427	27-40	.675	69-2.3	130-4.3
1997-98	32	70-147	.476	27-44	.614	127-4.0	187-5.8
1998-99	30	167-351	.476	108-135	.800	168-5.6	481-16.0
1999-00	28	139-348	.399	117-155	.755	134-4.8	438-15.6
Totals	120	423-956	.442	279-374	.746	498-4.2	1.236-10.3



Totals

XAVIER RATHAN-MAYES 1,235 PTS

Xavier Rathan-Mayes averaged 12.4 points and 4.5 assists for each of his 100 games played during his three-year Seminoles' career. He was named to the All-ACC-Defensive Team in 2017. He earned Freshman All-American, All-ACC Honorable Mention and All-

GUARD | 6-4 | 208 | SCARBOROUGH, ONTARIO, CANADA

ACC Freshman Team honors in his first season as a Seminole in 2015. The first freshman in ACC history to score 30 or more points three times with a career-high 35 points at North Carolina (Jan. 24), 35 points at Miami (Feb. 25) and 30 points against Clemson (March 11) in his first-ever ACC Tournament game.

FG-A PCT. 3FG-3FGA PCT. FT-FTA PCT. PTS.-AVG 2014-15 32 165-397 .416 48-171 .281 98-142 .690 475-14.9 2015-16 33 131-321 .408 39-137 .285 89-115 .774 390-11.8 2016-17 134-296 .453 40-124 62-117 370-10.6



430-1,014

SAM CASSELL

1,211 PTS.

1.235-12.4

GUARD | 6-3 | 195 | BALTIMORE, MD

Perhaps one of the greatest junior college transfers in Seminole history, Sam Cassell added an offensive and defensive threat to the Seminole arsenal. With a season-record 97 steals in his '92-93 campaign. Cassell also dished out 170 assists that same season along

with an average of 18.3 points per game. Cassell was drafted by the Houston Rockets in the first round of the 1993 NBA Draft. During his first two seasons in the NBA he was an integral part of the Rockets' World Championship teams. He currently is an assistant coach for the Los Angeles Clippers.

Year	G	FG-FGA	PCT	FT-FTA	PCT	RB-AVG	PTS-AVG
1991-92	31	206-454	.454	100-142	.704	141-4.5	570-18.4
1992-93	35	234-466	.502	123-162	.759	152-4.3	641-18.3
Totals	66	440-920	.478	223-304	.733	293-4.4	1,211-18.3

FLORIDA STATE

1,000 POINT SCORERS



ALTON LEE GIPSON CENTER | 6-11 | 230 | DUBACH, LA

Widely considered the best junior college center in the country in 1982-83, Alton Lee Gipson was named Metro Conference Newcomer of the Year in 1983-84. He was also named to the Metro Tournament all-tournament team the same year. Gipson ranks tenth in singleseason scoring with 626 points in 1983-84 season and also earned All-America honors.

Year	G	FG-FGA	PCT	FT-FTA	PCT	RB-AVG	PTS-AVG
1983-84	31	260-497	.523	106-173	.613	208-6.7	626-20.2
1984-85	30	236-489	.483	96-150	.640	234-7.8	568-18.9
Totals	61	496-986	.503	202-323	.625	442-7.3	1,194-19.6

DELVON ARRINGTON

GUARD | 5-11 | 166 | HILLSIDE, NJ

Delvon Arrington became the first men's basketball player in ACC history to enter school as a partial qualifier and earn his undergraduate degree in four years to earn his fourth year of eligibility back according to NCAA rules. Is Florida State's all-time leader in assists with 688 and earned the school record assist in the Seminoles' victory over No. 1-ranked and previously undefeated Duke Jan. 6, 2002 in Tallahassee. Arrington is ranked the top ten in school history in career assists (688), assists per game (5.8); in career steals (225) and in steals per game (1.9); in career 3-point shots attempted (352) and in 3-point shots made (120); in career games played (118) and is 28th in scoring (1,173 points).

Year	G-GS	FG-A	PCT.	FT-FTA	PCT.	Assists	PTSAVG.
1998-99	30-29	87-206	.422	52-74	.703	181	242-8.1
1999-00	29-29	95-258	.368	39-55	.709	182	258-8.9
2000-01	30-30	117-270	.433	77-106	.726	143	344-11.5
2001-02	29-29	114-280	.407	59-80	.738	182	329-11.3
Totals	118-117	413-1,014	.407	227-315	.721	688	1,173-9.9





IFFF HOGAN GUARD | 6-0 | 165 | AKRON, OH

A brilliant two-sport star for Florida State, Jeff Hogan was a leader on the Seminole basketball and baseball teams from 1966 through 1969. Though Hogan was a gifted basketball player and a prolific scorer, he chose to play professional baseball. He averaged at least 14.0 points per game in all three of his seasons.

Year	G	FG-FGA	PCT	FT-FTA	PCT	RB-AVG	PTS-AVG
1966-67	26	143-292	.490	85-115	.739	81-3.1	372-14.3
1967-68	27	168-348	.483	91-110	.827	60-2.2	427-15.8
1968-69	26	155-335	.463	56-80	.700	55-2.1	366-14.1
Totals	79	466-975	.478	232-305	.761	196-2.5	1,164-14.7



TONY DAWSON FORWARD | 6-7 | 215 | KINSTON, NC

Walking with a limp from a childhood accident that left one leg shorter than the other, Tony Dawson rose above his circumstances to become one of Florida State's highest scorers. He ranks sixth in single-season scoring with a 629-point performance during the 1988-89 season.

Year	G	FG-FGA	PCT	FT-FTA	PCT	RB-AVG	PTS-AVG
1987-88	30	211-393	.539	111-153	.725	228-7.6	534-17.8
1988-89	30	242-459	.528	118-160	.738	206-6.9	627-20.9
Totals	60	453-852	.532	229-313	.732	434-7.2	1,161-19.4



DWAYNE BACON FORWARD | 6-7 | 221 | LAKELAND, FL

Dwayne Bacon became the first player in school history to lead Florida State in scoring as both a freshman (546 points/15.8 ppg) and as a sophomore (603 pts/17.2 ppg). He led the Seminoles to the NCAA Tournament and to a second place finish in the ACC standings in 2017. Bacon left Florida State after two seasons and was the 40th overall

pick in the 2017 NBA Draft by the New Orleans Hornets. He was traded on draft night to the Charlotte Hornets.

Year	G	FG-A	PCT.	3FG-3FGA	PCT.	FT-FTA	PCT.	PTSAVG.
2015-16	34	197-441	.447	32-114	.281	110-154	.714	546-15.8
2016-17	35	221-489	.452	57-171	.333	104-138	.754	603-17.2
Totals	69	418-930	.449	89-285	.312	214-292	.733	1,149-16.7



GARY SCHULL

FORWARD/CENTER | 6-6 | 211 | POMPANO BEACH, FL

From 1963-1966, Gary Schull was the leader of Florida State's basketball Seminoles. The Pompano Beach prep star, short for a college center, made up for lack of size with hustle and aggressiveness. In his career, Schull averaged 15.0 points per game and

Voor	G	EG EGA	PCT	ET-ETA	PCT	DR AVC	DTS.AVG
Italy's best-k	nown and r	nost popular pro	players.				
grabbed mor	e than 10 r	ebounds a conte	est. Schull gr	aduated in 196	and went to	Europe to beco	me one or

Year	G	FG-FGA	PCT	FT-FTA	PCT	RB-AVG	PTS-AVG
1963-64	25	128-257	.498	67-96	.698	179-7.2	323-12.9
1964-65	26	120-263	.456	85-128	.664	273-10.5	325-12.5
1965-66	26	160-312	.513	174-248	.702	329-12.7	494-19.0
Totals	76	408-832	.490	326-472	.691	781-10.1	1,142-15.0



COREY LOUIS

1,127 PTS.

FORWARD/CENTER | 6-9 | 235 | MIAMI, FL

A four-year starter at FSU. Corey Louis finished his career among the Seminoles' all-time leaders in scoring, rebounding and blocked shots. He was Florida State's team MVP as a senior and helped lead FSU back to the NCAA Tournament in 1998.

Year	G	FG-FGA	PCT	FT-FTA	PCT	RB-AVG	PTS-AVG
1994-95	27	120-267	.449	54-76	.711	210-7.8	295-10.9
1995-96	23	84-198	.424	47-75	.627	150-6.5	215-9.3
1996-97	25	109-219	.498	57-88	.648	170-6.8	275-11.0
1997-98	32	134-241	.556	74-132	.561	225-7.0	342-10.7
Totals	107	447-925	.483	232-371	.625	755-7.1	1,127-10.5



DEVON BOOKERT

1.210 PTS.

GUARD | 6-0 | 193 | ANCHORAGE. AL

Florida State's team captain as a senior in 2016. One of the top all-around players in school history as he finished his career ranked in the top 15 in seven different career statistical categories including fifth in school history for 3-point field goal shooting percentage (.419), seventh for career 3-point field goals made (188), 12th for career assists

(347) and tied for 13th in school history for steals (139).

Year	G	FG-A	PCT.	FT-FTA	PCT.	PTSAVG.
2012-13	34	67-137	.489	54-66	.818	220-6.5
2013-14	36	100-240	.417	61-78	.782	305-8.5
2014-15	28	85-227	.374	59-73	.808	282-10.1
2015-16	33	107-252	.425	40-53	.755	313-9.5
Totals	131	359-856	.419	214-270	.793	1,210-8.5



LAWRENCE MCCRAY

1.111 PTS.

CENTER | 6-11 | 210 | PENSACOLA, FL

A strong defensive performer, Lawrence McCray was also an effective offensive weapon. Mr. Basketball in the state of Florida in 1970, McCray averaged 13.2 points and nine rebounds per game in his FSU career. Known as "Lurch" by his teammates, McCray was drafted by New Orleans in 1974.

Year	G	FG-FGA	PCT	FT-FTA	PCT	RB-AVG	PTS-AVG
1971-72	32	166-300	.554	52-89	.584	263-8.2	384-12.0
1972-73	26	170-293	.580	41-71	.577	242-9.3	381-14.7
1973-74	26	156-303	.514	34-63	.540	254-9.8	346-13.3
Totals	84	492-896	.549	127-223	.569	759-9.0	1,111-13.2



LARRY WARREN

1.108 PTS.

GUARD | 6-4 | 190 | LAKE WORTH, FL

Another of FSU's many Florida Mr. Basketball honorees, Larry Warren was also a junior college All-American. Known for his great play in big games, Warren averaged 14.2 points a game in his FSU career. Warren's junior college coach was fellow 1,000-point club member

Year	G	FG-FGA	PCT	FT-FTA	PCT	RB-AVG	PTS-AVG
1973-74	26	179-395	.453	82-103	.796	161-6.2	440-16.9
1974-75	25	172-363	.474	56-72	.778	139-5.6	400-16.0
1975-76	27	122-311	.392	24-37	.649	102-3.8	268-9.9
Totals	78	473-1,069	.442	162-212	.764	402-5.2	1,108-14.2

FLORIDA STATE

1,000 POINT SCORERS



MICHAEL POLITE

FORWARD | 6-7 | 215 | DAYTONA BEACH, FL

Michael Polite overcame Guillain-Barrè syndrome as a sophomore to have a productive career. He led FSU in rebounding his final two seasons and averaged at least 13 points per game as a junior and senior.

Year	G	FG-FGA	PCT	FT-FTA	PCT	RB-AVG	PTS-AVG
1987-88	30	70-117	.590	50-70	.714	115-3.8	188-6.3
1988-89	6	11-21	.524	6-17	.353	23-3.8	26-2.3
1989-90	31	156-268	.582	117-173	.676	262-8.5	433-14.0
1990-91	32	144-305	.472	124-190	.653	273-8.5	419-13.1
Totals	99	381-711	.535	297-450	.660	673-6.8	1,070-10.8



TIM PICKETT

GUARD • 6-4 • 207 • DAYTONA BEACH, FL

One of only two players in FSU history to earn All-ACC First-Team honors. Pickett led the Seminoles to the second round of the NIT in 2004. He scored 1,038 points in two years and averaged 16.7 points per game. Named to the ACC All-Defensive Team in 2003 and 2004 by a vote of both the coaches and the media. Pickett led the ACC in

steals in 2003 and in 3-point field goals made in 2004. He totaled 164 steals in only two years in Division I play and ended his career tied for second in ACC history with an average of 2.64 steals per game.

Year	G	FG-FGA	PCT	FT-FTA	PCT	RB-AVG	PTS-AVG
2002-03	29	167-437	.382	77-89	.865	165-5.7	495-17.1
2003-04	33	185-427	.433	63-83	.759	149-4.5	543-16.5
Totals	62	352-864	407	140-172	814	314-5.06	1 038-16 7



MITCHELL WIGGINS GUARD | 6-4 | 185 | GRIFON, NC

An FSU All-American, Mitchell Wiggins leads all Seminoles with a career scoring average of 23.2 points per game. Wiggins was the first FSU player to win the Metro Conference scoring title. He was a first-team All-Metro selection in 1981-82 and led the conference in rebounding from the guard position. Wiggins participated on the U.S. National team at the

1982 World Championships. Drafted by the Indiana Pacers in 1983, Wiggins wound up in Chicago then moved on to Houston and Philadelphia of the NBA.

Year	G	FG-FGA	PCT	FT-FTA	PCT	RB-AVG	PTS-AVG
1981-82	22	223-388	.574	77-102	.754	213-9.7	523-23.8
1982-83	24	216-410	.527	112-147	.762	196-8.2	544-22.7
Totals	46	439-798	.550	189-249	.759	409-8.9	1,067-23.2



LAMARR GREER

1,022 PTS.

GUARD/FORWARD | 6-5 | 225 | CAPE MAY, NJ

One of the most versatile players in FSU history, LaMarr Greer started his first two seasons at point guard before moving to the wing for his last two years. He ranks among Florida State's all-time top 10 in five categories.

Year	G	FG-FGA	PCT	FT-FTA	PCT	RB-AVG	PTS-AVG
1994-95	26	55-136	.404	12-16	.750	76-2.9	146-5.6
1995-96	27	91-203	.448	53-83	.639	93-3.4	253-9.4
1996-97	32	91-213	.427	49-80	.613	124-3.9	269-8.4
1997-98	32	127-321	.396	57-76	.750	145-4.5	354-11.1
Totals	117	364-873	.417	171-255	.671	438-3.7	1,022-8.7



PEE WEE BARBER

GUARD | 5-11 | 175 | HARRISONBURG, VA

A bump and run guard who never slowed down, Pee Wee Barber played big for his size. In 1985-86 he led the Seminoles in scoring (16.8 points per game), assists (5.0 per game) and steals (1.8 per game). He was also named to the Metro Conference All-Tournament team in 1986. Pee Wee, whose given name is Norwood, was drafted by

the Portland Trailb

59

Diazers	S III 1907.					
G	FG-FGA	PCT	FT-FTA	PCT	RB-AVG	PTS-AVG
29	204-402	.507	78-102	.765	69-2.5	486-16.8
20	101 400	470	122 152	002	60.22	E76 10 2



TOM MCLAUGHLIN

1.019 PTS

FORWARD | 6-3 | 150 | MADISON, IN

Tom McLaughlin was Florida State's first 1,000-career-point scorer and totaled 1,019 points during his four-year career. A member of Florida State's second team during the 1948-49 season, he played for head coach J.K. "Bud" Kennedy. He averaged in doublefigure scoring during three of his four seasons and finished his career with an 11.1 points

per game average. He helped lead Florida State to its first national tournament appearance in the NAIB District 25 Tournament in 1951 and 1952

Year G FG-FGA PCT FT-FTA PCT RB-AVG	
1948-49 21 89- 37- —	215-10.3
1949-50 25 138- 52- —	328-13.1
1950-51 21 64- 51- —	179-8.5
1951-52 25 118-352 .335 61-106 .575 —	297-11.9
Totals 92 409- — 201- — —	1,019-11.1



1985-86 1986-87

Totals

395-802

.493

RODNEY DOBARD

200-254

1,062-18.0

138-2.4

FORWARD | 6-9 | 210 | DELRAY BEACH, FL

.787

Rodney Dobard helped lead Florida State to the NCAA Tournament three times including to the Elite Eight in 1993. He ranks third in school history with a career field goal percentage of .585, and tied for 16th in rebounds with 641. He holds the single-season school record for blocked shots (111) in 1993 and blocked shots in a career (240).

Year	G	FG-FGA	PCT	FT-FTA	PCT	RB-AVG	PTS-AVG
1989-90	29	38-68	.559	12-23	.522	82-2.8	88-3.0
1990-91	29	110-193	.570	27-50	.540	150-5.2	247-8.5
1991-92	29	138-221	.624	43-72	.597	195-6.7	319-11.0
1992-93	35	170-297	.572	64-98	.653	214-6.1	404-11.5
Totals	122	456-779	.585	146-243	.601	641-5.3	1,058-8.7



WAYNE SMALLS GUARD | 6-2 | 225 | CAMDEN, NJ 1.016 PTS.

Best known for his outside shooting ability. Wayne Smalls was one of the most consistent players to come off of the bench for Florida State. As a senior, Smalls hit 84 percent from the free-throw line to rank among the nation's best.

Year	G	FG-FGA	PCT	FT-FTA	PCT	RB-AVG	PTS-AVG
1973-74	26	105-244	.430	23-30	.767	54-2.1	233-9.0
1974-75	26	141-314	.449	33-43	.767	68-2.6	315-12.1
1975-76	25	82-160	.513	20-31	.645	22-0.9	184-7.4
1976-77	27	129-289	.446	26-31	.838	86-3.1	284-10.5
Totals	104	457-1.007	.454	102-135	.756	230-2.2	1.016-9.8



ISAIAH SWANN

GUARD | 6-2 | 198 | GERMANTOWN, MD

Isaiah Swann finished his career ranked among the school leaders in 3-point field goals made (172) and attempted (456) as well as steals (139). A member of three postseason teams (2006, 2007, 2008). Swann led FSU to six wins over ranked teams including No. 1-ranked Duke on March 1, 2006. He averaged 1.1 steal per game (139 in 120 games).

Year	G	FG-FGA	PCT	FT-FTA	PCT	RB-AVG	PTS-AVG
2004-05	31	58-139	.417	28-37	.757	60-2.0	161-5.2
2005-06	30	92-208	.442	34-52	.654	62-2.1	251-8.4
2006-07	35	126-273	.462	39-49	.796	105-3.0	359-10.3
2007-08	24	93-215	.433	42-50	.840	75-3.1	282-11.8
Totals 1	20	369-835	.442	143-188	.761	302-2.5	1,053-8.8



RAY SWAIN

FORWARD | 6-4 | 185 | JACKSONVILLE, FL

Ray Swain was a double-figure scorer who averaged 16.9 points per game over the final 47 games and two seasons of his career. He averaged a career 17.4 points as a junior in helping the Seminoles to 14 wins. Florida State won 15 games in 1962 as he averaged 16.3 points per game. He helped the Seminoles defeat Florida his senior season.

Year	G	FG-FGA	PCT	FT-FTA	PCT	RB-AVG	PTS-AVG
1959-60	25	78-206	.379	50-89	.562	175-7.0	206-8.2
1960-61	24	168-313	.537	82-124	.661	188-7.8	418-17.4
1961-62	23	157-274	.573	62-91	.681	171-7.4	376-16.3
Totals	72	403-793	.508	194-304	.638	534-7.4	1,000-13.9

SCHOOL RECORDS

FIELD GOALS

Dave Fedor vs. Tampa Ray Swain at Tampa

Reggie Royals vs. UC-Irvine

Mitchell Wiggins vs. Florida

Al Thornton at Boston College

Doug Edwards vs. DePaul

Bob Sura vs. Lafayette

Dave Cowens vs. George Washington

GAME			
	Name	Date	FGM
1.	Ron King vs. Georgia Southern	Feb. 11, 1971	21
2.	Ron King at Pan American	Dec. 23, 1970	17
	Ron King vs. Miami	Jan. 8, 1971	17
	David Thompson vs. South Alabama	Jan. 22, 1977	17
	Mitchell Wiggins at San Diego State	Dec. 24, 1982	17
	Al Thornton at Duke	Feb. 4, 2006	17
7.	Dave Fedor vs. Miami	Jan. 16, 1960	16
	Larry Warren vs. Marshall	Dec. 7, 1974	16
	Murray Brown at Auburn	Dec. 4, 1978	16
	Alton Lee Gipson vs. Tampa	Nov. 26, 1984	16
	Al Thornton vs. Miami	March 3, 2006	16
12.	Dave Fedor vs. Rollins	Feb. 11, 1960	15
	Dave Fedor vs. Tampa	Feb. 26, 1962	15

Feb. 26, 1962

Dec. 12, 1967

Jan. 30, 1971

Jan. 11, 1982

Feb. 23, 1992

Jan. 2, 1994

Jan. 14, 2006

SEASON

SEAS	ON		
	Name	Year	FGM
1.	Ron King	1970-71	262
2.	Alton Lee Gipson	1983-84	260
3.	Al Thornton	2006-07	244
4.	Mickey Dillard	1979-80	242
	Tony Dawson	1988-89	242
6.	Bob Sura	1992-93	241
7.	Ron King	1971-72	239
	Toney Douglas	2008-09	239
9.	Murray Brown	1978-79	237
10.	Alton Lee Gipson	1984-85	236
11.	Sam Cassell	1992-93	234
12.	David Thompson	1976-77	230
	Murray Brown	1979-80	230
14.	Doug Edwards	1992-93	224
15.	Mitchell Wiggins	1981-82	223

CAREE	R		
	Name	Years	FGM
1.	Bob Sura	1991-95	731
2.	James Collins	1993-97	645
3.	Harry Davis	1974-78	640
	Mickey Dillard	1976-81	640
5.	Doug Edwards	1990-93	621
6.	Randy Allen	1984-87	591
7.	Dave Fedor	1959-62	585
8.	Dave Cowens	1967-70	582
9.	Reggie Royals	1970-73	580
10.	David Thompson	1975-78	571
11.	Murray Brown	1976-80	566
12.	Toney Douglas	2007-09	560
13.	Al Thornton	2003-07	546
14.	Ron King	1971-73	542
15.	George McCloud	1985-89	529
	Michael Snaer	2010-13	529

Ron King made a schoolrecord 21 field goals in scoring a school-record 46 points against Georgia Southern on Feb. 11, 1971



FIELD GOALS ATTEMPTED

GAME			
	Name	Date	FGA
1.	Ham Wernke vs. Tampa	Feb. 14, 1953	37
2.	Rick Benson vs. Beloit	March 9, 1955	32
	Ron King vs. Georgia Southern	Feb. 11, 1971	32
	Al Thornton at Duke	Feb. 4, 2006	32
5.	Ian Morrison at Tampa	Feb. 27, 1967	31
6.	Burt Deckel at Furman	Dec. 14, 1957	30
	Don Bates at Stetson	Feb. 21, 1959	30
8.	Don Bates at Auburn	Dec. 17, 1958	29
	Ron King vs. Miami	Jan. 8, 1971	29
10.	Rick Benson vs. Georgia Teachers	March 1, 1955	28
	Hugh Durham vs. Auburn	Dec. 29, 1958	28
	David Thompson at Jacksonville	Jan. 26, 1977	28
	David Thompson vs. UNC Charlotte	Jan. 29, 1977	28

15

15 15

15

15

15

SEAS	SON		
	Name	Year	FGA
1.	Ron King	1971-72	558
2.	Toney Douglas	2008-09	536
3.	Bob Sura	1992-93	533
4.	Ron King	1970-71	521
5.	Alton Lee Gipson	1983-84	497
6.	Don Bates	1958-59	495
	David Thompson	1976-77	495
8.	Alton Lee Gipson	1984-85	489
	Dwayne Bacon	2016-17	489
10.	Rick Benson	1954-55	471
11.	Jim Oler	1955-56	470
12.	Sam Cassell	1992-93	466
13.	George McCloud	1988-89	462
14.	Ham Wernke	1954-55	461
15.	Al Thornton	2006-07	460

CARE	ER .		
	Name	Years	FGA
1.	Bob Sura	1991-95	1626
2.	James Collins	1993-97	1433
3.	Ham Wernke	1951-55	1308
4.	Jim Oler	1952-56	1303
5.	Toney Douglas	2007-09	1251
6.	Mickey Dillard	1976-81	1248
7.	Michael Snaer	2010-13	1243
8.	Hugh Durham	1956-59	1230
9.	David Thompson	1975-78	1213
10.	Randy Allen	1984-87	1205
11.	Doug Edwards	1990-93	1194
12.	Reggie Royals	1970-73	1181
13.	Dave Fedor	1959-62	1174
14.	Ron King	1971-73	1170
15.	George McCloud	1986-89	1149



Al Thornton, the ninth all-time leading scorer in Florida State history, is ranked among the FSU all-time leaders in field goals made in a single game, in a season and during his career.

SCHOOL RECORDS

FIELD GOAL PERCENTAGE

GAME (MINIMUM 10 ATTEMPTS)

•	_ (
	Name	Date	Pct.
1.	Greg Grady vs. Illinois State	Feb. 12, 1976	1.000 (11-11)
	Tat Hunter at Tampa	Nov. 23, 1985	1.000 (10-10)
	Doug Edwards vs. UNC-Asheville	Jan. 2, 1992	1.000 (10-10)
4.	Murray Brown at Auburn	Dec. 4, 1978	.941 (16-17)
5.	Tharon Mayes vs. Southern Miss.	Jan. 7, 1989	.929 (13-14)
	Murray Brown vs. Baptist College	Feb. 5, 1977	.917 (11-12)
7.	Doug Edwards vs. NC State	March 13, 1992	.909 (10-11)
	Chris Singleton vs. Gardner Webb	Nov. 16, 2010	.909 (10-11)
9.	Charlie Long vs. Auburn	Dec. 21, 1962	.900 (9-10)
	Dick Danford vs. The Citadel	Jan. 2, 1968	.900 (9-10)
	Otis Johnson vs. Mercer	March 3, 1973	.900 (9-10)
	Harry Davis vs. Oregon State	Dec. 29, 1975	.900 (9-10)
	Murray Brown vs. Western Kentucky	Nov. 30, 1978	.900 (9-10)
	Tony Dawson vs. Florida International	Dec. 2, 1987	.900 (9-10)
	Michael Polite vs. Southern Miss.	Jan. 6, 1990	.900 (9-10)
16.	Mitchell Wiggins at San Diego State	Dec. 29, 1982	.895 (17-19)
17.	Murray Brown at Cincinnati	Jan. 27, 1979	.875 (14-16)
	Irv Thomas vs. Southern Miss.	Jan. 6, 1990	.875 (14-16)
19.	Ray Swain vs. Furman	Feb. 20, 1961	.867 (13-15)
20.	Vernell Ellzy vs. Biscayne College	Dec. 3, 1970	.857 (12-14)
	Greg Grady vs. Biscayne	Jan. 20, 1975	.857 (12-14)
	Murray Brown vs. Alabama Birmingham	Feb. 20, 1980	.857 (12-14)
	Raleigh Choice vs. Southern Miss.	Jan. 18, 1986	.857 (12-14)
	Tony Dawson vs. Central Florida	Nov. 25, 1988	.857 (12-14)
	Sam Cassell at Clemson	Jan. 20, 1993	.857 (12-14)
	Deividas Dulkys vs. North Carolina	Jan. 14, 2012	.857 (12-14)

SEASON

OLAC	CLASON					
	Name	Year	FGM-FGA	Pct.		
1.	Murray Brown	1978-79	237-343	.691		
2.	Bernard James	2010-11	117-178	.657		
3.	Murray Brown	1979-80	230-356	.646		
4.	Harry Davis	1975-76	143-224	.638		
5.	Willie Williams	1969-70	185-291	.636		
6.	Rodney Dobard	1991-92	138-221	.624		
7.	Jerome Fitchett	1985-86	126-205	.615		
8.	Bernard James	2011-12	157-259	.606		
9.	Damous Anderson	1998-99	115-190	.605		
10.	Kris Anderson	1980-81	108-182	.593		
	Elvis Rolle	1979-80	197-332	.593		
12.	Tat Hunter	1987-88	122-207	.589		
13.	Kris Anderson	1978-79	105-179	.587		
14.	Michael Polite	1989-90	156-268	.582		
15.	Greg Grady	1974-75	154-265	.581		

CAREER

0,				
	Name	Years	FGM-FGA	Pct.
1.	Murray Brown	1976-80	566-847	.668
2.	Bernard James	2011-12	274-437	.627
3.	Kris Anderson	1977-79, 81	371-633	.586
4.	Rodney Dobard	1990-93	456-779	.585
5.	Harry Davis	1975-78	640-1095	.584
6.	Elvis Rolle	1980-81	365-629	.580
7.	Terance Mann	2016-17	187-323	.579
8.	Boris Bojanovsky	2013-16	244-423	.577
9.	Trevor Harvey	2001-03	141-245	.576
10.	Jerome Fitchett	1985-88	388-675	.575
11.	Jan Gies	1968-70	245-428	.572
12.	Greg Grady	1973-76	401-708	.566
13.	Tat Hunter	1986-89	395-707	.559
14.	Willie Williams	1968-70	268-482	.556
15.	Mitchell Wiggins	1982-83	439-798	.550



Bernard James, who helped lead the the Seminoles to the 2012 ACC Championship, shot .627 from the field (second in school history) during his career.

THREE-POINT SHOTS MADE

GAME

·			
	Name	Date	3FGN
1.	George McCloud at La Salle	Feb. 23, 1989	10
2.	Isaiah Swann at Mississippi State	March 20, 2007	9
3.	James Collins vs. Connecticut	March 25, 1997	8
	Deividas Duklyus vs. North Carolina	Jan. 14, 2012	8
5.	Sam Cassell vs. South Florida	Dec. 30, 1992	7
	James Collins vs. Tulane	Dec. 10, 1994	7
	Adrian Crawford at Temple	Dec. 14, 1998	7
	Adrian Crawford at Vanderbilt	Dec. 9, 2000	7
	Andrew Wilson at North Carolina	Feb. 21, 2004	7
	Von Wafer vs. Wake Forest	Jan. 18, 2005	7
	Andrew Wilson vs. Virginia	Feb. 18, 2006	7
	Toney Douglas vs. Miami	Jan. 21, 2009	7
	Xavier Rathan-Mayes vs. North Carolina	Jan. 4. 2016	7
	PJ Savoy vs. Southern Miss	Dec. 6, 2016	6
13.	LaRae Davis vs. Southern Miss.	Feb. 28, 1987	6
10.	LaRae Davis at South Carolina	March 6, 1987	6
	George McCloud vs. Alabama State	Feb. 24, 1988	6
	George McCloud vs. Florida	Dec. 3, 1988	6
	George McCloud vs. Florida George McCloud vs. Jacksonville	Jan. 11, 1989	6
	George McCloud vs. Jacksonville	Jan. 18, 1989	6
			6
	George McCloud vs. Virginia Tech	March 1, 1989	
	Tharon Mayes vs. Stetson	Dec. 22, 1989	6
	Aubry Boyd at Jacksonville	Feb. 16, 1991	6
	Sam Cassell at Wake Forest	Jan. 11, 1992	6
	Sam Cassell vs. Georgia Tech	Feb. 15, 1992	6
	Bob Sura vs. UCLA	Nov. 27, 1992	6
	Sam Cassell at Clemson	Jan. 20, 1993	6
	Terrell Baker vs. Auburn	Dec. 6, 1998	6
	Tim Pickett at Virginia	Jan. 29, 2003	6
	Tim Pickett vs. Virginia	March 1, 2003	6
	Nate Johnson at Stetson	Dec. 30, 2004	6
	Tim Pickett at Florida	Jan. 3, 2004	6
	Tim Pickett vs. Savannah State	Feb. 1, 2004	6
	Tim Pickett vs. Georgia Tech	Feb. 3, 2004	6
	Tim Pickett vs. Duke	Feb. 29, 2004	6
	Tim Pickett vs. NC State	March 12, 2004	6
	Von Wafer vs. Stetson	Dec. 23, 2004	6
	Von Wafer vs. Florida	Jan. 2, 2005	6
	Isaiah Swann vs. UAB	Nov. 16, 2007	6
	Isaiah Swann vs. Maine	Dec. 8, 2007	6
	Toney Douglas vs. Coastal Carolina	Nov. 22, 2008	6
	Chris Singleton vs. Butler	Dec 23, 2010	6
	lan Miller vs. Maryland	Jan. 12, 2014	6
	Aaron Thomas vs. Virginia Tech	Feb. 5, 2014	6
	Xavier Rathan-Mayes at Miami	Feb. 25, 2015	6
	Devon Bookert at Clemson	Jan. 2, 2016	6
	PJ Savoy vs. Nicholls State	Dec. 8, 2016	6
	Dwayne Bacon at Virginia	Dec. 31, 2016	6
	Dwayne Bacon vs. Clemson	Feb. 5, 2017	6
	, 540011 101 0101110011	. 55. 5, 25.7	

SEASON

	Name	Year	3FGM
1.	George McCloud	1988-89	115
2.	Tim Pickett	2003-04	110
3.	Toney Douglas	2008-09	85
4.	Tim Pickett	2002-03	84
5.	LaRae Davis	1986-87	80
6.	James Collins	1996-97	75
7.	Bob Sura	1992-93	73
8.	Pee Wee Barber	1986-87	72
	George McCloud	1987-88	72
	James Collins	1994-95	72
11.	Deividas Dulkys	2009-10	71
12.	James Collins	1995-96	69
13.	Isaiah Swann	2006-07	68
14.	Michael Snaer	2011-12	67
15.	Von Wafer	2004-05	65
	lan Miller	2013-14	65

CAREER

CARE	EEK		
	Name	Years	3FGM
1.	James Collins	1993-97	255
2.	Bob Sura	1991-95	214
3.	Deividas Dulkys	2009-12	203
4.	George McCloud	1986-89	201
5.	Michael Snaer	2010-13	196
6.	Tim Pickett	2002-04	194
7.	Devon Bookert	2013-16	188
8.	Toney Douglas	2007-09	178
9.	Isaiah Swann	2005-08	172
10.	Ian Miller	2011-14	146
11.	Adrian Crawford	1999-01	135
12.	Tharon Mayes	1987-90	128
13.	LaMarr Greer	1994-98	123
14.	Delvon Arrington	1999-02	120
15	Chuck Graham	1985-89	115

SCHOOL RECORDS

THREE-POINT SHOTS ATTEMPTED

GAME

	Name	Date	3FGA
1.	George McCloud at La Salle	Feb. 23, 1989	17
2.	Tim Pickett vs. Texas A&M Corpus Christi	Jan. 6, 2003	16
3.	Tim Pickett vs. Florida	Dec. 6, 2002	15
4.	George McCloud vs. Louisville	Feb. 16, 1989	14
	Tim Pickett vs. Wichita State	March 17, 2004	14
	Toney Douglas vs. Miami	Jan. 21, 2008	14
	PJ Savoy vs. Nicholls State	Dec. 8, 2016	14
8.	George McCloud vs. Iowa	March 18, 1988	13
	George McCloud vs. Memphis State	Feb. 1, 1989	13
	Bob Sura vs. Temple	Dec. 20, 1992	13
	Derrick Carroll at South Florida	Dec. 11, 1993	13
	James Collins at Clemson	Feb. 17, 1996	13
	Adrian Crawford at Vanderbilt	Dec. 9, 2000	13
	Tim Pickett at Virginia	Jan. 29, 2003	13
	Tim Pickett at North Carolina	Feb. 21, 2004	13
	Tim Pickett vs. Iowa State	March 23, 2004	13
	Isaiah Swann at Mississippi State	March 20, 2007	13
18.	George McCloud vs. Louisville	March 12, 1989	12
	Aubry Boyd vs. La Salle	Dec. 9, 1990	12
	Derrick Carroll vs. Temple	Dec. 20, 1992	12
	Sam Cassell at North Carolina	Jan. 27, 1993	12
	Bob Sura vs. North Carolina	Feb. 27, 1993	12
	James Collins vs. Florida	Feb. 20, 1995	12
	James Collins vs. Wake Forest	Jan. 6, 1996	12
	James Collins vs. Clemson	Jan. 11, 1997	12
	James Collins at NC State	Feb. 26, 1997	12
	James Collins vs. Connecticut	March 25, 1997	12
	Tim Pickett at Virginia Tech	Jan. 4, 2002	12
	Tim Pickett vs. Savannah State	Nov. 24, 2002	12
	Tim Pickett vs. NC State	Jan. 18, 2003	12
	Tim Pickett vs. Duke	Feb. 29, 2004	12
	Von Wafer vs. Stetson	Dec. 23, 2004	12
	Von Wafer vs. Wake Forest	Jan. 18, 2005	12
	Isaiah Swann vs. North Carolina	Feb. 3, 2008	12
	Chris Singleton vs. Butler	Dec 23, 2010	12

SEASON

0_,	, , , ,		
	Name	Year	3FGA
1.	Tim Pickett	2003-04	270
2.	George McCloud	1988-89	262
3.	Tim Pickett	2002-03	259
4.	Toney Douglas	2008-09	221
5.	Bob Sura	1992-93	220
6.	James Collins	1996-97	203
7.	James Collins	1995-96	199
8.	Deividas Dulkys	2009-10	179
9.	Aubry Boyd	1990-91	178
10.	LaRae Davis	1986-87	175
11.	Toney Douglas	2007-08	174
12.	Xavier Rathan-Mayes	2014-15	171
13.	Adrian Crawford	2000-01	166
	Isaiah Swann	2006-07	166
	Michael Snaer	2011-12	166
16.	Deividas Dulkys	2010-11	165
17.	Sam Cassell	1991-92	164
	Bob Sura	1993-94	164
	James Collins	1994-95	164
	Von Wafer	2004-05	164
	Michael Snaer	2010-13	164

CARFFR

CAR	CAREER			
	Name	Years	3FGA	
1.	James Collins	1993-97	686	
2.	Bob Sura	1991-95	640	
3.	Deividas Dulkys	2009-12	572	
4.	Tim Pickett	2002-04	529	
5.	Michael Snaer	2011-13	513	
6.	Toney Douglas	2007-09	473	
7.	George McCloud	1985-89	466	
8.	Isaiah Swann	2005-06	456	
9.	Devon Bookert	2013-16	449	
	Xavier Rathan-Mayes	2015-17	432	
11.	lan Miller	2011-14	409	
12.	LaMarr Greer	1994-98	380	
13.	Adrian Crawford	1999-01	375	
14.	Delvon Arrington	1999-00	354	
15.	Ron Hale	1996-00	339	
16.	Tharon Mayes	1987-90	337	
17.	Chuck Graham	1989-94	333	
18.	Chris Singleton	2009-11	315	
19.	Andrew Wilson	2001-06	300	
20.	Von Wafer	2004-05	296	

THREE-POINT PERCENTAGE

GAME (MINIMUM 3 ATTEMPTS)

	Name	Date	Pct.
1.	George McCloud at South Carolina	Feb. 14, 1987	1.000 (4-4)
	Jerome Fitchett vs. Pittsburgh	Dec. 28, 1987	1.000 (3-3)
	Brad Johnson vs. Iowa	March 18, 1988	1.000 (3-3)
	George McCloud vs. South Florida	Dec. 20, 1988	1.000 (3-3)
	Chad Copeland vs. Samford	Dec. 19, 1989	1.000 (3-3)
	Michael Polite vs. Rhode Island	Dec. 29, 1989	1.000 (3-3)
	Chuck Graham at Miami	Jan. 18, 1990	1.000 (3-3)
	Chad Copeland vs. Miami	Feb. 17, 1990	1.000 (3-3)
	Bob Sura vs. UNC Asheville	Jan. 2, 1992	1.000 (3-3)
	Sam Cassell at Clemson	Jan. 20, 1993	1.000 (6-6)
	Sam Cassell vs. Tulane	March 20, 1993	1.000 (7-7)
	James Collins vs. South Florida	Nov. 29, 1994	1.000 (7-7)
	Scott Shepherd at Maryland	Feb. 11, 1995	1.000 (3-3)
	LaMarr Greer at Virginia	Jan. 3, 1996	1.000 (3-3)
	Avery Curry vs. Wake Forest	Jan. 6, 1996	1.000 (3-3)
	Geoff Brower at North Carolina	Feb. 24, 1996	1.000 (5-5)
	LaMarr Greer vs. Southwestern Louisiana	Nov. 22, 1996	1.000 (3-3)
	LaMarr Greer vs. Arizona	Dec. 23, 1997	1.000 (3-3)
	Tharon Mayes vs. Monmouth	Feb. 2, 1998	1.000 (5-5)
	Adrian Crawford vs. Wake Forest	Jan. 20, 1999	1.000 (4-4)
	Antwuan Dixon vs. Binghamton	Dec. 21, 2000	1.000 (4-4)
	Adrian Crawford vs. Duke	Jan. 4, 2001	1.000 (3-3)
	Delvon Arrington vs. Virginia	Feb. 17, 2001	1.000 (3-3)
	Adrian Crawford at North Carolina	Feb. 22, 2001	1.000 (4-4)
	Nate Johnson at Stetson	Dec. 28, 2003	1.000 (6-6)
	Ralph Mims vs. Maine	Dec. 8, 2007	1.000 (3-3)
	Ralph Mims vs. College of Charleston	Dec. 18, 2007	1.000 (3-3)
	Toney Douglas at Virginia Tech	Jan. 29, 2008	1.000 (3-3)
	Chris Singleton vs. Alabama	Nov. 27, 2009	1.000 (3-3)
	Derwin Kitchen vs. Maryland	Feb. 4, 2010	1.000 (3-3)
	Deividas Dulkys vs. Stetson	Nov. 16, 2012	1.000 (4-4)
	Michael Snaer vs. Wake Forest	Jan. 25, 2012	1.000 (4-4)
	Montay Brandon vs. Saint Joseph's	Nov. 17, 2012	1.000 (3-3)
	lan Miller vs. UT-Martin	Nov. 17, 2013	1.000 (3-3)
	Devon Bookert vs. Georgia Tech	March 2, 2014	1.000 (4-4)
	Devon Bookert vs. Georgetown	March 24, 2014	1.000 (4-4)
	Xavier Rathan-Mayes vs. The Citadel	Nov. 25, 2014	1.000 (5-5)
	Benji Bell vs. Southeastern Louisiana	Dec. 13, 2015	1.000 (4-4)
	Devon Bookert at NC State	Jan. 13, 2016	1.000 (4-4)

SEASON

	Name	Year	Pct.
1.	Devon Bookert	2012-13	.525 (32-61)
2.	Andrew Wilson	2005-06	.500 (41-82)
3.	Tharon Mayes	1987-88	.460 (46-100)
4.	LaRae Davis	1986-87	.457 (80-175)
5.	George McCloud	1987-88	.453 (72-159)
6.	Pee Wee Barber	1986-87	.447 (72-161)
7.	Al Thornton	2006-07	.444 (36-81)
8.	George McCloud	1988-89	.439 (115-262)
	James Collins	1994-95	.439 (72-164)
10.	Devon Bookert	2013-14	.431 (44-102)
11.	Damous Anderson	1999-00	.430 (52-121)
12.	Benji Bell	2015-16	.426 (23-54)
13.	Naté Johnson	2003-04	.420 (42-100)
	Adam Waleskowski	2004-05	.420 (21-50)
	Braian Angola	2016-17	.420 (21-50)
15.	Isaiah Swann	2006-07	.410 (68-166)
16.	Tim Pickett	2003-04	.407 (110-270)
17.	Adam Waleskowski	2003-04	.404 (21-52)
	Michael Snaer	2011-12	.404 (67-166)
19.	Michael Joiner	2001-02	.403 (31-77)
20.	PJ Savoy	2016-17	.400 (40-100)

R		
Name	Years	Pct.
LaRae Davis	1986-87	.457 (80-175)
Pee Wee Barber	1986-87	.447 (72-161)
Al Thornton	2003-07	.438 (63-144)
George McCloud	1986-89	.429 (201-468)
Devon Bookert	2013-16.	.419 (188-449)
Damous Anderson	1999-00	.412 (54-131)
Nate Johnson	2002-04	.391 (72-184)
Malik Beasley	2016	.387 (55-142)
	2010-13	.382 (196-513)
Tharon Mayes	1988-90	.380 (128-337)
Isaiah Swann	2005-08	.377 (172-456
Toney Douglas	2007-09	.376 (178-473)
		.372 (255-686
	2002-04	.367 (194-529)
	2001-06	.367 (110-300
		.366 (108-295)
		.365 (108-296)
		.362 (77-213)
Michael Joiner		.361 (92-255)
Adrian Crawford	1999-01	.360 (135-375
	Name LaRae Davis Pee Wee Barber Al Thornton George McCloud Devon Bookert Damous Anderson Nate Johnson Malik Beasley Michael Snaer Tharon Mayes Isaiah Swann Toney Douglas James Collins Tim Pickett Andrew Wilson Sam Cassell Von Wafer Derrick Carroll	Name Years LaRae Davis 1986-87 Pee Wee Barber 1986-87 Al Thornton 2003-07 George McCloud 1986-89 Devon Bookert 2013-16. Damous Anderson 1999-00 Nate Johnson 2002-04 Malik Beasley 2016 Michael Snaer 2010-13 Tharon Mayes 1988-90 Isaiah Swann 2005-08 Toney Douglas 2007-09 James Collins 1994-97 Tim Pickett 2002-04 Andrew Wilson 2001-06 Sam Cassell 1992-93 Von Wafer 2003-05 Derrick Carroll 1993-95 Michael Joiner 2001-04

SCHOOL RECORDS

FREE THROWS MADE

GAME

	Name	Date	FTM
1.	Jim Oler at Rollins	Jan. 31, 1955	22
	Jim Oler vs. Morningside	Dec. 16, 1955	22
3.	Jim Oler at Rollins	Feb. 13, 1956	20
4.	Jim Oler vs. Boston University	Dec. 20, 1955	17
	Jim Oler vs. Miami	Jan. 7, 1956	17
	Jim Oler at Georgia Teachers College	Jan. 14, 1956	17
	Jim Oler vs. Tampa	Feb. 7, 1956	17
8.	Ham Wernke at Mississippi State	Dec. 4, 1953	16
	Jim Oler vs. Montana State	March 7, 1955	16
	Hugh Durham vs. Loyola of New Orleans	Feb. 20, 1957	16
	Bob Sura vs. South Florida	Nov. 29, 1994	16
12.	Jim Oler at Florida Southern	Feb. 18, 1956	15
	Jim Oler at Miami	Feb. 25, 1956	15
	Hugh Durham vs. Stetson	Jan. 19, 1957	15
	Hugh Durham at Georgia	Jan. 21, 1957	15
	Hugh Durham vs. Georgia	Jan. 2, 1958	15
	Al Thornton vs. Duke	March 1, 2006	15

SEASON

OLA	OLAGON .			
	Name	Year	FTM	
1.	Jim Oler	1955-56	310	
2.	Jim Oler	1954-55	221	
3.	Toney Douglas	2008-09	188	
4.	Gary Schull	1965-66	174	
5.	Al Thornton	2006-07	166	
6.	Hugh Durham	1958-59	162	
7.	Hugh Durham	1956-57	155	
	Murray Brown	1978-79	155	
9.	George McCloud	1988-89	154	
10.	Mickey Dillard	1979-80	151	
	Mickey Dillard	1980-81	151	
12.	Jim Oler	1953-54	140	

CAREER

	Name	Years	FTM
1.	Jim Oler	1952-56	761
2.	Bob Sura	1991-95	454
3.	Mickey Dillard	1976-81	448
4.	Hugh Durham	1956-59	441
5.	Okaro White	2011-14	401
6.	Ham Wernke	1951-55	396
7.	Al Thornton	2003-07	366
8.	Toney Douglas	2007-09	357
9.	Murray Brown	1976-80	338
10.	Doug Edwards	1990-93	332
11.	Gary Schull	1963-66	326
12.	Dave Cowens	1967-70	315
	George McCloud	1985-89	315

FREE THROWS ATTEMPTED

GAME

	Name	Date	FTA
1.	Jim Oler vs. Morningside	Dec. 16, 1955	30
2.	Jim Oler vs. Rollins	Jan. 31, 1955	29
3.	Jim Oler at Georgia Teachers College	Jan. 14, 1956	23
	Jim Oler vs. Florida Southern	Feb. 13, 1956	23
5.	Jim Oler vs. Miami	Jan. 7, 1956	22
	Hugh Durham vs. Stetson	Jan. 7, 1956	22
7.	Jim Oler vs. Tampa	Feb. 7, 1956	21
	Hugh Durham vs. Loyola of New Orleans	Feb. 20, 1957	21
9.	Ham Wernke at Mississippi State	Dec. 4, 1953	20
	Hugh Durham vs. Georgia	Jan. 2, 1958	20
11.	Jim Oler at Stetson	Jan. 29, 1955	19
	Jim Oler vs. Boston University	Dec. 20, 1955	19
	Jim Oler at Florida Southern	Feb. 18, 1956	19
	Gary Schull vs. Memphis	Jan. 15, 1966	19
	Harry Davis vs. Memphis State	Jan. 15, 1978	19
	Murray Brown at Tulane	Jan. 10, 1979	19

SEASON

	Name	Year	FTA
1.	Jim Oler	1955-56	380
2.	Jim Oler	1954-55	289
3.	Gary Schull	1965-66	248
4.	Toney Douglas	2008-09	232
5.	Murray Brown	1978-79	218
6.	Hugh Durham	1956-57	213
7.	Al Thornton	2006-07	210
8.	Hugh Durham	1958-59	201
9.	Mickey Dillard	1979-80	197
10.	Elvis Rolle	1980-81	195
11.	Ham Wernke	1952-53	193
12.	Mickey Dillard	1980-81	190
	Michael Polite	1990-91	190

CAREER

EK		
Name	Years	FTA
Jim Oler	1952-56	975
Bob Sura	1991-95	696
Mickey Dillard	1976-81	584
Hugh Durham	1956-59	568
Ham Wernke	1951-55	533
Al Thornton	2003-07	522
Okaro White	2011-14	502
Murray Brown	1976-80	484
Gary Schull	1963-66	472
Dave Cowens	1967-70	464
Doug Edwards	1990-93	458
Michael Polite	1988-91	450
	Name Jim Oler Bob Sura Mickey Dillard Hugh Durham Ham Wernke AI Thornton Okaro White Murray Brown Gary Schull Dave Cowens Doug Edwards	Name Years Jim Oler 1952-56 Bob Sura 1991-95 Mickey Dillard 1976-81 Hugh Durham 1956-59 Ham Wernke 1951-55 Al Thornton 2003-07 Okaro White 2011-14 Murray Brown 1976-80 Gary Schull 1963-66 Dave Cowens 1967-70 Doug Edwards 1990-93

FREE THROW PERCENTAGE

GAME (MINIMUM 9 ATTEMPTS)

	Name	Date	Pct.
1.	Jim Oler vs. Tampa	Jan. 6, 1954	1.000 (9-9)
	Gary Wold vs. Miami	Dec. 27, 1954	1.000 (10-10)
	Jacob Ward vs. New York University	Dec. 30, 1955	1.000 (10-10)
	Hugh Durham at Rollins	Feb. 4, 1957	1.000 (12-12)
	Hugh Durham vs. Murray State	Dec. 7, 1957	1.000 (14-14)
	Hugh Durham vs. Furman	Feb. 6, 1958	1.000 (11-11)
	Hugh Durham at Oklahoma City	Jan. 31, 1959	1.000 (10-10)
	Hugh Durham at Stetson	Feb. 21, 1959	1.000 (10-10)
	Hugh Durham at Miami	Feb. 28, 1959	1.000 (9-9)
	Dave Fedor at Miami	Feb. 27, 1960	1.000 (11-11)
	Ron Melman vs. Georgia Tech	Jan. 20, 1965	1.000 (9-9)
	Darrel Stewart at Florida	Dec. 8, 1965	1.000 (9-9)
	Gary Schull vs. Auburn	Dec. 21, 1965	1.000 (10-10)
	Ron King vs. North Carolina	March 23, 1972	1.000 (10-10)
	Granville Arnold at Virginia Tech	March 3, 1984	1.000 (10-10)
	Tony Dawson vs. Florida International	Dec. 2, 1987	1.000 (10-10)
	George McCloud at Jacksonville	Jan. 11, 1989	1.000 (9-9)
	Doug Edwards vs. Clemson	Feb. 8, 1992	1.000 (14-14)
	Nick Bryant at Florida Atlantic	Dec. 1, 1993	1.000 (11-11)
	Bob Sura vs. South Florida	Nov. 29, 1994	1.000 (16-16)
	Ron Hale vs. Georgia Tech	Feb. 11, 1999	1.000 (9-9)
	Anthony Richardson at Georgia Tech	Jan. 14, 2003	1.000 (10-10)
	Al Thornton at Miami	March 3, 2007	1.000 (11-11)
	Uche Echefu vs. La Salle	Jan. 5, 2008	1.000 (11-11)
	Michael Snaer vs. Auburn	Jan. 4, 2012	1.000 (10-10)
	Okaro White vs. Maryland	Jan. 30, 2013	1.000 (10-10)
	Okaro White vs. Virginia Tech	Feb. 2, 2014	1.000 (9-9)

SEASON

Toney Douglas lan Miller Okaro White

Uche Echefu Ralph Mims Devon Bookert

Dave Fedor Pee Wee Barber Tharon Mayes

Michael Snaer

SEAS	ON			
	Name	Year	FTM-FTA	Pct.
1.	Ken Macklin	1969-70	51-57	.895
2.	George McCloud	1988-89	154-176	.875
3.	lan Miller	2013-14	96-110	.873
4.	Jerry Shirley	1963-64	59-68	.868
5.	Tim Pickett	2002-03	77-89	.865
6.	Ron Harris	1969-70	46-54	.852
7.	Uche Echefu	2008-09	89-105	.848
8.	Michael Snaer	2011-12	88-104	.846
9.	Ron Malmen	1964-65	58-69	.841
10.	Randy Cable	1967-68	42-50	.840
	Isaiah Swann	2007-08	42-50	.840
12.	Granville Arnold	1983-84	78-93	.839
13.	Tharon Mayes	1989-90	105-126	.833
CAR	EER (MINIMUM 75 MA	DE)		
	Name	Years	FTM-FTA	Pct.
1.	Ken Leakey	1964-66	75-91	.824
2.	Granville Arnold	1983-85	154-189	.815
3.	Tim Pickett	2002-04	140-172	.814
4.	Jerry Shirley	1963-65	161-198	.813
	Malik Beasley	2016	104-128	.813

2011-14 2011-14

2005-08 2013-16.

1986-87 1988-90

2010-13

357-443 183-227 401-502

264-331 226-284 214-270

286-363 200-254 200-255

306-391

.806 .806 .799 .798 .796 .793 .788 .787

8. 9. 10. 11. 12. 13. 14. 15.



SCHOOL RECORDS

REBOUNDS

GAME

	Name	Date	Rebounds
1.	Rick Benson vs. Florida Southern	Jan. 7, 1955	32
2.	Dave Cowens vs. LSU	Dec. 16, 1967	31
3.	Dave Cowens at The Citadel	Feb. 7, 1968	30
4.	Dave Fedor at Jacksonville	Dec. 29, 1959	28
	Dave Fedor vs. Rollins College	Feb. 11, 1960	28
	Dave Cowens vs. Florida Southern	Feb. 27, 1969	28
7.	Gary Schull vs. Jacksonville	Feb. 10, 1966	27
	Dave Cowens vs. Stetson	Feb. 10, 1969	27
9.	Don Boltz vs. Stetson	Jan. 16, 1958	26
	Dave Cowens vs. Hawaii	Jan. 23, 1969	26
11.	Rick Benson vs. Miami	Dec. 20, 1954	25
	Dave Cowens vs. Clemson	Jan. 22, 1970	25
13.	Rick Benson vs. Montana State	March 7, 1955	24
	Dave Cowens vs. George Washington	Dec. 29, 1967	24
	Dave Coewns at Evansville	Dec. 30, 1967	24
	Dave Cowens vs. Hofstra	Jan. 26, 1968	24
17.	Don Boltz vs. Miami	Jan. 17, 1959	23
	Dave Cowens vs. Florida Southern	Feb. 10, 1968	23
	Lawrence McCray vs. Connecticut	Jan. 6, 1973	23

SEASON

	Name	Year	Rebounds	Avg.
1.	Dave Cowens	1967-68	456	16.9
2.	Rick Benson	1954-55	451	17.3
3.	Dave Cowens	1969-70	447	17.2
4.	Dave Cowens	1968-69	437	17.5
5.	Dave Fedor	1959-60	400	16.0
6.	Reggie Royals	1970-71	390	15.0
7.	Reggie Royals	1971-72	351	11.0
8.	Dave Fedor	1960-61	336	14.0
9.	Gary Schull	1965-66	331	12.7
10.	Don Boltz	1957-58	303	12.1

500-REBOUND CLUB

	Name	Years	Games	Avg.	Rebounds
1.	Dave Cowens	1967-70	78	17.2	1340
2.	Reggie Royals	1970-73	84	11.9	1006
3.	Dave Fedor	1959-62	72	13.5	969
4.	Greg Grady	1972-76	100	7.9	793
5.	Doug Edwards	1990-93	93	8.5	788
6.	Gary Schull	1963-66	76	10.2	783
7.	Lawrence McCray	1971-74	84	9.0	759
8.	Tat Hunter	1986-89	117	6.5	758
9.	Corey Louis	1994-98	107	7.1	755
10.	Randy Allen	1984-87	115	6.4	738
11.	Harry Davis	1974-78	108	6.8	735
12.	Kris Anderson	1976-81	107	6.7	715
13.	Bob Sura	1991-95	119	6.0	714
14.	Okaro White	2011-14	139	5.1	704
15.	Michael Polite	1987-91	99	6.8	673
16.	Rodney Dobard	1989-93	122	5.2	643
17.	Murray Brown	1976-80	106	6.1	642
18.	Al Thornton	2004-07	124	5.2	641
19.	David Thompson	1975-78	83	7.5	619
20.	Uche Ecefu	2006-09	131	4.7	613
21.	Bob Williams	1955-57	72	8.4	604
22.	Chris Singleton	2009-11	95	6.2	586
23.	Don Boltz	1957-59	48	11.8	567
24.	Kirk Luchman	1993-97	111	5.0	552
25.	Michael Joiner	2001-04	120	4.6	550
26.	Ray Swain	1959-60	72	11.6	534
	Willie Williams	1968-70	52	10.3	534
28.	Rowland Garrett	1969-72	76	6.9	525
	Zach Perkins	1973-76	82	6.4	525
30.	Jerry Shirley	1963-65	73	7.2	522
31.	Montay Brandon	2013-16	135	3.8	518
32.	Andre Reid	1990-95	121	4.2	507

ASSISTS

GAME

	Name	Date	Assists
1.	Otto Petty vs. South Alabama	Jan. 19, 1972	16
	Tony William vs. Jacksonville	Feb. 12, 1983	16
3.	Otto Petty at Pan American	Dec. 23, 1970	15
	Otto Petty vs. Samford	Jan. 16, 1971	15
	Carlton Byrd vs. Stetson	Feb. 12, 1977	15
	Tony Jackson vs. AlaBirmingham	Feb. 20, 1980	15
7.	Otto Petty vs. Biscayne	Dec. 3, 1970	14
	Otto Petty vs. Northwestern	Dec. 23, 1972	14
	Wayne Smalls vs. Cal. State-Bakersfield	Dec. 18, 1974	14
10.	Otto Petty at Pan American	Dec. 23, 1970	13
	Otto Petty vs. Stetson	Jan. 17, 1973	13
	Otto Petty vs. Seton Hall	Feb. 3, 1973	13
	Carlton Byrd vs. South Florida	Feb. 9, 1974	13
	Tony William vs. Monmouth College	March 5, 1984	13
	Delvon Arrington at Georgia Tech	Jan. 9, 1999	13
	Luke Loucks vs. North Carolina	March 11, 2012	13

SEASON

	Name	Year	Assists
1.	Otto Petty	1970-71	227
2.	Tony Jackson	1979-80	216
3.	Tony William	1983-84	215
4.	Otto Petty	1972-73	202
5.	Kerry Thompson	1996-97	184
6.	Delvon Arrington	1999-00	182
	Delvon Arrington	2001-02	182
8.	Delvon Arrington	1998-99	181
9.	Otto Petty	1971-72	173
10.	Kerry Thompson	1997-98	172
11.	Dean Shaffer	1984-85	171
12.	Sam Cassell	1992-93	170
13.	Tony Jackson	1977-78	166
14.	Carlton Byrd	1976-77	159

CAREER

 :\		
Name	Years	Assists
Delvon Arrington	1999-02	688
Otto Petty	1970-73	602
Tony Jackson	1976-80	561
Tony William	1981-84	482
Xavier Rathan-Mayes	2015-17	451
Bob Sura	1991-95	435
Carlton Byrd	1973-77	401
Charlie Ward	1990-94	396
Luke Loucks	2009-12	391
LaMarr Greer	1994-98	361
Kerry Thompson	1996-98	356
Todd Galloway	2003-06	356
Devon Bookert	2013-16	347
Isaiah Swann	2005-08	328
Skip Young	1968-71	320
Dean Shaffer	1983-85	317
	Name Delvon Arrington Otto Petty Tony Jackson Tony William Xavier Rathan-Mayes Bob Sura Carlton Byrd Charlie Ward Luke Loucks LaMarr Greer Kerry Thompson Todd Galloway Devon Bookert Isaiah Swann Skip Young	Name Years Delvon Arrington 1999-02 Otto Petty 1970-73 Tony Jackson 1976-80 Tony William 1981-84 Xavier Rathan-Mayes 2015-17 Bob Sura 1991-95 Carlton Byrd 1973-77 Charlie Ward 1990-94 Luke Loucks 2009-12 LaMarr Greer 1994-98 Kerry Thompson 1996-98 Todd Galloway 2003-06 Devon Bookert 2013-16 Isaiah Swann 2005-08 Skip Young 1968-71



Dave Cowens, one of the greatest players in school history, holds Florida State's schools records for rebounds in a single season (456 in 1968) and in his career as a Seminole (1,340 from 1968-70).

SCHOOL RECORDS

STEALS

GAME

OAII	<u>-</u>		
	Name	Date	Steals
1.	Chris Singleton vs. UNC Greensboro	Nov. 19, 2010	10
2.	Tony William vs. Memphis State	Feb. 26, 1983	9
	Charlie Ward vs. South Carolina	March 2, 1991	9
	Bob Sura at Georgia Tech	March 2, 1995	9
5.	Charlie Ward at Wake Forest	Jan. 11, 1992	8
	Sam Cassell at Jacksonville	Feb. 2, 1993	8
	Sam Cassell at Connecticut	Feb. 6, 1993	8
8.	Carlton Byrd vs. Troy State	Jan. 8, 1977	7
	Tony Jackson at Tulane	Jan. 7, 1978	7
	Mickey Dillard vs. Florida	Dec. 8, 1979	7
	Tony William vs. South Florida	Dec. 10, 1982	7
	Tony William vs. New Mexico	Feb. 22, 1983	7
	Dean Shaffer at Louisville	Jan. 25, 1984	7
	Charlie Ward vs. Arkansas	Jan. 21, 1991	7
	Charlie Ward vs. Mercer	Jan. 20, 1992	7
	Sam Cassell vs. Maryland Baltimore County	Dec. 28, 1992	7
	Bob Sura vs. UNC Greensboro	Dec. 30, 1993	7
	Kerry Thompson vs. Butler	Dec. 30, 1996	7
	Delvon Arrington at Clemson	Feb. 23, 2002	7
	Tim Pickett vs. Davidson	Dec. 30, 2002	7

SEASON

OON		
Name	Year	Steals
Sam Cassell	1992-93	97
Toney Douglas	2007-08	90
Tim Pickett	2002-03	82
Tim Pickett	2003-04	82
Dean Shaffer	1984-85	81
Terrell Baker	1998-99	80
Tony Williams	1982-83	75
Charlie Ward	1991-92	75
Tony Jackson	1977-78	73
Charlie Ward	1990-91	71
Kerry Thompson	1996-97	71
Chris Singleton	2009-10	71
Dean Shaffer	1983-84	70
Tony William	1981-82	66
Tony Jackson	1979-80	65
Bob Sura	1993-94	65
Delvon Arrington	1998-99	64
Toney Douglas	2008-09	63
Toney Williams	1983-84	62
James Collins	1995-96	62
	Name Sam Cassell Toney Douglas Tim Pickett Tim Pickett Dean Shaffer Terrell Baker Tony Williams Charlie Ward Tony Jackson Charlie Ward Kerry Thompson Chris Singleton Dean Shaffer Tony William Tony Jackson Bob Sura Delvon Arrington Toney Douglas Toney Williams	Name Year Sam Cassell 1992-93 Toney Douglas 2007-08 Tim Pickett 2002-03 Tim Pickett 2003-04 Dean Shaffer 1984-85 Terrell Baker 1998-99 Tony Williams 1982-83 Charlie Ward 1991-92 Tony Jackson 1977-78 Charlie Ward 1990-91 Kerry Thompson 1996-97 Chris Singleton 2009-10 Dean Shaffer 1983-84 Tony Jackson 1979-80 Bob Sura 1993-94 Delvon Arrington 1998-99 Toney Douglas 2008-09 Toney Williams 1983-84

CARE	ER		
	Name	Years	Steals
1.	Charlie Ward	1990-94	238
2.	Delvon Arrington	1999-02	225
3.	Bob Sura	1991-95	209
4.	Tony William	1982-84	203
5.	Tony Jackson	1977-80	202
6.	James Collins	1993-97	191
7.	Toney Douglas	2007-09	188
8.	Chris Singleton	2009-11	180
9.	Mickey Dillard	1977-81	165
10.	Tim Pickett	2002-04	164
11.	Sam Cassell	1991-93	153
12.	Dean Shaffer	1984-86	151
13.	Terrell Baker	1997-99	139
	Isaiah Swann	2005-08	139
	Devon Bookert	2013-16	139
16.	Deividas Dulkys	2009-12	138
17.	LaMarr Greer	1994-98	136
18.	Derwin Kitchen	2009-11	133
	Jason Rich	2005-08	133
20.	Tharon Mayes	1988-90	131
	Kerry Thompson	1996-98	131

BLOCKS

GAME

	Name	Date	Blocks
1.	Andre Reid vs. Bethune Cookman	Dec. 5, 1993	9
	Corey Louis vs. Maryland	Jan. 10, 1995	9
3.	Greg Grady vs. Stetson	Jan. 17, 1973	8
	Doug Edwards at Jacksonville	Feb. 2, 1993	8
	Andre Reid vs. UNC Greensboro	Dec. 30, 1993	8
	Andre Reid vs. Florida Atlantic	Dec. 3, 1994	8
7.	Rodney Dobard vs. Auburn	Dec. 3, 1989	7
	Rodney Dobard vs. UMBC	Dec. 28, 1992	7
	Rodney Dobard vs. Maryland	Jan. 13, 1993	7
	Solomon Alabi vs. Boston College	Feb. 14, 2010	7
	Boris Bojanovsky vs. UMass	Dec. 21, 2013	7
12.	Andre Reid vs. Texas Southern	Nov. 27, 1990	6
	Rodney Dobard vs. South Florida	Dec. 18, 1990	6 6
	Rodney Dobard vs. Louisville	Jan. 12, 1991	6
	Rodney Dobard vs. Memphis State	Feb. 21, 1991	6
	Rodney Dobard vs. UCLA	Nov. 27, 1992	6
	Rodney Dobard vs. South Florida	Dec. 30, 1992	6
	Rodney Dobard at Wake Forest	Jan. 9, 1993	6
	Rodney Dobard at North Carolina	Jan. 27, 1993	6
	Rodney Dobard at NC State	Feb. 17, 1993	6
	Rodney Dobard vs. Evansville	March 18, 1993	6
	Andre Reid vs. Florida Atlantic	Dec. 1, 1993	6
	Andre Reid vs. Florida	Dec. 17, 1994	6
	Corey Louis at Maryland	Feb. 11, 1995	6
	Randell Jackson vs. Marist	Dec. 28, 1996	6
	Randell Jackson vs. Virginia	Feb. 28, 1998	6
	David Anderson vs. Duke	Jan. 16, 2000	6
	Solomon Alabi vs. Charleston Southern	Dec. 19, 2008	6
	Xavier Gibson vs. Stetson	Nov. 18, 2009	6
	Solomon Alabi vs. Georgia State	Dec. 15, 2009	6
	Okaro White at Maryland	Jan. 9, 2013	6
	Boris Bojanovsky vs. Wake Forest	Feb. 15, 2014	6
	Jarquez Smith vs. South Florida	Dec. 20, 2014	6
	Boris Bojanovsky vs. Va. Commonwealth	Dec. 6, 2015	6
	Boris Bojanovsky vs. Notre Dame	Feb. 27, 2016	6

SEASON

SON		
Name	Year	Blocks
Rodney Dobard	1992-93	111
Bernard James	2010-11	82
Bernard James	2011-12	82
Solomon Alabi	2009-10	75
Corey Louis	1994-95	74
Solomon Alabi	2009-10	73
Boris Bojanovsky	2013-14	67
Boris Bojanovsky	2015-16	59
Alton Lee Gipson	1983-84	54
Andre Reid	1993-94	54
Corey Louis	1997-98	49
Jonathan Isaac	2016-17	49
Chris Singleton	2010-11	48
Elvis Rolle	1980-81	47
Alton Lee Gipson	1984-85	47
	1990-91	47
Rodney Dobard	1991-92	46
Randell Jackson	1996-97	46
Doug Edwards	1992-93	44
Mike Mathews	2000-01	44
Xavier Gibson	2011-12	44
Boris Bojanovsky	2014-15	44
	Name Rodney Dobard Bernard James Bernard James Bernard James Solomon Alabi Corey Louis Solomon Alabi Boris Bojanovsky Boris Bojanovsky Alton Lee Gipson Andre Reid Corey Louis Jonathan Isaac Chris Singleton Elvis Rolle Alton Lee Gipson Rodney Dobard Rodney Dobard Randell Jackson Doug Edwards Mike Mathews Xavier Gibson	Name Year Rodney Dobard 1992-93 Bernard James 2010-11 Bernard James 2011-12 Solomon Alabi 2009-10 Corey Louis 1994-95 Solomon Alabi 2009-10 Boris Bojanovsky 2013-14 Boris Bojanovsky 2015-16 Alton Lee Gipson 1983-84 Andre Reid 1993-94 Corey Louis 1997-98 Jonathan Isaac 2016-17 Chris Singleton 2010-11 Elvis Rolle 1980-81 Alton Lee Gipson 1984-85 Rodney Dobard 1990-91 Rodney Dobard 1990-91 Rodney Dobard 1991-92 Randell Jackson 1996-97 Doug Edwards 1992-93 Mike Mathews 2000-01 Xavier Gibson 2011-12

С

CAR	EER		
	Name	Years	Blocks
1.	Rodney Dobard	1990-93	239
2.	Corey Louis	1995-98	196
3.	Boris Bojanovsky	2013-16	195
4.	Bernard James	2011-12	164
5.	Andre Reid	1991-95	161
6.	Solomon Alabi	2008-10	159
7.	Chris Singleton	2009-11	136
8.	Jarquez Smith	2014-17	123
9.	Doug Edwards	1991-93	121
10.	Mike Mathews	2001-04	118
11.	Randell Jackson	1996-98	113
12.	Okaro White	2011-14	107
13.	Randy Allen	1984-87	103
14.	Alton Lee Gipson	1984-85	101
15.	Xavier Gibson	2009-12	100
16.	Elvis Rolle	1980-81	89
17.	Jerome Fitchett	1985-88	85
18.	Anthony Richardson	2002-05	84
19.	Michael Ojo	2013-15, 17	78
20.	Al Thornton	2004-07	74
19.	Ron Hale	1997-00	73
20.	Kirk Luchman	1994-97	71
	Ryan Reid	2007-10	71

SCHOOL RECORDS

GAMES PLAYED

CAREER

٠,			
	Name	Years	Games
1.	Okaro White	2011-14	139
2.	Luke Loucks	2009-12	136
	Boris Bojanovsky	2013-16	136
	Jarquez Smith	2014-17	136
5.	Montay Brandon	2013-16	135
6.	Michael Snaer	2010-13	134
7.	Uche Echefu	2006-09	131
	Deividas Dulkys	2009-12	131
	Devon Bookert	2013-16	131
	Michael Ojo	2013-15, 17	131
11.	Andrew Wilson	2001-06	129
	Jason RIch	2005-08	129
13.	Ralph Mims	2005-08	128
14.	Ryan Reid	2007-10	126
15.	Al Thornton	2003-07	124
	Xavier Gibson	2009-12	124
17.	Todd Galloway	2003-06	123
18.	Rodney Dobard	1989-93	122
	Adam Waleskowski	2001-05	122
20.	Andre Reid	1990-95	121
21.	Ron Hale	1996-00	120
	Michael Joiner	2001-04	120
	Isaiah Swann	2005-08	120
24.	Bob Sura	1991-95	119
	Anthony Richardson	2001-05	119
26.	Jerome Fitchett	1984-88	118
	Chuck Graham	1989-94	118
	Delvon Arrington	1999-02	118
29.	Tat Hunter	1985-89	117
	George McCloud	1985-89	117
	LaMarr Greer	1994-98	117

Name

29.

35

Murray Brown

Alexander Johnson 2005-06

Lawrence McCray 1971-72 Doug Edwards

Irv Thomas

Dave Fedor

Murray Brown

Randy Allen

Tony Dawson

Tat Hunter

Al Thornton

Dave Fedor

Vernell Ellzy

Corey Louis

Chris Singleton

Bernard James

Willie Williams

Tony Dawson

Irv Thomas

Corey Louis

Otto Petty

Jan Gies

Jonathan Isaac

GAMES STARTED

CAREER

me ntay Brandon von Arrington ndy Allen hael Snaer on Rich hael Joiner nes Collins darrae on Greer of Greer of Greer of Greathan-Mayes ey Douglas	Years 2013-16 1999-02 1984-87 2010-13 2005-08 2001-04 1994-97 1995-98 1992-95 2015-17	Games Started 122 117 112 110 106 105 102 101 99 97
von Arrington and Allen hael Snaer on Rich hael Joiner nes Collins Jarr Greer o Sura vier Rathan-Mayes	1999-02 1984-87 2010-13 2005-08 2001-04 1994-97 1995-98 1992-95 2015-17	117 112 110 106 105 102 101 99
ndy Allen hael Snaer on Rich hael Joiner nes Collins Jarr Greer o Sura vier Rathan-Mayes	1984-87 2010-13 2005-08 2001-04 1994-97 1995-98 1992-95 2015-17	112 110 106 105 102 101 99
hael Snaer on Rich hael Joiner nes Collins Aarr Greer o Sura vier Rathan-Mayes	2010-13 2005-08 2001-04 1994-97 1995-98 1992-95 2015-17	110 106 105 102 101 99
on Rich hael Joiner nes Collins Marr Greer J Sura vier Rathan-Mayes	2005-08 2001-04 1994-97 1995-98 1992-95 2015-17	106 105 102 101 99
hael Joiner nes Collins Marr Greer o Sura vier Rathan-Mayes	2001-04 1994-97 1995-98 1992-95 2015-17	105 102 101 99
nes Collins Aarr Greer o Sura vier Rathan-Mayes	1994-97 1995-98 1992-95 2015-17	102 101 99
Marr Greer o Sura vier Rathan-Mayes	1995-98 1992-95 2015-17	101 99
o Sura vier Rathan-Mayes	1992-95 2015-17	99
vier Rathan-Mayes	2015-17	
		97
		0.5
	2007-09	95
aro White	2011-14	94
ug Edwards	1991-93	93
		91
		89
	1995-98	89
dney Dobard	1990-93	88
ne Echefu	2006-09	87
ggie Royals	1971-73	84
vrence McCray	1972-74	84
ah Swann	2005-08	84
win Kitchen	2009-11	82
y William	1932-84	82
g Grady	1973-76	79
	1977-79, 81	79
	is Singleton y Jackson ey Louis diney Dobard ne Echefu ggie Royals vrence McCray and Namn win Kitchen y William ne Grady s Anderson	y Jackson 1977-80 ey Louis 1995-98 diney Dobard 1990-93 ne Echefu 2006-09 ggie Royals 1971-73 vrence McCray 1972-74 ah Swann 2005-08 wiin Kitchen 2009-11 y William 1932-84 eg Grady 1973-76

DOUBLE-DOUBLES

SEASON

SEAS	ON		
	Name	Years	Games
1.	Dave Cowens	1968-69	24
2.	Rick Benson	1954-55	23
	Reggie Royals	1970-71	23
4.	Dave Cowens	1969-70	21
5.	Dave Cowens	1967-68	20
6.	Dave Fedor	1959-60	19
7.	Gary Schull	1965-66	17
	Willie Williams	1969-70	17
	Reggie Royals	1971-72	17
11.	Dave Fedor	1960-61	16
	Douglas Edwards	1992-93	16
12.	Elvis Rolle	1980-81	15
13.	Greg Grady	1974-75	14
14.	Douglas Edwards	1991-92	13
15.	Dick Artmeier	1954-55	12
	Rowland Garrett	1971-72	12
17.	Rowland Garrett	1970-71	11
	Reggie Royals	1972-73	11
	Murray Brown	1978-79	11
	Elvis Rolle	1979-80	11
	Michael Polite	1989-90	11
22.	Lawrence McCray	1973-74	10
	Mitchell Wiggins	1981-82	10
	Michael Polite	1990-91	10
25.	Lawrence McCray	1972-73	9
	Greg Grady	1973-74	9
	Harry Davis	1976-77	9

CARFER

Years Games

9

9

9

8

8

8

8

8

8

8

7

7

7

6

6

6

6

1978-79

1989-90

1961-62

1979-80

1986-87

1987-88

1988-89

2005-06

2016-17

1960-61

1967-68

1970-71

1990-91

1994-95

2009-11

2011-12

1968-69

1970-71

1988-89

1988-89

1997-98

CARE	EEK						
	Name	Years	No.	1	Name	Years	No.
1.	Dave Cowens	1968-70	65	30.	Bernard James	2011-12	11
2.	Reggie Royals	1971-73	51	31.	Dick Danford	1966-68	9
3.	Dave Fedor	1960-62	44		Jan Gies	1968-70	9
4.	Doug Edwards	1991-93	36		Vernell Ellzy	1970-71	9
5.	Greg Grady	1973-76	31		Alton Lee Gipson	1984-85	9
6.	Gary Schull	1964-66	29		Alexander Johnson	2004-06	9
7.	Lawrence McCray	1972-74	26		Uche Echefu	2006-09	9
	Elvis Rolle	1979-81	26		Okaro White	2011-14	9
9.	Rowland Garrett	1970-72	24	38.	Rodney Dobard	1990-93	8
10.	Rick Benson	1952-55	23		Kirk Luchman	1994-97	8
	Willie Williams	1969-70	23		Jonathan Isaac	2016-17	8
12.	Michael Polite	1988-91	21	41.	Gary Wold	1953-56	6
	Murray Brown	1977-80	21		Carlton Byrd	1974-77	6
	Harry Davis	1975-78	21		Solomon Alabi	2008-10	6
15.	Corey Louis	1995-98	19	44.	Larry Warren	1974-76	5
	Tat Hunter	1986-89	19		Randell Jackson	1996-98	5
17.	Mitchell Wiggins	1982-83	16		Delvon Arrington	1999-02	5
	Randy Allen	1984-87	16		Nigel Dixon	2000-02	5
	Al Thornton	2003-07	16		Tim Pickett	2003-04	5
20.	Irv Thomas	1989-90	15	49.	Jerry Shirley	1963-65	4
21.	Tony Dawson	1988-89	14		Bill Glenn	1966-67	4
22.	Jerry Shirley	1963-65	13		Ron King	1971-73	4
	David Thompson	1976-78	13		Zach Perkins	1973-76	4
	Kris Anderson	1977-79, 81	13		Maurice Robinson	1993-94	4
25.	Dick Artmeier	1953-56	12		Ron Hale	1997-00	4
	Otto Petty	1971-73	12		Antwuan Dixon	1999-02	4
	Zach Perkins	1973-76	12		Dwayne Bacon	2015-16	4
	Bob Sura	1992-95	12				
	Chris Singleton	2009-11	12	1			

TRIPLE-DOUBLES

SEASON

	Name, Opponent	Date	Pts.	Rebs.	Assists
1.	Reggie Royals vs. Georgia Southern	Dec. 1, 1972	12	16	10
	Bob Sura vs. NC State	Jan. 15, 1995	19	12	12
	Chris Singleton vs. UNC Greensboro	Nov. 17, 2010	22	11	10*
	*Singleton's triple-double included steals				

CAREER

	Name, Opponent	Date	Pts.	Rebs.	Assists
1.	Reggie Royals vs. Georgia Southern	Dec. 1, 1972	12	16	10
	Bob Sura vs. NC State	Jan. 15, 1995	19	12	12
	Chris Singleton vs UNC Greensboro	Nov. 17, 2010	22	11	10*
	*Singleton's triple-double included steals				

ank	Nama	Vooro	GP	FGM	ECA	Dot	2ECM	2504	Dot	ETM	EΤΛ	Dot	Dointo	Λ.,,
ank 1.	Name Bob Sura	Years 1992-95	119	731	FGA 1626	Pct. .450	3FGM 214	3FGA 640	Pct. .334	FTM 454	FTA 696	Pct. .652	Points 2,130	Av (
2.	Jim Oler	1953-56	91	528	1303	.405	761	975	.781	707	030	.032	1,817	20
3.	James Collins	1994-97	112	645	1433	.450	255	686	.372	248	365	.679	1,793	16
4.	Mickey Dillard	1977-81	115	643	1248	.515	200	000	.012	448	584	.767	1,734	15
5.	Toney Douglas	2007-09	99	560	1251	.448	178	473	.376	357	443	.806	1,655	16
6.	Doug Edwards	1991-93	93	621	1194	.520	30	114	.263	332	458	.725	1,604	17
7.	George McCloud	1986-89	117	529	1149	.460	201	466	.431	315	405	.778	1,574	13
8.	Michael Snaer	2010-13	134	529	1243	.426	196	513	.382	306	391	.783	1,560	11
o. 9.	Al Thornton		124	546	1034	.528	63	144	.362	366	522	.701	1,521	12
		2004-07 1975-78	108	640	1095		03	144	.430	234	384	.609		
10.	Harry Davis					.584							1,514	14
11.	Dave Cowens	1968-70	78	582	1122	.519				315	464	.679	1,479	19
2.	Murray Brown	1977-80	106	566	847	.668				338	484	.698	1,470	13
3.	Dave Fedor	1960-62	72	585	1174	.498				286	363	.788	1,456	20
4.	Randy Allen	1984-87	115	591	1204	.491	0	2	.000	254	411	.618	1,436	12
5.	Ham Wernke	1952-55	73	504	1308	.385				396	533	.743	1,404	19
6.	Reggie Royals	1971-73	84	580	1181	.491				242	349	.693	1,402	16
	Okaro White	2011-14	139	466	944	.494	69	211	.327	401	502	.799	1,402	10
8.	Hugh Durham	1957-59	73	470	1230	.382				441	568	.776	1,381	18
9.	Chuck Graham	1990-94	118	503	1147	.439	115	333	.345	216	285	.758	1,337	11
).	Jason Rich	2005-08	129	510	1096	.465	59	197	.299	236	308	.766	1,315	10
1.	David Thompson	1976-78	83	571	1213	.471				147	216	.681	1,289	15
2.	Tharon Mayes	1988-90	77	466	942	.495	128	337	.380	200	255	.784	1,260	16
3.	Ron King	1971-73	64	542	1170	.463	120	001	.000	168	230	.730	1,252	19
o. 4.	Ron Hale	1997-00	120	423	956	.463	111	339	.327	279	374	.730	1,232	10
4. 5.				423	1014		111		.327	249	374			
	Xavier Rathan-Mayes	2015-17	100			.424		432				.666	1,235	12
). ,	Sam Cassell	1992-93	66	440	920	.478	108	295	.366	223	304	.734	1,211	18
' .	Alton Lee Gipson	1984-85	61	496	986	.503				202	325	.622	1,194	19
l	Delvon Arrington	1999-02	118	413	1014	.407	120	354	.339	227	314	.723	1,173	9
).	Jeff Hogan	1967-69	79	466	975	.478				232	305	.761	1,164	14
).	Tony Dawson	1988-89	60	453	852	.532	26	88	.295	229	313	.732	1,161	19
١.	Dwayne Bacon	2016-17	69	418	930	.449	89	285	.312	214	292	.733	1,149	16
	Gary Schull	1964-66	77	408	832	.490				326	472	.691	1,142	14
	Corey Louis	1995-98	107	447	925	.483	1	4	.250	232	371	.625	1,127	10
	Devon Bookert	2013-16	131	359	856	.419	188	449	.419	214	270	.793	1,120	8
i.	Lawrence McCray	1972-74	84	492	896	.549				127	223	.570	1,111	13
i.	Larry Warren	1974-76	78	473	1069	.442				162	212	.764	1,108	14
· ·	Michael Polite	1988-91	99	381	711	.536	11	32	.344	297	450	.660	1,070	10
			46	439	711		- 11	32	189	249	430	.759		23
3. 9.	Mitchell Wiggins	1982-83				.550	70	404			054		1,067	
	Pee Wee Barber	1986-87	59	395	802	.493	72	161	.447	200	254	.787	1,062	18
).	Rodney Dobard	1990-93	123	456	779	.585	0	3	.000	146	243	.601	1,058	8
١.	Isaiah Swann	2005-08	120	369	835	.442	172	456	.377	143	188	.761	1,053	8
2.	Tim Pickett	2003-04	62	352	864	.407	194	529	.367	140	172	.814	1,038	16
3.	LaMarr Greer	1995-98	117	364	873	.417	123	380	.324	171	255	.671	1,022	8
4.	Tom McLaughlin	1949-52	92	409						201			1,019	11
5.	Wayne Smalls	1974-77	104	457	1007	.454				102	135	.756	1,016	9
3.	Ray Swain	1960-62	72	403	793	.508				194	304	.638	1,000	13
7.	Anthony Richardson	2002-05	119	352	815	.432	63	207	.304	223	289	.772	990	8
3.	Jerome Fitchett	1985-88	118	388	675	.575	26	57	.456	175	236	.742	977	8
	lan Miller	2011-14	108	324	807	.401	146	409	.357	183	227	.806	977	g
).	Tony William	1982-84	84	428	906	.472		.00	.001	113	154	.734	969	11
). .	Randell Jackson	1996-98	86	378	797	.474	14	51	.275	193	295	.654	963	11
			94	330	785	.474	103	312	.330		330		959	
2.	Chris Singleton	2009-11					103	312	.330	196		.594		10
3.	Eugene Harris	1974-76,78	107	395	795	.497				166	229	.725	956	8
ŀ.	Kris Anderson	1977-79,81	107	371	633	.586				205	271	.756	947	8
5.	Michael Joiner	2001-04	120	368	825	.446	92	255	.361	117	181	.646	945	7
3.	Greg Grady	1973-76	100	401	708	.566				137	220	.623	939	ç
' .	Elvis Rolle	1980-81	59	365	629	.580				193	337	.573	923	15
	Uche Echefu	2006-09	131	294	672	.438	66	213	.310	264	331	.798	918	7
).	Jerry Shirley	1963-65	73	378	794	.476			161	198		.813	917	12
).	Alexander Johnson	2004-06	92	306	589	.520	12	39	.308	276	414	.667	900	9
	Montay Brandon	2013-16	135	311	669	.465	25	95	.263	252	409	.616	899	6
2.	Charlie Long	1961-63	69	370	790	.468				157	231	.680	897	13
I.	Tat Hunter		117	395	707	.559	0	1	.000	95	184	.516	885	7
		1986-80			101			1	.000					- 1
		1986-89				384	203				106	7ΛΩ	876	
l.	Deividas Dulkys	2009-12	131	299	799	.384	203	572	.355	75	106	.708	876	6
i.	Deividas Dulkys Carlton Byrd	2009-12 1974-77	131 105	299 341	799 692	.493	203			75 186	249	.747	868	8
i. i.	Deividas Dulkys Carlton Byrd Skip Young	2009-12 1974-77 1969-71	131 105 74	299 341 360	799 692 817	.493 .441	203			75 186 142	249 195	.747 .728	868 862	6 8 11
l. 5. 6. 7.	Deividas Dulkys Carlton Byrd Skip Young Rowland Garrett	2009-12 1974-77 1969-71 1970-72	131 105 74 76	299 341 360 335	799 692 817 700	.493 .441 .479	203			75 186 142 177	249	.747	868 862 847	6 8 11 11
	Deividas Dulkys Carlton Byrd Skip Young Rowland Garrett Rick Benson	2009-12 1974-77 1969-71 1970-72 1952-55	131 105 74 76 83	299 341 360 335 328	799 692 817 700 1104	.493 .441 .479 .297	203			75 186 142 177 181	249 195 250	.747 .728 .708	868 862 847 837	6 11 11 10
i. i. i. i.	Deividas Dulkys Carlton Byrd Skip Young Rowland Garrett Rick Benson Otis Cole	2009-12 1974-77 1969-71 1970-72 1952-55 1972-74	131 105 74 76 83 84	299 341 360 335 328 364	799 692 817 700	.493 .441 .479	203			75 186 142 177 181 97	249 195	.747 .728	868 862 847 837 825	6 8 11 11 10
	Deividas Dulkys Carlton Byrd Skip Young Rowland Garrett Rick Benson Otis Cole Dick Artmeier	2009-12 1974-77 1969-71 1970-72 1952-55 1972-74 1953-56	131 105 74 76 83 84 80	299 341 360 335 328 364 296	799 692 817 700 1104 798	.493 .441 .479 .297 .456		572	.355	75 186 142 177 181 97 229	249 195 250	.747 .728 .708	868 862 847 837 825 821	6 8 11 11 10 9
	Deividas Dulkys Carlton Byrd Skip Young Rowland Garrett Rick Benson Otis Cole Dick Artmeier Aaron Thomas	2009-12 1974-77 1969-71 1970-72 1952-55 1972-74 1953-56 2013-15	131 105 74 76 83 84 80 76	299 341 360 335 328 364 296 277	799 692 817 700 1104 798	.493 .441 .479 .297 .456	52	572	.355	75 186 142 177 181 97 229 209	249 195 250 134	.747 .728 .708 .724	868 862 847 837 825 821 815	6 8 11 11 10 9 10
	Deividas Dulkys Carlton Byrd Skip Young Rowland Garrett Rick Benson Otis Cole Dick Artmeier	2009-12 1974-77 1969-71 1970-72 1952-55 1972-74 1953-56 2013-15 1989-90	131 105 74 76 83 84 80 76 61	299 341 360 335 328 364 296 277 317	799 692 817 700 1104 798 628 643	.493 .441 .479 .297 .456	52 0	572 163 5	.355 .319 .000	75 186 142 177 181 97 229 209	249 195 250 134 271 255	.747 .728 .708 .724 .771 .710	868 862 847 837 825 821 815	6 8 11 11 10 9 10 10
	Deividas Dulkys Carlton Byrd Skip Young Rowland Garrett Rick Benson Otis Cole Dick Artmeier Aaron Thomas	2009-12 1974-77 1969-71 1970-72 1952-55 1972-74 1953-56 2013-15	131 105 74 76 83 84 80 76	299 341 360 335 328 364 296 277	799 692 817 700 1104 798	.493 .441 .479 .297 .456	52	572	.355 .319	75 186 142 177 181 97 229 209	249 195 250 134	.747 .728 .708 .724	868 862 847 837 825 821 815	6 8 11 11 10 9 10 10
	Deividas Dulkys Carlton Byrd Skip Young Rowland Garrett Rick Benson Otis Cole Dick Artmeier Aaron Thomas Terrell Baker	2009-12 1974-77 1969-71 1970-72 1952-55 1972-74 1953-56 2013-15 1989-90 1998-99	131 105 74 76 83 84 80 76 61	299 341 360 335 328 364 296 277 317	799 692 817 700 1104 798 628 643 585	.493 .441 .479 .297 .456 .441 .493 .463	52 0 76	572 163 5	.355 .319 .000	75 186 142 177 181 97 229 209 181 189	249 195 250 134 271 255 246	.747 .728 .708 .724 .771 .710 .768	868 862 847 837 825 821 815 815	6 8 11 11 10 9 10 10
	Deividas Dulkys Carlton Byrd Skip Young Rowland Garrett Rick Benson Otis Cole Dick Artmeier Aaron Thomas Irv Thomas Terrell Baker Derwin Kitchen	2009-12 1974-77 1969-71 1970-72 1952-55 1972-74 1953-56 2013-15 1989-90 1998-99 2009-11	131 105 74 76 83 84 80 76 61 61 90	299 341 360 335 328 364 296 277 317 271 280	799 692 817 700 1104 798 628 643 585 605	.493 .441 .479 .297 .456 .441 .493 .463	52 0 76 61	163 5 237 180	.355 .319 .000 .321 .339	75 186 142 177 181 97 229 209 181 189	249 195 250 134 271 255 246 232	.747 .728 .708 .724 .771 .710 .768 .720	868 862 847 837 825 821 815 815 807 788	6 8 8 11 11 11 11 10 10 10 10 10 10 10 10 10
i. i. i. i. i. i.	Deividas Dulkys Carlton Byrd Skip Young Rowland Garrett Rick Benson Otis Cole Dick Artmeier Aaron Thomas Irv Thomas Terrell Baker Derwin Kitchen Aubry Boyd	2009-12 1974-77 1969-71 1970-72 1952-55 1972-74 1953-56 2013-15 1989-90 1998-99 2009-11 1988-91	131 105 74 76 83 84 80 76 61 61 90	299 341 360 335 328 364 296 277 317 271 280 265	799 692 817 700 1104 798 628 643 585 605 681	.493 .441 .479 .297 .456 .441 .493 .463 .463	52 0 76	163 5 237	.355 .319 .000 .321	75 186 142 177 181 97 229 209 181 189 167	249 195 250 134 271 255 246 232 222	.747 .728 .708 .724 .771 .710 .768 .720 .703	868 862 847 837 825 821 815 815 807 788	6 8 8 11 11 11 11 10 10 10 10 10 10 10 10 10
	Deividas Dulkys Carlton Byrd Skip Young Rowland Garrett Rick Benson Otis Cole Dick Artmeier Aaron Thomas Irv Thomas Terrell Baker Derwin Kitchen Aubry Boyd Darrel Stewart	2009-12 1974-77 1969-71 1970-72 1952-55 1972-74 1953-56 2013-15 1989-90 1998-99 2009-11 1988-91 1966-68	131 105 74 76 83 84 80 76 61 61 90 116 78	299 341 360 335 328 364 296 277 317 271 280 265 289	799 692 817 700 1104 798 628 643 585 605 681 622	.493 .441 .479 .297 .456 .441 .493 .463 .463 .389	52 0 76 61 93	163 5 237 180 292	.319 .000 .321 .339 .318	75 186 142 177 181 97 229 209 181 189 167 156	249 195 250 134 271 255 246 232 222 281	.747 .728 .708 .724 .771 .710 .768 .720 .703 .683	868 862 847 837 825 821 815 815 807 788 779	6 8 8 11 11 11 11 11 11 11 11 11 11 11 11
	Deividas Dulkys Carlton Byrd Skip Young Rowland Garrett Rick Benson Otis Cole Dick Artmeier Aaron Thomas Irv Thomas Terrell Baker Derwin Kitchen Aubry Boyd Darrel Stewart Ralph Mirms	2009-12 1974-77 1969-71 1970-72 1952-55 1972-74 1953-56 2013-15 1989-90 1998-99 2009-11 1988-91 1966-68 2005-08	131 105 74 76 83 84 80 76 61 61 90 116 78	299 341 360 335 328 364 296 277 317 271 280 265 289 222	799 692 817 700 1104 798 628 643 585 605 681 622 567	.493 .441 .479 .297 .456 .441 .493 .463 .389 .465 .392	52 0 76 61 93	163 5 237 180 292	.355 .319 .000 .321 .339 .318	75 186 142 177 181 97 229 209 181 189 167 156 192 226	249 195 250 134 271 255 246 232 222 281 284	.747 .728 .708 .724 .771 .710 .768 .720 .703 .683 .796	868 862 847 837 825 821 815 807 788 779 770	6 8 8 111 111 110 110 110 110 110 110 110
	Deividas Dulkys Carlton Byrd Skip Young Rowland Garrett Rick Benson Otis Cole Dick Artmeier Aaron Thomas Irv Thomas Terrell Baker Derwin Kitchen Aubry Boyd Darrel Stewart Ralph Mims Kirk Luchman	2009-12 1974-77 1969-71 1970-72 1952-55 1972-74 1953-56 2013-15 1988-90 1998-99 2009-11 1988-91 1966-68 2005-08 1994-97	131 105 74 76 83 84 80 76 61 61 90 116 78 128	299 341 360 335 328 364 296 277 317 271 280 265 289 222 288	799 692 817 700 1104 798 628 643 585 605 681 622 567 538	.493 .441 .479 .297 .456 .441 .493 .463 .389 .463 .389 .465 .392	52 0 76 61 93	163 5 237 180 292 254 0	.319 .000 .321 .339 .318	75 186 142 177 181 97 229 209 181 189 167 156 192 226 176	249 195 250 134 271 255 246 232 222 281 284 258	.747 .728 .708 .724 .771 .710 .768 .720 .703 .683 .796	868 862 847 837 825 821 815 815 807 788 779 770 759	6 6 8 11 11 11 11 11 11 11 11 11 11 11 11 1
1. 5. 5. 7. 3. 9. 9. 9. 1. 1. 5. 3.	Deividas Dulkys Carlton Byrd Skip Young Rowland Garrett Rick Benson Otis Cole Dick Artmeier Aaron Thomas Irv Thomas Terrell Baker Derwin Kitchen Aubry Boyd Darrel Stewart Ralph Mims Kirk Luchman Monty Cummings	2009-12 1974-77 1969-71 1970-72 1952-55 1972-74 1953-56 2013-15 1989-90 1998-99 2009-11 1988-91 1966-68 2005-08 1994-97 2001-02	131 105 74 76 83 84 80 76 61 61 90 116 78 128 111	299 341 360 335 328 364 296 277 317 271 280 265 289 222 288 260	799 692 817 700 1104 798 628 643 585 605 681 622 567 538 524	.493 .441 .479 .297 .456 .441 .493 .463 .463 .389 .465 .392 .535 .496	52 0 76 61 93	163 5 237 180 292	.355 .319 .000 .321 .339 .318	75 186 142 177 181 97 229 209 181 189 167 156 192 226 176 209	249 195 250 134 271 255 246 232 222 281 284 258 279	.747 .728 .708 .724 .771 .710 .768 .720 .703 .683 .796 .682 .749	868 862 847 837 825 821 815 815 807 788 779 770 759 752 745	6 8 8 11 11 11 11 11 11 11 11 11 11 11 11
i	Deividas Dulkys Carlton Byrd Skip Young Rowland Garrett Rick Benson Otis Cole Dick Artmeier Aaron Thomas Irv Thomas Terrell Baker Derwin Kitchen Aubry Boyd Darrel Stewart Raiph Mims Kirk Luchman Monty Cummings Maurice Myrick	2009-12 1974-77 1969-71 1970-72 1952-55 1972-74 1953-56 2013-15 1989-90 1998-99 2009-11 1988-91 1966-68 2005-08 1994-97 2001-02	131 105 74 76 83 84 80 76 61 61 90 116 78 128 111 57	299 341 360 335 328 364 296 277 317 271 280 265 289 222 288 260 286	799 692 817 700 1104 798 628 643 585 605 681 622 567 538 524 610	.493 .441 .479 .297 .456 .441 .493 .463 .389 .465 .392 .535 .496 .469	52 0 76 61 93 89 0	163 5 237 180 292 254 0 50	.319 .000 .321 .339 .318 .350 .000	75 186 142 177 181 97 229 209 181 189 167 156 192 226 176 209 169	249 195 250 134 271 255 246 232 222 281 284 258 279 254	.747 .728 .708 .724 .771 .710 .768 .720 .703 .683 .796 .682 .749	868 862 847 837 825 821 815 807 788 779 770 759 752 745	6 8 8 8 8 8 8 8 8 8 8 8 8 8 8 8 8 8 8 8
1	Deividas Dulkys Carlton Byrd Skip Young Rowland Garrett Rick Benson Otis Cole Dick Artmeier Aaron Thomas Irv Thomas Terrell Baker Derwin Kitchen Aubry Boyd Darrel Stewart Ralph Mims Kirk Luchman Monty Cummings Maurice Myrick Charlie Ward	2009-12 1974-77 1969-71 1970-72 1952-55 1972-74 1953-56 2013-15 1988-90 1998-99 2009-11 1988-91 1966-68 2005-08 1994-97 2001-02 1982-85 1991-94	131 105 74 76 83 84 80 76 61 61 90 116 78 128 111 57	299 341 360 335 328 364 296 277 317 271 280 265 289 222 288 260 286 263	799 692 817 700 1104 798 628 643 585 605 681 622 567 538 524 610 596	.493 .441 .479 .297 .456 .441 .493 .463 .389 .465 .392 .535 .496 .469	52 0 76 61 93	163 5 237 180 292 254 0	.319 .000 .321 .339 .318	75 186 142 177 181 97 229 209 181 189 167 156 192 226 176 209 169 140	249 195 250 134 271 255 246 232 222 281 284 258 279 254 220	.747 .728 .708 .724 .771 .710 .768 .720 .703 .683 .796 .682 .749 .665 .636	868 862 847 837 825 821 815 815 807 788 779 770 759 752 745 741	6 8 8 8 8 8 8 8 8 8 8 8 8 8 8 8 8 8 8 8
1	Deividas Dulkys Carlton Byrd Skip Young Rowland Garrett Rick Benson Otis Cole Dick Artmeier Aaron Thomas Irv Thomas Terrell Baker Derwin Kitchen Aubry Boyd Darrel Stewart Raiph Mims Kirk Luchman Monty Cummings Maurice Myrick	2009-12 1974-77 1969-71 1970-72 1952-55 1972-74 1953-56 2013-15 1989-90 1998-99 2009-11 1988-91 1966-68 2005-08 1994-97 2001-02	131 105 74 76 83 84 80 76 61 61 90 116 78 128 111 57	299 341 360 335 328 364 296 277 317 271 280 265 289 222 288 260 286	799 692 817 700 1104 798 628 643 585 605 681 622 567 538 524 610	.493 .441 .479 .297 .456 .441 .493 .463 .389 .465 .392 .535 .496 .469	52 0 76 61 93 89 0	163 5 237 180 292 254 0 50	.319 .000 .321 .339 .318 .350 .000	75 186 142 177 181 97 229 209 181 189 167 156 192 226 176 209 169	249 195 250 134 271 255 246 232 222 281 284 258 279 254	.747 .728 .708 .724 .771 .710 .768 .720 .703 .683 .796 .682 .749	868 862 847 837 825 821 815 807 788 779 770 759 752 745	6 8 8 11 11 11 11 11 11 11 11 11 11 11 11
14. 15. 16. 17. 18. 19. 19. 19. 19. 19. 19. 19. 19	Deividas Dulkys Carlton Byrd Skip Young Rowland Garrett Rick Benson Otis Cole Dick Artmeier Aaron Thomas Irv Thomas Terrell Baker Derwin Kitchen Aubry Boyd Darrel Stewart Ralph Mims Kirk Luchman Monty Cummings Maurice Myrick Charlie Ward	2009-12 1974-77 1969-71 1970-72 1952-55 1972-74 1953-56 2013-15 1988-90 1998-99 2009-11 1988-91 1966-68 2005-08 1994-97 2001-02 1982-85 1991-94	131 105 74 76 83 84 80 76 61 61 90 116 78 128 111 57	299 341 360 335 328 364 296 277 317 271 280 265 289 222 288 260 286 263	799 692 817 700 1104 798 628 643 585 605 681 622 567 538 524 610 596	.493 .441 .479 .297 .456 .441 .493 .463 .389 .465 .392 .535 .496 .469	52 0 76 61 93 89 0 16 74	163 5 237 180 292 254 0 50 229	.319 .000 .321 .339 .318 .350 .000	75 186 142 177 181 97 229 209 181 189 167 156 192 226 176 209 169 140	249 195 250 134 271 255 246 232 222 281 284 258 279 254 220 168 123	.747 .728 .708 .724 .771 .710 .768 .720 .703 .683 .796 .682 .749 .665 .636	868 862 847 837 825 821 815 815 807 788 779 770 759 752 745 741	6 8 8 8 8 8 8 8 8 8 8 8 8 8 8 8 8 8 8 8
14. 15. 16. 17. 18. 19. 11. 11. 12. 13. 14. 15. 16. 17. 18. 19. 19. 19. 19. 19. 19. 19. 19	Deividas Dulkys Carlton Byrd Skip Young Rowland Garrett Rick Benson Otis Cole Dick Artmeier Aaron Thomas Irv Thomas Terrell Baker Derwin Kitchen Aubry Boyd Darrel Stewart Ralph Mims Kirk Luchman Monty Cummings Maurice Myrick Charlie Ward Vince Martello	2009-12 1974-77 1969-71 1970-72 1952-55 1972-74 1953-56 2013-15 1988-90 1998-99 2009-11 1988-91 1966-68 2005-08 1994-97 2001-02 1982-85 1991-94 1983-84	131 105 74 76 83 84 80 76 61 61 90 116 78 128 111 57	299 341 360 335 328 364 296 277 317 271 280 265 289 222 288 260 286 263 302	799 692 817 700 1104 798 628 643 585 605 681 622 567 538 524 610 596 567	.493 .441 .479 .297 .456 .441 .493 .463 .389 .465 .392 .535 .496 .469 .441	52 0 76 61 93 89 0 16	163 5 237 180 292 254 0 50	.319 .000 .321 .339 .318 .350 .000 .320	75 186 142 177 181 97 229 209 181 189 167 156 192 226 176 209 169 140 130	249 195 250 134 271 255 246 232 222 281 284 258 279 254 268 279 264 220 168	.747 .728 .708 .724 .771 .710 .768 .720 .703 .683 .796 .682 .749 .665 .636 .774	868 862 847 837 825 821 815 815 807 788 779 770 759 752 745 741 740 734	66 88 111 111 100 99 100 133 133 88 66 99 55 66 88 133 133
14. 14. 15. 15. 16. 16. 16. 16. 16. 16. 16. 16. 16. 16	Deividas Dulkys Carlton Byrd Skip Young Rowland Garrett Rick Benson Otis Cole Dick Artmeier Aaron Thomas Irv Thomas Irv Thomas Terrell Baker Derwin Kitchen Aubry Boyd Darrel Stewart Ralph Mims Kirk Luchman Monty Cummings Maurice Myrick Charlie Ward Vince Martello LaRae Davis	2009-12 1974-77 1969-71 1970-72 1952-55 1972-74 1953-56 2013-15 1989-90 2009-11 1988-91 1966-68 2005-08 1994-97 2001-02 1982-85 1991-94 1983-84 1983-84	131 105 74 76 83 84 80 76 61 90 116 78 128 111 57 116 91 53	299 341 360 335 328 364 296 277 317 271 280 265 289 222 288 260 286 263 302 279	799 692 817 700 1104 798 628 643 585 605 681 622 567 538 524 610 596 567 548	.493 .441 .479 .297 .456 .441 .493 .463 .389 .465 .392 .535 .496 .469 .441 .533 .509	52 0 76 61 93 89 0 16 74	163 5 237 180 292 254 0 50 229	.319 .000 .321 .339 .318 .350 .000 .320	75 186 142 177 181 97 229 209 181 189 167 156 192 226 176 209 169 140 130 96	249 195 250 134 271 255 246 232 222 281 284 258 279 254 220 168 123	.747 .728 .708 .724 .771 .710 .768 .720 .703 .683 .796 .682 .749 .665 .636 .774	868 862 847 837 825 821 815 815 807 788 779 770 759 752 745 741 740 734	6 8 8 13 13 5 5
14. 14. 15. 15. 16. 16. 16. 16. 16. 16. 16. 16. 16. 16	Deividas Dulkys Carlton Byrd Skip Young Rowland Garrett Rick Benson Otis Cole Dick Artmeier Aaron Thomas Irv Thomas Terrell Baker Derwin Kitchen Aubry Boyd Darrel Stewart Ralph Mims Kirk Luchman Monty Cummings Maurice Myrick Charlie Ward Vince Martello LaRae Davis Todd Galloway Adrian Crawford	2009-12 1974-77 1969-71 1970-72 1952-55 1972-74 1953-56 2013-15 1988-90 2009-11 1988-91 1966-68 2005-08 1994-97 2001-02 1982-85 1991-94 1983-84 1986-87 2003-06	131 105 74 76 83 84 80 76 61 61 90 116 78 128 111 57 116 91 53 55 123 75	299 341 360 335 328 364 296 277 317 271 280 265 289 222 288 260 286 263 302 279 236	799 692 817 700 1104 798 628 643 585 605 681 622 567 538 524 610 596 567 548 566 658	.493 .441 .479 .297 .456 .441 .493 .463 .389 .465 .392 .535 .496 .469 .441 .533 .509 .417	52 0 76 61 93 89 0 16 74	163 5 237 180 292 254 0 50 229 175 256 375	.319 .000 .321 .339 .318 .350 .000 .320 .323 .457 .359 .360	75 186 142 177 181 97 229 209 181 189 167 156 192 226 176 209 140 130 96 158 85	249 195 250 134 271 255 246 232 222 281 284 258 279 254 220 168 123 245 134	.747 .728 .708 .724 .771 .710 .768 .720 .703 .683 .796 .682 .749 .665 .636 .774 .780 .645 .634	868 862 847 837 825 821 815 815 807 788 779 770 759 752 745 741 740 734 734 722 708	66 88 111 111 100 99 100 133 133 86 66 88 133 133 55
5. 5. 6. 7. 8. 9. 0. 11. 3. 4. 5. 6. 7. 8. 9. 0. 11. 4. 5. 6. 7. 8. 9. 6. 7. 8. 9. 6. 6. 7. 8. 9. 9. 9. 9. 9. 9. 9. 9. 9. 9	Deividas Dulkys Carlton Byrd Skip Young Rowland Garrett Rick Benson Otis Cole Dick Artmeier Aaron Thomas Irv Thomas Terrell Baker Derwin Kitchen Aubry Boyd Darrel Stewart Ralph Mims Kirk Luchman Monty Cummings Maurice Myrick Charlie Ward Vince Martello LaRae Davis Todd Galloway	2009-12 1974-77 1969-71 1970-72 1952-55 1972-74 1953-56 2013-15 1989-90 2009-11 1988-91 1966-68 2005-08 1994-97 2001-02 1982-85 1991-94 1983-84 1983-84	131 105 74 76 83 84 80 76 61 90 116 78 128 111 57 116 91 53 55	299 341 360 335 328 364 296 277 317 271 280 265 289 222 288 260 286 263 302 279 236	799 692 817 700 1104 798 628 643 585 605 681 622 567 538 524 610 596 567 548	.493 .441 .479 .297 .456 .441 .493 .463 .389 .465 .392 .535 .496 .496 .441 .533 .509	52 0 76 61 93 89 0 16 74	163 5 237 180 292 254 0 50 229 175 256	.319 .000 .321 .339 .318 .350 .000 .320	75 186 142 177 181 97 229 209 181 189 167 156 192 226 176 209 169 140 130 96 158	249 195 250 134 271 255 246 232 222 281 284 258 279 254 220 188 123 245	.747 .728 .708 .724 .771 .710 .768 .720 .703 .683 .796 .682 .749 .665 .636 .774 .780	868 862 847 837 825 821 815 815 807 788 779 770 759 752 745 741 740 734 734	6 6 8 8 8 8 1111 11 11 11 11 11 11 11 11 11

Second S
91. Adam Waleskowski 2002-05 122 255 582 438 48 127 3.78 130 174 7.47 Born Born Born Born Shark
22 Damous Anderson 1999-00 50 267 489 546 54 131 A12 95 142 669
Beris Bolanovsky 4. Antward Dixon 1999-02 5. Bernard James 6.
M. Antwan Dixon
15. Bernard James
6. Bobby Parks 6. Bobby Parks 7. Willie Williams 1968-70 1986-70 198 245 268 482 556 107 1981-582 208 743 208
7. Wille Williams 1969-70 52 288 482 5556 107 194 582 146 428 572 153 206 743 146 147 147 148 582 148 147 147 148 582 148 147 148 148 148 148 148 148 148 148 148 148
Ban Gles
Jan Gies 1998-70 78 245 428 5.72 153 206 7.43 206 2.45 207 108 256 6.72 3.81 1.76 2.53 6.96 2.90
20, Bob Whilmer 1951-52 50 233 50 50 176 253 696 696 50 50 50 50 50 50 50 5
0. Tony Jackson 1977-80 108
1. Ryan Reid 2007-10 126 236 477 .495 1 1 1.000 151 250 .604 2.2 VermellEltry 1970-71 52 240 477 .503
2. Vermell Elizy 1970-71 52 240 477 503 508
3. Jerry Westhafer 1951-54 62 261
4. Von Wafer 2004-05 61 214 528 4.05 108 296 .365 79 118 .689 50 Cito Petry 1971-73 82 227 530 .428 151 211 .716 Xavier Cibson 2009-12 124 237 485 .489 12 48 .250 119 189 .530 7. 7. Dean Shaffer 1984-85 59 253 497 .509 94 136 .691 8. 7. Dana Shaffer 2004-05 129 188 481 .391 110 300 .367 111 145 .766 8. 9. Luke Loucks 2009-12 136 193 504 .383 88 271 .325 121 1788 .680 0. Pete Roge 1983-85 53 239 508 .470 111 166 .669 1. Ron Harris 1970-72 84 234 553 .423 110 153 .719 2. Kerry Thompson 1997-88 64 207 540 .383 50 168 .298 98 143 .685 3. James Bozeman 1978-82 77 227 478 .475 85 143 .594 4. Michael Johnson 1982-84 68 195 395 .494 185 .885 5. Bill Glenn 1986-87 49 241 521 .483 5. Bill Glenn 1966-88 73 207 415 .499 191 173 183 .813 .617 8. Jack Davis 1960-88 73 207 415 .499 191 173 183 .813 .617 8. Jack Davis 1960-87 54 190 .371 .512 0 2 .000 95 128 .774 .714 . 1. Bob Hartman 1951 27 193 477 .405 107 2. Rajigh Choice 1986-87 54 190 .371 .512 0 2 .000 95 128 .774 .714 . 2. Rajigh Choice 1986-87 54 190 .371 .512 0 2 .000 103 .219 .704 . 3. Nigel Dixon 2000-02 85 185 .384 .482 0 0 0 .000 103 .219 .470 .700 . 3. Nigel Dixon 2000-02 85 185 .384 .482 0 0 0 .000 103 .219 .470 .700 . 3. Nigel Dixon 2000-02 85 185 .384 .482 0 0 0 .000 103 .219 .470 .700 . 3. Nigel Dixon 2000-02 85 185 .384 .482 0 0 0 .000 103 .219 .470 .700 . 3. Nigel Dixon 2000-02 85 185 .384 .482 0 0 0 .000 103 .219 .470 .700 .700 . 3. Nigel Dixon 2000-02 85 .71 .51 .499 .303 .771 .512 0 2 .000 .000 .103 .219 .470 .700 . 3. Nigel Dixon 2000-02 85 .71 .51 .499 .303 .771 .51 .774 .405 .777 .148 .520 .000 .000 .000 .000 .000 .000 .000
5. Olto Petty 1971-73 82 227 530 428
Xavier Gibson 2009-12 124 237 485 .489 12 48 .250 119 189 .630
7. Dean Shaffer 1984-85 59 253 497 .509 94 136 .691 7. Dean Shaffer 1984-85 59 253 497 .509 94 136 .691 7. Andrew Wilson 2001-06 129 188 481 .391 110 300 .367 111 145 .766 9. Luke Loucks 2009-12 136 193 504 .383 88 271 .325 121 1788 .680 10. Pete Roge 1963-65 53 239 508 .470 111 166 .669 11. Ron Harris 1970-72 84 234 553 .423 110 153 .719 22. Kerry Thompson 1997-98 64 207 540 .383 50 168 .298 98 143 .685 3. James Bozeman 1978-82 71 227 478 .475 85 168 .298 98 143 .594 4. Michael Johnson 1982-84 68 195 395 .494 147 210 .700 5. Bill Glenn 1966-67 49 241 521 .463 5 52 66 .788 3. Malik Beasley 2016 34 185 393 .471 55 142 .387 104 128 .813 7. Dick Darlord 1966-68 73 207 415 .499 113 183 .617 8. Jack Davis 1960-62 71 153 439 .349 191 275 .695 3. Jack Davis 1960-62 71 153 439 .349 191 275 .695 3. Jack Davis 1960-62 71 153 439 .349 191 275 .695 3. Dale Klary Strom 1957-58 51 191 414 .461 12 159 .704 4. Andre Millon 1966-7 69 187 323 .579 11 36 .306 77 148 .520 4. Andre Millon 1997-95 121 186 404 .460 0 2 2 .000 95 128 .742 4. Andre Millon 1997-95 121 186 404 .460 0 2 2 .000 100 184 .543 5. Terence Mann 2016-17 69 187 323 .579 11 36 .306 77 148 .520 5. Tom Garcia 1955-58 71 151 499 .303 .579 11 36 .306 77 148 .520 6. Jim Liteky 1958-59 48 166 .470 .353 6. Lee Benjamin 1949-50 48 197 1. David Speights 1982-85 90 170 361 .471 1. Hank Mann 1975-79 86 194 424 .458 1. Dale Klay 1968-69 52 193 418 .462
8. Andrew Wilson 2001-06 129 188 481 .391 110 300 .367 111 145 .766 .300 .300 .367 111 145 .766 .300 .300 .367 111 145 .766 .300 .300 .300 .300 .300 .300 .300 .3
Luke Loucks 2009-12 136 193 504 .383 88 271 .325 121 1788 .680
Pete Roge
1. Ron Harris 1970-72
1. Ron Harris 1970-72
2. Kerry Thompson 1997-98 64 207 540 .383 50 168 .298 98 143 .685 3. James Bozeman 1978-82 71 227 478 .475 85 143 .594 4. Michael Johnson 1982-84 68 195 395 .494 147 210 .700 5. Bill Glenn 1966-67 49 241 521 .463 52 66 .788 5. Malik Beasley 2016 34 185 393 .471 55 142 .387 104 128 .813 6. Malik Beasley 2016 34 185 393 .471 55 142 .387 104 128 .813 6. Malik Beasley 2016 34 .494 .499 113 183 .617 7. Dick Danford 1966-68 73 207 415 .499 113 183 .617 8. Jack Davis 1960-62 71 153 439 .349 113 183 .617 8. Jack Davis 1960-62 71 153 439 .349 111 275 .695 9. Pete Gonzalez 1963-65 67 170 403 .422 155 217 .714 9. Larry Strom 1957-58 51 191 414 .461 112 159 .704 1. Bob Hartman 1951 27 193 477 .405 107 2. Raleigh Choice 1986-87 54 190 371 .512 0 2 .000 95 128 .742 8. Nigel Dixon 2000-02 85 185 384 .482 0 0 0 .000 103 219 .470 4. Andre Reid 1991-95 121 186 404 .460 0 2 .000 103 219 .470 4. Andre Reid 1991-95 121 186 404 .460 0 2 .000 100 184 .543 6. Jim Liteky 1958-59 48 166 470 .353 159 11 36 .306 77 148 .520 6. Jim Liteky 1958-59 48 166 470 .353 151 205 .737 6. Lee Benjamin 1949-50 48 197 6. David Speights 1962-85 90 170 361 .471 111 180 .617 6. David Speights 1962-85 90 170 361 .471 111 180 .617 6. David Speights 1962-85 90 170 361 .471 111 180 .617 6. David Speights 1962-85 90 170 361 .471 111 180 .617 6. Ball Clenn 1948-50 48 158 163 .601 6. Ball Clenn 1948-50 48 158 158 158 158 165 .404 6. Ball Clenn 1948-50 48 158 158 158 163 .601 6. Ball Clenn 1948-50 48 158 158 158 163 .601 6. Ball Clenn 1948-50 48 158 158 158 163 .601 6. Ball Clenn 1948-50 48 158 158 158 158 158 158 163 .601 6. Ball Clenn 1948-50 48 158 158 158 158 158 158 158 158 158 15
3. James Bozeman 1978-82 71 227 478 .475 85 143 .594 4. Michael Johnson 1982-84 68 195 395 .494 147 210 .700 5. Bill Glenn 1966-67 49 241 521 .463 52 66 .788 6. Mallk Beasley 2016 34 185 393 .471 .55 142 .387 104 128 .813 7. Dick Danford 1966-68 73 207 415 .499 113 183 .617 3. Jack Davis 1960-62 71 153 .439 .349 191 .275 .695 9. Pete Gonzalez 1963-65 67 170 .403 .422 155 .217 .714 10. Larry Strom 1957-58 51 191 .414 .461 .812 .812 .742 2. Raleigh Choice 1986-87 54 190 .371 .512 0 2 .000 .95 .128 .742 3. Nigel Dixon 200
4. Michael Johnson 1982-84 68 195 395 .494 147 210 .700 5. Bill Glenn 1966-67 49 241 521 .463 52 66 .788 6. Malik Beasley 2016 34 185 393 .471 55 142 .387 104 128 .813 7. Dick Danford 1966-68 73 207 415 .499 113 183 .617 8. Jack Davis 1960-62 71 153 439 .349 191 275 .695 9. Pete Gonzalez 1963-65 67 170 403 .422 155 217 .714 10. Larry Strom 1957-58 51 191 414 .461 112 159 .704 1. Bob Hartman 1951 27 193 477 .405 107
5. Bill Glenn 1966-67 49 241 521 .463 52 66 .788 6. Malik Beasley 2016 34 185 393 .471 55 142 .387 104 128 .813 7. Dick Danford 1966-68 73 207 415 .499 113 183 .617 8. Jack Davis 1960-62 71 153 439 .349 191 275 .695 9. Pete Gonzalez 1963-65 67 170 403 .422 155 217 .714 9. Lary Strom 1957-58 51 191 414 .461 112 159 .704 1. Bob Hartman 1951 27 193 477 .405 107 107 112 159 .704 112 159 .704 112 159 .704 112 159 .704 112 159 .704 112 159 .704 112 159 .704 112 159 .704 112 159 .704 112 .704
6. Malik Beasley 2016 34 185 393 .471 55 142 .387 104 128 .813 7. Dick Danford 1966-68 73 207 415 .499 113 183 .617 8. Jack Davis 1960-62 71 153 439 .349 119 1275 .695 9. Pete Conzalez 1963-65 67 170 403 .422 155 217 .714 0. Larry Strom 1957-58 51 191 414 .461 112 159 .704 12. Raleigh Choice 1986-87 54 190 371 .512 0 2 .000 95 128 .742 3. Nigel Dixon 2000-02 85 185 384 .482 0 0 0 .000 103 219 .470 4. Andre Reid 1991-95 121 186 404 .460 0 2 .000 100 184 .543 3. Jim Liteky 1958-59 48 166 470 .353 .579 11 36 .306 77 148 .520 3. Jim Liteky 1958-59 48 166 470 .353 151 151 205 .737 8. Lee Benjamin 1949-50 48 197 David Speights 1982-85 90 170 361 .471 0. Hank Mann 1975-79 86 194 424 .458 60 124 .484 Mike Mathews 201-04 115 175 380 .461 98 163 .601 2. Bill Weigel 1949-50 48 158 3. Dale Klay 1968-69 52 193 418 .462
7. Dick Danford 1966-68 73 207 415 .499 113 183 .617 3. Jack Davis 1960-62 71 153 439 .349 191 275 .695 3. Pete Conzalez 1963-65 67 170 403 .422 155 217 .714 3. Larry Strom 1957-58 51 191 414 .461 112 159 .704 1. Bob Hartman 1951 27 193 477 .405 107 2. Raleigh Choice 1986-87 54 190 371 .512 0 2 .000 95 128 .742 3. Nigel Dixon 2000-02 85 185 384 .482 0 0 0 .000 103 219 .470 4. Andre Reid 1991-95 121 186 404 .460 0 2 .000 100 184 .543 5. Terence Mann 2016-17 69 187 323 .579 11 36 .306 77 148 .520 5. Jim Liteky 1958-59 48 166 470 .353 151 151 205 .737 7. Tom Garcia 1955-58 71 151 499 .303 151 205 .737 3. Lee Benjamin 1949-50 48 197 David Speights 1982-85 90 170 361 .471
3. Jack Davis 1960-62 71 153 439 .349 191 275 .695 3. Pete Gonzalez 1963-65 67 170 403 .422 155 217 .714 1. Bob Hartman 1951 27 193 477 .405 107
9. Pete Gonzalez 1963-65 67 170 403 .422 155 217 .714 10. Larry Strom 1957-58 51 191 414 .461 .405 107 1. Bob Hartman 1951 27 193 .477 .405 107 2. Raleigh Choice 1986-87 54 190 371 .512 0 2 .000 95 128 .742 3. Nigel Dixon 2000-02 85 185 384 .482 0 0 .000 103 219 .470 4. Andre Reid 1991-95 121 186 404 .460 0 2 .000 100 184 .543 5. Terence Mann 2016-17 69 187 323 .579 11 36 .306 77 148 .520 6. Jim Liteky 1958-59 48 166 470 .353 151 205 .737 7. Tom Garcia 1955-58 71 151 499 .303 151 205 .737
0. Larry Strom 1957-58 51 191 414 .461 .461 .112 159 .704 1. Bob Hartman 1951 27 193 477 .405 107 2. Raleigh Choice 1986-87 54 190 371 .512 0 2 .000 95 128 .742 3. Nigel Dixon 2000-02 85 185 384 .482 0 0 .000 103 219 .470 4. Andre Reid 1991-95 121 186 404 .460 0 2 .000 100 184 .543 5. Terence Mann 2016-17 69 187 323 .579 11 36 .306 77 148 .520 5. Jim Liteky 1958-59 48 166 470 .353 135 135 180 .750 7. Tom Garcia 1955-58 71 151 499 .303 151 205 .737 3. Lee Benjamin 1949-50 48 197 57 1111 180 .617 David Speights 1982-85 90 170 <td< td=""></td<>
0. Larry Strom 1957-58 51 191 414 .461 .461 .112 159 .704 1. Bob Hartman 1951 27 193 477 .405 107 2. Raleigh Choice 1986-87 54 190 371 .512 0 2 .000 95 128 .742 3. Nigel Dixon 2000-02 85 185 384 .482 0 0 .000 103 219 .470 4. Andre Reid 1991-95 121 186 404 .460 0 2 .000 100 184 .543 5. Terence Mann 2016-17 69 187 323 .579 11 36 .306 77 148 .520 5. Jim Liteky 1958-59 48 166 470 .353 135 135 180 .750 7. Tom Garcia 1955-58 71 151 499 .303 151 205 .737 3. Lee Benjamin 1949-50 48 197 57 1111 180 .617 David Speights 1982-85 90 170 <td< td=""></td<>
1. Bob Hartman 1951 27 193 477 .405 107 2. Raleigh Choice 1986-87 54 190 371 .512 0 2 .000 95 128 .742 3. Nigel Dixon 2000-02 85 185 384 .482 0 0 .000 103 219 .470 4. Andre Reid 1991-95 121 186 404 .460 0 2 .000 100 184 .543 5. Terence Mann 2016-17 69 187 323 .579 11 36 .306 77 148 .520 6. Jim Liteky 1958-59 48 166 470 .353 135 180 .750 7. Tom Garcia 1955-58 71 151 499 .303 151 205 .737 8. Lee Benjamin 1949-50 48 197 57 57 David Speights 1982-85 90 170 361 .471 111 180 .617 0. Halk Mann 1975-79 86 194 424 .458 60 124 .484 </td
2. Raleigh Choice 1986-87 54 190 371 .512 0 2 .000 95 128 .742 3. Nigel Dixon 2000-02 85 185 384 .482 0 0 .000 103 219 .470 4. Andre Reid 1991-95 121 186 404 .460 0 2 .000 100 184 .543 5. Terence Mann 2016-17 69 187 323 .579 11 36 .306 77 148 .520 6. Jim Liteky 1958-59 48 166 470 .353 135 180 .750 7. Tom Garcia 1955-58 71 151 499 .303 151 205 .737 8. Lee Benjamin 1949-50 48 197 57 57 111 180 .617 D. Hank Mann 1975-79 86 194 424 .458 60 124 .484 Mike Mathews 2001-04 115 175 380 .461 98 163 .601 2. Bill Weigel 1949-50 48 158 3. Dale Klay 1968-69 52 193 418
3. Nigel Dixon 2000-02 85 185 384 .482 0 0 0 .000 103 219 .470 4. Andre Reid 1991-95 121 186 404 .460 0 2 .000 100 184 .543 5. Terence Mann 2016-17 69 187 323 .579 11 36 .306 77 148 .520 6. Jim Liteky 1958-59 48 166 470 .353 135 151 205 .737 7. Tom Garcia 1955-58 71 151 499 .303 151 205 .737 8. Lee Benjamin 1949-50 48 197 8. David Speights 1982-85 90 170 361 .471 111 180 .617 8. Hank Mann 1975-79 86 194 424 .458 60 124 .484 8. Mike Mathews 2001-04 115 175 380 .461 98 163 .601 8. Bill Weigel 1949-50 48 158 8. Dale Klay 1968-69 52 193 418 .462 52 70 .743
4. Andre Reid 1991-95 121 186 404 .460 0 2 .000 100 184 .543 5. Terence Mann 2016-17 69 187 323 .579 11 36 .306 77 148 .520 7. Tom Garcia 1958-59 48 166 470 .353 135 180 .750 7. Tom Garcia 1955-58 71 151 499 .303 151 205 .737 3. Lee Benjamin 1949-50 48 197 57 David Speights 1982-85 90 170 361 .471 111 180 .617 3. Hank Mann 1975-79 86 194 424 .458 60 124 .484 Mike Mathews 2001-04 115 175 380 .461 98 163 .601 2. Bill Weigel 1949-50 48 158 128 128 128 128 3. Dale Klay 1968-69 52 193 418 .462 52 70
5. Terence Mann 2016-17 69 187 323 .579 11 36 .306 77 148 .520 5. Jim Liteky 1958-59 48 166 470 .353 135 180 .750 7. Tom Garcia 1955-58 71 151 499 .303 151 205 .737 8. Lee Benjamin 1949-50 48 197 57 57
6. Jim Liteky 1958-59 48 166 470 .353 135 180 .750 7. Tom Garcia 1955-58 71 151 499 .303 151 205 .737 8. Lee Benjamin 1949-50 48 197 57 57 David Speights 1962-85 90 170 361 .471 111 180 .617 10. Hank Mann 1975-79 86 194 424 .458 60 124 .484 Mike Mathews 2001-04 115 175 380 .461 98 163 .601 2. Bill Weigel 1949-50 48 158 128 3. Dale Klay 1968-69 52 193 418 .462 52 70 .743
7. Tom Garcia 1955-58 71 151 499 .303 151 205 .737 3. Lee Benjamin 1949-50 48 197 57 David Speights 1982-85 90 170 361 .471 111 180 .617 0. Hank Mann 1975-79 86 194 424 .458 60 124 .484 Mike Mathews 2001-04 115 175 380 .461 98 163 .601 2. Bill Weigel 1949-50 48 158 3. Dale Klay 1968-69 52 193 418 .462 52 70 .743
8. Lee Benjamin 1949-50 48 197 57 David Speights 1982-85 90 170 361 .471 111 180 .617 0. Hank Mann 1975-79 86 194 424 .458 60 124 .484 Mike Mathews 2001-04 115 175 380 .461 98 163 .601 2. Bill Weigel 1949-50 48 158 128 3. Dale Klay 1968-69 52 193 418 .462 52 70 .743
David Speights 1982-85 90 170 361 .471 111 180 .617 10. Hank Mann 1975-79 86 194 424 .458 60 124 .484 Mike Mathews 2001-04 115 175 380 .461 98 163 .601 2. Bill Weigel 1949-50 48 158 128 128 3. Dale Klay 1968-69 52 193 418 .462 52 70 .743
D. Hank Mann 1975-79 86 194 424 .458 60 124 .484 Mike Mathews 2001-04 115 175 380 .461 98 163 .601 2. Bill Weigel 1949-50 48 158 128 3. Dale Klay 1968-69 52 193 418 .462 52 70 .743
Mike Mathews 2001-04 115 175 380 .461 98 163 .601 2. Bill Weigel 1949-50 48 158 128 3. Dale Klay 1968-69 52 193 418 .462 52 70 .743
Mike Mathews 2001-04 115 175 380 .461 98 163 .601 2. Bill Weigel 1949-50 48 158 128 3. Dale Klay 1968-69 52 193 418 .462 52 70 .743
2. Bill Weigel 1949-50 48 158 128 3. Dale Klay 1968-69 52 193 418 .462 52 70 .743
3. Dale Klay 1968-69 52 193 418 .462 52 70 .743
5. Don Bates 1959 23 179 495 362 76 101 .752
7. Bobby Lovell 1963-65 67 176 356 .494 74 116 .638
3. Burt Deckel 1958 25 163 457 .357 99 134 .739
9. Ron Malmen 1965-66 40 177 424 .417 69 88 .784
D. Bobby Waits 1955-57 56 150 398 .377 117 153 .765
1. Rufus Ashworth 1960-62 62 164 454 .361 85 124 .685
2. Derrick Carroll 1993-95 60 147 353 .416 77 213 .362 40 57 .702
3. Randy Cable 1968-70 76 149 324 .460 106 139 .763
2. Namy Caule 1900-70 70 149 324 4-00 100 139 .109 14 150 150 150 150 150 150 150 150 150 150
4. Bud Williams 1935-97 72 130 364 .391 101 179 .377 5. Dick Kendall 1949-50 43 157 86
3. Oren Gilmore 1981-82 56 158 310 .510 79 38 .572
7. Jim Savage 1958-60 70 146 491 .297 91 167 .545
Jonathan Isaac 2017 32 130 256 .508 31 89 .348 92 118 .780
9. Duane Gordon 1952-54 56 159 64
D. Geoff Brower 1995-98 63 134 305 .439 58 168 .345 51 74 .689
I. Terrance Shannon 2010-13 72 138 304 .454 0 0 .000 98 168 .583
2. Phil Cofer 2015-Pr. 76 139 278 .500 12 32 .375 95 145 .655
3. Trevor Harvey 2002-03 57 141 245 .576 0 0 .000 79 141 .560
2. Rodney Arnold 1980-81 49 121 304 398 116 156 .744
4. Nouliey Millou 1900-8 49 121 304 399 110 130 .144 5. Joe Farrar 1984-85 55 153 309 495 50 66 .758
3. Derrick Mitchell 1988-89 58 121 252 .480 1 2 .500 112 180 .622
7. Michael Ojo 2013-15, 17 131 126 240 .525 99 174 .569
3. Kiel Turpin 2013, 15 67 141 264 .534 0 2 .000 65 98 .663
D. John Richter 1959-60 39 133 320 .416 77 136 .566
Dale Ricketts 1961-63 41 120 103 147 .701
. Jim Lyttle 1966 26 117 259 .452 88 116 .759
. Jim Lyttle 1966 26 117 259 .452 88 116 .759 2. Larry Dickson 1948-51 71 114 92
I. Jim Lyttle 1966 26 117 259 .452 88 116 .759 2. Larry Dickson 1948-51 71 114 92 3. Nate Johnson 2003-04 62 103 271 .380 72 184 .391 35 55 .636
I. Jim Lyttle 1966 26 117 259 .452 88 116 .759 2. Larry Dickson 1948-51 71 114 92 3. Nate Johnson 2003-04 62 103 271 .380 72 184 .391 35 55 .636 4. Maurice Robinson 1993-94 59 126 238 .529 0 0 .000 55 98 .561
I. Jim Lyttle 1966 26 117 259 .452 88 116 .759 2. Larry Dickson 1948-51 71 114 92 3. Nate Johnson 2003-04 62 103 271 .380 72 184 .391 35 55 .636 4. Maurice Robinson 1993-94 59 126 238 .529 0 0 .000 55 98 .561 Scott Shepherd 1993-96 87 86 241 .357 46 135 .341 89 20 .742
I. Jim Lyttle 1966 26 117 259 .452 88 116 .759 2. Larry Dickson 1948-51 71 114 92 3. Nate Johnson 2003-04 62 103 271 .380 72 184 .391 35 55 .636 4. Maurice Robinson 1993-94 59 126 238 .529 0 0 .000 55 98 .561 5. Scott Shepherd 1993-96 87 86 241 .357 46 135 .341 89 20 .742 6. Dan Boltz 1958-59 48 113 327 .346 77 132 .583
I. Jim Lyttle 1966 26 117 259 .452 88 116 .759 2. Larry Dickson 1948-51 71 114 92 3. Nate Johnson 2003-04 62 103 271 .380 72 184 .391 35 55 .636 4. Maurice Robinson 1993-94 59 126 238 .529 0 0 .000 55 98 .561 Scott Shepherd 1993-96 87 86 241 .357 46 135 .341 89 20 .742 3. Dan Boltz 1958-59 48 113 327 .346 77 132 .583 7. Cal Huge 1963-64 49 128 327 .391 41 66 .621
1. Jim Lyttle 1966 26 117 259 .452 88 116 .759 2. Larry Dickson 1948-51 71 114 92 3. Nate Johnson 2003-04 62 103 271 .380 72 184 .391 35 55 .636 4. Maurice Robinson 1993-94 59 126 238 .529 0 0 .000 55 98 .561 Scott Shepherd 1993-96 87 86 241 .357 46 135 .341 89 20 .742 Dan Boltz 1958-59 48 113 327 .346 77 132 .583 7. Cal Huge 1963-64 49 128 327 .391 41 66 .621 3. Ian Morrison 1967 26 117 303 .386 62 81 .765
1. Jim Lyttle 1966 26 117 259 .452 88 116 .759 2. Larry Dickson 1948-51 71 114 92 3. Nate Johnson 2003-04 62 103 271 .380 72 184 .391 35 55 .636 4. Maurice Robinson 1993-94 59 126 238 .529 0 0 .000 55 98 .561 Scott Shepherd 1993-96 87 86 241 .357 46 135 .341 89 20 .742 5. Dan Boltz 1958-59 48 113 327 .346 77 132 .583 7. Cal Huge 1963-64 49 128 327 .391 41 .66 .621 8. Ian Morrison 1967 26 117 303 .386 62 81 .765 9. Ed Chatman 1979 29 122 270 .452 51 80 .638
1. Jim Lyttle 1966 26 117 259 .452 88 116 .759 2. Larry Dickson 1948-51 71 114 92 3. Nate Johnson 2003-04 62 103 271 .380 72 184 .391 35 55 .636 4. Maurice Robinson 1993-94 59 126 238 .529 0 0 .000 55 98 .561 Scott Shepherd 1993-96 87 86 241 .357 46 135 .341 89 20 .742 5. Dan Boltz 1958-59 48 113 327 .346 77 132 .583 7. Cal Huge 1963-64 49 128 327 .391 41 .66 .621 3. Ian Morrison 1967 26 117 303 .386 62 81 .765 9. Ed Chatman 1979 29 122 270 .452 51 80 .638
1. Jim Lyttle 1966 26 117 259 .452 88 116 .759 2. Larry Dickson 1948-51 71 114 92 3. Nate Johnson 2003-04 62 103 271 .380 72 184 .391 35 55 .636 4. Maurice Robinson 1993-94 59 126 238 .529 0 0 .000 55 98 .561 Scott Shepherd 1993-96 87 86 241 .357 46 135 .341 89 20 .742 5. Dan Boltz 1958-59 48 113 327 .346 77 132 .583 7. Cal Huge 1963-64 49 128 327 .391 41 66 .621 3. Ian Morrison 1967 26 117 303 .386 62 81 .765 9. Ed Chatman 1979 29 122 270 .452 51 80 .638 0. Ken Macklin 1969-70 34 119 264 .451 55 65 .846
1. Jim Lyttle 1966 26 117 259 .452 88 116 .759 2. Larry Dickson 1948-51 71 114 92 3. Nate Johnson 2003-04 62 103 271 .380 72 184 .391 35 55 .636 4. Maurice Robinson 1993-94 59 126 238 .529 0 0 .000 55 98 .561 Scott Shepherd 1993-96 87 86 241 .357 46 135 .341 89 20 .742 B. Dan Boltz 1958-59 48 113 327 .346 77 132 .583 7. Cal Huge 1963-64 49 128 327 .391 41 66 .621 8. Ian Morrison 1967 26 117 303 .386 62 81 .765 9. Ed Chatman 1979 29 122 270 .452 51 80 .638 0. Ken Macklin 1969-70 34 119 264 .451 55 65 .846 1. Ken Leakey 1964-66 61 106 268 .396 75 91
1. Jim Lyttle 1966 26 117 259 .452 88 116 .759 2. Larry Dickson 1948-51 71 114 92
1. Jim Lyttle 1966 26 117 259 .452 88 116 .759 2. Larry Dickson 1948-51 71 114 92
1. Jim Lyttle 1966 26 117 259 .452 88 116 .759 2. Larry Dickson 1948-51 71 114 92

Rank	Name	Years	GP	FGM	FGA	Pct.	3FGM	3FGA	Pct.	FTM	FTA	Pct.	Points	Avg
177.	Avery Curry	1995-96	51	84	252	.333	38	120	.317	54	87	.621	260	5.1
178.	Greg Samuel	1971-72	45	92	214	.430				70	92	.761	254	5.6
179.	Pernell Tookes	1979-82	69	100	230	.435				49	65	.754	249	3.6
180.	Bob Ward	1956-57	46	102	288	.354				44	73	.603	248	5.4
181.	Benny Clyde	1973	19	111	216	.514				25	37	.676	247	3.0
182.	Byron Wells	1989-93	73	102	195	.523	9	38	.237	33	59	.559	246	3.4
183.	Larry Gay	1971-73	64	102	216	.472				35	64	.547	239	3.7
184.	Diego Romero	2005-06	61	79	147	.537	14	33	.424	62	100	.620	234	3.8
185.	Jordan DeMercy	2008-10	87	84	204	.412	17	67	.254	43	69	.623	228	2.6
186.	Dick Trobaugh	1950-51	46	86						53	75	.707	225	4.9
187.	Lorenzo Hands	1989-91, 93	96	86	212	.406	12	42	.286	38	66	.576	222	2.3
188.	Bud Scott	1951	27	91						36			218	8.1
	Brad Johnson	1988-89	56	73	141	.518	15	42	.357	57	65	.877	218	3.9
190.	Herbie Allen	1976	26	89	169	.527				37	50	.740	215	8.3
191.	Karim Shabazz	1998-99	37	75	146	.514	0	0	.000	60	128	.469	210	5.7
192.	Terry Whisnant	2011-13	55	71	183	.388	43	130	.331	24	27	.889	209	3.8
193.	Casaan Breeden	2006-08	66	76	171	.444	18	58	.310	38	51	.745	208	3.2
194.	David White	1988-91	113	83	172	.483	9	26	.346	32	99	.323	207	1.8
195.	Otis Johnson	1973	26	86	172	.500				27	47	.574	199	7.7
	Tom Burst	1952-55	62	75						49			199	3.2
197.	John Burt	1969-71	55	84	212	.396				28	54	.519	196	3.6
198.	Tony Karasek	1986-87	38	76	162	.469	0	0	.000	36	60	.600	188	4.9
199.	Bill Kratzert	1948-49	20	65	102	.400	0	v	.000	53	00	.000	183	9.2
200.	Bud Marsee	1951-52	25	75						31			181	7.2
200.	Wally Dale	1962-63	36	78	181	.431				25	38	.658	181	5.0
202.	David Shaffer	1986	23	68	144	.472				41	58	.707	177	7.7
202.			53	61										
	Ken Doyle Jon Kreft	1966-68 2011-12	60	67	131 143	.466 .469	0	0	.000	55 43	88 72	.625 .597	177 177	3.3 3.0
205							-							
205.	Trent Forrest	2017-Pr.	35	61	129	.473	1	8	.125	48	71	.676	171	4.9
206.	Bobby Ek	1962-64	56	70 51	158	.443				29	50	.580	169	3.0
207.	Fred Twomey	1955-57	53	51	172	.297				65	112	.580	167	3.2
208.	Charlie Tinsley	1959	21	68	146	.466				27	61	.443	163	7.8
209.	Orlando Wyman	1948-51	65	60						42			162	2.5
210.	CJ Walker	2017-Pr.	33	54	136	.397	17	56	.304	36	55	.655	161	4.9
211.	Faurest Coogle	1961-63	36	53	114	.465				53	88	.602	159	4.4
212.	Tim Edney	1960-62	46	46	119	.387				66	106	.623	158	3.4
	Bob Pence	1949-53	65	59						40			158	2.4
215.	Braian Angola	2017-Pr.	34	52	115	.452	21	50	.420	32	41	.780	157	4.6
216.	Bill Phillips	1964-66	55	54	128	.422				49	144	.340	156	2.8
217.	Robert Gilchrist	2013-14	61	68	153	.444	4	17	.235	14	39	.359	154	2.5
218.	Dave Ross	1967-68	48	45	128	.352				65	100	.650	155	3.2
	PJ Savoy	2017-Pr.	28	47	114	.412	40	100	.400	21	30	.700	155	5.5
220.	Christ Koumadje	2016-Pr.	61	66	108	.611	0	1	.000	19	42	.452	151	2.5
221.	Art Adams	1949	23	64	15								143	6.2
222.	Jim Pavy	1948-49	34	53	35								141	4.1
	Bobby Miles	1982-84	65	53	121	.438				35	54	.648	141	2.2
224.	Raphael Phillip	1982-83	48	50	118	.424				36	60	.600	136	2.8
225.	Brian Murphy	1965-67	67	39	121	.322				57	87	.655	135	2.0
226.	Chad Copeland	1990-91	41	29	95	.305	15	45	.333	61	81	.753	134	3.3
227.	Bob DePathy	1968	27	53	123	.431				24	40	.600	130	4.8
228.	Fred Woodward	1958-60	30	53	125	.424				23	25	.920	129	4.3
229.	Benji Bell	2016	33	39	99	.294	23	54	.426	25	45	.556	126	3.8
230.	Tom Dellahan	1953-54	31	49						26			124	4.0
231.	Bill Cotton	1960-61	17	47						29	37	.784	123	7.2
232.	Jim Tom Richardson	1952-53	24	49	159	.308				22	39	.564	120	5.0
202.	Devonaire Deas	1997-98	52	43	116	.371	10	33	.303	24	39	.615	120	2.3
234.	Ernest Williams	1948	13	36	110	.071	10	00	.000	38	00	.010	110	8.5
207.	Irv Quinn	1951-52	27	46						18			110	4.1
236.	Jeff Peterson	2012	34	42	99	.424	6	27	.222	17	31	.548	107	3.1
237.	Emanuel Mathis	1999-00	42	30	89	.337	17	54	.315	21	29	.724	98	2.3
238.	Ken Bush	1969	19	42	88	.477	17	04	.010	13	29	.619	97	5.1
200.	Justin Mott	1999-00	59	32	89	.360	0	0	.000	33	59	.559	97	1.6
	David Anderson	2000-02	70	37	98	.378	0	0	.000	23	41	.561	97	1.4
241.	Julian Vaughn	2008	31	35	68	.515	0	2	.000	22	32	.688	92	3.0
241.	Joe Williams	1957-59	53	33	127	.260	24	35	.000	22	JZ	.686	90	1.7
	J.D. Bracy		22						275	44	16		89	
243.		2002		32	95	.337	14	51	.275	11	16	.688		4.0
244.	Ron Miller	1990-92	44	29	66	.439	15	33	.455	15	22	.682	88	2.0
245.	Derrick Myers	1991	32	23	51	.451	3	10	.300	36	44	.818	85	2.7
246.	Ted Hewitt	1949-51	22	30				0.5	0.55	21			81	3.7
247.	Robbie Berwick	2015	33	26	89	.292	19	63	.302	9	17	.579	80	2.4
248.	Bob Chassee	1974-75	33	33	57	.579				11	30	.367	77	2.3
249.	Ralph Chaudron	1948	17	28						20			76	4.5
	Joe Westhafer	1957-58	35	25	73	.342				26	46	.565	76	2.2
251.	Tim Wooden	1995-96	36	32	58	.552	1	2	.500	9	18	.500	74	2.1
252.	Dennis Burke	1973-74	28	33	75	.440				5	6	.833	71	2.5
253.	Reggie Meadows	1983	8	27	62	.435				16	25	.640	70	8.8
	Charles Fairchild	1965-66	28	21	66	.318				28	38	.737	70	2.5
	Matt Chlebek	1998-00	60	22	73	.301	15	45	.333	11	16	.688	70	1.2
256.	Brandon Allen	2014-15, 17-Pr.		23	53	.434	15	34	.441	6	6	1.000	67	1.3
	Ronnie Watson	1982-84	52	22	73	.301				23	27	.852	67	1.3
258.	Hosea Maxwell	1948	12	28						10			66	5.5
	Carl Reynolds	1968-69	29	24	72	.333				18	30	.600	66	2.3
260.	Sheldon Hilaman	1948-49	18	24		.500				17	30		65	3.6
200.	Ronald Thompson	1998-99	42	24	67	.358	1	4	.250	16	28	.571	65	1.5
	Ronald Nettles	1948-51	56	25	- VI	.000		-	.200	15	20	1011	65	1.2
263.	Roger Freudenstein	1960	8	25	68	.368				14	24	.583	64	8.0
200.	Ben McCrary	1948	14	23	00	.000				18	44	.000	64	4.6
	Gentry Sparks	1996-97	25	25 25	51	.490	3	8	.375	11	21	.524	64	2.6
	Octility Oparks	18-0661	40	20	31	.430	3	O	.515		41	.524	04	2.0

Rank	Name	Years	GP	FGM	FGA	Pct.	3FGM	3FGA	Pct.	FTM	FTA	Pct.	Points	Avg.
266.	Rodney Tucker	2000	29	23	62	.371	0	0	.000	16	37	.432	62	2.1
267.	Jerry Smith	1960-61	27	25	70	.357	Ü		.000	9	19	.474	59	2.2
268.	Craig Mateer	1986-87	42	23	63	.365	2	14	.143	10	20	.500	58	1.4
269.	Jesse Salters	1991	25	23	49	.469	0	1	.000	11	19	.579	57	2.3
270.	Thomas Mabry	1985-86	37	16	40	.400	v	•	.000	24	33	.727	56	1.5
210.	Bob Casteel	1957-58,60	41	17	72	.236				22	53	.415	56	1.4
272.	Don Biggs	1966	21	21	43	.488				13	18	.722	55	2.6
273.	Jonathan Kerner	1993-94	28	19	34	.559	0	0	.000	16	25	.640	54	1.9
210.	Tony Carter	1985-87	34	22	55	.400	0	1	.000	10	14	.714	54	1.6
275.	Brian Hoff	2006-09	46	19	45	.422	10	25	.400	5	8	.625	53	1.2
276.	Matt Zitani	2006-08	42	21	50	.420	7	20	.350	3	5	.600	52	1.2
277.	Ed Wursbach	1954-56	31	18	00	.420		20	.000	15	Ü	.000	51	1.6
211.	Donnie Kuhl	1977-79,81	34	20	37	.541				11	17	.647	51	1.5
279.	Benson Callier	2003-04	30	16	48	.333	6	13	.462	10	16	.625	48	1.6
280.	Kyle Mulligan	1995-98	32	16	42	.381	1	3	.333	13	27	.481	46	1.4
281.	Billy O'Steen	1948	11	19	72	.001			.000	6		.401	44	4.0
282.	Ross Winter	1963	13	18	50	.360				7	9	.778	43	33
283.	Bud Whitehead	1960	15	15	36	.417				12	17	.706	42	2.8
284.	Dave Macomber	1969-71	34	17	42	.405				7	16	.438	41	1.2
285.	H.B. Marcum	1953	9	13						13			39	4.3
200.	Archie Aldridge	1974	14	13	31	.419				13	16	.813	39	2.8
287.	Wayne Patton	1954-56	26	12						13		.0.10	37	1.4
	Pierre Jordan	2009-11	39	15	53	.283	4	21	.190	3	5	.600	37	0.9
289.	Derek Groomes	1981	18	11	27	.407				14	22	.636	36	2.0
290.	Greg Collinsworth	1979-81	26	12	29	.414				9	12	.750	33	1.3
291.	Jack Merriman	1951	5	12						6	. <u>.</u>		30	6.0
292.	Datshawn Warkins	2015	22	7	25	.280	1	8	.125	14	21	.667	29	1.3
293.	Andre Cooper	1994	7	12	30	.400	1	6	.167	4	9	.444	29	4.1
294.	Antonio Griffin	2005	9	11	22	.500	3	5	.600	3	9	.333	28	3.1
207.	George Edmiston	1950	14	5		.000	J	J	.000	18	,	.000	28	2.0
	Cyrill Stitt	1973-75	15	14	33	.424				0	1	.000	28	1.9
	Jerry Cox	1978-80	21	7	22	.318				14	22	.636	28	1.3
298.	Kelvin McClendon	1996	9	9	28	.321	2	6	.333	7	15	.467	27	3.0
250.	Joey Barnes	1988-90	28	11	33	.333	2	13	.154	3	8	.375	27	1.0
300.	George Folliard	1949-50	8	10	33	.333	2	13	.134	3	5	.313	25	3.1
300.		1949-50	21	10	28	.357	0	2	.000	5	6	000	25 25	1.2
202	Ray Donald						U	2	.000		-	.833		
302.	Jim Hardesty	1952	8	10	36	.278	^	•	000	4	7	.571	24	3.0
303.	Marcell Haywood	2001-03	48	8	15	.533	0	0	.000	7	20	.350	23	0.5
304.	Joey Moreau	2010-13	29	4	15	.267	4	12	.333	10	10	1.000	22	0.8
305.	Edwin Reeves	1954	11	4						13			21	1.9
	Roy Glover	1970-71	14	9	37	.243				3	10	.300	21	1.5
307.	Nick Bryant	1994	9	2	8	.250	1	3	.333	15	17	.882	20	2.2
	Michael Saxton	2015-16	14	8	17	.471	4	10	.400	0	0	.000	20	1.4
309.	Scott Wilkes	1982-83	22	7	21	.333				4	8	.500	18	0.8
310.	George Kallish	1953	6	6						5			17	2.8
	Bill Archer	1959	13	6	16	.375				5	8	.625	17	1.3
	Ryan Lowery	2001-02	32	6	29	.207	3	14	.214	2	3	.667	17	0.5
313.	Jim Wallace	1964	6	7	10	.700	•		200	1	4	.250	15	2.5
	Jon Fedor	1988	16	6	19	.316	0	0	.000	3	11	.273	15	0.9
315.	Darryll Mahoney	1956	9	6	12	.500				2	3	.667	14	1.6
316.	Clyde Eads	1961	4	5						2	6	.333	12	3.0
	Jerry Ellenwood	1952	5	5						2			12	2.4
	Tom Nissalke	1954	7	4	00	200				4	•	444	12	1.7
000	Ed Young	1980-81	19	4	20	.200	4	0	500	4	9	.444	12	0.6
320.	Malcolm Nicholas	1991	6	3	7	.429	1	2	.500	4	9	.444	11	1.8
321.	John Harrison	1974-75	8	4	8	.500	•		000	2	/	.286	10	1.3
	Stephen Gruhl	1992-93	11	4	11	.364	0	0	.000	2	5	.400	10	0.9
	Rafael Portuondo	2011-13	16	3	8	.375	1	2	.500	2	4	.500	10	0.6
324.	Larry Bulger	1964	1	3	3					3	3	1.00	9	9.0
	John Amick	1972	11	3	10	.300	^	4	000	3	3	1.00	9	0.8
007	Josue Soto	2007	13	4	11	.364	0	4	.000	1	4	.250	9	0.7
327.	Chuck Miller	1952	5	3	-	600	^	0	007	2	^	000	8	1.6
200	Emanuel Gordon	2003-04	9	3	5	.600	2	3	.667	0	0	.000	8	0.9
329.	Mark Gilbert	1975	6	2	2	1.00	^	6	000	3	7	.429	7	1.2
	David Grabuloff	1994	8	2	8	.250	0	2	.000	3	4	.750	7	0.9
	Antwan Space	2012	10	3	11	.273	0	3	.000	1	1	1.000	7	0.7
	Terry Martin	1985	11	2	6	.333				3	3	1.00	7	0.6
333.	Bob Albertson	1952	4	3						0			6	1.5
	Bob Wilcox	1952	5	1						4			6	1.2
	Bob Cummings	1950	6	2						2			6	1.0
	Dave Vetica	1977	8	3	7	.429				0	4	.000	6	0.8
	Steve Summers	1967	9	3	5	.600				0	1	.000	6	0.7
	Joell Hopkins	2014	13	2	6	.333	0	2	.000	2	8	.250	6	0.5
339.	Dwight Osha	1950	1	2						1			5	5.0
	Adrian McPherson	2002	3	1	2	.500	1	1	1.00	2	2	1.00	5	1.7
	John Bloodworth	1966	7	2	12	.167				1	1	1.00	5	0.7
	Andrew Rutledge	2010-11	8	2	8	.250	1	3	.333	0	0	.000	5	0.6
	Jack Wilson	1948	9	2						1			5	0.6
334.	Dan Mady	1950	1	2						0			4	4.0
	Brook Bishop	1952	1	2						0			4	4.0
	Lenny Hall	1967	1	2	2	1.00				0	0	.000	4	4.0
		10.10	3	1						2			4	1.3
	Billy Parker	1948												
	Billy Parker Gerald Smith	1952	3	2						0			4	1.3
	Billy Parker Gerald Smith Jay Nasworthy	1952 1994, 96	3	2 2	2	1.00	0	0	.000	0	0	.000	4	1.3
	Billy Parker Gerald Smith Jay Nasworthy Ben Engstrom	1952 1994, 96 2005	3 3 5	2 2 2	3	.667	0	0	.000	0	0	.000	4	1.3 0.8
	Billy Parker Gerald Smith Jay Nasworthy Ben Engstrom Ramone Penny	1952 1994, 96 2005 2004	3 3 5 6	2 2 2 0	3 2	.667 .000				0 0 4	0	.000 .667	4 4 4	1.3 0.8 0.7
353.	Billy Parker Gerald Smith Jay Nasworthy Ben Engstrom	1952 1994, 96 2005	3 3 5	2 2 2	3	.667	0	0	.000	0	0	.000	4	1.3 0.8

ALL-TIME SCORING

Rank	Name	Years	GP	FGM	FGA	Pct.	3FGM	3FGA	Pct.	FTM	FTA	Pct.	Points	Avg.
353.	Jordan Bolton	2008	4	1	4	.250	1	3	.333	0	0	.000	3	0.8
	Jerry Hohne	1959	5	1	4	.250				1	2	.500	3	0.6
	Marvin Haynes	1980	5	1	4	.250				1	2	.500	3	0.6
	Lance Kimrey	1969-70	6	0	4	.000				3	4	.750	3	0.5
	Bill Giswold	1963	7	1	2	.500				1	4	.250	3	0.4
	Ben O'Donnell	2008	8	1	4	.250	1	3	.333	0	0	.000	3	0.4
	Blake Miles	1989-90	11	1	4	.250	1	1	1.00	0	1	.000	3	0.4
				-										
	Nate Moran	2001-03	15	0	9	.000	0	6	.000	3	4	.750	3	0.2
	Marquez White	2014	6	1	2	.500	1	2	.500	0	0	.000	3	0.5
357.	Howard Calhoun	1948	1	1						0			2	2.0
	John Pierce	1948	1	1						0			2	2.0
	Bob Gemming	1964	1	1						0	0	.000	2	2.0
	Sonny Detmer	1965		1	2	.500				0	0	.000	2	2.0
	Bob Comparato	1967	1	0	0	.000				2	2	1.00	2	2.0
	Russ Forkey	1967	1	1	5	.200				0	0	.000	2	2.0
	Ron Nemergut	1971	1	1	3	.333				0	1	.000	2	2.0
	Ron Ealy	1978	1	0	3	.000				2	3	.667	2	2.0
	Calvin Collins	1949	2	1	3	.000				0	3	.007	2	1.0
	Jim Geller	1949	2	1	1	1.00				0	0	.000	2	
					- 1	1.00					U	.000		1.0
	Maurice Stanfill	1949	3	0						2	_		2	0.7
	Tim Barrow	1968	3	1	2	.500				0	0	.000	2	0.7
	Jeff Coleman	1982	3	1	1	1.00				0	0	.000	2	0.7
	Alton Sheffield	1998	3	1	2	.500	0	0	.000	0	0	.000	2	0.7
	Brock Daniels	1999	3	0	3	.000	0	0	.000	2	2	1.00	2	0.7
	Eric Larson	1986	4	0	3	.000				2	3	.667	2	0.5
	Aaron Morris	1999	4	0	4	.000	0	1	.000	2	2	1.000	2	0.5
	Chris Hull	1999-00	5	1	4	.250	0	1	.000	0	0	.000	2	0.4
	Will Wightman	2003	8	1	4	.250	0	2	.000	0	0	.000	2	0.3
	Gibson Pierre	1998-99	11	1	1	1.000	0	0	.000	0	0	.000	2	0.2
	A.J. Yawn	2010-11	11	0	8	.000		2	.000	2	10	.200	2	0.2
070					0	.000	0	2	.000		10	.200		
378.	Charlie Fellows	1948-49	3	0						1			1	0.3
	Val Hinton	1964	3	0	0	.000				1	1	1.000	1	0.3
	Steve Bakich	1984	3	0	0	.000				1	2	.500	1	0.3
	Levi Osborne	2000	3	0	0	.000	0	0	.000	1	2	.500	1	0.3
	Bob McKay	1949	4	0						1			1	0.3
	Booney Crawford	1982	5	0	3	.000				1	2	.500	1	0.2
	Mike Kundid	1976-77	7	0	7	.000				1	2	.500	1	0.1
385.	Wendell Barnes	1948	1	0						0			0	0.0
	Slick Edwards	1948	1	0						0			0	0.0
	Ray Schoneck	1948	1	0						0			0	0.0
	Don Williams	1948	1	0						0			0	0.0
	Don Grant	1948	1	0						0			0	0.0
			1										0	
	Bill Falzone	1949	1	0						0				0.0
	Lee Corso	1956	1	0	0	.000				0	0	.000	0	0.0
	Merle Bryant	1957	1	0						0			0	0.0
	Charlie Rodgers	1958	1	0	0					0		.000	0	0.0
	Mohler Hobbs	1959	1	0	0	.000				0	1	.000	0	0.0
	Denny Parker	1969	1	0	0	.000				0	0	.000	0	0.0
	Tommy Polley	1997	1	0	1	.000	0	0	.000	0	0	.000	0	0.0
	Eddie Vanderwerff	2009	1	0	1	.000	0	0	.000	0	0	.000	0	0.0
	Bobby Roesch	1948	2	0			-	-		0	-		0	0.0
	Boe Averitt	1952	2	0						0			0	0.0
	Don Alford		2	0	1	.000				0	0	.000	0	
		1955											0	0.0
	John Wood	1956	2	0	0	.000				0	0	.000		0.0
	John Strasemeier	1961	2	0	0					0		.000	0	0.0
	Artie Fryer	1972	2	0	1	.000	0	1	.000	0			0	0.0
	Bill Wright	1972	2	0	1	.000				0	0	.000	0	0.0
	Curtis Azama	1994	2	0	1	.000	0	0	.000	0	0	.000	0	0.0
	Marcel Thomas	1998	2	0	2	.000	0	0	.000	0	0	.000	0	0.0
	Andrew Skwara	1999	2	0	0	.000	0	0	.000	0	0	.000	0	0.0
	Rick Campbell	1967	3	0	6	.000				0	0	.000	0	0.0
	Jim Calkin	1972	3	0	0	.000				0	1	.000	0	0.0
	Scott Matchett	1980-81	3	0	1	.000				0	0	.000	0	0.0
						.000					0			0.0
	Ansley Abraham	1974	4	0	3		^		200	0		.000	0	
	Scott Porter	1992-93	4	0	3	.000	0	0	.000	0	0	.000	0	0.0
	David MacPhee	1987	5	0	5	.000	0	1	.000	0	1	.000	0	0.0
		2001	5	0	1	.000	0	0	.000	0	2	.000	0	0.0
	Pete Murray													
	Pete Murray Steve Dillard	1981	6	0	3	.000				0	0	.000	0	0.0
			6 8	0	3 1	.000	0	0	.000	0	0	.000	0	0.0

One of the top all-around athletes in school history, Charlie Ward (1991-94) won the Heisman Trophy in football and later played in the NBA. He was also drafted by two MLB teams.





ALL-TIME LEADERS

ALL-TIME LEADERS BY CATEGORY

SCORING

000111110	
Game:	46Ron King vs. Georgia Southern (Feb. 11, 1971)
Season:	751Toney Douglas (2008-09)
Freshman:	546Dwayne Bacon (2015-16)
Sophomore:.	675Bob Sura (1992-93)
Junior:	635Mickey Dillard (1979-80)
Senior:	751Toney Douglas (2008-09)
Career:	2.130Bob Sura (1991-95)

SCORING AVERAGE

Season:	29.7	.Jim Oler (1955-56)
Freshman:	15.8	.Dwayne Bacon (2015-16)
Sophomore:	22.7	.Ron King (1970-71)
Junior:	23.8	.Mitchell Wiggins (1981-82)
Senior:	29.7	.Jim Oler (1955-56)
C	22.2	Mitchell Miggins (1001 02)

REBOUNDS

Game	32Rick Benson vs. Florida Southern (Jan. 7, 1955)
Season:	456Dave Cowens (1967-68)
Freshman:	251Jonathan Isaac (2016-17)
Sophomore:	456Dave Cowens (1967-68)
Junior:	437Dave Cowens (1968-69)
Senior:	447Rick Benson (1954-55)

REBOUNDING AVERAGE

Season:	17.5Dave Cowens (1968-69)
Freshman:	7.8Corey Louis (1994-95)
	7.8Jonathan Isaac (2016-17)
Sophomore:	17.0Dave Cowens (1967-68)
Junior:	17.5Dave Cowens (1968-69)
Senior:	17.2Dave Cowens (1969-70)
Career:	17.2Dave Cowens (1967-70)

ASSISTS

Game:	16Otto Petty vs. South Alabama (Jan. 19, 197
	16Tony William vs. Jacksonville (Feb. 12, 198
Season:	227Otto Petty (1970-71)
Freshman:	181Delvon Arrington (1998-99)
Sophomore:	227Otto Petty (1970-71)
Junior:	184Kerry Thompson (1996-97)
Senior:	215Tony William (1983-84)
Career:	688Delvon Arrington (1998-02)

STEALS

SIEALS	
Game:	9Tony William vs. Memphis State (Feb. 26, 2
	9 Charlie Ward vs. South Carolina (March 2,
	9Bob Sura vs. Georgia Tech (March 2, 1995)
Season:	97Sam Cassell (1992-93)
Freshman:	71Charlie Ward (1990-91)
Sophomore:	75Charlie Ward (1991-92)
Junior:	90Toney Douglas (2007-08)
Senior:	82Tim Pickett (2003-04)
Career:	238Charlie Ward (1990-94)

BLOCKED SHOTS

Game:	9Andre Reid vs. Bethune-Cookman (Dec. 5, 1993)
	9Corey Louis vs. Maryland (Jan. 10, 1995)
Season:	111Rodney Dobard (1992-93)
Freshman:	74Corey Louis (1994-95)
Sophomore:	75Solomon Alabi (2009-10)
Junior:	82 Bernard James (2010-2011)
Senior:	111Rodney Dobard (1992-93)
Career:	240 Rodney Dohard (1989-93)

FIELD GOAL PERCENTAGE

Game:1.00	0Tat Hunter at Tampa (Nov. 23, 1985) (10-10)
1.00	0Doug Edwards vs. UNCA(Jan. 2, 1992) (10-10)
Season:69	1Murray Brown (1978-79)
Career:66	8Murray Brown (1976-80)

FIELD GOALS MADE

I ILLD GOALS	INIADE
Game:	21Ron King vs. Georgia Southern (Feb. 11, 1971)
Season:	262Ron King (1970-71)
Freshman:	197Dwayne Bacon (2015-16)
Sophomore:	262Ron King (1970-71)
Junior:	260Alton Lee Gipson (1983-84)
Senior:	244Al Thornton (2006-07)
Career:	731Bob Sura (1991-95)

FIELD GOALS ATTEMPTED

Game:	37Ham Wernke vs. Tampa (Feb. 14, 1953)
Season:	558Ron King (1971-72)
Freshman:	441Dwayne Bacon (2015-16)
Sophomore:	533Bob Sura (1992-93)
Junior:	558Ron King (1971-72)
Senior:	536Toney Douglas (2008-09)
Career:	1 626 Bob Sura (1991-95)

THREE-POINT FIELD GOALS MADE

Game:	10George McCloud at La Salle (Feb. 23, 1989)
Season:	115George McCloud (1988-89)
Freshman:	55Malik Beasley (2015-16)
Sophomore:	73Bob Sura (1992-93)
Junior:	84Tim Pickett (2002-03)
Senior:	115George McCloud (1988-89)
Career:	255James Collins (1993-97)

THREE-POINT FIELD GOALS ATTEMPTED

	TILLED GOALG ATTEMIT TED
Game:	17George McCloud at La Salle (Feb. 23, 1989
Season:	270Tim Pickett (2003-04)
Freshman:	110Malik Beasley (2015-16)
Sophomore:	220Bob Sura (1992-93)
Junior:	259Tim Pickett (2002-03)
Senior:	270Tim Pickett(2003-04)
Career:	686James Collins (1993-97)

FREE THROW PERCENTAGE

Game:	1.000Bob Sura vs. USF (Nov. 29, 1994) (16-16)
Season:	895Ken Macklin (1969-70)
Career:	817Granville Arnold (1983-85)

FREE THROWS MADE

Game:	22Jim Olerat Rollins (Jan. 31, 1955)
	22Jim Oler vs. Morningside (Dec. 16, 1955
Season:	310Jim Oler(1955-56)
Freshman:	110Malik Beasley (2015-16)
Sophomore:	155Hugh Durham (1956-57)
Junior:	221Jim Oler (1954-55)
Senior:	310Jim Oler(1955-56)
Career:	761Jim Oler (1952-56)

FREE THROWS ATTEMPTED

Game:	30Jim Oler vs. Morningside (Dec. 16, 1955)
Season:	380Jim Oler (1955-56)
Freshman:	157Alexander Johnson (2003-04)
Sophomore:	213Hugh Durham (1956-57)
Junior:	289Jim Oler (1954-55)
Senior:	380Jim Oler (1955-56)
Career:	975Jim Oler (1952-56)

GAMES PLAYED


Season:	36Boris Bojanovsky (2013-14)
	36Devon Bookert (2013-14)
	36Montay Brandon (2013-14)
	36Robert Gilchrist (2013-14)
	36Aaron Thomas (2013-14)
	36Okaro White (2013-14)
Career:	139Okaro White (2011-14)

Consecutive Consecutive Games

Played in a Career: ...139...Okaro White (2011-14)

GAMES STARTED

Season:	36.	Montay Brandon (2013-1-	4
Career:	122.	Montay Brandon (2015-16	ô
Consecutive			
In a Career	110	Delvon Arrington (1999-0	•



Rodney Dobard, one of the most athletic players in school history, is the all-time Seminole leader with 240 career blocked shots. He set the school record for blocked shots in a single season with 111 during the 1992-93 season. Dobard played on three consecutive NCAA Tournament teams during his career at Florida State.

STATISTICS BY CLASS

EDECLINAEN											
FRESHMEN			Randell Jackson	1995-96	30	SOPHOMORES					
TOTAL POINTS			9. Michael Joiner	2000-01	26	TOTAL POINTS			FIELD GOALS MADE		
 Dwayne Bacon 	2015-16	536	10. Boris Bojanovsky	2012-13	25	Bob Sura	1992-93	675	 Ron King 	1970-71	262
Malik Beasley	2015-16	529				Dwayne Bacon Dear Kings	2016-17	603	Bob Sura	1992-93	241
Xavier Rathan-Mayes	2014-15	476	FIELD GOALS MADE			3. Ron King 4. Dave Fedor	1970-71 1959-60	589 530	Dwyane Bacon	2016-17	221
Jonathan Isaac Bob Sura	2016-17 1991-92	383 380	Dwayne Bacon	2015-16	197	5. Doug Edwards	1990-91	524	Dave Fedor	1959-60	214
6. Chuck Graham	1989-90	314	Malik Beasley Manage Bathan Manage	2015-16	185	6. Aaron Thomas	2013-14	522	5. Dave Cowens	1967-68	206
7. Alexander Johnson	2003-04	314	 Xavier Rathan-Mayes Jonathan Isaac 	2014-15 2016-17	165 130	7. Hugh Durham	1956-57	509	 Doug Edwards Reggie Royals 	1990-91 1970-71	200 191
8. James Collins	1993-94	298	5. Chuck Graham	1989-90	126	8. Dave Cowens	1967-68	508	8. Randy Allen	1984-85	187
9. Corey Louis	1994-95	295	6. Bob Sura	1991-92	124	9. James Collins	1994-95	487	James Collins	1994-95	181
Solomon Alabi	2008-09	295	7. Solomon Alabi	2008-09	122	Reggie Royals	1970-71	471	10. Larry Warren	1973-74	179
			8. Corey Louis	1994-95	120	DOINTS DED CAME			,		
POINTS PER GAME			Jim Lyttle	1965-66	116	POINTS PER GAME	1970-71	22.7	FIELD GOAL ATTEMPTS		
Dwayne Bacon	2015-16	15.8	James Collins	1993-94	110	Ron King Ham Wernke	1970-71	21.3	 Bob Sura 	1992-93	533
Malik Beasley	2015-16	15.6				3. Dave Fedor	1959-60	21.2	Ron King	1970-71	521
Xavier Rathan-Mayes Reb Sure	2014-15	14.9	FIELD GOAL ATTEMPTS	0015 10		4. Bob Sura	1992-93	19.9	Dwayne Bacon	2016-17	489
Bob Sura Jonathan Isaac	1991-92 2016-17	12.3 12.0	Dwayne Bacon Navian Bathan Marra	2015-16	441	5. Hugh Durham	1956-57	19.6	Dave Fedor Durbare	1959-60	453 438
6. James Collins	1993-94	11.0	 Xavier Rathan-Mayes Malik Beasley 	2014-15 2015-16	397 393	6. Dave Cowens	1967-68	18.8	 Hugh Durham Ham Wernke 	1956-57 1952-53	422
7. Corey Louis	1994-95	10.9	James Collins	1993-94	270	Reggie Royals	1970-71	18.1	7. Larry Warren	1973-74	395
8. Chuck Graham	1989-90	10.1	5. Chuck Graham	1989-90	269	James Collins	1994-95	18.0	Jerry Westhafer	1952-53	391
Alexander Johnson	2003-04	9.5	Bob Sura	1991-92	269	Dwayne Bacon	2016-17	17.2	Doug Edwards	1990-91	385
Randell Jackson	1995-96	9.5	Corey Louis	1994-95	267	10. Larry Warren	1973-74	16.9	10. Reggie Royals	1970-71	384
			8. Jonathan Isaac	2016-17	256	REBOUNDS			,		
REBOUNDS	0010 17	054	Jim Lyttle	1965-66	254	Dave Cowens	1967-68	456	THREE-POINT SHOTS MA		
Jonathan Isaac Coroy Louis	2016-17	251	Michael Joiner	2000-01	254	Dave Fedor	1959-60	400	1. Bob Sura	1992-93	73
Corey Louis Solomon Alabi	1994-95 2008-09	210 197	TUDEE DOINT CHOTOL	ADE		Reggie Royals	1970-71	390	James Collins Deivides Dullage	1994-95	72
Dwayne Bacon	2008-09	197	THREE-POINT SHOTS M. 1. Malik Beasley	ADE 2015-16	55	Lawrence McCray	1971-72	263	Deividas Dulkys Von Wafer	2009-10 2004-05	71 65
Malik Beasley	2015-16	180	Xavier Rathan-Mayes	2013-16	48	5. Greg Grady	1973-74	250	Adrian Crawford	1998-99	64
6. Michael Joiner	2000-01	179	Xavier Rathan-Mayes S. Von Wafer	2003-04	43	6. Doug Edwards	1990-91	227	Dwayne Bacon	2016-17	57
7. Chris Singleton	2008-09	172	James Collins	1993-94	39	7. Chris Singleton 8. Jan Gies	2009-10 1967-68	223 221	7. Tharon Mayes	1987-88	46
8. Phil Cofer	2014-15	149	5. Bob Sura	1991-92	38	9. Bob Sura	1992-93	209	Devon Bookert	2013-14	44
9 Randy Allen	1983-84	148	Chris Singleton	2008-09	34	10. Zach Perkins	1973-74	207	Michael Snaer	2010-11	43
Harry Davis	1974-75	147	Devon Bookert	2012-13	32				Derrick Carroll	1994-95	42
DEDOUNDS DED CAME			Dwayne Bacon	2015-16	32	REBOUNDS PER GAME			TUDES DOINT ATTEMPT	•	
REBOUNDS PER GAME 1. Corev Louis	1994-95	7.8	Jonathan Isaac Delivide - Dellace	2016-17	31	Dave Cowens	1967-68	17.0	THREE-POINT ATTEMPT		200
Corey Louis Jonathan Isaac	2016-17	7.8	Delvidas Dulkys	2008-09	28	2. Dave Fedor	1959-60	16.0	Bob Sura Deividas Dulkys	1992-93 2009-10	220 179
Michael Joiner	2000-01	6.0	THREE-POINT ATTEMPT	s		Reggie Royals Greg Grady	1970-71 1973-74	15.0 9.6	Dervidas Bulkys Dwayne Bacon	2009-10	171
Dwayne Bacon	2015-16	5.8	Xavier Rathen-Mayes	2014-15	142	5. Jan Gies	1967-68	8.2	James Collins	1994-95	164
Harry Davis	1974-75	5.7	Malik Beasley	2015-16	142	Lawrence McCray	1971-72	8.2	5. Von Wafer	2004-05	164
Solomon Alabi	2008-09	5.6	Von Wafer	2003-04	132	7. Zach Perkins	1973-74	8.0	Adrian Crawford	1998-99	161
Malik Beasley	2015-16	5.6	James Collins	1993-94	120	Karim Shabazz	1998-99	8.0	Xavier Rathan-Mayes	2015-16	137
Randell Jackson	1995-96	5.3	Dwayne Bacon	2015-16	114	Jerry Shirley	1962-63	7.9	Michael Snaer	2010-11	117
9. Kris Anderson	1976-77	5.1	Chris Singleton	2008-09	102	David Thompson	1975-76	7.5	Chris Singleton	2009-10	115
 Randy Allen Chris Singleton 	1983-84 2008-09	4.9 4.9	7. Bob Sura	1991-92	98	ASSISTS			Derrick Carroll	1994-95	112
Crins Singleton	2000-09	4.9	Delvidas Dulkys 9. Jonathan Isaac	2008-09 2016-17	98	1. Otto Petty	1970-71	227	FREE THROWS MADE		
ASSISTS			Jonathan Isaac Anthony Richardson	2010-17	89 81	Delvon Arrington	1999-00	182	Hugh Durham	1956-57	155
 Delvon Arrington 	1998-99	181	70. 7 and only 1 donardoon	2001 02	01	Tony Jackson	1977-78	166	Jim Oler	1953-54	140
Xavier Rathan-Mayes	2014-15	137	FREE THROWS MADE			Skip Young	1968-69	155	Aaron Thomas	2013-14	139
Charlie Ward	1990-91	103	 Dwayne Bacon 	2015-16	110	Xavier Rathan-Mayes	2015-16	146	Ham Wernke	1952-53	134
Todd Galloway	2002-03	97	Alexander Johnson	2003-04	106	6. LaMarr Greer	1995-96	131	Bob Sura	1992-93	120
5. Carlton Byrd	1973-74	91	Malik Beasley	2015-16	104	7. Charlie Ward	1991-92	122	Doug Edwards	1990-91	112
 Devon Bookert LaMarr Greer 	2012-13 1994-95	80 78	Xavier Rathan-Mayes	2014015	98	Tony William Wayne Smalls	1981-82 1974-75	111 110	7. Solomon Alabi	2009-10	108
8. Bob Sura	1994-95	76	 Bob Sura Jonathan Isaac 	1991-92 2016-17	94 92	10. Devon Bookert	2013-14	102	Dwayne Bacon Dave Fedor	2016-17 1959-60	104 102
9. Luke Loucks	2008-09	73	7. Jim Oler	1952-53	90		2010 11	102	10. Dave Cowens	1967-68	96
10. Eugene Harris	1973-74	69	8. Jim Lyttle	1965-66	88	STEALS			10. Dave coweris	1307 00	30
· ·			9. Okaro White	2010-11	72	Charlie Ward	1991-92	75	FREE THROW ATTEMPTS	3	
STEALS			10. Phil Cofer	2014-15	67	2. Tony Jackson	1977-78	73	 Hugh Durham 	1956-57	213
 Charlie Ward 	1990-91	71				Chris Sinigleton Tony William	2009-10 1981-82	71	Ham Wernke	1952-53	193
Delvon Arrington	1998-99	64	FREE THROWATTEMPT			4. Tony William 5. Aaron Thomas	2013-14	66 57	Jim Oler	1953-54	188
Chris Singleton Trent Former	2008-09	54	Alexander Johnson	2003-04	157	6. Bob Sura	1992-93	54	Bob Sura	1992-93	188
 Trent Forrest Bob Sura 	2016-17 1991-92	43 41	Dwayne Bacon Bab Sure	2015-16	154	7. Isaiah Swann	2005-06	47	5. Aaron Thomas	2013-14	172
6. James Collins	1993-94	37	Bob Sura Yayior Pathan Mayor	1991-92	150 142	8. Tharon Mayes	1987-88	45	Doug Edwards Dwyane Bacon	1990-91 2016-17	158 138
Jonathan Isaac	2016-17	37	 Xavier Rathan-Mayes Malik Beasley 	2014-15 2015-16	128	Delvon Arrington	1999-00	44	 Dwyane Bacon Solomon Alabi 	2016-17	136
Xavier Rathan-Mayes	2014-15	35	6. Jim Oler	1952-53	118	10. Ed Chatman	1978-79	42	Montay Brandon	2013-14	135
LaMarr Greer	1994-95	34	Jonathan Isaac	2016-17	118	BLOCKED SHOTS			10. Jack Davis	1959-60	134
Dwayne Bacon	2016-17	33	8. Jim Lyttle	1965-66	116	1. Solomon Alabi	2009-10	75			
DI GOVED SUSTS			Phil Cofer	2014-15	106	Boris Bojanovsky	2009-10	67			
BLOCKED SHOTS	4004.05	7.	Solomon Alabi	2008-09	105	Chris Singleton	2009-10	48			
Corey Louis Colomon Alahi	1994-95	74 72				Rodney Dobard	1990-91	47			
Solomon Alabi Jonathan Isaac	2008-09 2016-17	73 49				Randell Jackson	1996-97	46			
Jonathan Isaac Chris Singleton	2016-17	49 47				Mike Mathews	2000-01	44			
Karim Shabazz	1997-98	37				7. Corey Louis	1995-96	43			
Rodney Dobard	1989-90	36				Delvon Anderson	1999-00	43			
7. Andre Reid	1990-91	34				Christ Koumadje Doug Edwards	2016-17	40 36			
						10. Doug Edwards	1990-91	36			

STATISTICS BY CLASS

JUNIORS						SENIORS					
TOTAL POINTS			BLOCKED SHOTS	0040 44	00	TOTAL POINTS			BLOCKED SHOTS		
Mickey Dillard Murray Brown	1979-80 1978-79	635 629	 Bernard James Alton Lee Gipson 	2010-11 1983-84	82 55	Toney Douglas Jim Oler	2008-09 1955-56	751 742	 Rodney Dobard Bernard James 	1997-98 2011-12	111 82
Alton Lee Gipson	1983-84	626	Andre Reid	1993-94	54	3. Al Thornton	2006-07	690	Boris Bojanovsky	2015-16	59
Ron King Bob Sura	1971-72 1993-94	573 573	Rodney Dobard Boris Bojanovsky	1991-92 2014-15	46 44	4. George McCloud	1988-89	683	4. Alton Lee Gipson	1984-85	50
Sam Cassell	1991-92	570	6. Elvis Rolle	1979-80	42	5. Sam Cassell 6. Tony Dawson	1992-93 1988-89	641 629	Elvis Rolle Doug Edwards	1980-81 1992-93	47 47
7. Jim Oler 8. George McCloud	1954-55 1987-88	549 546	7. Doug Edwards	1991-92	41	7. Murray Brown	1979-80	578	Andre Reid	1994-95	44
9. Tony Dawson	1987-88	536	Chris Singleton 9. Okaro White	2010-11 2012-13	41 38	8. Pee Wee Barber	1986-87	576	Xavier Gibson 9. Al Thornton	2011-12 2006-07	44 40
Toney Douglas	2007-08	524	10. Randell Jackson	1997-98	37	Alton Lee Gipson Doug Edwards	1984-85 1992-93	568 568	Okaro White	2013-14	40
POINTS PER GAME	1001.00		FIELD GOALS MADE			POINTS PER GAME			FIELD GOALS MADE		
Mitchell Wiggins Murray Brown	1981-82 1978-79	23.8 21.7	Alton Lee Gipson Ron King	1983-84 1971-72	260 239	1. Jim Oler	1955-56	29.7	Al Thornton	2006-07	244
Bob Sura	1993-94	21.2	Mickey Dillard	1979-80	239	Tharon Mayes George McCloud	1989-90 1988-89	23.3 22.8	Tony Dawson Toney Douglas	1988-89 2008-09	243 239
Jim Oler Mickey Dillard	1954-55 1979-80	21.1 20.4	Murray Brown David Thompson	1978-79 1976-77	237 230	Mitchell Wiggins	1982-83	22.7	Alton Lee Gipson	1984-85	236
6. Dave Cowens	1968-69	20.4	6. Mitchell Wiggins	1981-82	223	5. Hugh Durham	1958-59	21.9	5. Sam Cassell	1992-93	234
7. Alton Lee Gipson	1983-84	20.2	7. Tony Dawson 8. Sam Cassell	1987-88 1991-92	212 206	6. Toney Douglas Tony Dawson	2008-09 1988-89	21.5 21.0	Murray Brown Doug Edwards	1979-80 1992-93	230 224
Mickey Dillard Dave Fedor	1978-79 1960-61	20.0 19.0	Sam Cassell Pee Wee Barber	1985-86	204	8. Dave Fedor	1961-62	20.4	8. Harry Davis	1977-78	217
10. Ham Wernke	1953-54	18.5	10. Dave Cowens	1968-69	202 202	Ham Wernke Al Thornton	1954-55 2006-07	19.7 19.7	 Jim Oler Mitchell Wiggins 	1955-56 1982-83	216 216
David Thompson	1976-77	18.5	Bob Sura	1993-94	202	REBOUNDS	2000-07	13.1	FIELD GOAL ATTEMPTS	1002 00	210
REBOUNDS 1. Dave Cowens	1968-69	437	FIELD GOAL ATTEMPTS 1. Ron King	1971-72	558	Rick Benson	1954-55	447	Toney Douglas	2008-09	536
Reggie Royals	1900-09	351	2. Alton Lee Gipson	1983-84	497	2. Gary Schull	1965-66	432	2. Don Bates	1958-59	495
Dick Artmeier	1954-55	339	David Thompson Mickey Dillard	1976-77 1979-80	495 458	Doug Edwards Willie Williams	1992-93 1969-70	317 290	Alton Lee Gipson Rick Benson	1984-85 1954-55	489 471
Dave Fedor Daniel Boltz	1960-61 1957-58	336 303	5. Burt Deckel	1957-58	457	Michael Polite	1990-91	285	5. Jim Oler	1955-56	470
6. Gary Schull	1964-65	273	6. Sam Cassell	1991-92	454	6. Bernard James	2011-12	283	Sam Cassell George McCloud	1992-93 1988-89	466 462
7. Doug Edwards	1991-92	271	7. Tim Pickett 8. Bob Sura	2002-03 1993-94	437 431	7. Reggie Royals 8. Daniel Boltz	1972-73 1958-59	273 265	8. Ham Wernke	1954-55	461
Greg Grady Michael Polite	1974-75 1989-90	267 262	Reggie Royals	1971-72	415	9. Elvis Rolle	1980-81	264	9. Tony Dawson	1988-89	460
10. Willie Williams	1968-69	249	10. Jim Oler	1954-55	414	10. LaMarr McCray	1973-74	257	Al Thornton	2006-07	460
REBOUNDS PER GAME			THREE-POINT SHOTS M 1. Tim Pickett	2002-03	84	REBOUNDS PER GAME 1. Dave Cowens	1969-70	17.2	THREE-POINT SHOTS M. 1. George McCloud	ADE 1988-89	115
Dave Cowens Dave Fedor	1968-69 1960-61	17.5 14.0	George McCloud	1987-88	72	Rick Benson	1954-55	16.6	Tim Pickett	2003-04	110
Dick Artmeier	1954-55	13.0	James Collins	1995-96	69	Gary Schull Daniel Boltz	1965-66 1958-59	12.7 11.5	 Toney Douglas LaRae Davis 	2008-09 1986-87	85 80
Daniel Boltz Daniel Boule	1957-58	12.1	Isaiah Swann Michael Snaer	2006-07 2011-12	68 67	5. Willie Williams	1969-70	11.0	5. James Collins	1996-97	75
 Reggie Royals Gary Schull 	1971-72 1964-65	11.0 10.5	Toney Douglas	2007-08	62	Reggie Royals	1972-73	10.2	6. Pee Wee Barber	1986-87	72
Greg Grady	1974-75	10.3	Sam Cassell Deividas Dulkys	1991-92 2010-11	58 55	7. Dave Fedor 8. LaMarr McCray	1961-62 1973-74	10.1 9.8	Ian Miller Michael Snaer	2013-14 2012-13	65 63
Mitchell Wiggins Willie Williams	1981-82 1968-69	9.7 9.6	Devon Bookert	2014-15	53	9. Gary Wold	1955-56	9.5	Devon Bookert	2015-16	59
10. Lawrence McCray	1972-73	9.3	10. Bob Sura	1993-94	52	10. Doug Edwards	1992-93	9.4	 Adrian Crawford Tharon Mayes 	2000-01 1989-90	58 58
ASSISTS			THREE-POINT ATTEMP1 1. Tim Pickett		250	ASSISTS 1. Tony William	1983-84	215	THREE-POINT ATTEMPT		00
Kerry Thompson Otto Petty	1996-97 1971-72	184 173	Tim Pickett James Collins	2002-03 1995-96	259 199	2. Tony Jackson	1979-80	213	Tim Pickett	2003-04	270
Xavier Rathan-Mayes	2016-17	168	Toney Douglas	2007-08	174	3. Otto Petty	1972-73	202	George McCloud Tanay Dayslas	1988-89	262
Tony Jackson	1978-79	158	Isaiah Swann Michael Snaer	2006-07 2011-12	166 166	Delvon Arrington Kerry Thompson	2001-02 1997-98	182 172	Toney Douglas James Collins	2008-09 1996-97	221 203
Tony William Dean Shaffer	1982-83 1983-84	156 146	Deividas Dulkys	2010-11	165	Dean Shaffer	1984-85	171	Aubry Boyd	1990-91	178
Pee Wee Barber	1985-86	146	7. Sam Cassell	1991-92	164 164	7. Sam Cassell 8. Carlton Byrd	1992-93 1976-77	170 159	LaRae Davis Adrian Crawford	1986-87 2000-01	175 166
Delvon Arrington Skip Young	2000-01 1969-70	143 127	Bob Sura 9. George McCloud	1993-94 1987-88	159	9. Luke Loucks	2011-12	152	Michael Snaer	2012-13	164
Derwin Kitchen	2009-10	122	10. Devon Bookert	2014-15	135	10. Bob Sura	1994-95	146	 Ian Miller Pee Wee Barber 	2013-14 1986-87	163 161
10. Bob Sura	1993-94	121	FREE THROWS MADE	1051 55	004	STEALS	1001.05	00	Tharon Mayes	1989-90	161
STEALS	2007-08	90	Jim Oler Murray Brown	1954-55 1978-79	221 155	Dean Shaffer Tim Pickett	1984-85 2003-04	82 82	FREE THROWS MADE		
Toney Douglas Tim Pickett	2007-06	90 82	Mickey Dillard	1979-80	151	Terrell Baker	1998-99	81	1. Jim Oler	1955-56	310
Kerry Thompson	1996-97	71	Mickey Dillard 5. Hugh Durham	1980-81 1957-58	151 124	4. Tony Jackson 5. Tony William	1979-80 1983-84	80 65	 Toney Douglas Al Thornton 	2008-09 2006-07	188 166
 Dean Shaffer Bob Sura 	1983-84 1993-94	70 65	6. Al Thornton	2005-06	122	Toney Douglas	2008-09	63	Gary Schull	1965-66	164
James Collins	1995-96	62	7. Alexander Johnson	2005-06	120	7. Delvon Arrington 8. Kerry Thompson	2001-02 1997-98	62 61	 Hugh Durham George McCloud 	1958-59 1988-89	162 154
Terrell Baker Tony Jackson	1997-98 1978-79	59 58	Okaro White Michael Polite	2012-13 1989-90	119 117	9. James Collins	1996-97	60	7. Okaro White	2013-14	134
9. Sam Cassell	1976-79	56	Bob Sura	1993-94	117	10. Ralph Mims	2007-08	57	8. Ham Wernke	1954-55	132
Delvon Arrington	2000-01	56	Montay Brandon	2014-15	117				 Gary Wold Michael Polite 	1955-56 1990-91	129 124
			FREE THROW ATTEMPT 1. Jim Oler	'S 1954-55	289				FREE THROWATTEMPT		= -
			Murray Brown	1978-79	218				 Jim Oler 	1955-56	380
			Mickey Dillard Mickey Dillard	1979-80 1980-81	197 190				Gary Schull Toney Douglas	1965-66 2008-09	237 232
			 Mickey Dillard Bob Sura 	1993-94	179				4. Al Thornton	2006-07	210
			Montay Brandon	2014-15	174				 Hugh Durham Elvis Rolle 	1958-59 1980-81	201 195
			 Alton Lee Gipson Michael Polite 	1983-84 1989-90	173 173				7. Michael Polite	1990-91	190
			Alexander Johnson	2005-06	170				8. Gary Wold	1955-56	181
			Dave Cowens	1968-69	164	1			Bob Sura	1994-95	179
			Al Thornton	2005-06	164				Harry Davis	1977-78	178

1947-48						1950-51							
RECORD: 5-13	HOME: 5-2	AWAY: 0-11				RECORD: 18-9		HOME: 8-1	AWAY: 5	5-7 N	IEUTRAL	: 5-1	
	G	FGM	FTM	PTS	AVC			G	FGM	FTM		PTS	AVG
Player Kratzert	G 17	58	48	164	AVG 9.6	Player Hartman		G 27	185	105		475	17.6
Williams	13	36	38	110	9.0 8.5	Whitmer		27	137	88		362	13.4
Dickson	17	33	30	96	5.6	Scott		27	91	36		218	8.1
Pavy	16	33 37	18	92	5.8	McLaughlin		21	64	51		179	8.5
Chaudron	17	28	20	76	4.5	Marsee		24	73	31		179	7.4
Maxwell	12	28	10	66	4.5 5.5			27	73 54	42		150	7.4 5.6
McCrary	14	23	18	64	5.5 4.6	Trobaugh Dickson		23	54 45	32		122	5.3
Hilaman	16	23	16	62	3.9	Fischer		23 17	25	12		62	3.6
Wyman	17	20	13	53	3.9	Merriman		5	12	6		30	6.0
Osteen	11	19	6	44	4.0	Nettles		10	2	3		7	0.0
Nettles	12	2	6	10	0.8	Quinn		5	3	0		6	1.2
Wilson	9	2	1	5	0.6	Hewitt		2	1	0		2	1.0
Parker	3	1	2	4	1.3	Wyman		5	1	0		2	0.4
Calhoun	1	1	0	2	2.0	Westhafer		1	0	0		0	0.4
Pierce	1	1	0	2	2.0	FSU		27	693	406		1792	66.4
Barnes	1	0	0	0	0.0	Opponents		27	639	436		1714	63.5
Edwards	1	0	0	0	0.0	Орропена		21	000	400		17.14	00.0
Schoneck	1	0	0	0	0.0	1951-52							
Williams	1	0	0	0	0.0	RECORD: 5-20		HOME: 2-7	AWAY: 1	10 N	IEUTRAL		
Grant	1	0	0	0	0.0								
Fellows	1	0	0	0	0.0	Player	G	FGM-FGA	Pct.	FTM-FTA	Pct.	PF	PtsAvg.
Roesch	2	0	0	0	0.0	McLaughlin	25	119-352	.338	61-106	.575	93	299-12.0
FSU	18	312	226	850	47.2	Whitmer	23	94-315	.295	88-121	.727	81	276-12.0
Opponents	18	368	242	978	54.3	Westhafer	25	87-278	.313	35-56	.625	53	209-8.4
оррононио				•.•	••	Fischer	22	77-226	.341	24-54	.444	76	178-8.1
1948-49						Gordon	15	62-173	.358	24-41	.585	38	148-9.9
						Quinn	22	43-181	.238	18-33	.545	82	104-4.7
RECORD: 12-12	HOME: 8-3	AWAY: 3-7	NEU	TRAL: 1-2		Benson	17	36-123	.293	10-25	.400	38	82-4.8
Player	G	FGM	FTM	PTS	AVG	Wernke	5	20-71	.282	17-23	.739	18	57-11.4
Benjamin	24	109	30	248	10.3	Pence	18	10-45	.222	8-12	.667	15	28-1.6
McLaughlin	21	90	37	217	10.3	Hardesty	8	10-36	.278	4-7	.571	15	24-3.0
Weigle	24	77	52	206	8.6	Burst	9	5-26	.192	2-2	1.000	17	12-1.4
Adams	23	64	15	143	6.2	Richardson	5	3-17	.176	1-2	.500	8	7-1.4
Kendall	20	47	36	130	6.5	Others	_	19-82	.232	9-23	.391	34	47- —
Pence	17	26	15	67	3.9	FSU	25	585-1925	.304	301-505	.596	568	1471-58.8
Wyman	22	18	20	56	2.5	Opponents	25	663-	_	417-	_	_	1743-69.7
Pavy	18	16	17	49	2.7	1952-53							
Nettles	19	13	4	30	1.6								
Dickson	9	8	4	20	2.2	RECORD: 11-11		HOME: 7-1	AWAY: 3	3-10 N	IEUTRAL	: 1-0	
Kratzert	3	7	5	19	6.3	Player	G	FGM-FGA	Pct.	FTM-FTA	Pct.	PF	PtsAvg.
Hewitt	7	5	7	17	2.4	Wernke	22	167-422	.396	134-193	.694	71	468-21.3
Folliard	3	5	4	14	4.7	Westhafer	22	127-391	.325	52-75	.693	65	306-13.9
Hilaman	2	1	1	3	1.5	Oler	20	52-139	.374	90-118	.763	50	194-9.7
Collins	2	1	0	2	1.0	Gordon	22	67-196	.342	30-60	.500	63	164-7.5
Stanfill	3	0	2	2	0.7	Benson	21	48-168	.286	34-55	.618	56	130-6.2
Fellows	2	0	1	1	0.5	Richardson	19	46-142	.324	21-37	.568	37	113-5.9
McKay	4	0	1	1	0.3	Wold	15	28-60	.467	34-61	.557	37	90-6.0
Falzone	1	0	0	0	0.0	Burst	17	15-78	.192	17-30	.567	39	47-2.3
FSU	24	487	251	1225	51.0	Dellaban	12	18-66	.273	8-10	.800	19	44-3.7
Opponents	24	449	316	1214	50.6	Artmeier	10	7-20	.350	6-9	.667	12	20-2.0
						Pence	8	3-11	.273	4-5	.800	5	10-1.3
1949-50						Others	_	21-71	.296	19-41	.463	24	61- —
RECORD: 14-10	HOME: 9-1	AWAY: 4-8	NEU	TRAL: 1-1		FSU	22	599-1764	.339	449-694	.690	462	1647-74.9
Player	G	FGM	FTM	PTS	AVG	Opponents	22	621-1717	.362	436-725	.601	439	1678-76.3
McLaughlin	25	138	52	328	13.1	1052.5/							
Kendall	25	109	50	268	10.7	1953-54							
Weigle	24	81	76	238	9.9	RECORD: 13-7		HOME: 9-2	AWAY: 4	l-5 NEUTR/	AL: 0-0		
Benjamin	24	88	27	203	8.5	Player	G	FGM-FG	A Pct.	FTM-F	TA	Pct.	PtsAvg.
Dickson	22	36	28	100	4.5	Wernke	20	128-354		113-14		.764	369-18.5
Trobaugh	19	32	11	75	3.9	Oler	20	96-280		140-1		.745	332-16.6
Hewitt	13	24	14	62	4.8	Benson	19	75-342		45-		_	195-10.3
Pence	22	20	13	53	2.4	Artmeier	19	70-	_	47-		_	187-9.8
Wyman	21	21	9	51	2.4	Westhafer	14	47-	_	11-		_	105-7.5
Fischer	9	15	12	42	4.7	Burst	19	40-	_	13-		_	93-4.9
Edmiston	14	5	18	28	2.0	Dellahan	16	31-	_	18-		_	80-5.0
Nettles	14	8	2	18	1.3	Gordon	19	30-	_	10-		_	70-3.7
Folliard	5	5	1	11	2.2	Wold	13	5-	_	17-		_	27-2.1
Cummings	6	2	2	6	1.0	Reeves	11	4-	_	13-		_	21-1.9
Osha	1	2	1	5	5.0	Wursbach	4	4-	_	6-		_	14-3.5
Mady	1	2	0	4	4.0	Nissalki	7	4-	_	4-		_	12-1.7
FSU	25	588	316	1492	59.7	Patton	1	0-	_	0-		_	0-0.0
Opponents	25	502	423	1427	57.1	FSU	20	534-	_	437-		_	1505-75.3
	-		-	•	- *	Opponents	20	520-	_	408-		_	1448-72.4
						I.							

1954-	55								1958-	5 0							
RECORD: 22		HOME: 1	2.0	AWAY: 8-2	N	EUTRAL: 2-2			RECORD: 8-		HOME: 7-	2	AWAY: 1-1	0 NI	EUTRAL: 0-	2	
Player	2-4 G	FGM-FGA	Pct.	FTM-FTA	Pct.	RebAvg.	PF	PtsAvg.	Player	. IS	FGM-FGA	Pct.	FTM-FTA	Pct.	RebAv		PtsAvg.
Oler	26	164-414	.396	221-289	.765	76-2.9	65	549-21.1	Durham	23	171-415	.412	162-201	.806	86-3.7	•	504-21.9
Wernke	26	190-461	.412	132-169	.781	130-5.0	81	512-19.7	Bates	23	179-495	.362	76-101	.752	102-4.4		434-18.9
Benson	26	170-471	.361	92-147	.626	432-16.6	83	451-17.3	Liteky	23	70-176	.398	59-83	.711	115-5.0		199-8.7
Artmeier	26	121-397	.305	97-127	.764	339-13.0	88	276-10.6	Tinsley	21	68-146	.466	27-61	.443	148-7.0	56	163-7.8
Wold	25	59-156	.378	90-124	.726	208-8.3	81	214-8.6	Savage	23	68-196	.347	32-67	.478	131-5.7	67	168-7.3
Williams	26	49-112	.438	23-45	.511	121-4.7	64	194-7.5	Boltz	23	52-153	.340	45-74	.608	264-11.	5 95	149-6.5
Burst	14	12-56	.214	17-24	.708	41-2.9	18	14-1.0	Richter	14	30-85	.353	13-30	.433	85-6.1	24	73-5.2
Twomey	15	10-34	.294	17-30	.567	37-2.5	13	28-1.9	Williams	20	19-59	.322	12-14	.857	19-1.0		50-2.5
Waites	15	9-28	.321	10-11	.909	28-1.9	9	22-1.5	Archer	13	6-16	.375	5-8	.625	17-1.3		17-1.3
Wursbach	11	7-18	.389	5-7	.714	19-1.7	10	12-1.1	Woodward	13	3-13	.231	4-4	1.000	0-0.0	3	10-0.8
Patton	13	2-13 1-4	.154 .250	2-7 1-2	.286 .500	6-0.5 3-1.5	8	1-0.1 2-1.0	Hohne Hobbs	5 1	1-4 0-0	.250	1-2 0-1	.500 .000	1-0.2 0-0.0	2	3-0.6 0-0.0
Garcia Alford	2	0-0	.000	0-0	.000	0-0.0	0	0-0.0	FSU	23	667-1758	.379	436-646	.675	1195-52		1770-77.0
FSU	26	794-2164	.367	707-982	.720	2295-88.3	522	1420-54.6	Opponents	23	698-1684	.414	479-699	.685	1312-57		1875-81.5
Opponents	26	756-2059	.367	539-826	.653	2051-78.9	578	1061-40.8	Орронения		000 1004		410 000	.000	1012 01	1 400	1010 01.0
орронони				000 020		2001.1010	0.0		1959-0	an.							
1955-	56										HOME: 7-		AMAY, 2.4	0 NI	EUTRAL: 0-	4	
RECORD: 10		HOME: 9	.0	AWAY: 5-5	N	EUTRAL: 2-4			RECORD: 10 Player	J-15 G			AWAY: 3-1 Pct. F1	U NI M-FTA	Pct.	RebAvg.	PtsAvg.
Player	0-9 G	FGM-FGA	Pct.	FTM-FTA	Pct.	RebAvg.	PF	PtsAvg.	Fedor	25				02-131	.779	400-16.0	530-21.2
Oler	25	216-470	.460	310-380	.816	136-5.4	61	742-29.7	Richter	25				4-106	.604	185-7.4	270-10.8
Wold	25	116-241	.481	129-181	.713	237-9.5	91	361-14.4	Davis	25				8-134	.657	80-3.2	228-9.1
Artmeier	25	98-261	.375	80-116	.690	167-6.7	90	276-11.0	Swain	25				50-89	.562	175-7.0	206-8.2
Gregory	25	66-163	.405	30-54	.556	121-4.8	67	162-6.5	Ashworth	16				24-41	.585	56-3.5	176-11.0
Garcia	22	44-145	.303	45-61	.738	49-2.2	40	133-6.0	Savage	23				14-68	.647	55-2.4	150-6.5
Ward	22	45-135	.333	29-43	.674	82-3.7	21	119-5.4	Woodward	14		9		17-18	.944	13-0.9	113-8.1
Williams	20	34-98	.347	35-53	.660	176-8.8	51	103-5.2	Freudenstein					14-24	.583	21-2.6	64-8.0
Twomey	20	16-46	.348	6-20	.300	39-2.0	24	38-1.9	Edney	19				29-46	.630	30-1.6	63-3.3
Patton	13	9-28	.321	11-16	.688	17-1.3	19	29-2.2	Cotton	8				12-15	.800	19-2.4	46-5.8
Waites	16	10-34	.294	6-16	.375	24-1.5	14	26-1.6	Whitehead	15				12-17	.706	38-2.5	42-2.8
Wursbach	17	8-15	.533	4-8	.500	28-1.1	11	20-1.3	Smith	17			.278	1-7	.143	24-1.4	21-1.2
Mahoney	9	6-12	.500	2-3	.667	8-0.9	8	14-1.6	Casteel	12	5-21		.238	9-17	.529	18-1.5	19-1.6
Corso	1	0-0	.000	0-0	.000	0-0.0	0	0-0.0	Team	0.5	704.400		000 4	00 740	054	191-7.6	4000 77 4
Wood	2 25	0-0 668-1648	.000	0-0	.000	0-0.0	0	0-0.0	FSU	25 25				66-713	.654	1305-52.2	1928-77.1
FSU Opponents			.405	687-950	.723	1129-45.2	497	2023-80.9	Opponents	25	718-168	33	.427 5	14-783	.656	1328-53.1	1950-78.0
			117	/03_700	617	1122-17 5	55/	1012-76 5									
Орропента	25	710-1703	.417	493-799	.617	1188-47.5	554	1913-76.5	1060-0	21							
		710-1703	.417	493-799	.617	1188-47.5	554	1913-76.5	1960-		LIOME: 0		A14/AV- C 7	, All	CUTDAL . O	٥	
1956-	57						554	1913-76.5	RECORD: 14	4-10	HOME: 8-		AWAY: 6-7		EUTRAL: 0-		Din Ave
1956-! RECORD: 9-	57 -17	HOME: 5	-5	AWAY: 3-1	1 N	EUTRAL: 1-1			RECORD: 14 Player	4-10 G	FGM-FGA	Pct.	FTM-FTA	Pct.	RebAv	g. PF	PtsAvg.
1956-! RECORD: 9- Player	57 -17 G	HOME: 5	-5 Pct.	AWAY: 3-1 FTM-FTA	1 N Pct.	EUTRAL: 1-1 RebAvg.	PF	PtsAvg.	RECORD: 14 Player Fedor	4-10 G 24	FGM-FGA 185-365	Pct. .507	FTM-FTA 86-107	Pct. .804	RebAv 336-14	g. PF 70	456-19.0
1956-! RECORD: 9- Player Durham	57 -17 G 26	HOME: 5 FGM-FGA 117-438	-5 Pct. .404	AWAY: 3-1 FTM-FTA 155-213	1 N Pct. .728	EUTRAL: 1-1 RebAvg. 116-4.5	PF 53	PtsAvg. 509-19.6	RECORD: 14 Player Fedor Swain	4-10 G 24 24	FGM-FGA 185-365 168-313	Pct. .507 .537	FTM-FTA 86-107 82-124	Pct. .804 .661	336-14 188-7.8	g. PF 70 69	456-19.0 418-17.4
1956-! RECORD: 9- Player Durham Waits	57 -17 G 26 25	HOME: 5 FGM-FGA 117-438 131-336	-5 Pct. .404 .389	AWAY: 3-1 FTM-FTA 155-213 101-126	1 N Pct. .728 .802	EUTRAL: 1-1 RebAvg. 116-4.5 118-4.7	PF 53 75	PtsAvg. 509-19.6 363-14.5	RECORD:14 Player Fedor Swain Long	4-10 G 24 24 22	FGM-FGA 185-365 168-313 83-179	Pct. .507 .537 .464	FTM-FTA 86-107 82-124 27-48	Pct. .804 .661 .563	336-14 188-7.8 81-3.7	g. PF 70 8 69 60	456-19.0 418-17.4 193-8.8
1956-! RECORD: 9- Player Durham Waits Strom	57 -17 G 26 25 26	HOME: 5 FGM-FGA 117-438 131-336 90-175	-5 Pct. .404 .389	AWAY: 3-1 FTM-FTA 155-213 101-126 62-95	1 N Pct. .728 .802 .640	EUTRAL: 1-1 RebAvg. 116-4.5 118-4.7 237-9.1	PF 53 75 74	PtsAvg. 509-19.6 363-14.5 242-9.3	RECORD: 14 Player Fedor Swain Long Davis	4-10 G 24 24 22 22	FGM-FGA 185-365 168-313 83-179 44-117	Pct. .507 .537 .464 .376	FTM-FTA 86-107 82-124 27-48 78-102	Pct. .804 .661 .563 .765	336-14 188-7.8 81-3.7 68-2.8	g. PF 70 8 69 60 53	456-19.0 418-17.4 193-8.8 166-6.9
1956-! RECORD: 9- Player Durham Waits	57 -17 G 26 25	HOME: 5 FGM-FGA 117-438 131-336	-5 Pct. .404 .389	AWAY: 3-1 FTM-FTA 155-213 101-126	1 N Pct. .728 .802	EUTRAL: 1-1 RebAvg. 116-4.5 118-4.7	PF 53 75	PtsAvg. 509-19.6 363-14.5	RECORD: 14 Player Fedor Swain Long Davis Ashworth	4-10 G 24 24 22	FGM-FGA 185-365 168-313 83-179	Pct. .507 .537 .464	FTM-FTA 86-107 82-124 27-48	Pct. .804 .661 .563	336-14 188-7.8 81-3.7	g. PF 70 8 69 60 53 53	456-19.0 418-17.4 193-8.8
1956-! RECORD: 9- Player Durham Waits Strom Garcia	57 -17 G 26 25 26 25	HOME: 5 FGM-FGA 117-438 131-336 90-175 74-239	Pct404 .389 .514 .310	AWAY: 3-1 FTM-FTA 155-213 101-126 62-95 77-99	1 N Pct. .728 .802 .640	EUTRAL: 1-1 RebAvg. 116-4.5 118-4.7 237-9.1 50-2.0	PF 53 75 74 48	PtsAvg. 509-19.6 363-14.5 242-9.3 225-9.0	RECORD: 14 Player Fedor Swain Long Davis	4-10 G 24 24 22 24 22 24 23	FGM-FGA 185-365 168-313 83-179 44-117 45-137	Pct. .507 .537 .464 .376 .328	FTM-FTA 86-107 82-124 27-48 78-102 31-43	Pct. .804 .661 .563 .765	336-14 188-7.8 81-3.7 68-2.8 57-2.5	g. PF 70 8 69 60 53 53 45	456-19.0 418-17.4 193-8.8 166-6.9 121-5.3
1956-! RECORD: 9- Player Durham Waits Strom Garcia Williams	57 -17 G 26 25 26 25 26	HOME: 5 FGM-FGA 117-438 131-336 90-175 74-239 67-175	-5 Pct404 .389 .514 .310 .383	AWAY: 3-1 FTM-FTA 155-213 101-126 62-95 77-99 43-78	1 N Pct. .728 .802 .640 .777 .551	EUTRAL: 1-1 RebAvg. 116-4.5 118-4.7 237-9.1 50-2.0 234-9.0	PF 53 75 74 48 62	PtsAvg. 509-19.6 363-14.5 242-9.3 225-9.0 177-6.8	RECORD: 14 Player Fedor Swain Long Davis Ashworth Coogle	4-10 G 24 24 22 24 22 24 23 22	FGM-FGA 185-365 168-313 83-179 44-117 45-137 36-80	Pct. .507 .537 .464 .376 .328 .450	FTM-FTA 86-107 82-124 27-48 78-102 31-43 41-64	Pct. .804 .661 .563 .765 .721	336-14 188-7.8 81-3.7 68-2.8 57-2.5 64-2.9	g. PF 70 69 60 53 53 45 22	456-19.0 418-17.4 193-8.8 166-6.9 121-5.3 113-5.1
1956-1 RECORD: 9- Player Durham Waits Strom Garcia Williams Ward	57 -17 G 26 25 26 25 26 25 26 24 24 24	HOME: 5 FGM-FGA 117-438 131-336 90-175 74-239 67-175 57-153 51-137 25-92	-5 Pct404 .389 .514 .310 .383 .373 .372 .272	AWAY: 3-1 FTM-FTA 155-213 101-126 62-95 77-99 43-78 15-30	1 N Pct. .728 .802 .640 .777 .551 .500 .545	EUTRAL: 1-1 RebAvg. 116-4.5 118-4.7 237-9.1 50-2.0 234-9.0 76-3.2 81-3.4 70-3.9	PF 53 75 74 48 62 35 64 29	PtsAvg. 509-19.6 363-14.5 242-9.3 225-9.0 177-6.8 129-5.4	RECORD: 14 Player Fedor Swain Long Davis Ashworth Coogle Edney Smith Others	1-10 G 24 24 22 24 23 22 18 10	FGM-FGA 185-365 168-313 83-179 44-117 45-137 36-80 21-57	Pct. .507 .537 .464 .376 .328 .450 .368	FTM-FTA 86-107 82-124 27-48 78-102 31-43 41-64 34-56	Pct804 .661 .563 .765 .721 .641 .607	RebAv, 336-14 188-7.8 81-3.7 68-2.8 57-2.5 64-2.9 28-1.6 18-1.8 78-—	g. PF 70 69 60 53 53 45 22 17 62	456-19.0 418-17.4 193-8.8 166-6.9 121-5.3 113-5.1 76-4.2 38-3.8 205-—
RECORD: 9- Player Durham Waits Strom Garcia Williams Ward Gregory Twomey Westhafer	57 -17 G 26 25 26 25 26 25 26 24 24 18 21	HOME: 5 FGM-FGA 117-438 131-336 90-175 74-239 67-175 57-153 51-137 25-92 17-42	-5 Pct404 .389 .514 .310 .383 .373 .372 .272 .405	AWAY: 3-1 FTM-FTA 155-213 101-126 62-95 77-99 43-78 15-30 18-33 42-62 19-33	1 N Pct. .728 .802 .640 .777 .551 .500 .545 .677 .576	EUTRAL: 1-1 RebAvg. 116-4.5 118-4.7 237-9.1 50-2.0 234-9.0 76-3.2 81-3.4 70-3.9 44-2.1	PF 53 75 74 48 62 35 64 29 19	PtsAvg. 509-19.6 363-14.5 242-9.3 225-9.0 177-6.8 129-5.4 120-5.0 92-5.1 53-2.5	RECORD: 14 Player Fedor Swain Long Davis Ashworth Coogle Edney Smith Others FSU	1-10 G 24 24 22 24 23 22 18 10 —	FGM-FGA 185-365 168-313 83-179 44-117 45-137 36-80 21-57 15-34 75-185 672-1467	Pct. .507 .537 .464 .376 .328 .450 .368 .441 .405 .458	FTM-FTA 86-107 82-124 27-48 78-102 31-43 41-64 34-56 8-12 55-78 442-634	Pct804 .661 .563 .765 .721 .641 .607 .667 .705	RebAv. 336-14 188-7.8 81-3.7 68-2.8 57-2.5 64-2.9 28-1.6 18-1.8 78-— 1054-43.	g. PF 70 6 69 60 53 53 45 22 17 62 9 451	456-19.0 418-17.4 193-8.8 166-6.9 121-5.3 113-5.1 76-4.2 38-3.8 205-— 1786-74.4
RECORD: 9- Player Durham Waits Strom Garcia Williams Ward Gregory Twomey Westhafer Williams, J	57 -17 G 26 25 26 25 26 24 24 18 21 18	HOME: 5 FGM-FGA 117-438 131-336 90-175 74-239 67-175 57-153 51-137 25-92 17-42 9-36	Pct404 .389 .514 .310 .383 .373 .372 .272 .405 .250	AWAY: 3-1 FTM-FTA 155-213 101-126 62-95 77-99 43-78 15-30 18-33 42-62 19-33 6-11	1 N Pct. .728 .802 .640 .777 .551 .500 .545 .677 .576	EUTRAL: 1-1 RebAvg. 116-4.5 118-4.7 237-9.1 50-2.0 234-9.0 76-3.2 81-3.4 70-3.9 44-2.1 12-0.7	PF 53 75 74 48 62 35 64 29 19 10	PtsAvg. 509-19.6 363-14.5 242-9.3 225-9.0 177-6.8 129-5.4 120-5.0 92-5.1 53-2.5 24-1.3	RECORD: 14 Player Fedor Swain Long Davis Ashworth Coogle Edney Smith Others	1-10 G 24 24 22 24 23 22 18 10	FGM-FGA 185-365 168-313 83-179 44-117 45-137 36-80 21-57 15-34 75-185	Pct. .507 .537 .464 .376 .328 .450 .368 .441 .405	FTM-FTA 86-107 82-124 27-48 78-102 31-43 41-64 34-56 8-12 55-78	Pct804 .661 .563 .765 .721 .641 .607 .667	RebAv, 336-14 188-7.8 81-3.7 68-2.8 57-2.5 64-2.9 28-1.6 18-1.8 78-—	g. PF 70 6 69 60 53 53 45 22 17 62 9 451	456-19.0 418-17.4 193-8.8 166-6.9 121-5.3 113-5.1 76-4.2 38-3.8 205-—
RECORD: 9- Player Durham Waits Strom Garcia Williams Ward Gregory Twomey Westhafer Williams, J Casteel	57 -17 G 26 25 26 25 26 24 24 18 21 18	HOME: 5 FGM-FGA 117-438 131-336 90-175 74-239 67-175 57-153 51-137 25-92 17-42 9-36 6-28	Pct404 .389 .514 .310 .383 .373 .372 .272 .405 .250 .214	AWAY: 3-1 FTM-FTA 155-213 101-126 62-95 77-99 43-78 15-30 18-33 42-62 19-33 6-11 5-19	1 N Pct. .728 .802 .640 .777 .551 .500 .545 .677 .576 .545 .263	EUTRAL: 1-1 RebAvg. 116-4.5 118-4.7 237-9.1 50-2.0 234-9.0 76-3.2 81-3.4 70-3.9 44-2.1 12-0.7 53-4.8	PF 53 75 74 48 62 35 64 29 19 10 27	PtsAvg. 509-19.6 363-14.5 242-9.3 225-9.0 177-6.8 129-5.4 120-5.0 92-5.1 53-2.5 24-1.3 17-1.5	RECORD: 14 Player Fedor Swain Long Davis Ashworth Coogle Edney Smith Others FSU Opponents	4-10 G 24 24 22 24 23 22 18 10 — 24 24	FGM-FGA 185-365 168-313 83-179 44-117 45-137 36-80 21-57 15-34 75-185 672-1467	Pct. .507 .537 .464 .376 .328 .450 .368 .441 .405 .458	FTM-FTA 86-107 82-124 27-48 78-102 31-43 41-64 34-56 8-12 55-78 442-634	Pct804 .661 .563 .765 .721 .641 .607 .667 .705	RebAv. 336-14 188-7.8 81-3.7 68-2.8 57-2.5 64-2.9 28-1.6 18-1.8 78-— 1054-43.	g. PF 70 6 69 60 53 53 45 22 17 62 9 451	456-19.0 418-17.4 193-8.8 166-6.9 121-5.3 113-5.1 76-4.2 38-3.8 205-— 1786-74.4
RECORD: 9- Player Durham Waits Strom Garcia Williams Ward Gregory Twomey Westhafer Williams, J Casteel FSU	57 -17 G 26 25 26 25 26 24 24 18 21 18 11 26	HOME: 5 FGM-FGA 117-438 131-336 90-175 74-239 67-175 57-153 51-137 25-92 17-42 9-36 6-28 704-1862	Pct404 .389 .514 .310 .383 .373 .372 .272 .405 .250 .214 .380	AWAY: 3-1 FTM-FTA 155-213 101-126 62-95 77-99 43-78 15-30 18-33 42-62 19-33 6-11 5-19 543-799	1 N Pct728 .802 .640 .777 .551 .500 .545 .677 .576 .545 .263 .679	EUTRAL: 1-1 RebAvg. 116-4.5 118-4.7 237-9.1 50-2.0 234-9.0 76-3.2 81-3.4 70-3.9 44-2.1 12-0.7 53-4.8 1091-42.0	PF 53 75 74 48 62 35 64 29 19 10 27 496	PtsAvg. 509-19.6 363-14.5 242-9.3 225-9.0 177-6.8 129-5.4 120-5.0 92-5.1 53-2.5 24-1.3 17-1.5 1951-75.1	RECORD: 14 Player Fedor Swain Long Davis Ashworth Coogle Edney Smith Others FSU Opponents	4-10 G 24 24 22 24 23 22 18 10 — 24 24	FGM-FGA 185-365 168-313 83-179 44-117 45-137 36-80 21-57 15-34 75-185 672-1467 629-1501	Pct507 .537 .464 .376 .328 .450 .368 .441 .405 .458 .419	FTM-FTA 86-107 82-124 27-48 78-102 31-43 41-64 34-56 8-12 55-78 442-634	Pct804 .661 .563 .765 .721 .641 .607 .667 .705 .697	RebAvi 336-14 188-7.8 81-3.7 68-2.8 57-2.5 64-2.9 28-1.6 18-1.8 78-— 1054-43 1023-42	g. PF 70 6 69 60 53 53 45 22 17 62 9 451 6 467	456-19.0 418-17.4 193-8.8 166-6.9 121-5.3 113-5.1 76-4.2 38-3.8 205-— 1786-74.4
RECORD: 9- Player Durham Waits Strom Garcia Williams Ward Gregory Twomey Westhafer Williams, J Casteel	57 -17 G 26 25 26 25 26 24 24 18 21 18	HOME: 5 FGM-FGA 117-438 131-336 90-175 74-239 67-175 57-153 51-137 25-92 17-42 9-36 6-28	Pct404 .389 .514 .310 .383 .373 .372 .272 .405 .250 .214	AWAY: 3-1 FTM-FTA 155-213 101-126 62-95 77-99 43-78 15-30 18-33 42-62 19-33 6-11 5-19	1 N Pct. .728 .802 .640 .777 .551 .500 .545 .677 .576 .545 .263	EUTRAL: 1-1 RebAvg. 116-4.5 118-4.7 237-9.1 50-2.0 234-9.0 76-3.2 81-3.4 70-3.9 44-2.1 12-0.7 53-4.8	PF 53 75 74 48 62 35 64 29 19 10 27 496	PtsAvg. 509-19.6 363-14.5 242-9.3 225-9.0 177-6.8 129-5.4 120-5.0 92-5.1 53-2.5 24-1.3 17-1.5	RECORD: 14 Player Fedor Swain Long Davis Ashworth Coogle Edney Smith Others FSU Opponents 1961-E RECORD: 15	4-10 G 24 24 22 24 23 22 18 10 — 24 24	FGM-FGA 185-365 168-313 83-179 44-117 45-137 36-80 21-57 15-34 75-185 672-1467 629-1501	Pct507 .537 .464 .376 .328 .450 .368 .441 .405 .458 .419	FTM-FTA 86-107 82-124 27-48 78-102 31-43 41-64 34-56 8-12 55-78 442-634 411-629	Pct804 .661 .563 .765 .721 .641 .607 .667 .705 .697	RebAv. 336-14 188-7.8 81-3.7 68-2.8 57-2.5 64-2.9 28-1.6 18-1.8 78-— 1054-43.	g. PF 70 6 69 60 53 53 45 42 27 62 9 451 6 467	456-19.0 418-17.4 193-8.8 166-6.9 121-5.3 113-5.1 76-4.2 38-3.8 205-— 1786-74.4 1669-69.5
RECORD: 9- Player Durham Waits Strom Garcia Williams Ward Gregory Twomey Westhafer Williams, J Casteel FSU Opponents	57 -17 G 26 25 26 25 26 24 24 18 21 18 11 26 26	HOME: 5 FGM-FGA 117-438 131-336 90-175 74-239 67-175 57-153 51-137 25-92 17-42 9-36 6-28 704-1862	Pct404 .389 .514 .310 .383 .373 .372 .272 .405 .250 .214 .380	AWAY: 3-1 FTM-FTA 155-213 101-126 62-95 77-99 43-78 15-30 18-33 42-62 19-33 6-11 5-19 543-799	1 N Pct728 .802 .640 .777 .551 .500 .545 .677 .576 .545 .263 .679	EUTRAL: 1-1 RebAvg. 116-4.5 118-4.7 237-9.1 50-2.0 234-9.0 76-3.2 81-3.4 70-3.9 44-2.1 12-0.7 53-4.8 1091-42.0	PF 53 75 74 48 62 35 64 29 19 10 27 496	PtsAvg. 509-19.6 363-14.5 242-9.3 225-9.0 177-6.8 129-5.4 120-5.0 92-5.1 53-2.5 24-1.3 17-1.5 1951-75.1	RECORD: 14 Player Fedor Swain Long Davis Ashworth Coogle Edney Smith Others FSU Opponents 1961-6 RECORD: 15 Player	4-10 G 24 24 22 24 23 22 18 10 — 24 24 25 6	FGM-FGA 185-365 168-313 83-179 44-117 45-137 36-80 21-57 15-34 75-185 672-1467 629-1501 HOME: 8-FGM-FGA	Pct507 .537 .464 .376 .328 .450 .368 .441 .405 .458 .419	86-107 82-124 27-48 78-102 31-43 41-64 34-56 8-12 55-78 442-634 411-629	Pct804 .661 .563 .765 .721 .641 .607 .667 .705 .653	RebAvi 336-14 188-7.6 81-3.7 68-2.8 57-2.5 64-2.9 28-1.6 18-1.8 78-— 1054-43 1023-42	g. PF 70 6 69 60 53 53 45 22 17 6 467 0 9. PF	456-19.0 418-17.4 193-8.8 166-6.9 121-5.3 113-5.1 76-4.2 38-3.8 205-— 1786-74.4 1669-69.5
RECORD: 9- Player Durham Waits Strom Garcia Williams Ward Gregory Twomey Westhafer Williams, J Casteel FSU Opponents	57 -17 G 26 25 26 25 26 24 24 18 21 18 11 26 26	HOME: 5 FGM-FGA 117-438 131-336 90-175 74-239 67-175 57-153 51-137 25-92 17-42 9-36 6-28 704-1862 763-1981	Pct404 .389 .514 .310 .383 .373 .372 .272 .405 .250 .214 .380 .396	AWAY: 3-1 FTM-FTA 155-213 101-126 62-95 77-99 43-78 15-30 18-33 42-62 19-33 6-11 5-19 543-799 545-805	1 N Pct. .728 .802 .640 .777 .551 .500 .545 .677 .576 .545 .263 .679	EUTRAL: 1-1 RebAvg. 116-4.5 118-4.7 237-9.1 50-2.0 234-9.0 76-3.2 81-3.4 70-3.9 44-2.1 12-0.7 53-4.8 1091-42.0 1446-55.6	PF 53 75 74 48 62 35 64 29 19 10 27 496	PtsAvg. 509-19.6 363-14.5 242-9.3 225-9.0 177-6.8 129-5.4 120-5.0 92-5.1 53-2.5 24-1.3 17-1.5 1951-75.1	RECORD: 14 Player Fedor Swain Long Davis Ashworth Coogle Edney Smith Others FSU Opponents 1961-E RECORD: 15 Player Fedor	4-10 G 24 24 22 24 23 22 18 10 — 24 24 25 6 6 23	FGM-FGA 185-365 168-313 83-179 44-117 45-137 36-80 21-57 15-34 75-185 672-1467 629-1501 HOME: 8- FGM-FGA 186-356	Pct507 .537 .464 .376 .328 .450 .368 .441 .405 .458 .419	FTM-FTA 86-107 82-124 27-48 78-102 31-43 41-64 34-56 8-12 55-78 442-634 411-629 AWAY: 7-6 FTM-FTA 98-125	Pct804 .661 .563 .765 .721 .641 .607 .667 .705 .697 .653 NI	RebAv 336-14 188-7.8 81-3.7 68-2.8 57-2.5 64-2.9 28-1.6 18-1.8 78-— 1054-43 1023-42 EUTRAL: 0- RebAv 233-10.	g. PF 70 6 69 6 53 53 45 22 762 9 451 6 467	456-19.0 418-17.4 193-8.8 166-6.9 121-5.3 113-5.1 76-4.2 38-3.8 205-— 1786-74.4 1669-69.5
RECORD: 9- Player Durham Waits Strom Garcia Williams Ward Gregory Twomey Westhafer Williams, J Casteel FSU Opponents 1957-E RECORD: 9-	57 -17 G 26 25 26 25 26 24 24 18 11 26 26	HOME: 5 FGM-FGA 117-438 131-336 90-175 74-239 67-175 57-153 51-137 25-92 17-42 9-36 6-28 704-1862 763-1981	Pct. 404 389 514 310 383 373 372 272 272 405 2214 380 396	AWAY: 3-1 FTM-FTA 155-213 101-126 62-95 77-99 43-78 15-30 18-33 42-62 19-33 6-11 5-19 543-799 545-805	1 N Pct. .728 .802 .640 .777 .551 .500 .545 .677 .576 .545 .263 .679 .677	EUTRAL: 1-1 RebAvg. 116-4.5 118-4.7 237-9.1 50-2.0 234-9.0 76-3.2 81-3.4 70-3.9 44-2.1 12-0.7 53-4.8 1091-42.0 1446-55.6	PF 53 75 74 48 62 35 64 29 19 10 27 496 482	PtsAvg. 509-19.6 363-14.5 242-9.3 225-9.0 177-6.8 129-5.4 120-5.0 92-5.1 53-2.5 24-1.3 17-1.5 1951-75.1 2061-79.3	RECORD: 14 Player Fedor Swain Long Davis Ashworth Coogle Edney Smith Others FSU Opponents 1961-E RECORD: 15 Player Fedor Swain	4-10 G 24 24 22 24 23 22 18 10 — 24 24 23 22 28 6 6 6 6 6 7 8 8 9 9 9 9 9 9 9 9 9 9 9 9 9	FGM-FGA 185-365 168-313 83-179 44-117 45-137 36-80 21-57 15-34 75-185 672-1467 629-1501 HOME: 8 FGM-FGA 186-356 157-274	Pct507 .537 .464 .376 .328 .450 .368 .441 .405 .458 .419 Pct522 .573	FTM-FTA 86-107 82-124 27-48 78-102 31-43 41-64 34-56 8-12 55-78 442-634 411-629 AWAY: 7-6 FTM-FTA 98-125 62-91	Pct804 .661 .563 .765 .721 .641 .607 .705 .697 .653 NI Pct734 .681	RebAv 336-14 188-7.E 81-3.7 68-2.8 57-2.5 64-2.9 28-1.6 18-1.8 78 1054-43 1023-42 EUTRAL: 0- RebAv 233-10. 171-7.4	g. PF 70 6 69 653 53 45 22 762 9 451 6 467	456-19.0 418-17.4 193-8.8 166-6.9 121-5.3 113-5.1 76-4.2 38-3.8 205-— 1786-74.4 1669-69.5
RECORD: 9- Player Durham Waits Strom Garcia Williams Ward Gregory Twomey Westhafer Williams, J Casteel FSU Opponents 1957-E RECORD: 9- Player	57 -17 G 26 25 26 25 26 24 24 18 11 26 26	HOME: 5 FGM-FGA 117-438 131-336 90-175 74-239 67-175 57-153 51-137 25-92 17-42 9-36 6-28 704-1862 763-1981	Pct. 404 389 514 310 383 372 272 405 250 294 386 396	AWAY: 3-1 FTM-FTA 155-213 101-126 62-95 77-99 43-78 15-30 18-33 42-62 19-33 6-11 5-19 543-799 545-805	1 N Pct. .728 .802 .640 .777 .551 .500 .545 .677 .576 .545 .263 .679 .677	EUTRAL: 1-1 RebAvg. 116-4.5 118-4.7 237-9.1 50-2.0 234-9.0 76-3.2 81-3.4 70-3.9 44-2.1 12-0.7 53-4.8 1091-42.0 1446-55.6 EUTRAL: 1-1 Pct. R	PF 53 75 74 48 62 35 64 29 19 10 27 496 482	PtsAvg. 509-19.6 363-14.5 242-9.3 225-9.0 177-6.8 129-5.4 120-5.0 92-5.1 53-2.5 24-1.3 17-1.5 1951-75.1 2061-79.3	RECORD: 14 Player Fedor Swain Long Davis Ashworth Coogle Edney Smith Others FSU Opponents 1961-E RECORD: 15 Player Fedor Swain Long	4-10 G 24 24 22 24 23 22 18 10 — 24 24 23 22 23 22 23 22 23 23 23 23	FGM-FGA 185-365 168-313 83-179 44-117 45-137 36-80 21-57 15-34 75-185 672-1467 629-1501 HOME: 8- FGM-FGA 186-356 157-274 128-260	Pct507 .537 .464 .376 .328 .450 .368 .441 .405 .458 .419 .522 .573 .492	FTM-FTA 86-107 82-124 27-48 78-102 31-43 41-64 34-56 8-12 55-78 442-634 411-629 AWAY: 7-6 FTM-FTA 98-125 62-91 53-74	Pct804 .661 .563 .765 .721 .641 .607 .667 .705 .697 .653 NI Pct734 .681 .716	RebAv. 336-14 188-7.6 81-3.7 68-2.8 57-2.5 64-2.9 28-1.6 18-1.8 78 1054-43 1023-42 EUTRAL: 0-RebAv. 233-10. 171-7.4 95-4.1	g. PF 70 6 69 60 53 53 45 22 17 62 9 451 60 467	456-19.0 418-17.4 193-8.8 166-6.9 121-5.3 113-5.1 76-4.2 38-3.8 205-— 1786-74.4 1669-69.5
RECORD: 9- Player Durham Waits Strom Garcia Williams Ward Gregory Twomey Westhafer Williams, J Casteel FSU Opponents 1957-5 RECORD: 9- Player Deckel	57 -17 G 26 25 26 25 26 25 26 24 24 18 21 18 21 26 26 25 26 27 26 27 26 26 27 26 26 27 26 26 27 26 26 27 26 27 26 27 27 27 27 27 27 27 27 27 27 27 27 27	HOME: 5 FGM-FGA 117-438 131-336 90-175 74-239 67-175 57-153 51-137 25-92 17-42 9-36 6-28 704-1862 763-1981 HOME: 8 FGM-F	Pct. 404 389 514 380 373 372 272 272 405 2214 380 396	AWAY: 3-1 FTM-FTA 155-213 101-126 62-95 77-99 43-78 15-30 18-33 42-62 19-33 6-11 5-19 543-799 545-805 AWAY: 0-1 Pct. FT	1 N Pct. .728 .802 .640 .777 .551 .500 .545 .677 .576 .545 .263 .679 .677	EUTRAL: 1-1 RebAvg. 116-4.5 118-4.7 237-9.1 50-2.0 234-9.0 76-3.2 81-3.4 70-3.9 44-2.1 12-0.7 53-4.8 1091-42.0 1446-55.6 EUTRAL: 1-1 Pct. 739	PF 53 75 74 48 62 35 64 29 19 10 27 496 482	PtsAvg. 509-19.6 363-14.5 242-9.3 225-9.0 177-6.8 129-5.4 120-5.0 92-5.1 53-2.5 24-1.3 17-1.5 1951-75.1 2061-79.3	RECORD: 14 Player Fedor Swain Long Davis Ashworth Coogle Edney Smith Others FSU Opponents 1961-E RECORD: 15 Player Fedor Swain Long Ricketts	4-10 G 24 24 22 24 23 22 18 10 — 24 24 23 22 28 8 10 — 24 23 22 23 22 24 23 22 24 23 22 24 23 24 25 26 27 27 28 29 29 20 20 20 20 20 20 20 20 20 20	FGM-FGA 185-365 168-313 83-179 44-117 45-137 36-80 21-57 15-34 75-185 672-1467 629-1501 HOME: 8- FGM-FGA 186-356 157-274 128-260 62-112	Pct507 .537 .464 .376 .328 .450 .368 .441 .405 .458 .419 .522 .573 .492 .554	FTM-FTA 86-107 82-124 27-48 78-102 31-43 41-64 34-56 8-12 55-78 442-634 411-629 AWAY: 7-6 FTM-FTA 98-125 62-91 53-74 47-72	Pct804 .661 .563 .7765 .721 .641 .607 .667 .705 .697 .653 .897 .653	RebAvi 336-14 188-7.6 81-3.7 68-2.8 57-2.5 64-2.9 28-1.6 18-1.8 78	g. PF 70 8 69 60 53 53 45 22 17 62 9 451 66 467	456-19.0 418-17.4 193-8.8 166-6.9 121-5.3 113-5.1 76-4.2 38-3.8 205-— 1786-74.4 1669-69.5 PtsAvg. 470-20.4 376-16.3 309-13.4 171-8.1
RECORD: 9- Player Durham Waits Strom Garcia Williams Ward Gregory Twomey Westhafer Williams, J Casteel FSU Opponents 1957-E RECORD: 9- Player Deckel Durham	57 -17 G 26 25 26 25 26 25 26 24 24 18 21 18 11 26 26 6 G 25 24	HOME: 5 FGM-FGA 117-438 131-336 90-175 74-239 67-175 57-153 51-137 25-92 17-42 9-36 6-28 704-1862 763-1981 HOME: 8 FGM-FG 5 163-45 122-37	Pct. 404 389 514 380 373 372 272 405 2214 380 396	AWAY: 3-1 FTM-FTA 155-213 101-126 62-95 77-99 43-78 15-30 18-33 42-62 19-33 6-11 5-19 543-799 545-805 AWAY: 0-1 Pct. FT 357 9 .324 12	1 N Pct. .728 .802 .640 .777 .551 .500 .545 .677 .576 .545 .263 .679 .677	EUTRAL: 1-1 RebAvg. 116-4.5 118-4.7 237-9.1 50-2.0 234-9.0 76-3.2 81-3.4 70-3.9 44-2.1 12-0.7 53-4.8 1091-42.0 1446-55.6 EUTRAL: 1-1 Pct. R 7.739 .805	PF 53 75 74 48 62 35 64 29 10 27 496 482	PtsAvg. 509-19.6 363-14.5 242-9.3 225-9.0 177-6.8 129-5.4 120-5.0 92-5.1 53-2.5 24-1.3 17-1.5 1951-75.1 2061-79.3 PtsAvg. 425-17.0 368-15.3	RECORD: 14 Player Fedor Swain Long Davis Ashworth Coogle Edney Smith Others FSU Opponents 1961-E RECORD: 15 Player Fedor Swain Long Ricketts Ashworth	4-10 G 24 24 22 24 23 22 18 10 — 24 24 5-8 G 23 23 23 21 23	FGM-FGA 185-365 168-313 83-179 44-117 45-137 36-80 21-57 15-34 75-185 672-1467 629-1501 HOME: 8-FGM-FGA 186-356 157-274 128-260 62-112 44-109	Pct507 .537 .464 .376 .328 .450 .368 .441 .405 .458 .419 .522 .573 .492 .554 .404	FTM-FTA 86-107 82-124 27-48 78-102 31-43 41-64 34-56 8-12 55-78 442-634 411-629 AWAY: 7-6 FTM-FTA 98-125 62-91 53-74 47-72 28-40	Pct804 .661 .563 .721 .641 .607 .667 .705 .653 .	RebAv/ 336-14 188-7.6 81-3.7 68-2.8 57-2.5 64-2.9 28-1.6 18-1.8 78-— 1054-43 1023-42 EUTRAL: 0- RebAv/ 233-10. 171-7.4 95-4.1 62-2.9 54-1.2	g. PF 70 6 69 60 53 53 45 22 17 6 451 467 0 PF 1 53 6 63 6 63 6 63 6 92 45	456-19.0 418-17.4 193-8.8 166-6.9 121-5.3 113-5.1 76-4.2 38-3.8 205-— 1786-74.4 1669-69.5 PtsAvg. 470-20.4 376-16.3 309-13.4 171-8.1 116-5.0
RECORD: 9- Player Durham Waits Strom Garcia Williams Ward Gregory Twomey Westhafer Williams, J Casteel FSU Opponents 1957-5 RECORD: 9- Player Deckel Durham Liteky	57 -17 G 26 25 26 25 26 24 24 18 21 18 11 26 26 58 -16 G 25 24 25 24 25 26 26 27 27 28 28 29 20 20 20 20 20 20 20 20 20 20 20 20 20	HOME: 5 FGM-FGA 117-438 131-336 90-175 74-239 67-175 57-153 51-137 25-92 17-42 9-36 6-28 704-1862 763-1981 HOME: 8 FGM-F(163-45 122-37 96-29	Pct404 .389 .310 .383 .373 .372 .272 .405 .250 .294 .386 .396	AWAY: 3-1 FTM-FTA 155-213 101-126 62-95 77-99 43-78 15-30 18-33 42-62 19-33 6-11 5-19 543-799 545-805 AWAY: 0-1 Pct. FT .357 93 .324 12 .327	1 N Pct728 .802 .640 .777 .551 .500 .545 .677 .576 .545 .263 .679 .677	EUTRAL: 1-1 RebAvg. 116-4.5 118-4.7 237-9.1 50-2.0 234-9.0 76-3.2 81-3.4 70-3.9 44-2.1 12-0.7 53-4.8 1091-42.0 1446-55.6 EUTRAL: 1-1 Pct. R 7-39 805 784	PF 53 75 74 48 62 35 64 29 19 10 27 496 482	PtsAvg. 509-19.6 363-14.5 242-9.3 225-9.0 177-6.8 129-5.4 120-5.0 92-5.1 53-2.5 24-1.3 17-1.5 1951-75.1 2061-79.3	RECORD: 14 Player Fedor Swain Long Davis Ashworth Coogle Edney Smith Others FSU Opponents 1961-E RECORD: 15 Player Fedor Swain Long Ricketts Ashworth Davis	4-10 G 24 24 22 24 23 22 18 10 — 24 24 24 23 22 24 23 22 24 23 22 24 24 23 23 23 23 22 22 22	FGM-FGA 185-365 168-313 83-179 44-117 45-137 36-80 21-57 15-34 75-185 672-1467 629-1501 HOME: 8- FGM-FGA 186-356 157-274 128-260 62-112 44-109 39-95	Pct507 .537 .464 .376 .328 .450 .368 .441 .405 .458 .419 .522 .573 .492 .4404 .411	FTM-FTA 86-107 82-124 27-48 78-102 31-43 41-64 34-56 8-12 55-78 442-634 411-629 AWAY: 7-6 FTM-FTA 98-125 62-91 53-74 47-72 28-40 25-39	Pct. 804 .661 .563 .721 .641 .607 .705 .697 .653 NI Pct734 .681 .716 .653 .700 .641	RebAv 336-14 188-7.8 81-3.7 68-2.8 57-2.5 64-2.9 28-1.6 18-1.8 78-— 1054-43 1023-42 EUTRAL: 0- RebAv 233-10. 171-7.4 95-4.1 62-2.9 54-1.2 49-2.2	g. PF 70 69 69 63 53 53 45 22 7 62 9 451 66 467 0 0 0 0 9 FF 1 53 63 69 32 45 45 45	456-19.0 418-17.4 193-8.8 166-6.9 121-5.3 113-5.1 76-4.2 38-3.8 205-— 1786-74.4 1669-69.5 PtsAvg. 470-20.4 376-16.3 309-13.4 171-8.1 116-5.0 103-4.7
RECORD: 9- Player Durham Waits Strom Garcia Williams Ward Gregory Twomey Westhafer Williams, J Casteel FSU Opponents 1957-E RECORD: 9- Player Deckel Durham Liteky Strom	57 -17 G 26 25 26 25 26 24 24 18 21 18 26 58 -16 G 25 25 26 25 25 25 25 25 25	HOME: 5 FGM-FGA 117-438 131-336 90-175 74-239 67-175 57-153 51-137 25-92 17-42 9-36 6-28 704-1862 763-1981 HOME: 8 FGM-F 163-48 122-37 9-6-29 101-23	Pct404 .389 .373 .372 .272 .405 .250 .214 .380 .396	AWAY: 3-1 FTM-FTA 155-213 101-126 62-95 77-99 43-78 15-30 18-33 42-62 19-33 6-11 5-19 543-799 545-805 AWAY: 0-1 Pct. FT .357 9 .324 12 .327 .423	1 N Pct. .728 .802 .640 .777 .551 .500 .545 .677 .576 .545 .263 .679 .677	EUTRAL: 1-1 RebAvg. 116-4.5 118-4.7 237-9.1 50-2.0 234-9.0 76-3.2 81-3.4 70-3.9 44-2.1 12-0.7 53-4.8 1091-42.0 1446-55.6 EUTRAL: 1-1 Pct. 739 805 .784 .781 2	PF 53 75 74 48 62 35 64 29 19 10 27 496 482	PtsAvg. 509-19.6 363-14.5 242-9.3 225-9.0 177-6.8 129-5.4 120-5.0 92-5.1 53-2.5 24-1.3 17-1.5 1951-75.1 2061-79.3 PtsAvg. 425-17.0 368-15.3 268-10.7 252-10.1	RECORD: 14 Player Fedor Swain Long Davis Ashworth Coogle Edney Smith Others FSU Opponents 1961-E RECORD: 15 Player Fedor Swain Long Ricketts Ashworth Davis Reeves	4-10 G 24 24 22 24 23 22 18 10 — 24 24 23 22 17	FGM-FGA 185-365 168-313 83-179 44-117 45-137 36-80 21-57 15-34 75-185 672-1467 629-1501 HOME: 8 FGM-FGA 157-274 128-260 62-112 44-109 39-95 31-57	Pct507 .537 .464 .376 .328 .450 .368 .441 .405 .458 .419 .522 .573 .492 .554 .411 .544	FTM-FTA 86-107 82-124 27-48 78-102 31-43 41-64 34-56 8-12 55-78 442-634 411-629 AWAY: 7-6 FTM-FTA 98-125 62-91 53-74 47-72 28-40 25-39 20-35	Pct. 804 .661 .563 .705 .697 .653 .716 .653 .706 .653 .706 .653 .706 .653 .706 .653 .706 .653 .706 .653 .706 .651 .706 .653 .706 .651 .706 .706 .706 .706 .706 .706 .706 .706	RebAv. 336-14 188-7.6 81-3.7 68-2.8 57-2.5 64-2.9 28-1.6 18-1.8 78-— 1054-43 1023-42 EUTRAL: 0-RebAv. 233-10. 171-7.4 95-4.1 62-2.9 54-1.2 49-2.2 46-2.7	g. PF 70 6 69 6 69 53 53 45 22 16 6 467 0 VPF 1 53 6 63 69 32 45 45 16	456-19.0 418-17.4 193-8.8 166-6.9 121-5.3 113-5.1 76-4.2 38-3.8 205-— 1786-74.4 1669-69.5 PtsAvg. 470-20.4 376-16.3 309-13.4 171-8.1 116-5.0 103-4.7 82-4.8
RECORD: 9- Player Durham Waits Strom Garcia Williams Ward Gregory Twomey Westhafer Williams, J Casteel FSU Opponents 1957-E RECORD: 9- Player Deckel Durham Liteky Strom Boltz	57 -17 -6 -26 -25 -26 -24 -24 -18 -11 -26 -6 -6 -6 -7 -7 -7 -7 -7 -7 -7 -7 -7 -7 -7 -7 -7	HOME: 5 FGM-FGA 117-438 131-336 90-175 74-239 67-175 57-153 51-137 25-92 17-42 9-36 6-28 704-1862 763-1981 HOME: 8 FGM-F6 6 163-45 4 122-37 6 96-29 101-23 6 1101-23	Pct404 .389 .514 .310 .383 .373 .372 .250 .214 .380 .396	AWAY: 3-1 FTM-FTA 155-213 101-126 62-95 77-99 43-78 15-30 18-33 42-62 19-33 6-11 5-19 543-799 545-805 AWAY: 0-1 Pct. FT 357 9 324 12 327 7 423 5	1 N Pct728 .802 .640 .777 .551 .500 .545 .677 .576 .545 .263 .679 .677 2 N M-FTA 9-134 24-154 (6-97) 50-64	EUTRAL: 1-1 RebAvg. 116-4.5 118-4.7 237-9.1 50-2.0 234-9.0 76-3.2 81-3.4 70-3.9 44-2.1 12-0.7 53-4.8 1091-42.0 1446-55.6 EUTRAL: 1-1 Pct. R .739 .805 .784 .781 .2 .552	PF 53 75 74 48 62 35 64 29 19 10 27 496 482 8ebAvg 202-8.1 95-4.0 120-4.8 152-10.1 303-12.1	PtsAvg. 509-19.6 363-14.5 242-9.3 225-9.0 177-6.8 129-5.4 120-5.0 92-5.1 53-2.5 24-1.3 17-1.5 1951-75.1 2061-79.3 PtsAvg. 425-17.0 368-15.3 268-10.7 252-10.1 154-6.2	RECORD: 14 Player Fedor Swain Long Davis Ashworth Coogle Edney Smith Others FSU Opponents 1961-E RECORD: 15 Player Fedor Swain Long Ricketts Ashworth Davis Reeves Ek	4-10 G 24 24 22 24 23 22 18 10 — 24 24 23 23 23 23 23 23 21 23 22 27 16	FGM-FGA 185-365 168-313 83-179 44-117 45-137 36-80 21-57 15-34 75-185 672-1467 629-1501 HOME: 8- FGM-FGA 186-356 157-274 128-260 62-112 44-109 39-95 31-57 22-41	Pct507 .537 .464 .376 .328 .450 .368 .441 .405 .458 .419 .522 .573 .492 .554 .404 .537	FTM-FTA 86-107 82-124 27-48 78-102 31-43 41-64 34-56 8-12 55-78 442-634 411-629 AWAY: 7-6 FTM-FTA 98-125 62-91 53-74 47-72 28-40 25-39 20-35 7-12	Pct804 .661 .563 .705 .697 .653 .706 .653 .706 .653 .706 .653 .706 .653 .706 .653 .706 .653 .706 .653 .706 .653 .706 .653 .707 .707 .707 .707 .707 .707 .707 .70	RebAv 336-14 188-7.8 81-3.7 68-2.8 57-2.5 64-2.9 28-1.6 18-1.8 78 1054-43 1023-42 EUTRAL: 0- RebAv 233-10. 177-7.4 95-4.1 62-2.9 54-1.2 49-2.2 46-2.7 22-1.4	g. PF 70 6 69 60 60 60 8 45 22 17 62 9 451 66 467 0 PF 53 63 69 32 45 45 45 61 61 11	456-19.0 418-17.4 193-8.8 166-6.9 121-5.3 113-5.1 76-4.2 38-3.8 205-— 1786-74.4 1669-69.5 PtsAvg. 470-20.4 376-16.3 309-13.4 171-8.1 116-5.0 103-4.7 82-4.8 51-3.2
RECORD: 9- Player Durham Waits Strom Garcia Williams Ward Gregory Twomey Westhafer Williams, J Casteel FSU Opponents 1957-5 RECORD: 9- Player Deckel Durham Liteky Strom Boltz Garcia	57 -17 G 26 25 26 25 26 24 24 18 11 26 26 58 -16 G G 25 24 25 25 25 25 25 25 25 25	HOME: 5 FGM-FGA 117-438 131-336 90-175 74-239 67-175 57-153 51-137 25-92 17-42 9-36 6-28 704-1862 763-1981 HOME: 8 FGM-F(163-45 122-37 96-29 101-23 61-17 23-211	Pct. 404 389 514 310 383 373 372 272 272 405 214 380 396	AWAY: 3-1 FTM-FTA 155-213 101-126 62-95 77-99 43-78 15-30 18-33 42-62 19-33 6-11 5-19 543-799 545-805 AWAY: 0-1 Pct. FT .357 9 .324 12 .327 7 .423 .321 .322 .3351 .328	1 N Pct. .728 .802 .640 .777 .551 .500 .545 .677 .576 .545 .263 .679 .677 2 N M-FTA 9-134 24-154 76-97 132-58 18-41	EUTRAL: 1-1 RebAvg. 116-4.5 118-4.7 237-9.1 50-2.0 234-9.0 76-3.2 81-3.4 70-3.9 44-2.1 12-0.7 53-4.8 1091-42.0 1446-55.6 EUTRAL: 1-1 Pct. 739 .805 .784 .781 .2552 .683	PF 53 75 74 48 62 35 64 29 19 10 27 496 482 8ebAvg 202-8.1 95-4.0 120-4.8 1903-12.1 43-2.0	PtsAvg. 509-19.6 363-14.5 242-9.3 225-9.0 177-6.8 129-5.4 120-5.0 92-5.1 53-2.5 24-1.3 17-1.5 1951-75.1 2061-79.3 PtsAvg. 425-17.0 368-15.3 268-10.7 252-10.1 154-6.2 92-4.2	RECORD: 14 Player Fedor Swain Long Davis Ashworth Coogle Edney Smith Others FSU Opponents 1961-E RECORD: 15 Player Fedor Swain Long Ricketts Ashworth Davis Reeves Ek Dale	4-10 G 24 24 22 24 23 22 18 10 — 24 24 24 21 22 21 23 22 17 16 12	FGM-FGA 185-365 168-313 83-179 44-117 45-137 36-80 21-57 15-34 75-185 672-1467 629-1501 HOME: 8- FGM-FGA 186-356 157-274 128-260 62-112 44-109 39-95 31-57 22-41 21-46	Pct507 .537 .464 .328 .450 .368 .441 .458 .419 .522 .573 .492 .554 .404 .411 .544 .537 .457	FTM-FTA 86-107 82-124 27-48 78-102 31-43 41-64 34-56 8-12 55-78 442-634 411-629 AWAY: 7-6 FTM-FTA 98-125 62-91 53-74 47-72 28-40 25-39 20-35 7-12 8-10	Pct804 .661 .563 .705 .653 .700 .641 .571 .583 .800	RebAv 336-14 188-7.6 81-3.7 68-2.8 57-2.5 64-2.9 28-1.6 18-1.8 78 1054-43 1023-42 EUTRAL: 0- RebAv 233-10. 171-7.4 95-4.1 62-2.9 54-1.2 49-2.2 46-2.7 22-1.4 11-0.9	g. PF 70 6 69 60 60 53 53 45 22 17 62 9 451 66 467 0 9 PF 1 53 8 69 32 45 45 45 11 11 25	456-19.0 418-17.4 193-8.8 166-6.9 121-5.3 113-5.1 76-4.2 38-3.8 205-— 1786-74.4 1669-69.5 PtsAvg. 470-20.4 376-16.3 309-13.4 171-8.1 116-5.0 103-4.7 82-4.8 51-3.2 50-4.2
RECORD: 9- Player Durham Waits Strom Garcia Williams Ward Gregory Twomey Westhafer Williams, J Casteel FSU Opponents 1957-E RECORD: 9- Player Deckel Durham Liteky Strom Boltz Garcia Savage	57 -17 G 26 25 26 24 24 18 11 26 26 58 -16 G 25 24 25 25 25 25 25 25 25 25 25 25 25 25 25	HOME: 5 FGM-FGA 117-438 131-336 90-175 74-239 67-175 57-153 51-137 25-92 17-42 9-36 6-28 704-1862 763-1981 HOME: 8 FGM-F 163-45 122-37 96-29 101-23 101-23 101-23 101-23 101-23 101-23 101-23 101-23 101-23	Pct. 404 389 514 380 373 372 272 405 2214 380 396 396 396	AWAY: 3-1 FTM-FTA 155-213 101-126 62-95 77-99 43-78 15-30 18-33 42-62 19-33 6-11 5-19 543-799 545-805 AWAY: 0-1 Pct. FT .357 9 .324 12 .327 .7 .423 .8 .351 .3 .288 .2 .227	1 N Pct. .728 .802 .640 .777 .551 .500 .545 .677 .576 .545 .263 .679 .677 2 N M-FTA 9-134 24-154 6-97 60-64 32-58 8:8-41 15-32	EUTRAL: 1-1 RebAvg. 116-4.5 118-4.7 237-9.1 50-2.0 234-9.0 76-3.2 81-3.4 70-3.9 44-2.1 12-0.7 53-4.8 1091-42.0 1446-55.6 EUTRAL: 1-1 Pct. 739 805 .784 .781 2 5552 3 683 469	PF 53 75 74 48 62 35 64 29 19 10 27 496 482 202-8.1 95-4.0 120-4.8 8:52-10.1 203-12.1 43-2.0 46-1.9	PtsAvg. 509-19.6 363-14.5 242-9.3 225-9.0 177-6.8 129-5.4 120-5.0 92-5.1 53-2.5 24-1.3 17-1.5 1951-75.1 2061-79.3 PtsAvg. 425-17.0 368-15.3 268-10.7 252-10.1 154-6.2 92-4.2 65-2.7	RECORD: 14 Player Fedor Swain Long Davis Ashworth Coogle Edney Smith Others FSU Opponents 1961-E RECORD: 15 Player Fedor Swain Long Ricketts Ashworth Davis Reeves Ek Dale Coogle	4-10 G 24 24 22 24 23 22 18 10 — 24 24 24 24 22 24 24 24 24 24 24 24 24	FGM-FGA 185-365 168-313 83-179 44-117 45-137 36-80 21-57 15-34 75-185 672-1467 629-1501 HOME: 8-FGM-FGA 186-356 157-274 128-260 62-112 44-109 39-95 31-57 22-41 21-46 11-22	Pct507 .537 .464 .328 .450 .368 .441 .405 .458 .419 .522 .573 .492 .554 .404 .411 .544 .537 .500	FTM-FTA 86-107 82-124 27-48 78-102 31-43 41-64 34-56 8-12 55-78 442-634 411-629 AWAY: 7-6 FTM-FTA 98-125 62-91 53-74 47-72 28-40 25-39 20-35 7-12 8-10 12-23	Pct804 .661 .563 .705 .653 .700 .641 .571 .583 .800 .522	RebAvi 336-14 188-7.6 81-3.7 68-2.8 57-2.5 64-2.9 28-1.6 18-1.8 781054-43 1023-42 EUTRAL: 0-RebAvi 233-10. 171-7.4 95-4.1 62-2.9 54-1.2 49-2.2 46-2.7 22-1.4 11-0.9 13-1.1	g. PF 70 6 69 60 60 53 53 45 22 17 62 6 451 66 467	456-19.0 418-17.4 193-8.8 166-6.9 121-5.3 113-5.1 76-4.2 38-3.8 205-— 1786-74.4 1669-69.5 PtsAvg. 470-20.4 376-16.3 309-13.4 171-8.1 116-5.0 103-4.7 82-4.8 51-3.2 50-4.2 34-2.8
RECORD: 9- Player Durham Waits Strom Garcia Williams Ward Gregory Twomey Westhafer Williams, J Casteel FSU Opponents 1957-5 RECORD: 9- Player Deckel Durham Liteky Strom Boltz Garcia	57 -17 G 26 25 26 25 26 24 24 18 11 26 26 58 -16 G G 25 24 25 25 25 25 25 25 25 25	HOME: 5 FGM-FGA 117-438 131-336 90-175 74-239 67-175 57-153 51-137 25-92 17-42 9-36 6-28 704-1862 763-1981 HOME: 8 FGM-F(163-45 122-37 96-29 101-23 61-17 32-11 25-11 8-8-31	Pct404 .389 .373 .372 .272 .405 .250 .214 .396 .396	AWAY: 3-1 FTM-FTA 155-213 101-126 62-95 77-99 43-78 15-30 18-33 42-62 19-33 6-11 5-19 543-799 545-805 AWAY: 0-1 Pct. FT 357 9 324 123 327 423 3351 324 327 423 3351 328 227 258	1 N Pct. .728 .802 .640 .777 .551 .500 .545 .677 .576 .545 .263 .679 .677 2 N M-FTA 9-134 24-154 76-97 132-58 18-41	EUTRAL: 1-1 RebAvg. 116-4.5 118-4.7 237-9.1 50-2.0 234-9.0 76-3.2 81-3.4 70-3.9 44-2.1 12-0.7 53-4.8 1091-42.0 1446-55.6 EUTRAL: 1-1 Pct. R 7.739 805 784 781 2 552 683 469 538	PF 53 75 74 48 62 35 64 29 19 10 27 496 482 8ebAvg 202-8.1 95-4.0 120-4.8 1903-12.1 43-2.0	PtsAvg. 509-19.6 363-14.5 242-9.3 225-9.0 177-6.8 129-5.4 120-5.0 92-5.1 53-2.5 24-1.3 17-1.5 1951-75.1 2061-79.3 PtsAvg. 425-17.0 368-15.3 268-10.7 252-10.1 154-6.2 92-4.2	RECORD: 14 Player Fedor Swain Long Davis Ashworth Coogle Edney Smith Others FSU Opponents 1961-E RECORD: 15 Player Fedor Swain Long Ricketts Ashworth Davis Reeves Ek Dale	4-10 G 24 24 22 24 23 22 18 10 — 24 24 24 21 22 21 23 22 17 16 12	FGM-FGA 185-365 168-313 83-179 44-117 45-137 36-80 21-57 15-34 75-185 672-1467 629-1501 HOME: 8- FGM-FGA 186-356 157-274 128-260 62-112 44-109 39-95 31-57 22-41 21-46	Pct507 .537 .464 .328 .450 .368 .441 .458 .419 .522 .573 .492 .554 .404 .411 .544 .537 .457	FTM-FTA 86-107 82-124 27-48 78-102 31-43 41-64 34-56 8-12 55-78 442-634 411-629 AWAY: 7-6 FTM-FTA 98-125 62-91 53-74 47-72 28-40 25-39 20-35 7-12 8-10	Pct804 .661 .563 .705 .653 .700 .641 .571 .583 .800	RebAv 336-14 188-7.6 81-3.7 68-2.8 57-2.5 64-2.9 28-1.6 18-1.8 78 1054-43 1023-42 EUTRAL: 0- RebAv 233-10. 171-7.4 95-4.1 62-2.9 54-1.2 49-2.2 46-2.7 22-1.4 11-0.9	g. PF 70 6 69 6 69 6 53 53 45 22 7 62 9 451 6 467 0 U 9 PF 1 53 6 63 69 32 45 45 16 11 25 15	456-19.0 418-17.4 193-8.8 166-6.9 121-5.3 113-5.1 76-4.2 38-3.8 205-— 1786-74.4 1669-69.5 PtsAvg. 470-20.4 376-16.3 309-13.4 171-8.1 116-5.0 103-4.7 82-4.8 51-3.2 50-4.2
RECORD: 9- Player Durham Waits Strom Garcia Williams Ward Gregory Twomey Westhafer Williams, J Casteel FSU Opponents 1957-E RECORD: 9- Player Deckel Durham Liteky Strom Boltz Garcia Savage Westhafer	57 -17 G 26 25 26 25 26 24 14 24 18 21 18 26 26 58 -16 G 25 24 25 25 25 25 25 25 24 14	HOME: 5 FGM-FGA 117-438 131-336 90-175 74-239 67-175 57-153 51-137 25-92 17-42 9-36 6-28 704-1862 763-1981 HOME: 8 FGM-F 163-48 1122-37 96-29 101-23 6-117 2-11 18-3-31 6-23	Pct404 .389 .373 .372 .272 .405 .250 .214 .380 .396 .396	AWAY: 3-1 FTM-FTA 155-213 101-126 62-95 77-99 43-78 15-30 18-33 42-62 19-33 6-11 5-19 543-799 545-805 AWAY: 0-1 Pct. FT .357 9 .324 12 .327 .423 .531 .288 .261	1 N Pct. 728 .802 .640 .777 .551 .500 .545 .677 .576 .545 .263 .679 .677 2 N M-FTA 9-134 24-154 6-97 50-64 52-58 8-41 15-32 7-13	EUTRAL: 1-1 RebAvg. 116-4.5 118-4.7 237-9.1 50-2.0 234-9.0 76-3.2 81-3.4 70-3.9 44-2.1 12-0.7 53-4.8 1091-42.0 1446-55.6 EUTRAL: 1-1 Pct. R 7.739 805 784 781 2 552 683 469 538	PF 53 75 74 48 62 35 64 29 19 10 27 496 482 8ebAvg 202-8.1 95-4.0 120-4.8 252-10.1 103-12.1 43-2.0 44-1.9 22-1.6	PtsAvg. 509-19.6 363-14.5 242-9.3 225-9.0 177-6.8 129-5.4 120-5.0 92-5.1 53-2.5 24-1.3 17-1.5 1951-75.1 2061-79.3 PtsAvg. 425-17.0 368-15.3 268-10.7 252-10.1 154-6.2 92-4.2 65-2.7 23-1.6	RECORD: 14 Player Fedor Swain Long Davis Ashworth Coogle Edney Smith Others FSU Opponents 1961-E RECORD: 15 Player Fedor Swain Long Ricketts Ashworth Davis Reeves Ek Dale Coogle Edney	4-10 G 24 24 22 24 23 22 18 10 - 24 24 23 22 17 16 12 19	FGM-FGA 185-365 168-313 83-179 44-117 45-137 36-80 21-57 15-34 75-185 672-1467 629-1501 HOME:8- FGM-FGA 186-356 157-274 128-260 62-112 44-109 39-95 31-57 22-41 21-46 11-22 8-14	Pct507 .537 .464 .376 .328 .450 .368 .419 .522 .573 .492 .554 .411 .544 .537 .457 .500 .571	FTM-FTA 86-107 82-124 27-48 78-102 31-43 41-64 34-56 8-12 55-78 442-634 411-629 AWAY: 7-6 FTM-FTA 98-125 62-91 53-74 47-72 28-40 25-39 20-35 7-12 8-10 12-23 3-4	Pct. 804 .661 .563 .721 .641 .607 .667 .705 .697 .653 .714 .681 .716 .653 .706 .641 .571 .583 .800 .522 .750	RebAv 336-14 188-7.8 81-3.7 68-2.8 57-2.5 64-2.9 28-1.6 18-1.8 78-— 1054-43 1023-42 EUTRAL: 0- RebAv 233-10. 171-7.4 95-4.1 62-2.9 54-1.2 49-2.2 46-2.7 22-1.4 11-0.9 13-1.1 8-0.9	g. PF 70 8 69 8 69 8 45 16 22 17 62 9 451 6 467 0 PF 1 53 8 63 8 69 32 45 16 11 25 16 11 25 9 0 383	456-19.0 418-17.4 193-8.8 166-6.9 121-5.3 113-5.1 76-4.2 38-3.8 205-— 1786-74.4 1669-69.5 PtsAvg. 470-20.4 376-16.3 309-13.4 171-8.1 116-5.0 103-4.7 82-4.8 51-3.2 50-4.2 34-2.8 19-2.1
RECORD: 9- Player Durham Waits Strom Garcia Williams Ward Gregory Twomey Westhafer Williams, J Casteel FSU Opponents 1957-E RECORD: 9- Player Deckel Durham Liteky Strom Boltz Garcia Savage Westhafer Casteel	57 -17 G 26 25 26 24 24 18 21 18 26 26 26 25 25 26 24 24 14 25 25 25 25 25 22 24 14 18	HOME: 5 FGM-FGA 117-438 131-336 90-175 74-239 67-175 57-153 51-137 25-92 17-42 9-36 6-28 704-1862 763-1981 HOME: 8 FGM-F6 6 163-45 4 122-37 6 96-29 101-23 6 110-23 6 110-23 6 61-17 2 32-11 8 8-31 8 6-23 5-32	Pct404 .389 .373 .372 .272 .405 .250 .214 .380 .396 .396	AWAY: 3-1 FTM-FTA 155-213 101-126 62-95 77-99 43-78 15-30 18-33 42-62 19-33 6-11 5-19 543-799 545-805 AWAY: 0-1 Pct. FT .357 9 .324 12 .327 .423 .531 .288 .261	1 N Pct. .728 .802 .640 .777 .551 .500 .545 .677 .576 .545 .263 .679 .677 2 N M-FTA 9-134 24-154 69-134 24-154 50-64 32-58 88-41 15-32 7-13	EUTRAL: 1-1 RebAvg. 116-4.5 118-4.7 237-9.1 50-2.0 234-9.0 76-3.2 81-3.4 70-3.9 44-2.1 12-0.7 53-4.8 1091-42.0 1446-55.6 EUTRAL: 1-1 Pct. 739 805 784 781 2 552 683 469 538 471	PF 53 75 74 48 62 35 64 29 19 10 27 496 482 8ebAvg 202-8.1 92-4.8 252-10.1 303-12.1 43-2.0 46-1.9 22-1.6 41-2.3	PtsAvg. 509-19.6 363-14.5 242-9.3 225-9.0 177-6.8 129-5.4 120-5.0 92-5.1 53-2.5 24-1.3 17-1.5 1951-75.1 2061-79.3 PtsAvg. 425-17.0 368-15.3 268-10.7 252-10.1 154-6.2 92-4.2 65-2.7 23-1.6 20-1.1	RECORD: 14 Player Fedor Swain Long Davis Ashworth Coogle Edney Smith Others FSU Opponents 1961-E RECORD: 15 Player Fedor Swain Long Ricketts Ashworth Davis Reeves Ek Dale Coogle Edney FSU	4-10 G 24 24 22 24 23 22 18 10 - 24 24 23 22 17 16 12 19 23	FGM-FGA 185-365 168-313 83-179 44-117 45-137 36-80 21-57 15-34 75-185 672-1467 629-1501 HOME: 8-FGM-FGA 186-356 157-274 128-260 62-112 44-109 39-95 31-57 22-41 21-46 11-22 8-14 709-1,386	Pct507 .537 .464 .450 .328 .450 .368 .4411 .522 .573 .492 .554 .404 .537 .457 .500 .571 .512	FTM-FTA 86-107 82-124 27-48 78-102 31-43 41-64 34-56 8-12 55-78 442-634 411-629 AWAY: 7-6 FTM-FTA 98-125 62-91 53-74 47-72 28-40 25-39 20-35 7-12 8-10 12-23 3-4 363-525	Pct. 804 .661 .563 .705 .697 .653 .716 .653 .706 .653 .706 .653 .706 .653 .706 .653 .706 .653 .706 .653 .706 .653 .706 .653 .706 .653 .706 .653 .706 .654 .571 .583 .800 .522 .750 .691	RebAv. 336-14 188-7.6 81-3.7 68-2.8 57-2.5 64-2.9 28-1.6 18-1.8 78-— 1054-43 1023-42 EUTRAL: 0-RebAv. 233-10. 171-7.4 95-4.1 62-2.9 54-1.2 49-2.2 46-2.7 22-1.4 11-0.9 13-1.1 8-0.9 897-39.1	g. PF 70 8 69 8 69 8 45 16 22 17 62 9 451 6 467 0 PF 1 53 8 63 8 69 32 45 16 11 25 16 11 25 9 0 383	456-19.0 418-17.4 193-8.8 166-6.9 121-5.3 113-5.1 76-4.2 38-3.8 205 1786-74.4 1669-69.5 PtsAvg. 470-20.4 376-16.3 309-13.4 171-8.1 116-5.0 103-4.7 82-4.8 51-3.2 50-4.2 34-2.8 19-2.1 1,781-77.4
RECORD: 9- Player Durham Waits Strom Garcia Williams Ward Gregory Twomey Westhafer Williams, J Casteel FSU Opponents 1957-E RECORD: 9- Player Deckel Durham Liteky Strom Boltz Garcia Savage Westhafer Casteel Williams	57 -17 G 26 25 26 24 24 18 11 26 26 25 22 24 14 18 15 15 25 25 25 22 24 14 18 15 15	HOME: 5 FGM-FGA 117-438 131-336 90-175 74-239 67-175 57-153 51-137 25-92 17-42 9-36 6-28 704-1862 763-1981 HOME: 8 FGM-F6 6 163-45 6 122-37 96-29 101-23 6 61-17 2 32-11 8 8-31 8 6-23 5 5-32 2-3	Pct404 .389 .373 .372 .272 .405 .250 .214 .380 .396	AWAY: 3-1 FTM-FTA 155-213 101-126 62-95 77-99 43-78 15-30 18-33 42-62 19-33 6-11 5-19 543-799 545-805 AWAY: 0-1 Pct. 357 9 324 12 357 324 23 351 288 227 423 351 258 261 156	1 N Pct728 .802 .6440 .777 .551 .500 .545 .263 .679 .677 .676 .545 .263 .679 .677 .576 .545 .263 .679 .677 .576 .545 .263 .679 .677 .576 .545 .263 .679 .677 .576 .545 .263 .679 .677 .576 .545 .263 .679 .677 .576 .697 .697 .697 .697 .697 .697 .697 .6	EUTRAL: 1-1 RebAvg. 116-4.5 118-4.7 237-9.1 50-2.0 234-9.0 76-3.2 81-3.4 70-3.9 44-2.1 12-0.7 53-4.8 1091-42.0 1446-55.6 EUTRAL: 1-1 Pct. R .739 .805 .784 .781 .2 .552 .683 .469 .538 .471 .600	PF 53 75 74 48 62 35 64 29 19 10 27 496 482 852-10.1 603-12.1 43-2.0 46-1.9 22-1.6 41-2.3 9-0.6	PtsAvg. 509-19.6 363-14.5 242-9.3 225-9.0 177-6.8 129-5.4 120-5.0 92-5.1 53-2.5 24-1.3 17-1.5 1951-75.1 2061-79.3 PtsAvg. 425-17.0 368-15.3 268-10.7 252-10.1 154-6.2 92-4.2 65-2.7 23-1.6 20-1.1 16-1.1	RECORD: 14 Player Fedor Swain Long Davis Ashworth Coogle Edney Smith Others FSU Opponents 1961-E RECORD: 15 Player Fedor Swain Long Ricketts Ashworth Davis Reeves Ek Dale Coogle Edney FSU	4-10 G 24 24 22 24 23 22 18 10 - 24 24 23 22 17 16 12 19 23	FGM-FGA 185-365 168-313 83-179 44-117 45-137 36-80 21-57 15-34 75-185 672-1467 629-1501 HOME: 8-FGM-FGA 186-356 157-274 128-260 62-112 44-109 39-95 31-57 22-41 21-46 11-22 8-14 709-1,386	Pct507 .537 .464 .450 .328 .450 .368 .4411 .544 .537 .454 .455 .458 .459 .554 .404 .537 .550 .551 .551	FTM-FTA 86-107 82-124 27-48 78-102 31-43 41-64 34-56 8-12 55-78 442-634 411-629 AWAY: 7-6 FTM-FTA 98-125 62-91 53-74 47-72 28-40 25-39 20-35 7-12 8-10 12-23 3-4 363-525	Pct. 804 .661 .563 .705 .697 .653 .716 .653 .706 .653 .706 .653 .706 .653 .706 .653 .706 .653 .706 .653 .706 .653 .706 .653 .706 .653 .706 .653 .706 .654 .571 .583 .800 .522 .750 .691	RebAv. 336-14 188-7.6 81-3.7 68-2.8 57-2.5 64-2.9 28-1.6 18-1.8 78-— 1054-43 1023-42 EUTRAL: 0-RebAv. 233-10. 171-7.4 95-4.1 62-2.9 54-1.2 49-2.2 46-2.7 22-1.4 11-0.9 13-1.1 8-0.9 897-39.1	g. PF 70 8 69 8 69 8 45 16 22 17 62 9 451 6 467 0 PF 1 53 8 63 8 69 32 45 16 11 25 16 11 25 9 0 383	456-19.0 418-17.4 193-8.8 166-6.9 121-5.3 113-5.1 76-4.2 38-3.8 205 1786-74.4 1669-69.5 PtsAvg. 470-20.4 376-16.3 309-13.4 171-8.1 116-5.0 103-4.7 82-4.8 51-3.2 50-4.2 34-2.8 19-2.1 1,781-77.4
RECORD: 9- Player Durham Waits Strom Garcia Williams Ward Gregory Twomey Westhafer Williams, J Casteel FSU Opponents 1957-E RECORD: 9- Player Deckel Durham Liteky Strom Boltz Garcia Savage Westhafer Casteel Williams Woodward Rodgers Gregory	57 -17 G 26 25 26 25 26 24 18 21 18 21 26 26 26 25 25 26 24 14 18 15 3 3 1 1 1 1	HOME: 5 FGM-FGA 117-438 131-336 90-175 74-239 67-175 57-153 51-137 25-92 17-42 9-36 6-28 704-1862 763-1981 HOME: 8 FGM-F 163-48 122-37 96-29 101-23 6-117 32-11 125-11 13 25-11 14 25-11 15 8-31 16 6-23 16 0-0 10 0-0	Pct404 .389 .373 .372 .272 .405 .250 .214 .380 .396	AWAY: 3-1 FTM-FTA 155-213 101-126 62-95 77-99 43-78 15-30 18-33 42-62 19-33 6-11 5-19 543-799 545-805 AWAY: 0-1 Pct. FT 3:24 12:327 423 351 324 12:288 227 258 261 156 6667 .000 .000	1 N Pct. 728 .802 .640 .777 .551 .500 .545 .677 .576 .545 .263 .679 .677 2 N M-FTA 9-134 24-154 6-97 50-64 12-58 8-17 15-32 7-13 8-17 6-10 2-3 0-0 0-0	EUTRAL: 1-1 RebAvg. 116-4.5 118-4.7 237-9.1 50-2.0 234-9.0 76-3.2 81-3.4 70-3.9 44-2.1 12-0.7 53-4.8 1091-42.0 1446-55.6 EUTRAL: 1-1 Pct. 739 .805 .784 .781 .2552 .683 .469 .538 .471 .600 .667	PF 53 75 74 48 62 35 64 29 19 10 27 496 482 202-8.1 95-4.0 120-4.8 152-10.1 103-12.1 43-2.0 46-1.9 22-1.6 3-1.0	PtsAvg. 509-19.6 363-14.5 242-9.3 225-9.0 177-6.8 129-5.4 120-5.0 92-5.1 53-2.5 24-1.3 17-1.5 1951-75.1 2061-79.3 PtsAvg. 425-17.0 368-15.3 268-10.7 252-10.1 154-6.2 92-4.2 65-2.7 23-1.6 20-1.1 16-1.1 6-2.0	RECORD: 14 Player Fedor Swain Long Davis Ashworth Coogle Edney Smith Others FSU Opponents 1961-E RECORD: 15 Player Fedor Swain Long Ricketts Ashworth Davis Reeves Ek Dale Coogle Edney FSU	4-10 G 24 24 22 24 23 22 18 10 - 24 24 23 22 17 16 12 19 23	FGM-FGA 185-365 168-313 83-179 44-117 45-137 36-80 21-57 15-34 75-185 672-1467 629-1501 HOME: 8-FGM-FGA 186-356 157-274 128-260 62-112 44-109 39-95 31-57 22-41 21-46 11-22 8-14 709-1,386	Pct507 .537 .464 .450 .328 .450 .368 .4411 .544 .537 .454 .455 .458 .459 .554 .404 .537 .550 .551 .551	FTM-FTA 86-107 82-124 27-48 78-102 31-43 41-64 34-56 8-12 55-78 442-634 411-629 AWAY: 7-6 FTM-FTA 98-125 62-91 53-74 47-72 28-40 25-39 20-35 7-12 8-10 12-23 3-4 363-525	Pct. 804 .661 .563 .705 .697 .653 .716 .653 .706 .653 .706 .653 .706 .653 .706 .653 .706 .653 .706 .653 .706 .653 .706 .653 .706 .653 .706 .653 .706 .654 .571 .583 .800 .522 .750 .691	RebAv. 336-14 188-7.6 81-3.7 68-2.8 57-2.5 64-2.9 28-1.6 18-1.8 78-— 1054-43 1023-42 EUTRAL: 0-RebAv. 233-10. 171-7.4 95-4.1 62-2.9 54-1.2 49-2.2 46-2.7 22-1.4 11-0.9 13-1.1 8-0.9 897-39.1	g. PF 70 8 69 8 69 8 45 16 22 17 62 9 451 6 467 0 PF 1 53 8 63 8 69 32 45 16 11 25 16 11 25 9 0 383	456-19.0 418-17.4 193-8.8 166-6.9 121-5.3 113-5.1 76-4.2 38-3.8 205 1786-74.4 1669-69.5 PtsAvg. 470-20.4 376-16.3 309-13.4 171-8.1 116-5.0 103-4.7 82-4.8 51-3.2 50-4.2 34-2.8 19-2.1 1,781-77.4
RECORD: 9- Player Durham Waits Strom Garcia Williams Ward Gregory Twomey Westhafer Williams, J Casteel FSU Opponents 1957-5 RECORD: 9- Player Deckel Durham Liteky Strom Boltz Garcia Savage Westhafer Casteel Williams Woodward Rodgers	57 -17 G 26 25 26 24 24 18 11 26 26 25 25 25 25 25 25 25 25 25 25 25 25 25	HOME: 5 FGM-FGA 117-438 131-336 90-175 74-239 67-175 57-153 51-137 25-92 17-42 9-36 6-28 704-1862 763-1981 HOME: 8 FGM-F4 163-45 122-37 6-29 101-23 6-11 8-31 6-23 5-32 10-0 0-0 621-18	Pct404 .389 .514 .310 .383 .373 .372 .272 .405 .250 .214 .380 .396 .396 .396	AWAY: 3-1 FTM-FTA 155-213 101-126 62-95 77-99 43-78 15-30 18-33 42-62 19-33 6-11 5-19 543-799 545-805 AWAY: 0-1 Pct. FT 357 9 324 12 327 423 5 351 3 2288 2 227 423 5 661 1566 667 000 000 0335 44	1 N Pct	EUTRAL: 1-1 RebAvg. 116-4.5 118-4.7 237-9.1 50-2.0 234-9.0 76-3.2 81-3.4 70-3.9 44-2.1 12-0.7 53-4.8 1091-42.0 1446-55.6 EUTRAL: 1-1 Pct. R .739 .805 .784 .781 .2 .552 .683 .469 .538 .471 .600 .667 .000 .000 .717 12	PF 53 75 74 48 62 35 64 29 19 10 27 496 482 202-8.1 95-4.0 120-4.8 1252-10.1 43-2.0 46-1.9 22-1.6 41-2.3 9-0.6 3-1.0 0-0.0	PtsAvg. 509-19.6 363-14.5 242-9.3 225-9.0 177-6.8 129-5.4 120-5.0 92-5.1 53-2.5 24-1.3 17-1.5 1951-75.1 2061-79.3 PtsAvg. 425-17.0 368-15.3 268-10.7 252-10.1 154-6.2 92-4.2 65-2.7 23-1.6 20-1.1 16-1.1 6-2.0 0-0.0	RECORD: 14 Player Fedor Swain Long Davis Ashworth Coogle Edney Smith Others FSU Opponents 1961-E RECORD: 15 Player Fedor Swain Long Ricketts Ashworth Davis Reeves Ek Dale Coogle Edney FSU	4-10 G 24 24 22 24 23 22 18 10 - 24 24 23 22 17 16 12 19 23	FGM-FGA 185-365 168-313 83-179 44-117 45-137 36-80 21-57 15-34 75-185 672-1467 629-1501 HOME: 8-FGM-FGA 186-356 157-274 128-260 62-112 44-109 39-95 31-57 22-41 21-46 11-22 8-14 709-1,386	Pct507 .537 .464 .450 .328 .450 .368 .4411 .544 .537 .454 .455 .458 .459 .554 .404 .537 .550 .551 .551	FTM-FTA 86-107 82-124 27-48 78-102 31-43 41-64 34-56 8-12 55-78 442-634 411-629 AWAY: 7-6 FTM-FTA 98-125 62-91 53-74 47-72 28-40 25-39 20-35 7-12 8-10 12-23 3-4 363-525	Pct. 804 .661 .563 .705 .697 .653 .716 .653 .706 .653 .706 .653 .706 .653 .706 .653 .706 .653 .706 .653 .706 .653 .706 .653 .706 .653 .706 .653 .706 .654 .571 .583 .800 .522 .750 .691	RebAv. 336-14 188-7.6 81-3.7 68-2.8 57-2.5 64-2.9 28-1.6 18-1.8 78-— 1054-43 1023-42 EUTRAL: 0-RebAv. 233-10. 171-7.4 95-4.1 62-2.9 54-1.2 49-2.2 46-2.7 22-1.4 11-0.9 13-1.1 8-0.9 897-39.1	g. PF 70 8 69 8 69 8 45 16 22 17 62 9 451 6 467 0 PF 1 53 8 63 8 69 32 45 16 11 25 16 11 25 9 0 383	456-19.0 418-17.4 193-8.8 166-6.9 121-5.3 113-5.1 76-4.2 38-3.8 205 1786-74.4 1669-69.5 PtsAvg. 470-20.4 376-16.3 309-13.4 171-8.1 116-5.0 103-4.7 82-4.8 51-3.2 50-4.2 34-2.8 19-2.1 1,781-77.4

				44	47			100				PART	40				
1962-6	3								1966-	67							
RECORD: 15	-10	HOME: 8	-3	AWAY: 4-7	NE	UTRAL: 3-0			RECORD: 1	1-15	HOME: 7	-3	AWAY: 4-12	2 N	NEUTRAL: 0-0		
Player	G	FGM-FGA	Pct.	FTM-FTA	Pct.	RebAvg.	PF	PtsAvg.	Player	G	FGM-FGA	Pct.	FTM-FTA	Pct.	RebAvg.	PF	PtsAvg
.ong	24	159-3511	.511	77-109	.706	123-5.1	70	395-16.5	Glenn	25	177-376	.471	36-45	.800		50	390-15.
Shirley	25	118-235	.502	45-60	.750	199-7.9	67	281-11.2	Hogan	26	143-292	.490	85-115	.739		59	372-14.
ogers	25	106-226	.469	57-85	.671	114-4.6	62	269-10.8	Morrison	26	117-303	.386	62-81	.765		80	296-11.
eeves	24	70-130	.538	48-87	.552	115-4.8	32	188-7.8	Stewart	26	102-229	.445	73-113	.646		98	277-10
	25	78-130 78-192	.406	20-36	.556	126-5.1	78	176-7.1	Danford	26	92-182	.505	51-84	.607	197-7.6	103	235-9.
luge							70 69		1								
ale	24	57-135	.422	17-28	.607	53-2.2		131-5.5	Doyle	24	45-91	.495	41-66	.621	83-3.5	59	131-5.
onzalez	17	30-67	.448	21-41	.512	48-2.8	27	81-4.8	Ross	25	23-62	.371	33-44	.750		45	79-3.2
k	20	27-65	.415	13-23	.565	48-2.4	23	67-3.4	Murphy	24	15-44	.341	19-30	.633		34	49-2.0
Rickettes	6	18-37	.486	20-26	.769	18-3.0	16	56-9.3	Summers	7	3-5	.600	0-1	.000		1	6-0.86
Vinter	13	18-50	.360	7-9	.778	8-0.6	14	43-3.3	Campbell	3	0-6	.000	0-0	.000		2	0-0.0
ovell	21	19-51	.373	4-9	.444	33-1.6	22	42-2.0	Others	5	4-8	.500	2-2	1.000	7-1.4	4	10-2.0
oogle	2	6-12	.500	0-1	.000	5-2.5	5	12-6.0	FSU	26	721-1596	.452	402-581	.672	1037-39.9	533	1844-7
Siswold	7	1-2	.500	1-4	.250	3-0.4	5	3-0.4	Opponents	26	725-1634	.444	486-702	.692	1200-50.0	455	1936-7
SU	25	707-1513	.467	330-517	.638	1047-41.9	448	1744-69.8									
pponents	25	599-1434	.418	482-678	.717	977-39.1	421	1680-67.2	1967-	58							
									RECORD: 1	9-8	HOME: 1	2-1	AWAY: 5-5		NEUTRAL: 2-2		
L963-6	2/1								Player	G	FGM-FGA	Pct.	FTM-FTA	Pct.	RebAvg.	PF	PtsAv
1309-0	7								1 -	27	206-383	.538	96-131	.733		103	508-18
RECORD: 11-		HOME: 9		AWAY: 1-12		UTRAL: 1-1			Cowens	27	168-348	.483	91-110	.133	60-2.2	64	427-15
Player	G	FGM-FGA	Pct.	FTM-FTA	Pct.	RebAvg.	PF	PtsAvg.	Hogan								
Schull	25	128-257	.499	67-96	.698	179-7.2	66	323-12.9	Gies	27	128-231	.555	86-108	.796		54	342-12
Rogers	25	132-281	.469	54-81	.667	137-5.5	76	318-12.7	Stewart	27	103-223	.462	60-82	.732		88	266-9.
Shirley	25	113-259	.436	59-68	.868	155-6.2	63	285-11.4	Danford	27	96-189	.508	48-80	.600		86	240-8
Gonzalez	25	78-166	.469	59-73	.808	81-3.2	42	215-8.6	Klay	27	99-220	.450	24-34	.706		44	222-8
eacock	23	79-159	.496	39-51	.765	44-1.9	53	197-8.6	Cable	26	62-126	.492	42-50	.840		36	166-6
ovell	21	69-133	.518	27-40	.675	57-2.7	31	165-7.9	Depathy	27	53-123	.431	24-40	.600		27	130-4
luge	25	51-135	.377	21-30	.700	98-3.9	84	123-4.9	Ross	23	22-66	.333	34-56	.607	74-3.2	40	78-3.
.eakley	21	30-94	.319	28-36	.778	30-1.4	16	88-4.2	Reynolds	15	13-36	.361	16-26	.615		11	42-2.
eakiey Ek	21	21-52	.404	20-30 9-15	.600	199	13	51-2.4	Doyle	17	5-13	.385	5-5	1.000	24-1.4	7	15-0.
									Barrow	3	1-2	.500	0-0	.000	0-0	1	2-0.6
Phillips	14	12-23	.522	18-34	.529	39-2.8	13	42-3.0	FSU	27	956-1960	.490	526-722	.730		561	2438-9
Vallace	7	7-10	.700	2-4	.500	10-1.4	8	16-2.3	Opponents	27	793-1911	.415	532-736	.723		534	2118-78
Hinton	3	0-0	.000	1-1	1.000	27	3	13	- opposition							•••	
Others	_	4-14	.286	3-3	1.000	3- —	3	11- —									
FSU	25	724-1583	.457	387-532	.727	975-39.0	471	1835-73.4	1968-	69							
Opponents	25	686-1561	.439	466-637	.730	1074-42.9	447	1838-73.4	RECORD: 1	8-8	HOME: 1	0-3	AWAY: 6-5		NEUTRAL: 2-0		
									Player	G	FGM-FGA	Pct.	FTM-FTA	Pct.		PF AT	PtsA
1964-E	3 5								Cowens	25	202-384	.526	104-164	.634	437-17.5	76 71	
RECORD: 16		HOME: 9	4	AWAY: 4-5	NIT	UTRAL: 3-4			Young	26	157-336	.467	76-102	.745	115-4.5	75 155	
							DE	D4- 4	Hogan	26	155-335	.463	56-80	.700	55-2.1	64 78	
Player	G	FGM-FGA	Pct.	FTM-FTA	Pct.	RebAvg.	PF	PtsAvg.	Klay	25	94-198	.475	27-36	.750	93-3.7	50 24	
Shirley	23	146-300	.486	57-70	.814	168-7.3	72	349-15.2	1 '								
Schull	26	120-263	.456	85-128	.663	273-10.5	71	325-12.5	Williams	26	83-191	.435	37-71	.521	249-9.6	76 23	
Malmen	26	132-314	.420	58-69	.841	122-4.7	78	322-12.4	Gies	26	80-129	.620	40-62	.645	128-4.9	55 21	
.ovell	25	88-172	.511	44-67	.657	74-2.9	53	220-8.8	Cable	26	48-114	.421	29-40	.725	15-0.6	17 20	
Gonzalez	25	62-170	.364	75-103	.728	68-2.7	50	199-7.9	Burt	23	46-124	.371	18-37	.486	81-3.5	44 18	
Peacock	26	68-150	.453	42-64	.656	59-2.3	77	178-6.8	Bush	19	41-88	.466	13-21	.619	39-2.0	20 17	
.eakley	25	51-110	.463	25-29	.862	25-1.0	22	127-5.1	Reynolds	13	11-36	.306	2-4	.500	12-0.9	4 7	
airchild	18	13-36	.361	16-22	.727	37-2.1	36	42-2.3	Macomber	12	5-12	.417	2-5	.400	11-0.9	6 0	
Phillips	24	13-39	.333	10-21	.476	43-1.8	41	36-1.5	Macklin	7	3-15	.200	4-8	.500	7-1.0	3 2	
/Jurphy	17	2-17	.118	13-20	.650	17-1.0	18	17-1.0	Kimrey	4	0-3	.000	3-4	.750	1-0.3	0 0	3-0
Rogers	3	1-1	1.000	0-0	.000	0-0.0	0	27	FSU	26	925-1965	.471	412-633	.651	1336-51.4	494 436	2260-
Detmer	1	1-2	.500	0-0	.000	25	2	2-2.0	Opponents	26	774-1708	.453	498-688	.724		467 308	
SU	26	697-1574	.444	425-593	.716	1058-40.6	520	1819-69.9									
opponents	26	629-1444					490										
phoneuts	20	029-1444	.434	505-704	.717	1001-38.5	490	1763-67.8	1969-	70							
	_								RECORD: 2	3-3	HOME: 1	2-0	AWAY: 9-3	N	NEUTRAL: 2-0		
1965-6	i 6								Player	G	FGM-FGA	Pct.	FTM-FTA	Pct.		PF AT	PtsA
RECORD: 15		HOME: 1	3-1	AWAY: 1-8	NF	UTRAL: 1-2			Cowens	26	174-355	.490	115-169	.676	447-17.2	86 79	
	G	FGM-FGA	Pct.	FTM-FTA	Pct.	RebAvg.	PF	PtsAvg.	Williams	26	185-291	.636	69-113	.611	285-11.0	85 19	
Plaver	9	155-302	.514	164-237	.687	317-12.7	62-3	474-19.0	1								
	25	100-002		88-116					Young	26	151-340	.444	59-80	.738	92-3.5	79 127	
Schull	25	116 254			.759	57-2.3 131-5.2	65-4	320-12.8	Macklin	26	116-249	.466	51-57	.895	63-2.4	75 84	
Schull yttle	25	116-254	.457		750	131-52	74-3	303-12.1	Ellzy	26	98-209	.471	65-86	.747	135-5.2	43 24	
Schull yttle Peacock	25 25	122-257	.475	59-78	.756				Harris	26	70-181	.387					186-
Schull yttle Peacock Stewart	25 25 24	122-257 77-159	.475 .484	59-78 58-82	.716	65-2.7	90-9	212-8.8	1				46-54	.852	122-4.7	39 31	
Schull yttle Peacock Stewart Glenn	25 25 24 23	122-257 77-159 58-130	.475 .484 .446	59-78 58-82 16-20	.716 .800	65-2.7 58-2.5	29-0	132-5.5	Cable	24	39-84	.464	35-49	.714	26-1.1	28 12	113-
Schull yttle Peacock Stewart Glenn Malmen	25 25 24 23 13	122-257 77-159 58-130 44-104	.475 .484 .446 .423	59-78 58-82 16-20 9-17	.716 .800 .529	65-2.7 58-2.5 48-3.7	29-0 32-2	132-5.5 97-7.5	1	24 18							113-
Schull Jyttle Peacock Stewart Glenn Malmen	25 25 24 23	122-257 77-159 58-130	.475 .484 .446	59-78 58-82 16-20	.716 .800	65-2.7 58-2.5	29-0	132-5.5	Cable		39-84	.464	35-49	.714	26-1.1	28 12	113- 101-
Schull Lyttle Peacock Stewart Glenn Malmen Phillips	25 25 24 23 13	122-257 77-159 58-130 44-104	.475 .484 .446 .423	59-78 58-82 16-20 9-17	.716 .800 .529	65-2.7 58-2.5 48-3.7	29-0 32-2	132-5.5 97-7.5	Cable Garrett	18	39-84 36-79	.464 .456	35-49 29-37	.714 .784	26-1.1 59-3.3	28 12 26 5	113- 101- 101-
Schull Lyttle Peacock Stewart Glenn Malmen Phillips Murphy	25 25 24 23 13 18	122-257 77-159 58-130 44-104 29-66	.475 .484 .446 .423 .439	59-78 58-82 16-20 9-17 21-40	.716 .800 .529 .525	65-2.7 58-2.5 48-3.7 67-3.7	29-0 32-2 45-1	132-5.5 97-7.5 79-4.4	Cable Garrett Gies	18 25 19	39-84 36-79 37-68	.464 .456 .544 .440	35-49 29-37 27-36	.714 .784 .750 .615	26-1.1 59-3.3 83-3.3 25-1.3	28 12 26 5 30 12	113- 101- 101- 52-
Schull Lyttle Peacock Stewart Glenn Malmen Phillips Murphy Leakey	25 25 24 23 13 18 25	122-257 77-159 58-130 44-104 29-66 21-55	.475 .484 .446 .423 .439 .382	59-78 58-82 16-20 9-17 21-40 23-35	.716 .800 .529 .525 .657	65-2.7 58-2.5 48-3.7 67-3.7 42-1.7	29-0 32-2 45-1 39-2	132-5.5 97-7.5 79-4.4 65-2.6	Cable Garrett Gies Burt Glover	18 25	39-84 36-79 37-68 22-50 7-35	.464 .456 .544 .440 .200	35-49 29-37 27-36 8-13 3-10	.714 .784 .750 .615 .300	26-1.1 59-3.3 83-3.3 25-1.3 8-0.6	28 12 26 5 30 12 16 7 6 10	113- 101- 101- 52- 17-
Schull Lyttle Peacock Stewart Glenn Malmen Phillips Murphy Leakey	25 25 24 23 13 18 25 14	122-257 77-159 58-130 44-104 29-66 21-55 19-56 20-43	.475 .484 .446 .423 .439 .382 .339 .465	59-78 58-82 16-20 9-17 21-40 23-35 21-25 13-18	.716 .800 .529 .525 .657 .840	65-2.7 58-2.5 48-3.7 67-3.7 42-1.7 14-1.0 59-2.8	29-0 32-2 45-1 39-2 12-0 28-0	132-5.5 97-7.5 79-4.4 65-2.6 59-4.2 53-2.7	Cable Garrett Gies Burt Glover Macomber	18 25 19 13 9	39-84 36-79 37-68 22-50 7-35 4-8	.464 .456 .544 .440 .200 .500	35-49 29-37 27-36 8-13 3-10 0-1	.714 .784 .750 .615 .300	26-1.1 59-3.3 83-3.3 25-1.3 8-0.6 10-1.1	28 12 26 5 30 12 16 7 6 10 2 0	113- 101- 101- 52-2 17- 8-0
Schull Lyttle Peacock Stewart Glenn Malmen Phillips Murphy Leakey Biggs Danford	25 25 24 23 13 18 25 14 21	122-257 77-159 58-130 44-104 29-66 21-55 19-56 20-43 16-43	.475 .484 .446 .423 .439 .382 .339 .465 .372	59-78 58-82 16-20 9-17 21-40 23-35 21-25 13-18 13-19	.716 .800 .529 .525 .657 .840 .722 .684	65-2.7 58-2.5 48-3.7 67-3.7 42-1.7 14-1.0 59-2.8 54-3.2	29-0 32-2 45-1 39-2 12-0 28-0 24-0	132-5.5 97-7.5 79-4.4 65-2.6 59-4.2 53-2.7 45-2.4	Cable Garrett Gies Burt Glover Macomber Kimrey	18 25 19 13 9 2	39-84 36-79 37-68 22-50 7-35 4-8 0-1	.464 .456 .544 .440 .200 .500	35-49 29-37 27-36 8-13 3-10 0-1 0-0	.714 .784 .750 .615 .300 .000	26-1.1 59-3.3 83-3.3 25-1.3 8-0.6 10-1.1 4-2.0	28 12 26 5 30 12 16 7 6 10 2 0 2 1	113- 101- 101- 52-2 17- 8-0 0-0
Schull Jyttle Peacock Stewart Glenn Malmen Phillips Murphy Jeakey Biggs Danford Doyle	25 25 24 23 13 18 25 14 21 17	122-257 77-159 58-130 44-104 29-66 21-55 19-56 20-43 16-43 11-27	.475 .484 .446 .423 .439 .382 .339 .465 .372 .407	59-78 58-82 16-20 9-17 21-40 23-35 21-25 13-18 13-19 9-17	.716 .800 .529 .525 .657 .840 .722 .684 .529	65-2.7 58-2.5 48-3.7 67-3.7 42-1.7 14-1.0 59-2.8 54-3.2 30-2.5	29-0 32-2 45-1 39-2 12-0 28-0 24-0 16-0	132-5.5 97-7.5 79-4.4 65-2.6 59-4.2 53-2.7 45-2.4 31-2.8	Cable Garrett Gies Burt Glover Macomber Kimrey FSU	18 25 19 13 9 2 26	39-84 36-79 37-68 22-50 7-35 4-8 0-1 939-1950	.464 .456 .544 .440 .200 .500 .000	35-49 29-37 27-36 8-13 3-10 0-1 0-0 507-705	.714 .784 .750 .615 .300 .000	26-1.1 59-3.3 83-3.3 25-1.3 8-0.6 10-1.1 4-2.0 1451-55.8	28 12 26 5 30 12 16 7 6 10 2 0 2 1 517 411	113 101 101 52- 17- 8-0 0-0
Player Schull _yttle Peacock Stewart Glenn Walmen Phillips Wurphy _eakey Biggs Danford Doyle Fairchild	25 25 24 23 13 18 25 14 21 17 12 9	122-257 77-159 58-130 44-104 29-66 21-55 19-56 20-43 16-43 11-27 6-27	.475 .484 .446 .423 .439 .382 .339 .465 .372 .407 .269	59-78 58-82 16-20 9-17 21-40 23-35 21-25 13-18 13-19 9-17 10-15	.716 .800 .529 .525 .657 .840 .722 .684 .529	65-2.7 58-2.5 48-3.7 67-3.7 42-1.7 14-1.0 59-2.8 54-3.2 30-2.5 17-1.9	29-0 32-2 45-1 39-2 12-0 28-0 24-0 16-0 21-0	132-5.5 97-7.5 79-4.4 65-2.6 59-4.2 53-2.7 45-2.4 31-2.8 22-2.4	Cable Garrett Gies Burt Glover Macomber Kimrey	18 25 19 13 9 2	39-84 36-79 37-68 22-50 7-35 4-8 0-1	.464 .456 .544 .440 .200 .500	35-49 29-37 27-36 8-13 3-10 0-1 0-0	.714 .784 .750 .615 .300 .000	26-1.1 59-3.3 83-3.3 25-1.3 8-0.6 10-1.1 4-2.0 1451-55.8	28 12 26 5 30 12 16 7 6 10 2 0 2 1	113- 101- 101- 52-2 17- 8-0 0-0 2385-
Schull Lyttle Peacock Stewart Glenn Malmen Phillips Murphy Leakey Biggs Danford Doyle	25 25 24 23 13 18 25 14 21 17	122-257 77-159 58-130 44-104 29-66 21-55 19-56 20-43 16-43 11-27	.475 .484 .446 .423 .439 .382 .339 .465 .372 .407	59-78 58-82 16-20 9-17 21-40 23-35 21-25 13-18 13-19 9-17	.716 .800 .529 .525 .657 .840 .722 .684 .529	65-2.7 58-2.5 48-3.7 67-3.7 42-1.7 14-1.0 59-2.8 54-3.2 30-2.5	29-0 32-2 45-1 39-2 12-0 28-0 24-0 16-0	132-5.5 97-7.5 79-4.4 65-2.6 59-4.2 53-2.7 45-2.4 31-2.8	Cable Garrett Gies Burt Glover Macomber Kimrey FSU	18 25 19 13 9 2 26	39-84 36-79 37-68 22-50 7-35 4-8 0-1 939-1950	.464 .456 .544 .440 .200 .500 .000	35-49 29-37 27-36 8-13 3-10 0-1 0-0 507-705	.714 .784 .750 .615 .300 .000	26-1.1 59-3.3 83-3.3 25-1.3 8-0.6 10-1.1 4-2.0 1451-55.8	28 12 26 5 30 12 16 7 6 10 2 0 2 1 517 411	113- 101- 101- 52-2 17-' 8-0 0-0 2385-

YEAR-BY-YEAR STATS

1974-75

			4100							-7
1970-										
RECORD: 1		HOME:		AWAY: 4-5		NEUTRAL: 1				
Player	G	FGM-FGA	Pct.	FTM-FTA	Pct.	RebAvg.	PF	AT	PtsAvg.	
King Royals	26 26	262-521 191-384	.503 .497	65-91 89-122	.714 .730	130-5.0 390-15.0	54 90	51 36	589-22.7 471-18.1	
Ellzy	26	142-268	.534	77-126	.611	208-8.0	57	42	361-13.9	
Garrett	26	130-269	.483	68-104	.654	213-8.2	69	36	328-12.5	
Petty	26	75-172	.436	47-60	.783	64-2.5	65	227	197-7.6	
Harris	26	60-140	.429	14-25	.560	99-3.8	25	28	134-5.2	
Young	22	53-141	.376	7-13	.538	35-1.6	50	38	113-5.1	
Gay Samuel	20 15	29-60	.483 .339	11-18 15-18	.611 .833	55-2.8 14-0.9	21 12	13	69-3.5 57-3.8	
Burt	13	21-62 16-38	.421	2-4	.500	24-1.8	8	15 7	34-2.6	
Macomber	13	8-22	.364	5-10	.500	27-2.1	11	6	21-1.6	
Nemergut	1	1-3	.333	0-1	.000	1-1.0	0	0	2-2.0	
Glover	1	2-2	1.000	0-0	.000	0-0.0	0	0	4-4.0	
FSU	26	990-2082	.476	400-592	.675	1388-53.4	462	499	2380-91.5	
Opponents	26	842-1943	.433	401-612	.655	1208-46.5	534	389	2085-80.2	
1971-7	72									
		номе		A14/A1/ 0 4		NEUTDAL				
RECORD: 2 Player	:/-6 G	HOME: FGM-FGA	Pct.	AWAY: 6-4 FTM-FTA	Pct.	NEUTRAL: 1 RebAvg.	10-1 PF	AT	Dto Ava	
King	32	239-558	.428	95-126	.754	192-6.0	58	69	PtsAvg. 573-17.9	
Royals	32	196-415	.472	109-159	.686	351-11.0	101	85	501-15.7	
Garrett	32	169-352	.480	80-109	.734	253-7.9	76	57	418-13.0	
McCray	32	166-300	.554	52-89	.584	263-8.2	106	32	384-12.0	
Harris	32	104-232	.448	50-74	.676	161-5.0	56	52	258-8.1	
Samuel	30	71-152	.467	55-74	.743	50-1.6	30	120	197-6.2	
Petty Cole	31 32	66-149 68-150	.443 .453	72-101 35-47	.713 .745	63-2.0 59-1.8	68 42	173 41	204-6.4 171-5.3	
Gay	22	28-52	.538	10-16	.625	42-1.3	22	3	66-2.1	
Amick	11	3-10	.300	3-3	1.000	5-0.5	5	1	9-0.8	
Calkin	3	0-0	.000	0-1	.000	1-0.3	0	1	0-0.0	
Fryer	2	0-1	.000	0-1	.000	1-0.5	0	0	0-0.0	
Wright	2	0-1	.000	0-0	.000	2-1.0	0	0	0-0.0	
FSU Opponents	33 33	1110-2372 904-2153	.468 .420	561-800 478-722	.701 .662	1608-50.3 1386-43.3	564 597	634 470	2781-86.9 2286-71.4	
Орропента	33	304-2133	.420	410-122	.002	1300-43.3	331	410	2200-71.4	
1972-	73									
RECORD: 1		HOME:	11-1	AWAY: 2-3		NEUTRAL:	5-4			
Player	G	FGM-FGA	Pct.	FTM-FTA	Pct.	RebAvg.	PF	AT	PtsAvg.	
Royals	26	193-382	.510	44-68	.647	265-10.2	75	81	430-16.5	
McCray	26	170-293	.580	41-71	.577	242-9.3	77	9	381-14.7	
Cole	26	138-283	.488	28-40	.700	75-2.9	67	77	304-11.7	
Clyde	19 25	111-216 86-209	.514 .411	25-37	.676 .640	131-6.9 55-2.2	50 69	37 202	247-13.0 204-8.2	
Petty Johnson	26	86-172	.500	32-50 27-47	.574	155-6.0	32	202	199-7.7	
Gay	22	45-104	.433	14-30	.467	83-3.8	3	26	101-4.6	
Grady	21	38-58	.655	23-42	.548	73-3.5	17	7	99-4.7	
King	6	41-91	.451	8-13	.615	17-3.3	10	8	90-15.0	
Burke	22	27-63	.429	5-6	.833	17-0.8	14	39	59-2.7	
Stitt Brownyard	2 5	2-7 1-5	.286 .200	0-0 0-0	.000	2-1.0 0-0.0	0 2	0	4-2.0 2-0.4	
Perkins	3	0-2	.000	0-0	.000	1-0.3	0	1	0-0.0	
FSU	26	938-1886	.498	244-401	.608	1250-48.0	452	513	2120-81.6	
Opponents	26	779-1817	.429	302-427	.707	1022-39.3	443	367	1860-71.5	
1973-	74									
RECORD:1	8-8	HOME:	10-0	AWAY: 2-5		NEUTRAL: 6	3-3			
Player	G	FGM-FGA	Pct.	FTM-FTA	Pct.	RebAvg.	PF	AT	PtsAvg.	
Warren	26	179-395	.453	82-103	.796	161-6.2	78	68	440-16.9	
Cole McCray	26 26	158-365 156-303	.433 .514	34-47 34-63	.723 .540	80-3.1 254-9.8	61 89	96 14	350-13.5 346-13.3	
Grady	26	115-209	.551	45-65	.692	250-9.6	51	24	275-10.6	
Smalls	26	105-244	.430	23-30	.767	54-2.1	48	43	233-9.0	
Perkins	26	98-203	.482	34-51	.667	207-8.0	62	20	230-8.8	
Harris	26	65-128	.508	48-59	.814	50-1.9	68	69	178-6.8	
Byrd	26	58-132	.439	27-37	.730	39-1.5	35	91	143-5.5	
Aldridge	14	13-31	.419	13-16	.813	18-1.4	4	5	39-2.8	
Chassee Burke	14 6	16-26 6-12	.615 .500	3-12 0-0	.250	24-1.7 4-0.7	10 0	3 2	35-2.5 12-2.0	
Harrison	4	2-3	.667	2-5	.400	5-0.8	1	1	6-1.5	
Brownyard	4	0-1	.000	2-3	.667	0-0.0	2	1	2-0.5	
Ale and a second		0.0	000	0.0	000	005	^	^		- 1

0-0

0-0

347-491

333-487

.000

0

1100-42.3

0

1230-47.3 509 436 2289-88.0

544 342 2045-78.8

Stitt

Opponents

0-0

971-2055

RECORD:	18-8	HOME:	15-1	AWAY: 3-7		NEUTRAL:	0-0		
Player	G	FGM-FGA	Pct.	FTM-FTA	Pct.	RebAvg.	PF	ΑT	PtsAvg.
Warren	25	172-363	.474	56-72	.778	139-5.6	82	60	400-16.0
Grady	26	154-265	.581	37-65	.569	267-10.3	72	23	345-13.3
Smalls	26	141-314	.449	33-43	.767	68-2.6	61	110	315-12.1
Perkins	26	126-255	.494	49-79	.620	191-7.3	70	42	301-11.6
Davis	26	104-185	.562	27-41	.659	147-5.7	53	34	235-9.0
Harris	26	91-179	.508	41-61	.672	80-3.1	77	73	223-8.6
Mann	25	58-117	.496	16-25	.640	59-2.4	53	17	132-5.3
Byrd	26	52-108	.481	23-41	.561	15-0.6	30	60	127-4.9
Chassee	19	17-31	.548	8-18	.444	38-2.0	12	6	42-2.2
0	40	10.00	400	0.4	000	0 0 0	_	•	0400

Stitt 12-26 .000 2-0.2 24-2.0 .462 Gilbert 3-7 .429 1-0.2 7-1.2 2-2 1.000 2-5 .000 6-1.5 4-1.0 Harrison .400 0-2 Brodie 1-8 .125 1-1 1.000 6-1.5 3-0.8 1099-42.3 571 425 2158-83.0 FSU 26 932-1858 .502 294-456 .645 1862-71.6 Opponents 26 766-1732 .442 330-474 .696 1019-39.2 521 335

1975-76

RECORD: 2	1-6	HOME:	13-0	AWAY: 6-3	}	NEUTRAL:	2-3		
Player	G	FGM-FGA	Pct.	FTM-FTA	Pct.	RebAvg.	PF	AT	PtsAvg.
Thompson	27	166-356	.466	58-78	.744	203-7.5	65	52	390-14.4
Davis	27	143-224	.638	45-71	.634	167-6.2	80	65	331-12.3
Warren	27	122-311	.392	24-37	.649	102-3.8	58	52	268-9.9
Grady	27	94-176	.534	32-48	.667	203-7.5	66	25	220-8.1
Harris	27	86-174	.494	44-58	.759	70-2.6	71	53	216-8.0
Allen	26	89-169	.527	37-50	.740	79-3.0	63	28	215-8.3
Byrd	26	84-167	.503	40-55	.727	35-1.3	41	91	208-8.0
Smalls	25	82-160	.513	20-31	.645	22-0.9	39	45	184-7.4
Perkins	27	69-166	.416	34-58	.586	126-4.7	59	24	172-6.4
Smith	20	21-39	.538	16-21	.762	51-2.6	41	24	58-2.9
Kundid	6	0-7	.000	0-0	.000	3-0.5	2	0	0-0.0
FSU	27	956-1949	.491	350-507	.690	1168-43.3	585	459	2264-83.9
Opponents	27	751-1668	.450	360-540	.667	980-36.3	538	361	1862-68.9

1976-77

RECORD: 1	6-11	HOME:	8-2	AWAY: 4-5	j	NEUTRAL:	4-4		
Player	G	FGM-FGA	Pct.	FTM-FTA	Pct.	RebAvg.	PF	ΑT	PtsAvg.
Thompson	27	230-495	.464	40-69	.579	205-7.5	83	29	500-18.5
Davis	27	176-310	.567	50-92	.543	212-7.8	100	39	402-14.8
Byrd	27	147-285	.515	96-116	.827	41-1.5	55	159	390-14.4
Smalls	27	129-289	.446	26-31	.838	86-3.1	71	75	284-10.5
Smith	27	76-173	.439	32-50	.640	141-5.2	96	58	184-6.8
Anderson	27	65-105	.619	31-52	.596	141-5.2	56	23	161-5.9
Dillard	25	53-110	.481	40-61	.655	29-1.1	53	35	146-5.8
Brown	18	38-50	.760	18-28	.642	48-2.7	22	1	94-5.2
Jackson	19	8-24	.333	12-22	.545	13-0.6	13	21	28-1.4
Kuhl	12	5-11	.454	4-4	1.000	19-1.5	13	3	14-1.1
Kundid	1	0-0	.000	1-2	.500	0.0-0	0	1	1-1.0
Vetica	7	3-7	.428	0-4	.000	2-0.2	1	1	6-0.8
Others	5	15-29	.517	11-16	.687	20-4.0	17	2	41-8.2
FSU	27	945-1888	.500	361-547	.659	1058-39.2	580	447	2251-83.3
Opponents	27	839-1735	.482	405-563	.719	1190-38.1	559	381	2083-77.1



Reggie Royals and Lawrence McCray were the top two leading scorers on Florida State's NCAA National Finalist team in 1972.

0-0.0

0-0.0

1977-78												
RECORD: 23-6		HOME: 10-1	AWAY: 7-2	NEUTRAL: 6-3								
Player	G	Min.	FGM-FGA	Pct.	FTM-FTA	Pct.	RebAvg.	PF-DQ	AT	BL	ST	PtsAvg.
Davis	28	941	217-376	.577	112-178	.629	208-7.4	73-2	36	14	34	546-19.5
Thompson	29	850	175-362	.483	49-69	.710	211-7.2	83-1	28	13	52	399-13.7
Dillard	29	661	153-282	.542	92-119	.773	74-2.5	92-3	64	8	31	398-13.7
Harris Anderson	28 29	724 905	153-314 93-167	.487 .556	33-51 49-60	.647 .816	85-3.0 193-6.6	73-3 72-1	56 36	2 11	40 26	339-12.1 235-8.1
Brown	28	402	61-98	.622	46-65	.707	111-3.9	49-1	30 4	14	5	168-6.0
Jackson	29	864	68-193	.352	36-64	.562	79-2.7	58-0	166	1	73	172-5.9
Mann	27	281	49-117	.418	10-41	.243	55-2.1	50-1	4	2	7	108-4.0
Smith	23	113	14-21	.666	4-9	.444	26-1.1	12-0	9	0	2	32-1.4
Cox	2	6	0-5	.000	2-2	1.000	3-3.1	3-0	0	0	0	2-1.0
Kuhl	8	24	0-5	.000	5-11	.454	13-1.6	6-0	0	2	0	5-0.6
Parks	9 10	23 28	1-6 2-8	.166 .250	3-7 1-4	.428 .250	9-1.0 7-0.7	1-0 3-0	3 0	0	4 2	5-0.6 5-0.5
Bozeman Others -	3	20	0-3	.000	2-3	.666	7-0.7 5- —	1-0	0	0	0	2- —
FSU	29	5825	986-1957	.503	444-683	.650	1161-40.0	576-12	408	67	276	2416-83.3
Opponents	29	5825	861-1875	.459	368-532	.691	1045-36.0	621-23	282	75	191	2090-72.0
1978-79												
RECORD: 19-10		HOME: 9-1	AWAY: 7-7	NEUTRAL: 3-2								
Player	G	Min.	FGM-FGA	Pct.	FTM-FTA	Pct.	RebAvg.	PF-DQ	AT	BL	ST	PtsAvg.
Brown	29	1010	237-343	.691	155-218	.711	242-8.3	92-4	20	25	22	629-21.7
Anderson	24	775	105-179	.587	66-81	.815	175-7.3	70-1	29	10	17	276-11.5
Chatman	29	764	122-270	.452	51-80	.638	127-4.4	69-1	29	13	42	295-10.2
Jackson Bozeman	29 29	1039 616	106-281 94-207	.377 .454	43-83 36-55	.518 .655	72-2.5 89-3.1	88-4 97-7	158 19	0 5	58 23	255-8.8 224-7.7
Parks	29	736	80-160	.500	48-60	.800	42-1.5	80-3	97	3	32	208-7.2
Mann	29	518	72-161	.447	23-42	.548	96-3.3	71-2	10	2	16	167-5.8
Tookes	25	244	31-68	.456	11-19	.579	67-2.7	40-0	6	3	5	73-2.9
Kuhl	11	62	15-19	.789	2-2	1.000	10-0.9	12-0	3	0	2	32-2.9
Cox	7	21	4-7	.571	7-9	.778	2-0.3	11-1	2	0	2	15-2.1
Collinsworth	6	24	3-7	.429	5-7	.714	8-1.3	2-0	1	0	0	11-1.8
Dillard	2	66	13-26	.500	14-16	.875	8-4.0	5-0	5	0	4	40-20.0
FSU Opponents	29 29	5875 5875	882-1728 829-1656	.510 .501	461-672 476-674	.686 .706	1022-35.2 889-30.7	637-23 626-35	379 316	61 84	223 193	2225-76.7 2134-73.6
1070.00												
1979-80 RECORD: 22-9		HOME: 10-3	AWAY: 7-5	NEUTRAL: 5-1								
RECURD: 22-9		HOME: 10-3	AVVAT: 7-3									
	G	Min	FGM-FGA	Pct	FTM-FTA	Pct	Reh - Ava	PF-DO	ΔΤ	RI	ST	Pte - Ava
Player	G 31	Min. 1090	FGM-FGA 239-458	Pct. .521	FTM-FTA 151-197	Pct. .766	RebAvg. 130-4.1	PF-DQ 93-2	AT 72	BL 13	ST 53	PtsAvg. 635-20.4
	G 31 31	Min. 1090 1097	FGM-FGA 239-458 230-356	Pct. .521 .646	FTM-FTA 151-197 119-172	Pct. .766 .691	RebAvg. 130-4.1 238-7.6	PF-DQ 93-2 85-1	AT 72 19	BL 13 16	ST 53 13	PtsAvg. 635-20.4 578-18.6
Player Dillard	31	1090	239-458	.521	151-197	.766	130-4.1	93-2	72	13	53	635-20.4
Player Dillard Brown Rolle Arnold	31 31 31 23	1090 1097 999 432	239-458 230-356 197-322 68-167	.521 .646 .611 .407	151-197 119-172 82-142 64-89	.766 .691 .577 .719	130-4.1 238-7.6 245-7.9 31-1.3	93-2 85-1 98-4 50-0	72 19 25 41	13 16 42 2	53 13 15 17	635-20.4 578-18.6 476-15.3 200-8.6
Player Dillard Brown Rolle Arnold Parks	31 31 31 23 31	1090 1097 999 432 857	239-458 230-356 197-322 68-167 93-188	.521 .646 .611 .407 .494	151-197 119-172 82-142 64-89 56-77	.766 .691 .577 .719 .727	130-4.1 238-7.6 245-7.9 31-1.3 69-2.2	93-2 85-1 98-4 50-0 75-2	72 19 25 41 83	13 16 42 2 4	53 13 15 17 28	635-20.4 578-18.6 476-15.3 200-8.6 243-7.8
Player Dillard Brown Rolle Arnold Parks Jackson	31 31 31 23 31 31	1090 1097 999 432 857 1146	239-458 230-356 197-322 68-167 93-188 74-173	.521 .646 .611 .407 .494 .427	151-197 119-172 82-142 64-89 56-77 26-45	.766 .691 .577 .719 .727 .577	130-4.1 238-7.6 245-7.9 31-1.3 69-2.2 76-2.4	93-2 85-1 98-4 50-0 75-2 87-3	72 19 25 41 83 213	13 16 42 2 4 8	53 13 15 17 28 65	635-20.4 578-18.6 476-15.3 200-8.6 243-7.8 174-5.6
Player Dillard Brown Rolle Arnold Parks Jackson Tookes	31 31 31 23 31 31 31	1090 1097 999 432 857 1146 430	239-458 230-356 197-322 68-167 93-188 74-173 53-112	.521 .646 .611 .407 .494 .427 .473	151-197 119-172 82-142 64-89 56-77 26-45 22-29	.766 .691 .577 .719 .727 .577	130-4.1 238-7.6 245-7.9 31-1.3 69-2.2 76-2.4 118-3.8	93-2 85-1 98-4 50-0 75-2 87-3 44-0	72 19 25 41 83 213	13 16 42 2 4 8 3	53 13 15 17 28 65 9	635-20.4 578-18.6 476-15.3 200-8.6 243-7.8 174-5.6 128-4.1
Player Dillard Brown Rolle Arnold Parks Jackson Tookes Collinsworth	31 31 31 23 31 31 31 9	1090 1097 999 432 857 1146 430 39	239-458 230-356 197-322 68-167 93-188 74-173 53-112 3-9	.521 .646 .611 .407 .494 .427 .473 .333	151-197 119-172 82-142 64-89 56-77 26-45 22-29 4-4	.766 .691 .577 .719 .727 .577 .758 1.000	130-4.1 238-7.6 245-7.9 31-1.3 69-2.2 76-2.4 118-3.8 8-0.9	93-2 85-1 98-4 50-0 75-2 87-3 44-0 10-0	72 19 25 41 83 213	13 16 42 2 4 8	53 13 15 17 28 65	635-20.4 578-18.6 476-15.3 200-8.6 243-7.8 174-5.6 128-4.1 10-1.1
Player Dillard Brown Rolle Arnold Parks Jackson Tookes	31 31 31 23 31 31 31	1090 1097 999 432 857 1146 430	239-458 230-356 197-322 68-167 93-188 74-173 53-112	.521 .646 .611 .407 .494 .427 .473	151-197 119-172 82-142 64-89 56-77 26-45 22-29	.766 .691 .577 .719 .727 .577	130-4.1 238-7.6 245-7.9 31-1.3 69-2.2 76-2.4 118-3.8	93-2 85-1 98-4 50-0 75-2 87-3 44-0	72 19 25 41 83 213 11	13 16 42 2 4 8 3	53 13 15 17 28 65 9	635-20.4 578-18.6 476-15.3 200-8.6 243-7.8 174-5.6 128-4.1
Player Dillard Brown Rolle Arnold Parks Jackson Tookes Collinsworth Cox	31 31 23 31 31 31 9	1090 1097 999 432 857 1146 430 39	239-458 230-356 197-322 68-167 93-188 74-173 53-112 3-9 3-10	.521 .646 .611 .407 .494 .427 .473 .333 .300	151-197 119-172 82-142 64-89 56-77 26-45 22-29 4-4 5-11	.766 .691 .577 .719 .727 .577 .758 1.000	130-4.1 238-7.6 245-7.9 31-1.3 69-2.2 76-2.4 118-3.8 8-0.9 7-0.5	93-2 85-1 98-4 50-0 75-2 87-3 44-0 10-0 7-0	72 19 25 41 83 213 11 1	13 16 42 2 4 8 3 2	53 13 15 17 28 65 9 1	635-20.4 578-18.6 476-15.3 200-8.6 243-7.8 174-5.6 128-4.1 10-1.1 11-0.9
Player Dillard Brown Rolle Arnold Parks Jackson Tookes Collinsworth Cox Young Haynes FSU	31 31 31 23 31 31 31 9 12 4 5 31	1090 1097 999 432 857 1146 430 39 54 11 13	239-458 230-356 197-322 68-167 93-188 74-173 53-112 3-9 3-10 1-3 1-4 964-1811	.521 .646 .611 .407 .494 .427 .473 .333 .300 .333 .250	151-197 119-172 82-142 64-89 56-77 26-45 22-29 4-4 5-11 1-5 1-2 529-772	.766 .691 .577 .719 .727 .577 .758 1.000 .454 .200 .500	130-4.1 238-7.6 245-7.9 31-1.3 69-2.2 76-2.4 118-3.8 8-0.9 7-0.5 1-0.2 1-0.2 1021-32.9	93-2 85-1 98-4 50-0 75-2 87-3 44-0 10-0 7-0 2-0 3-0 556-13	72 19 25 41 83 213 11 1 4 0 0	13 16 42 2 4 8 3 2 0 0 0 90	53 13 15 17 28 65 9 1 1 0 0	635-20.4 578-18.6 476-15.3 200-8.6 243-7.8 174-5.6 128-4.1 10-1.1 11-0.9 3-0.7 13-0.6 2461-79.3
Player Dillard Brown Rolle Arnold Parks Jackson Tookes Collinsworth Cox Young Haynes	31 31 31 23 31 31 31 9 12 4 5	1090 1097 999 432 857 1146 430 39 54 11	239-458 230-356 197-322 68-167 93-188 74-173 53-112 3-9 3-10 1-3 1-4	.521 .646 .611 .407 .494 .427 .473 .333 .300 .333 .250	151-197 119-172 82-142 64-89 56-77 26-45 22-29 4-4 5-11 1-5 1-2	.766 .691 .577 .719 .727 .577 .758 1.000 .454 .200	130-4.1 238-7.6 245-7.9 31-1.3 69-2.2 76-2.4 118-3.8 8-0.9 7-0.5 1-0.2	93-2 85-1 98-4 50-0 75-2 87-3 44-0 10-0 7-0 2-0 3-0	72 19 25 41 83 213 11 1 4 0	13 16 42 2 4 8 3 2 0 0	53 13 15 17 28 65 9 1 1 0	635-20.4 578-18.6 476-15.3 200-8.6 243-7.8 174-5.6 128-4.1 10-1.1 11-0.9 3-0.7 13-0.6
Player Dillard Brown Rolle Arnold Parks Jackson Tookes Collinsworth Cox Young Haynes FSU	31 31 31 23 31 31 31 9 12 4 5 31	1090 1097 999 432 857 1146 430 39 54 11 13	239-458 230-356 197-322 68-167 93-188 74-173 53-112 3-9 3-10 1-3 1-4 964-1811	.521 .646 .611 .407 .494 .427 .473 .333 .300 .333 .250	151-197 119-172 82-142 64-89 56-77 26-45 22-29 4-4 5-11 1-5 1-2 529-772	.766 .691 .577 .719 .727 .577 .758 1.000 .454 .200 .500	130-4.1 238-7.6 245-7.9 31-1.3 69-2.2 76-2.4 118-3.8 8-0.9 7-0.5 1-0.2 1-0.2 1021-32.9	93-2 85-1 98-4 50-0 75-2 87-3 44-0 10-0 7-0 2-0 3-0 556-13	72 19 25 41 83 213 11 1 4 0 0	13 16 42 2 4 8 3 2 0 0 0 90	53 13 15 17 28 65 9 1 1 0 0	635-20.4 578-18.6 476-15.3 200-8.6 243-7.8 174-5.6 128-4.1 10-1.1 11-0.9 3-0.7 13-0.6 2461-79.3
Player Dillard Brown Rolle Arnold Parks Jackson Tookes Collinsworth Cox Young Haynes FSU Opponents	31 31 31 23 31 31 31 9 12 4 5 31	1090 1097 999 432 857 1146 430 39 54 11 13	239-458 230-356 197-322 68-167 93-188 74-173 53-112 3-9 3-10 1-3 1-4 964-1811	.521 .646 .611 .407 .494 .427 .473 .333 .300 .333 .250	151-197 119-172 82-142 64-89 56-77 26-45 22-29 4-4 5-11 1-5 1-2 529-772	.766 .691 .577 .719 .727 .577 .758 1.000 .454 .200 .500	130-4.1 238-7.6 245-7.9 31-1.3 69-2.2 76-2.4 118-3.8 8-0.9 7-0.5 1-0.2 1-0.2 1021-32.9	93-2 85-1 98-4 50-0 75-2 87-3 44-0 10-0 7-0 2-0 3-0 556-13	72 19 25 41 83 213 11 1 4 0 0	13 16 42 2 4 8 3 2 0 0 0 90	53 13 15 17 28 65 9 1 1 0 0	635-20.4 578-18.6 476-15.3 200-8.6 243-7.8 174-5.6 128-4.1 10-1.1 11-0.9 3-0.7 13-0.6 2461-79.3
Player Dillard Brown Rolle Arnold Parks Jackson Tookes Collinsworth Cox Young Haynes FSU Opponents	31 31 31 23 31 31 31 9 12 4 5 31	1090 1097 999 432 857 1146 430 39 54 11 13 6170 6170	239-458 230-356 197-322 68-167 93-188 74-173 53-112 3-9 3-10 1-3 1-4 964-1811 968-1942	.521 .646 .611 .407 .494 .427 .473 .333 .300 .333 .250 .532 .498	151-197 119-172 82-142 64-89 56-77 26-45 22-29 4-4 5-11 1-5 1-2 529-772	.766 .691 .577 .719 .727 .577 .758 1.000 .454 .200 .500	130-4.1 238-7.6 245-7.9 31-1.3 69-2.2 76-2.4 118-3.8 8-0.9 7-0.5 1-0.2 1-0.2 1021-32.9	93-2 85-1 98-4 50-0 75-2 87-3 44-0 10-0 7-0 2-0 3-0 556-13	72 19 25 41 83 213 11 1 4 0 0	13 16 42 2 4 8 3 2 0 0 0	53 13 15 17 28 65 9 1 1 0 0	635-20.4 578-18.6 476-15.3 200-8.6 243-7.8 174-5.6 128-4.1 10-1.1 11-0.9 3-0.7 13-0.6 2461-79.3
Player Dillard Brown Rolle Arnold Parks Jackson Tookes Collinsworth Cox Young Haynes FSU Opponents 1980-81 RECORD: 17-11	31 31 23 31 31 31 9 12 4 5 31 31	1090 1097 999 432 857 1146 430 39 54 11 13 6170 6170	239-458 230-356 197-322 68-167 93-188 74-173 53-112 3-9 3-10 1-3 1-4 964-1811 968-1942	.521 .646 .611 .407 .494 .427 .473 .333 .300 .333 .250 .532 .498	151-197 119-172 82-142 64-89 56-77 26-45 22-29 4-4 5-11 1-5 1-2 529-772 383-559	.766 .691 .577 .719 .727 .577 .758 1.000 .454 .200 .500	130-4.1 238-7.6 245-7.9 31-1.3 69-2.2 76-2.4 118-3.8 8-0.9 7-0.5 1-0.2 1-0.2 1021-32.9 1018-32.8	93-2 85-1 98-4 50-0 75-2 87-3 44-0 10-0 7-0 2-0 3-0 556-13 669-31	72 19 25 41 83 213 11 1 4 0 0 471 405	13 16 42 2 4 8 3 2 0 0 0 90 99	53 13 15 17 28 65 9 1 1 0 0 204 234	635-20.4 578-18.6 476-15.3 200-8.6 243-7.8 174-5.6 128-4.1 10-1.1 11-0.9 3-0.7 13-0.6 2461-79.3 2319-74.8
Player Dillard Brown Rolle Arnold Parks Jackson Tookes Collinsworth Cox Young Haynes FSU Opponents 1980-81 RECORD: 17-11 Player Dillard Rolle	31 31 31 23 31 31 31 9 12 4 5 31 31 31	1090 1097 999 432 857 1146 430 39 54 11 13 6170 6170	239-458 230-356 197-322 68-167 93-188 74-173 53-112 3-9 3-10 1-3 1-4 964-1811 968-1942 AWAY: 5-6 FGM-FGA 182-372 168-297	.521 .646 .611 .407 .494 .427 .473 .333 .300 .333 .250 .532 .498 NEUTRAL: 4-3 Pct. .489 .565	151-197 119-172 82-142 64-89 56-77 26-45 22-29 4-4 5-11 1-5 1-2 529-772 383-559 FTM-FTA 151-190 111-195	.766 .691 .577 .719 .727 .577 .758 1.000 .454 .200 .500 .685 .685	130-4.1 238-7.6 245-7.9 31-1.3 69-2.2 76-2.4 118-3.8 8-0.9 7-0.5 1-0.2 1-0.2 1021-32.9 1018-32.8 RebAvg. 98-3.5 257-9.1	93-2 85-1 98-4 50-0 75-2 87-3 44-0 10-0 7-0 2-0 3-0 556-13 669-31	72 19 25 41 83 213 11 1 4 0 0 471 405	13 16 42 2 4 8 3 2 0 0 0 90 99 BL 11 47	53 13 15 17 28 65 9 1 1 0 0 204 234	635-20.4 578-18.6 476-15.3 200-8.6 243-7.8 174-5.6 128-4.1 10-1.1 11-0.9 3-0.7 13-0.6 2461-79.3 2319-74.8
Player Dillard Brown Rolle Arnold Parks Jackson Tookes Collinsworth Cox Young Haynes FSU Opponents 1980-81 RECORD: 17-11 Player Dillard Rolle Bozeman	31 31 31 23 31 31 31 9 12 4 5 31 31 31 31	1090 1097 999 432 857 1146 430 39 54 11 13 6170 6170 HOME: 8-2 MinAvg. 985-35.2 900-32.1 727-26.0	239-458 230-356 197-322 68-167 93-188 74-173 53-112 3-9 3-10 1-3 1-4 964-1811 968-1942 AWAY: 5-6 FGM-FGA 182-372 168-297 122-235	.521 .646 .611 .407 .494 .427 .473 .333 .300 .333 .250 .532 .498 NEUTRAL: 4-3 Pct. .489 .565 .519	151-197 119-172 82-142 64-89 56-77 26-45 22-29 4-4 5-11 1-5 1-2 529-772 383-559 FTM-FTA 151-190 111-195 44-75	.766 .691 .577 .719 .727 .577 .758 1.000 .454 .200 .500 .685 .685	130-4.1 238-7.6 245-7.9 31-1.3 69-2.2 76-2.4 118-3.8 8-0.9 7-0.5 1-0.2 1-0.2 1021-32.9 1018-32.8 RebAvg. 98-3.5 257-9.1 108-3.8	93-2 85-1 98-4 50-0 75-2 87-3 44-0 10-0 7-0 2-0 3-0 556-13 669-31 PF-DQ 100-6 100-3 94-5	72 19 25 41 83 213 11 1 4 0 0 471 405	13 16 42 2 4 8 3 2 0 0 0 90 99 BL 11 47 3	53 13 15 17 28 65 9 1 1 0 0 204 234	635-20.4 578-18.6 476-15.3 200-8.6 243-7.8 174-5.6 128-4.1 10-1.1 11-0.9 3-0.7 13-0.6 2461-79.3 2319-74.8 PtsAvg. 515-18.3 447-15.9 288-10.2
Player Dillard Brown Rolle Arnold Parks Jackson Tookes Collinsworth Cox Young Haynes FSU Opponents 1980-81 RECORD: 17-11 Player Dillard Rolle Bozeman Anderson	31 31 31 23 31 31 31 9 12 4 5 31 31 31	1090 1097 999 432 857 1146 430 39 54 11 13 6170 6170 6170	239-458 230-356 197-322 68-167 93-188 74-173 53-112 3-9 3-10 1-3 1-4 964-1811 968-1942 AWAY: 5-6 FGM-FGA 182-372 168-297 122-235 108-182	.521 .646 .611 .407 .494 .427 .473 .333 .300 .333 .250 .532 .498 NEUTRAL: 4-3 Pct. .489 .565 .519 .593	151-197 119-172 82-142 64-89 56-77 26-45 22-29 4-4 5-11 1-5 1-2 529-772 383-559 FTM-FTA 151-190 111-195 44-75 59-78	.766 .691 .577 .719 .727 .577 .758 1.000 .454 .200 .500 .685 .685	130-4.1 238-7.6 245-7.9 31-1.3 69-2.2 76-2.4 118-3.8 8-0.9 7-0.5 1-0.2 1-0.2 1021-32.9 1018-32.8 RebAvg. 98-3.5 257-9.1 108-3.8 206-7.6	93-2 85-1 98-4 50-0 75-2 87-3 44-0 10-0 7-0 2-0 3-0 556-13 669-31 PF-DQ 100-6 100-3 94-5 71-4	72 19 25 41 83 213 11 1 4 0 0 471 405	13 16 42 2 4 8 3 2 0 0 0 90 99 BL 11 47 3 18	53 13 15 17 28 65 9 1 1 0 0 204 234 ST 52 15 21 32	635-20.4 578-18.6 476-15.3 200-8.6 243-7.8 174-5.6 128-4.1 10-1.1 11-0.9 3-0.7 13-0.6 2461-79.3 2319-74.8 PtsAvg. 515-18.3 447-15.9 288-10.2 275-10.1
Player Dillard Brown Rolle Arnold Parks Jackson Tookes Collinsworth Cox Young Haynes FSU Opponents 1980-81 RECORD: 17-11 Player Dillard Rolle Bozeman Anderson Parks	31 31 31 23 31 31 31 9 12 4 5 31 31 31 31	1090 1097 999 432 857 1146 430 39 54 11 13 6170 6170 6170 WinAvg. 985-35.2 900-32.1 727-26.0 906-33.6 834-29.8	239-458 230-356 197-322 68-167 93-188 74-173 53-112 3-9 3-10 1-3 1-4 964-1811 968-1942 AWAY: 5-6 FGM-FGA 182-372 168-297 122-235 108-182 70-167	.521 .646 .611 .407 .494 .427 .473 .333 .300 .333 .250 .532 .498 NEUTRAL: 4-3 Pct. .489 .565 .519 .593 .419	151-197 119-172 82-142 64-89 56-77 26-45 22-29 4-4 5-11 1-5 1-2 529-772 383-559 FTM-FTA 151-190 111-195 44-75 59-78 49-69	.766 .691 .577 .719 .727 .577 .758 1.000 .454 .200 .500 .685 .685	130-4.1 238-7.6 245-7.9 31-1.3 69-2.2 76-2.4 118-3.8 8-0.9 7-0.5 1-0.2 1-0.2 1021-32.9 1018-32.8 RebAvg. 98-3.5 257-9.1 108-3.8 206-7.6 65-2.3	93-2 85-1 98-4 50-0 75-2 87-3 44-0 10-0 7-0 2-0 3-0 556-13 669-31 PF-DQ 100-6 100-3 94-5 71-4 82-4	72 19 25 41 83 213 11 1 4 0 0 471 405	13 16 42 2 4 8 3 2 0 0 0 90 99 8 BL 11 47 3 18 6	53 13 15 17 28 65 9 1 1 0 0 204 234 ST 52 15 21 32 30	635-20.4 578-18.6 476-15.3 200-8.6 243-7.8 174-5.6 128-4.1 10-1.1 11-0.9 3-0.7 13-0.6 2461-79.3 2319-74.8 PtsAvg. 515-18.3 447-15.9 288-10.2 275-10.1 189-6.7
Player Dillard Brown Rolle Arnold Parks Jackson Tookes Collinsworth Cox Young Haynes FSU Opponents 1980-81 RECORD: 17-11 Player Dillard Rolle Bozeman Anderson Parks Arnold	31 31 31 31 31 31 31 31 4 5 31 31 31 31 4 5 28 28 28 27 28 26	1090 1097 999 432 857 1146 430 39 54 11 13 6170 6170 6170 HOME: 8-2 MinAvg. 985-35.2 900-32.1 727-26.0 906-33.6 834-29.8 438-16.8	239-458 230-356 197-322 68-167 93-188 74-173 53-112 3-9 3-10 1-3 1-4 964-1811 968-1942 AWAY: 5-6 FGM-FGA 182-372 168-297 122-235 108-182 70-167 53-137	.521 .646 .611 .407 .494 .427 .473 .333 .300 .333 .250 .532 .498 NEUTRAL: 4-3 Pct. .489 .565 .519 .593 .419 .386	151-197 119-172 82-142 64-89 56-77 26-45 22-29 4-4 5-11 1-5 1-2 529-772 383-559 FTM-FTA 151-190 111-195 44-75 59-78 49-69 52-67	.766 .691 .577 .719 .727 .577 .758 1.000 .454 .200 .500 .685 .685	130-4.1 238-7.6 245-7.9 31-1.3 69-2.2 76-2.4 118-3.8 8-0.9 7-0.5 1-0.2 1-0.2 1021-32.9 1018-32.8 RebAvg. 98-3.5 257-9.1 108-3.8 206-7.6 65-2.3 45-1.7	93-2 85-1 98-4 50-0 75-2 87-3 44-0 10-0 7-0 2-0 3-0 556-13 669-31 PF-DQ 100-6 100-3 94-5 71-4 82-4 56-0	72 19 25 41 83 213 11 1 4 0 0 0 471 405	13 16 42 2 4 8 3 2 0 0 0 90 99 8 BL 11 47 3 18 6 2	53 13 15 17 28 65 9 1 1 0 0 204 234 ST 52 15 21 32 30 14	635-20.4 578-18.6 476-15.3 200-8.6 243-7.8 174-5.6 128-4.1 10-1.1 11-0.9 3-0.7 13-0.6 2461-79.3 2319-74.8 PtsAvg. 515-18.3 447-15.9 288-10.2 275-10.1 189-6.7 158-6.0
Player Dillard Brown Rolle Arnold Parks Jackson Tookes Collinsworth Cox Young Haynes FSU Opponents 1980-81 RECORD:17-11 Player Dillard Rolle Bozeman Anderson Parks Arnold Tookes	31 31 31 31 31 31 31 31 31 4 5 31 31 31 31 31 4 5 28 28 28 27 28 26 12	1090 1097 999 432 857 1146 430 39 54 11 13 6170 6170 6170 HOME: 8-2 MinAvg. 985-35.2 900-32.1 727-26.0 906-36.8 834-29.8 438-16.8 120-10.0	239-458 230-356 197-322 68-167 93-188 74-173 53-112 3-9 3-10 1-3 1-4 964-1811 968-1942 AWAY: 5-6 FGM-FGA 182-372 168-297 122-235 108-182 70-167 53-137 16-50	.521 .646 .611 .407 .494 .427 .473 .333 .300 .333 .250 .532 .498 NEUTRAL: 4-3 Pct. .489 .565 .519 .593 .419 .386	151-197 119-172 82-142 64-89 56-77 26-45 22-29 4-4 5-11 1-5 1-2 529-772 383-559 FTM-FTA 151-190 111-195 44-75 59-78 49-69 52-67 16-17	.766 .691 .577 .719 .727 .577 .758 1.000 .454 .200 .500 .685 .685	130-4.1 238-7.6 245-7.9 31-1.3 69-2.2 76-2.4 118-3.8 8-0.9 7-0.5 1-0.2 1-0.2 1021-32.9 1018-32.8 RebAvg. 98-3.5 257-9.1 108-3.8 206-7.6 65-2.3 45-1.7 25-2.1	93-2 85-1 98-4 50-0 75-2 87-3 44-0 10-0 7-0 2-0 3-0 556-13 669-31 PF-DQ 100-6 100-3 94-5 71-4 82-4 56-0 9-0	72 19 25 41 83 213 11 1 4 0 0 471 405	13 16 42 2 4 8 3 2 0 0 0 90 99 8 BL 11 47 3 18 6	53 13 15 17 28 65 9 1 1 0 0 204 234 ST 52 15 21 32 30 14 2	635-20.4 578-18.6 476-15.3 200-8.6 243-7.8 174-5.6 128-4.1 10-1.1 11-0.9 3-0.7 13-0.6 2461-79.3 2319-74.8 PtsAvg. 515-18.3 447-15.9 288-10.2 275-10.1 189-6.7 158-6.0 48-4.0
Player Dillard Brown Rolle Arnold Parks Jackson Tookes Collinsworth Cox Young Haynes FSU Opponents 1980-81 RECORD: 17-11 Player Dillard Rolle Bozeman Anderson Parks Arnold	31 31 31 31 31 31 31 31 4 5 31 31 31 31 4 5 28 28 28 27 28 26	1090 1097 999 432 857 1146 430 39 54 11 13 6170 6170 6170 HOME: 8-2 MinAvg. 985-35.2 900-32.1 727-26.0 906-33.6 834-29.8 438-16.8	239-458 230-356 197-322 68-167 93-188 74-173 53-112 3-9 3-10 1-3 1-4 964-1811 968-1942 AWAY: 5-6 FGM-FGA 182-372 168-297 122-235 108-182 70-167 53-137	.521 .646 .611 .407 .494 .427 .473 .333 .300 .333 .250 .532 .498 NEUTRAL: 4-3 Pct. .489 .565 .519 .593 .419 .386	151-197 119-172 82-142 64-89 56-77 26-45 22-29 4-4 5-11 1-5 1-2 529-772 383-559 FTM-FTA 151-190 111-195 44-75 59-78 49-69 52-67	.766 .691 .577 .719 .727 .577 .758 1.000 .454 .200 .500 .685 .685	130-4.1 238-7.6 245-7.9 31-1.3 69-2.2 76-2.4 118-3.8 8-0.9 7-0.5 1-0.2 1-0.2 1021-32.9 1018-32.8 RebAvg. 98-3.5 257-9.1 108-3.8 206-7.6 65-2.3 45-1.7	93-2 85-1 98-4 50-0 75-2 87-3 44-0 10-0 7-0 2-0 3-0 556-13 669-31 PF-DQ 100-6 100-3 94-5 71-4 82-4 56-0	72 19 25 41 83 213 11 1 4 0 0 0 471 405 AT 91 10 25 31 91 23 0	13 16 42 2 4 8 3 2 0 0 0 90 99 99 BL 11 47 3 18 6 2 1	53 13 15 17 28 65 9 1 1 0 0 204 234 ST 52 15 21 32 30 14	635-20.4 578-18.6 476-15.3 200-8.6 243-7.8 174-5.6 128-4.1 10-1.1 11-0.9 3-0.7 13-0.6 2461-79.3 2319-74.8 PtsAvg. 515-18.3 447-15.9 288-10.2 275-10.1 189-6.7 158-6.0
Player Dillard Brown Rolle Arnold Parks Jackson Tookes Collinsworth Cox Young Haynes FSU Opponents 1980-81 RECORD: 17-11 Player Dillard Rolle Bozeman Anderson Parks Arnold Tookes Gilmore	31 31 31 31 31 31 31 31 4 5 31 31 31 31 31 31 22 4 5 28 28 28 28 26 12 28	1090 1097 999 432 857 1146 430 39 54 11 13 6170 6170 6170 HOME: 8-2 MinAvg. 985-35.2 900-32.1 727-26.0 906-33.6 834-29.8 438-16.8 120-10.0 510-18.2	239-458 230-356 197-322 68-167 93-188 74-173 53-112 3-9 3-10 1-3 1-4 964-1811 968-1942 AWAY: 5-6 FGM-FGA 182-372 168-297 122-235 108-182 70-167 53-137 16-50 33-74	.521 .646 .611 .407 .494 .427 .473 .333 .300 .333 .250 .532 .498 NEUTRAL: 4-3 Pct. .489 .565 .519 .593 .419 .386 .320 .445	151-197 119-172 82-142 64-89 56-77 26-45 22-29 4-4 5-11 1-5 1-2 529-772 383-559 FTM-FTA 151-190 111-195 44-75 59-78 49-69 52-67 16-17 26-48	.766 .691 .577 .719 .727 .577 .758 1.000 .454 .200 .500 .685 .685	130-4.1 238-7.6 245-7.9 31-1.3 69-2.2 76-2.4 118-3.8 8-0.9 7-0.5 1-0.2 1-0.2 1021-32.9 1018-32.8 RebAvg. 98-3.5 257-9.1 108-3.8 206-7.6 65-2.3 45-1.7 25-2.1 65-2.3	93-2 85-1 98-4 50-0 75-2 87-3 44-0 10-0 7-0 2-0 3-0 556-13 669-31 PF-DQ 100-6 100-3 94-5 71-4 82-4 56-0 9-0 43-0	72 19 25 41 83 213 11 1 4 0 0 471 405 AT 91 10 25 31 91 23 0 7	13 16 42 2 4 8 3 2 0 0 0 90 99 8 BL 11 47 3 18 6 2 1 8	53 13 15 17 28 65 9 1 1 0 0 204 234 ST 52 15 21 32 30 14 2 9	635-20.4 578-18.6 476-15.3 200-8.6 243-7.8 174-5.6 128-4.1 10-1.1 11-0.9 3-0.7 13-0.6 2461-79.3 2319-74.8 PtsAvg. 515-18.3 447-15.9 288-10.2 275-10.1 189-6.7 158-6.0 48-4.0 92-3.2
Player Dillard Brown Rolle Arnold Parks Jackson Tookes Collinsworth Cox Young Haynes FSU Opponents 1980-81 RECORD: 17-11 Player Dillard Rolle Bozeman Anderson Parks Arnold Tookes Gilmore Groomes Collinsworth Young	31 31 31 31 31 31 31 9 12 4 5 31 31 31 31 31 31 4 5 28 28 28 27 28 26 12 28 28 28 21 21 21 21 21 21 21 21 21 21 21 21 21	1090 1097 999 432 857 1146 430 39 54 11 13 6170 6170 6170 HOME: 8-2 MinAvg. 985-35.2 900-32.1 727-26.0 906-33.6 834-29.8 438-16.8 120-10.0 510-18.2 107-5.9 48-4.4 106-7.1	239-458 230-356 197-322 68-167 93-188 74-173 53-112 3-9 3-10 1-3 1-4 964-1811 968-1942 AWAY: 5-6 FGM-FGA 182-372 168-297 122-235 108-182 70-167 53-137 16-50 33-74 11-27 6-13 3-18	.521 .646 .611 .407 .494 .427 .473 .333 .300 .333 .250 .532 .498 NEUTRAL: 4-3 Pct. .489 .565 .519 .593 .419 .386 .320 .445 .407 .461	151-197 119-172 82-142 64-89 56-77 26-45 22-29 4-4 5-111 1-5 1-2 529-772 383-559 FTM-FTA 151-190 111-195 44-75 59-78 49-69 52-67 16-17 26-48 14-22 0-1 3-4	.766 .691 .577 .719 .727 .577 .758 1.000 .454 .200 .500 .685 .685 Pct794 .569 .586 .710 .776 .941 .541 .636 .000 .750	130-4.1 238-7.6 245-7.9 31-1.3 69-2.2 76-2.4 118-3.8 8-0.9 7-0.5 1-0.2 1-0.2 1021-32.9 1018-32.8 RebAvg. 98-3.5 257-9.1 108-3.8 206-7.6 65-2.3 45-1.7 25-2.1 65-2.3 35-1.9 11-1.0 3-0.2	93-2 85-1 98-4 50-0 75-2 87-3 44-0 10-0 7-0 2-0 3-0 556-13 669-31 PF-DQ 100-6 100-3 94-5 71-4 82-4 56-0 9-0 43-0 23-0 15-0 8-0	72 19 25 41 83 213 11 1 4 0 0 0 471 405 AT 91 10 25 31 91 23 0 7 0 3 5	13 16 42 2 4 8 3 2 0 0 0 90 99 99 BL 11 47 3 18 6 2 1 1 8 0 0 1	53 13 15 17 28 65 9 1 1 0 0 204 234 ST 52 15 21 32 30 14 2 9 8 1 6	635-20.4 578-18.6 476-15.3 200-8.6 243-7.8 174-5.6 128-4.1 10-1.1 11-0.9 3-0.7 13-0.6 2461-79.3 2319-74.8 PtsAvg. 515-18.3 447-15.9 288-10.2 275-10.1 189-6.7 158-6.0 48-4.0 92-3.2 36-2.0 12-1.1 9-0.6
Player Dillard Brown Rolle Arnold Parks Jackson Tookes Collinsworth Cox Young Haynes FSU Opponents 1980-81 RECORD: 17-11 Player Dillard Rolle Bozeman Anderson Parks Arnold Tookes Gilmore Groomes Collinsworth Young Dillard	31 31 31 31 31 31 31 9 12 4 5 31 31 31 31 31 31 4 5 28 28 28 27 28 28 28 28 28 28 28 26 10 26 26 27 28 28 28 28 28 28 28 28 28 28 28 28 28	1090 1097 999 432 857 1146 430 39 54 11 13 6170 6170 6170 HOME: 8-2 MinAvg. 985-35.2 900-32.1 727-26.0 906-33.6 834-29.8 438-16.8 120-10.0 510-18.2 107-5.9 48-4.4 106-7.1 13-2.2	239-458 230-356 197-322 68-167 93-188 74-173 53-112 3-9 3-10 1-3 1-4 964-1811 968-1942 AWAY: 5-6 FGM-FGA 182-372 168-297 122-235 108-182 70-167 53-137 16-50 33-74 11-27 6-13 3-18 0-3	.521 .646 .611 .407 .494 .427 .473 .333 .300 .333 .250 .532 .498 NEUTRAL: 4-3 Pct. .489 .565 .519 .593 .419 .386 .320 .445 .407 .461 .167	151-197 119-172 82-142 64-89 56-77 26-45 22-29 4-4 5-111 1-5 1-2 529-772 383-559 FTM-FTA 151-190 111-195 44-75 59-78 49-69 52-67 16-17 26-48 14-22 0-1 3-4 0-0	.766 .691 .577 .719 .727 .577 .758 1.000 .454 .200 .500 .685 .685 Pct794 .569 .586 .756 .710 .776 .941 .541 .636 .000 .750 .000	130-4.1 238-7.6 245-7.9 31-1.3 69-2.2 76-2.4 118-3.8 8-0.9 7-0.5 1-0.2 1-0.2 1021-32.9 1018-32.8 RebAvg. 98-3.5 257-9.1 108-3.8 206-7.6 65-2.3 45-1.7 25-2.1 65-2.3 35-1.9 11-1.0 3-0.2 0-0.0	93-2 85-1 98-4 50-0 75-2 87-3 44-0 10-0 7-0 2-0 3-0 556-13 669-31 PF-DQ 100-6 100-3 94-5 71-4 82-4 56-0 9-0 43-0 23-0 15-0 8-0 1-0	72 19 25 41 83 213 11 1 4 0 0 0 471 405 AT 91 10 25 31 91 23 0 7 0 0 3 5 1 1	13 16 42 2 4 8 3 2 0 0 0 90 99 99 8 8 11 47 3 18 6 2 1 1 8 0 1 1 1 1 1 1 1 1 1 1 1 1 1 1 1 1	53 13 15 17 28 65 9 1 1 0 0 204 234 ST 52 15 21 32 30 14 2 9 8 8 1 1 6 6 6 6 6 7 9 9 8 1 9 9 9 9 9 9 9 9 9 9 9 9 9 9 9 9	635-20.4 578-18.6 476-15.3 200-8.6 243-7.8 174-5.6 128-4.1 10-1.1 11-0.9 3-0.7 13-0.6 2461-79.3 2319-74.8 PtsAvg. 515-18.3 447-15.9 288-10.2 275-10.1 189-6.7 158-6.0 48-4.0 92-3.2 36-2.0 12-1.1 9-0.6 0-0.0
Player Dillard Brown Rolle Arnold Parks Jackson Tookes Collinsworth Cox Young Haynes FSU Opponents 1980-81 RECORD: 17-11 Player Dillard Rolle Bozeman Anderson Parks Arnold Tookes Gilmore Groomes Collinsworth Young Dillard Kuhl	31 31 31 31 31 31 31 31 31 31 31 31 31 3	1090 1097 999 432 857 1146 430 39 54 11 13 6170 6170 6170 HOME: 8-2 MinAvg. 985-35.2 900-32.1 727-26.0 906-33.6 834-29.8 438-16.8 120-10.0 510-18.2 107-5.9 48-4.4 106-7.1 13-2.2 3-1.5	239-458 230-356 197-322 68-167 93-188 74-173 53-112 3-9 3-10 1-3 1-4 964-1811 968-1942 AWAY: 5-6 FGM-FGA 182-372 168-297 122-235 108-182 70-167 53-137 16-50 33-74 11-27 6-13 3-18 0-3 0-2	.521 .646 .611 .407 .494 .427 .473 .333 .300 .333 .250 .532 .498 NEUTRAL: 4-3 Pct. .489 .565 .519 .593 .419 .386 .320 .445 .407 .461 .167 .000 .000	151-197 119-172 82-142 64-89 56-77 26-45 22-29 4-4 5-11 1-5 1-2 529-772 383-559 FTM-FTA 151-190 111-195 44-75 59-78 49-69 52-67 16-17 26-48 14-22 0-1 3-4 0-0 0-0	.766 .691 .577 .719 .727 .577 .758 1.000 .454 .200 .500 .685 .685 Pct794 .569 .586 .756 .710 .776 .941 .541 .636 .000 .750 .000 .000	130-4.1 238-7.6 245-7.9 31-1.3 69-2.2 76-2.4 118-3.8 8-0.9 7-0.5 1-0.2 1-0.2 1021-32.9 1018-32.8 RebAvg. 98-3.5 257-9.1 108-3.8 206-7.6 65-2.3 45-1.7 25-2.1 65-2.3 35-1.9 11-1.0 3-0.2 0-0.0 1-0.5	93-2 85-1 98-4 50-0 75-2 87-3 44-0 10-0 7-0 2-0 3-0 556-13 669-31 PF-DQ 100-6 100-3 94-5 71-4 82-4 56-0 9-0 43-0 23-0 15-0 8-0 1-0 0-0	72 19 25 41 83 213 11 1 4 0 0 471 405 AT 91 10 25 31 91 23 0 7 0 3 5 1 1	13 16 42 2 4 8 3 2 0 0 0 90 99 99 BL 11 47 3 18 6 2 1 8 0 0 1 0 0 1 0 0 1 0 0 1 0 0 1 0 0 1 0 0 1 0 0 1 0 0 1 0 0 1 0 0 1 0 0 0 1 0 1 0 0 1 0 0 1 0 0 1 0 0 1 0 0 1 0 0 1 0 0 1 0 0 1 0 0 0 0 0 0 0 0 1 0 0 1 0 0 1 0 0 0 1 0 0 0 1 0 0 0 0 0 0 0 0 0 0 0 0 0 1 0 0 0 0 0 0 0 0 0 0 1 0	53 13 15 17 28 65 9 1 1 0 0 204 234 ST 52 15 21 32 30 14 2 9 8 1 6 6 6 0 0	635-20.4 578-18.6 476-15.3 200-8.6 243-7.8 174-5.6 128-4.1 10-1.1 11-0.9 3-0.7 13-0.6 2461-79.3 2319-74.8 PtsAvg. 515-18.3 447-15.9 288-10.2 275-10.1 189-6.0 48-4.0 92-3.2 36-2.0 12-1.1 9-0.6 0-0.0 0-0.0
Player Dillard Brown Rolle Arnold Parks Jackson Tookes Collinsworth Cox Young Haynes FSU Opponents 1980-81 RECORD: 17-11 Player Dillard Rolle Bozeman Anderson Parks Arnold Tookes Gilmore Groomes Collinsworth Young Dillard Kuhl Matchett	31 31 31 31 31 31 31 31 31 31 31 31 31 3	1090 1097 999 432 857 1146 430 39 54 11 13 6170 6170 6170 HOME: 8-2 MinAvg. 985-35.2 900-32.1 727-26.0 906-33.6 834-29.8 438-16.8 120-10.0 510-18.2 107-5.9 48-4.4 106-7.1 13-2.2 3-1.5 3-1.5	239-458 230-356 197-322 68-167 93-188 74-173 53-112 3-9 3-10 1-3 1-4 964-1811 968-1942 AWAY: 5-6 FGM-FGA 182-372 168-297 122-235 108-182 70-167 53-137 16-50 33-74 11-27 6-13 3-18 0-3 0-2 0-1	.521 .646 .611 .407 .494 .427 .473 .333 .300 .333 .250 .532 .498 NEUTRAL: 4-3 Pct. .489 .565 .519 .593 .419 .386 .320 .445 .407 .461 .167 .000 .000	151-197 119-172 82-142 64-89 56-77 26-45 22-29 4-4 5-11 1-5 1-2 529-772 383-559 FTM-FTA 151-190 111-195 44-75 59-78 49-69 52-67 16-17 26-48 14-22 0-1 3-4 0-0 0-0 0-0	.766 .691 .577 .719 .727 .577 .758 1.000 .454 .200 .500 .685 .685 .685 Pct794 .569 .586 .756 .710 .776 .941 .636 .000 .750 .000 .000	130-4.1 238-7.6 245-7.9 31-1.3 69-2.2 76-2.4 118-3.8 8-0.9 7-0.5 1-0.2 1-0.2 1-0.2 1021-32.9 1018-32.8 RebAvg. 98-3.5 257-9.1 108-3.8 206-7.6 65-2.3 45-1.7 25-2.1 65-2.3 35-1.9 11-1.0 3-0.2 0-0.0 1-0.5 0-0.0	93-2 85-1 98-4 50-0 75-2 87-3 44-0 10-0 7-0 2-0 3-0 556-13 669-31 PF-DQ 100-6 100-3 94-5 71-4 82-4 56-0 9-0 43-0 23-0 15-0 8-0 1-0 0-0 1-0	72 19 25 41 83 213 11 1 4 0 0 0 471 405 AT 91 10 25 31 91 23 0 7 0 3 5 1 1 1 0 0	13 16 42 2 4 8 3 2 0 0 90 99 99 BL 11 47 3 18 6 2 1 1 8 0 0 0	53 13 15 17 28 65 9 1 1 0 0 204 234 ST 52 15 21 32 30 14 2 9 8 1 6 6 0 0 0 0 0 0 0 0 0 0 0 0 0 0 0 0 0	635-20.4 578-18.6 476-15.3 200-8.6 243-7.8 174-5.6 128-4.1 10-1.1 11-0.9 3-0.7 13-0.6 2461-79.3 2319-74.8 PtsAvg. 515-18.3 447-15.9 288-10.2 275-10.1 189-6.7 158-6.0 48-4.0 92-3.2 36-2.0 12-1.1 9-0.6 0-0.0 0-0.0 0-0.0
Player Dillard Brown Rolle Arnold Parks Jackson Tookes Collinsworth Cox Young Haynes FSU Opponents 1980-81 RECORD: 17-11 Player Dillard Rolle Bozeman Anderson Parks Arnold Tookes Gilmore Groomes Collinsworth Young Dillard Kuhl	31 31 31 31 31 31 31 31 31 31 31 31 31 3	1090 1097 999 432 857 1146 430 39 54 11 13 6170 6170 6170 HOME: 8-2 MinAvg. 985-35.2 900-32.1 727-26.0 906-33.6 834-29.8 438-16.8 120-10.0 510-18.2 107-5.9 48-4.4 106-7.1 13-2.2 3-1.5	239-458 230-356 197-322 68-167 93-188 74-173 53-112 3-9 3-10 1-3 1-4 964-1811 968-1942 AWAY: 5-6 FGM-FGA 182-372 168-297 122-235 108-182 70-167 53-137 16-50 33-74 11-27 6-13 3-18 0-3 0-2	.521 .646 .611 .407 .494 .427 .473 .333 .300 .333 .250 .532 .498 NEUTRAL: 4-3 Pct. .489 .565 .519 .593 .419 .386 .320 .445 .407 .461 .167 .000 .000	151-197 119-172 82-142 64-89 56-77 26-45 22-29 4-4 5-11 1-5 1-2 529-772 383-559 FTM-FTA 151-190 111-195 44-75 59-78 49-69 52-67 16-17 26-48 14-22 0-1 3-4 0-0 0-0	.766 .691 .577 .719 .727 .577 .758 1.000 .454 .200 .500 .685 .685 Pct794 .569 .586 .756 .710 .776 .941 .541 .636 .000 .750 .000 .000	130-4.1 238-7.6 245-7.9 31-1.3 69-2.2 76-2.4 118-3.8 8-0.9 7-0.5 1-0.2 1-0.2 1021-32.9 1018-32.8 RebAvg. 98-3.5 257-9.1 108-3.8 206-7.6 65-2.3 45-1.7 25-2.1 65-2.3 35-1.9 11-1.0 3-0.2 0-0.0 1-0.5	93-2 85-1 98-4 50-0 75-2 87-3 44-0 10-0 7-0 2-0 3-0 556-13 669-31 PF-DQ 100-6 100-3 94-5 71-4 82-4 56-0 9-0 43-0 23-0 15-0 8-0 1-0 0-0	72 19 25 41 83 213 11 1 4 0 0 471 405 AT 91 10 25 31 91 23 0 7 0 3 5 1 1	13 16 42 2 4 8 3 2 0 0 0 90 99 99 BL 11 47 3 18 6 2 1 8 0 0 1 0 0 1 0 0 1 0 0 1 0 0 1 0 0 1 0 0 1 0 0 1 0 0 1 0 0 1 0 0 1 0 0 0 1 0 1 0 0 1 0 0 1 0 0 1 0 0 1 0 0 1 0 0 1 0 0 1 0 0 1 0 0 0 0 0 0 0 0 1 0 0 1 0 0 1 0 0 0 1 0 0 0 1 0 0 0 0 0 0 0 0 0 0 0 0 0 1 0 0 0 0 0 0 0 0 0 0 1 0	53 13 15 17 28 65 9 1 1 0 0 204 234 ST 52 15 21 32 30 14 2 9 8 1 6 6 6 0 0	635-20.4 578-18.6 476-15.3 200-8.6 243-7.8 174-5.6 128-4.1 10-1.1 11-0.9 3-0.7 13-0.6 2461-79.3 2319-74.8 PtsAvg. 515-18.3 447-15.9 288-10.2 275-10.1 189-6.0 48-4.0 92-3.2 36-2.0 12-1.1 9-0.6 0-0.0 0-0.0

1981-82													
RECORD: 11-17	НОМ	E: 5-8 A	AWAY: 3-7 NE	UTRAL: 3-2									
Player	G	Min.	FGM-FGA	Pct.	FTM-FTA	Pct.	RebAvg.	PF-DQ	Α	T	BL	ST	PtsAvg.
Wiggins	22	808	223-388	.574	77-102	.754	213-9.7	61-1		10	4	37	523-23.8
William	28	938	167-365	.457	33-40	.825	61-2.2	76-5	11	11	3	66	367-13.1
Gilmore	28	790	125-236	.529	53-90	.589	138-4.9	95-5	1	15	20	16	303-10.8
Johnson	28	831	98-210	.466	88-118	.745	132-4.7	92-5	7	74	6	18	284-10.1
Speights	28	770	98-200	.490	28-58	.482	133-4.7	68-1		12	5	16	224-8.0
Myrick	28	630	71-159	.440	43-70	.614	85-3.0	67-5	4	13	5	30	185-6.6
Phillip	21	243	25-55	.454	18-28	.642	45-2.1	45-3		2	0	8	68-3.2
Miles	22	269	16-39	.410	8-11	.727	34-1.5	27-0	,	5	2	2	40-1.8
Watson	26	245	12-41	.285	11-13	.846	16-0.6	18-0	2	20	0	10	35-1.3
Wilkes	12	45 4	5-14 1-1	.357	4-7	.571	3-0.2	6-0		4 0	0	6 0	14-1.2
Coleman Crawford	3 5	7	0-3	1.000 .000	0-0 1-2	.000 .500	1-0.3 3-0.6	1-0 0-0		0	0	0	2-0.6 1-0.2
FSU	28	5650	850-1740	.488	368-548	.671	967-34.5	57 0	32		45	210	2068-73.8
Opponents	28	5650	851-1662	.512	418-623	.670	936-33.4	540	40		84	191	2120-75.7
1000.00													
1982-83	ном	F. 0 F	NAV. 4.7 NE	UTDAL . 2.2									
RECORD: 14-14	HOM G-GS	E: 8-5 A Min.	AWAY: 4-7 NE FGM-FGA	UTRAL: 2-2 Pct.	FT	M-FTA	Pct.	Dob Asse		PF-DQ		AT	Dia Aug
Player Wiggins	24-24	Win. 873	216-410	.527		W-F IA 2-147	.762	RebAvg. 196-8.2		82-5		AI 39	PtsAvg. 544-22.7
Martello	22-22	664	122-244	.500		2-147 33-82	.762	120-5.4		68-5		35	307-13.9
William	28-27	970	158-340	.465		i0-70	.714	48-1.7		62-1		156	366-13.1
Johnson	28-15	746	93-173	.538		i3-82	.646	122-4.4		78-2		25	239-8.5
Arnold	27-16	551	72-140	.514		57-74	.770	70-2.6		59-3		25	201-7.4
Myrick	28-7	495	56-119	.471		6-53	.679	76-2.7		56-4		24	148-5.3
Speights	22-6	292	23-69	.333	3	35-51	.686	55-2.5		33-1		5	81-3.7
Miles	26-7	420	24-60	.400	1	9-24	.792	61-2.3		56-3		14	67-2.6
Phillip	27-10	296	25-63	.397		8-32	.563	59-2.2		67-2		7	68-2.6
Watson	22-1	176	8-29	.276		1-12	.916	12-0.5		17-0		17	27-1.2
Wilkes	10-0	16	2-7	.286		0-1	.000	4-0.4		7-0		2	4-0.4
FSU	28	5675	826-1716	.481		0-653	.719	958-34.2		602		353	2122-75.8
Opponents	28	5675	845-1665	.507	4/	3-656	.721	954-34.1		597		374	2163-77.3
1983-84													
RECORD: 20-11				UTRAL: 2-1	57M 57A	B./	D.L.A.	DE DO		T0	DI.	07	Die A
RECORD: 20-11 Player	G-GS	MinAvg.	FGM-FGA	Pct.	FTM-FTA	Pct.	RebAvg.	PF-DQ	AT 10	TO	BL	ST	•
RECORD: 20-11 Player Gipson	G-GS 31-31	MinAvg. 1086-35.0	FGM-FGA 260-497	Pct. .523	106-173	.613	208-6.7	74-0	19	47	55	2	626-20.2
RECORD: 20-11 Player Gipson Martello	G-GS 31-31 31-31	MinAvg. 1086-35.0 956-30.8	FGM-FGA 260-497 180-322	Pct. .523 .559	106-173 67-86	.613 .779	208-6.7 172-5.5	74-0 82-2	19 63	47 53	55 6	2:	626-20.2 427-13.8
RECORD: 20-11 Player Gipson Martello Shaffer	G-GS 31-31 31-31 31-31	MinAvg. 1086-35.0 956-30.8 1025-33.1	FGM-FGA 260-497 180-322 132-230	Pct. .523 .559 .574	106-173 67-86 44-61	.613 .779 .721	208-6.7 172-5.5 106-3.4	74-0 82-2 83-4	19 63 146	47 53 104	55 6 9	2: 32 70	626-20.2 2 427-13.8 308-9.9
RECORD: 20-11 Player Gipson Martello	G-GS 31-31 31-31	MinAvg. 1086-35.0 956-30.8 1025-33.1 879-29.3	FGM-FGA 260-497 180-322 132-230 109-211	Pct. .523 .559 .574 .517	106-173 67-86	.613 .779 .721 .507	208-6.7 172-5.5 106-3.4 148-4.9	74-0 82-2	19 63 146 6	47 53 104 35	55 6 9 23	2: 3: 70 2:	1 626-20.2 2 427-13.8 0 308-9.9 5 255-8.5
RECORD: 20-11 Player Gipson Martello Shaffer Allen	G-GS 31-31 31-31 31-31 30-29	MinAvg. 1086-35.0 956-30.8 1025-33.1	FGM-FGA 260-497 180-322 132-230	Pct. .523 .559 .574	106-173 67-86 44-61 37-73	.613 .779 .721	208-6.7 172-5.5 106-3.4	74-0 82-2 83-4 99-6	19 63 146	47 53 104	55 6 9	2° 30 70 29 60	1 626-20.2 2 427-13.8 0 308-9.9 5 255-8.5 2 236-8.4
RECORD: 20-11 Player Gipson Martello Shaffer Allen William	G-GS 31-31 31-31 31-31 30-29 28-27	MinAvg. 1086-35.0 956-30.8 1025-33.1 879-29.3 996-35.6	FGM-FGA 260-497 180-322 132-230 109-211 103-201	Pct. .523 .559 .574 .517	106-173 67-86 44-61 37-73 30-44	.613 .779 .721 .507 .682	208-6.7 172-5.5 106-3.4 148-4.9 60-2.1	74-0 82-2 83-4 99-6 78-3	19 63 146 6 215	47 53 104 35 131	55 6 9 23 2	2° 33 70 29 62	1 626-20.2 2 427-13.8 308-9.9 5 255-8.5 2 236-8.4 7 195-6.3
RECORD: 20-11 Player Gipson Martello Shaffer Allen William Arnold	G-GS 31-31 31-31 31-31 30-29 28-27 31-1	MinAvg. 1086-35.0 956-30.8 1025-33.1 879-29.3 996-35.6 415-13.4	FGM-FGA 260-497 180-322 132-230 109-211 103-201 55-102	Pct523 .559 .574 .517 .512 .539	106-173 67-86 44-61 37-73 30-44 85-101	.613 .779 .721 .507 .682 .842	208-6.7 172-5.5 106-3.4 148-4.9 60-2.1 76-2.5	74-0 82-2 83-4 99-6 78-3 37-0	19 63 146 6 215 25	47 53 104 35 131 27	55 6 9 23 2 2	2° 3° 7° 29 6° 1°	1 626-20.2 2 427-13.8 0 308-9.9 5 255-8.5 2 236-8.4 7 195-6.3
RECORD: 20-11 Player Gipson Martello Shaffer Allen William Arnold Myrick	G-GS 31-31 31-31 31-31 30-29 28-27 31-1 30-1 21-0 17-0	MinAvg. 1086-35.0 956-30.8 1025-33.1 879-29.3 996-35.6 415-13.4 333-11.1 180-8.6 125-7.3	FGM-FGA 260-497 180-322 132-230 109-211 103-201 55-102 43-91 21-40 12-22	Pct523 .559 .574 .517 .512 .539 .473 .525	106-173 67-86 44-61 37-73 30-44 85-101 20-30 11-18 8-18	.613 .779 .721 .507 .682 .842 .667 .611	208-6.7 172-5.5 106-3.4 148-4.9 60-2.1 76-2.5 69-2.3 48-2.3 25-1.5	74-0 82-2 83-4 99-6 78-3 37-0 44-0 25-0 22-0	19 63 146 6 215 25 23 9	47 53 104 35 131 27 30 21 5	55 6 9 23 2 2 5 0	2: 3: 70 2: 6: 11	1 626-20.2 2 427-13.8 0 308-9.9 5 255-8.5 2 236-8.4 7 195-6.3 7 106-3.5 2 53-2.5 1 32-1.9
RECORD: 20-11 Player Gipson Martello Shaffer Allen William Arnold Myrick Speights Miles Farrar	G-GS 31-31 31-31 31-31 30-29 28-27 31-1 30-1 21-0 17-0 25-4	MinAvg. 1086-35.0 956-30.8 1025-33.1 879-29.3 996-35.6 415-13.4 333-11.1 180-8.6 125-7.3 185-7.4	FGM-FGA 260-497 180-322 132-230 109-211 103-201 55-102 43-91 21-40 12-22 15-38	Pct523 .559 .574 .517 .512 .539 .473 .525 .545 .395	106-173 67-86 44-61 37-73 30-44 85-101 20-30 11-18 8-18 10-12	.613 .779 .721 .507 .682 .842 .667 .611 .444	208-6.7 172-5.5 106-3.4 148-4.9 60-2.1 76-2.5 69-2.3 48-2.3 25-1.5 12-0.5	74-0 82-2 83-4 99-6 78-3 37-0 44-0 25-0 22-0 19-1	19 63 146 6 215 25 23 9 4	47 53 104 35 131 27 30 21 5	55 6 9 23 2 2 5 0 0	2: 3: 70 2: 6: 11: 1:	1 626-20.2 2 427-13.8 0 308-9.9 5 255-8.5 2 236-8.4 195-6.3 7 106-3.5 2 53-2.5 1 32-1.9 2 40-1.6
RECORD: 20-11 Player Gipson Martello Shaffer Allen William Arnold Myrick Speights Miles Farrar Johnson	G-GS 31-31 31-31 31-31 30-29 28-27 31-1 30-1 21-0 17-0 25-4 12-0	MinAvg. 1086-35.0 956-30.8 1025-33.1 879-29.3 996-35.6 415-13.4 333-11.1 180-8.6 125-7.3 185-7.4	FGM-FGA 260-497 180-322 132-230 109-211 103-201 55-102 43-91 21-40 12-22 15-38 4-12	Pct523 .559 .574 .517 .512 .539 .473 .525 .545 .395	106-173 67-86 44-61 37-73 30-44 85-101 20-30 11-18 8-18 10-12 6-10	.613 .779 .721 .507 .682 .842 .667 .611 .444	208-6.7 172-5.5 106-3.4 148-4.9 60-2.1 76-2.5 69-2.3 48-2.3 25-1.5 12-0.5 7-0.6	74-0 82-2 83-4 99-6 78-3 37-0 44-0 25-0 22-0 19-1 4-0	19 63 146 6 215 25 23 9 4 16	47 53 104 35 131 27 30 21 5 18	55 6 9 23 2 2 5 0 0 0	2: 33: 70: 2: 6: 11: 11:	1 626-20.2 2 427-13.8 308-9.9 5 255-8.5 2 236-8.4 7 195-6.3 7 106-3.5 5 32-1.9 2 40-1.6 1 14-1.2
RECORD: 20-11 Player Gipson Martello Shaffer Allen William Arnold Myrick Speights Miles Farrar Johnson Watson	G-GS 31-31 31-31 31-31 30-29 28-27 31-1 30-1 21-0 17-0 25-4 12-0 4-0	MinAvg. 1086-35.0 956-30.8 1025-33.1 879-29.3 996-35.6 415-13.4 333-11.1 180-8.6 125-7.3 185-7.4 48-4.0	FGM-FGA 260-497 180-322 132-230 109-211 103-201 55-102 43-91 21-40 12-22 15-38 4-12 2-3	Pct523 .559 .574 .517 .512 .539 .473 .525 .545 .395 .333 .667	106-173 67-86 44-61 37-73 30-44 85-101 20-30 11-18 8-18 10-12 6-10 1-2	.613 .779 .721 .507 .682 .842 .667 .611 .444 .833 .600	208-6.7 172-5.5 106-3.4 148-4.9 60-2.1 76-2.5 69-2.3 48-2.3 25-1.5 12-0.5 7-0.6 2-0.5	74-0 82-2 83-4 99-6 78-3 37-0 44-0 25-0 22-0 19-1 4-0 1-0	19 63 146 6 215 25 23 9 4 16 1	47 53 104 35 131 27 30 21 5 18 5	55 6 9 23 2 2 5 0 0 0 0 3	2: 3: 7(2: 6: 11: 11:	1 626-20.2 2 427-13.8 308-9.9 255-8.5 2 236-8.4 7 195-6.3 7 106-3.5 2 53-2.5 32-1.9 40-1.6 1 14-1.2 1 5-1.1
RECORD: 20-11 Player Gipson Martello Shaffer Allen William Arnold Myrick Speights Miles Farrar Johnson Watson FSU	G-GS 31-31 31-31 30-29 28-27 31-1 30-1 21-0 17-0 25-4 12-0 4-0 31	MinAvg. 1086-35.0 956-30.8 1025-33.1 879-29.3 996-35.6 415-13.4 333-11.1 180-8.6 125-7.3 185-7.4 48-4.0 18-4.5 6250	FGM-FGA 260-497 180-322 132-230 109-211 103-201 55-102 43-91 21-40 12-22 15-38 4-12 2-3 936-1769	Pct523 .559 .574 .517 .512 .539 .473 .525 .545 .395 .333 .667 .529	106-173 67-86 44-61 37-73 30-44 85-101 20-30 11-18 8-18 10-12 6-10 1-2 426-630	.613 .779 .721 .507 .682 .842 .667 .611 .444 .833 .600	208-6.7 172-5.5 106-3.4 148-4.9 60-2.1 76-2.5 69-2.3 48-2.3 25-1.5 12-0.5 7-0.6 2-0.5 999-32.2	74-0 82-2 83-4 99-6 78-3 37-0 44-0 25-0 22-0 19-1 4-0 1-0 569	19 63 146 6 215 25 23 9 4 16 1 7	47 53 104 35 131 27 30 21 5 18 5 2	555 66 99 23 2 2 2 5 0 0 0 0 105	2 33 70 29 66 11 11	1 626-20.2 2 427-13.8 308-9.9 255-8.5 2 236-8.4 7 195-6.3 7 106-3.5 2 32-1.9 40-1.6 1 14-1.2 1 5-1.1 1 2298-74.1
RECORD: 20-11 Player Gipson Martello Shaffer Allen William Arnold Myrick Speights Miles Farrar Johnson Watson	G-GS 31-31 31-31 31-31 30-29 28-27 31-1 30-1 21-0 17-0 25-4 12-0 4-0	MinAvg. 1086-35.0 956-30.8 1025-33.1 879-29.3 996-35.6 415-13.4 333-11.1 180-8.6 125-7.3 185-7.4 48-4.0	FGM-FGA 260-497 180-322 132-230 109-211 103-201 55-102 43-91 21-40 12-22 15-38 4-12 2-3	Pct523 .559 .574 .517 .512 .539 .473 .525 .545 .395 .333 .667	106-173 67-86 44-61 37-73 30-44 85-101 20-30 11-18 8-18 10-12 6-10 1-2	.613 .779 .721 .507 .682 .842 .667 .611 .444 .833 .600	208-6.7 172-5.5 106-3.4 148-4.9 60-2.1 76-2.5 69-2.3 48-2.3 25-1.5 12-0.5 7-0.6 2-0.5	74-0 82-2 83-4 99-6 78-3 37-0 44-0 25-0 22-0 19-1 4-0 1-0	19 63 146 6 215 25 23 9 4 16 1	47 53 104 35 131 27 30 21 5 18 5	55 6 9 23 2 2 5 0 0 0 0 3	2 33 70 22 66 11 11 11 11 11 11 11 11 11 11 11 11	1 626-20.2 2 427-13.8 308-9.9 255-8.5 2 236-8.4 7 195-6.3 7 106-3.5 2 32-1.9 40-1.6 1 14-1.2 1 5-1.1 1 2298-74.1
RECORD: 20-11 Player Gipson Martello Shaffer Allen William Arnold Myrick Speights Miles Farrar Johnson Watson FSU Opponents	G-GS 31-31 31-31 30-29 28-27 31-1 30-1 21-0 17-0 25-4 12-0 4-0 31	MinAvg. 1086-35.0 956-30.8 1025-33.1 879-29.3 996-35.6 415-13.4 333-11.1 180-8.6 125-7.3 185-7.4 48-4.0 18-4.5 6250	FGM-FGA 260-497 180-322 132-230 109-211 103-201 55-102 43-91 21-40 12-22 15-38 4-12 2-3 936-1769	Pct523 .559 .574 .517 .512 .539 .473 .525 .545 .395 .333 .667 .529	106-173 67-86 44-61 37-73 30-44 85-101 20-30 11-18 8-18 10-12 6-10 1-2 426-630	.613 .779 .721 .507 .682 .842 .667 .611 .444 .833 .600	208-6.7 172-5.5 106-3.4 148-4.9 60-2.1 76-2.5 69-2.3 48-2.3 25-1.5 12-0.5 7-0.6 2-0.5 999-32.2	74-0 82-2 83-4 99-6 78-3 37-0 44-0 25-0 22-0 19-1 4-0 1-0 569	19 63 146 6 215 25 23 9 4 16 1 7	47 53 104 35 131 27 30 21 5 18 5 2	555 66 99 23 2 2 2 5 0 0 0 0 105	2 33 70 29 66 11 11	1 626-20.2 2 427-13.8 308-9.9 255-8.5 2 236-8.4 7 195-6.3 7 106-3.5 2 32-1.9 40-1.6 1 14-1.2 1 5-1.1 1 2298-74.1
RECORD: 20-11 Player Gipson Martello Shaffer Allen William Arnold Myrick Speights Miles Farrar Johnson Watson FSU Opponents	G-GS 31-31 31-31 31-31 30-29 28-27 31-1 30-1 21-0 17-0 25-4 12-0 4-0 31 31	MinAvg. 1086-35.0 956-30.8 1025-33.1 879-29.3 996-35.6 415-13.4 333-11.1 180-8.6 125-7.3 185-7.4 48-4.0 18-4.5 6250 6250	FGM-FGA 260-497 180-322 132-230 109-211 103-201 55-102 43-91 21-40 12-22 15-38 4-12 2-3 936-1769 867-1837	Pct523 .559 .574 .517 .512 .539 .473 .525 .545 .395 .333 .667 .529 .472	106-173 67-86 44-61 37-73 30-44 85-101 20-30 11-18 8-18 10-12 6-10 1-2 426-630	.613 .779 .721 .507 .682 .842 .667 .611 .444 .833 .600	208-6.7 172-5.5 106-3.4 148-4.9 60-2.1 76-2.5 69-2.3 48-2.3 25-1.5 12-0.5 7-0.6 2-0.5 999-32.2	74-0 82-2 83-4 99-6 78-3 37-0 44-0 25-0 22-0 19-1 4-0 1-0 569	19 63 146 6 215 25 23 9 4 16 1 7	47 53 104 35 131 27 30 21 5 18 5 2	555 66 99 23 2 2 2 5 0 0 0 0 105	2 33 70 29 66 11 11	1 626-20.2 2 427-13.8 308-9.9 255-8.5 2 236-8.4 7 195-6.3 7 106-3.5 2 32-1.9 40-1.6 1 14-1.2 1 5-1.1 1 2298-74.1
RECORD: 20-11 Player Gipson Martello Shaffer Allen William Arnold Myrick Speights Miles Farrar Johnson Watson FSU Opponents 1984-85 RECORD: 14-16	G-GS 31-31 31-31 31-31 30-29 28-27 31-1 30-1 21-0 17-0 25-4 12-0 4-0 31 31	MinAvg. 1086-35.0 956-30.8 1025-33.1 879-29.3 996-35.6 415-13.4 333-11.1 180-8.6 125-7.3 185-7.4 48-4.0 18-4.5 6250 6250	FGM-FGA 260-497 180-322 132-230 109-211 103-201 55-102 43-91 21-40 12-22 15-38 4-12 2-3 936-1769 867-1837	Pct523 .559 .574 .517 .512 .539 .473 .525 .545 .395 .333 .667 .529 .472	106-173 67-86 44-61 37-73 30-44 85-101 20-30 11-18 8-18 10-12 6-10 1-2 426-630 395-602	.613 .779 .721 .507 .682 .842 .667 .611 .444 .833 .600 .500	208-6.7 172-5.5 106-3.4 148-4.9 60-2.1 76-2.5 69-2.3 48-2.3 25-1.5 12-0.5 7-0.6 2-0.5 999-32.2 1025-33.1	74-0 82-2 83-4 99-6 78-3 37-0 44-0 25-0 22-0 19-1 4-0 1-0 569 587	19 63 146 6 215 25 23 9 4 16 1 7 534 440	47 53 104 35 131 27 30 21 5 18 8 5 2 477 487	55 6 9 23 2 5 0 0 0 0 105 59	2 33 33 77 24 66 66 11 11 11 11 11 11 11 11 11 11 11	1 626-20.2 2 427-13.8 308-9.9 255-8.5 2 236-8.4 7 195-6.3 7 106-3.5 2 53-2.5 32-1.9 40-1.6 1 14-1.2 5-1.1 2298-74.1 3 2129-68.7
RECORD: 20-11 Player Gipson Martello Shaffer Allen William Arnold Myrick Speights Miles Farrar Johnson Watson FSU Opponents 1984-85 RECORD: 14-16 Player	G-GS 31-31 31-31 31-31 30-29 28-27 31-1 30-1 21-0 17-0 25-4 12-0 4-0 31 31	MinAvg. 1086-35.0 956-30.8 1025-33.1 879-29.3 996-35.6 415-13.4 333-11.1 180-8.6 125-7.3 185-7.4 48-4.0 18-4.5 6250 6250 6250	FGM-FGA 260-497 180-322 132-230 109-211 103-201 55-102 43-91 21-40 12-22 15-38 4-12 2-3 936-1769 867-1837	Pct523 .559 .574 .517 .512 .539 .473 .525 .545 .395 .333 .667 .529 .472	106-173 67-86 44-61 37-73 30-44 85-101 20-30 11-18 8-18 10-12 6-10 1-2 426-630 395-602	.613 .779 .721 .507 .682 .842 .667 .611 .444 .833 .600 .500 .676 .656	208-6.7 172-5.5 106-3.4 148-4.9 60-2.1 76-2.5 69-2.3 48-2.3 25-1.5 12-0.5 7-0.6 2-0.5 999-32.2 1025-33.1	74-0 82-2 83-4 99-6 78-3 37-0 44-0 25-0 22-0 19-1 4-0 1-0 569 587	19 63 146 6 215 25 23 9 4 16 1 7 534 440	47 53 104 35 131 27 30 21 5 18 5 2 477 487	55 6 9 23 2 5 0 0 0 105 59	2 33 33 77 22 36 66 66 11 11 11 11 11 11 11 11 11 11 11	1 626-20.2 2 427-13.8 308-9.9 255-8.5 2 236-8.4 7 195-6.3 7 106-3.5 2 32-1.9 40-1.6 1 14-1.2 1 5-1.1 2298-74.1 3 2129-68.7
RECORD: 20-11 Player Gipson Martello Shaffer Allen William Arnold Myrick Speights Miles Farrar Johnson Watson FSU Opponents 1984-85 RECORD: 14-16 Player Gipson	G-GS 31-31 31-31 31-31 30-29 28-27 31-1 30-1 21-0 17-0 25-4 12-0 4-0 31 31 31	MinAvg. 1086-35.0 956-30.8 1025-33.1 879-29.3 996-35.6 415-13.4 333-11.1 180-8.6 125-7.3 185-7.4 48-4.0 18-4.5 6250 6250 6250	FGM-FGA 260-497 180-322 132-230 109-211 103-201 55-102 43-91 21-40 12-22 15-38 4-12 2-3 936-1769 867-1837	Pct523 .559 .574 .517 .512 .539 .473 .525 .545 .395 .333 .667 .529 .472 UTRAL: 3-2 Pct483	106-173 67-86 44-61 37-73 30-44 85-101 20-30 11-18 8-18 10-12 6-10 1-2 426-630 395-602	.613 .779 .721 .507 .682 .842 .667 .611 .444 .833 .600 .500 .676 .656	208-6.7 172-5.5 106-3.4 148-4.9 60-2.1 76-2.5 69-2.3 48-2.3 25-1.5 12-0.5 7-0.6 2-0.5 999-32.2 1025-33.1	74-0 82-2 83-4 99-6 78-3 37-0 44-0 25-0 22-0 19-1 4-0 1-0 569 587	19 63 146 6 215 25 23 9 4 16 1 7 534 440	47 53 104 35 131 27 30 21 5 18 5 2 477 487	55 6 9 23 2 2 5 0 0 0 0 105 59	2 2 33 33 77 22 36 66 31 11 11 12 26 20 8	1 626-20.2 2 427-13.8 308-9.9 255-8.5 2 236-8.4 7 195-6.3 7 106-3.5 2 32-1.9 2 40-1.6 1 14-1.2 1 5-1.1 2298-74.1 3 2129-68.7
RECORD: 20-11 Player Gipson Martello Shaffer Allen William Arnold Myrick Speights Miles Farrar Johnson Walson FSU Opponents 1984-85 RECORD: 14-16 Player Gipson Allen	G-GS 31-31 31-31 31-31 30-29 28-27 31-1 30-1 21-0 4-0 31 31 HOM G-GS 30-30 28-27	MinAvg. 1086-35.0 956-30.8 1025-33.1 879-29.3 996-35.6 415-13.4 333-11.1 180-8.6 125-7.3 185-7.4 48-4.0 18-4.5 6250 6250	FGM-FGA 260-497 180-322 132-230 109-211 103-201 55-102 43-91 21-40 12-22 15-38 4-12 2-3 936-1769 867-1837	Pct523 .559 .574 .517 .512 .539 .473 .525 .545 .395 .333 .667 .529 .472 UTRAL: 3-2 Pct483 .531	106-173 67-86 44-61 37-73 30-44 85-101 20-30 11-18 8-18 10-12 6-10 1-2 426-630 395-602 FTM-FTA 96-150 62-101	.613 .779 .721 .507 .682 .842 .667 .611 .444 .833 .600 .500 .676 .656	208-6.7 172-5.5 106-3.4 148-4.9 60-2.1 76-2.5 69-2.3 48-2.3 25-1.5 12-0.5 7-0.6 2-0.5 999-32.2 1025-33.1	74-0 82-2 83-4 99-6 78-3 37-0 44-0 25-0 22-0 19-1 4-0 1-0 569 587	19 63 146 6 215 25 23 9 4 16 1 7 534 440	47 53 104 35 131 27 30 21 5 18 5 2 477 487	555 6 9 233 2 2 2 5 5 0 0 0 3 3 0 105 59	2 2 3 3 3 7 7 7 7 7 7 7 7 7 7 7 7 7 7 7	1 626-20.2 2 427-13.8 308-9.9 5 255-8.5 2 236-8.4 7 195-6.3 7 106-3.5 2 32-1.9 2 40-1.6 1 14-1.2 1 5-1.1 2298-74.1 3 2129-68.7
RECORD: 20-11 Player Gipson Martello Shaffer Allen William Arnold Myrick Speights Miles Farrar Johnson Watson FSU Opponents 1984-85 RECORD: 14-16 Player Gipson Allen Farrar	G-GS 31-31 31-31 31-31 30-29 28-27 31-1 30-1 21-0 17-0 25-4 12-0 4-0 31 31 HOM G-GS 30-30 28-27 30-30	MinAvg. 1086-35.0 956-30.8 1025-33.1 879-29.3 996-35.6 415-13.4 333-11.1 180-8.6 125-7.3 185-7.4 48-4.0 18-4.5 6250 6250 E: 9-5 MinAvg. 1040-33.2 1005-33.5	FGM-FGA 260-497 180-322 132-230 109-211 103-201 55-102 43-91 21-40 12-22 15-38 4-12 2-3 936-1769 867-1837	Pct523 .559 .574 .517 .512 .539 .473 .525 .545 .335 .333 .667 .529 .472 UTRAL: 3-2 Pct483 .531 .509	106-173 67-86 44-61 37-73 30-44 85-101 20-30 11-18 8-18 10-12 6-10 1-2 426-630 395-602 FTM-FTA 96-150 62-101 40-55	.613 .779 .721 .507 .682 .842 .667 .611 .444 .833 .600 .500 .676 .656	208-6.7 172-5.5 106-3.4 148-4.9 60-2.1 76-2.5 69-2.3 48-2.3 25-1.5 12-0.5 7-0.6 2-0.5 999-32.2 1025-33.1	74-0 82-2 83-4 99-6 78-3 37-0 44-0 25-0 22-0 19-1 4-0 1-0 569 587 PF-DQ 87-2 83-4 92-6	19 63 146 6 215 25 23 9 4 16 1 7 534 440	47 53 104 35 131 27 30 21 5 18 5 2 477 487	555 6 9 23 2 2 2 5 5 0 0 0 3 3 0 105 59 BL 47 288 8	2 2 3 3 3 7 7 7 7 7 7 7 7 7 7 7 7 7 7 7	1 626-20.2 2 427-13.8 308-9.9 255-8.5 2 236-8.4 7 195-6.3 7 106-3.5 2 32-1.9 2 40-1.6 1 14-1.2 1 5-1.1 2298-74.1 2129-68.7 PtsAvg. 568-18.9 7 436-15.6 2 316-10.5
RECORD: 20-11 Player Gipson Martello Shaffer Allen William Arnold Myrick Speights Miles Farrar Johnson Watson FSU Opponents 1984-85 RECORD: 14-16 Player Gipson Allen Farrar Shaffer	G-GS 31-31 31-31 31-31 30-29 28-27 31-1 30-1 21-0 17-0 25-4 12-0 4-0 31 31 HOM G-GS 30-30 28-27 30-30 28-27	MinAvg. 1086-35.0 956-30.8 1025-33.1 879-29.3 996-35.6 415-13.4 333-11.1 180-8.6 125-7.3 185-7.4 48-4.0 18-4.5 6250 6250 E: 9-5 MinAvg. 1040-35.0 901-32.2 1005-33.5 849-30.3	FGM-FGA 260-497 180-322 132-230 109-211 103-201 55-102 43-91 21-40 12-22 15-38 4-12 2-3 936-1769 867-1837	Pct523 .559 .574 .517 .512 .539 .473 .525 .545 .395 .333 .667 .529 .472 UTRAL: 3-2 Pct483 .531 .509 .453	106-173 67-86 44-61 37-73 30-44 85-101 20-30 11-18 8-18 10-12 6-10 1-2 426-630 395-602 FTM-FTA 96-150 62-101 40-55 49-74	.613 .779 .721 .507 .682 .842 .667 .611 .444 .833 .600 .500 .676 .656	208-6.7 172-5.5 106-3.4 148-4.9 60-2.1 76-2.5 69-2.3 48-2.3 25-1.5 12-0.5 7-0.6 2-0.5 999-32.2 1025-33.1	74-0 82-2 83-4 99-6 78-3 37-0 44-0 25-0 22-0 19-1 4-0 1-0 569 587 PF-DQ 87-2 83-4 92-6 88-4	19 63 146 6 215 25 23 9 4 16 1 7 534 440	47 53 104 35 131 27 30 21 5 18 5 2 477 487	55 6 9 23 2 2 5 0 0 0 0 105 59 BL 47 28 8 6	2 2 3 3 7 7 7 2 1 6 6 6 6 6 6 6 6 6 6 6 6 6 6 6 6 6 6	1 626-20.2 2 427-13.8 308-9.9 255-8.5 2 236-8.4 7 195-6.3 7 106-3.5 2 32-1.9 2 40-1.6 1 14-1.2 5-1.1 2298-74.1 2129-68.7 PtsAvg. 568-18.9 7 436-15.6 2 316-10.5 1 292-10.4
RECORD: 20-11 Player Gipson Martello Shaffer Allen William Arnold Myrick Speights Miles Farrar Johnson Watson FSU Opponents 1984-85 RECORD: 14-16 Player Gipson Allen Farrar	G-GS 31-31 31-31 31-31 30-29 28-27 31-1 30-1 21-0 17-0 25-4 12-0 4-0 31 31 HOM G-GS 30-30 28-27 30-30	MinAvg. 1086-35.0 956-30.8 1025-33.1 879-29.3 996-35.6 415-13.4 333-11.1 180-8.6 125-7.3 185-7.4 48-4.0 18-4.5 6250 6250 E: 9-5 MinAvg. 1040-33.2 1005-33.5	FGM-FGA 260-497 180-322 132-230 109-211 103-201 55-102 43-91 21-40 12-22 15-38 4-12 2-3 936-1769 867-1837	Pct523 .559 .574 .517 .512 .539 .473 .525 .545 .335 .333 .667 .529 .472 UTRAL: 3-2 Pct483 .531 .509	106-173 67-86 44-61 37-73 30-44 85-101 20-30 11-18 8-18 10-12 6-10 1-2 426-630 395-602 FTM-FTA 96-150 62-101 40-55	.613 .779 .721 .507 .682 .842 .667 .611 .444 .833 .600 .500 .676 .656	208-6.7 172-5.5 106-3.4 148-4.9 60-2.1 76-2.5 69-2.3 48-2.3 25-1.5 12-0.5 7-0.6 2-0.5 999-32.2 1025-33.1	74-0 82-2 83-4 99-6 78-3 37-0 44-0 25-0 22-0 19-1 4-0 1-0 569 587 PF-DQ 87-2 83-4 92-6	19 63 146 6 215 25 23 9 4 16 1 7 534 440	47 53 104 35 131 27 30 21 5 18 5 2 477 487	555 6 9 23 2 2 2 5 5 0 0 0 3 3 0 105 59 BL 47 288 8	2 33 33 77 24 35 36 36 36 36 36 36 36 36 36 36 36 36 36	1 626-20.2 2 427-13.8 308-9.9 255-8.5 2 236-8.4 7 195-6.3 7 106-3.5 2 32-1.9 2 40-1.6 1 14-1.2 1 5-1.1 2298-74.1 2129-68.7 PtsAvg. 568-18.9 436-15.6 2 316-10.5 2 92-10.4 302-10.1
RECORD: 20-11 Player Gipson Martello Shaffer Allen William Arnold Myrick Speights Miles Farrar Johnson Watson FSU Opponents 1984-85 RECORD: 14-16 Player Gipson Allen Farrar Shaffer Myrick	G-GS 31-31 31-31 31-31 30-29 28-27 31-1 21-0 17-0 25-4 12-0 4-0 31 31 31 HOM G-GS 30-30 28-27 30-30 28-27 30-30 28-27 30-30	MinAvg. 1086-35.0 956-30.8 1025-33.1 879-29.3 996-35.6 415-13.4 333-11.1 180-8.6 125-7.3 185-7.4 48-4.0 18-4.5 6250 6250 6250 901-32.2 1005-33.5 849-30.3 976-32.5	FGM-FGA 260-497 180-322 132-230 109-211 103-201 55-102 43-91 21-40 12-22 15-38 4-12 2-3 936-1769 867-1837 AWAY: 2-9 NE FGM-FGA 236-489 187-352 138-271 121-267 116-237	Pct523 .559 .574 .517 .512 .539 .473 .525 .545 .395 .333 .667 .529 .472 UTRAL: 3-2 Pct483 .531 .509 .453 .489	106-173 67-86 44-61 37-73 30-44 85-101 20-30 11-18 8-18 10-12 6-10 1-2 426-630 395-602 FTM-FTA 96-150 62-101 40-55 49-74 70-101	.613 .779 .721 .507 .682 .842 .667 .611 .444 .833 .600 .500 .676 .656	208-6.7 172-5.5 106-3.4 148-4.9 60-2.1 76-2.5 69-2.3 48-2.3 25-1.5 12-0.5 7-0.6 2-0.5 999-32.2 1025-33.1	74-0 82-2 83-4 99-6 78-3 37-0 44-0 25-0 22-0 19-1 4-0 1-0 569 587 PF-DQ 87-2 83-4 92-6 88-4 88-5	19 63 146 6 215 25 23 9 4 16 1 7 534 440 AT 32 14 110 171 75	47 53 104 35 131 27 30 21 5 18 5 2 477 487	555 66 99 23 22 55 00 00 1055 59 BL 47 28 8 6 6 16	2 2 3 3 3 7 7 7 7 7 7 7 7 7 7 7 7 7 7 7	1 626-20.2 2 427-13.8 308-9.9 255-8.5 2 236-8.4 7 195-6.3 7 106-3.5 2 32-1.9 2 40-1.6 1 14-1.2 1 5-1.1 2298-74.1 2129-68.7 PtsAvg. 568-18.9 436-15.6 2 316-10.5 2 92-10.4 302-10.1
RECORD: 20-11 Player Gipson Martello Shaffer Allen William Arnold Myrick Speights Miles Farrar Johnson Watson FSU Opponents 1984-85 RECORD: 14-16 Player Gipson Allen Farrar Shaffer Myrick Fitchett	G-GS 31-31 31-31 31-31 30-29 28-27 31-1 21-0 17-0 25-4 12-0 4-0 31 31 31 HOM G-GS 30-30 28-27 30-30 28-27 30-30 28-27 30-29 28-24 30-29	MinAvg. 1086-35.0 956-30.8 1025-33.1 879-29.3 996-35.6 415-13.4 333-11.1 180-8.6 125-7.3 185-7.4 48-4.0 18-4.5 6250 6250 6250 6250 6250 6250 6250 625	FGM-FGA 260-497 180-322 132-230 109-211 103-201 55-102 43-91 21-40 12-22 15-38 4-12 2-3 936-1769 867-1837 AWAY: 2-9 NE FGM-FGA 236-489 187-352 138-271 121-267 116-237 74-121	Pct523 .559 .574 .517 .512 .539 .473 .525 .545 .395 .333 .667 .529 .472 UTRAL: 3-2 Pct483 .531 .509 .453 .489 .612	106-173 67-86 44-61 37-73 30-44 85-101 20-30 11-18 8-18 10-12 6-10 1-2 426-630 395-602 FTM-FTA 96-150 62-101 40-55 49-74 70-101 51-74	.613 .779 .721 .507 .682 .842 .667 .611 .444 .833 .600 .500 .676 .656	208-6.7 172-5.5 106-3.4 148-4.9 60-2.1 76-2.5 69-2.3 48-2.3 25-1.5 12-0.5 7-0.6 2-0.5 999-32.2 1025-33.1 RebAvg. 234-7.8 190-6.8 86-2.9 96-3.4 186-6.2 109-3.8	74-0 82-2 83-4 99-6 78-3 37-0 44-0 25-0 22-0 19-1 4-0 1-0 569 587 PF-DQ 87-2 83-4 92-6 88-4 88-5 58-2	19 63 146 6 215 25 23 9 4 16 1 7 534 440 AT 32 14 110 171 75 24	47 53 104 35 131 27 30 21 5 18 5 2 477 487	555 6 99 233 2 2 2 5 50 0 0 105 59 BL 47 28 8 8 6 6 166	2 2 3 3 3 7 7 7 7 7 7 7 7 7 7 7 7 7 7 7	1 626-20.2 2 427-13.8 308-9.9 5 255-8.5 2 236-8.4 7 195-6.3 7 106-3.5 2 40-1.6 1 14-1.2 1 5-1.1 2298-74.1 2129-68.7 PtsAvg. 1 568-18.9 7 436-15.6 2 316-10.5 2 92-10.4 6 198-6.8 6 86-4.5
RECORD: 20-11 Player Gipson Martello Shaffer Allen William Arnold Myrick Speights Miles Farrar Johnson Watson FSU Opponents 1984-85 RECORD: 14-16 Player Gipson Allen Farrar Shaffer Myrick Fitchett Speights	G-GS 31-31 31-31 31-31 30-29 28-27 31-1 30-1 21-0 25-4 12-0 4-0 31 31 HOM G-GS 30-30 28-27 30-30 28-24 30-29 29-5 19-0	MinAvg. 1086-35.0 956-30.8 1025-33.1 879-29.3 996-35.6 415-13.4 333-11.1 180-8.6 125-7.3 185-7.4 48-4.0 18-4.5 6250 6250 EE: 9-5 MinAvg. 1040-35.0 901-32.2 1005-33.5 849-30.3 976-32.5 661-22.8 198-10.4	FGM-FGA 260-497 180-322 132-230 109-211 103-201 55-102 43-91 21-40 12-22 15-38 4-12 2-3 936-1769 867-1837 AWAY: 2-9 NE FGM-FGA 236-489 187-352 138-271 121-267 116-237 74-121 28-52	Pct523 .559 .574 .517 .512 .539 .473 .525 .545 .395 .333 .667 .529 .472 UTRAL: 3-2 Pct483 .531 .509 .453 .489 .612 .538	106-173 67-86 44-61 37-73 30-44 85-101 20-30 11-18 8-18 10-12 6-10 1-2 426-630 395-602 FTM-FTA 96-150 62-101 40-55 49-74 70-101 51-74 30-45	.613 .779 .721 .507 .682 .842 .667 .611 .444 .833 .600 .500 .676 .656	208-6.7 172-5.5 106-3.4 148-4.9 60-2.1 76-2.5 69-2.3 48-2.3 25-1.5 12-0.5 7-0.6 2-0.5 999-32.2 1025-33.1	74-0 82-2 83-4 99-6 78-3 37-0 44-0 25-0 22-0 19-1 4-0 1-0 569 587 PF-DQ 87-2 83-4 92-6 88-4 88-5 58-2 20-0	19 63 146 6 215 25 23 9 4 16 1 7 534 440 AT 32 14 110 171 75 24 12	47 53 104 35 131 27 30 21 5 18 5 2 477 487	555 6 9 9 23 2 2 2 5 5 0 0 0 3 3 0 0 105 59 BL 47 28 8 6 6 16 166 2 2	2 2 3 3 3 7 7 7 2 1 5 6 6 6 6 6 6 6 6 6 6 6 6 6 6 6 6 6 6	1 626-20.2 2 427-13.8 308-9.9 5 255-8.5 2 236-8.4 7 195-6.3 7 106-3.5 2 40-1.6 1 14-1.2 1 5-1.1 2298-74.1 2129-68.7 PtsAvg. 1 568-18.9 7 436-15.6 2 316-10.5 2 92-10.4 6 198-6.8 6 86-4.5
RECORD: 20-11 Player Gipson Martello Shaffer Allen William Arnold Myrick Speights Miles Farrar Johnson Watson FSU Opponents 1984-85 RECORD: 14-16 Player Gipson Allen Farrar Shaffer Myrick Fitchett Speights Carter Mabry Martin	G-GS 31-31 31-31 31-31 30-29 28-27 31-1 21-0 17-0 25-4 12-0 4-0 31 31 HOM G-GS 30-30 28-27 30-30 28-27 30-30 28-24 30-29 29-5 19-0 14-0 23-0 11-0	MinAvg. 1086-35.0 956-30.8 1025-33.1 879-29.3 996-35.6 415-13.4 333-11.1 180-8.6 125-7.3 185-7.4 48-4.0 18-4.5 6250 6250 6250 E: 9-5 MinAvg. 1040-35.0 901-32.2 1005-33.5 849-30.3 976-32.5 661-22.8 198-10.4 53-3.8 123-5.3 40-3.6	FGM-FGA 260-497 180-322 132-230 109-211 103-201 55-102 43-91 21-40 12-22 15-38 4-12 2-3 936-1769 867-1837 AWAY: 2-9 NE FGM-FGA 236-489 187-352 138-271 121-267 116-237 74-121 28-52 10-23 9-25 2-6	Pct523 .559 .574 .517 .512 .539 .473 .525 .545 .395 .333 .667 .529 .472 UTRAL: 3-2 Pct483 .531 .509 .453 .489 .612 .538 .435 .360 .333	106-173 67-86 44-61 37-73 30-44 85-101 20-30 11-18 8-18 10-12 6-10 1-2 426-630 395-602 FTM-FTA 96-150 62-101 40-55 49-74 70-101 51-74 30-45 4-6 8-15 3-3	.613 .779 .721 .507 .682 .842 .667 .611 .444 .833 .600 .500 .676 .656 .656	208-6.7 172-5.5 106-3.4 148-4.9 60-2.1 76-2.5 69-2.3 48-2.3 25-1.5 12-0.5 7-0.6 2-0.5 999-32.2 1025-33.1 RebAvg. 234-7.8 190-6.8 86-2.9 96-3.4 186-6.2 109-3.8 68-3.6 13-0.9 6-0.3 7-0.6	74-0 82-2 83-4 99-6 78-3 37-0 44-0 25-0 22-0 19-1 4-0 1-0 569 587 PF-DQ 87-2 83-4 92-6 88-4 88-5 58-2 20-0 12-0 21-1 5-0	19 63 146 6 215 25 23 9 4 16 1 7 534 440 AT 32 14 110 171 75 24 12 2 2 5	47 53 104 35 131 27 30 21 5 18 5 2 477 487 TO 58 43 78 84 69 21 24 3 3 23 2	555 66 99 23 22 55 00 00 00 1055 59 BL 47 28 8 8 6 166 166 22 1 1 00 00 00 00 00 00 00 00 00 00 00 00	2 3 3 3 7 7 7 2 1 1 1 1 1 1 1 1 1 1 1 1 1 1 1 1	1 626-20.2 2 427-13.8 308-9.9 2 55-8.5 2 236-8.4 7 195-6.3 7 106-3.5 2 53-2.5 32-1.9 2 40-1.6 1 14-1.2 1 5-1.1 2298-74.1 2129-68.7 PtsAvg. 568-18.9 436-15.6 2 316-10.5 1 292-10.4 302-10.1 198-6.8 86-4.5 2 41.7 2 66-1.1 7-0.6
RECORD: 20-11 Player Gipson Martello Shaffer Allen William Arnold Myrick Speights Miles Farrar Johnson Watson FSU Opponents 1984-85 RECORD: 14-16 Player Gipson Allen Farrar Shaffer Myrick Fitchett Speights Carter Mabry	G-GS 31-31 31-31 31-31 30-29 28-27 31-1 30-1 21-0 17-0 25-4 12-0 4-0 31 31 HOM G-GS 30-30 28-24 30-29 29-5 19-0 14-0 23-0	MinAvg. 1086-35.0 956-30.8 1025-33.1 879-29.3 996-35.6 415-13.4 333-11.1 180-8.6 125-7.3 185-7.4 48-4.0 18-4.5 6250 6250 E: 9-5 MinAvg. 1040-35.0 901-32.2 1005-33.5 849-30.3 976-32.5 661-22.8 198-10.4 53-3.8 123-5.3	FGM-FGA 260-497 180-322 132-230 109-211 103-201 55-102 43-91 21-40 12-22 15-38 4-12 2-3 936-1769 867-1837 AWAY: 2-9 NE FGM-FGA 236-489 187-352 138-271 121-267 116-237 74-121 28-52 10-23 9-25	Pct523 .559 .574 .517 .512 .539 .473 .525 .545 .395 .333 .667 .529 .472 UTRAL: 3-2 Pct483 .531 .509 .453 .489 .612 .538 .435 .360	106-173 67-86 44-61 37-73 30-44 85-101 20-30 11-18 8-18 10-12 6-10 1-2 426-630 395-602 FTM-FTA 96-150 62-101 40-55 49-74 70-101 51-74 30-45 4-6 8-15	.613 .779 .721 .507 .682 .842 .667 .611 .444 .833 .600 .500 .676 .656	208-6.7 172-5.5 106-3.4 148-4.9 60-2.1 76-2.5 69-2.3 48-2.3 25-1.5 12-0.5 7-0.6 2-0.5 999-32.2 1025-33.1	74-0 82-2 83-4 99-6 78-3 37-0 44-0 25-0 22-0 19-1 4-0 1-0 569 587 PF-DQ 87-2 83-4 92-6 88-4 88-5 58-2 20-0 12-0 21-1	19 63 146 6 215 25 23 9 4 16 1 7 534 440 AT 32 14 110 171 75 24 12 2 2 25	47 53 104 35 131 27 30 21 5 18 5 2 477 487 TO 58 43 78 84 69 21 24 24 3 3 23	555 6 99 233 2 2 2 5 5 0 0 0 0 3 3 0 0 1055 59 BL 47 28 8 8 6 6 166 166 2 1 1 0 0 0 0 1 1 0 0 0 0 1 1	2 2 3 3 7 7 7 7 7 7 7 7 7 7 7 7 7 7 7 7	1 626-20.2 2 427-13.8 308-9.9 255-8.5 2 236-8.4 7 195-6.3 7 106-3.5 2 32-1.9 40-1.6 1 14-1.2 5-1.1 2298-74.1 2129-68.7 PtsAvg. 568-18.9 7 436-15.6 2 316-10.5 1 98-6.8 6 302-10.1 1 198-6.8 6 86-4.5 24-1.7 6 26-1.1

YEAR-BY-YEAR STATS

1985-86															
RECORD: 12-17		E: 11-4	AWAY: 0-12	NEUTRA											
Player	G-GS	MinAvg			Pct.	FTM-FTA	Pct.	RebAvg.	PF-DQ	AT	TO		BL	ST	PtsAvg.
Barber	29-26	933-32.2			507	78-102	.765	69-2.4	60-1	146	138		4	52	486-16.8
Allen	27-26	849-31.4			461	67-112	.598	163-6.2	88-6	18	47		30	32	371-13.7 300-12.0
Davis Fitchett	25-24 29-29	784-31.4 865-29.8			544 615	42-52 43-61	.808 .705	110-4.4 130-4.5	58-1 62-1	97 31	63 54		3 24	32 30	295-10.2
Choice	24-9	571-23.8			484	63-79	.703	103-4.5	62-1	7	38		2 4 14	8	239-10.2
Shaffer	23-18	603-26.2			472	41-58	.707	98-4.3	78-5	85	58		9	30	177-7.7
Hunter	28-9	461-16.5			557	14-32	.438	130-4.6	57-1	9	22		6	12	190-6.8
McCloud	27-1	283-10.5			483	31-49	.633	49-1.8	35-0	26	44		2	13	115-4.4
Karasek	11-2	117-10.6	11-30		367	7-10	.700	20-1.9	18-1	5	8		1	2	29-2.6
Mabry	14-0	56-4.1	7-15		467	16-18	.889	6-0.4	7-0	8	6		0	3	30-2.2
Mateer	23-1	223-9.7	20-43		465	6-11	.545	46-2.0	34-0	29	31		0	11	46-2.0
Carter	13-0	45-3.5	10-22		454	4-6	.667	24-1.9	8-0	0	9		3	2	24-1.9
Larson	4-0	10-2.5	0-3		000	2-3	.667	2-0.5	1-0	0	1		1	1	2-0.5
FSU	29	5800	945-185		509	414-593	.698	980-33.8	568-17	461	519		97	228	2304-79.4
Opponents	29	5800	950-189	9 .	500	457-632	.723	1088-37.5	559-17	457	508		72	187	2357-81.3
1986-87															
RECORD: 19-11	G-GS	E: 14-2	AWAY: 3-8 FGM-FGA	NEUTRA		D. (FT14 FT4	D. I	D.L.A.	DE DO	4.		D.	0.7	Dir. A
Player Barber	30-29	MinAvg. 1033-34.4	191-400	Pct. .478	3PM-3PA 72-161	. Pct. .447	FTM-FTA 122-152	Pct. .803	RebAvg. 69-2.3	PF-DQ 77-2	AT 144	TO 102	BL 4	ST 38	PtsAvg. 576-19.2
Davis	30-29	957-31.9	150-311	.482	80-175	.447	54-71	.761	123-4.1	65-3	91	66	3	37	434-14.5
Allen	30-20	954-31.9	144-312	.462	0-173	.000	88-127	.693	235-7.8	98-3	28	35	22	22	376-12.6
Fitchett	30-24	835-27.8	135-236	.572	10-25	.400	59-72	.819	158-5.4	68-4	32	45	26	17	339-11.3
Choice	30-19	653-21.8	102-189	.540	0-2	.000	32-49	.653	126-4.2	76-0	6	44	22	16	236-7.9
McCloud	30-4	590-19.7	87-197	.442	14-47	.298	42-68	.618	126-4.2	57-0	43	53	2	4	230-7.7
Karasek	27-10	474-17.6	65-132	.492	0-0	.000	29-50	.580	104-3.9	76-2	7	45	1	5	159-5.9
Hunter	29-4	354-12.2	63-128	.492	0-0	.000	16-37	.432	111-3.8	49-0	4	21	8	10	142-4.9
Mateer	20-0	171-8.6	3-20	.150	2-14	.143	4-9	.444	11-0.6	14-0	25	21	0	8	12-0.6
Carter	7-0	20-2.9	2-10	.200	0-1	.000	2-2	1.000	5-0.7	7-0	0	2	0	1	6-0.9
MacPhee	5-0	9-1.8	0-5	.000	0-1	.000	0-1	.000	1-0.2	2-0	1	2	0	1	0-0.0
FSU	30	6050	942-1940	.486	178-428	.416	448-638	.702	1161-38.7	589-14	381	436	88	159	2510-83.7
Opponents	30	6050	899-2026	.444	118-295	.400	435-632	.688	1153-38.4	598-24	330	426	93	153	2351-78.4
1987-88															
		F 40.0	******	NEUTDA											
RECORD: 19-11		E: 13-2	AWAY: 3-6	NEUTRA		D. (FT14 FT4	D. (D.L.A.	DE DO			D.	0.7	Dir. A
Player McCloud	G-GS 30-30	MinAvg. 902-30.1	FGM-FGA 193-403	Pct. .479	3PM-3PA 72-159	. Pct. .453	FTM-FTA 88-112	Pct. .786	RebAvg. 111-3.7	PF-DQ 69-3	AT 105	TO 85	BL 6	ST 34	PtsAvg. 546-18.2
Dawson	30-30	902-30.1	212-393	.539	1-159	.455	111-153	.705	228-7.6	94-4	25	65	8	20	536-17.9
Mayes	30-29	780-26.0	142-299	.475	46-100	.460	66-90	.733	83-2.8	89-4	62	61	2	45	396-13.2
Hunter	30-30	868-28.9	122-207	.589	0-0	.000	37-71	.521	269-9.0	88-3	25	37	19	34	281-9.4
Polite	30-1	505-16.8	69-117	.590	0-0	.000	50-70	.714	115-3.8	47-0	7	27	4	10	188-6.3
Johnson	29-11	484-16.7	60-103	.582	9-23	.391	41-46	.891	48-1.6	29-0	48	24	0	14	170-5.9
Fitchett	30-17	493-16.4	53-115	.461	16-33	.485	23-29	.793	88-2.9	40-0	19	28	20	16	145-4.8
Mitchell	30-0	326-10.9	37-86	.430	0-0	.000	34-60	.567	22-0.7	41-1	37	33	0	16	108-3.6
Boyd	28-0	248-8.9	24-57	.421	9-23	.391	18-26	.692	19-0.7	21-0	40	28	1	10	75-2.7
White	30-0	324-10.8	20-47	.425	0-3	.000	16-44	.364	53-1.8	37-0	28	35	8	13	56-1.9
Barnes	9-0	33-4.0	5-11 6-19	.454	1-6 0-0	.167 .000	1-3	.333	4-0.4	3-0	3 2	2 5	0 1	1	12-1.3
Fedor FSU	16-0 30	89-6.2 6025	943-1857	.316 .508	154-352	.000 . 437	3-11 488-715	.273 . 682	19-1.2 1147-38.2	13-0 571-15	∠ 401	430	69	1 214	15-0.9 2528-84.3
Opponents	30	6025	865-1861	.465	138-401	.344	422-595	.709	957-31.9	627-19	365	450	94	193	2285-76.2
орронония		****					000	••		020			•		
1988-89															
RECORD: 22-8	номі	E: 13-2	AWAY: 8-3	NEUTRA	I · 1-3										
Player	G-GS	MinAvg.	FGM-FGA	Pct.	3PM-3PA	Pct.	FTM-FTA	Pct.	RebAvg.	PF-DQ	AT	TO	BL	ST	PtsAvg.
McCloud	30-28	1067-36	207-462	.448	115-262	.439	154-176	.875	109-3.6	70-1	125	97	6	53	683-22.8
Dawson	30-30	1036-35	243-460	.528	25-83	.301	118-160	.738	206-6.9	96-4	20	79	5	32	629-21.0
Mayes	23-19	645-28	126-229	.550	24-76	.316	29-39	.744	53-2.3	59-2	62	47	2	35	305-13.3
Thomas	30-23	774-26	110-213	.516	0-1	.000	76-104	.731	192-6.4	92-3	22	49	18	23	296-9.9
		835-28	122-214	.570	0-1	.000	28-45	.622	249-8.3	76-0	28	25	20	38	272-9.1
Hunter	30-30			.506	1-2	.500	78-120	.650	72-2.6	66-3	82	51	4	34	247-8.8
Hunter Mitchell	30-30 28-15	679-24	84-166	.500											
Mitchell Boyd	28-15 25-4	397-16	41-95	.432	8-25	.320	37-50	.740	55-2.2	39-0	29	23	4	19	127-5.1
Mitchell Boyd Polite	28-15 25-4 6-0	397-16 76-13	41-95 10-20	.432 .500	8-25 0-0	.320 .000	6-17	.353	23-3.8	5-0	2	3	1	1	26-4.3
Mitchell Boyd Polite Wells	28-15 25-4 6-0 9-0	397-16 76-13 27-3	41-95 10-20 9-14	.432 .500 .643	8-25 0-0 0-1	.320 .000 .000	6-17 2-3	.353 .667	23-3.8 14-1.6	5-0 6-0	2 1	3 1	1 0	1 0	26-4.3 20-2.2
Mitchell Boyd Polite Wells Johnson	28-15 25-4 6-0 9-0 27-0	397-16 76-13 27-3 158-6	41-95 10-20 9-14 13-38	.432 .500 .643 .342	8-25 0-0 0-1 6-19	.320 .000 .000 .316	6-17 2-3 16-19	.353 .667 .842	23-3.8 14-1.6 17-0.6	5-0 6-0 10-0	2 1 10	3 1 11	1 0 2	1 0 3	26-4.3 20-2.2 48-1.8
Mitchell Boyd Polite Wells Johnson White	28-15 25-4 6-0 9-0 27-0 28-0	397-16 76-13 27-3 158-6 217-8	41-95 10-20 9-14 13-38 18-25	.432 .500 .643 .342 .720	8-25 0-0 0-1 6-19 1-1	.320 .000 .000 .316 1.000	6-17 2-3 16-19 9-26	.353 .667 .842 .346	23-3.8 14-1.6 17-0.6 41-1.5	5-0 6-0 10-0 29-0	2 1 10 20	3 1 11 17	1 0 2 8	1 0 3 11	26-4.3 20-2.2 48-1.8 46-1.6
Mitchell Boyd Polite Wells Johnson White Hands	28-15 25-4 6-0 9-0 27-0 28-0 12-0	397-16 76-13 27-3 158-6 217-8 2-1	41-95 10-20 9-14 13-38 18-25 110-5	.432 .500 .643 .342 .720 12-34	8-25 0-0 0-1 6-19 1-1 .353	.320 .000 .000 .316 1.000 1-3	6-17 2-3 16-19 9-26 .333	.353 .667 .842 .346 5-7	23-3.8 14-1.6 17-0.6 41-1.5 .714	5-0 6-0 10-0 29-0 9-0.4	2 1 10 20 7-0	3 1 11 17 8	1 0 2 8 12	1 0 3 11 2	26-4.3 20-2.2 48-1.8 46-1.6 30-1.4
Mitchell Boyd Polite Wells Johnson White Hands Barnes	28-15 25-4 6-0 9-0 27-0 28-0 12-0 9-0	397-16 76-13 27-3 158-6 217-8 2-1 18-2	41-95 10-20 9-14 13-38 18-25 110-5 4-8	.432 .500 .643 .342 .720 12-34 .500	8-25 0-0 0-1 6-19 1-1 .353 0-0	.320 .000 .000 .316 1.000 1-3	6-17 2-3 16-19 9-26 .333 2-4	.353 .667 .842 .346 5-7 .500	23-3.8 14-1.6 17-0.6 41-1.5 .714 4-0.4	5-0 6-0 10-0 29-0 9-0.4 0-0	2 1 10 20 7-0 1	3 1 11 17 8 3	1 0 2 8 12 0	1 0 3 11 2 0	26-4.3 20-2.2 48-1.8 46-1.6 30-1.4 10-1.1
Mitchell Boyd Polite Wells Johnson White Hands	28-15 25-4 6-0 9-0 27-0 28-0 12-0	397-16 76-13 27-3 158-6 217-8 2-1	41-95 10-20 9-14 13-38 18-25 110-5	.432 .500 .643 .342 .720 12-34	8-25 0-0 0-1 6-19 1-1 .353	.320 .000 .000 .316 1.000 1-3	6-17 2-3 16-19 9-26 .333	.353 .667 .842 .346 5-7	23-3.8 14-1.6 17-0.6 41-1.5 .714	5-0 6-0 10-0 29-0 9-0.4	2 1 10 20 7-0	3 1 11 17 8	1 0 2 8 12	1 0 3 11 2	26-4.3 20-2.2 48-1.8 46-1.6 30-1.4

367-541

.678

1096-36.5

672-22

502

72

188

2422-80.7

.366

Opponents

30

6050

957-1989

.481

141-385

	1989-	90																
Page			HOME: 9-4	AWAY:	6-6	NEUTRAL: 1-5												
							A Pct.	FTM-FTA		Pct.	RebAvg.	PF-DQ	AT		то	BL	ST	PtsAvg.
Part 1.5	-	24-23	-	198-414	1	.478 58-161	.360	105-126		.833	81-3.4	76-4	93		94	2	52	
Charles 13-20 775-50 126-20 248 11-30 267 51-40 73-9 11-30 268 24-10 27-9 27-9 28-9 28-10 28	Thomas	31-30	1073-35	207-430)	.481 0-4	.000	105-151		.695	236-7.6	109-4	30			31	39	519-16.7
Sept 13-24																-		
Cycles C																		
Decision 1906 190																		
Mart																		
Hands																		
White 25-96 291-75 14-96 2890 1-9 1-90 1-															32	0		
Messes 4-9 7-7 7-12 500 1-1 1000 1-1 500 1-1	Wells	13-0	57-4	7-15		.467 0-2	.000	2-4		.500	4-0.3	4-0	0					16-1.2
Barries 1 1 1 1 1 1 1 1 1																		
Page																		
Page					6													
	1000-	01																
Player G-GS Min-Arg FelkerCah Pcl. SPM-SPA Pcl. SPM-SPA Pcl. FelkerTah Pcl. GPT-Ord SPT-Arg SPT-Ar			HOME: 12-2	ΛWΑV-	4-8	NEIITPAI · 5.4												
Edward 23-22 1046-33 200-385 519 12-36 233 112-169 709 204-133 227-75 97-0 61 83 85 23 254-163							Pct.	FTM-FTA	Pcf	Off -Da	f. Tot-	Ava.	PF-DO	ДΤ	TΩ	RI	ST	PtsAvn
Politic Poli	•																	
Cambars 32-6 68-52 131-306 428 38-104 346 52-73 712 41-45 88-02.7 73-1 30 43 7 25 350-100 Charles 23-7 770-24 81-178 455 15-48 313 62-87 77-33 23-86 89-3.0 63-1 103 60 8 71 228-80 Myers 32-8 462-74 23-51 45-11 31-10 300 30 37-2.8 Myers 32-8 462-74 23-51 45-11 31-10 300 30 37-2.8 Myers 32-8 462-74 23-51 45-11 31-10 300 30 34-44 818 15-29 44-14 33-1 35-50 39 1 20 85-2.7 Myers 32-8 462-74 23-51 45-11 31-10 300 30-44 818 15-29 44-14 33-1 36-2 7-2 25 25-7 7-7 31-24 Coppland 13-1 54-7 7-22 318 31-12 250 14-19 7-37 1-6 7-0.5 13-0 9-12 0-7 31-24 Reid 32-2 319-2 22-44 344 0-1 0.00 11-19 7-37 1-6 7-0.5 13-0 9-12 0-7 31-24 Reid 32-2 319-2 22-44 34-4 0-1 0.00 11-19 7-37 1-6 7-0.5 13-0 9-12 0-7 0-7 31-24 Reid 32-2 319-2 22-44 34-4 0-1 0.00 11-19 7-37 1-6 7-0.5 3-6 3-7 2-7 0-7 31-24 Reid 32-2 319-2 22-44 34-4 0-1 0.00 11-19 7-37 1-6 7-0.5 3-7 3-7 3-7 Reid 32-2 319-3 31-2 31-14	Polite																	
Debug 10-10-19 1	•																	
Name																		
Hands																		
Myers 28.9 68.0-14 23.51 A51 3.10 30.0 38.44 8.18 15.29 44.14 33.1 58 39 1 20 68.72 Coppland 13.1 94.77 7.22 318 3.12 250 14.19 7.37 1.8 7.05 13.0 9 12 0 7 31.24 Sallers 25.0 159.8 23.49 489 0.1 0.00 11-19 579 17.22 33.91 24.1 8 10 5 6 6 6.75 6 6 1.0 0 0 11-19 57.2 8 6.0 26.2 88.2 8 6.0 5 15 3 4 6 1.19 1.12 39.0 3.0 5 3 0 0 0 1.19 1.19 1.12 39.0 3 0 0 0 0 0 0 0 0 0 0 0 <																		
Copeland 3-1 94-7 7-22 318 3-12 250 14-19 5.79 17-22 3-16 24-1 8-10 5-6 5.72-6 8-10 8-10 5-6 5.72-6 8-10 8-																1		
Salmer 250 159-6 23-49 469 0-1 0.00 11-19 579 17-22 39-16 24-1 8 10 5 6 57-28 58-19 5 6 15-19 11-1	White	29-0	286-10	31-64	.484	8-19	.421	4-20	.200	18-35	53-	1.8	27-0	28	25			74-2.6
Reid 32-2 302-9 22-64 344 0-1 0.00 17-28 6.07 28-62 88-2.8 68-0 5 16 34 5 61-19 11-18 11																		
Name																		
Miler 14-1 56-4 6-16 375 5-9 556 6-6 10.00 6-3 9-0.6 3-9.0 5-3 3-0 0-2 2-31.6																	-	
FSU 32 6424 924-2010 A62 1474-46 330 542-809 5.70 453-725 1261-394 622 440 482 152 275 2537-78.3																		
Pisper G-GS																		
Page	Opponents	32	6425	883-1995	.443	171-476	.359	492-703	.700	413-64	2 1161	-36.3	652	441	503	93	231	2429-75.9
Player G-GS MinAwg. Folk-FGA Pct. SPM-3PA Pct. FTM-FTA Pct. OffDef. TotAwg. PF-DQ AT TO BL ST PtsAwg. Cassell 31-31 1046-34 2064-54 A54 58-164 3.54 100-142 7.04 40-101 141-4.5 108-5 119 92 88 56 570-184 Etchwards 30-30 107-636 197-385 5.12 12-53 226 106-142 7.47 100-165 271-90 95-2 80 90 41 48 512-171 100-185 107-385 107-385 7.52 143-324 A41 36-108 3.33 69-85 812 42-63 105-3.5 75-1 19 46 1 28 391-130 30-14	1991-9	92																
Player G-GS MinAwg. Folk-FGA Pct. SPM-3PA Pct. FTM-FTA Pct. OffDef. TotAwg. PF-DQ AT TO BL ST PtsAwg. Cassell 31-31 1046-34 2064-54 A54 58-164 3.54 100-142 7.74 4.0-101 141-4.5 108-5 119 92 88 56 570-184 Etwards 30-30 107-636 197-385 5.12 12-53 226 106-142 7.74 100-165 271-90 95-2 80 90 41 48 512-17.1 41-4.5 108-5 119 46 1 28 391-130 30-85 31-2 31-3 31-3 31-2 3	RECORD: 2	2-10	HOME: 10-3	AWAY:	7-3	NEUTRAL: 5-4												
Edwards 30-30 1076-36 197-385 512 12-53 226 106-142 7-47 106-165 271-90 95-2 80 90 41 48 512-17.1							Pct.	FTM-FTA	Pct.	OffDe	f. Tot	Avg.	PF-DQ	ΑT	TO	BL	ST	PtsAvg.
Graham 30-24 765-26 143-324 441 36-108 .333 69-85 .812 42-63 105-3.5 75-1 19 46 1 28 391-130 Sura 31-12 872-28 124-269 .461 38-98 .388 94-150 .627 39-68 107-3.5 67-0 76 72 5 41 380-12.3 Dobard 29-26 841-29 138-221 .624 0-2 .000 43-72 .597 82-113 195-6.7 73-2 .35 57 46 24 391-130 Ward 28-22 841-30 72-145 .497 22-48 .458 35-66 .530 19-71 90-32 .67-2 122 74 .6 75 201-72 Reid 30-9 494-16 38-85 .447 0-0 .000 20-46 .435 43-81 124-4.1 84-4 .8 .33 .32 .9 96-32 Wells 19-1 146-8 20-36 .556 2-8 .250 11-18 .611 11-23 .34-1.8 .60 2 .7 7 .6 .3 .53-2.8 Wells 19-1 146-8 .00-36 .556 2-8 .250 .35 .600 2-4 .60-5 .30 .1 .2 .0 .3 .17-1.5 Donald 21-0 133-6 .10-28 .357 0-2 .000 5-6 .833 .99 18-0.9 17-0 .7 .8 .0 .3 .25-1.2 Gruhl 6-0 10-2 0-5 .000 0-0 .000 1-2 .500 .3-1 .40-7 .00 .0 .1 .0 .0 .0 .0 .0 .0 .0 .0 .0 .0 .0 .0 .0	Cassell							100-142		40-101								
Suna 31-12 872-28 124-269 461 38-98 388 94-150 6.27 39-68 107-3.5 67-0 76 72 5 41 380-12.3																		
Dobard 29-26																		
Ward 28-22 841-30 72-145 4.97 22-48 .458 35-66 .530 19-71 90-32 67-2 122 74 6 75 201-72 Reid 30-9 494-16 33-85 .447 0-0 .000 20-46 .435 13-81 124-4.1 84-4 8 33 32 9 96-32 Miller 11-0 48-4 6-17 .353 2-8 250 11-18 .611 11-23 34-1.8 6-0 2 7 6 3 55-2.8 Miller 11-0 48-4 6-17 .353 2-8 250 3-5 .600 2-4 6-0.5 3-0 1 2 0 3 251-12 Donald 21-0 133-6 10-28 .55 .000 0-0 .000 1-2 .500 3-1 4-0.7 0-0 0 0 0 0 0 0 0 0 0 0																		
Wells 19-1 146-8 20-36 556 2-8 2.50 11-18 .611 11-23 34-18 6-0 2 7 6 3 53-28 Miller 11-0 48-4 6-17 .353 2-8 2.50 3-5 .600 2-4 6-0.5 3-0 1 2 0 3 17-1.5																		
Miller	Reid	30-9	494-16	38-85	.447	0-0	.000	20-46	.435	43-81	124	-4.1	84-4	8	33	32	9	96-3.2
Donald 21-0 133-6 10-28 .357 0-2 .000 5-6 .833 9-9 18-0.9 17-0 7 8 0 3 25-1.2																		
Gruh 6-0 10-2 0-5 .000 0-0 .000 1-2 .500 3-1 4-0.7 0-0 0 1 0 0 1-0.2																		
Porter 2-0 2-2 0-1 0.00 0-0 0.00 0-0 0.00 0-0 0.00 0-0 0-0.00 0-0															-			
FSU 32 6275 954-1970 .484 170-491 .346 487-734 .664 396-699 1194-38.5 595 469 482 145 290 2565-82.7 Opponents 32 6275 859-1927 .446 213-558 .382 469-677 .693 371-649 1145-36.9 590 447 518 99 223 2400-77.4 1992-93 RECORD: 25-10 HOME: 13-2 AWAY: 7-4 NEUTRAL: 5-4 Player G-GS MinAvg. FGM-FGA Pct. 3PM-3PA Pct. FTM-FTA Pct. OffDef. TotAvg. PF-DQ AT TO BL ST PtsAvg. Sura 34-34 1213-357. 241-533 .452 73-220 .332 120-188 .638 81-128 209-6.1 87-2 92 129 7 54 675-19.9 Cassell 35-35 1298-37.1 234-466 .502 50-131 .382 1123-162 .759 47-105 152-4.3 110-7 170 98 10 97 641-18.3 Dobard 35-35 1198-31.6 170-297 .572 0-1 .000 64-98 .653 76-138 214-6.1 101-3 47 72 1111 37 404-11.5 Ward 17-14 557-32.8 49-106 .462 16-50 .320 18-27 .667 9-36 45-26 32-0 93 36 5 48 132-7.8 Robinson 33-1 307-9.3 47-82 .573 0-0 .000 20-35 .571 27-38 .65-20 18-1 22 45 24 2 2 2 17-3.4 Reid 5-5 101-20.2 7-14 .500 0-0 .000 3-6 .500 10-11 21-4.2 22-0 20 22 11 15 .96-3.3 FSU 35 7125 1145-2315 .495 187-564 .332 543-807 .673 460-784 1376-39.3 606 584 554 210 322 3020-86.3 FSU 35 7125 1145-2315 .495 187-564 .332 543-807 .673 460-784 1376-39.3 606 584 554 210 322 3020-86.3 FSU 35 7125 1145-2315 .495 187-564 .332 543-807 .673 460-784 1376-39.3 606 584 554 210 322 3020-86.3																		
Proposed Name																		
RECORD: 25-10 HOME: 13-2 AWAY: 7-4 NEUTRAL: 5-4 Player G-GS MinAvg. FGM-FGA Pct. 3PM-3PA Pct. FTM-FTA Pct. OffDef. TotAvg. PF-DQ AT TO BL ST PtsAvg. Sura 34-34 1213-35.7 241-533 .452 73-220 .332 120-188 .638 81-128 209-6.1 87-2 92 129 7 54 675-19.9 Edwards 31-31 1085-35.0 224-424 .528 6-25 .240 114-158 .722 130-160 290-9.4 102-5 91 84 44 43 568-18.3 Cassell 35-35 1298-37.1 234-466 .502 50-131 .382 123-162 .759 47-105 152-4.3 110-7 170 98 10 97 641-18.3 Dobard 35-35 1105-31.6 170-297 .572 0-1 .000 64-98 .663 76-138 214-6.1 101-3 47 72 111 37 404-11.5 Ward 17-14 557-32.8 49-106 .462 16-50 .320 18-27 .667 9-36 45-2.6 32-0 93 36 5 48 132-7.8 Carroll 30-4 459-15.3 57-143 .399 26-79 .329 23-33 .697 25-52 77-2.6 70-1 22 45 21 12 157-4.6 Wells 34-10 548-16.1 66-131 .504 7-28 .250 18-34 .529 42-81 123-3.6 38-0 4 18 3 1 114-3.5 Robinson 33-1 307-9.3 47-82 .573 0-0 .000 20-35 .571 27-38 65-2.0 18-1 2 4 2 2 17-3.4 Reid 5-5 101-20.2 7-14 .500 0-0 .000 3-6 .500 10-11 21-4.2 22-0 20 22 1 1 15 96-3.3 Hands 29-6 304-10.5 37-81 .457 8-23 .348 14-29 .483 7-19 26-0.9 2-0 0 1 1 0 0 9-1.8 FSU 35 7125 1145-2315 .495 187-564 .332 543-807 .673 460-784 1376-39.3 606 584 554 210 322 3020-86.3																		
RECORD: 25-10 HOME: 13-2 AWAY: 7-2 NEUTRAL: 5-4 Player G-GS MinAvg. FGM-FGA Pct. 3PM-3PA Pct. FTM-FTA Pct. OffDef. TotAvg. PF-DQ AT TO BL ST PtsAvg. Sura 34-34 1213-35.7 241-533 .452 73-220 .332 120-188 .638 81-128 209-6.1 87-2 92 129 7 54 675-19.9 Edwards 31-31 1085-35.0 224-424 .528 6-25 .240 114-158 .722 130-160 290-9.4 102-5 91 .84 .44 43 568-18.3 Cassell 35-35 1105-31.6 170-297 .572 0-1 .000 64-98 .653 76-138 214-6.1 101-3 47 72 1111 37 404-11.5 Ward 17-14 557-32.8 49-106 .462 16-50 .320 18-27 .667 9-36 45-2.6	Opponents	32	62/5	859-1927	.446	213-558	.382	469-677	.693	3/1-64	9 1145	-36.9	590	447	518	99	223	2400-77.4
Player G-GS MinAvg. FGM-FGA Pct. 3PM-3PA Pct. FTM-FTA Pct. OffDef. TotAvg. PF-DQ AT TO BL ST PtsAvg. Sura 34-34 1213-35.7 241-533 .452 73-220 .332 120-188 .638 81-128 209-6.1 87-2 92 129 7 54 675-19.9 Edwards 31-31 1085-35.0 224-424 .528 6-25 .240 114-158 .722 130-160 290-9.4 102-5 91 84 44 43 568-18.3 Cassell 35-35 1105-31.6 170-297 572 0-1 000 64-98 .653 76-138 214-6.1 101-3 47 72 111 37 404-11.5 Ward 17-14 557-32.8 49-106 .462 16-50 .320 18-27 .667 9-36 45-2.6 32-0 93 36 5 48 132-7.8	1992-	93																
Sura 34-34 1213-35.7 241-533 .452 73-220 .332 120-188 .638 81-128 209-6.1 87-2 92 129 7 54 675-19.9 Edwards 31-31 1085-35.0 224-424 .528 6-25 .240 114-158 .722 130-160 .290-9.4 102-5 .91 .84 .44 .43 .568-18.3 Cassell 35-35 1298-37.1 234-466 .502 50-131 .382 123-162 .759 .47-105 152-4.3 110-7 .70 .98 10 .97 .641-18.3 Dobard 35-35 1105-31.6 170-297 .572 .0-1 .000 .64-98 .653 .76-138 .214-6.1 101-3 .47 .72 111 .37 .404-11.5 Ward 17-14 .557-32.8 .49-106 .462 16-50 .320 .82-7 .667 .9-36 .45-2.6 .32-0 .93 .36 .5 .48 .13							_				_							
Edwards 31-31 1085-35.0 224-424 .528 6-25 .240 114-158 .722 130-160 290-9.4 102-5 91 84 44 43 568-18.3 Cassell 35-35 1298-37.1 234-466 .502 50-131 .382 123-162 .759 47-105 152-4.3 110-7 170 98 10 97 641-18.3 Dobard 35-35 1105-31.6 170-297 .572 0-1 .000 64-98 .653 76-138 214-6.1 101-3 47 72 111 37 404-11.5 Ward 17-14 557-32.8 49-106 .462 16-50 .320 18-27 .667 9-36 45-2.6 32-0 93 36 5 48 132-7.8 Carroll 30-4 459-15.3 57-143 .399 26-79 .329 23-33 .697 25-52 77-2.6 70-1 22 45 21 12 157-4.6																		
Cassell 35-35 1298-37.1 234-466 .502 50-131 .382 123-162 .759 47-105 152-4.3 110-7 170 98 10 97 641-18.3 Dobard 35-35 1105-31.6 170-297 .572 0-1 .000 64-98 .653 76-138 214-6.1 101-3 47 72 111 37 404-11.5 Ward 17-14 557-32.8 49-106 .462 16-50 .320 18-27 .667 9-36 45-26 32-0 93 36 5 48 132-7.8 Carroll 30-4 459-15.3 57-143 .399 26-79 .329 23-33 .697 25-52 77-2.6 70-1 22 45 21 12 157-4.6 Wells 34-10 548-16.1 66-131 .504 7-28 .250 18-34 .529 42-81 123-3.6 38-0 4 18 3 1 114-3.5 Reid </td <td></td>																		
Dobard 35-35 1105-31.6 170-297 .572 0-1 .000 64-98 .653 76-138 214-6.1 101-3 47 72 111 37 404-11.5 Ward 17-14 557-32.8 49-106 .462 16-50 .320 18-27 .667 9-36 45-2.6 32-0 93 36 5 48 132-7.8 Carroll 30-4 459-15.3 57-143 .399 26-79 .329 23-33 .697 25-52 77-26 70-1 .22 45 21 12 157-46 Wells 34-10 548-16.1 .661-31 .504 7-28 .250 18-34 .529 42-81 123-3.6 38-0 4 18 3 1 114-3.5 Robinson 33-1 307-9.3 47-82 .573 0-0 .000 20-35 .571 27-38 65-2.0 18-1 2 4 2 2 2 17-3.4 Reid<																		
Ward 17-14 557-32.8 49-106 .462 16-50 .320 18-27 .667 9-36 45-2.6 32-0 93 36 5 48 132-7.8 Carroll 30-4 459-15.3 57-143 .399 26-79 .329 23-33 .697 25-52 77-2.6 70-1 22 45 21 12 157-4.6 Wells 34-10 548-16.1 66-131 .504 7-28 .250 18-34 .529 42-81 123-3.6 38-0 4 18 3 1 114-3.5 Robinson 33-1 307-9.3 47-82 .573 0-0 .000 20-35 .571 27-38 65-2.0 18-1 2 4 2 2 17-3.4 Reid 5-5 101-20.2 7-14 .500 0-0 .000 3-6 .500 10-11 21-4.2 22-0 20 22 1 15 96-3.3 Hands 29-6																		
Carroll 30-4 459-15.3 57-143 .399 26-79 .329 23-33 .697 25-52 77-2.6 70-1 22 45 21 12 157-4.6 Wells 34-10 548-16.1 66-131 .504 7-28 .250 18-34 .529 42-81 123-3.6 38-0 4 18 3 1 114-3.5 Robinson 33-1 307-9.3 47-82 .573 0-0 .000 20-35 .571 27-38 65-2.0 18-1 2 4 2 2 17-3.4 Reid 5-5 101-20.2 7-14 .500 0-0 .000 3-6 .500 10-11 21-4.2 22-0 20 22 1 15 96-3.3 Hands 29-6 304-10.5 37-81 .457 8-23 .348 14-29 .483 7-19 26-0.9 2-0 0 0 1 0 9-1.8 FSU 35 7125 <td></td>																		
Robinson 33-1 307-9.3 47-82 .573 0-0 .000 20-35 .571 27-38 65-2.0 18-1 2 4 2 2 17-3.4 Reid 5-5 101-20.2 7-14 .500 0-0 .000 3-6 .500 10-11 21-4.2 22-0 20 22 1 15 96-3.3 Hands 29-6 304-10.5 37-81 .457 8-23 .348 14-29 .483 7-19 26-0.9 2-0 0 1 0 0 9-1.8 FSU 35 7125 1145-2315 .495 187-564 .332 543-807 .673 460-784 1376-39.3 606 584 554 210 322 3020-86.3			459-15.3	57-143	.399	26-79	.329	23-33		25-52	77-	2.6						
Reid 5-5 101-20.2 7-14 .500 0-0 .000 3-6 .500 10-11 21-4.2 22-0 20 22 1 15 96-3.3 Hands 29-6 304-10.5 37-81 .457 8-23 .348 14-29 .483 7-19 26-0.9 2-0 0 1 0 0 9-1.8 FSU 35 7125 1145-2315 .495 187-564 .332 543-807 .673 460-784 1376-39.3 606 584 554 210 322 3020-86.3																		
Hands 29-6 304-10.5 37-81 .457 8-23 .348 14-29 .483 7-19 26-0.9 2-0 0 1 0 0 9-1.8 FSU 35 7125 1145-2315 .495 187-564 .332 543-807 .673 460-784 1376-39.3 606 584 554 210 322 3020-86.3																		
FSU 35 7125 1145-2315 .495 187-564 .332 543-807 .673 460-784 1376-39.3 606 584 554 210 322 3020-86.3																		

YEAR-BY-YEAR STATS

1993-	94															
RECORD: 1	13-14	HOME: 10-4	AWAY:	2-9	NEUTRAL: 1-1											
Player	G-GS	MinAvg.	FGM-FGA	Pct.	3PM-3PA	Pct.	FTM-FTA	Pct.	OffDef.	TotAvg.	PF-DQ	AT	TO	BL	ST	PtsAvg.
Sura	27-26	932-34.5	202-431	.469	52-164	.317	117-179	.654	79-134	213-7.9	67-2	121	112	19	65	573-21.2
Graham	24-17	658-27.4	103-247	.417	32-89	.360	44-58	.759	34-50	84-3.5	54-2	28	45	1	20	282-11.8
Carroll	4-4	92-23.0	18-38	.474	9-22	.409	0-3	.000	1-11	12-3.0	3-0	4	5	1	7	45-11.3
Collins	27-16	729-27.0	110-270	.407	39-120	.325	39-57	.684	46-58	104-3.9	58-1	62	62	7	37	298-11.0
Ward	16-16	574-35.9	61-167	.365	21-83	.253	25-40	.625	23-39	62-3.9	36-2	78	42	2	44	168-10.5
Robinson	26-22	678-26.1	79-156	.506	0-0	.000	35-63	.556	49-106	155-6.0	57-2	11	46 37	5	9	193-7.4
Reid Luchman	27-19 27-8	643-23.8 495-18.3	73-156 59-114	.468 .518	0-2 0-0	.000 .000	41-73 38-53	.562 .717	82-85 42-67	167-6.2 109-4.0	101-10 79-4	13 14	37 35	54 12	13 12	187-6.9 156-5.8
Cooper	7-1	90-12.9	12-30	.400	1-6	.167	4-9	.444	5-6	11-1.6	12-0	8	9	1	6	29-4.1
Shepherd	24-2	199-8.3	21-56	.375	11-29	.379	18-21	.857	6-19	25-1.0	17-0	19	17	1	10	71-3.0
Kerner	18-2	178-9.9	16-29	.552	0-0	.000	13-21	.619	6-24	30-1.7	19-0	6	9	5	2	45-2.5
Bryant	9-1	82-9.1	2-8	.250	1-3	.333	15-17	.882	1-2	3-0.3	7-0	7	8	0	5	20-2.2
Nasworthy	2-0	4-2.0	2-2	1.000	0-0	.000	0-0	.000	1-0	1-0.5	0-0	0	1	0	0	4-2.0
Grabuloff	8-0	42-5.3	2-8	.250	0-2	.000	3-4	.750	3-5	8-1.0	4-0	6	3	2	1	7-0.9
Azama	2-0	7-3.5	0-1	.000	0-0	.000	0-0	.000	0-0	0-0.0	0-0	0	0	0	0	0-0.0
FSU Opponents	27 27	5403 5403	765-1713 766-1643	.444 .435	166-520 169-468	.319 .361	392-598 423-637	.656 .664	378-606 382-632	1076-39.9 1014-37.6	514 501	377 433	431 442	110 111	231 203	2078-77.0 2020-74.8
Opponents	21	3403	700-1043	.433	105-400	.301	423-037	.004	302-032	1014-37.0	301	433	442	111	203	2020-74.0
1994-	95															
RECORD: 1		HOME: 10-5			NEUTRAL: 0-2											
Player	G-GS	MinAvg.	FGM-FGA	Pct.	3PM-3PA	Pct.	FTM-FTA	Pct.	OffDef.	TotAvg.	PF-DQ	AT	TO	BL	ST	PtsAvg.
Sura	27-26	981-36.3	164-393	.417	51-158	.323	123-179	.687	55-130	185-6.9	76-3	146	92	5	49	502-18.6
Collins	27-27	902-33.4	181-354	.511	72-164	.439	53-76	.697	59-57	116-4.3	73-3	48	74	7	37	487-18.0
Louis	27-27	825-30.6	120-267	.449	1-4	.250	54-76	.711	100-110	210-7.8	79-4	18	60	74	14	295-10.9
Caroll	26-3	518-19.9	72-172	.419	42-112	.375	17-21	.810	18-52	70-2.7	38-0	20	43	1	5	203-7.8
Greer Reid	26-24 27-12	676-26.0 425-15.7	55-136 46-85	.404 .541	24-66 0-0	.364 .000	12-16 19-31	.750 .613	13-63 44-63	76-2.9 107-4.0	30-0 75-5	78 6	45 45	2 39	34 6	146-5.6 111-4.1
Curry	24-0	362-15.1	28-90	.311	14-49	.286	16-29	.552	32-36	68-2.8	37-0	27	45 25	5 5	12	86-3.6
Luchman	25-8	362-13.1	35-81	.432	0-0	.000	18-36	.500	33-46	79-3.2	57-0 57-1	12	17	15	17	88-3.5
Sheperd	15-3	165-11.0	18-44	.409	7-24	.292	8-10	.800	8-13	21-1.4	18-0	20	14	0	5	51-3.4
Nooden	23-5	205-8.9	25-47	.532	0-4	.000	6-10	.600	15-27	42-1.8	31-0	10	17	19	6	56-2.4
Brower	2-0	27-13.5	1-6	.167	0-5	.000	0-0	.000	0-3	3-1.5	1-0	1	5	0	1	2-1.0
Mulligan	4-0	7-1.8	0-4	.000	0-2	.000	0-2	.000	0-0	0-0.0	0-0	0	1	0	0	0-0.0
FSU	27	5455	745-1679	.444	211-588	.359	326-486	.671	377-600	1036-38.4	515	386	440	167	186	2027-75.1
Opponents	27	5455	714-1630	.438	166-438	.379	419-588	.713	376-589	965-35.7	468	355	379	68	202	2013-74.6
1995-	96															
RECORD: 1		HOME: 9-6	AWAY:	2-7	NEUTRAL: 2-1											
Player	G-GS	MinAvg.	FGM-FGA	Pct.	3PM-3PA	Pct.	FTM-FTA	Pct.	OffDef.	TotAvg.	PF-DQ	AT	TO	BL	ST	PtsAvg.
Collins	27-27	966-35.8	172-412	.417	69-199	.347	81-120	.675	47-74	121-4.5	75-1	86	68	9	62	494-18.3
Jackson	24-15	630-26.3	90-180	.500	4-14	.286	43-68	.632	53-73	126-5.3	50-0	13	35	30	14	227-9.5
Greer	27-25	815-30.2	91-203	.448	18-62	.290	53-83	.639	18-75	93-3.4	30-0	131	65	3	31	253-9.4
_ouis	23-17	637-27.7	84-198	.424	0-0	.000	47-75	.627 .688	64-86	150-6.5	57-4	12	38 42	43 26	16	215-9.3
Luchman Brower	27-21 26-9	638-23.6 394-15.2	97-155 61-140	.626 .436	0-0 27-71	.000 .380	55-80 24-34	.706	75-97 15-29	172-6.4 44-1.7	102-10 33-1	21 31	42 28	26 0	35 15	249-9.2 173-6.7
Curry	27-18	595-22.0	56-162	.346	24-71	.338	38-58	.655	40-50	90-3.3	59-4	35	27	4	32	173-6.7
Shepherd	26-1	370-14.2	41-117	.350	27-75	.360	41-58	.707	20-24	44-1.7	29-0	49	28	0	19	150-5.8
McClendon	9-0	112-12.4	9-28	.321	2-6	.333	7-15	.467	6-13	19-2.1	6-0	3	5	0	5	27-3.0
Sparks	20-1	163-8.2	19-40	.475	3-7	.429	11-19	.579	11-26	37-1.9	37-1	7	18	3	3	52-2.6
Wooden	13-1	86-6.6	7-11	.636	1-1	1.000	3-8	.375	9-13	22-1.7	22-1	7	7	4	4	18-1.4
Mulligan	3-0	5-1.7	0-4	.000	0-0	.000	1-2	.500	1-0	1-0.3	0-0	1	0	0	0	1-0.3
Nasworthy	1-0	0-0.0	0-0	.000	0-0	.000	0-0	.000	0-0	0-0.0	0-0	0	0	0	0	0-0.0
FSU	27	5411	727-1650	.441	175-506	.346	404-620	.652	359-560	1002-32.2	508	396	361	122	236	2033-75.3
Opponents	27	5411	687-1554	.442	190-529	.359	409-604	.677	365-631	996-35.7	549	361	426	82	195	1973-73.1
1996-	97															
RECORD: 2		HOME: 13-3	AWAY:	: 5-7	NEUTRAL: 2-2											
Player	G-GS	MinAvg.	FGM-FGA	Pct.	3PM-3PA	Pct.	FTM-FTA	Pct.	OffDef.	TotAvg.	PF-DQ	AT	TO	BL	ST	PtsAvg.
Collins	31-31	1081-34.9	182-397	.458	75-203	.369	75-112	.670	51-107	158-5.1	85-0	87	65	14	55	514-16.6
Jackson	31-26	879-28.4	135-303	.446	7-18	.389	65-109	.596	80-114	194-6.3	79-1	18	52	46	23	342-11.0
_ouis	25-14	677-27.1	109-219	.498	0-0	.000	57-88	.648	66-104	170-6.8	71-2	9	42	30	18	275-11.0
Thompson	32-29	960-30.0	103-257	.401	31-88	.352	43-67	.642	27-81	108-3.4	86-4	184	98	10	71	280-8.8
Greer	32-20	870-27.2	91-213	.427	38-105	.362	49-80	.613	41-83	124-3.9	52-2	71	42	9	39	269-8.4
Luchman	32-25	729-22.8	97-188	.516	0-0	.000	65-89	.730	77-115	192-6.0	99-5	15	24	19	27	259-8.1
Brower	29-3	445-15.3	65-144	.451	28-84	.333	24-36	.667	10-26	36-1.2	42-0	27	35	1	13	182-6.3
Hale	32-10	417-13.9	47-110	.427	9-38	.237	27-40	.675	26-43	69-2.3	35-0	14	25	10	9	130-4.3
Deas	31-3	329-10.6	28-76	.368	6-20	.300	15-27	.556	7-36	43-1.4	38-1	66	48	1	24	77-2.5
Sparks	5-0	33-6.60	6-11	.545	0-1	.000	0-2	.000	1-4	5-1.0	7-0	1	4	0	1	12-2.4
Mulligan	9-0	27-3.0	3-9	.333	1-1	1.000	1-6	.167	0-3	3-0.3	7-0	0	4	2	0	8-0.9
		3-3.0	0-1	.000	0-0	.000	0-0	.000	0-0	0-0.0	0-0	0	0	0	0	0-0.0
Polley	1-0								206 740	1200 27 7	604	400	420	440		2240 72 4
Polley FSU Opponents	32	6450 6450	866-1928 758-1896	.449 .400	195-558 172-538	.349 .320	421-656 448-687	.642 .652	386-716 475-715	1206-37.7 1190-37.2	601 567	492 360	439 485	142 118	280 200	2348-73.4 2136-66.8

1997-98 RECORD: 18-14 Player G-GS Jackson 31-28 Baker 31-28 Creer 32-31 Thompson 32-32 Halle 32-4 Shabazz 32-4 Brower 6-0 Mulligan 16-1 Description 17-0 Chlebek 17-0 Sheffield 3-0 Pierre 5-0 Thomas 32 Opponents 32 Opponents 32 Opponents 31-28 Opponents	867-28.0 873-28.2 988-30.9 882-27.6 1072-33.5 569-17.8 517-16.2 50-8.3 107-6.7 158-7.5 177-7.4 82-4.8 66-3.9 5-1.7 6-1.2 6-3.0 6425	153-314 120-240 127-321 134-241 104-283 70-147 61-110 7-15 13-25 15-40 17-47 8-27 5-15 1-2	Pet. 487	EUTRAL: 3-3 PM-3PA 3-19 33-98 43-147 0-0 19-80 20-61 0-0 3-8 0-0 0-3 3-8 0-0 0-3 1-1 3-8 0-0 0-0 0-2 9-438 779-569	Pct158 .337 .293 .000 .238 .328 .000 .375 .000 .375 .000 .375 .000 .000 .375 .315	FTM-FTA 85-118 99-124 57-76 74-132 55-76 27-44 42-90 3-4 11-17 9-12 11-19 7-12 6-7 0-0 0-0 486-731 507-731	Pct720 .798 .750 .561 .724 .614 .467 .750 .647 .750 .579 .583 .857 .000 .000 .000 .000 .000 .000 .000 .0	OffDef. 61-111 45-88 52-93 70-155 15-110 46-81 57-63 0-6 11-4 1-17 17-14 5-10 1-6 0-0 0-3 0-1 381-762 406-674	TotAvg. 172-5.5 133-4.3 145-4.5 225-7.0 125-3.9 127-4.0 120-3.8 6-1.0 15-0.9 31-1.3 15-0.9 7-0.4 0-0.0 3-0.6 10-0.5 1240-38.8 1080-33.8	PF-DQ 79-5 108-3 61-1 80-3 91-2 75-1 55-0 2-0 10-0 21-0 31-0 12-0 4-0 0-0 2-0 0-0 631 632	AT 34 64 81 28 172 35 9 2 4 22 2 1 6 0 0 461 373	TO 80 78 64 40 124 40 3 3 11 10 5 9 0 1 1 0 543 464	BL 37 7 6 50 9 16 37 0 0 0 165 115	ST 26 59 32 18 60 15 13 0 0 12 1 1 0 0 0 0 237 296	PtsAvg. 394-12.7 372-12.0 354-11.1 342-10.7 282-8.8 187-5.8 164-5.1 20-3.3 37-2.3 43-2.0 45-1.9 24-1.1 19-0.5 2-0.7 2-0.4 0-0.0 2287-71.5 2218-69.3
RECORD: 13-17 Player G-GS Hale 30-30 Baker 30-27 Anderson 23-10 Crawford 30-4 Shabazz 5-5 Arrington 30-29 Simmons 02-0 Mathis 20-0 Mott 30-23 Dixon 20-0 Daniels 3-0 Chlebek 17-0 Morris4-0 4-20 Hull 3-0 Pierre 6-1 Skwara 2-0 Team FSU 30 Opponents 30	914-30.5 953-31.8 678-29.5 854-28.5 155-31.0 920-30.7 739-24.6 147-5.9 69-3.5 499-16.6 95-4.5 7-2.3 45-2.6 0-4 3-1.0 12-2.0 2-1.0	167-351 151-345 115-190 108-288 14-36 87-206 71-150 16-40 9-30 15-45 9-21 0-3 3-10 .000 0-2 0-0 0-0	Pet. 31 476 478 438 605 375 389 422 473 400 3303 333 429 000 000 000 000 000 4445 1	EUTRAL: 3-2 PM-3PA 39-119 43-139 2-10 64-161 0-0 16-61 1-1 0-3 8-18 0-0 2-6 0-0 3-5 .000 0-1 0-1 0-0 178-525 199-554	Pct. 328 309 200 398 000 262 1.000 444 0.000 6.000 2.20 0.000 0.000 333 0.000 0.000 3339 3359	FTM-FTA 108-135 90-122 41-61 38-66 18-38 52-74 33-69 9-16 5-9 11-21 1-3 2-2 0-3 1.000 0-0 0-0 0-0	Pct800 .738 .672 .576 .474 .703 .478 .563 .556 .524 .333 .1.000 .000 .000 .000 .000 .000 .0	OffDef. 59-109 44-88 47-70 18-65 16-24 10-75 56-63 13-16 3-7 39-43 11-12 1-1 1-1 0-0.0 0-0 0-1 0-0 318-575 393-678	TotAvg. 168-5.6 132-4.4 117-5.1 83-2.8 40-8.0 85-2.8 119-4.0 29-1.2 10-0.5 82-2.7 23-1.1 2-0.7 2-0.1 0-0 0-0.0 1-0.2 0-0.0 74-2.5 967-32.2 1071-35.7	PF-DQ 92-6 95-9 63-3 58-1 15-0 67-2 82-5 21-0 16-0 76-3 5-0 0-0 2-0 1-0 599-29 566-31	AT 41 84 22 85 1 181 13 1 4 6 1 0 8 0 0 0 0 447 429	TO 57 82 29 66 14 129 29 6 6 4 27 10 0 6 0 0 3 0 0 472 523	BL 27 6 8 3 155 2 100 111 3 3 0 0 0 0 0 0 0 0 0 0 0 0 0 0	ST 34 80 32 16 2 64 15 5 0 11 2-0.5 0 0 0 264 241	PtsAvg. 481-16.0 435-14.5 273-11.9 318-10.6 46-9.2 242-8.1 176-5.9 41-1.6 31-1.6 41-1.4 21-1.0 2-0.7 9-0.5 0-0.0 0-0.0 2118-70.6 2200-73.3
RECORD: 12-17 Player G-GS Hale 28-25 Anderson 27-21 Arrington 29-27 Crawford 15-5 Dixon 29-9 Mathis 29-0 Anderson 29-17 Mott 29-12 Dixon 28-0 Chlebek 26-0 Hull 2-0 Osborn 3-0 Team FSU 29 Opponents 29-17 Opponents 29-17 Chlebek 26-0 Chlebek 26-0 Chlebek 29-0 Chlebek 2	864-30.9 821-30.4 938-32.3 685-24.5 284-18.9 534-18.4 131-6.0 310-10.7 504-17.4 383-13.2 178-6.4 163-6.3 3-1.5 2-0.7	139-348 152-299 95-258 83-176 29-91 40-99 21-59 23-62 22-58 17-44 20-47 14-48 1-2 0-0	Pct. 3399	EUTRAL: 1-2 PM-3PA 43-121 52-121 29-76 8-22 13-48 12-34 9-36 0-0 0-0 0-0 0-0 0-0 9-32 0-0 0-0 175-490 994-535	Pct355 .430 .382 .271 .353 .250 .000 .000 .000 .000 .000 .000 .000	FTM-FTA 117-155 54-81 39-55 36-49 8-13 45-59 16-20 16-37 18-27 22-38 10-24 5-6 0-0 1-2 387-566 342-536	Pct755 .667 .709 .735 .615 .763 .800 .432 .667 .579 .417 .833 .000 .500 .684 .638	OffDef. 38-96 57-62 11-112 53-84 3-18 41-55 8-13 18-37 31-68 37-51 19-41 3-17 0-0 0-1 101-3.5 319-655 395-648	TotAvg. 134-4.8 119-4.4 123-4.2 137-4.9 21-1.4 96-3.3 21-1.0 55-1.9 99-3.4 88-3.0 60-2.1 20-0.8 00 13 18 1075-37.1 1043-36.0	PF-DQ 58-1 47-0 47-1 60-0 51-1 17-0 51-1 17-0 29-1 62-1 39-0 15-0 0-0 0-0 7 483 509	AT 333 355 1822 166 13 27 7 7 8 8 0 21 0 1 352 404	TO 688 43 123 33 25 30 15 24 11 21 228 0 0 0 499 341	BL 24 15 3 16 1 2 1 5 43 7 3 0 0 0 120 128	ST 22 31 44 20 3 12 3 7 7 2 6 6 1 2 0 0 153 238	PtsAvg. 438-15.6 410-15.2 258-8.9 210-7.5 79-5.3 137-4.7 67-3.0 62-2.1 62-2.1 56-1.9 50-1.8 42-1.6 2-1.0 13 1874-64.6 2036-70.2
Player G-GS Arrington 30-30 Cummings 29-1 Crawford 30-29 Joiner 30-30 Dixon 30-30 Mathews 28-9 Dixon 29-21 Wilson 30-0 Anderson 30-0 Haywood 9-0 Lowery 2-0 Murray 2-0 Murray 2-0 Team FSU 30 Opponents 30	981-32.7 672-23.2 781-26.0 900-30.0 852-28.4 600-21.4 426-14.7 390-13.0 266-8.9 43-4.8 208-7.7 5-1.0 1-0.5	117-270 101-223 107-279 109-254 91-198 81-174 76-157 39-116 14-37 2-5 5-23 0-1 0-2 742-1739	Pct. 31 433 453 384 429 460 466 484 336 378 400 217 000 .000	EUTRAL: 1-3 PM-3PA 33-102 3-14 58-166 14-48 28-78 0-0 0-0 10-46 0-0 0-0 2-9 0-0 0-1 148-464 119-555	Pct324 .214 .349 .292 .359 .000 .000 .217 .000 .000 .222 .000 .000 .319 .395	FTM-FTA 77-106 106-144 39-56 47-63 50-75 42-67 43-94 42-52 4-11 1-2 2-3 0-2 0-0 453-675 479-688	Pct726 .736 .696 .746 .667 .627 .457 .808 .364 .500 .667 .000 .000	OffDef. 18-105 36-61 20-51 63-116 61-112 29-58 67-77 22-30 16-21 0-5 6-15 1-1 0-0 57-49 396-701 364-697	TotAvg. 123-4.1 97-3.3 71-2.4 179-6.0 173-5.8 87-3.1 144-5.0 52-1.7 37-1.2 5-0.6 21-0.8 2-0.4 0-0.0 106-3.5 1097-36.6 1061-35.4	PF-DQ 51-1 55-1 58-1 75-2 92-3 95-7 83-2 33-0 34-1 4-0 18-0 1-0 0-0 1 600-18 580	AT 143 51 44 43 43 42 15 2 5 37 0 0 389 428	TO 115 49 49 44 51 21 50 25 11 4 22 1 0 6 448 389	BL 0 5 1 26 11 44 0 0 1 12 2 0 0 1 0 0 103 131	ST 56 22 17 32 22 12 7 9 2 4 0 1 1 186 226	PtsAvg. 344-11.5 311-10.7 311-10.4 279-9.3 260-8.7 204-7.3 195-6.7 130-4.3 32-1.1 5-0.6 14-0.5 0-0.0 2085-69.5 2288-76.3

2001-0	12															
RECORD: 12-	_	HOME: 10-6	AWAY: 1-10)	NEUTRAL: 1-1											
Player	G-GS	MinAvg.	FGM-FGA	Pct.	3PM-3PA	Pct.	FTM-FTA	Pct.	OffDef.	TotAvg.	PF-DQ	AT	TO	BL	ST	PtsAvg.
Cummings Arrington	28-28 29-29	832-29.7 973-33.6	159-301 114-280	.528 .407	13-36 42-114	.361 .368	103-135 59-80	.763 .738	46-60 24-88	106-3.8 112-3.9	63-0 52-3	48 182	51 110	6 1	27 61	434-15.5 329-11.3
Dixon	29-29	767-26.4	95-215	.442	41-125	.328	29-42	.690	46-77	123-3.2	69-1	24	38	3	26	260-9.0
Dixon Joiner	28-22 28-23	492-17.6 728-12.6	89-180 81-203	.494 .399	0-0 31-77	.000 .403	50-101 24-35	.495 .686	94-86 57-74	180-6.4 131-4.7	73-2 58-1	5 39	65 56	4 5	8 25	228-8.1 217-7.8
Richardson	28-0	494-11.5	70-211	.332	24-81	.296	38-59	.644	30-71	101-3.6	33-0	27	34	15	21	202-7.2
Harvey	28-3 22-1	352-12.5 254-11.3	46-84 32-95	.548 .337	0-0 14-51	.000 .275	26-49 11-16	.531 .688	37-49 8-14	86-3.1 22-1.0	47-0 24-0	4 16	19 25	26 0	11 5	118-4.2 89-4.0
Bracy Mathews	29-5	362-1.7	41-84	.488	0-0	.000	24-45	.533	19-48	67-2.3	66-1	4	23	34	6	106-3.7
Waleskowski	29-3	327-10.6	29-94	.309	2-11	.182	25-31	.806	31-39	70-2.4	35-0	10	25	7	17	85-2.9
McPherson Lowery	3-0 5-0	5-1.7 53-10.6	1-2 1-6	.500 .167	1-1 1-5	1.000 .200	2-2 0-0	1.000	0-0 0-4	0-0.0 4-0.8	1-0 4-0	0 8	0 6	0	1 3	5-1.7 3-0.6
Anderson	11-1	21-1.9	1-3	.333	0-0	.000	1-2	.500	2-5	7-0.6	0-0	0	1	0	0	3-0.3
Haywood Krieg	25-0 8-1	136-5.4 15-1.9	0-3 0-1	.000	0-0 0-0	.000	3-5 0-0	.600 .000	0-10 1-4	10-0.4 5-0.6	19-0 1-0	13 1	15 3	0 1	10 0	3-0.1 0-0.0
Wilson	1-0	7-7.0	0-2	.000	0-1	.000	0-0	.000	0-1	1-1.0	0-0	1	1	0	0	0-0.0
Moran Team	4-0	7-1.8	0-1	.000	0-1	.000	0-0	.000	0-0 55-46	0-0.0 101-3.5	0-0 1-0	0 4	0	0	1	0-0.0
FSU	29	5,825	759-1,765	.430	169-503	.336	395-602	.656	450-676	1,126-38.8	537-8	382	476	102	222	2,082-71.8
Opponents	29	5,825	753-1,709	.441	223-612	.364	417-589	.708	361-655	1,016-35.0	573	429	426	122	247	2,146-74.0
2002-0	13															
RECORD: 14	-15	HOME: 11-5	AWAY: 1-8		NEUTRAL: 2-2											
Player Pickett	G-GS 29-29	MinAvg. 959-33.1	FGM-FGA 167-437	Pct. .382	3PM-3PA 84-259	Pct. .324	FTM-FTA 77-89	Pct. .865	OffDef. 31-134	TotAvg. 165-5.7	PF-DQ 86-4	AT 61	TO 62	BL 10	ST 82	PtsAvg. 495-17.1
Richardson	29-24	841-29.0	134-285	.470	11-37	.297	82-104	.788	59-94	153-5.7	67-1	44	58	33	34	361-12.4
Joiner	29-22	773-26.7	99-204 95-161	.485	25-65 0-0	.385	23-50	.460	35-84	119-4.1	75-3 69-0	54	64	11 34	40	256-8.5
Harvey Wilson	29-26 5-5	533-18.4 136-27.2	13-44	.590 .295	4-24	.000 .167	53-92 9-12	.576 .750	59-88 6-12	147-5.1 18-3.6	5-0	13 6	35 7	2	33 3	243-8.4 39-7.8
Galloway	29-1 29-29	690-23.8 894-30.8	67-158 42-132	.424 .318	23-58 30-84	.397 .357	43-67 24-35	.642 .686	7-54 10-71	61-2.1 81-2.8	71-3 45-0	97 84	70 48	2	26 26	200-6.9 138-4.8
Johnson Waleskowski	29-29	495-17.1	53-128	.414	30-64 4-14	.286	10-13	.769	37-50	87-3.0	56-1	28	40 41	12	12	120-4.0
Mathews	29-0	279-9.6	30-60	.500	0-0	.000	19-30	.633	11-23	34-1.2	47-0	6	24	22	4	79-2.7
Callier Haywood	19-0 14-0	111-5.8 39-2.8	11-35 6-7	.314 .857	5-12 0-0	.417 .000	6-12 3-13	.600 .231	8-18 2-2	26-1.4 4-0.3	15-0 5-0	3 4	13 3	2	5 2	33-1.7 15-1.1
Moran	9-0	23-2.6	0-6	.000	0-4	.000	3-4	.750	1-1	2-0.2	5-0	3	1	2	3	3-0.3
Wightman Gordon	8-0 1-0	11-1.4 1-1.0	1-4 0-0	.250 .000	0-2 0-0	.000	0-0 0-0	.000	1-1 0-0	2-0.3 0-0.0	2-0 0-0	1 0	2	0	2	2-0.3 0-0.0
Fells	8-0	15-1.9	0-1	.000	0-0	.000	0-5	.000	2-1	2-0.4	1-0	0	1	0	1	0-0.0
Team FSU	20	E 000	740 4000	422	400 550	000	050 504	.672	39-63	102-3.5	1-0	3	422	400	070	
1 00	29	5,800	718-1662	.432	186-559	.333	352-524		308-696	1004-34.6	550-12	404	432	130	273	1974-68.1
Opponents	29 29	5,800	650-1662	.391	209-618	.333	352-524 421-571	.737	364-705	1069-36.9	531	388	432	93	200	1974-68.1 1930-66.6
	29															
Opponents 2003-0 RECORD: 19-	29 34 -14	5,800 HOME: 15-3	650-1662 AWAY: 3-10	.391	209-618 NEUTRAL: 1-1	.338	421-571	.737	364-705	1069-36.9	531	388	473	93	200	1930-66.6
Opponents 2003-0 RECORD: 19- Player	29 34 -14 G-GS	5,800 HOME: 15-3 MinAvg.	650-1662 AWAY: 3-10 FGM-FGA	.391) Pct.	209-618 NEUTRAL: 1-1 3PM-3PA	.338 Pct.	421-571 FTM-FTA	.737 Pct.	364-705 OffDef.	1069-36.9 TotAvg.	531 PF-DQ	388 AT	473 TO	93 BL	200 ST	1930-66.6 PtsAvg.
Opponents 2003-C RECORD: 19- Player Pickett Johnson	29 04 -14 G-GS 33-33 33-16	5,800 HOME: 15-3 MinAvg. 980-29.7 687-20.8	AWAY: 3-10 FGM-FGA 185-427 103-187	.391 Pct. .433 .551	209-618 NEUTRAL: 1-1 3PM-3PA 110-270 0-1	.338 Pct407 .000	421-571 FTM-FTA 63-83 106-157	.737 Pct759 .675	OffDef. 33-116 40-98	Tot-Avg. 149-4.5 138-4.2	PF-DQ 83-2 91-4	AT 69 27	TO 79 87	93 BL 11 20	200 ST 82 27	1930-66.6 PtsAvg. 543-16.5 312-9.5
Opponents 2003-0 RECORD: 19- Player Pickett Johnson Wafer	29 14 -14 G-GS 33-33 33-16 43-0	5,800 HOME: 15-3 MinAvg. 980-29.7 687-20.8 560-17.5	AWAY: 3-10 FGM-FGA 185-427 103-187 90-244	.391 Pct. .433 .551 .369	209-618 NEUTRAL: 1-1 3PM-3PA 110-270 0-1 43-132	Pct407 .000 .326	FTM-FTA 63-83 106-157 30-50	.737 Pct759 .675 .600	OffDef. 33-116 40-98 17-43	Tot-Avg. 149-4.5 138-4.2 60-1.9	PF-DQ 83-2 91-4 50-1	AT 69 27 36	TO 79 87 36	93 BL 11 20 5	200 ST 82 27 24	PtsAvg. 543-16.5 312-9.5 253-7.9
Opponents 2003-(RECORD: 19- Player Pickett Johnson Wafer Richardson Waleskowski	29 -14 G-GS 33-33 33-16 43-0 33-16 33-3	5,800 HOME: 15-3 MinAvg. 980-29.7 687-20.8 560-17.5 590-17.9 712-21.6	AWAY: 3-10 FGM-FGA 185-427 103-187 90-244 81-187 83-177	.391 Pct433 .551 .369 .433 .469	209-618 NEUTRAL: 1-1 3PM-3PA 110-270 0-1 43-132 14-46 21-52	.338 Pct407 .000 .326 .304 .404	FTM-FTA 63-83 106-157 30-50 66-81 37-52	.737 Pct759 .675 .600 .815 .712	OffDef. 33-116 40-98 17-43 41-78 71-107	Tot-Avg. 149-4.5 138-4.2 60-1.9 119-3.6 178-5.4	PF-DQ 83-2 91-4 50-1 36-0 76-0	388 AT 69 27 36 32 38	TO 79 87 36 36 70	93 BL 11 20 5 20 22	200 ST 82 27 24 26 30	PtsAvg. 543-16.5 312-9.5 253-7.9 242-7.3 224-6.8
Opponents 2003-0 RECORD: 19- Player Pickett Johnson Wafer Richardson Waleskowski Joiner	29 14 -14 G-GS 33-33 33-16 43-0 33-16 33-3 33-30	5,800 HOME: 15-3 MinAvg. 980-29.7 687-20.8 560-17.5 590-17.9 712-21.6 738-22.4	AWAY: 3-10 FGM-FGA 185-427 103-187 90-244 81-187 83-177 79-164	.391 Pct433 .551 .369 .433 .469 .482	209-618 NEUTRAL: 1-1 3PM-3PA 110-270 0-1 43-132 14-46 21-52 22-65	Pct407 .000 .326 .304 .404 .338	FTM-FTA 63-83 106-157 30-50 66-81 37-52 23-34	.737 Pct759 .675 .600 .815 .712 .676	OffDef. 33-116 40-98 17-43 41-78 71-107 54-67	Tot-Avg. 149-4.5 138-4.2 60-1.9 119-3.6 178-5.4 121-3.7	PF-DQ 83-2 91-4 50-1 36-0 76-0 67-2	388 AT 69 27 36 32 38 49	TO 79 87 36 36 70 47	93 BL 11 20 5 20 22 15	200 ST 82 27 24 26 30 26	PtsAvg. 543-16.5 312-9.5 253-7.9 242-7.3 224-6.8 203-6.2
Opponents 2003-(RECORD: 19- Player Pickett Johnson Wafer Richardson Waleskowski	29 -14 G-GS 33-33 33-16 43-0 33-16 33-3	5,800 HOME: 15-3 MinAvg. 980-29.7 687-20.8 560-17.5 590-17.9 712-21.6	AWAY: 3-10 FGM-FGA 185-427 103-187 90-244 81-187 83-177	.391 Pct433 .551 .369 .433 .469	209-618 NEUTRAL: 1-1 3PM-3PA 110-270 0-1 43-132 14-46 21-52	.338 Pct407 .000 .326 .304 .404	FTM-FTA 63-83 106-157 30-50 66-81 37-52	.737 Pct759 .675 .600 .815 .712	OffDef. 33-116 40-98 17-43 41-78 71-107	Tot-Avg. 149-4.5 138-4.2 60-1.9 119-3.6 178-5.4	PF-DQ 83-2 91-4 50-1 36-0 76-0	388 AT 69 27 36 32 38	TO 79 87 36 36 70	93 BL 11 20 5 20 22	200 ST 82 27 24 26 30	PtsAvg. 543-16.5 312-9.5 253-7.9 242-7.3 224-6.8
Opponents 2003-0 RECORD: 19- Player Pickett Johnson Wafer Richardson Waleskowski Joiner Johnson Wilson Galloway	29 14 G-GS 33-33 33-16 43-0 33-16 33-3 33-3 33-3 33-3 33-3 33-3	5,800 HOME: 15-3 MinAvg. 980-29.7 687-20.8 560-17.5 590-17.9 712-21.6 738-22.4 898-27.2 478-14.9	AWAY: 3-10 FGM-FGA 185-427 103-187 90-244 81-187 83-177 79-164 61-139 41-105 31-90	.391 Pct433 .551 .369 .433 .469 .482 .439 .390 .344	209-618 NEUTRAL: 1-1 3PM-3PA 110-270 0-1 43-132 14-46 21-52 22-65 42-100 28-71 10-39	Pct407 .000 .326 .304 .404 .338 .420 .394 .256	FTM-FTA 63-83 106-157 30-50 66-81 37-52 23-34 11-20 20-28 35-51	.737 Pct759 .675 .600 .815 .712 .676 .550 .714	OffDef. 33-116 40-98 17-43 41-78 71-107 54-67 10-66 26-38 8-39	TotAvg. 149-4.5 138-4.2 60-1.9 119-3.6 178-5.4 121-3.7 76-2.3 64-2.0 47-1.4	PF-DQ 83-2 91-4 50-1 36-0 76-0 67-2 40-0 53-1 51-0	388 AT 69 27 36 32 38 49 125 27 74	TO 79 87 36 36 70 47 39 24 43	93 BL 11 20 5 20 22 15 3 2	ST 82 27 24 26 30 26 34 6 20	PtsAvg. 543-16.5 312-9.5 253-7.9 242-7.3 224-6.8 203-6.2 175-5.3 130-4.1 107-3.2
Opponents 2003-0 RECORD: 19: Player Pickett Johnson Wafer Richardson Waleskowski Joiner Johnson Wilson	29 14 G-GS 33-33 33-16 43-0 33-16 33-3 33-30 33-33 43-17	5,800 HOME: 15-3 MinAvg. 980-29.7 687-20.8 560-17.5 590-17.9 712-21.6 738-22.4 898-27.2 478-14.9	AWAY: 3-10 FGM-FGA 185-427 103-187 90-244 81-187 83-177 79-164 61-139 41-105	.391 Pct433 .551 .369 .433 .469 .482 .439 .390	209-618 NEUTRAL: 1-1 3PM-3PA 110-270 0-1 43-132 14-46 21-52 22-65 42-100 28-71	Pct407 .000 .326 .304 .404 .338 .420 .394	FTM-FTA 63-83 106-157 30-50 66-81 37-52 23-34 11-20 20-28	Pct759 .675 .600 .815 .712 .676 .550 .714	OffDef. 33-116 40-98 17-43 41-78 71-107 54-67 10-66 26-38	TotAvg. 149-4.5 138-4.2 60-1.9 119-3.6 178-5.4 121-3.7 76-2.3 64-2.0	PF-DQ 83-2 91-4 50-1 36-0 76-0 67-2 40-0 53-1	AT 69 27 36 32 38 49 125 27	TO 79 87 36 36 70 47 39 24 43 15 32	93 BL 11 20 5 20 22 15 3	200 ST 82 27 24 26 30 26 34 6 20 7 5	PtsAvg. 543-16.5 312-9.5 253-7.9 242-7.3 224-6.8 203-6.2 175-5.3 130-4.1 107-3.2 84-2.9 59-2.0
Opponents 2003-0 RECORD: 19- Player Pickett Johnson Wafer Richardson Waleskowski Joiner Johnson Wilson Galloway Thornton Matthews Callier	29 14 14 G-GS 33-33 33-16 43-0 33-16 33-3 33-3 33-3 33-3 33-3 33-3 33-3 29-17 11-0	5,800 HOME: 15-3 MinAvg. 980-29.7 687-20.8 560-17.5 590-17.9 712-21.6 738-22.4 888-27.2 478-14.9 483-14.6 238-7.9 258-8.9 53-4.8	AWAY: 3-10 FGM-FGA 185-427 103-187 90-244 81-187 83-177 79-164 61-139 41-105 31-90 30-58 23-62 5-13	.391 Pct433 .551 .369 .433 .469 .482 .439 .390 .344 .517 .371 .385	209-618 NEUTRAL: 1-1 3PM-3PA 110-270 0-1 43-132 14-46 21-52 22-65 42-100 28-71 10-39 3-7 0-0 1-1	Pct407 .000 .326 .304 .404 .338 .420 .394 .256 .429 .000 1.000	FTM-FTA 63-83 106-157 30-50 66-81 37-52 23-34 11-20 20-28 35-51 21-42 13-21 4-6	Pct759 .675 .600 .815 .712 .676 .550 .714 .686 .500 .619 .667	OffDef. 33-116 40-98 17-43 41-78 71-107 54-67 10-66 26-38 8-39 17-37 17-36 2-10	TotAvg. 149-4.5 138-4.2 60-1.9 119-3.6 178-5.4 121-3.7 76-2.3 64-2.0 47-1.4 54-1.8 53-1.8 12-1.1	PF-DQ 83-2 91-4 50-1 36-0 67-2 40-0 41-0 27-0 10-0	388 AT 69 27 36 32 38 49 125 27 74 6 7 1	TO 79 87 36 36 70 47 39 24 43 15 32 5	93 BL 11 20 5 20 22 15 3 2 1 7 18 0	200 ST 82 27 24 26 30 26 34 6 20 7 5 3	PtsAvg. 543-16.5 312-9.5 253-7.9 242-7.3 224-6.8 203-6.2 175-5.3 130-4.1 107-3.2 84-2.9 59-2.0 15-1.4
Opponents 2003-0 RECORD:19- Player Pickett Johnson Wafer Richardson Waleskowski Joiner Johnson Wilson Galloway Thornton Mathews Callier Gordon Penny	29 14 -14 G-GS 33-33 33-16 43-0 33-16 33-3 33-30 33-33 43-17 33-0 30-0 29-17	5,800 HOME: 15-3 MinAvg. 980-29.7 687-20.8 560-17.5 590-17.9 712-21.6 738-22.4 898-27.2 478-14.9 483-14.6 238-7.9 258-8.9 53-4.8 15-1.9 10-1.7	AWAY: 3-10 FGM-FGA 185-427 103-187 90-244 81-187 83-177 79-164 61-139 41-105 31-90 30-58 23-62 5-13 3-5 0-2	.391 Pct433 .551 .369 .433 .469 .390 .344 .517 .371 .385 .600 .000	209-618 NEUTRAL: 1-1 3PM-3PA 110-270 0-1 43-132 14-46 21-52 22-65 42-100 28-71 10-39 3-7 0-0 1-1 2-3 0-1	Pct407 .000 .326 .304 .404 .338 .420 .394 .256 .429 .000	FTM-FTA 63-83 106-157 30-50 66-81 37-52 23-34 11-20 20-28 35-51 21-42 13-21 4-6 0-0 4-6	Pct759 .675 .600 .815 .714 .686 .550 .714 .686 .600 .619 .667	OffDef. 33-116 40-98 17-43 41-78 71-107 54-67 10-66 26-38 8-39 17-37 17-36 2-10 1-1 0-2	TotAvg. 149-4.5 138-4.2 60-1.9 119-3.6 178-5.4 121-3.7 76-2.3 64-2.0 47-1.4 53-1.8 12-1.1 2-0.3 2-0.3	PF-DQ 83-2 91-4 50-1 36-0 76-0 67-2 40-0 53-1 51-0 27-0 10-0 2-0 0-0	388 AT 69 27 36 32 38 49 125 27 74 6 7 1 1 1	TO 79 87 36 36 70 47 39 24 43 15 32	93 BL 11 20 5 20 22 15 3 2 1 7 18 0 0	200 ST 82 27 24 26 30 26 34 6 20 7 5 3 0 1	PtsAvg. 543-16.5 312-9.5 253-7.9 242-7.3 224-6.8 203-6.2 175-5.3 130-4.1 107-3.2 84-2.9 59-2.0 15-1.4 8-1.0 4-0.7
Opponents 2003-0 RECORD: 19- Player Pickett Johnson Wafer Richardson Waleskowski Joiner Johnson Wilson Galloway Thornton Mathews Callier Gordon Penny FSU	29 14 6-GS 33-33 33-16 43-0 33-16 33-3 33-30 33-30 29-17 11-0 8-0 6-0 33	5,800 HOME: 15-3 MinAvg. 980-29.7 687-20.8 560-17.5 590-17.9 712-21.6 738-22.4 898-27.2 478-14.9 483-14.6 238-7.9 258-8.9 53-4.8 15-1.9 10-1.7 6700	AWAY: 3-10 FGM-FGA 185-427 103-187 90-244 81-187 83-177 79-164 61-139 41-105 31-90 30-58 23-62 5-13 3-5 0-2 815-1860	.391 Pct433 .551 .369 .433 .469 .482 .439 .390 .344 .517 .371 .385 .600 .000 .438	209-618 NEUTRAL: 1-1 3PM-3PA 110-270 0-1 43-132 14-46 21-52 22-65 42-100 28-71 10-39 3-7 0-0 1-1 2-3 0-1 296-788	Pct407 .000 .326 .304 .404 .338 .420 .000 1.000 .667 .000 .376	FTM-FTA 63-83 106-157 30-50 66-81 37-52 23-34 11-20 20-28 35-51 21-42 13-21 4-6 0-0 4-6 433-631	Pct759 .675 .600 .815 .712 .676 .550 .600 .619 .667 .000 .667 .686	OffDef. 33-116 40-98 17-43 41-78 71-107 54-67 10-66 26-38 8-39 17-37 17-36 2-10 1-1 0-2 387-805	TotAvg. 149-4.5 138-4.2 60-1.9 119-3.6 178-5.4 121-3.7 76-2.3 64-2.0 47-1.4 54-1.8 53-1.8 12-1.1 2-0.3 1192-36.1	PF-DQ 83-2 91-4 50-1 36-0 67-2 40-0 53-1 51-0 41-0 27-0 10-0 2-0 627-10	388 AT 69 27 36 32 38 49 125 27 74 6 7 1 1 1 493	TO 79 87 36 36 70 47 39 24 43 15 32 5 2 1 519	93 BL 11 20 5 20 22 15 3 2 1 7 18 0 0 0 124	200 ST 82 27 24 26 30 26 34 6 20 7 5 3 0 1 1 291	PtsAvg. 543-16.5 312-9.5 253-7.9 242-7.3 224-6.8 203-6.2 175-5.3 130-4.1 107-3.2 84-2.9 59-2.0 15-1.4 8-1.0 4-0.7 2359-71.5
Opponents 2003-0 RECORD: 19- Player Pickett Johnson Wafer Richardson Waleskowski Joiner Johnson Wilson Galloway Thornton Mathews Callier Gordon Penny FSU Opponents	29 14 -14 -G-GS 33-33 33-16 43-0 33-16 33-3 33-30 33-37 33-0 30-0 29-17 11-0 8-0 6-0 33 33 33	5,800 HOME: 15-3 MinAvg. 980-29.7 687-20.8 560-17.5 590-17.9 712-21.6 738-22.4 898-27.2 478-14.9 483-14.6 238-7.9 258-8.9 53-4.8 15-1.9 10-1.7	AWAY: 3-10 FGM-FGA 185-427 103-187 90-244 81-187 83-177 79-164 61-139 41-105 31-90 30-58 23-62 5-13 3-5 0-2	.391 Pct433 .551 .369 .433 .469 .390 .344 .517 .371 .385 .600 .000	209-618 NEUTRAL: 1-1 3PM-3PA 110-270 0-1 43-132 14-46 21-52 22-65 42-100 28-71 10-39 3-7 0-0 1-1 2-3 0-1	Pct407 .000 .326 .304 .404 .420 .394 .256 .429 .000 1.000 .667 .000	FTM-FTA 63-83 106-157 30-50 66-81 37-52 23-34 11-20 20-28 35-51 21-42 13-21 4-6 0-0 4-6	Pct759 .675 .600 .815 .714 .686 .550 .714 .686 .600 .619 .667	OffDef. 33-116 40-98 17-43 41-78 71-107 54-67 10-66 26-38 8-39 17-37 17-36 2-10 1-1 0-2	TotAvg. 149-4.5 138-4.2 60-1.9 119-3.6 178-5.4 121-3.7 76-2.3 64-2.0 47-1.4 53-1.8 12-1.1 2-0.3 2-0.3	PF-DQ 83-2 91-4 50-1 36-0 76-0 67-2 40-0 53-1 51-0 27-0 10-0 2-0 0-0	388 AT 69 27 36 32 38 49 125 27 74 6 7 1 1 1	TO 79 87 36 36 70 47 39 24 43 15 32 5 2 1	93 BL 11 20 5 20 22 15 3 2 1 7 18 0 0	200 ST 82 27 24 26 30 26 34 6 20 7 5 3 0 1	PtsAvg. 543-16.5 312-9.5 253-7.9 242-7.3 224-6.8 203-6.2 175-5.3 130-4.1 107-3.2 84-2.9 59-2.0 15-1.4 8-1.0 4-0.7
Player Pickett Johnson Wafer Richardson Waleskowski Joiner Johnson Wilson Galloway Thornton Mathews Callier Gordon Penny FSU Opponents	29 14 -14 G-GS 33-33 33-16 43-0 33-16 33-3 33-30 33-31 7 33-0 29-17 11-0 8-0 6-0 33 33 33	5,800 HOME: 15-3 MinAvg. 980-29.7 687-20.8 560-17.5 590-17.9 712-21.6 738-22.4 898-27.2 478-14.9 483-14.6 238-7.9 258-8.9 53-4.8 15-1.9 10-1.7 6700 6700	AWAY: 3-10 FGM-FGA 185-427 103-187 90-244 81-187 83-177 79-164 61-139 41-105 31-90 30-58 23-62 5-13 3-5 0-2 815-1860 739-1844	.391 Pct433 .551 .369 .433 .469 .482 .439 .390 .344 .517 .371 .385 .600 .000 .438	209-618 NEUTRAL: 1-1 3PM-3PA 110-270 0-1 43-132 14-46 21-52 22-65 42-100 28-71 10-39 3-7 0-0 1-1 2-3 0-1 296-788 245-762	Pct407 .000 .326 .304 .404 .338 .420 .000 1.000 .667 .000 .376	FTM-FTA 63-83 106-157 30-50 66-81 37-52 23-34 11-20 20-28 35-51 21-42 13-21 4-6 0-0 4-6 433-631	Pct759 .675 .600 .815 .712 .676 .550 .600 .619 .667 .000 .667 .686	OffDef. 33-116 40-98 17-43 41-78 71-107 54-67 10-66 26-38 8-39 17-37 17-36 2-10 1-1 0-2 387-805	TotAvg. 149-4.5 138-4.2 60-1.9 119-3.6 178-5.4 121-3.7 76-2.3 64-2.0 47-1.4 54-1.8 53-1.8 12-1.1 2-0.3 1192-36.1	PF-DQ 83-2 91-4 50-1 36-0 67-2 40-0 53-1 51-0 41-0 27-0 10-0 2-0 627-10	388 AT 69 27 36 32 38 49 125 27 74 6 7 1 1 1 493	TO 79 87 36 36 70 47 39 24 43 15 32 5 2 1 519	93 BL 11 20 5 20 22 15 3 2 1 7 18 0 0 0 124	200 ST 82 27 24 26 30 26 34 6 20 7 5 3 0 1 1 291	PtsAvg. 543-16.5 312-9.5 253-7.9 242-7.3 224-6.8 203-6.2 175-5.3 130-4.1 107-3.2 84-2.9 59-2.0 15-1.4 8-1.0 4-0.7 2359-71.5
Player Pickett Johnson Wafer Richardson Waleskowski Joiner Johnson Wilson Galloway Thornton Mathews Callier Gordon Penny FSU Opponents 2004-0 RECORD: 12-	29 14 -14 G-GS 33-33 33-16 43-0 33-16 33-3 33-30 33-33 43-17 33-0 30-0 29-17 11-0 8-0 6-0 33 33 33	5,800 HOME: 15-3 MinAvg. 980-29.7 687-20.8 560-17.5 590-17.9 712-21.6 738-22.4 898-27.2 478-14.9 483-14.6 238-7.9 258-8.9 53-4.8 15-1.9 10-1.7 6700 6700	AWAY: 3-10 FGM-FGA 185-427 103-187 90-244 81-187 83-177 79-164 61-139 41-105 30-58 23-62 5-13 3-5 0-2 815-1860 739-1844	Pct. 433 .369 .433 .469 .439 .390 .344 .517 .371 .385 .600 .000 .438 .401	209-618 NEUTRAL: 1-1 3PM-3PA 110-270 0-1 43-132 14-46 21-52 22-65 42-100 28-71 10-39 3-7 0-0 1-1 2-3 0-1 296-788 245-762	.338 Pct407 .000 .326 .304 .404 .338 .420 .000 .5667 .000 .376 .322	FTM-FTA 63-83 106-157 30-50 66-81 37-52 23-34 11-20 20-28 35-51 21-42 13-21 4-6 0-0 4-6 433-631 425-645	.737 Pct759 .675 .600 .815 .712 .676 .550 .616 .500 .619 .667 .000 .667 .686 .659	OffDef. 33-116 40-98 17-43 41-78 71-107 54-67 10-66 26-38 8-39 17-37 17-36 2-10 1-1 0-2 387-805 401-752	TotAvg. 149-4.5 138-4.2 60-1.9 119-3.6 121-3.7 76-2.3 64-2.0 47-1.4 54-1.8 53-1.8 12-1.1 2-0.3 1192-36.1 1152-34.9	FF-DQ 83-2 91-4 50-1 36-0 67-2 40-0 53-1 51-0 41-0 27-0 0-0 0-0 611-00	388 AT 69 27 36 32 38 49 125 774 6 7 1 1 493 408	TO 79 87 36 36 36 70 47 39 24 43 15 32 5 2 1 519 538	93 BL 11 20 5 20 22 15 3 2 1 7 18 0 0 0 124 95	200 ST 82 27 24 26 30 26 34 6 20 7 5 3 0 1 291 231	PtsAvg. 543-16.5 312-9.5 253-7.9 242-7.3 224-6.8 203-6.2 175-5.3 1307-3.2 84-2.9 59-2.0 15-1.4 8-1.0 4-0.7 2359-71.5 2148-65.1
Opponents 2003-0 RECORD: 19- Player Pickett Johnson Wafer Richardson Waleskowski Joiner Johnson Wilson Galloway Thornton Mathews Callier Gordon Penny FSU Opponents 2004-0 RECORD: 12- Player Wafer, V.	29 14 -14 G-GS 33-33 33-16 43-0 33-16 33-3 33-30 33-30 33-30 33-31 11-0 8-0 6-0 33 33 33 15 19 G-GS 29-22	5,800 HOME: 15-3 MinAvg. 980-29.7 687-20.8 560-17.5 590-17.9 712-21.6 738-22.4 898-27.2 478-14.9 483-14.6 238-7.9 258-8.9 53-4.8 15-1.9 10-1.7 6700 6700 HOME:9-7 Min-Avg. 758-26.1	AWAY: 3-10 FGM-FGA 185-427 103-187 90-244 81-187 83-177 79-164 61-139 41-105 31-90 30-58 23-62 5-13 3-5 0-2 815-1860 739-1844 AWAY: 3-8 FG-FGA 124-284	.391 Pct. 433 .551 .369 .482 .439 .390 .344 .517 .371 .385 .600 .438 .401	209-618 NEUTRAL: 1-1 3PM-3PA 110-270 0-1 43-132 14-46 21-52 22-65 42-100 28-71 10-39 3-7 0-0 1-1 2-3 0-1 296-788 245-762 NEUTRAL: 0-4 3P-A 65-164	Pct407 .000 .326 .304 .404 .338 .420 .000 1.000 .667 .000 .376 .322	FTM-FTA 63-83 106-157 30-50 66-81 37-52 23-34 11-20 20-28 35-51 21-42 13-21 4-6 0-0 4-6 433-631 425-645	Pct759 .675 .600 .815 .712 .676 .550 .619 .667 .000 .667 .686 .659	OffDef. 33-116 40-98 17-43 41-78 71-107 54-67 10-66 26-38 8-39 17-37 17-36 2-10 1-1 0-2 387-805 401-752	Tot-Avg. 149-4.5 138-4.2 60-1.9 119-3.6 178-5.4 121-3.7 76-2.3 64-2.0 47-1.4 54-1.8 12-1.1 2-0.3 2-0.3 1192-36.1 1152-34.9	PF-DQ 83-2 91-4 50-1 36-0 67-2 40-0 27-0 10-0 22-0 627-10 611-00 PF-DQ 33-0	388 AT 69 27 36 32 38 49 125 27 74 6 7 1 1 1 493 408	TO 79 87 36 36 70 47 39 24 43 15 32 5 2 1 519 538	93 BL 11 20 5 20 22 15 3 2 1 7 18 0 0 0 124 95	200 ST 82 27 24 26 30 26 34 6 20 7 5 3 0 1 291 231	PtsAvg. 543-16.5 312-9.5 253-7.9 242-7.3 224-6.8 203-6.2 175-5.3 130-4.1 107-3.2 84-2.9 59-2.0 15-1.4 8-1.0 4-0.7 2359-71.5 2148-65.1
Opponents 2003-0 RECORD: 19- Player Pickett Johnson Wafer Richardson Waleskowski Joiner Johnson Wilson Galloway Thornton Mathews Callier Gordon Penny FSU Opponents 2004-0 RECORD: 12- Player Wafer, V. Thornton	29 14 14 G-GS 33-33 33-16 43-0 33-16 33-3 33-30 33-30 30-0 29-17 11-0 8-0 6-0 33 33 33	5,800 HOME: 15-3 Min-Avg, 980-29.7 687-20.8 560-17.5 590-17.9 712-21.6 738-22.4 898-27.2 478-14.9 483-14.6 238-7.9 258-8.9 53-4.8 15-1.9 10-1.7 6700 6700 HOME:9-7 Min-Avg, 758-26.1 522-18.0	AWAY: 3-10 FGM-FGA 185-427 103-187 90-244 81-187 83-177 79-164 61-139 41-105 31-90 30-58 23-62 5-13 3-5 0-2 815-1860 739-1844 AWAY: 3-8 FG-FGA 124-284 101-186	.391 Pct. 433 .551 .369 .433 .439 .344 .517 .371 .385 .600 .000 .438 .401	209-618 NEUTRAL: 1-1 3PM-3PA 110-270 0-1 43-132 14-46 21-52 22-65 42-100 28-71 10-39 3-7 0-0 1-1 2-3 0-1 1-1 296-788 245-762 NEUTRAL: 0-4 3P-A 65-164 4-14	Pct407 .000 .326 .304 .404 .338 .420 .000 .1.000 .667 .000 .376 .322	FTM-FTA 63-83 106-157 30-50 66-81 37-52 23-34 11-20 20-28 35-51 21-42 13-21 4-6 0-0 4-6 433-631 425-645	Pct759 .675 .600 .815 .712 .676 .550 .619 .667 .000 .667 .686 .659	OffDef. 33-116 40-98 17-43 41-78 71-107 54-67 10-66 26-38 8-39 17-37 17-36 2-10 1-1 0-2 387-805 401-752 Off-Def 5-68 48-80	TotAvg. 149-4.5 138-4.2 60-1.9 119-3.6 178-5.4 121-3.7 76-2.3 64-2.0 47-1.4 54-1.8 53-1.8 12-1.1 2-0.3 2-0.3 1192-36.1 1152-34.9	PF-DQ 83-2 91-4 50-1 36-0 67-2 40-0 53-1 51-0 41-0 2-0 0-0 627-10 611-00	388 AT 69 27 36 32 38 49 125 27 74 6 7 1 1 493 408	TO 79 87 36 36 70 47 39 24 43 15 32 2 1 519 538	93 BL 11 20 5 20 22 15 3 2 1 7 18 0 0 124 95	200 ST 82 27 24 26 30 26 34 6 6 20 7 5 3 0 1 291 231	PtsAvg. 543-16.5 312-9.5 253-7.9 242-7.3 224-6.8 203-6.2 175-5.3 130-4.1 107-3.2 84-2.9 59-2.0 15-1.4 8-1.0 4-0.7 2359-71.5 2148-65.1
Opponents 2003-0 RECORD: 19- Player Pickett Johnson Wafer Richardson Waleskowski Joiner Johnson Wilson Galloway Thornton Mathews Callier Gordon Penny FSU Opponents 2004-0 RECORD: 12- Player Wafer, V.	29 14 -14 G-GS 33-33 33-16 43-0 33-16 33-3 33-30 33-30 33-30 33-31 33-30 30-0 60-0 33 33 33 15 19 G-GS 29-22 29-4 31-8 30-29	5,800 HOME: 15-3 MinAvg. 980-29.7 687-20.8 560-17.5 590-17.9 712-21.6 738-22.4 898-27.2 478-14.9 483-14.6 238-7.9 258-8.9 53-4.8 15-1.9 10-1.7 6700 6700 HOME:9-7 Min-Avg. 758-26.1	AWAY: 3-10 FGM-FGA 185-427 103-187 90-244 81-187 83-177 79-164 61-139 41-105 31-90 30-58 23-62 5-13 3-5 0-2 815-1860 739-1844 AWAY: 3-8 FG-FGA 124-284 101-186 90-183 76-167	.391 Pct. 433 .551 .369 .482 .439 .344 .517 .371 .385 .600 .438 .401	209-618 NEUTRAL: 1-1 3PM-3PA 110-270 0-1 43-132 14-46 21-52 22-65 42-100 28-71 10-39 3-7 0-0 1-1 2-3 0-1 296-788 245-762 NEUTRAL: 0-4 3P-A 65-164	Pct407 .000 .326 .304 .404 .338 .420 .000 1.000 .667 .000 .376 .322	FTM-FTA 63-83 106-157 30-50 66-81 37-52 23-34 11-20 20-28 35-51 21-42 13-21 4-6 0-0 4-6 433-631 425-645 FT-FTA 49-68 57-106 58-78 50-87	Pct759 .675 .600 .815 .712 .676 .550 .619 .667 .000 .667 .686 .659 .721 .538 .744 .575	OffDef. 33-116 40-98 17-43 41-78 71-107 54-67 10-66 26-38 8-39 17-37 17-36 2-10 1-1 0-2 387-805 401-752 OffDef 5-68 48-80 42-94 45-83	Tot-Avg. 149-4.5 138-4.2 60-1.9 119-3.6 178-5.4 121-3.7 76-2.3 64-2.0 47-1.4 54-1.8 53-1.8 12-1.1 2-0.3 1192-36.1 1152-34.9 Tot-Avg. 73-2.5 128-4.4 136-4.4 128-4.3	PF-DQ 83-2 91-4 50-1 36-0 67-2 40-0 53-1 51-0 41-0 27-0 10-0 27-1 611-00 PF-DQ 33-0 69-3 76-3 84-2	388 AT 69 27 36 32 38 49 125 27 74 6 7 1 1 493 408	TO 79 87 36 36 70 47 39 24 43 15 5 2 1 519 538	93 BL 11 20 5 20 22 15 3 2 1 7 18 0 0 124 95 BL 8 18 14 16	200 ST 82 27 24 26 30 26 34 6 20 7 5 3 0 1 291 231	PtsAvg. 543-16.5 312-9.5 253-7.9 242-7.3 224-6.8 203-6.2 175-5.3 130-4.1 107-3.2 84-2.9 59-2.0 15-1.4 8-1.0 4-0.7 2359-71.5 2148-65.1
Player Pickett Johnson Wafer Richardson Waleskowski Joiner Johnson Galloway Thornton Mathews Callier Gordon Penny FSU Opponents 2004-(RECORD: 12- Player Wafer, V. Thornton Waleskowski Johnson Richardson	29 14 -14 G-GS 33-33 33-16 43-0 33-16 33-3 33-30 33-30 29-17 11-0 8-0 6-0 33 33 33 15 19 G-GS 29-22 29-4 31-8 30-29-8	5,800 HOME: 15-3 MinAvg. 980-29.7 687-20.8 560-17.5 590-17.9 712-21.6 738-22.4 898-27.2 478-14.9 483-14.6 238-7.9 258-8.9 53-4.8 15-1.9 10-1.7 6700 6700 HOME: 9-7 Min-Avg. 758-26.1 522-18.0 672-21.7 525-17.5	AWAY: 3-10 FGM-FGA 185-427 103-187 90-244 81-187 83-177 79-164 61-139 41-105 31-90 30-58 23-62 5-13 3-5 0-2 815-1860 739-1844 AWAY: 3-8 FG-FGA 124-284 101-186 90-183 76-167 67-132	.391 Pct. 433 .551 .369 .433 .551 .369 .482 .439 .344 .517 .371 .385 .600 .000 .438 .401	209-618 NEUTRAL: 1-1 3PM-3PA 110-270 0-1 43-132 14-46 21-52 22-65 42-100 28-71 10-39 3-7 0-0 1-1 2-3 0-1 1-1 2-3 0-1 296-788 245-762 NEUTRAL: 0-4 3P-A 65-164 4-14 21-50 3-9 14-43	Pct. 407 .000 .326 .304 .404 .338 .420 .000 .1.000 .667 .000 .376 .322 .396 .286 .429 .333 .326	FTM-FTA 63-83 106-157 30-50 66-81 37-52 23-34 11-20 20-28 35-51 21-42 13-21 4-6 0-0 4-6 433-631 425-645 FT-FTA 49-68 57-106 58-78 50-87 37-45	Pct759 .675 .600 .815 .712 .676 .550 .619 .667 .000 .667 .686 .659	OffDef. 33-116 40-98 17-43 41-78 71-107 54-67 10-66 26-38 8-39 17-37 17-36 2-10 1-1 0-2 387-805 401-752 Off-Def 5-68 48-80 42-94 45-83 30-72	TotAvg. 149-4.5 138-4.2 60-1.9 119-3.6 178-5.4 121-3.7 76-2.3 64-2.0 47-1.4 54-1.8 53-1.8 12-1.1 2-0.3 2-0.3 1192-36.1 1152-34.9 Tot-Avg. 73-2.5 128-4.4 136-4.4 128-4.3 102-3.5	PF-DQ 83-2 91-4 50-1 36-0 67-2 40-0 27-0 10-0 2-0 0-0 627-10 611-00 PF-DQ 33-0 69-3 76-3 84-2 27-0	388 AT 69 27 36 32 38 49 125 27 74 6 7 1 1 493 408	TO 79 87 36 36 36 70 47 39 24 43 15 5 2 1 519 538 TO 49 40 61 69 28	93 BL 11 20 5 20 22 15 3 2 1 7 18 0 0 124 95 BL 8 18 14 16 16	200 ST 82 27 24 26 30 26 34 6 20 7 5 3 0 1 291 231 ST 30 14 19 23 14	PtsAvg. 543-16.5 312-9.5 253-7.9 242-7.3 224-6.8 203-6.2 175-5.3 130-4.1 107-3.2 84-2.9 59-2.0 15-1.4 8-1.0 4-0.7 2359-71.5 2148-65.1
Opponents 2003-0 RECORD: 19- Player Pickett Johnson Wafer Richardson Waleskowski Joiner Johnson Wilson Galloway Thornton Mathews Callier Gordon Penny FSU Opponents 2004-0 RECORD: 12- Player Wafer, V. Thornton Waleskowski Johnson	29 14 -14 G-GS 33-33 33-16 43-0 33-16 33-3 33-30 33-30 33-30 33-31 33-30 30-0 60-0 33 33 33 15 19 G-GS 29-22 29-4 31-8 30-29	5,800 HOME: 15-3 MinAvg. 980-29.7 687-20.8 560-17.5 590-17.9 712-21.6 738-22.4 898-27.2 478-14.9 483-14.6 238-7.9 258-8.9 53-4.8 15-1.9 10-1.7 6700 6700 HOME:9-7 MinAvg. 758-26.1 522-18.0 672-21.7 525-17.5	AWAY: 3-10 FGM-FGA 185-427 103-187 90-244 81-187 83-177 79-164 61-139 41-105 31-90 30-58 23-62 5-13 3-5 0-2 815-1860 739-1844 AWAY: 3-8 FG-FGA 124-284 101-186 90-183 76-167	.391 Pct. 433 .551 .369 .482 .439 .344 .517 .371 .385 .600 .438 .401	209-618 NEUTRAL: 1-1 3PM-3PA 110-270 0-1 43-132 14-46 21-52 22-65 42-100 28-71 10-39 3-7 0-0 1-1 2-3 0-1 296-788 245-762 NEUTRAL: 0-4 3P-A 65-164 4-14 21-50 3-9	Pct407 .000 .326 .304 .404 .338 .420 .394 .256 .429 .000 1.000 .376 .322 Pct396 .286 .420 .333	FTM-FTA 63-83 106-157 30-50 66-81 37-52 23-34 11-20 20-28 35-51 21-42 13-21 4-6 0-0 4-6 433-631 425-645 FT-FTA 49-68 57-106 58-78 50-87	Pct759 .675 .600 .815 .712 .676 .550 .619 .667 .000 .667 .686 .659 .721 .538 .744 .575	OffDef. 33-116 40-98 17-43 41-78 71-107 54-67 10-66 26-38 8-39 17-37 17-36 2-10 1-1 0-2 387-805 401-752 OffDef 5-68 48-80 42-94 45-83	Tot-Avg. 149-4.5 138-4.2 60-1.9 119-3.6 178-5.4 121-3.7 76-2.3 64-2.0 47-1.4 54-1.8 53-1.8 12-1.1 2-0.3 1192-36.1 1152-34.9 Tot-Avg. 73-2.5 128-4.4 136-4.4 128-4.3	PF-DQ 83-2 91-4 50-1 36-0 67-2 40-0 53-1 51-0 41-0 27-0 10-0 27-1 611-00 PF-DQ 33-0 69-3 76-3 84-2	388 AT 69 27 36 32 38 49 125 27 74 6 7 1 1 493 408	TO 79 87 36 36 70 47 39 24 43 15 5 2 1 519 538	93 BL 11 20 5 20 22 15 3 2 1 7 18 0 0 124 95 BL 8 18 14 16	200 ST 82 27 24 26 30 26 34 6 20 7 5 3 0 1 291 231	PtsAvg. 543-16.5 312-9.5 253-7.9 242-7.3 224-6.8 203-6.2 175-5.3 130-4.1 107-3.2 84-2.9 59-2.0 15-1.4 8-1.0 4-0.7 2359-71.5 2148-65.1
Opponents 2003-C RECORD: 19-Player Pickett Johnson Wafer Richardson Waleskowski Joiner Johnson Wilson Galloway Thornton Mathews Callier Gordon Penny FSU Opponents 2004-C RECORD: 12-Player Wafer, V. Thornton Waleskowski Johnson Richardson Galloway Ric Swann	29 14 -14 G-GS 33-33 33-16 43-0 33-16 33-3 33-30 33-30 33-31 11-0 8-0 6-0 6-0 33 33 33 15 19 G-GS 29-22 29-4 31-8 30-29 29-8 31-31 30-11 31-0	5,800 HOME: 15-3 MinAvg. 980-29.7 687-20.8 560-17.5 590-17.9 712-21.6 738-22.4 898-27.2 478-14.9 483-14.6 238-7.9 258-8.9 53-4.8 15-1.9 10-1.7 6700 6700 HOME:9-7 Min-Avg. 758-26.1 522-18.0 672-21.7 525-17.5 452-15.6 804-25.9 584-19.5 513-16.5	AWAY: 3-10 FGM-FGA 185-427 103-187 90-244 81-187 83-177 79-164 61-139 41-105 31-90 30-58 23-62 5-13 3-5 0-2 815-1860 739-1844 AWAY: 3-8 FG-FGA 124-284 101-186 90-183 76-167 67-132 65-151 64-156 58-139	.391 Pct. 433 .551 .369 .482 .439 .390 .344 .517 .371 .385 .600 .000 .438 .401 Pct. 437 .543 .492 .439 .430 .410 .417	209-618 NEUTRAL: 1-1 3PM-3PA 110-270 0-1 43-132 14-46 21-52 22-65 42-100 28-71 10-39 3-7 0-0 1-1 2-3 0-1 296-788 245-762 NEUTRAL: 0-4 3P-A 65-164 4-14 21-50 3-9 14-43 29-81 6-27 17-51	Pct407 .000 .326 .304 .404 .338 .420 .000 .376 .322 .333 .226 .358 .420 .356 .429 .356 .429 .356 .358 .420 .333 .326 .358 .222 .333	FTM-FTA 63-83 106-157 30-50 66-81 37-52 23-34 11-20 20-28 35-51 21-42 13-21 4-6 0-0 4-6 433-631 425-645 FT-FTA 49-68 57-106 58-78 50-87 37-45 31-47 29-41 28-37	Pct759 .675 .600 .815 .712 .676 .550 .601 .686 .509 .667 .000 .667 .721 .538 .744 .578 .822 .660 .707 .757	OffDef. 33-116 40-98 17-43 41-78 71-107 54-67 10-66 26-38 8-39 17-37 17-36 2-10 1-1 0-2 387-805 401-752 OffDef 5-68 48-80 42-94 45-83 30-72 5-58 22-39 11-49	Tot-Avg. 149-4.5 138-4.2 60-1.9 119-3.6 178-5.4 121-3.7 76-2.3 64-2.0 47-1.4 54-1.8 53-1.8 12-1.1 2-0.3 2-0.3 1192-36.1 1152-34.9 Tot-Avg. 73-2.5 128-4.4 136-4.4 128-4.3 102-3.5 63-2.0 61-2.0 60-1.9	PF-DQ 83-2 91-4 50-1 36-0 67-2 40-0 10-0 2-0 0-0 627-10 611-00 PF-DQ 33-0 69-3 76-3 84-2 27-0 65-1 58-1	388 AT 69 27 36 32 38 49 125 27 74 6 7 1 1 493 408 A 48 20 25 16 21 92 46 62	TO 79 87 36 36 70 47 39 24 43 15 32 5 2 1 519 538 TO 49 40 61 69 28 73 35 80	93 BL 11 20 5 20 22 15 3 2 1 7 18 0 0 124 95 BL 8 18 14 16 16 2 7 3	200 ST 82 27 24 26 30 26 34 6 20 7 5 3 0 1 291 231 ST 30 14 19 23 14 35 22 24	PtsAvg. 543-16.5 312-9.5 253-7.9 242-6.8 203-6.2 175-5.3 130-4.1 107-3.2 84-2.9 59-2.0 15-1.4 8-1.0 4-0.7 2359-71.5 2148-65.1
Player Pickett Johnson Wafer Richardson Wafer Richardson Waleskowski Joiner Johnson Wilson Galloway Thornton Mathews Callier Gordon Penny FSU Opponents PECORD: 12- Player Wafer, V. Thornton Waleskowski Johnson Richardson Galloway Ric Swann Romero	29 14 14 G-GS 33-33 33-16 43-0 33-16 33-3 33-30 33-30 33-31 11-0 8-0 6-0 33 33 33 15 19 G-GS 29-22 29-4 31-8 30-29-8 31-31 30-11 31-0 31-14	5,800 HOME: 15-3 Min-Avg, 980-29.7 687-20.8 560-17.5 590-17.9 712-21.6 738-22.4 898-27.2 478-14.9 483-14.6 238-7.9 258-8.9 53-4.8 15-1.9 10-1.7 6700 6700 HOME:9-7 Min-Avg, 758-26.1 522-18.0 672-21.7 525-17.5 452-15.6 804-25.9 584-19.5 513-16.5 441-14.2	AWAY: 3-10 FGM-FGA 185-427 103-187 90-244 81-187 83-177 79-164 61-139 41-105 31-90 30-58 23-62 5-13 3-5 0-2 815-1860 739-1844 AWAY: 3-8 FG-FGA 124-284 101-186 90-183 76-167 67-132 65-151 64-156 58-139 40-83	.391 Pct. 433 .551 .369 .482 .439 .344 .517 .371 .371 .385 .600 .000 .438 .401 Pct. 437 .543 .492 .455 .603 .410 .417 .482	209-618 NEUTRAL: 1-1 3PM-3PA 110-270 0-1 43-132 14-46 21-52 22-65 42-100 28-71 10-39 3-7 0-0 1-1 2-3 0-1 1-1 2-3 0-1 296-788 245-762 NEUTRAL: 0-4 3P-A 65-164 4-14 21-50 3-9 14-43 29-81 6-27 17-51 6-17	Pct407 .000 .326 .304 .429 .000 .1.000 .376 .322 Pct396 .226 .429 .333 .353 .353	FTM-FTA 63-83 106-157 30-50 66-81 37-52 23-34 11-20 20-28 35-51 21-42 13-21 4-6 0-0 4-6 433-631 425-645 FT-FTA 49-68 57-106 58-78 50-87 37-45 31-47 29-41 28-37 31-55	Pct759 .675 .600 .815 .712 .676 .550 .714 .686 .500 .619 .667 .000 .667 .588 .744 .575 .822 .660 .707 .757 .564	OffDef. 33-116 40-98 17-43 41-78 71-107 54-67 10-66 26-38 8-39 17-37 17-36 2-10 1-1 0-2 387-805 401-752 OffDef 5-68 48-80 42-94 45-83 30-72 5-58 22-39 11-49 26-42	Tot-Avg. 149-4.5 138-4.2 60-1.9 119-3.6 121-3.7 76-2.3 64-2.0 47-1.4 54-1.8 53-1.8 12-1.1 2-0.3 2-0.3 1192-36.1 1152-34.9 Tot-Avg. 73-2.5 128-4.4 136-4.4 128-4.3 102-3.5 63-2.0 61-2.0 60-1.9 71-2.3	PF-DQ 83-2-91-4 50-1 36-0 67-2-4 40-0 27-0 0-0 627-10 611-00 PF-DQ 33-0 69-3 76-3 84-2 27-0 65-1 57-1 68-1 41-1	388 AT 69 27 36 32 38 49 125 27 74 6 7 1 1 493 408 A 48 20 25 16 21 92 46 62 12	TO 79 87 36 36 36 70 47 39 24 43 15 5 2 1 519 538 TO 49 40 61 69 28 73 35 80 26	93 BL 11 20 55 20 22 15 3 2 1 7 18 0 0 0 124 95 BL 8 18 14 16 16 2 7	ST 82 27 24 26 30 26 34 6 6 20 7 5 3 0 1 291 231 ST 30 14 19 23 14 35 22 24 10	PtsAvg. 543-16.5 312-9.5 253-7.9 242-7.3 224-6.8 203-6.2 175-5.3 130-4.1 107-3.2 84-2.9 59-2.0 15-1.4 8-1.0 4-0.7 2359-71.5 2148-65.1
Opponents 2003-C RECORD: 19-Player Pickett Johnson Wafer Richardson Waleskowski Joiner Johnson Wilson Galloway Thornton Mathews Callier Gordon Penny FSU Opponents 2004-C RECORD: 12-Player Wafer, V. Thornton Waleskowski Johnson Richardson Galloway Ric Swann Romero Wilson Griffin	29 14 -14 G-GS 33-33 33-16 43-0 33-16 33-3 33-3 33-30 33-30 33-33 43-17 11-0 8-0 6-0 33 33 33 15 19 G-GS 29-22 29-4 31-8 30-29 29-8 31-31 31-0 31-14 31-28 9-0	5,800 HOME: 15-3 MinAvg. 980-29.7 687-20.8 560-17.5 590-17.9 712-21.6 738-22.4 898-27.2 478-14.9 483-14.6 238-7.9 258-8.9 53-4.8 15-1.9 10-1.7 6700 6700 HOME:9-7 Min-Avg. 752-15.6 804-25.9 584-19.5 513-16.5 441-14.2 652-21.0 50-5.6	AWAY: 3-10 FGM-FGA 185-427 103-187 90-244 81-187 83-177 79-164 61-139 41-105 31-90 30-58 23-62 5-13 3-5 0-2 815-1860 739-1844 AWAY: 3-8 FG-FGA 124-284 101-186 90-183 76-167 67-132 65-151 64-156 58-139 40-83 34-96 11-22	.391 Pct. 433 .551 .369 .482 .439 .390 .344 .517 .371 .385 .6000 .438 .401 Pct. 437 .543 .492 .439 .434 .492 .437 .543 .492 .455 .508 .430 .447 .482 .3540 .417 .482 .3540 .477 .482 .3540 .477 .482 .3540 .477 .477 .477 .477 .477 .477 .477 .4	209-618 NEUTRAL: 1-1 3PM-3PA 110-270 0-1 43-132 14-46 21-52 22-65 42-100 28-71 10-39 3-7 0-0 1-1 2-3 0-1 296-788 245-762 NEUTRAL: 0-4 3P-A 65-164 4-14 21-50 3-9 14-43 29-81 6-27 17-51 6-17 27-76 3-5	Pct407 .000 .326 .304 .404 .338 .420 .000 .376 .322 .333 .355 .355 .600	FTM-FTA 63-83 106-157 30-50 66-81 37-52 23-34 11-20 20-28 35-51 21-42 13-21 4-6 0-0 4-6 433-631 425-645 FT-FTA 49-68 57-106 58-78 50-87 37-45 31-47 29-41 28-37 31-55 14-19 3-9	Pct759 .675 .606 .615 .712 .676 .550 .619 .667 .000 .667 .538 .744 .538 .744 .737 .757 .564 .737 .333	364-705 OffDef. 33-116 40-98 17-43 41-78 71-107 54-67 10-66 26-38 8-39 17-37 17-36 2-10 1-1 0-2 387-805 401-752 Off-Def 5-68 48-80 42-94 45-83 30-72 5-58 22-39 11-49 26-42 29-42 2-5	Tot-Avg. 149-4.5 138-4.2 60-1.9 119-3.6 178-5.4 121-3.7 76-2.3 64-2.0 47-1.4 54-1.8 12-1.1 2-0.3 2-0.3 1192-36.1 1152-34.9 Tot-Avg. 73-2.5 128-4.4 136-4.4 128-4.3 102-3.5 63-2.0 61-2.0 60-1.9 71-2.3 71-2.3 7-0.8	PF-DQ 83-2 91-4 50-1 36-0 67-2 40-0 53-1 51-0 41-0 27-0 10-0 627-10 611-00 PF-DQ 33-0 69-3 76-3 84-2 27-0 65-1 57-1 68-1 41-1 57-2 5-0	388 AT 69 27 36 32 38 49 125 27 74 6 7 1 1 493 408 A 48 20 25 16 21 92 46 62 12 27 3	TO 79 87 36 36 70 47 39 24 43 15 32 5 2 1 519 538 TO 49 40 61 69 28 73 35 80 26 15 2	93 BL 11 20 5 20 22 15 3 2 1 7 18 0 0 124 95 BL 8 18 16 16 2 7 3 8 1 4	200 ST 82 27 24 26 30 26 34 6 20 7 5 3 0 1 291 231 ST 30 14 19 23 14 35 22 24 10 6 1	PtsAvg. 543-16.5 312-9.5 253-7.9 242-7.3 224-6.8 203-6.2 175-5.3 130-4.1 107-3.2 84-2.9 59-2.0 15-1.4 8-1.0 4-0.7 2359-71.5 2148-65.1 PtsAvg 362-12.5 263-9.1 259-8.4 205-6.8 185-6.4 190-6.1 161-5.2 117-3.8 109-3.5 28-3.1
Opponents 2003-E RECORD: 19- Player Pickett Johnson Wafer Richardson Waleskowski Joiner Johnson Wilson Galloway Thornton Mathews Callier Gordon Penny FSU Opponents 2004-E RECORD: 12- Player Wafer, V. Thornton Waleskowski Johnson Richardson Galloway Ric Swann Romero Wilson Griffin Mims	29 14 -14 G-GS 33-33 33-16 43-0 33-16 33-3 33-30 33-30 33-31 11-0 8-0 6-0 33 33 33 15 19 G-GS 29-22 29-4 31-8 30-29-8 31-31 30-11 31-0 31-14 31-28 9-0 29-0	5,800 HOME: 15-3 MinAvg. 980-29.7 687-20.8 560-17.5 590-17.9 712-21.6 738-22.4 888-27.2 478-14.9 483-14.6 238-7.9 258-8.9 53-4.8 15-1.9 10-1.7 6700 6700 HOME:9-7 Min-Avg. 758-26.1 522-18.0 672-21.7 525-17.5 452-15.6 804-25.9 584-19.5 513-16.5 441-14.2 652-21.0 50-5.6 268-9.2	AWAY: 3-10 FGM-FGA 185-427 103-187 90-244 81-187 83-177 79-164 61-139 41-105 31-90 30-58 23-62 5-13 3-5 0-2 815-1860 739-1844 AWAY: 3-8 FG-FGA 124-284 101-186 90-183 76-167 67-132 65-151 64-156 58-139 40-83 34-96 11-22 24-69	.391 Pct. 433 .551 .369 .482 .439 .344 .517 .371 .385 .600 .000 .437 .543 .492 .455 .508 .430 .430 .430 .441 .482 .354 .503 .348	209-618 NEUTRAL: 1-1 3PM-3PA 110-270 0-1 43-132 14-46 21-52 22-65 42-100 28-71 10-39 3-7 0-0 1-1 2-3 0-1 1-1 2-3 0-1 296-788 245-762 NEUTRAL: 0-4 3P-A 65-164 4-14 21-50 3-9 14-43 29-81 6-27 17-51 6-17 27-76 3-5 5-20	Pct. 407 .000 .326 .304 .404 .338 .420 .000 .1.000 .667 .000 .376 .322 .286 .429 .333 .358 .222 .333 .355 .600 .250	FTM-FTA 63-83 106-157 30-50 66-81 37-52 23-34 11-20 20-28 35-51 21-42 13-21 4-6 0-0 4-6 433-631 425-645 FT-FTA 49-68 57-106 58-78 50-87 37-45 31-47 29-41 28-37 31-55 14-19 3-9 29-34	Pct759 .675 .600 .815 .712 .676 .550 .619 .667 .000 .667 .686 .659 .744 .575 .822 .660 .707 .757 .564 .737 .333 .853	OffDef. 33-116 40-98 17-43 41-78 71-107 54-67 10-66 26-38 8-39 17-37 17-36 2-10 1-1 0-2 387-805 401-752 OffDef 5-68 48-80 42-94 45-83 30-72 5-58 22-39 11-49 26-42 29-42 29-5 10-26	Tot-Avg. 149-4.5 138-4.2 60-1.9 119-3.6 178-5.4 121-3.7 76-2.3 64-2.0 47-1.4 54-1.8 53-1.8 12-1.1 2-0.3 2-0.3 1192-36.1 1152-34.9 Tot-Avg. 73-2.5 128-4.4 136-4.4 128-4.3 102-3.5 63-2.0 61-2.0 60-1.9 71-2.3 7-0.8 36-1.2	PF-DQ 83-2 91-4 50-1 36-0 67-2 40-0 53-1 51-0 41-0 27-0 10-0 2-0 0-0 627-10 611-00 PF-DQ 33-0 69-3 76-3 84-2 27-0 65-1 57-1 68-1 41-1 57-2 5-0 18-0	388 AT 69 27 36 32 38 49 125 27 74 6 7 1 1 493 408 A 48 20 25 16 62 12 27 3 20	TO 79 87 36 36 36 36 36 36 36 36 36 36 36 36 36	93 BL 11 20 5 20 22 15 3 2 1 7 18 0 0 124 95 BL 8 18 14 16 16 2 7 3 8 1 4 3	200 ST 82 27 24 26 30 26 34 6 6 20 7 5 3 0 1 291 231 ST 30 14 19 23 14 35 22 24 10 6 1 18	PtsAvg. 543-16.5 312-9.5 253-7.9 242-7.3 224-6.8 203-6.2 175-5.3 130-4.1 107-3.2 84-2.9 59-2.0 15-1.4 8-1.0 4-0.7 2359-71.5 2148-65.1
Opponents Player Pickett Johnson Wafer Richardson Waleskowski Joiner Johnson Wilson Galloway Thornton Mathews Callier Gordon Penny FSU Opponents Penny Wafer, V. Thornton Waleskowski Johnson Richardson Galloway Ric Swann Romero Wilson Griffin Mims Engstrom Team	29 14 -14 G-GS 33-33 33-16 43-0 33-16 33-3 33-30 33-30 30-0 29-17 11-0 8-0 6-0 33 33 33 15 19 G-GS 29-22 29-4 31-8 30-29 29-8 31-31 30-11 31-0 31-14 31-28 9-0 29-0 5-0	5,800 HOME: 15-3 MinAvg. 980-29.7 687-20.8 560-17.5 590-17.9 712-21.6 738-22.4 898-27.2 478-14.9 483-14.6 238-7.9 258-8.9 53-4.8 15-1.9 10-1.7 6700 6700 HOME:9-7 MinAvg. 758-26.1 522-18.0 672-21.7 525-17.5 452-15.6 804-25.9 584-19.5 513-16.5 441-14.2 652-21.0 50-5.6 268-9.2 9-1.8	AWAY: 3-10 FGM-FGA 185-427 103-187 90-244 81-187 83-177 79-164 61-139 41-105 31-90 30-58 23-62 5-13 3-5 0-2 815-1860 739-1844 AWAY: 3-8 FG-FGA 124-284 101-186 90-183 76-167 67-132 65-151 64-156 58-139 40-83 34-96 11-22 24-69 2-3	.391 Pct. 433 .551 .369 .482 .439 .344 .517 .385 .600 .438 .401 Pct. 437 .543 .492 .439 .344 .455 .508 .430 .445 .500 .348 .667	209-618 NEUTRAL: 1-1 3PM-3PA 110-270 0-1 43-132 14-46 21-52 22-65 42-100 28-71 10-39 3-7 0-0 1-1 2-3 0-1 296-788 245-762 NEUTRAL: 0-4 3P-A 65-164 4-14 21-50 3-9 14-43 29-81 6-27 17-51 6-17 27-76 3-5 5-20 0-0	Pct407 .000 .326 .304 .404 .338 .420 .394 .256 .429 .000 1.000 .376 .322 Pct396 .286 .420 .333 .326 .353 .326 .355 .600 .250 .000	FTM-FTA 63-83 106-157 30-50 66-81 37-52 23-34 11-20 20-28 35-51 21-42 13-21 4-6 0-0 4-6 433-631 425-645 FT-FTA 49-68 57-106 58-78 50-87 37-45 31-47 29-41 28-37 31-55 14-19 3-9 29-34 0-0	Pct759 .675 .600 .815 .712 .676 .550 .619 .667 .000 .667 .686 .659 .721 .538 .744 .737 .333 .853 .000	OffDef. 33-116 40-98 17-43 41-78 71-107 54-67 10-66 26-38 8-39 17-37 17-36 2-10 1-1 0-2 387-805 401-752 OffDef 5-68 48-80 42-94 45-83 30-72 5-58 22-39 11-49 26-42 29-42 2-5 10-26 0-0 34-51	Tot-Avg. 149-4.5 138-4.2 60-1.9 119-3.6 178-5.4 121-3.7 76-2.3 64-2.0 47-1.4 54-1.8 53-1.8 12-1.1 2-0.3 1192-36.1 1152-34.9 Tot-Avg. 73-2.5 128-4.4 136-4.4 136-4.3 102-3.5 63-2.0 60-1.9 71-2.3 7-0.8 36-1.2 0-0.0 85-2.7	PF-DQ 83-2 91-4 50-1 36-0 67-2 40-0 53-1 51-0 41-0 2-0 0-0 627-10 611-00 PF-DQ 33-0 69-3 76-3 84-2 27-0 65-1 57-1 58-1 41-1 57-2 5-0 18-0 0-0 1	388 AT 69 27 36 32 38 49 125 27 74 6 7 1 1 493 408 A 48 20 25 16 21 92 46 62 12 27 3 20 2	TO 79 87 36 36 70 47 39 24 43 15 32 5 2 1 519 538 TO 49 40 61 69 28 73 35 80 26 15 2 14 0 4	93 BL 11 20 5 20 22 15 3 2 1 7 18 0 0 124 95 BL 8 18 14 16 16 2 7 3 8 1 4 3 0	200 ST 82 27 24 26 30 26 34 6 20 7 5 3 0 1 291 231 ST 30 14 19 23 14 35 22 24 10 6 1 18 0	PtsAvg. 543-16.5 312-9.5 253-7.9 242-7.3 224-6.8 203-6.2 175-5.3 130-4.1 107-3.2 84-2.9 59-2.0 15-1.4 8-1.0 4-0.7 2359-71.5 2148-65.1 PtsAvg 362-12.5 263-9.1 259-8.4 190-6.1 161-5.2 161-5.2 117-3.8 109-3.5 28-3.1 82-2.8 4-0.8
Opponents 2003-0 RECORD: 19- Player Pickett Johnson Wafer Richardson Waleskowski Joiner Johnson Wilson Galloway Thornton Mathews Callier Gordon Penny FSU Opponents 2004-0 RECORD: 12- Player Wafer, V. Thornton Waleskowski Johnson Richardson Galloway Ric Swann Romero Wilson Griffin Mirms Engstrom	29 14 -14 G-GS 33-33 33-16 43-0 33-16 33-3 33-30 33-30 33-31 11-0 8-0 6-0 33 33 33 15 19 G-GS 29-22 29-4 31-8 30-29-8 31-31 30-11 31-0 31-14 31-28 9-0 29-0	5,800 HOME: 15-3 MinAvg. 980-29.7 687-20.8 560-17.5 590-17.9 712-21.6 738-22.4 888-27.2 478-14.9 483-14.6 238-7.9 258-8.9 53-4.8 15-1.9 10-1.7 6700 6700 HOME:9-7 Min-Avg. 758-26.1 522-18.0 672-21.7 525-17.5 452-15.6 804-25.9 584-19.5 513-16.5 441-14.2 652-21.0 50-5.6 268-9.2	AWAY: 3-10 FGM-FGA 185-427 103-187 90-244 81-187 83-177 79-164 61-139 41-105 31-90 30-58 23-62 5-13 3-5 0-2 815-1860 739-1844 AWAY: 3-8 FG-FGA 124-284 101-186 90-183 76-167 67-132 65-151 64-156 58-139 40-83 34-96 11-22 24-69	.391 Pct. 433 .551 .369 .482 .439 .344 .517 .371 .385 .600 .000 .437 .543 .492 .455 .508 .430 .430 .430 .441 .482 .354 .503 .348	209-618 NEUTRAL: 1-1 3PM-3PA 110-270 0-1 43-132 14-46 21-52 22-65 42-100 28-71 10-39 3-7 0-0 1-1 2-3 0-1 1-1 2-3 0-1 296-788 245-762 NEUTRAL: 0-4 3P-A 65-164 4-14 21-50 3-9 14-43 29-81 6-27 17-51 6-17 27-76 3-5 5-20	Pct. 407 .000 .326 .304 .404 .338 .420 .000 .1.000 .667 .000 .376 .322 .286 .429 .333 .358 .222 .333 .355 .600 .250	FTM-FTA 63-83 106-157 30-50 66-81 37-52 23-34 11-20 20-28 35-51 21-42 13-21 4-6 0-0 4-6 433-631 425-645 FT-FTA 49-68 57-106 58-78 50-87 37-45 31-47 29-41 28-37 31-55 14-19 3-9 29-34	Pct759 .675 .600 .815 .712 .676 .550 .619 .667 .000 .667 .686 .659 .744 .575 .822 .660 .707 .757 .564 .737 .333 .853	OffDef. 33-116 40-98 17-43 41-78 71-107 54-67 10-66 26-38 8-39 17-37 17-36 2-10 1-1 0-2 387-805 401-752 OffDef 5-68 48-80 42-94 45-83 30-72 5-58 22-39 11-49 26-42 29-42 2-5 10-26 0-0	Tot-Avg. 149-4.5 138-4.2 60-1.9 119-3.6 178-5.4 121-3.7 76-2.3 64-2.0 47-1.4 54-1.8 53-1.8 12-1.1 2-0.3 1192-36.1 1152-34.9 Tot-Avg. 73-2.5 128-4.4 128-4.3 102-3.5 63-2.0 60-1.9 71-2.3 7-0.8 36-1.2 0-0.0	PF-DQ 83-2 91-4 50-1 36-0 67-2 40-0 53-1 51-0 41-0 27-0 0-0 627-10 611-00 PF-DQ 33-0 69-3 76-3 84-2 27-0 65-1 57-1 68-1 57-1 68-1 57-2 5-0 18-0 0-0	388 AT 69 27 36 32 38 49 125 27 74 6 7 1 1 493 408 A 48 20 25 16 62 12 27 3 20	TO 79 87 36 36 36 70 47 39 24 43 15 32 5 5 2 1 19 538 TO 49 28 73 35 80 26 15 2 14 0	93 BL 11 20 5 20 22 15 3 2 1 7 18 0 0 124 95 BL 8 18 14 16 16 2 7 3 8 1 4 3	200 ST 82 27 24 26 30 26 34 6 6 20 7 5 3 0 1 291 231 ST 30 14 19 23 14 35 22 24 10 6 1 18	PtsAvg. 543-16.5 312-9.5 253-7.9 242-7.3 224-6.8 203-6.2 175-5.3 130-4.1 107-3.2 84-2.9 59-2.0 15-1.4 8-1.0 4-0.7 2359-71.5 2148-65.1

2005	-06															
RECORD:	20-10	HOME: 14-3	3 AWAY	′: 4 - 6	NEUTRAL: 2-1											
Player	G-GS	MinAvg.	FGM-FGA	Pct.	3PM-3PA	Pct.	FTM-FTA	Pct.	OffDef.	TotAvg.	PF-DQ	AT	TO	BL	ST	PtsAvg.
Thornton.	30-30	871-29.0	171-330	.518	20-42	.476	122-164	.744	87-121	208-6.9	75-2	37	73	9	29	484-16.1
Johnson	29-28	723-24.9	127-235	.540	9-29	.310	120-170	.706	74-142	216-7.4	93-5	21	82	30	31	383-13.2
Rich	30-29	808-26.9	125-267	.468	8-45	.178	42-57	.737	26-67	93-3.1	70-1	49	50	10	36	300-10.0
Swann Galloway	30-29 30-30	673-22.4 844-28.1	92-208 73-167	.442 .437	33-100 30-78	.330 .385	34-52 49-80	.654 .613	13-49 10-55	62-2.1 65-2.2	63-1 61-1	87 93	62 66	4 1	47 48	251-8.4 225-7.5
Wilson	30-30	589-19.6	61-118	.517	41-82	.500	26-34	.765	19-35	54-1.8	32-1	23	25	1	10	189-6.3
Romero	30-2	475-15.8	39-64	.609	8-16	.500	31-45	.689	18-61	79-2.6	51-1	15	24	7	10	117-3.9
Mims	30-0	373-12.4	27-80	.338	7-23	.304	52-66	.788	17-29	46-1.5	25-0	52	37	2	16	113-3.8
Allen	30-0	358-11.9	38-96	.396	17-43	.395	5-10	.500	12-30	42-1.4	34-0	18	21	0	10	98-3.3
Breeden	22-0	150-6.8	22-47	.468	7-20	.350	11-17	.647	9-17	26-1.2	24-0	9	15	5	10	62-2.8
Echefu	29-0	214-7.4	26-58	.448	4-11	.364	12-22	.545	14-27	41-1.4	34-1	5	24	3	14	68-2.3
Hoff	4-0	12-3.0	2-5	.400	0-0	.000	2-2	1.000	1-1	2-0.5	2-0	0	0	0	1	6-1.5
Zitani FSU	4-0 30	10-2.5 6,100	3-6 806-1681	.500 .479	0-1 184-490	.000 .376	0-0 506-719	.000 .704	1-0 338-681	1-0.3 1019-34.0	0-0 564-13	0 409	1 782	0 72	0 262	6-1.5 2302-76.7
Opponents		6,102	718-1666	.431	225-633	.355	416-576	.722	335-631	966-32.2	625-	384	545	83	202	2077-69.2
Орронони		0,102	7 10 1000	.401	220 000	.000	410 010		000 001	000 02.2	020	004	040	00	201	2011 00.2
2006	-07															
RECORD:	22-13	HOME: 16-3	3 AWAY	′: 4 - 9	NEUTRAL: 2-1											
Player	G-GS	MinAvg.	FGM-FGA	Pct.	3PM-3PA	Pct.	FTM-FTA	Pct.	OffDef.	TotAvg.	PF-DQ	AT	TO	BL	ST	PtsAvg.
Thornton	35-35	1,092-31.2	244-460	.530	36-81	.444	166-210	.790	106-145	251-7.2	95-4	24	87	40	53	690-19.7
Douglas	30-28	865-28.8	143-301	.475	31-78	.397	63-80	.788	23-59	82-2.7	53-0	87	73	8	35	380-12.7
Rich	35-34	1,047-29.9	138-263	.525	14-36	.389	70-87	.805	40-81	121-3.5	82-3	60	70	7	36	360-10.3
Swann	35-34	978-27.9	126-273	.462	68-166	.410	39-49	.796	24-81	105-3.0	88-3	110	72	6	43	359-10.3
Echefu Allen	35-35 35-2	734-21.0 670-19.1	80-183 63-154	.437 .409	25-76 28-82	.329 .341	58-75 18-26	.773 .692	41-110 20-49	151-4.3 69-2.0	96-1 50-0	20 38	50 35	20 8	29 25	243-6.9 172-4.9
Mims	35-2	680-19.4	52-125	.416	25-66	.379	42-56	.750	19-55	74-2.1	36-0	74	59	7	35	171-4.9
Breeden	34-0	295-8.7	35-76	.461	9-29	.310	20-26	.769	12-22	34-1.0	51-2	8	21	4	9	99-2.9
Reid	35-0	563-16.1	41-73	.562	0-0	.000	19-41	.463	46-67	113-3.2	62-0	8	38	16	9	101-2.9
Hoff	11-0	23-2.1	6-14	.429	1-5	.200	0-0	.000	1-3	4-0.4	2-0	1	1	0	0	13-1.2
Zitani	12-0	24-2.0	4-14	.286	0-1	.000	2-3	.667	4-2	6-0.5	6-0	0	2	0	0	10-0.8
Soto	13-0	54-4.2	4-11	.364	0-4	.000	1-4	.250	2-8	10-0.8	4-0	3	2	0	2	9-0.7
FSU Opponents	35 35	7025 7025	936-1947 873-1934	.481 .451	237-624 216-647	.380 .334	498-657 452-643	.758 .703	375-729 412-696	1104-31.5 1108-31.7	627-13 659-16	433 450	513 564	116 115	276 222	2607-74.5 2414-69.0
Opponents	5 33	7023	073-1934	.431	210-047	.334	432-043	.703	412-090	1100-31.7	039-10	430	304	113	222	2414-05.0
2007	-00															
2007		HOME: 42 F	- 414/41	/. A C	NEUTDAL 2 4											
RECORD:	19-15	HOME: 13-5			NEUTRAL: 2-4	Pct	FTM.FTA	Pct	Off -Def	Tot -Ava	PF-DO	ΔΤ	TO	RI	ST	Pte - Ava
RECORD: Player	19-15 G-GS	MinAvg.	FGM-FGA	Pct.	3P-A	Pct.	FTM-FTA 106-131	Pct.	OffDef. 25-38	TotAvg. 108-3.2	PF-DQ 90-2	AT 98	TO 95	BL 11	ST 90	PtsAvg. 524-15.4
RECORD:	19-15	MinAvg. 1,205-35.4		Pct. .430		.356	FTM-FTA 106-131 95-123	Pct. .809 .772	OffDef. 25-38 39-109	108-3.2	PF-DQ 90-2 97-3	98	TO 95 96	11	90	PtsAvg. 524-15.4 492-14.5
RECORD: Player Douglas	19-15 G-GS 34-32	MinAvg.	FGM-FGA 178-414	Pct.	3P-A 62-174		106-131	.809	25-38		90-2		95			524-15.4
RECORD: Player Douglas Rich	19-15 G-GS 34-32 34-32	MinAvg. 1,205-35.4 1,155-34.0	FGM-FGA 178-414 183-410	Pct. .430 .466	3P-A 62-174 31-89	.356 .348 .388 .359	106-131 95-123	.809 .772	25-38 39-109	108-3.2 148-4.4 75-3.1 147-4.3	90-2 97-3	98 69 69 59	95 96 55 60	11 9 5 12	90 39 25 57	524-15.4 492-14.5
RECORD: Player Douglas Rich Swann Mims Echefu	19-15 G-GS 34-32 34-32 24-21 34-18 34-33	MinAvg. 1,205-35.4 1,155-34.0 745-31.0 1046-30.8 991-29.1	FGM-FGA 178-414 183-410 93-215 119-293 110-239	Pct. .430 .466 .433 .406 .460	3P-A 62-174 31-89 54-139 52-145 15-60	.356 .348 .388 .359 .250	106-131 95-123 42-50 103-128 105-129	.809 .772 .840 .805 .814	25-38 39-109 12-63 29-118 73-175	108-3.2 148-4.4 75-3.1 147-4.3 248-7.3	90-2 97-3 56-1 49-0 106-4	98 69 69 59 18	95 96 55 60 73	11 9 5 12 33	90 39 25 57 26	524-15.4 492-14.5 282-11.8 393-11.6 340-10.0
RECORD: Player Douglas Rich Swann Mims Echefu Reid	19-15 G-GS 34-32 34-32 24-21 34-18 34-33 25-21	MinAvg. 1,205-35.4 1,155-34.0 745-31.0 1046-30.8 991-29.1 603-24.1	FGM-FGA 178-414 183-410 93-215 119-293 110-239 51-96	Pct. .430 .466 .433 .406 .460 .531	3P-A 62-174 31-89 54-139 52-145 15-60 1-1	.356 .348 .388 .359 .250 1.000	106-131 95-123 42-50 103-128 105-129 38-56	.809 .772 .840 .805 .814 .679	25-38 39-109 12-63 29-118 73-175 57-67	108-3.2 148-4.4 75-3.1 147-4.3 248-7.3 124-5.0	90-2 97-3 56-1 49-0 106-4 65-2	98 69 69 59 18	95 96 55 60 73 45	11 9 5 12 33 16	90 39 25 57 26 18	524-15.4 492-14.5 282-11.8 393-11.6 340-10.0 141-5.6
RECORD: Player Douglas Rich Swann Mims Echefu Reid Breeden	19-15 G-GS 34-32 34-32 24-21 34-18 34-33 25-21 10-0	MinAvg. 1,205-35.4 1,155-34.0 745-31.0 1046-30.8 991-29.1 603-24.1 145-14.5	FGM-FGA 178-414 183-410 93-215 119-293 110-239 51-96 19-48	Pct430 .466 .433 .406 .460 .531 .396	3P-A 62-174 31-89 54-139 52-145 15-60 1-1 2-9	.356 .348 .388 .359 .250 1.000	106-131 95-123 42-50 103-128 105-129 38-56 7-8	.809 .772 .840 .805 .814 .679	25-38 39-109 12-63 29-118 73-175 57-67 6-18	108-3.2 148-4.4 75-3.1 147-4.3 248-7.3 124-5.0 24-2.4	90-2 97-3 56-1 49-0 106-4 65-2 17-0	98 69 69 59 18 16 7	95 96 55 60 73 45	11 9 5 12 33 16 5	90 39 25 57 26 18 6	524-15.4 492-14.5 282-11.8 393-11.6 340-10.0 141-5.6 47-4.7
RECORD: Player Douglas Rich Swann Mims Echefu Reid Breeden Alabi	19-15 G-GS 34-32 34-32 24-21 34-18 34-33 25-21 10-0 9-1	MinAvg. 1,205-35.4 1,155-34.0 745-31.0 1046-30.8 991-29.1 603-24.1 145-14.5 93-10.3	FGM-FGA 178-414 183-410 93-215 119-293 110-239 51-96 19-48 15-31	Pct430 .466 .433 .406 .460 .531 .396 .484	3P-A 62-174 31-89 54-139 52-145 15-60 1-1 2-9 0-0	.356 .348 .388 .359 .250 1.000 .222	106-131 95-123 42-50 103-128 105-129 38-56 7-8 5-9	.809 .772 .840 .805 .814 .679 .875	25-38 39-109 12-63 29-118 73-175 57-67 6-18 8-12	108-3.2 148-4.4 75-3.1 147-4.3 248-7.3 124-5.0 24-2.4 20-2.2	90-2 97-3 56-1 49-0 106-4 65-2 17-0 18-0	98 69 69 59 18 16 7	95 96 55 60 73 45 12	11 9 5 12 33 16 5	90 39 25 57 26 18 6	524-15.4 492-14.5 282-11.8 393-11.6 340-10.0 141-5.6 47-4.7 35-3.9
RECORD: Player Douglas Rich Swann Mims Echefu Reid Breeden Alabi Vaughn	19-15 G-GS 34-32 34-32 24-21 34-18 34-33 25-21 10-0	MinAvg. 1,205-35.4 1,155-34.0 745-31.0 1046-30.8 991-29.1 603-24.1 145-14.5	FGM-FGA 178-414 183-410 93-215 119-293 110-239 51-96 19-48	Pct430 .466 .433 .406 .460 .531 .396	3P-A 62-174 31-89 54-139 52-145 15-60 1-1 2-9	.356 .348 .388 .359 .250 1.000	106-131 95-123 42-50 103-128 105-129 38-56 7-8	.809 .772 .840 .805 .814 .679	25-38 39-109 12-63 29-118 73-175 57-67 6-18	108-3.2 148-4.4 75-3.1 147-4.3 248-7.3 124-5.0 24-2.4	90-2 97-3 56-1 49-0 106-4 65-2 17-0	98 69 69 59 18 16 7	95 96 55 60 73 45	11 9 5 12 33 16 5	90 39 25 57 26 18 6	524-15.4 492-14.5 282-11.8 393-11.6 340-10.0 141-5.6 47-4.7
RECORD: Player Douglas Rich Swann Mims Echefu Reid Breeden Alabi	19-15 G-GS 34-32 34-32 24-21 34-18 34-33 25-21 10-0 9-1 31-7	MinAvg. 1,205-35.4 1,155-34.0 745-31.0 1046-30.8 991-29.1 603-24.1 145-14.5 93-10.3 412-13.3	FGM-FGA 178-414 183-410 93-215 119-293 110-239 51-96 19-48 15-31 35-68	Pct. 430 .466 .433 .406 .460 .531 .396 .484 .515	3P-A 62-174 31-89 54-139 52-145 15-60 1-1 2-9 0-0	.356 .348 .388 .359 .250 1.000 .222 .000	106-131 95-123 42-50 103-128 105-129 38-56 7-8 5-9 22-32	.809 .772 .840 .805 .814 .679 .875 .556	25-38 39-109 12-63 29-118 73-175 57-67 6-18 8-12 36-36	108-3.2 148-4.4 75-3.1 147-4.3 248-7.3 124-5.0 24-2.4 20-2.2 72-2.3	90-2 97-3 56-1 49-0 106-4 65-2 17-0 18-0 67-1	98 69 69 59 18 16 7 0	95 96 55 60 73 45 12 11	11 9 5 12 33 16 5 11 21	90 39 25 57 26 18 6 1	524-15.4 492-14.5 282-11.8 393-11.6 340-10.0 141-5.6 47-4.7 35-3.9 92-3.0
RECORD: Player Douglas Rich Swann Mims Echefu Reid Breeden Alabi Vaughn DeMercy	19-15 G-GS 34-32 34-32 24-21 34-18 34-33 25-21 10-0 9-1 31-7 31-0 26-5 17-0	MinAvg. 1,205-35.4 1,155-34.0 745-31.0 1046-30.8 991-29.1 603-24.1 145-14.5 93-10.3 412-13.3 299-9.6 193-7.4 50-2.9	FGM-FGA 178-414 183-410 93-215 119-293 110-239 51-96 19-48 15-31 35-68 19-38 14-30 6-15	Pct. 430 466 433 406 460 .531 .396 .484 .515 .500 .467 .400	3P-A 62-174 31-89 54-139 52-145 15-60 1-1 2-9 0-0 0-2 3-10 7-18 5-12	.356 .348 .388 .359 .250 1.000 .222 .000 .000 .300 .389 .417	106-131 95-123 42-50 103-128 105-129 38-56 7-8 5-9 22-32 2-10 1-2 3-6	.809 .772 .840 .805 .814 .679 .875 .556 .688 .200 .500	25-38 39-109 12-63 29-118 73-175 57-67 6-18 8-12 36-36 17-28 13-16 8-2	108-3.2 148-4.4 75-3.1 147-4.3 248-7.3 124-5.0 24-2.4 20-2.2 72-2.3 45-1.5 29-1.1 10-0.6	90-2 97-3 56-1 49-0 106-4 65-2 17-0 18-0 67-1 32-0 35-0 4-0	98 69 69 59 18 16 7 0 11 16 7	95 96 55 60 73 45 12 11 32 24 7	11 9 5 12 33 16 5 11 21 5	90 39 25 57 26 18 6 1 5 15	524-15.4 492-14.5 282-11.8 393-11.6 340-10.0 141-5.6 47-4.7 35-3.9 92-3.0 43-1.4 36-1.4 20-1.2
RECORD: Player Douglas Rich Swann Mims Echefu Reid Breeden Alabi Vaughn DeMercy Zitani Hoff Bolton	19-15 G-GS 34-32 34-32 24-21 34-18 34-33 25-21 10-0 9-1 31-7 31-0 26-5 17-0 4-0	MinAvg. 1,205-35.4 1,155-34.0 745-31.0 1046-30.8 991-29.1 603-24.1 145-14.5 93-10.3 412-13.3 299-9.6 193-7.4 50-2.9 5-1.3	FGM-FGA 178-414 183-410 93-215 119-293 110-239 51-96 19-48 15-31 35-68 19-38 14-30 6-15 1-4	Pct. 430 466 433 406 460 531 396 484 515 500 467 400 250	3P-A 62-174 31-89 54-139 52-145 15-60 1-1 2-9 0-0 0-2 3-10 7-18 5-12 1-3	.356 .348 .388 .359 .250 1.000 .222 .000 .000 .300 .389 .417	106-131 95-123 42-50 103-128 105-129 38-56 7-8 5-9 22-32 2-10 1-2 3-6 0-0	.809 .772 .840 .805 .814 .679 .875 .556 .688 .200 .500	25-38 39-109 12-63 29-118 73-175 57-67 6-18 8-12 36-36 17-28 13-16 8-2 1-2	108-3.2 148-4.4 75-3.1 147-4.3 248-7.3 124-5.0 24-2.4 20-2.2 72-2.3 45-1.5 29-1.1 10-0.6 3-0.8	90-2 97-3 56-1 49-0 106-4 65-2 17-0 18-0 67-1 32-0 35-0 4-0 0-0	98 69 69 59 18 16 7 0 11 16 7 2	95 96 55 60 73 45 12 11 32 24 7 2	11 9 5 12 33 16 5 11 21 5 2 0	90 39 25 57 26 18 6 1 5 15	524-15.4 492-14.5 282-11.8 393-11.6 340-10.0 141-5.6 47-4.7 35-3.9 92-3.0 43-1.4 36-1.4 20-1.2 3-0.8
RECORD: Player Douglas Rich Swann Mims Echefu Reid Breeden Alabi Vaughn DeMercy Zitani Hoff Bolton O'Donnell	19-15 G-GS 34-32 34-32 24-21 34-18 34-33 25-21 10-0 9-1 31-7 31-0 26-5 17-0 4-0 8-0	MinAvg. 1,205-35.4 1,155-34.0 1046-30.8 991-29.1 603-24.1 145-14.5 93-10.3 412-13.3 299-9.6 193-7.4 50-2.9 5-1.3 8-1.0	FGM-FGA 178-414 183-410 93-215 119-293 110-239 51-96 19-48 15-31 35-68 19-38 14-30 6-15 1-4	Pct. 430 466 433 406 460 531 396 484 515 500 467 400 250 250	3P-A 62-174 31-89 54-139 52-145 15-60 1-1 2-9 0-0 0-2 3-10 7-18 5-12 1-3 1-3	.356 .348 .388 .359 .250 1.000 .222 .000 .000 .300 .389 .417 .333	106-131 95-123 42-50 103-128 105-129 38-56 7-8 5-9 22-32 2-10 1-2 3-6 0-0	.809 .772 .840 .805 .814 .679 .875 .556 .688 .200 .500 .000	25-38 39-109 12-63 29-118 73-175 57-67 6-18 8-12 36-36 17-28 13-16 8-2 1-2	108-3.2 148-4.4 75-3.1 147-4.3 248-7.3 124-5.0 24-2.4 20-2.2 72-2.3 45-1.5 29-1.1 10-0.6 3-0.8 0-0.0	90-2 97-3 56-1 49-0 106-4 65-2 17-0 18-0 67-1 32-0 35-0 4-0 0-0 5-0	98 69 69 59 18 16 7 0 11 16 7 2 0 3	95 96 55 60 73 45 12 11 32 24 7 2	11 9 5 12 33 16 5 11 21 5 2 0 0	90 39 25 57 26 18 6 1 5 15 5 2 0	524-15.4 492-14.5 282-11.8 393-11.6 340-10.0 141-5.6 47-4.7 35-3.9 92-3.0 43-1.4 36-1.4 20-1.2 3-0.8 3-0.4
RECORD: Player Douglas Rich Swann Mims Echefu Reid Breeden Alabi Vaughn DeMercy Zitani Hoff Bolton O'Donnell FSU	19-15 G-GS 34-32 24-21 34-18 34-33 25-21 10-0 9-1 31-7 31-0 26-5 17-0 4-0 8-0 34	MinAvg. 1,205-35.4 1,155-34.0 745-31.0 1046-30.8 991-29.1 603-24.1 145-14.5 93-10.3 412-13.3 299-9.6 193-7.4 50-2.9 5-1.3 8-1.0 6950	FGM-FGA 178-414 183-410 93-215 119-293 110-239 51-96 19-48 15-31 35-68 19-38 14-30 6-15 1-4 1-4 844-1905	Pct. 430 466 433 406 460 531 396 484 515 500 467 400 250 250 443	3P-A 62-174 31-89 54-139 52-145 15-60 1-1 2-9 0-0 0-2 3-10 7-18 5-12 1-3 1-3 234-665	.356 .348 .388 .359 .250 1.000 .222 .000 .000 .300 .389 .417 .333 .333	106-131 95-123 42-50 103-128 105-129 38-56 7-8 5-9 22-32 2-10 1-2 3-6 0-0 0-0 529-684	.809 .772 .840 .805 .814 .679 .875 .556 .688 .200 .500 .000	25-38 39-109 12-63 29-118 73-175 57-67 6-18 8-12 36-36 17-28 13-16 8-2 1-2 0-0 373-778	108-3.2 148-4.4 75-3.1 147-4.3 248-7.3 124-5.0 24-2.4 20-2.2 72-2.3 45-1.5 29-1.1 10-0.6 3-0.8 0-0.0 1151-33.9	90-2 97-3 56-1 49-0 106-4 65-2 17-0 18-0 67-1 32-0 35-0 4-0 0-0 5-0 641-13	98 69 69 59 18 16 7 0 11 16 7 2 0 3 3 775	95 96 55 60 73 45 12 11 32 24 7 2 1 3 519	11 9 5 12 33 16 5 11 21 5 2 0 0	90 39 25 57 26 18 6 1 5 15 5 2 0 1	524-15.4 492-14.5 282-11.8 393-11.6 340-10.0 141-5.6 47-4.7 35-3.9 92-3.0 43-1.4 20-1.2 3-0.8 3-0.4 2451-72.1
RECORD: Player Douglas Rich Swann Mims Echefu Reid Breeden Alabi Vaughn DeMercy Zitani Hoff Bolton O'Donnell	19-15 G-GS 34-32 24-21 34-18 34-33 25-21 10-0 9-1 31-7 31-0 26-5 17-0 4-0 8-0 34	MinAvg. 1,205-35.4 1,155-34.0 1046-30.8 991-29.1 603-24.1 145-14.5 93-10.3 412-13.3 299-9.6 193-7.4 50-2.9 5-1.3 8-1.0	FGM-FGA 178-414 183-410 93-215 119-293 110-239 51-96 19-48 15-31 35-68 19-38 14-30 6-15 1-4	Pct. 430 466 433 406 460 531 396 484 515 500 467 400 250 250	3P-A 62-174 31-89 54-139 52-145 15-60 1-1 2-9 0-0 0-2 3-10 7-18 5-12 1-3 1-3	.356 .348 .388 .359 .250 1.000 .222 .000 .000 .300 .389 .417 .333	106-131 95-123 42-50 103-128 105-129 38-56 7-8 5-9 22-32 2-10 1-2 3-6 0-0	.809 .772 .840 .805 .814 .679 .875 .556 .688 .200 .500 .000	25-38 39-109 12-63 29-118 73-175 57-67 6-18 8-12 36-36 17-28 13-16 8-2 1-2	108-3.2 148-4.4 75-3.1 147-4.3 248-7.3 124-5.0 24-2.4 20-2.2 72-2.3 45-1.5 29-1.1 10-0.6 3-0.8 0-0.0	90-2 97-3 56-1 49-0 106-4 65-2 17-0 18-0 67-1 32-0 35-0 4-0 0-0 5-0	98 69 69 59 18 16 7 0 11 16 7 2 0 3	95 96 55 60 73 45 12 11 32 24 7 2	11 9 5 12 33 16 5 11 21 5 2 0 0	90 39 25 57 26 18 6 1 5 15 5 2 0	524-15.4 492-14.5 282-11.8 393-11.6 340-10.0 141-5.6 47-4.7 35-3.9 92-3.0 43-1.4 36-1.4 20-1.2 3-0.8 3-0.4
RECORD: Player Douglas Rich Swann Mims Echefu Reid Breeden Alabi Vaughn DeMercy Zitani Hoff Bolton O'Donnell FSU Opponents	19-15 G-GS 34-32 24-21 34-18 34-33 25-21 10-0 9-1 31-7 31-0 26-5 17-0 4-0 8-0 34 34	MinAvg. 1,205-35.4 1,155-34.0 745-31.0 1046-30.8 991-29.1 603-24.1 145-14.5 93-10.3 412-13.3 299-9.6 193-7.4 50-2.9 5-1.3 8-1.0 6950	FGM-FGA 178-414 183-410 93-215 119-293 110-239 51-96 19-48 15-31 35-68 19-38 14-30 6-15 1-4 1-4 844-1905	Pct. 430 466 433 406 460 531 396 484 515 500 467 400 250 250 443	3P-A 62-174 31-89 54-139 52-145 15-60 1-1 2-9 0-0 0-2 3-10 7-18 5-12 1-3 1-3 234-665	.356 .348 .388 .359 .250 1.000 .222 .000 .000 .300 .389 .417 .333 .333	106-131 95-123 42-50 103-128 105-129 38-56 7-8 5-9 22-32 2-10 1-2 3-6 0-0 0-0 529-684	.809 .772 .840 .805 .814 .679 .875 .556 .688 .200 .500 .000	25-38 39-109 12-63 29-118 73-175 57-67 6-18 8-12 36-36 17-28 13-16 8-2 1-2 0-0 373-778	108-3.2 148-4.4 75-3.1 147-4.3 248-7.3 124-5.0 24-2.4 20-2.2 72-2.3 45-1.5 29-1.1 10-0.6 3-0.8 0-0.0 1151-33.9	90-2 97-3 56-1 49-0 106-4 65-2 17-0 18-0 67-1 32-0 35-0 4-0 0-0 5-0 641-13	98 69 69 59 18 16 7 0 11 16 7 2 0 3 3 775	95 96 55 60 73 45 12 11 32 24 7 2 1 3 519	11 9 5 12 33 16 5 11 21 5 2 0 0	90 39 25 57 26 18 6 1 5 15 5 2 0 1	524-15.4 492-14.5 282-11.8 393-11.6 340-10.0 141-5.6 47-4.7 35-3.9 92-3.0 43-1.4 20-1.2 3-0.8 3-0.4 2451-72.1
RECORD: Player Douglas Rich Swann Mims Echefu Reid Breeden Alabi Vaughn DeMercy Zitani Hoff Bolton O'Donnell FSU Opponents	19-15 G-GS 34-32 24-21 34-18 34-33 25-21 10-0 9-1 31-7 31-0 26-5 17-0 4-0 8-0 34 34	MinAvg. 1,205-35.4 1,155-34.0 1046-30.8 991-29.1 603-24.1 145-14.5 93-10.3 412-13.3 299-9.6 193-7.4 50-2.9 5-1.3 8-1.0 6950 6950	FGM-FGA 178-414 183-410 93-215 119-293 110-239 51-96 19-48 15-31 35-68 19-38 14-30 6-15 1-4 1-4 844-1905 829-1913	Pct. 430 466 433 406 460 531 396 484 515 500 467 4250 250 443 433	3P-A 62-174 31-89 54-139 52-145 15-60 1-1 2-9 0-0 0-2 3-10 7-18 5-12 1-3 1-3 234-665 230-664	.356 .348 .388 .359 .250 1.000 .222 .000 .000 .300 .389 .417 .333 .333	106-131 95-123 42-50 103-128 105-129 38-56 7-8 5-9 22-32 2-10 1-2 3-6 0-0 0-0 529-684	.809 .772 .840 .805 .814 .679 .875 .556 .688 .200 .500 .000	25-38 39-109 12-63 29-118 73-175 57-67 6-18 8-12 36-36 17-28 13-16 8-2 1-2 0-0 373-778	108-3.2 148-4.4 75-3.1 147-4.3 248-7.3 124-5.0 24-2.4 20-2.2 72-2.3 45-1.5 29-1.1 10-0.6 3-0.8 0-0.0 1151-33.9	90-2 97-3 56-1 49-0 106-4 65-2 17-0 18-0 67-1 32-0 35-0 4-0 0-0 5-0 641-13	98 69 69 59 18 16 7 0 11 16 7 2 0 3 3 775	95 96 55 60 73 45 12 11 32 24 7 2 1 3 519	11 9 5 12 33 16 5 11 21 5 2 0 0	90 39 25 57 26 18 6 1 5 15 5 2 0 1	524-15.4 492-14.5 282-11.8 393-11.6 340-10.0 141-5.6 47-4.7 35-3.9 92-3.0 43-1.4 20-1.2 3-0.8 3-0.4 2451-72.1
RECORD: Player Douglas Rich Swann Mims Echefu Reid Breeden Alabi Vaughn DeMercy Zitani Hoff Bolton O'Donnell FSU Opponents 2008 RECORD:	19-15 G-GS 34-32 24-21 34-18 34-33 25-21 10-0 9-1 31-7 31-0 26-5 17-0 4-0 8-0 34 34	MinAvg. 1,205-35.4 1,155-34.0 745-31.0 1046-30.8 991-29.1 603-24.1 145-14.5 93-10.3 412-13.3 299-9.6 193-7.4 50-2.9 5-1.3 8-1.0 6950 6950	FGM-FGA 178-414 183-410 93-215 119-293 110-239 51-96 19-48 15-31 35-68 19-38 14-30 6-15 1-4 1-4 844-1905 829-1913	Pct. 430 466 433 406 460 531 396 484 515 500 467 400 250 250 443 433	3P-A 62-174 31-89 54-139 52-145 15-60 1-1 2-9 0-0 0-2 3-10 7-18 5-12 1-3 1-3 234-665 230-664	.356 .348 .388 .359 .250 1.000 .222 .000 .300 .300 .389 .417 .333 .352 .346	106-131 95-123 42-50 103-128 105-129 38-56 7-8 5-9 22-32 2-10 1-2 3-6 0-0 0-0 529-684 458-661	.809 .772 .840 .805 .814 .679 .875 .556 .688 .200 .500 .000 .000 .773 .693	25-38 39-109 12-63 29-118 73-175 57-67 6-18 8-12 36-36 17-28 13-16 8-2 1-2 0-0 373-778 397-740	108-3.2 148-4.4 75-3.1 147-4.3 248-7.3 124-5.0 24-2.4 20-2.2 72-2.3 45-1.5 29-1.1 10-0.6 3-0.8 0-0.0 1151-33.9 1137-33.4	90-2 97-3 56-1 49-0 106-4 65-2 17-0 18-0 67-1 32-0 35-0 4-0 0-0 5-0 641-13 657	98 69 69 59 18 16 7 0 11 16 7 2 0 3 3 775 435	95 96 55 60 73 45 12 11 32 24 7 2 1 3 519 536	11 9 5 12 33 16 5 11 21 5 2 0 0 130 111	90 39 25 57 26 18 6 1 5 15 5 2 0 1 290 205	524-15.4 492-14.5 282-11.8 393-11.6 340-10.0 141-5.6 47-4.7 35-3.9 92-3.0 43-1.4 36-1.4 20-1.2 3-0.8 3-0.4 2451-72.1 2346-69.0
RECORD: Player Douglas Rich Swann Mims Echefu Reid Breeden Alabi Vaughn DeMercy Zitani Hoff Bolton O'Donnell FSU Opponents RECORD: Player	19-15 G-GS 34-32 24-21 34-18 34-33 25-21 10-0 9-1 31-7 31-0 26-5 17-0 4-0 8-0 34 34 34 34 34 34 34 34 34 34	MinAvg. 1,205-35.4 1,155-34.0 745-31.0 1046-30.8 991-29.1 603-24.1 145-14.5 93-10.3 412-13.3 299-9.6 193-7.4 50-2.9 5-1.3 8-1.0 6950 6950 HOME: 13-3 MinAvg.	FGM-FGA 178-414 183-410 93-215 119-293 110-239 51-96 19-48 15-31 35-68 19-38 14-30 6-15 1-4 1-4 844-1905 829-1913	Pct. 430 466 433 406 460 531 396 484 515 500 467 4250 250 443 433	3P-A 62-174 31-89 54-139 52-145 15-60 1-1 2-9 0-0 0-2 3-10 7-18 5-12 1-3 1-3 234-665 230-664 NEUTRAL: 5-3 3P-A	.356 .348 .388 .359 .250 1.000 .222 .000 .300 .389 .417 .333 .333 .352 .346	106-131 95-123 42-50 103-128 105-129 38-56 7-8 5-9 22-32 22-10 1-2 3-6 0-0 0-0 529-684 458-661	.809 .772 .840 .805 .814 .679 .875 .556 .688 .200 .500 .000 .773 .693	25-38 39-109 12-63 29-118 73-175 57-67 6-18 8-12 36-36 13-16 8-2 13-16 8-2 1-2 0-0 373-778 397-740	108-3.2 148-4.4 75-3.1 147-4.3 248-7.3 124-5.0 24-2.4 20-2.2 72-2.3 45-1.5 29-1.1 10-0.6 3-0.8 0-0.0 1151-33.9 1137-33.4	90-2 97-3 56-1 49-0 106-4 65-2 17-0 18-0 67-1 32-0 35-0 4-0 0-0 5-0 641-13 657	98 69 69 59 18 16 7 0 11 16 7 2 0 3 3 775 4 35	95 96 55 60 73 45 12 11 32 24 7 2 1 3 519 536	11 9 5 12 33 16 5 11 21 5 2 0 0 130 111	90 39 25 57 26 18 6 1 5 15 5 2 0 1 290 205	524-15.4 492-14.5 282-11.8 393-11.6 340-10.0 141-5.6 47-4.7 35-3.9 92-3.0 43-1.4 20-1.2 3-0.8 3-0.4 2451-72.1 2346-69.0
RECORD: Player Douglas Rich Swann Mims Echefu Reid Breeden Alabi Vaughn DeMercy Zitani Hoff Bolton O'Donnell FSU Opponents 2008 RECORD:	19-15 G-GS 34-32 24-21 34-18 34-33 25-21 10-0 9-1 31-7 31-0 26-5 17-0 4-0 8-0 34 34	MinAvg. 1,205-35.4 1,155-34.0 745-31.0 1046-30.8 991-29.1 603-24.1 145-14.5 93-10.3 412-13.3 299-9.6 193-7.4 50-2.9 5-1.3 8-1.0 6950 6950	FGM-FGA 178-414 183-410 93-215 119-293 110-239 51-96 19-48 15-31 35-68 19-38 14-30 6-15 1-4 1-4 844-1905 829-1913	Pct. 430 466 433 406 460 531 396 484 515 500 467 400 250 243 433 433	3P-A 62-174 31-89 54-139 52-145 15-60 1-1 2-9 0-0 0-2 3-10 7-18 5-12 1-3 1-3 234-665 230-664	.356 .348 .388 .359 .250 1.000 .222 .000 .300 .300 .389 .417 .333 .352 .346	106-131 95-123 42-50 103-128 105-129 38-56 7-8 5-9 22-32 2-10 1-2 3-6 0-0 0-0 529-684 458-661	.809 .772 .840 .805 .814 .679 .875 .556 .688 .200 .500 .000 .000 .773 .693	25-38 39-109 12-63 29-118 73-175 57-67 6-18 8-12 36-36 17-28 13-16 8-2 1-2 0-0 373-778 397-740	108-3.2 148-4.4 75-3.1 147-4.3 248-7.3 124-5.0 24-2.4 20-2.2 72-2.3 45-1.5 29-1.1 10-0.6 3-0.8 0-0.0 1151-33.9 1137-33.4	90-2 97-3 56-1 49-0 106-4 65-2 17-0 18-0 67-1 32-0 35-0 4-0 0-0 5-0 641-13 657	98 69 69 59 18 16 7 0 11 16 7 2 0 3 3 775 435	95 96 55 60 73 45 12 11 32 24 7 2 1 3 519 536	11 9 5 12 33 16 5 11 21 5 2 0 0 130 111	90 39 25 57 26 18 6 1 5 15 5 2 0 1 290 205	524-15.4 492-14.5 282-11.8 393-11.6 340-10.0 141-5.6 47-4.7 35-3.9 92-3.0 43-1.4 36-1.4 20-1.2 3-0.8 3-0.4 2451-72.1 2346-69.0
RECORD: Player Douglas Rich Swann Mims Echefu Reid Breeden Alabi Vaughn DeMercy Zitani Hoff Bolton O'Donnell FSU Opponents RECORD: Player Douglas Alabi Echefu	19-15 G-GS 34-32 24-21 34-18 34-33 25-21 10-0 9-1 31-7 31-0 26-5 17-0 4-0 8-0 34 34 3 3 3 3	MinAvg. 1,205-35.4 1,155-34.0 745-31.0 1046-30.8 991-29.1 603-24.1 145-14.5 93-10.3 412-13.3 299-9.6 193-7.4 50-2.9 5-1.3 8-1.0 6950 6950 HOME: 13-3 MinAvg. 1,279-32.3 738-22.4	FGM-FGA 178-414 183-410 93-215 119-293 110-239 51-96 19-48 15-31 35-68 19-38 14-30 6-15 1-4 1-4 844-1905 829-1913 3 AWAY FGM-FGA 239-536 122-226 78-192	Pct. 430 466 433 406 460 531 396 484 515 500 467 400 250 250 443 433 433 457 Pct. 446 540 406	3P-A 62-174 31-89 54-139 52-145 15-60 1-1 2-9 0-0 0-2 3-10 7-18 5-12 1-3 1-3 234-665 230-664 NEUTRAL: 5-3 3P-A 85-221 0-1 22-66	.356 .348 .388 .359 .250 1.000 .222 .000 .300 .389 .417 .333 .352 .346 Pct. .385 .000 .333	106-131 95-123 42-50 103-128 105-129 38-56 7-8 5-9 22-32 2-10 1-2 3-6 0-0 0-0 529-684 458-661 FTM-FTA 188-232 51-75 89-105	.809 .772 .840 .805 .814 .679 .875 .556 .688 .200 .500 .000 .000 .773 .693	25-38 39-109 12-63 29-118 73-175 57-67 6-18 8-12 36-36 17-28 13-16 8-2 1-2 0-0 373-778 397-740 OffDef. 28-109 75-122 52-121	108-3.2 148-4.4 75-3.1 147-4.3 248-7.3 124-5.0 24-2.4 20-2.2 72-2.3 45-1.5 29-1.1 10-0.6 3-0.8 0-0.0 1151-33.9 1137-33.4	90-2 97-3 56-1 49-0 106-4 65-2 17-0 18-0 67-1 32-0 35-0 4-0 0-0 5-0 641-13 657 PF-DQ 76-2 65-1 76-1	98 69 69 59 18 16 7 0 11 16 7 2 0 3 3 375 435	95 96 55 60 73 45 12 11 32 24 7 2 1 3 519 536	11 9 5 12 33 16 5 11 21 5 2 0 0 0 130 111 BL 15 73 12	90 39 25 57 26 18 6 1 5 15 5 2 0 1 290 205	524-15.4 492-14.5 282-11.8 393-11.6 340-10.0 141-5.6 47-4.7 35-3.9 92-3.0 43-1.4 36-1.4 20-1.2 3-0.8 3-0.4 2451-72.1 2346-69.0
RECORD: Player Douglas Rich Swann Mims Echefu Reid Breeden Alabi Vaughn DeMercy Zitani Hoff Bolton O'Donnell FSU Opponents Player Douglas Alabi Echefu Singleton	19-15 G-GS 34-32 24-21 34-18 34-33 25-21 10-0 9-1 31-7 31-0 26-5 17-0 4-0 8-0 34 34 34 34 34 34 34 34 34 34	MinAvg. 1,205-35.4 1,155-34.0 745-31.0 1046-30.8 991-29.1 603-24.1 145-14.5 93-10.3 412-13.3 299-9.6 193-7.4 50-2.9 5-1.3 8-1.0 6950 6950 HOME: 13-3 MinAvg. 1,279-36.5 779-22.3 738-22.4 942-26.9	FGM-FGA 178-414 183-410 93-215 119-293 110-239 51-96 19-48 15-31 35-68 19-38 14-30 6-15 1-4 1-4 844-1905 829-1913 38 AWAY FGM-FGA 239-536 122-226 78-192 95-232	Pct. 430 466 433 406 460 531 396 484 515 500 467 400 250 250 443 433 433 457-5 Pct. 446 540 406 409	3P-A 62-174 31-89 54-139 52-145 15-60 1-1 2-9 0-0 0-2 3-10 7-18 5-12 1-3 1-3 234-665 230-664 NEUTRAL: 5-3 3P-A 85-221 0-1 22-66 34-102	.356 .348 .388 .359 .250 1.000 .222 .000 .300 .389 .417 .333 .352 .346 Pct. .385 .000 .333 .333	106-131 95-123 42-50 103-128 105-129 38-56 7-8 5-9 22-32 2-10 1-2 3-6 0-0 0-0 529-684 458-661	.809 .772 .840 .805 .814 .679 .875 .556 .688 .200 .500 .000 .773 .693	25-38 39-109 12-63 29-118 73-175 57-67 6-18 8-12 36-36 17-28 13-16 8-2 1-2 0-0 373-778 397-740 OffDef. 28-109 75-122 52-121 65-107	108-3.2 148-4.4 75-3.1 147-4.3 248-7.3 124-5.0 24-2.4 20-2.2 72-2.3 45-1.5 29-1.1 10-0.6 3-0.8 0-0.0 1151-33.9 1137-33.4	90-2 97-3 56-1 49-0 106-4 65-2 17-0 67-1 32-0 35-0 4-0 0-0 5-0 641-13 657 PF-DQ 76-2 65-1 105-7	98 69 69 59 18 16 7 0 11 16 7 2 0 3 3 375 435	95 96 55 60 73 45 12 11 32 24 7 2 1 3 519 536	11 9 5 12 33 16 5 11 21 5 2 0 0 130 111 BL 15 73 12 47	90 39 25 57 26 18 6 1 5 5 15 5 2 0 1 290 205	524-15.4 492-14.5 282-11.8 393-11.6 340-10.0 141-5.6 47-4.7 35-3.9 92-3.0 43-1.4 20-1.2 3-0.8 3-0.4 2451-72.1 2346-69.0 PtsAvg. 751-21.5 295-8.4 267-8.1 282-8.1
RECORD: Player Douglas Rich Swann Mims Echefu Reid Breeden Alabi Vaughn DeMercy Zitani Hoff Bolton O'Donnell FSU Opponents Player Douglas Alabi Echefu Singleton Kitchen	19-15 G-GS 34-32 24-21 34-18 34-33 25-21 10-0 9-1 31-7 31-0 26-5 17-0 4-0 8-0 34 34 34 34 34 31 4-0 8-0 8-0 34 34 34 31 4-0 8-0 8-0 34 34 34 34 31 31 31 31 31 4-0 8-0 8-0 8-0 8-0 8-0 8-0 8-0 8	MinAvg. 1,205-35.4 1,155-34.0 1046-30.8 991-29.1 603-24.1 145-14.5 93-10.3 412-13.3 299-9.6 193-7.4 50-2.9 5-1.3 8-1.0 6950 HOME: 13-3 MinAvg. 1,279-36.5 779-22.3 738-22.4 942-26.9 668-25.7	FGM-FGA 178-414 183-410 93-215 119-293 110-239 51-96 19-48 15-31 35-68 19-38 14-30 6-15 1-4 1-4 844-1905 829-1913 3 AWAY FGM-FGA 239-536 122-226 78-192 95-232 76-166	Pct. 430 .466 .433 .406 .460 .531 .396 .484 .515 .500 .467 .400 .250 .250 .443 .433 .433 .433 .433 .433 .433 .43	3P-A 62-174 31-89 54-139 52-145 15-60 1-1 2-9 0-0 0-2 3-10 7-18 5-12 1-3 1-3 234-665 230-664 NEUTRAL: 5-3 3P-A 85-221 0-1 22-66 34-102 15-41	.356 .348 .388 .359 .250 1.000 .222 .000 .300 .389 .417 .333 .352 .346 Pct. .385 .000 .333 .333	106-131 95-123 42-50 103-128 105-129 38-56 7-8 5-9 22-32 22-10 1-2 3-6 0-0 0-0 529-684 458-661 FTM-FTA 188-232 51-75 89-105 58-95 38-55	.809 .772 .840 .805 .814 .679 .875 .556 .688 .200 .500 .000 .773 .693	25-38 39-109 12-63 29-118 73-175 57-67 6-18 8-12 36-36 13-16 8-2 1-2 0-0 373-778 397-740 OffDef. 28-109 75-122 52-121 65-107 23-96	108-3.2 148-4.4 75-3.1 147-4.3 248-7.3 124-5.0 24-2.4 20-2.2 72-2.3 45-1.5 29-1.1 10-0.6 3-0.8 0-0.0 1151-33.9 1137-33.4	90-2 97-3 56-1 49-0 106-4 65-2 17-0 18-0 67-1 32-0 35-0 4-0 0-0 5-0 641-13 657 PF-DQ 76-2 65-1 76-1 105-7 35-0	98 69 69 59 18 16 7 0 11 16 7 2 0 3 3 375 4 35	95 96 55 60 73 45 12 11 32 24 7 2 1 3 519 536	11 9 5 12 33 16 5 11 21 5 2 0 0 130 111 15 73 12 47 0	90 39 25 57 26 18 6 1 5 5 2 0 1 290 205 ST 63 18 15 54 30	524-15.4 492-14.5 282-11.8 393-11.6 340-10.0 141-5.6 47-4.7 35-3.9 92-3.0 43-1.4 20-1.2 3-0.8 3-0.4 2451-72.1 2346-69.0 PtsAvg. 751-21.5 295-8.4 267-8.1 282-8.1 205-7.9
RECORD: Player Douglas Rich Swann Mims Echefu Reid Breeden Alabi Vaughn DeMercy Zitani Hoff Bolton O'Donnell FSU Opponents Player Douglas Alabi Echefu Singleton Kitchen Reid	19-15 G-GS 34-32 24-21 34-18 34-33 25-21 10-0 9-1 31-7 31-0 26-5 17-0 4-0 8-0 34 5 34 34 34 3-33 3-19 35-35 35-35 33-19 35-36 35-16	MinAvg. 1,205-35.4 1,155-34.0 1046-30.8 991-29.1 603-24.1 145-14.5 93-10.3 412-13.3 299-9.6 193-7.4 50-2.9 5-1.3 8-1.0 6950 HOME: 13-3 MinAvg. 1,279-36.5 779-22.3 738-22.4 942-26.9 668-25.7 669-19.1	FGM-FGA 178-414 183-410 93-215 119-293 110-239 51-96 19-48 15-31 35-68 19-38 14-30 6-15 1-4 1-4 844-1905 829-1913 3 FGM-FGA 239-536 122-226 78-192 95-232 76-166 62-141	Pct. 430 466 433 406 460 531 396 484 515 500 467 400 250 250 443 433 433 458 440	3P-A 62-174 31-89 54-139 52-145 15-60 1-1 2-9 0-0 0-2 3-10 7-18 5-12 1-3 1-3 234-665 230-664 NEUTRAL: 5-3 3P-A 85-221 0-1 22-66 34-102 15-41 0-0	.356 .348 .388 .359 .250 1.000 .222 .000 .300 .389 .417 .333 .335 .346 Pct. .385 .000 .333 .333 .335	106-131 95-123 42-50 103-128 105-129 38-56 7-8 5-9 22-32 2-10 1-2 3-6 0-0 0-0 529-684 458-661 FTM-FTA 188-232 51-75 89-105 58-95 38-55 48-76	.809 .772 .840 .805 .814 .679 .875 .556 .688 .200 .500 .000 .000 .773 .693	25-38 39-109 12-63 29-118 73-175 57-67 6-18 8-12 36-36 17-28 13-16 8-2 1-2 0-0 373-778 397-740 OffDef. 28-109 75-122 52-121 65-107 23-96 52-78	108-3.2 148-4.4 75-3.1 147-4.3 248-7.3 124-5.0 24-2.4 20-2.2 72-2.3 45-1.5 29-1.1 10-0.6 3-0.8 0-0.0 1151-33.9 1137-33.4	90-2 97-3 56-1 49-0 106-4 65-2 17-0 18-0 67-1 32-0 35-0 4-0 0-0 5-0 641-13 657 PF-DQ 76-2 65-1 76-1 105-7 35-0 71-2	98 69 69 59 18 16 7 0 11 16 7 2 0 3 3 375 4 35 AT 102 12 18 37 65 26	95 96 55 60 73 45 12 11 32 24 7 2 1 3 519 536 TO 87 56 54 70 55 72	11 9 5 12 33 16 5 11 21 5 2 0 0 130 111 BL 15 73 12 47 0 23	90 39 25 57 26 18 6 1 5 15 5 2 0 1 290 205 ST 63 18 15 54 30 23	524-15.4 492-14.5 282-11.8 393-11.6 340-10.0 141-5.6 47-4.7 35-3.9 92-3.0 43-1.4 36-1.4 20-1.2 3-0.8 3-0.4 2451-72.1 2346-69.0 PtsAvg. 751-21.5 295-8.4 267-8.1 205-7.9 172-4.9
RECORD: Player Douglas Rich Swann Mims Echefu Reid Breeden Alabi Vaughn DeMercy Zitani Hoff Bolton O'Donnell FSU Opponents Player Douglas Alabi Echefu Singleton Kitchen Reid Dulkys	19-15 G-GS 34-32 24-21 34-18 34-33 25-21 10-0 9-1 31-7 31-0 26-5 17-0 4-0 8-0 34 34 3-33 34 3-33 3-19 35-35 33-19 35-34 26-17 35-16 31-0	MinAvg. 1,205-35.4 1,155-34.0 1046-30.8 991-29.1 603-24.1 145-14.5 93-10.3 412-13.3 299-9.6 193-7.4 50-29 5-1.3 8-1.0 6950 HOME: 13-3 MinAvg. 1,279-36.5 779-22.3 738-22.4 942-26.9 668-25.7 669-19.1 413-13.3	FGM-FGA 178-414 183-410 93-215 119-293 110-239 51-96 19-48 15-31 35-68 19-38 14-30 6-15 1-4 1-4 844-1905 829-1913 3 FGM-FGA 239-536 122-226 78-192 95-232 76-166 62-141 37-123	Pct. 430 466 433 406 460 531 396 484 515 500 467 400 250 250 443 433 433 466 409 458 440 301	3P-A 62-174 31-89 54-139 54-139 52-145 15-60 1-1 2-9 0-0 0-2 3-10 7-18 5-12 1-3 1-3 234-665 230-664 NEUTRAL: 5-3 3P-A 85-221 0-1 22-66 34-102 15-41 0-0 28-98	.356 .348 .388 .359 .250 1.000 .222 .000 .300 .389 .417 .333 .333 .352 .346 Pct. .385 .000 .333 .333 .352	106-131 95-123 42-50 103-128 105-129 38-56 7-8 5-9 22-32 2-10 1-2 3-6 0-0 0-0 529-684 458-661 FTM-FTA 188-232 51-75 89-105 58-95 38-55 48-76 10-12	.809 .772 .840 .805 .814 .679 .875 .556 .688 .200 .500 .000 .000 .773 .693	25-38 39-109 12-63 29-118 73-175 57-67 6-18 8-12 36-36 17-28 13-16 8-2 1-2 0-0 373-778 397-740 OffDef. 28-109 75-122 52-121 65-107 23-96 52-78 8-20	108-3.2 148-4.4 75-3.1 147-4.3 248-7.3 124-5.0 24-2.4 20-2.2 72-2.3 45-1.5 29-1.1 10-0.6 3-0.8 0-0.0 1151-33.9 1137-33.4 TotAvg. 137-3.9 197-5.6 173-5.2 172-4.9 119-4.6 130-3.7 28-0.9	90-2 97-3 56-1 49-0 106-4 65-2 17-0 18-0 67-1 32-0 35-0 4-0 0-0 5-0 641-13 657 PF-DQ 76-2 65-1 76-1 105-7 35-0 71-2 44-0	98 69 69 59 18 16 7 0 11 16 7 2 0 3 3 375 435 AT 102 12 18 37 65 26 24	95 96 55 60 73 45 12 11 32 24 7 2 1 3 519 536 TO 87 56 54 70 55 72 24	11 9 5 12 33 16 5 11 21 5 2 0 0 130 111 BL 15 73 12 47 0 23 6	90 39 25 57 26 18 6 1 5 15 5 2 0 1 290 205 ST 63 18 15 54 30 23 18	524-15.4 492-14.5 282-11.8 393-11.6 340-10.0 141-5.6 47-4.7 35-3.9 92-3.0 43-1.4 36-1.4 20-1.2 3-0.8 3-0.4 2451-72.1 2346-69.0 PtsAvg. 751-21.5 295-8.4 267-8.1 282-8.1 282-8.1 295-7.9 112-3.6
RECORD: Player Douglas Rich Swann Mims Echefu Reid Breeden Alabi Vaughn DeMercy Zitani Hoff Bolton O'Donnell FSU Opponents Player Douglas Alabi Echefu Singleton Kitchen Reid Dulkys Loucks	19-15 G-GS 34-32 24-21 34-18 34-33 25-21 10-0 9-1 31-7 31-0 26-5 17-0 4-0 8-0 34 34 35-35	MinAvg. 1,205-35.4 1,155-34.0 745-31.0 1046-30.8 991-29.1 603-24.1 145-14.5 93-10.3 412-13.3 299-9.6 193-7.4 50-2.9 5-1.3 8-1.0 6950 6950 HOME: 13-3 MinAvg. 1,279-36.5 779-22.3 738-22.4 942-26.9 668-25.7 669-19.1 413-13.3 593-16.9	FGM-FGA 178-414 183-410 93-215 119-293 110-239 51-96 19-48 15-31 35-68 19-38 14-30 6-15 1-4 1-4 844-1905 829-1913 3 FGM-FGA 239-536 122-226 78-192 95-232 76-166 62-141 37-123 37-96	Pct. 430 466 433 406 460 531 396 484 515 500 467 400 250 250 443 433 433 433 457 Pct. 446 540 406 409 458 440 301 385	3P-A 62-174 31-89 54-139 52-145 15-60 1-1 2-9 0-0 0-2 3-10 7-18 5-12 1-3 1-3 234-665 230-664 NEUTRAL: 5-3 3P-A 85-221 0-1 22-66 34-102 15-41 0-0 28-98 16-49	.356 .348 .388 .359 .250 1.000 .222 .000 .300 .389 .417 .333 .352 .346 Pct. .385 .000 .333 .333 .352	106-131 95-123 42-50 103-128 105-129 38-56 7-8 5-9 22-32 2-10 1-2 3-6 0-0 0-0 529-684 458-661 FTM-FTA 188-232 51-75 89-105 58-95 38-55 48-76 10-12 18-27	.809 .772 .840 .805 .814 .679 .875 .556 .688 .200 .500 .000 .000 .773 .693	25-38 39-109 12-63 29-118 73-175 57-67 6-18 8-12 36-36 17-28 13-16 8-2 1-2 0-0 373-778 397-740 OffDef. 28-109 75-122 52-121 65-107 23-96 52-78 8-20 8-39	108-3.2 148-4.4 75-3.1 147-4.3 248-7.3 124-5.0 24-2.4 20-2.2 72-2.3 45-1.5 29-1.1 10-0.6 3-0.8 0-0.0 1151-33.9 1137-33.4 TotAvg. 137-3.9 197-5.6 173-5.2 172-4.9 119-4.6 130-3.7 28-0.9 47-1.3	90-2 97-3 56-1 49-0 106-4 65-2 17-0 18-0 67-1 32-0 35-0 4-0 0-0 5-0 641-13 657 PF-DQ 76-2 65-1 76-1 105-7 35-0 71-2 44-0 76-3	98 69 69 59 18 16 7 0 11 16 7 2 0 3 3 375 4 35 AT 102 12 18 37 65 26 24 73	95 96 55 60 73 45 12 11 32 24 7 2 1 3 519 536 TO 87 56 54 70 55 72 24 55	11 9 5 12 33 16 5 11 21 5 2 0 0 130 111 BL 15 73 12 47 0 23 6 2 6 6 7 8 8 8 8 8 8 8 8 8 8 8 8 8	90 39 25 57 26 18 6 1 5 15 5 2 0 1 290 205 ST 63 18 15 54 30 23 18 31	524-15.4 492-14.5 282-11.8 393-11.6 340-10.0 141-5.6 47-4.7 35-3.9 92-3.0 43-1.4 36-1.4 20-1.2 3-0.8 3-0.4 2451-72.1 2346-69.0 PtsAvg. 751-21.5 295-8.4 267-8.1 282-8.1 205-7.9 172-4.9 112-3.6 108-3.1
RECORD: Player Douglas Rich Swann Mims Echefu Reid Breeden Alabi Vaughn DeMercy Zitani Hoff Bolton O'Donnell FSU Opponents Player Douglas Alabi Echefu Singleton Kitchen Reid Dulkys Loucks DeMercy	19-15 G-GS 34-32 24-21 34-18 34-33 25-21 10-0 9-1 31-7 31-0 26-5 17-0 4-0 8-0 34 34 3-34 3-35 35-35	MinAvg. 1,205-35.4 1,155-34.0 1046-30.8 991-29.1 603-24.1 145-14.5 93-10.3 412-13.3 299-9.6 193-7.4 50-2.9 5-1.3 8-1.0 6950 HOME: 13-3 MinAvg. 1,279-36.5 779-22.3 738-22.4 942-26.9 668-25.7 669-19.1 413-13.3 593-16.9 688-19.7	FGM-FGA 178-414 183-410 93-215 119-293 110-239 51-96 19-48 15-31 35-68 19-38 14-30 6-15 1-4 1-4 844-1905 829-1913 3 AWAY FGM-FGA 239-536 122-226 78-192 95-232 76-166 62-141 37-123 37-96 39-104	Pct. 430 .466 .433 .406 .460 .531 .396 .484 .515 .500 .467 .400 .250 .250 .443 .433 .433 .433 .433 .433 .433 .43	3P-A 62-174 31-89 54-139 52-145 15-60 1-1 2-9 0-0 0-2 3-10 7-18 5-12 1-3 1-3 234-665 230-664 NEUTRAL: 5-3 3P-A 85-221 0-1 22-66 34-102 15-41 0-0 28-98 16-49 11-43	.356 .348 .388 .359 .250 1.000 .222 .000 .300 .389 .417 .333 .352 .346 Pct. .385 .000 .333 .333 .352 .346	106-131 95-123 42-50 103-128 105-129 38-56 7-8 5-9 22-32 2-10 1-2 3-6 0-0 0-0 529-684 458-661 FTM-FTA 188-232 51-75 89-105 58-95 38-55 48-76 10-12 18-27 18-31	.809 .772 .840 .805 .814 .679 .875 .556 .688 .200 .500 .000 .773 .693	25-38 39-109 12-63 29-118 73-175 57-67 6-18 8-12 36-36 17-28 13-16 8-2 1-2 0-0 373-778 397-740 OffDef. 28-109 75-122 52-121 65-107 23-96 52-78 8-20 8-39 21-69	108-3.2 148-4.4 75-3.1 147-4.3 248-7.3 124-5.0 24-2.4 20-2.2 72-2.3 45-1.5 29-1.1 10-0.6 3-0.8 0-0.0 1151-33.9 1137-33.4 TotAvg. 137-3.9 17-5.6 173-5.2 172-4.9 119-4.6 130-3.7 28-0.9 47-1.3 90-2.6	90-2 97-3 56-1 49-0 106-4 65-2 17-0 18-0 67-1 32-0 35-0 4-0 0-0 5-0 641-13 657 PF-DQ 76-2 65-1 76-1 105-7 35-0 71-2 44-0 76-3 71-1	98 69 69 59 18 16 7 0 11 16 7 2 0 3 3 375 435 AT 102 12 18 37 65 26 24	95 96 55 60 73 45 12 11 32 24 7 2 1 3 519 536 TO 87 56 54 70 55 72 24	11 9 5 12 33 16 5 11 21 5 2 0 0 130 111 BL 15 73 12 47 0 23 6	90 39 25 57 26 18 6 1 5 15 5 2 0 1 290 205 ST 63 18 15 54 30 23 18	524-15.4 492-14.5 282-11.8 393-11.6 340-10.0 141-5.6 47-4.7 35-3.9 92-3.0 43-1.4 20-1.2 3-0.8 3-0.4 2451-72.1 2346-69.0 PtsAvg. 751-21.5 295-8.4 267-8.1 205-7.9 172-4.9 112-3.6 108-3.1 107-3.1
RECORD: Player Douglas Rich Swann Mims Echefu Reid Breeden Alabi Vaughn DeMercy Zitani Hoff Bolton O'Donnell FSU Opponents Player Douglas Alabi Echefu Singleton Kitchen Reid Dulkys Loucks	19-15 G-GS 34-32 24-21 34-18 34-33 25-21 10-0 9-1 31-7 31-0 26-5 17-0 4-0 8-0 34 34 35-35	MinAvg. 1,205-35.4 1,155-34.0 745-31.0 1046-30.8 991-29.1 603-24.1 145-14.5 93-10.3 412-13.3 299-9.6 193-7.4 50-2.9 5-1.3 8-1.0 6950 6950 HOME: 13-3 MinAvg. 1,279-36.5 779-22.3 738-22.4 942-26.9 668-25.7 669-19.1 413-13.3 593-16.9	FGM-FGA 178-414 183-410 93-215 119-293 110-239 51-96 19-48 15-31 35-68 19-38 14-30 6-15 1-4 1-4 844-1905 829-1913 3 FGM-FGA 239-536 122-226 78-192 95-232 76-166 62-141 37-123 37-96	Pct. 430 466 433 406 460 531 396 484 515 500 467 400 250 250 443 433 433 433 457 Pct. 446 540 406 409 458 440 301 385	3P-A 62-174 31-89 54-139 52-145 15-60 1-1 2-9 0-0 0-2 3-10 7-18 5-12 1-3 1-3 234-665 230-664 NEUTRAL: 5-3 3P-A 85-221 0-1 22-66 34-102 15-41 0-0 28-98 16-49	.356 .348 .388 .359 .250 1.000 .222 .000 .300 .389 .417 .333 .352 .346 Pct. .385 .000 .333 .333 .352	106-131 95-123 42-50 103-128 105-129 38-56 7-8 5-9 22-32 2-10 1-2 3-6 0-0 0-0 529-684 458-661 FTM-FTA 188-232 51-75 89-105 58-95 38-55 48-76 10-12 18-27	.809 .772 .840 .805 .814 .679 .875 .556 .688 .200 .500 .000 .000 .773 .693	25-38 39-109 12-63 29-118 73-175 57-67 6-18 8-12 36-36 17-28 13-16 8-2 1-2 0-0 373-778 397-740 OffDef. 28-109 75-122 52-121 65-107 23-96 52-78 8-20 8-39	108-3.2 148-4.4 75-3.1 147-4.3 248-7.3 124-5.0 24-2.4 20-2.2 72-2.3 45-1.5 29-1.1 10-0.6 3-0.8 0-0.0 1151-33.9 1137-33.4 TotAvg. 137-3.9 197-5.6 173-5.2 172-4.9 119-4.6 130-3.7 28-0.9 47-1.3	90-2 97-3 56-1 49-0 106-4 65-2 17-0 18-0 67-1 32-0 35-0 4-0 0-0 5-0 641-13 657 PF-DQ 76-2 65-1 76-1 105-7 35-0 71-2 44-0 76-3	98 69 69 59 18 16 7 0 11 16 7 2 0 3 3 375 435 AT 102 12 18 37 65 26 24 73 60	95 96 55 60 73 45 12 11 32 24 7 2 1 3 519 536 TO 87 56 54 70 55 72 24 55 56	11 9 5 12 33 16 5 11 21 5 2 0 0 0 130 111 BL 15 73 12 47 0 23 6 2 47 0 23 16 17 18 18 18 18 18 18 18 18 18 18	90 39 25 57 26 18 6 1 5 5 2 0 1 290 205 ST 63 18 15 54 30 23 18 31 27	524-15.4 492-14.5 282-11.8 393-11.6 340-10.0 141-5.6 47-4.7 35-3.9 92-3.0 43-1.4 36-1.4 20-1.2 3-0.8 3-0.4 2451-72.1 2346-69.0 PtsAvg. 751-21.5 295-8.4 267-8.1 282-8.1 205-7.9 172-4.9 112-3.6 108-3.1
RECORD: Player Douglas Rich Swann Mims Echefu Reid Breeden Alabi Vaughn DeMercy Zitani Hoff Bolton O'Donnell FSU Opponents Player Douglas Alabi Echefu Singleton Kitchen Reid Dulkys Loucks DeMercy Gibson Hoff Jordan	19-15 G-GS 34-32 24-21 34-18 34-33 25-21 10-0 9-1 31-7 31-0 26-5 17-0 8-0 34 34 34 35 34 35 35-35 33-39 35-35 33-39 35-34 26-17 35-16 32-0 35-16 32-0 14-1 6-0	MinAvg. 1,205-35.4 1,155-34.0 745-31.0 1046-30.8 991-29.1 603-24.1 145-14.5 93-10.3 412-13.3 299-9.6 193-7.4 50-29 5-1.3 8-1.0 6950 6950 HOME: 13-3 MinAvg. 1,279-36.5 779-22.3 738-22.4 942-26.9 668-25.7 669-19.1 413-13.3 593-16.9 688-19.7 205-6.4 47-3.4 28-4.7	FGM-FGA 178-414 183-410 93-215 119-293 110-239 51-96 19-48 15-31 35-68 19-38 14-30 6-15 1-4 1-4 844-1905 829-1913 3 FGM-FGA 239-536 122-226 78-192 95-232 76-166 62-141 37-123 37-96 39-104 28-53 5-11 2-5	Pct. 430 466 433 406 460 531 396 484 515 500 467 400 250 250 443 433 433 433 455 540 406 409 458 440 301 385 375 528 455 400	3P-A 62-174 31-89 54-139 52-145 15-60 1-1 2-9 0-0 0-2 3-10 7-18 5-12 1-3 1-3 234-665 230-664 NEUTRAL: 5-3 3P-A 85-221 0-1 22-66 34-102 15-41 0-0 28-98 16-49 11-43 0-1 4-8 1-1	.356 .348 .388 .359 .250 1.000 .222 .000 .300 .389 .417 .333 .352 .346 Pct385 .000 .333 .366 .000 .286 .327 .256 .000 1.000	106-131 95-123 42-50 103-128 105-129 38-56 7-8 5-9 22-32 2-10 1-2 3-6 0-0 0-0 529-684 458-661 FTM-FTA 188-232 51-75 89-105 58-95 38-55 48-76 10-12 18-27 18-31 17-28 0-0 1-3	.809 .772 .840 .805 .814 .679 .875 .556 .688 .200 .500 .000 .000 .773 .693	25-38 39-109 12-63 29-118 73-175 57-67 6-18 8-12 36-36 17-28 13-16 8-2 1-2 0-0 373-778 397-740 OffDef. 28-109 75-122 52-121 65-107 23-96 52-78 8-20 8-39 21-69 11-33 2-4 1-3	108-3.2 148-4.4 75-3.1 147-4.3 248-7.3 124-5.0 24-2.4 20-2.2 72-2.3 45-1.5 29-1.1 10-0.6 3-0.8 0-0.0 1151-33.9 1137-33.4 TotAvg. 137-3.9 197-5.6 173-5.2 172-4.9 19-4.6 130-3.7 28-0.9 47-1.3 90-2.6 44-1.4 6-0.4 4-0.7	90-2 97-3 56-1 49-0 106-4 65-2 17-0 18-0 67-1 32-0 35-0 4-0 0-0 5-0 641-13 657 PF-DQ 76-2 65-1 76-1 105-7 35-0 71-2 44-0 76-3 71-1 27-1 4-0 6-0	98 69 69 59 18 16 7 0 11 16 7 2 0 3 3 375 435 AT 102 12 18 37 65 24 73 60 4 1 1	95 96 55 60 73 45 12 11 32 24 7 2 1 3 519 536 TO 87 56 54 70 55 72 24 55 56 13 1	11 9 5 12 33 16 5 11 21 5 2 0 0 0 130 111 BL 15 73 12 47 0 2 2 12 11 11 11 11 11 11 11	90 39 25 57 26 18 6 1 5 15 5 2 0 1 290 205 ST 63 18 15 54 30 23 18 31 27 5 0 0	524-15.4 492-14.5 282-11.8 393-11.6 340-10.0 141-5.6 47-4.7 35-3.9 92-3.0 43-1.4 36-1.4 20-1.2 3-0.8 3-0.4 2451-72.1 2346-69.0 PtsAvg. 751-21.5 295-8.4 267-8.1 282-8.1 205-7.9 172-4.9 112-3.6 108-3.1 107-3.1 73-2.3 14-1.0 6-1.0
RECORD: Player Douglas Rich Swann Mims Echefu Reid Breeden Alabi Vaughn DeMercy Zitani Hoff Bolton O'Donnell FSU Opponents Player Douglas Alabi Echefu Singleton Kitchen Reid Dulkys Loucks DeMercy Gibson Hoff Jordan Vanderwerf	19-15 G-GS 34-32 24-21 34-18 34-33 25-21 10-0 9-1 31-7 31-0 26-5 17-0 4-0 8-0 34 34 3-34 3-35 35	MinAvg. 1,205-35.4 1,155-34.0 1046-30.8 991-29.1 603-24.1 145-14.5 93-10.3 412-13.3 299-9.6 193-7.4 50-2.9 5-1.3 8-1.0 6950 HOME: 13-3 MinAvg. 1,279-36.5 779-22.3 738-22.4 942-26.9 668-25.7 669-19.1 413-13.3 593-16.9 688-19.7 205-6.4 47-3.4 28-4.7 1-1.0	FGM-FGA 178-414 183-410 93-215 119-293 110-239 51-96 19-48 15-31 35-68 19-38 14-30 6-15 1-4 1-4 844-1905 829-1913 3 AWAY FGM-FGA 239-536 122-226 78-192 95-232 76-166 62-141 37-123 37-96 39-104 28-53 5-11 2-5 0-1	Pct. 430 .466 .433 .406 .460 .531 .396 .484 .515 .500 .467 .400 .250 .250 .443 .433 .433 .433 .434 .443 .433 .43	3P-A 62-174 31-89 54-139 52-145 15-60 1-1 2-9 0-0 0-2 3-10 7-18 5-12 1-3 1-3 234-665 230-664 NEUTRAL: 5-3 3P-A 85-221 0-1 22-66 34-102 15-41 0-0 28-98 16-49 11-43 0-1 4-8 1-1 0-0	.356 .348 .388 .359 .250 1.000 .222 .000 .300 .389 .417 .333 .352 .346 Pct385 .000 .333 .333 .366 .000 .286 .327 .256 .000 .500 1.000 .000	106-131 95-123 42-50 103-128 105-129 38-56 7-8 5-9 22-32 2-10 1-2 3-6 0-0 0-0 529-684 458-661 FTM-FTA 188-232 51-75 89-105 58-95 38-55 48-76 10-12 18-27 18-31 17-28 0-0 1-3 0-0	.809 .772 .840 .805 .814 .679 .875 .556 .688 .200 .500 .000 .773 .693 .693	25-38 39-109 12-63 29-118 73-175 57-67 6-18 8-12 36-36 17-28 13-16 8-2 1-2 0-0 373-778 397-740 OffDef. 28-109 75-122 52-121 65-107 23-96 52-78 8-20 8-39 21-69 11-33 2-4 1-3 0-0	108-3.2 148-4.4 75-3.1 147-4.3 248-7.3 124-5.0 24-2.4 20-2.2 72-2.3 45-1.5 29-1.1 10-0.6 3-0.8 0-0.0 1151-33.9 1137-33.4 TotAvg. 137-3.9 197-5.6 1373-5.2 172-4.9 119-4.6 130-3.7 28-0.9 47-1.3 90-2.6 44-1.4 6-0.4 4-0.7 0-0.0	90-2 97-3 56-1 49-0 106-4 65-2 17-0 18-0 67-1 32-0 35-0 4-0 0-0 641-13 657 PF-DQ 76-2 65-1 76-1 105-7 35-0 71-2 44-0 76-3 71-1 27-1 4-0 6-0 0-0	98 69 69 59 18 16 7 0 11 16 7 2 0 3 3 375 435 AT 102 12 18 37 65 24 73 60 4 1 1 0	95 96 55 60 73 45 12 11 32 24 7 2 1 3 519 536 TO 87 56 54 70 55 72 24 55 56 13 1 1	11 9 5 12 33 16 5 11 21 5 2 0 0 130 111 15 73 12 47 0 23 6 6 2 12 11 1 0 0 0	90 39 25 57 26 18 6 1 5 5 5 2 0 1 290 205 ST 63 18 15 54 30 23 18 31 27 5 0 0 0 0 0 0 0 0 0 0 0 0 0 0 0 0 0 0	524-15.4 492-14.5 282-11.8 393-11.6 340-10.0 141-5.6 47-4.7 35-3.9 92-3.0 43-1.4 36-1.4 20-1.2 3-0.8 3-0.4 2451-72.1 2346-69.0 PtsAvg. 751-21.5 295-8.4 267-8.1 282-8.1 205-7.9 172-4.9 112-3.6 108-3.1 107-3.1 73-2.3 14-1.0 6-1.0 0-0.0
RECORD: Player Douglas Rich Swann Mims Echefu Reid Breeden Alabi Vaughn DeMercy Zitani Hoff Bolton O'Donnell FSU Opponents Player Douglas Alabi Echefu Singleton Kitchen Reid Dulkys Loucks DeMercy Gibson Hoff Jordan	19-15 G-GS 34-32 24-21 34-18 34-33 25-21 10-0 9-1 31-7 31-0 4-0 8-0 4-0 8-0 34 34 3-3 25-10 G-GS 35-35 35-35 35-35 35-35 35-35 35-35 35-35 35-36 31-0 35-2 35-16 31-0 35-2 35-16 31-0 35-2 35-16 31-0 35-2 35-16 31-0 35-2	MinAvg. 1,205-35.4 1,155-34.0 745-31.0 1046-30.8 991-29.1 603-24.1 145-14.5 93-10.3 412-13.3 299-9.6 193-7.4 50-29 5-1.3 8-1.0 6950 6950 HOME: 13-3 MinAvg. 1,279-36.5 779-22.3 738-22.4 942-26.9 668-25.7 669-19.1 413-13.3 593-16.9 688-19.7 205-6.4 47-3.4 28-4.7	FGM-FGA 178-414 183-410 93-215 119-293 110-239 51-96 19-48 15-31 35-68 19-38 14-30 6-15 1-4 1-4 844-1905 829-1913 3 FGM-FGA 239-536 122-226 78-192 95-232 76-166 62-141 37-123 37-96 39-104 28-53 5-11 2-5	Pct. 430 466 433 406 460 531 396 484 515 500 467 400 250 250 443 433 433 433 455 540 406 409 458 440 301 385 375 528 455 400	3P-A 62-174 31-89 54-139 52-145 15-60 1-1 2-9 0-0 0-2 3-10 7-18 5-12 1-3 1-3 234-665 230-664 NEUTRAL: 5-3 3P-A 85-221 0-1 22-66 34-102 15-41 0-0 28-98 16-49 11-43 0-1 4-8 1-1	.356 .348 .388 .359 .250 1.000 .222 .000 .300 .389 .417 .333 .352 .346 Pct385 .000 .333 .366 .000 .286 .327 .256 .000 1.000	106-131 95-123 42-50 103-128 105-129 38-56 7-8 5-9 22-32 2-10 1-2 3-6 0-0 0-0 529-684 458-661 FTM-FTA 188-232 51-75 89-105 58-95 38-55 48-76 10-12 18-27 18-31 17-28 0-0 1-3	.809 .772 .840 .805 .814 .679 .875 .556 .688 .200 .500 .000 .000 .773 .693	25-38 39-109 12-63 29-118 73-175 57-67 6-18 8-12 36-36 17-28 13-16 8-2 1-2 0-0 373-778 397-740 OffDef. 28-109 75-122 52-121 65-107 23-96 52-78 8-20 8-39 21-69 11-33 2-4 1-3	108-3.2 148-4.4 75-3.1 147-4.3 248-7.3 124-5.0 24-2.4 20-2.2 72-2.3 45-1.5 29-1.1 10-0.6 3-0.8 0-0.0 1151-33.9 1137-33.4 TotAvg. 137-3.9 197-5.6 173-5.2 172-4.9 19-4.6 130-3.7 28-0.9 47-1.3 90-2.6 44-1.4 6-0.4 4-0.7	90-2 97-3 56-1 49-0 106-4 65-2 17-0 18-0 67-1 32-0 35-0 4-0 0-0 5-0 641-13 657 PF-DQ 76-2 65-1 76-1 105-7 35-0 71-2 44-0 76-3 71-1 27-1 4-0 6-0	98 69 69 59 18 16 7 0 11 16 7 2 0 3 3 375 435 AT 102 12 18 37 65 24 73 60 4 1 1	95 96 55 60 73 45 12 11 32 24 7 2 1 3 519 536 TO 87 56 54 70 55 72 24 55 56 13 1	11 9 5 12 33 16 5 11 21 5 2 0 0 0 130 111 BL 15 73 12 47 0 2 2 12 11 11 11 11 11 11 11	90 39 25 57 26 18 6 1 5 15 5 2 0 1 290 205 ST 63 18 15 54 30 23 18 31 27 5 0 0	524-15.4 492-14.5 282-11.8 393-11.6 340-10.0 141-5.6 47-4.7 35-3.9 92-3.0 43-1.4 36-1.4 20-1.2 3-0.8 3-0.4 2451-72.1 2346-69.0 PtsAvg. 751-21.5 295-8.4 267-8.1 282-8.1 205-7.9 172-4.9 112-3.6 108-3.1 107-3.1 73-2.3 14-1.0 6-1.0

2009	-10															
RECORD:	22-10	HOME: 13-	3 AW	/AY: 6-5	NEUTRAL: 3-2											
Player	G-GS	Min-Avg.	FG-FGA	Pct.	3P-A	Pct.	FT-FTA	Pct.	Off-Def	Tot-Avg.	PF-DQ	AT	TO	BL	ST	PtsAvg
Alabi	32-32	820-25.6	133-249	.534	0-0	.000	108-136	.794	79-119	198-6.2	75	16	61	75	20	374-11.7
Singleton	32-32	1,005-31.4	117-284	.412	35-118	.297	57-115	.496	66-157	223-7.0	95	70	96	48	71	326-10.2
Snaer	32-10	755-23.6	101-230	.439	23-66	.348	57-87	.655	23-62	85-2.7	59	42	80	6	17	282-8.8
Dulkys	32-22	705-22.0	94-227	.414	71-179	.397	20-29	.690	26-49	75-2.3	79	34	33	9	32	279-8.7
Kitchen	31-31	886-28.6	87-204	.426	20-67	.299	58-82	.707	34-118	152-4.9	42	122	69	7	47	252-8.1
Reid Gibson	31-29 32-3	704-22.7 411-12.8	82-167 71-128	.491 .555	0-0 6-15	.000 .400	46-77 28-52	.597 .538	58-65 39-52	123-4.0 91-2.8	46 60	35 11	51 41	16 26	18 12	210-6.8 176-5.5
Loucks	32-3	632-19.8	47-123	.382	24-79	.304	23-39	.590	8-71	79-2.5	62	90	51	20	26	141-4.4
DeMercy.	21-0	298-14.2	26-62	.419	3-14	.214	23-28	.821	15-30	45-2.1	19	14	26	6	18	78-3.7
Shannon	18-0	92-5.2	13-24	.542	0-0	.000	5-12	.417	6-13	19-1.1	21	2	9	5	4	31-1.7
Moreau	9-0	13-1.4	2-6	.333	2-6	.333	6-6	1.000	1-0	1-0.1	0	0	0	0	0	12-1.3
Jordan	17-0	93-5.5	10-25	.400	2-10	.200	0-0	.000	2-12	14-0.8	17	10	0	0	2	22-1.3
Rutledge	4-0	5-1.3	0-2	.000	0-1	.000	0-0	.000	0-1	1-0.3	0	0	1	0	0	0-0.0
Yawn	4-0	5-1.3	0-2	.000	0-1	.000	0-6	.000	0-1	1-0.3	0	0	0	0	0	0-0.0
Team		2425		450	405 500				49-55	104	1					
FSU	32	6425	781-7333	.452	185-566	.335	436-669	.644	406-805	1211-37.8	575-8	446	528	200	267	2183-68.2
Opponents	32	6425	660-1752	.377	203-619	.328	409-609	.672	385-659	1044-32.6	595-15	312	513	78	254	1932-60.4
2010-	11															
RECORD: 2		HOME: 12-3			NEUTRAL: 3-3	D. I	FT FT4	D. (0, 0, 1	T. (A .	DE DO	4.		D.	ОТ.	Die A
Player	G-GS	Min-Avg. 814-29.1	FG-FGA 124-186	Pct. .434	3P-A 35-95	Pct.	FT-FTA 84-126	Pct. .667	Off-Def 58-133	Tot-Avg.	PF-DQ 90-1	AT 33	TO	BL 41	ST 55	PtsAvg 367-13.1
Singleton Kitchen	28-25 34-34	1041-30.6	125-253	.434	27-76	.368 .355	77-102	.755	51-145	191-6.8 196-5.8	45-0	121	61 68	3	56	354-10.4
Snaer	34-33	972-28.6	106-265	.400	43-117	.368	45-58	.776	16-76	92-2.7	74-2	76	84	8	30	300-8.8
James	34-22	719-21.1	117-178	.657	0-0	.000	59-117	.504	74-127	201-5.9	56-1	8	50	82	29	293-8.6
Dulkys	33-24	829-25.1	86-235	.366	55-165	.333	13-25	.520	25-69	94-2.8	58-3	40	46	15	42	240-7.3
White	34-13	560-16.5	71-160	.444	9-34	.265	72-87	.828	49-58	107-3.1	76-3	16	44	15	23	223-6.6
Miller	23-0	332-14.4	45-120	.375	24-67	.358	13-14	.929	9-27	36-1.6	25-0	19	28	0	11	127-5.5
Shannon	27-5	348-12.9	46-115	.400	0-0	.000	36-66	.545	33-41	74-2.7	51-0	9	33	8	10	128-4.7
Gibson	25-13	349-14.0	46-111	.414	1-13	.077	24-35	.686	33-59	92-3.7	40-2	11	33	19	3	117-4.7
Kreft	25-0	244-9.8	28-59	.475	0-0	.000	23-45	.511	17-41	58-2.3	52-1	7	27	10	4	79-3.2
Loucks Rutledge	34-1 4-0	503-14.8 7-1.8	27-79 2-6	.342 .333	16-50 1-2	.320 .500	29-40 0-0	.725 .000	6-54 1-1	60-1.8 20.5	68-1 1-0	76 0	54 0	2	20 0	99-2.9 5-1.3
Portuondo	5-0	7-1.6 7-1.4	1-6	.167	0-4	.000	1-2	.500	1-1	2-0.4	3-0	0	0	0	0	3-0.6
Jordan	16-0	81-5.1	3-23	.130	1-10	.100	2-2	1.000	4-7	11-0.7	8-0	6	7	0	3	9-0.6
Moreau	6-0	8-1.3	0-1	.000	0-0	.000	2-2	1.000	0-1	1-0.2	3-0	0	1	0	1	2-0.3
Yawn	7-0	11-1.6	0-6	.000	0-1	.000	2-4	.500	1-1	2-0.3	1-0	1	0	0	1	2-0.3
FSU	34	6825	827-1903	.435	212-364	.334	482-725	.665	422-910	1332-39.2	651-14	423	541	203	288	2348-69.1
Opponents	34	6824	696-1918	.363	233-761	.306	484-696	.695	403-764	1167-34.3	675-	383	517	109	251	2109-62.0
2011-																
RECORD: 2	25-10	HOME: 15-2			NEUTRAL: 5-3											
RECORD: 2 Player	25-10 G-GS	Min-Avg.	FG-FGA	Pct.	3P-A	Pct.	FT-FTA	Pct.	Off-Def	Tot-Avg.	PF-DQ	AT	то	BL	ST	PtsAvg
RECORD: 2 Player Snaer	25-10 G-GS 35-34	Min-Avg. 1,065-30.4	FG-FGA 167-383	Pct. .436	3P-A 67-166	.404	88-104	.846	33-99	132-3.8	69-1	68	72	13	39	489-14.0
RECORD: 2 Player Snaer James	25-10 G-GS 35-34 35-35	Min-Avg. 1,065-30.4 979-28.0	FG-FGA 167-383 157-259	Pct. .436 .606	3P-A 67-166 0-0	.404 .000	88-104 64-116	.846 .552	33-99 107-176	132-3.8 283-8.1	69-1 68	68 16	72 73	13 82	39 26	489-14.0 378-10.8
RECORD: 2 Player Snaer James Miller	25-10 G-GS 35-34 35-35 24-0	Min-Avg. 1,065-30.4 979-28.0 565-23.5	FG-FGA 167-383 157-259 83-209	Pct. .436 .606 .397	3P-A 67-166 0-0 34-96	.404 .000 .354	88-104 64-116 48-62	.846 .552 .774	33-99 107-176 11-36	132-3.8 283-8.1 47-2.0	69-1 68 47-2	68 16 30	72 73 30	13 82 2	39 26 31	489-14.0 378-10.8 248-10.3
RECORD: 2 Player Snaer James Miller Shannon	25-10 G-GS 35-34 35-35 24-0 7-0	Min-Avg. 1,065-30.4 979-28.0 565-23.5 122-17.4	FG-FGA 167-383 157-259 83-209 19-35	Pct. .436 .606 .397 .543	3P-A 67-166 0-0 34-96 0-0	.404 .000 .354 .000	88-104 64-116 48-62 20-33	.846 .552 .774 .606	33-99 107-176 11-36 11-20	132-3.8 283-8.1 47-2.0 31-4.4	69-1 68 47-2 11	68 16 30 5	72 73 30 9	13 82 2 4	39 26 31 5	489-14.0 378-10.8 248-10.3 58-8.3
RECORD: 2 Player Snaer James Miller Shannon White	25-10 G-GS 35-34 35-35 24-0 7-0 35-12	Min-Avg. 1,065-30.4 979-28.0 565-23.5 122-17.4 790-22.6	FG-FGA 167-383 157-259 83-209 19-35 91-191	Pct. .436 .606 .397 .543 .476	3P-A 67-166 0-0 34-96 0-0 11-33	.404 .000 .354 .000 .333	88-104 64-116 48-62 20-33 76-101	.846 .552 .774 .606 .752	33-99 107-176 11-36 11-20 56-97	132-3.8 283-8.1 47-2.0 31-4.4 153-4.4	69-1 68 47-2 11 111-6	68 16 30 5 18	72 73 30 9 51	13 82 2 4 14	39 26 31 5 20	489-14.0 378-10.8 248-10.3 58-8.3 269-7.7
RECORD: 2 Player Snaer James Miller Shannon White Loucks	25-10 G-GS 35-34 35-35 24-0 7-0 35-12 35-35	Min-Avg. 1,065-30.4 979-28.0 565-23.5 122-17.4 790-22.6 945-27.0	FG-FGA 167-383 157-259 83-209 19-35 91-191 82-206	Pct. .436 .606 .397 .543 .476 .398	3P-A 67-166 0-0 34-96 0-0 11-33 32-93	.404 .000 .354 .000 .333 .344	88-104 64-116 48-62 20-33 76-101 51-72	.846 .552 .774 .606 .752 .708	33-99 107-176 11-36 11-20 56-97 16-100	132-3.8 283-8.1 47-2.0 31-4.4 153-4.4 116-3.3	69-1 68 47-2 11 111-6 69	68 16 30 5 18 152	72 73 30 9 51 89	13 82 2 4 14 12	39 26 31 5 20 42	489-14.0 378-10.8 248-10.3 58-8.3 269-7.7 247-7.1
RECORD: 2 Player Snaer James Miller Shannon White Loucks Dulkys	25-10 G-GS 35-34 35-35 24-0 7-0 35-12 35-35 35-23	Min-Avg. 1,065-30.4 979-28.0 565-23.5 122-17.4 790-22.6 945-27.0 857-24.5	FG-FGA 167-383 157-259 83-209 19-35 91-191 82-206 82-194	Pct. .436 .606 .397 .543 .476 .398 .423	3P-A 67-166 0-0 34-96 0-0 11-33 32-93 49-130	.404 .000 .354 .000 .333 .344	88-104 64-116 48-62 20-33 76-101 51-72 32-40	.846 .552 .774 .606 .752 .708 .800	33-99 107-176 11-36 11-20 56-97 16-100 21-69	132-3.8 283-8.1 47-2.0 31-4.4 153-4.4 116-3.3 90-2.6	69-1 68 47-2 11 111-6 69 71-2	68 16 30 5 18 152 43	72 73 30 9 51 89 57	13 82 2 4 14 12	39 26 31 5 20 42 46	489-14.0 378-10.8 248-10.3 58-8.3 269-7.7 247-7.1 245-7.0
RECORD: 2 Player Snaer James Miller Shannon White Loucks Dulkys Gibson	25-10 G-GS 35-34 35-35 24-0 7-0 35-12 35-35 35-23 35-35	Min-Avg. 1,065-30.4 979-28.0 565-23.5 122-17.4 790-22.6 945-27.0 857-24.5 646-18.5	FG-FGA 167-383 157-259 83-209 19-35 91-191 82-206 82-194 92-193	Pct. .436 .606 .397 .543 .476 .398 .423 .477	3P-A 67-166 0-0 34-96 0-0 11-33 32-93 49-130 5-19	.404 .000 .354 .000 .333 .344 .377 .263	88-104 64-116 48-62 20-33 76-101 51-72 32-40 50-74	.846 .552 .774 .606 .752 .708 .800	33-99 107-176 11-36 11-20 56-97 16-100 21-69 55-95	132-3.8 283-8.1 47-2.0 31-4.4 153-4.4 116-3.3 90-2.6 150-4.3	69-1 68 47-2 11 111-6 69 71-2 94-2	68 16 30 5 18 152 43 14	72 73 30 9 51 89 57 69	13 82 2 4 14 12 18	39 26 31 5 20 42 46 19	489-14.0 378-10.8 248-10.3 58-8.3 269-7.7 247-7.1 245-7.0 239-6.8
RECORD: 2 Player Snaer James Miller Shannon White Loucks Dulkys	25-10 G-GS 35-34 35-35 24-0 7-0 35-12 35-35 35-23	Min-Avg. 1,065-30.4 979-28.0 565-23.5 122-17.4 790-22.6 945-27.0 857-24.5	FG-FGA 167-383 157-259 83-209 19-35 91-191 82-206 82-194	Pct. .436 .606 .397 .543 .476 .398 .423	3P-A 67-166 0-0 34-96 0-0 11-33 32-93 49-130	.404 .000 .354 .000 .333 .344 .377 .263	88-104 64-116 48-62 20-33 76-101 51-72 32-40	.846 .552 .774 .606 .752 .708 .800	33-99 107-176 11-36 11-20 56-97 16-100 21-69 55-95 5-48	132-3.8 283-8.1 47-2.0 31-4.4 153-4.4 116-3.3 90-2.6	69-1 68 47-2 11 111-6 69 71-2	68 16 30 5 18 152 43	72 73 30 9 51 89 57	13 82 2 4 14 12	39 26 31 5 20 42 46	489-14.0 378-10.8 248-10.3 58-8.3 269-7.7 247-7.1 245-7.0
RECORD: 2 Player Snaer James Miller Shannon White Loucks Dulkys Gibson Peterson Kreft	25-10 G-GS 35-34 35-35 24-0 7-0 35-12 35-35 35-23 35-23 35-35 34-1	Min-Avg. 1,065-30.4 979-28.0 565-23.5 122-17.4 790-22.6 945-27.0 857-24.5 646-18.5 535-15.7	FG-FGA 167-383 157-259 83-209 19-35 91-191 82-206 82-194 92-193 42-99	Pct436 .606 .397 .543 .476 .398 .423 .477 .424	3P-A 67-166 0-0 34-96 0-0 11-33 32-93 49-130 5-19 6-27	.404 .000 .354 .000 .333 .344 .377 .263	88-104 64-116 48-62 20-33 76-101 51-72 32-40 50-74 17-31	.846 .552 .774 .606 .752 .708 .800 .676	33-99 107-176 11-36 11-20 56-97 16-100 21-69 55-95	132-3.8 283-8.1 47-2.0 31-4.4 153-4.4 116-3.3 90-2.6 150-4.3 53-1.6	69-1 68 47-2 11 111-6 69 71-2 94-2 47	68 16 30 5 18 152 43 14 61	72 73 30 9 51 89 57 69 61	13 82 2 4 14 12 18 44	39 26 31 5 20 42 46 19 21	489-14.0 378-10.8 248-10.3 58-8.3 269-7.7 247-7.1 245-7.0 239-6.8 107-3.1
RECORD: 2 Player Snaer James Miller Shannon White Loucks Dulkys Gibson Peterson	25-10 G-GS 35-34 35-35 24-0 7-0 35-12 35-35 35-23 35-35 34-1 35-0	Min-Avg. 1,065-30.4 979-28.0 565-23.5 122-17.4 790-22.6 945-27.0 857-24.5 646-18.5 535-15.7 361-10.3	FG-FGA 167-383 157-259 83-209 19-35 91-191 82-206 82-194 92-193 42-99 39-84	Pct. .436 .606 .397 .543 .476 .398 .423 .477 .424	3P-A 67-166 0-0 34-96 0-0 11-33 32-93 49-130 5-19 6-27 0-0	.404 .000 .354 .000 .333 .344 .377 .263 .222	88-104 64-116 48-62 20-33 76-101 51-72 32-40 50-74 17-31 20-27	.846 .552 .774 .606 .752 .708 .800 .676 .548	33-99 107-176 11-36 11-20 56-97 16-100 21-69 55-95 5-48 31-50	132-3.8 283-8.1 47-2.0 31-4.4 153-4.4 116-3.3 90-2.6 150-4.3 53-1.6 81-2.3	69-1 68 47-2 11 111-6 69 71-2 94-2 47 47	68 16 30 5 18 152 43 14 61	72 73 30 9 51 89 57 69 61 39	13 82 2 4 14 12 18 44 1	39 26 31 5 20 42 46 19 21	489-14.0 378-10.8 248-10.3 58-8.3 269-7.7 247-7.1 245-7.0 239-6.8 107-3.1 98-2.8
RECORD: 2 Player Snaer James Miller Shannon White Loucks Dilbys Gilbson Peterson Kreft Whisnant Portuondo Space	25-10 G-GS 35-34 35-35 24-0 7-0 35-12 35-35 35-23 35-35 34-1 35-0 25-0 5-0 10-0	Min-Avg. 1,065-30.4 979-28.0 565-23.5 122-17.4 790-22.6 945-27.0 857-24.5 646-18.5 535-15.7 361-10.3 192-7.7 5-1.0 30-3.0	FG-FGA 167-383 157-259 83-209 19-35 91-191 82-206 82-194 92-193 42-99 39-84 19-55 1-1 3-11	Pct436 .606 .397 .543 .476 .398 .423 .477 .424 .464 .345 1.000 .273	3P-A 67-166 0-0 34-96 0-0 11-33 32-93 49-130 5-19 6-27 0-0 11-40 1-1 0-3	.404 .000 .354 .000 .333 .344 .377 .263 .222 .000 .275 1.000	88-104 64-116 48-62 20-33 76-101 51-72 32-40 50-74 17-31 20-27 4-6 2-2 1-1	.846 .552 .774 .606 .752 .708 .800 .676 .548 .741 .667 1.000	33-99 107-176 11-36 11-20 56-97 16-100 21-69 55-95 5-48 31-50 10-15 0-0 2-5	132-3.8 283-8.1 47-2.0 31-4.4 153-4.4 116-3.3 90-2.6 150-4.3 53-1.6 81-2.3 25-1.0 0-0.0 7-0.7	69-1 68 47-2 11 111-6 69 71-2 94-2 47 47 12 2	68 16 30 5 18 152 43 14 61 8 12 0	72 73 30 9 51 89 57 69 61 39 6 4	13 82 2 4 14 12 18 44 1 22 0 0	39 26 31 5 20 42 46 19 21 10 6 0	489-14.0 378-10.8 248-10.3 58-8.3 269-7.7 247-7.1 245-7.0 239-6.8 107-3.1 98-2.8 53-2.1 5-1.0 7-0.7
RECORD: 2 Player Snaer James Miller Shannon White Loucks Dulkys Gibson Peterson Kreft Whisnant Portuondo Space Moreau	25-10 G-GS 35-34 35-35 24-0 7-0 35-12 35-35 35-23 35-35 34-1 35-0 25-0 5-0	Min-Avg. 1,065-30.4 979-28.0 565-23.5 122-17.4 790-22.6 945-27.0 857-24.5 646-18.5 535-15.7 361-10.3 192-7.7 5-1.0	FG-FGA 167-383 157-259 83-209 19-35 91-191 82-206 82-194 92-193 42-99 39-84 19-55 1-1	Pct436 .606 .397 .543 .476 .398 .423 .477 .424 .464 .345 1.000	3P-A 67-166 0-0 34-96 0-0 11-33 32-93 49-130 5-19 6-27 0-0 11-40 1-1	.404 .000 .354 .000 .333 .344 .377 .263 .222 .000 .275 1.000	88-104 64-116 48-62 20-33 76-101 51-72 32-40 50-74 17-31 20-27 4-6 2-2	.846 .552 .774 .606 .752 .708 .800 .676 .548 .741 .667	33-99 107-176 11-36 11-20 56-97 16-100 21-69 55-95 5-48 31-50 10-15 0-0 2-5 0-1	132-3.8 283-8.1 47-2.0 31-4.4 153-4.4 116-3.3 90-2.6 150-4.3 53-1.6 81-2.3 25-1.0 0-0.0 7-0.7	69-1 68 47-2 11 111-6 69 71-2 94-2 47 47 12 2 5	68 16 30 5 18 152 43 14 61 8 12 0	72 73 30 9 51 89 57 69 61 39 6	13 82 2 4 14 12 18 44 1 22 0	39 26 31 5 20 42 46 19 21 10 6	489-14.0 378-10.8 248-10.3 58-8.3 269-7.7 247-7.1 245-7.0 239-6.8 107-3.1 98-2.8 53-2.1 5-1.0
RECORD: 2 Player Snaer James Miller Shannon White Loucks Dulkys Gibson Peterson Kreft Whisnant Portuondo Space Moreau Team	25-10 G-GS 35-34 35-35 24-0 7-0 35-12 35-35 35-23 35-35 34-1 35-0 25-0 10-0 8-0	Min-Avg. 1,065-30.4 979-28.0 565-23.5 122-17.4 790-22.6 945-27.0 857-24.5 646-18.5 535-15.7 361-10.3 192-7.7 5-1.0 30-3.0 8-1.0	FG-FGA 167-383 157-259 83-209 19-35 91-191 82-206 82-194 92-193 42-99 39-84 19-55 1-1 3-11 0-3	Pct. 436 606 .397 .543 476 .398 423 .477 424 464 .345 1.000 .273 .000	3P-A 67-166 0-0 34-96 0-0 11-33 32-93 49-130 5-19 6-27 0-0 11-40 1-1 0-3 0-3	.404 .000 .354 .000 .333 .344 .377 .263 .222 .000 .275 1.000 .000	88-104 64-116 48-62 20-33 76-101 51-72 32-40 50-74 17-31 20-27 4-6 2-2 1-1 0-0	.846 .552 .774 .606 .752 .708 .800 .676 .548 .741 .667 1.000 1.000	33-99 107-176 11-36 11-20 56-97 16-100 21-69 55-95 5-48 31-50 10-15 0-0 2-5 0-1 46-58	132-3.8 283-8.1 47-2.0 31-4.4 153-4.4 116-3.3 90-2.6 150-4.3 53-1.6 81-2.3 25-1.0 0-0.0 7-0.7 1-0.1	69-1 68 47-2 11 111-6 69 71-2 94-2 47 47 12 2 5 0 3	68 16 30 5 18 152 43 14 61 8 12 0	72 73 30 9 51 89 57 69 61 39 6 4 1	13 82 2 4 14 12 18 44 1 22 0 0	39 26 31 5 20 42 46 19 21 10 6 0 0	489-14.0 378-10.8 248-10.3 58-8.3 269-7.7 247-7.1 245-7.0 239-6.8 107-3.1 98-2.8 53-2.1 5-1.0 7-0.7
RECORD: 2 Player Snaer James Miller Shannon White Loucks Dulkys Gibson Peterson Kreft Whisnant Portuondo Space Moreau Team FSU	25-10 G-GS 35-34 35-35 24-0 35-12 35-35 35-35 35-23 35-35 34-1 35-0 25-0 10-0 8-0	Min-Avg. 1,065-30.4 979-28.0 565-23.5 122-17.4 790-22.6 945-27.0 857-24.5 646-18.5 536-15.7 361-10.3 192-7,7 5-1.0 30-3.0 8-1.0	FG-FGA 167-383 157-259 83-209 19-35 91-191 82-206 82-194 92-193 42-99 39-84 19-55 1-1 3-11 0-3	Pct. 436 .606 .397 .543 .476 .398 .423 .477 .424 .464 .345 1.000 .273 .000	3P-A 67-166 0-0 34-96 0-0 11-33 32-93 49-130 5-19 6-27 0-0 11-40 1-1 0-3 0-3	.404 .000 .354 .000 .333 .344 .377 .263 .222 .000 .275 1.000 .000	88-104 64-116 48-62 20-33 76-101 51-72 32-40 50-74 17-31 20-27 4-6 2-2 1-1 0-0	.846 .552 .774 .606 .752 .708 .800 .676 .548 .741 .667 1.000 1.000	33-99 107-176 11-36 11-20 56-97 16-100 21-69 55-95 5-48 31-50 10-15 0-0 2-5 0-1 46-58 404-869	132-3.8 283-8.1 47-2.0 31-4.4 153-4.4 116-3.3 90-2.6 150-4.3 53-1.6 81-2.3 25-1.0 0-0.0 7-0.7 1-0.1 104 1273-36.4	69-1 68 47-2 11 111-6 69 71-2 94-2 47 12 2 5 0 3 653-13	68 16 30 5 18 152 43 14 61 8 12 0 0	72 73 30 9 51 89 57 69 61 39 6 4 1	13 82 2 4 14 12 18 44 1 22 0 0 0 1 0	39 26 31 5 20 42 46 19 21 10 6 0 0	489-14.0 378-10.8 248-10.3 58-8.3 269-7.7 247-7.1 245-7.0 239-6.8 107-3.1 98-2.8 53-2.1 5-1.0 7-0.7 0-0.0
RECORD: 2 Player Snaer James Miller Shannon White Loucks Dulkys Gibson Peterson Kreft Whisnant Portuondo Space Moreau Team	25-10 G-GS 35-34 35-35 24-0 35-12 35-35 35-35 35-23 35-35 34-1 35-0 25-0 10-0 8-0	Min-Avg. 1,065-30.4 979-28.0 565-23.5 122-17.4 790-22.6 945-27.0 857-24.5 646-18.5 535-15.7 361-10.3 192-7.7 5-1.0 30-3.0 8-1.0	FG-FGA 167-383 157-259 83-209 19-35 91-191 82-206 82-194 92-193 42-99 39-84 19-55 1-1 3-11 0-3	Pct. 436 606 .397 .543 476 .398 423 .477 424 464 .345 1.000 .273 .000	3P-A 67-166 0-0 34-96 0-0 11-33 32-93 49-130 5-19 6-27 0-0 11-40 1-1 0-3 0-3	.404 .000 .354 .000 .333 .344 .377 .263 .222 .000 .275 1.000 .000	88-104 64-116 48-62 20-33 76-101 51-72 32-40 50-74 17-31 20-27 4-6 2-2 1-1 0-0	.846 .552 .774 .606 .752 .708 .800 .676 .548 .741 .667 1.000 1.000	33-99 107-176 11-36 11-20 56-97 16-100 21-69 55-95 5-48 31-50 10-15 0-0 2-5 0-1 46-58	132-3.8 283-8.1 47-2.0 31-4.4 153-4.4 116-3.3 90-2.6 150-4.3 53-1.6 81-2.3 25-1.0 0-0.0 7-0.7 1-0.1	69-1 68 47-2 11 111-6 69 71-2 94-2 47 47 12 2 5 0 3	68 16 30 5 18 152 43 14 61 8 12 0	72 73 30 9 51 89 57 69 61 39 6 4 1	13 82 2 4 14 12 18 44 1 22 0 0	39 26 31 5 20 42 46 19 21 10 6 0 0	489-14.0 378-10.8 248-10.3 58-8.3 269-7.7 247-7.1 245-7.0 239-6.8 107-3.1 98-2.8 53-2.1 5-1.0 7-0.7 0-0.0
RECORD: 2 Player Snaer James Miller Shannon White Loucks Dulkys Gibson Peterson Kreft Whisnant Portuondo Space Moreau Team FSU Opponents	25-10 G-GS 35-34 35-35 24-0 7-0 35-12 35-35 35-23 35-35 35-35 35-35 35-36 25-0 10-0 8-0 35 35	Min-Avg. 1,065-30.4 979-28.0 565-23.5 122-17.4 790-22.6 945-27.0 857-24.5 646-18.5 536-15.7 361-10.3 192-7,7 5-1.0 30-3.0 8-1.0	FG-FGA 167-383 157-259 83-209 19-35 91-191 82-206 82-194 92-193 42-99 39-84 19-55 1-1 3-11 0-3	Pct. 436 .606 .397 .543 .476 .398 .423 .477 .424 .464 .345 1.000 .273 .000	3P-A 67-166 0-0 34-96 0-0 11-33 32-93 49-130 5-19 6-27 0-0 11-40 1-1 0-3 0-3	.404 .000 .354 .000 .333 .344 .377 .263 .222 .000 .275 1.000 .000	88-104 64-116 48-62 20-33 76-101 51-72 32-40 50-74 17-31 20-27 4-6 2-2 1-1 0-0	.846 .552 .774 .606 .752 .708 .800 .676 .548 .741 .667 1.000 1.000	33-99 107-176 11-36 11-20 56-97 16-100 21-69 55-95 5-48 31-50 10-15 0-0 2-5 0-1 46-58 404-869	132-3.8 283-8.1 47-2.0 31-4.4 153-4.4 116-3.3 90-2.6 150-4.3 53-1.6 81-2.3 25-1.0 0-0.0 7-0.7 1-0.1 104 1273-36.4	69-1 68 47-2 11 111-6 69 71-2 94-2 47 12 2 5 0 3 653-13	68 16 30 5 18 152 43 14 61 8 12 0 0	72 73 30 9 51 89 57 69 61 39 6 4 1	13 82 2 4 14 12 18 44 1 22 0 0 0 1 0	39 26 31 5 20 42 46 19 21 10 6 0 0	489-14.0 378-10.8 248-10.3 58-8.3 269-7.7 247-7.1 245-7.0 239-6.8 107-3.1 98-2.8 53-2.1 5-1.0 7-0.7 0-0.0
RECORD: 2 Player Snaer James Miller Shannon White Loucks Dulkys Gibson Peterson Kreft Whisnant Portuondo Space Moreau Team FSU Opponents	25-10 G-GS 35-34 24-0 7-0 35-12 35-35 35-35 35-35 35-35 35-30 25-0 10-0 8-0 35 35 35 35 35 35 35 35 35 35	Min-Avg. 1,065-30.4 979-28.0 565-23.5 122-17.4 790-22.6 945-27.0 857-24.5 646-18.5 535-15.7 361-10.3 192-7.7 5-1.0 30-3.0 8-1.0 7100 7100	FG-FGA 167-383 157-259 83-209 19-35 91-191 82-206 82-194 92-193 42-99 39-84 19-55 1-1 3-11 0-3 877-1923 749-1965	Pct. 436 .606 .397 .543 .476 .398 .423 .477 .424 .464 .345 1.000 .273 .000 .456 .381	3P-A 67-166 0-0 34-96 0-0 11-33 32-93 49-130 5-19 6-27 0-0 11-40 1-1 0-3 0-3 216-611 221-715	.404 .000 .354 .000 .333 .344 .377 .263 .222 .000 .275 1.000 .000	88-104 64-116 48-62 20-33 76-101 51-72 32-40 50-74 17-31 20-27 4-6 2-2 1-1 0-0	.846 .552 .774 .606 .752 .708 .800 .676 .548 .741 .667 1.000 1.000	33-99 107-176 11-36 11-20 56-97 16-100 21-69 55-95 5-48 31-50 10-15 0-0 2-5 0-1 46-58 404-869	132-3.8 283-8.1 47-2.0 31-4.4 153-4.4 116-3.3 90-2.6 150-4.3 53-1.6 81-2.3 25-1.0 0-0.0 7-0.7 1-0.1 104 1273-36.4	69-1 68 47-2 11 111-6 69 71-2 94-2 47 12 2 5 0 3 653-13	68 16 30 5 18 152 43 14 61 8 12 0 0	72 73 30 9 51 89 57 69 61 39 6 4 1	13 82 2 4 14 12 18 44 1 22 0 0 0 1 0	39 26 31 5 20 42 46 19 21 10 6 0 0	489-14.0 378-10.8 248-10.3 58-8.3 269-7.7 247-7.1 245-7.0 239-6.8 107-3.1 98-2.8 53-2.1 5-1.0 7-0.7 0-0.0
RECORD: 2 Player Snaer James Miller Shannon White Loucks Dulkys Gibson Peterson Kreft Whisnant Portuondo Space Moreau Team FSU Opponents 2012- RECORD: 1	25-10 G-GS 35-34 35-35 24-0 7-0 35-12 35-35 35-35 35-35 35-35 35-35 35-30 25-0 5-0 10-0 8-0 35 35 35 35 35 35 35 35 35 35	Min-Avg. 1,065-30.4 979-28.0 565-23.5 122-17.4 790-22.6 945-27.0 857-24.5 646-18.5 535-15.7 361-10.3 192-7.7 5-1.0 30-3.0 8-1.0 7100 7100 HOME: 10-8	FG-FGA 167-383 157-259 83-209 19-35 91-191 82-206 82-194 92-193 42-99 39-84 19-55 1-1 3-11 0-3 877-1923 749-1965	Pct. 436 .606 .397 .543 .476 .398 .423 .477 .424 .464 .345 1.000 .273 .000 .456 .381	3P-A 67-166 0-0 34-96 0-0 11-33 32-93 49-130 5-19 6-27 0-0 11-40 1-1 0-3 0-3 216-611 221-715	.404 .000 .354 .000 .333 .344 .377 .263 .222 .000 .275 1.000 .000	88-104 64-116 48-62 20-33 76-101 51-72 32-40 50-74 17-31 20-27 4-6 2-2 1-1 0-0 473-669 482-674	.846 .552 .774 .606 .752 .708 .800 .676 .548 .741 .667 1.000 1.000	33-99 107-176 11-36 11-20 56-97 16-100 21-69 55-95 5-48 31-50 10-15 0-0 2-5 0-1 46-58 404-869 430-738	132-3.8 283-8.1 47-2.0 31-4.4 153-4.4 116-3.3 90-2.6 150-4.3 53-1.6 81-2.3 25-1.0 0-0.0 7-0.7 1-0.1 104 1273-36.4 1168-33.4	69-1 68 47-2 11 111-6 69 71-2 94-2 47 47 47 12 2 5 0 3 653-13 643	68 16 30 5 18 152 43 14 61 8 12 0 0	72 73 30 9 51 89 57 69 61 39 6 4 1 1	13 82 2 4 14 12 18 44 1 22 0 0 1 0 1	39 26 31 5 20 42 46 19 21 10 6 0 0	489-14.0 378-10.8 248-10.3 58-8.3 269-7.7 247-7.1 245-7.0 239-6.8 107-3.1 98-2.8 53-2.1 5-1.0 7-0.7 0-0.0
RECORD: 2 Player Snaer James Miller Shannon White Loucks Dulkys Gibson Peterson Kreft Whisnant Portuondo Space Moreau Team FSU Opponents 2012- RECORD: 1 Player	25-10 G-GS 35-34 35-35 24-0 7-0 35-12 35-35 35-35 35-35 35-35 35-35 35-35 35-35 36-35 35-36 35-36	Min-Avg. 1,065-30.4 979-28.0 565-23.5 122-17.4 790-22.6 945-27.0 857-24.5 646-18.5 535-15.7 361-10.3 192-7.7 5-1.0 30-3.0 8-1.0 7100 7100 HOME: 10-8 Min-Avg.	FG-FGA 167-383 157-259 83-209 19-35 91-191 82-206 82-194 92-193 42-99 39-84 19-55 1-1 3-11 0-3 877-1923 749-1965	Pct. 436 .606 .397 .543 .476 .398 .423 .477 .424 .464 .345 1.000 .273 .000 .456 .381	3P-A 67-166 0-0 34-96 0-0 11-33 32-93 49-130 5-19 6-27 0-0 11-40 1-1 0-3 0-3 216-611 221-715	.404 .000 .354 .000 .333 .344 .377 .263 .222 .000 .000 .000 .000 .354 .309	88-104 64-116 48-62 20-33 76-101 51-72 32-40 50-74 17-31 20-27 4-6 2-2 1-1 0-0 473-669 482-674	.846 .552 .774 .606 .752 .708 .800 .676 .548 .741 .667 1.000 1.000 .000	33-99 107-176 11-36 11-20 56-97 16-100 21-69 55-95 5-48 31-50 10-15 0-0 2-5 0-1 46-58 404-869 430-738	132-3.8 283-8.1 47-2.0 31-4.4 153-4.4 116-3.3 90-2.6 150-4.3 53-1.6 81-2.3 25-1.0 0-0.0 7-0.7 1-0.1 104 1273-36.4 1168-33.4	69-1 68 47-2 11 111-6 69 71-2 94-2 47 47 12 2 5 0 3 653-13 643	68 16 30 5 18 152 43 14 61 8 12 0 0 0 427 370	72 73 30 9 51 89 57 69 61 39 6 4 1 1 565 531	13 82 2 4 14 12 18 44 1 22 0 0 1 0 2 13 114	39 26 31 5 20 42 46 19 21 10 6 0 0 265 269	489-14.0 378-10.8 248-10.3 58-8.3 269-7.7 247-7.1 245-7.0 239-6.8 107-3.1 98-2.8 53-2.1 5-1.0 7-0.7 0-0.0 2443-69.8 2201-62.9
RECORD: 2 Player Snaer James Miller Shannon White Loucks Dulkys Gibson Peterson Kreft Whisnant Portuondo Space Moreau Team FSU Opponents 2012- RECORD: 1 Player Snaer	25-10 G-GS 35-34 35-35 24-0 7-0 35-12 35-35 35-35 35-23 35-35 34-1 35-0 25-0 5-0 10-0 8-0 35 35 35 35 35 35 35 35 35 35	Min-Avg. 1,065-30.4 979-28.0 565-23.5 122-17.4 790-22.6 945-27.0 857-24.5 646-18.5 535-15.7 361-10.3 192-7.7 5-1.0 30-3.0 8-1.0 7100 7100 HOME: 10-8 Min-Avg. 1,079-32.7	FG-FGA 167-383 157-259 83-209 19-35 91-191 82-206 82-194 92-193 42-99 39-84 19-55 1-1 3-11 0-3 877-1923 749-1965	Pct. 436 .606 .397 .543 .476 .398 .423 .477 .424 .464 .345 1.000 .273 .000 .456 .381	3P-A 67-166 0-0 34-96 0-0 11-33 32-93 49-130 5-19 6-27 0-0 11-40 1-1 0-3 0-3 216-611 221-715 NEUTRAL: 4-1 3P-A 63-164	.404 .000 .354 .000 .333 .344 .377 .263 .222 .000 .275 1.000 .000 .000	88-104 64-116 48-62 20-33 76-101 51-72 32-40 50-74 17-31 20-27 4-6 2-2 1-1 0-0 473-669 482-674 FT-FTA 116-142	.846 .552 .774 .606 .752 .708 .800 .676 .548 .741 .667 1.000 1.000 .000	33-99 107-176 11-36 11-20 56-97 16-100 21-69 55-95 5-48 31-50 10-15 0-0 2-5 0-1 46-58 404-869 430-738	132-3.8 283-8.1 47-2.0 31-4.4 153-4.4 116-3.3 90-2.6 150-4.3 53-1.6 81-2.3 25-1.0 0-0.0 7-0.7 1-0.1 104 1273-36.4 1168-33.4	69-1 68-2 11 111-6 69 71-2 94-2 47 47 12 2 5 0 3 653-13 643	68 16 30 5 18 152 43 14 61 8 12 0 0 0 0 427 370	72 73 30 9 51 89 57 69 61 39 6 4 1 1 565 531	13 82 2 4 14 12 18 44 1 22 0 0 1 0 2 13 114	39 26 31 5 20 42 46 19 21 10 6 0 0 265 269 ST 33	489-14.0 378-10.8 248-10.3 58-8.3 269-7.7 247-7.1 245-7.0 239-6.8 107-3.1 98-2.8 53-2.1 5-1.0 7-0.7 0-0.0 2443-69.8 2201-62.9
RECORD: 2 Player Snaer James Miller Shannon White Loucks Dulkys Gibson Peterson Kreft Whisnant Portuondo Space Moreau Team FSU Opponents 2012- RECORD: 1 Player Snaer White	25-10 G-GS 35-34 24-0 7-0 35-12 35-35 35-35 35-35 35-35 35-30 25-0 10-0 8-0 35 13 18-16 G-GS 33-33 34-34	Min-Avg. 1,065-30.4 979-28.0 565-23.5 122-17.4 790-22.6 945-27.0 857-24.5 646-18.5 535-15.7 361-10.3 192-7.7 5-1.0 30-3.0 8-1.0 7100 7100 HOME: 10-8 Min-Avg. 1,079-32.7 983-28.9	FG-FGA 167-383 157-259 83-209 19-35 91-191 82-206 82-194 92-193 42-99 39-84 19-55 1-1 3-11 0-3 877-1923 749-1965	Pct. 436 .606 .606 .397 .543 .476 .398 .423 .477 .424 .345 1.000 .273 .000 .456 .381	3P-A 67-166 0-0 34-96 0-0 11-33 32-93 49-130 5-19 6-27 0-0 11-40 1-1 0-3 0-3 216-611 221-715 NEUTRAL: 4-1 3P-A 63-164 25-80	.404 .000 .354 .000 .333 .344 .377 .263 .222 .000 .275 1.000 .000 .000	88-104 64-116 48-62 20-33 76-101 51-72 32-40 50-74 17-31 20-27 4-6 2-2 1-1 0-0 473-669 482-674 FT-FTA 116-142 119-146	.846 .552 .774 .606 .752 .708 .800 .676 .548 .741 .667 1.000 .000 .707 .715	33-99 107-176 11-36 11-20 56-97 16-100 21-69 55-95 5-48 31-50 10-15 0-0 2-5 0-1 46-58 404-869 430-738	132-3.8 283-8.1 47-2.0 31-4.4 153-4.4 116-3.3 90-2.6 150-4.3 53-1.6 81-2.3 25-1.0 0-0.0 7-0.7 1-0.1 104 1273-36.4 1168-33.4	69-1 68 47-2 11 111-6 69 71-2 94-2 47 47 12 2 5 0 0 3 653-13 643	68 16 30 5 18 152 43 14 61 8 12 0 0 0 0 AZ7 370	72 73 30 9 51 89 57 69 61 39 6 4 1 1 565 531	13 82 2 4 14 12 18 44 1 22 0 0 1 0 2 13 114 BL 15 38	39 26 31 5 20 42 46 19 21 10 6 0 0 0 265 269	489-14.0 378-10.8 248-10.3 58-8.3 269-7.7 247-7.1 245-7.0 239-6.8 107-3.1 98-2.8 53-2.1 5-1.0 7-0.7 0-0.0 2443-69.8 2201-62.9
RECORD: 2 Player Snaer James Miller Shannon White Loucks Dulkys Gibson Peterson Kreft Whisnant Portuondo Space Moreau Team FSU Opponents 2012- RECORD: 1 Player Snaer White Shannon	25-10 G-GS 35-34 35-35 24-0 7-0 35-12 35-35 35-35 35-35 35-30 25-0 10-0 8-0 35 35 35 35 35 35 35 35 35 35	Min-Avg. 1,065-30.4 979-28.0 565-23.5 122-17.4 790-22.6 945-27.0 857-24.5 646-18.5 535-15.7 361-10.3 192-7.7 5-1.0 30-3.0 8-1.0 7100 7100 HOME: 10-8 Min-Avg. 1,079-32.7 983-28.9 419-21.0	FG-FGA 167-383 157-259 83-209 19-35 91-191 82-206 82-194 92-193 42-99 39-84 19-55 1-1 3-11 0-3 877-1923 749-1965 AWAY FG-FGA 155-365 138-270 60-130	Pct. 436 .606 .397 .543 .476 .398 .423 .477 .424 .464 .345 .1.000 .273 .000 .456 .381 .45 .511 .462	3P-A 67-166 0-0 34-96 0-0 11-33 32-93 49-130 5-19 6-27 0-0 11-40 1-1 0-3 0-3 216-611 221-715 NEUTRAL: 4-1 3P-A 63-164 25-80 0-0	.404 .000 .354 .000 .333 .344 .377 .263 .222 .000 .000 .000 .000 .000 .354 .309	88-104 64-116 48-62 20-33 76-101 51-72 32-40 50-74 17-31 20-27 4-6 2-2 1-1 0-0 473-669 482-674 FT-FTA 116-142 119-146 37-57	.846 .552 .774 .606 .752 .708 .800 .676 .548 .741 .667 1.000 1.000 .000 .707 .715	33-99 107-176 11-36 11-20 56-97 16-100 21-69 55-95 5-48 31-50 10-15 0-0 2-5 0-1 46-58 404-869 430-738 Off-Def 22-125 74-127 42-70	132-3.8 283-8.1 47-2.0 31-4.4 153-4.4 116-3.3 90-2.6 150-4.3 53-1.6 81-2.3 25-1.0 0-0.0 7-0.7 1-0.1 104 1273-36.4 1168-33.4	69-1 68 47-2 11 111-6 69 71-2 94-2 47 47 47 12 2 5 0 3 653-13 643	68 16 30 5 18 152 43 14 61 8 12 0 0 0 427 370	72 73 30 9 51 89 61 39 6 4 1 1 565 531	13 82 2 4 14 12 18 44 1 22 0 0 0 1 0 2 13 114	39 26 31 5 20 42 46 19 21 10 6 0 0 265 269 ST 33 33 23	489-14.0 378-10.8 248-10.3 58-8.3 269-7.7 247-7.1 245-7.0 239-6.8 107-3.1 98-2.8 53-2.1 5-1.0 7-0.7 0-0.0 2443-69.8 2201-62.9 PtsAvg 489-14.8 420-12.4 157-7.9
RECORD: 2 Player Snaer James Miller Shannon White Loucks Dulkys Gibson Peterson Kreft Whisnant Portuondo Space Moreau Team FSU Opponents 2012- RECORD: 1 Player Snaer White Shannon Bookert	25-10 G-GS 35-34 35-35 24-0 7-0 35-12 35-35 35-35 35-35 35-35 35-35 35-0 25-0 10-0 8-0 35 35 35 35 35 35 35 35 35 35	Min-Avg. 1,065-30.4 979-28.0 565-23.5 122-17.4 790-22.6 945-27.0 857-24.5 646-18.5 535-15.7 361-10.3 192-7.7 5-1.0 30-3.0 8-1.0 7100 7100 HOME: 10-8 Min-Avg. 1,079-32.7 983-28.9 419-21.0 730-21.5	FG-FGA 167-383 157-259 83-209 19-35 91-191 82-206 82-194 92-193 42-99 39-84 19-55 1-1 3-11 0-3 877-1923 749-1965 AWAY FG-FGA 155-365 138-270 60-130 67-137	Pct. 436 .606 .397 .543 .476 .398 .423 .477 .424 .464 .345 1.000 .273 .000 .456 .381 /:4-7 Pct425 .511 .462 .489	3P-A 67-166 0-0 34-96 0-0 11-33 32-93 49-130 5-19 6-27 0-0 11-40 1-1 0-3 0-3 216-611 221-715 NEUTRAL: 4-1 3P-A 63-164 25-80 0-0 32-61	.404 .000 .354 .000 .333 .344 .377 .263 .222 .000 .000 .000 .000 .354 .309	88-104 64-116 48-62 20-33 76-101 51-72 32-40 50-74 17-31 20-27 4-6 2-2 1-1 0-0 473-669 482-674 FT-FTA 116-142 119-146 37-57 54-66	.846 .552 .774 .606 .752 .708 .800 .676 .548 .741 .667 1.000 1.000 .000 .707 .715 Pct. .817 .815 .649 .818	33-99 107-176 11-36 11-20 56-97 16-100 21-69 55-95 5-48 31-50 10-15 0-0 2-5 0-1 46-58 404-869 430-738 Off-Def 22-125 74-127 42-70 9-53	132-3.8 283-8.1 47-2.0 31-4.4 153-4.4 116-3.3 90-2.6 150-4.3 53-1.6 81-2.3 25-1.0 0-0.0 7-0.7 1-0.1 104 1273-36.4 1168-33.4	69-1 68 47-2 11 111-6 69 71-2 94-2 47 47 12 2 5 0 3 653-13 643 PF-DQ 81-1 103-5 56-2 48-0	68 16 30 5 18 152 43 14 61 8 12 0 0 0 427 370 AT 82 27 16 80	72 73 30 9 51 89 57 69 61 39 6 4 1 1 565 531	13 82 2 4 14 12 18 44 1 22 0 0 1 0 213 114 15 38 8L 15 38 12 5	39 26 31 5 20 42 46 19 21 10 6 0 0 265 269 ST 33 33 23 19	489-14.0 378-10.8 248-10.3 58-8.3 269-7.7 247-7.1 245-7.0 239-6.8 107-3.1 98-2.8 53-2.1 5-1.0 7-0.7 0-0.0 2443-69.8 2201-62.9 PtsAvg 489-14.8 420-12.4 157-7.9 220-6.5
RECORD: 2 Player Snaer James Miller Shannon White Loucks Dulkys Gibson Peterson Kreft Whisnant Portuondo Space Moreau Team FSU Opponents 2012- RECORD: 1 Player Snaer White Shannon Bookert Thomas	25-10 G-GS 35-34 35-35 24-0 7-0 35-12 35-35 35-35 35-35 35-35 35-35 35-35 35-35 36-35 35-0 10-0 8-0 35-35 35-35 35-35 35-35 35-35 35-35 35-35 35-35 35-35 35-35 35-35 35-35 35-0 10-0 8-0 35-35	Min-Avg. 1,065-30.4 979-28.0 565-23.5 122-17.4 790-22.6 945-27.0 857-24.5 646-18.5 535-15.7 361-10.3 192-7.7 5-1.0 30-3.0 8-1.0 7100 7100 HOME: 10-8 Min-Avg. 1,079-32.7 98-28.9 419-21.0 730-21.5 632-18.6	FG-FGA 167-383 157-259 83-209 19-35 91-191 82-206 82-194 92-193 42-99 39-84 19-55 1-1 3-11 0-3 877-1923 749-1965 AWAY FG-FGA 155-365 138-270 60-130 67-137 73-179	Pct. 436 .606 .397 .543 .476 .398 .423 .477 .424 .464 .345 1.000 .273 .000 .456 .381 /: 4-7 Pct425 .511 .462 .489 .408	3P-A 67-166 0-0 34-96 0-0 11-33 32-93 49-130 5-19 6-27 0-0 11-40 1-1 0-3 0-3 216-611 221-715 NEUTRAL: 4-1 3P-A 63-164 25-80 0-0 32-61 9-41	.404 .000 .354 .000 .333 .344 .377 .263 .222 .000 .000 .000 .000 .354 .309 Pct. .384 .313 .000 .525 .220	88-104 64-116 48-62 20-33 76-101 51-72 32-40 50-74 17-31 20-27 4-6 2-2 1-1 0-0 473-669 482-674 FT-FTA 116-142 119-146 37-57 54-66 49-70	.846 .552 .774 .606 .752 .708 .800 .676 .548 .741 .667 1.000 1.000 .000 .707 .715 Pct. .817 .815 .649 .818	33-99 107-176 11-36 11-20 56-97 16-100 21-69 55-95 5-48 31-50 10-15 0-0 2-5 0-1 46-58 404-869 430-738 Off-Def 22-125 74-127 42-70 9-53 23-57	132-3.8 283-8.1 47-2.0 31-4.4 153-4.4 116-3.3 90-2.6 150-4.3 53-1.6 81-2.3 25-1.0 0-0.0 7-0.7 1-0.1 104 1273-36.4 1168-33.4	69-1 68-2 11 111-6 69 71-2 94-2 47 47 12 2 5 0 3 653-13 643 PF-DQ 81-1 103-5 56-2 48-0 34-0	68 16 30 5 18 152 43 14 61 8 12 0 0 0 427 370 AT 82 27 16 80 38	72 73 30 9 51 89 57 69 61 39 6 4 1 1 565 531 TO 91 54 45 57 48	13 82 2 4 14 12 18 44 1 22 0 0 0 1 0 213 114 15 38 12 5 10	39 26 31 5 20 42 46 19 21 10 6 0 0 265 269 ST 33 33 23 19 22	489-14.0 378-10.8 248-10.3 58-8.3 269-7.7 247-7.1 245-7.0 239-6.8 107-3.1 98-2.8 53-2.1 5-1.0 7-0.7 0-0.0 2443-69.8 2201-62.9 PtsAvg 489-14.8 420-12.4 157-7.9 220-6.5 204-6.0
RECORD: 2 Player Snaer James Miller Shannon White Loucks Dulkys Gibson Peterson Kreft Whisnant Portuondo Space Moreau Team FSU Opponents 2012- RECORD: 1 Player Snaer White Shannon Bookert Thomas Turpin	25-10 G-GS 35-34 35-35 24-0 7-0 35-12 35-35 35-35 35-35 34-1 35-0 25-0 10-0 8-0 35 35 35 34 34-1 35-0 25-0 10-0 8-0 35 35 35 35 35 34 34 35 35 35 35 35 36 36 36 36 36 36 36 36 36 36	Min-Avg. 1,065-30.4 979-28.0 565-23.5 122-17.4 790-22.6 945-27.0 857-24.5 646-18.5 535-15.7 361-10.3 192-7.7 5-1.0 30-3.0 8-1.0 7100 7100 HOME: 10-8 Min-Avg. 1,079-32.7 983-28.9 419-21.0 730-21.5 632-18.6 537-15.8	FG-FGA 167-383 157-259 83-209 19-35 91-191 82-206 82-194 92-193 42-99 39-84 19-55 1-1 3-11 0-3 877-1923 749-1965 AWAY FG-FGA 155-365 138-270 60-130 67-137 73-179 70-137	Pct. 436 .606 .606 .397 .543 .476 .398 .423 .477 .424 .464 .345 1.000 .273 .000 .456 .381 /: 4-7 Pct. 425 .511 .462 .489 .408 .511	3P-A 67-166 0-0 34-96 0-0 11-33 32-93 49-130 5-19 6-27 0-0 11-40 1-1 0-3 0-3 216-611 221-715 NEUTRAL: 4-1 3P-A 63-164 25-80 0-0 32-61 9-41 0-2	.404 .000 .354 .000 .333 .344 .377 .263 .222 .000 .275 1.000 .000 .000 .354 .309 Pct. .384 .313 .000 .525 .220 .000	88-104 64-116 48-62 20-33 76-101 51-72 32-40 50-74 17-31 20-27 4-6 2-2 1-1 0-0 473-669 482-674 FT-FTA 116-142 119-146 37-57 54-66 49-70 44-63	.846 .552 .774 .606 .752 .708 .800 .676 .548 .741 .667 1.000 1.000 .000 .707 .715 Pct. .817 .815 .649 .818	33-99 107-176 11-36 11-20 56-97 16-100 21-69 55-95 5-48 31-50 10-15 0-0 2-5 0-1 46-58 404-869 430-738 Off-Def 22-125 74-127 42-70 9-53 23-57 42-59	132-3.8 283-8.1 47-2.0 31-4.4 153-4.4 116-3.3 90-2.6 150-4.3 53-1.6 81-2.3 25-1.0 0-0.0 7-0.7 1-0.1 104 1273-36.4 1168-33.4	69-1 68-2 11 111-6 69 71-2 94-2 47 47 12 2 5 0 3 653-13 643 PF-DQ 81-1 103-5 56-2 48-0 34-0 79-1	68 16 30 5 18 152 43 14 61 8 12 0 0 0 0 427 370 AT 82 27 16 80 38 10	72 73 30 9 51 89 57 69 61 39 6 4 1 1 565 531 TO 91 54 45 57 48 30	13 82 2 4 14 12 18 44 1 22 0 0 0 1 0 213 114 BL 15 38 12 5 10 43	39 26 31 5 20 42 46 19 21 10 6 0 0 0 265 269 ST 33 33 23 19 22 14	489-14.0 378-10.8 248-10.3 58-8.3 269-7.7 247-7.1 245-7.0 239-6.8 107-3.1 98-2.8 53-2.1 5-1.0 7-0.7 0-0.0 2443-69.8 2201-62.9 PtsAvg 489-14.8 420-12.4 157-7.9 220-6.5 204-6.0 184-5.4
RECORD: 2 Player Snaer James Miller Shannon White Loucks Dulkys Gibson Peterson Kreft Whisnant Portuondo Space Moreau Team FSU Opponents 2012- RECORD: 1 Player Snaer White Shannon Bookert Thomas Turpin Miller	25-10 G-GS 35-34 24-0 7-0 35-12 35-35 35-35 35-35 35-35 35-30 25-0 10-0 8-0 35 35 35 35 34-11 34-12 34-25 28-5	Min-Avg. 1,065-30.4 979-28.0 565-23.5 122-17.4 790-22.6 945-27.0 857-24.5 646-18.5 535-15.7 361-10.3 192-7.7 5-1.0 30-3.0 8-1.0 7100 7100 HOME: 10-8 Min-Avg. 1,079-32.7 983-28.9 419-21.0 730-21.5 632-18.6 537-15.8 526-18.8	FG-FGA 167-383 157-259 83-209 19-35 91-191 82-206 82-194 92-193 42-99 39-84 19-55 1-1 0-3 877-1923 749-1965 AWAY FG-FGA 155-365 138-270 60-130 67-137 73-179 70-137 50-153	Pct. 436 .606 .397 .543 .476 .398 .423 .477 .424 .464 .345 1.000 .273 .000 .456 .381 f: 4-7 Pct. 425 .511 .462 .489 .408 .511 .327	3P-A 67-166 0-0 34-96 0-0 11-33 32-93 49-130 5-19 6-27 0-0 11-40 1-1 0-3 0-3 216-611 221-715 NEUTRAL: 4-1 3P-A 63-164 25-80 0-0 32-61 9-41 0-2 23-83	.404 .000 .354 .000 .333 .344 .377 .263 .222 .000 .275 1.000 .000 .000 .000 .354 .309 Pct. .384 .313 .000 .525 .220 .000 .525	88-104 64-116 48-62 20-33 76-101 51-72 32-40 50-74 17-31 20-27 4-6 2-2 1-1 0-0 473-669 482-674 FT-FTA 116-142 119-146 37-57 54-66 49-70 44-63 26-41	.846 .552 .774 .606 .752 .708 .800 .676 .548 .741 .667 1.000 1.000 .000 .707 .715 Pct. .817 .815 .649 .818 .700 .698	33-99 107-176 11-36 11-20 56-97 16-100 21-69 55-95 5-48 31-50 10-15 0-0 2-5 0-1 46-58 404-869 430-738 Off-Def 22-125 74-127 42-70 9-53 23-57 42-59 6-40	132-3.8 283-8.1 47-2.0 31-4.4 153-4.4 116-3.3 90-2.6 150-4.3 53-1.6 81-2.3 25-1.0 0-0.0 7-0.7 1-0.1 104 1273-36.4 1168-33.4 Tot-Avg. 147-4.5 201-5.9 112-5.6 62-1.8 80-2.4 101-3.0 46-1.6	69-1 68 47-2 11 111-6 69 71-2 94-2 47 47 47 12 2 5 0 3 653-13 643	68 16 30 5 18 152 43 14 61 8 12 0 0 0 427 370 AT 82 27 16 80 38 10 5	72 73 30 9 51 89 61 39 6 4 1 1 565 531 TO 91 54 45 57 48 30 40	13 82 2 4 14 12 18 44 1 22 0 0 0 1 0 213 114 15 38 12 5 10 43 0	39 26 31 5 20 42 46 19 21 10 6 0 0 265 269 ST 33 33 23 19 22 14 23	489-14.0 378-10.8 248-10.3 58-8.3 269-7.7 247-7.1 245-7.0 239-6.8 107-3.1 98-2.8 53-2.1 5-1.0 7-0.7 0-0.0 2443-69.8 2201-62.9 PtsAvg 489-14.8 420-12.4 157-7.9 220-6.5 204-6.0 184-5.4 149-5.3
RECORD: 2 Player Snaer James Miller Shannon White Loucks Dulkys Gibson Peterson Kreft Whisnant Portuondo Space Moreau Team FSU Opponents 2012- RECORD: 1 Player Snaer White Shannon Bookert Thomas Tupin Miller Whisnant	25-10 G-GS 35-34 35-35 24-0 7-0 35-12 35-35 35-35 35-35 35-31 35-0 25-0 10-0 8-0 35 35 35 35 35 35 35 35 35 35	Min-Avg. 1,065-30.4 979-28.0 565-23.5 122-17.4 790-22.6 945-27.0 857-24.5 646-18.5 535-15.7 361-10.3 192-7.7 5-1.0 30-3.0 8-1.0 7100 7100 HOME: 10-8 Min-Avg. 1,079-32.7 983-28.9 419-21.0 730-21.5 632-18.6 537-15.8 526-18.8 517-17.2	FG-FGA 167-383 157-259 83-209 19-35 91-191 82-206 82-194 92-193 42-99 39-84 19-55 1-1 3-11 0-3 877-1923 749-1965 AWAY FG-FGA 155-365 138-270 60-130 67-137 73-179 70-153 52-128	Pct. 436 .606 .397 .543 .476 .398 .423 .477 .424 .464 .345 1.000 .273 .000 .456 .381 /:4-7 Pct425 .511 .462 .489 .408 .511 .327 .406	3P-A 67-166 0-0 34-96 0-0 11-33 32-93 49-130 5-19 6-27 0-0 11-40 1-1 0-3 0-3 216-611 221-715 NEUTRAL: 4-1 3P-A 63-164 25-80 0-0 32-61 9-41 0-2 23-83 32-90	.404 .000 .354 .000 .333 .344 .222 .000 .000 .000 .000 .000 .000 .354 .309 .525 .220 .000 .525 .220 .000	88-104 64-116 48-62 20-33 76-101 51-72 32-40 50-74 17-31 20-27 4-6 2-2 1-1 0-0 473-669 482-674 FT-FTA 116-142 119-146 37-57 54-66 49-70 44-63 26-41 20-21	.846 .552 .774 .606 .752 .708 .800 .676 .548 .741 .667 1.000 1.000 .000 .707 .715 Pct. .817 .815 .649 .818 .700 .698	33-99 107-176 11-36 11-20 56-97 16-100 21-69 55-95 5-48 31-50 10-15 0-0 2-5 0-1 46-58 404-869 430-738 Off-Def 22-125 74-127 42-70 9-53 23-57 42-59 6-40 6-23	132-3.8 283-8.1 47-2.0 31-4.4 153-4.4 116-3.3 90-2.6 150-4.3 53-1.6 81-2.3 25-1.0 0-0.0 7-0.7 1-0.1 104 1273-36.4 1168-33.4 Tot-Avg. 147-4.5 201-5.9 112-5.6 62-1.8 80-2.4 101-3.0 46-1.6 29-1.0	69-1 68 47-2 11 111-6 69 71-2 94-2 47 47 47 12 2 5 0 3 653-13 643 PF-DQ 81-1 103-5 56-2 48-0 34-0 79-1 48-2 24-0	68 16 30 5 18 152 43 14 61 8 12 0 0 0 427 370 AT 82 27 16 80 38 10 5 10 10 10 10 10 10 10 10 10 10 10 10 10	72 73 30 9 51 89 57 69 61 39 6 4 1 1 565 531 TO 91 54 45 57 48 30 40 13	13 82 2 4 14 12 18 44 1 20 0 0 1 0 213 114 15 38 12 5 10 43 0 3	39 26 31 5 20 42 46 19 21 10 6 0 0 265 269 ST 33 33 23 19 22 14 23 16	489-14.0 378-10.8 248-10.3 58-8.3 269-7.7 247-7.1 245-7.0 239-6.8 107-3.1 98-2.8 53-2.1 5-1.0 7-0.7 0-0.0 2443-69.8 2201-62.9 PtsAvg 489-14.8 420-12.4 157-7.9 220-6.5 204-6.0 184-5.4 149-5.3 156-5.2
RECORD: 2 Player Snaer James Miller Shannon White Loucks Dulkys Gibson Peterson Kreft Whisnant Portuondo Space Moreau Team FSU Opponents 2012- RECORD: 1 Player Snaer White Shannon Bookert Thomas Turpin Miller Whisnant Brandon	25-10 G-GS 35-34 35-35 24-0 7-0 35-12 35-35 35-35 35-35 35-35 35-30 5-0 10-0 8-0 35 35 35 35 35 35 35 35 35 35	Min-Avg. 1,065-30.4 979-28.0 565-23.5 122-17.4 790-22.6 945-27.0 857-24.5 646-18.5 535-15.7 361-10.3 192-7.7 5-1.0 30-3.0 8-1.0 7100 7100 HOME: 10-8 Min-Avg. 1,079-32.7 983-28.9 419-21.0 730-21.5 632-18.6 537-15.8 526-18.8 517-17.2 652-19.8	FG-FGA 167-383 157-259 83-209 19-35 91-191 82-206 82-194 92-193 42-99 39-84 19-55 1-1 3-11 0-3 877-1923 749-1965 AWAY FG-FGA 155-365 138-270 60-130 67-137 73-179 70-137 50-153 52-128 49-116	Pct. 436 .606 .397 .543 .476 .398 .423 .477 .424 .464 .345 1.000 .273 .000 .456 .381 /:4-7 Pct425 .511 .462 .489 .408 .511 .327 .406 .422	3P-A 67-166 0-0 34-96 0-0 11-33 32-93 49-130 5-19 6-27 0-0 11-40 1-1 0-3 0-3 216-611 221-715 NEUTRAL: 4-1 3P-A 63-164 25-80 0-0 32-61 9-41 0-2 23-83 32-90 9-31	.404 .000 .354 .000 .333 .344 .377 .263 .222 .000 .000 .000 .000 .354 .309 Pct. .384 .313 .000 .525 .220 .000 .277 .356 .290	88-104 64-116 48-62 20-33 76-101 51-72 32-40 50-74 17-31 20-27 4-6 2-2 1-1 0-0 473-669 482-674 FT-FTA 116-142 119-146 37-57 54-66 49-70 44-63 26-41 20-21 22-45	.846 .552 .774 .606 .752 .708 .800 .676 .548 .741 .667 1.000 1.000 .000 .707 .715 Pct. .817 .815 .649 .818 .700 .698 .698 .698	33-99 107-176 11-36 11-20 56-97 16-100 21-69 55-95 5-48 31-50 10-15 0-0 2-5 0-1 46-58 404-869 430-738 Off-Def 22-125 74-127 42-70 9-53 23-57 42-59 6-40 6-23 12-47	132-3.8 283-8.1 47-2.0 31-4.4 153-4.4 1163-3 90-2.6 150-4.3 53-1.6 81-2.3 25-1.0 0-0.0 7-0.7 1-0.1 104 1273-36.4 1168-33.4 Tot-Avg. 147-4.5 201-5.9 112-5.6 62-1.8 80-2.4 101-3.0 46-1.6 29-1.0 59-1.8	69-1 68 47-2 11 111-6 69 71-2 94-2 47 47 12 2 5 0 3 653-13 643 PF-DQ 81-1 103-5 56-2 48-0 34-0 79-1 48-2 24-0 48-2	68 16 30 5 18 152 43 14 61 8 12 0 0 0 427 370 AT 82 27 16 80 38 10 5 5 18 12 10 10 10 10 10 10 10 10 10 10 10 10 10	72 73 30 9 51 89 57 69 61 39 6 4 1 1 565 531 TO 91 54 45 57 48 30 40 11 51 51 51 51 51 51 51 51 51 51 51 51	13 82 2 4 14 12 18 44 1 22 0 0 1 0 213 114 15 38 8 12 5 10 43 0 0 3 8	39 26 31 5 20 42 46 19 21 10 6 0 0 265 269 ST 33 33 23 19 22 14 23 16 11	489-14.0 378-10.8 248-10.3 58-8.3 269-7.7 247-7.1 245-7.0 239-6.8 107-3.1 98-2.8 53-2.1 5-1.0 7-0.7 0-0.0 2443-69.8 2201-62.9 PtsAvg 489-14.8 420-12.4 157-7.9 220-6.5 204-6.0 184-5.4 149-5.3 156-5.2 129-3.9
RECORD: 2 Player Snaer James Miller Shannon White Loucks Dulkys Gibson Peterson Kreft Whisnant Portuondo Space Moreau Team FSU Opponents 2012- RECORD: 1 Player Snaer White Shannon Bookert Thomas Turpin Miller Whisnant Brandon Bojanovsky	25-10 G-GS 35-34 35-35 24-0 7-0 35-12 35-35 35-23 35-35 34-1 35-0 25-0 10-0 8-0 35 35 35 35 34-1 34-1 34-1 34-1 34-1 34-1 34-1 34-1 34-1 34-1 34-1 34-1 34-1 34-1 34-1 34-1 34-1 34-1 35-	Min-Avg. 1,065-30.4 979-28.0 565-23.5 122-17.4 790-22.6 945-27.0 857-24.5 646-18.5 535-15.7 361-10.3 192-7.7 5-1.0 30-3.0 8-1.0 7100 7100 HOME: 10-8 Min-Avg. 1,079-32.7 983-28.9 419-21.0 730-21.5 632-18.6 537-15.8 526-18.8 517-17.2 652-19.8 365-11.1	FG-FGA 167-383 157-259 83-209 19-35 91-191 82-206 82-194 92-193 42-99 39-84 19-55 1-1 3-11 0-3 877-1923 749-1965 AWAY FG-FGA 155-365 138-270 60-130 67-137 73-179 70-137 50-153 52-128 49-116 35-64	Pct. 436 .606 .606 .397 .543 .476 .398 .423 .477 .424 .464 .345 1.000 .273 .000 .456 .381 /: 4-7 Pct. 425 .511 .462 .489 .408 .511 .327 .408 .422 .547	3P-A 67-166 0-0 34-96 0-0 11-33 32-93 49-130 5-19 6-27 0-0 11-40 1-1 0-3 0-3 216-611 221-715 NEUTRAL: 4-1 3P-A 63-164 25-80 0-0 32-61 9-41 0-2 23-83 32-90 9-31 0-0	.404 .000 .354 .000 .333 .344 .377 .263 .222 .000 .000 .000 .000 .354 .309 Pct. .384 .313 .000 .525 .220 .000 .277 .356	88-104 64-116 48-62 20-33 76-101 51-72 32-40 50-74 17-31 20-27 4-6 2-2 1-1 0-0 473-669 482-674 FT-FTA 116-142 119-146 37-57 54-66 49-70 44-63 26-41 20-21 22-45 25-33	.846 .552 .774 .606 .752 .708 .800 .676 .548 .741 .667 1.000 1.000 .000 .707 .715 Pct. .817 .815 .649 .818 .700 .698 .634 .952 .489 .758	33-99 107-176 11-36 11-20 56-97 16-100 21-69 55-95 5-48 31-50 10-15 0-0 2-5 0-1 46-58 404-869 430-738 Off-Def 22-125 74-127 42-70 9-53 23-57 42-59 6-40 6-23 12-47 28-35	132-3.8 283-8.1 47-2.0 31-4.4 153-4.4 116-3.3 90-2.6 150-4.3 53-1.6 81-2.3 25-1.0 0-0.0 7-0.7 1-0.1 104 1273-36.4 1168-33.4 Tot-Avg. 147-4.5 201-5.9 112-5.6 62-1.8 80-2.4 101-3.0 46-1.6 29-1.0 59-1.8 63-1.9	69-1 68 47-2 11 111-6 69 71-2 94-2 47 47 12 2 5 0 3 653-13 643 PF-DQ 81-1 103-5 56-2 48-0 34-0 79-1 48-2 24-0 48-2 37-0	68 16 30 5 18 152 43 14 61 8 12 0 0 0 427 370 AT 82 27 16 80 38 10 52 18 18 19 19 19 19 19 19 19 19 19 19 19 19 19	72 73 30 9 51 89 61 39 6 4 1 1 565 531 TO 91 54 45 57 48 30 40 13 62 21	13 82 2 4 14 12 18 44 4 1 22 0 0 0 1 0 2 13 114 15 38 12 5 10 43 0 43 0 43 0 10 10 11 10 10 10 10 10 10 10 10 10 1	39 26 31 5 20 42 46 19 21 10 6 0 0 0 265 269 ST 33 33 23 19 22 14 23 16 11 8	489-14.0 378-10.8 248-10.3 58-8.3 269-7.7 247-7.1 245-7.0 239-6.8 107-3.1 98-2.8 53-2.1 5-1.0 7-0.7 0-0.0 2443-69.8 2201-62.9 PtsAvg 489-14.8 420-12.4 157-7.9 220-6.5 204-6.0 184-5.4 149-5.3 156-5.2 129-3.9 95-2.9
RECORD: 2 Player Snaer James Miller Shannon White Loucks Dulkys Gibson Peterson Kreft Whisnant Portuondo Space Moreau Team FSU Opponents 2012- RECORD: 1 Player Snaer White Shannon Bookert Thomas Turpin Miller Whisnant Brandon Bojanovsky Gilchrist	25-10 G-GS 35-34 24-0 7-0 35-12 35-35 35-23 35-35 35-35 35-3 35-0 25-0 10-0 8-0 35 13 18-16 G-GS 33-33 34-34 20-0 34-11 34-12 34-25 28-5 30-19 33-22 33-0 25-0 25-0	Min-Avg. 1,065-30.4 979-28.0 565-23.5 122-17.4 790-22.6 945-27.0 857-24.5 646-18.5 535-15.7 361-10.3 192-7.7 5-1.0 30-3.0 8-1.0 7100 7100 HOME: 10-8 Min-Avg. 1,079-32.7 983-28.9 419-21.0 730-21.5 632-18.6 537-15.8 526-18.8 517-17.2 652-19.8 365-11.1 209-8.4	FG-FGA 167-383 157-259 83-209 19-35 91-191 82-206 82-194 92-193 42-99 39-84 19-55 1-1 0-3 877-1923 749-1965 AWAY FG-FGA 155-365 138-270 60-130 67-137 73-179 70-137 50-153 52-128 49-116 35-64 21-49	Pct. 436 .606 .606 .397 .543 .476 .398 .423 .477 .424 .464 .345 1.000 .273 .000 .456 .381 .511 .462 .489 .408 .511 .327 .406 .425 .547 .429	3P-A 67-166 0-0 34-96 0-0 11-33 32-93 49-130 5-19 6-27 0-0 11-40 1-1 0-3 0-3 216-611 221-715 NEUTRAL: 4-1 3P-A 63-164 25-80 0-0 32-61 9-41 0-2 23-83 32-90 9-31 0-0 1-8	.404 .000 .354 .000 .333 .344 .377 .263 .222 .000 .000 .000 .000 .000 .354 .309 Pct. .384 .313 .000 .525 .220 .000 .277 .356 .290 .277 .356 .290 .277 .277 .277 .277 .277 .277 .277 .27	88-104 64-116 48-62 20-33 76-101 51-72 32-40 50-74 17-31 20-27 4-6 2-2 1-1 0-0 473-669 482-674 FT-FTA 116-142 119-146 37-57 54-66 49-70 44-63 26-41 20-21 22-45 25-33 4-13	.846 .552 .774 .606 .752 .708 .800 .676 .548 .741 .667 1.000 1.000 .707 .715 Pct. .817 .815 .649 .818 .700 .698 .634 .952 .489 .758 .308	33-99 107-176 11-36 11-20 56-97 16-100 21-69 55-95 5-48 31-50 10-15 0-0 2-5 0-1 46-58 404-869 430-738 Off-Def 22-125 74-127 42-70 9-53 23-57 42-59 6-40 6-23 12-47 28-35 6-23	132-3.8 283-8.1 47-2.0 31-4.4 153-4.4 116-3.3 90-2.6 150-4.3 53-1.6 81-2.3 25-1.0 0-0.0 7-0.7 1-0.1 104 1273-36.4 1168-33.4 Tot-Avg. 147-4.5 201-5.9 112-5.6 62-1.8 80-2.4 101-3.0 46-1.6 29-1.0 59-1.8 63-1.9 29-1.2	69-1 68 47-2 11 111-6 69 71-2 94-2 47 47 12 2 5 0 3 653-13 643 PF-DQ 81-1 103-5 56-2 48-0 34-0 79-1 48-2 24-0 48-2 24-0 48-2 24-0 17-0	68 16 30 5 18 152 43 14 61 8 12 0 0 0 427 370 AT 82 27 16 80 38 10 52 18 47 9 2	72 73 30 9 51 89 61 39 6 4 1 1 565 531 TO 91 54 45 57 48 30 40 13 62 21 18	13 82 2 4 14 12 18 44 1 22 0 0 0 1 0 213 114 15 38 12 5 10 43 0 3 8 8 12 5 10 6 10 10 10 10 10 10 10 10 10 10 10 10 10	39 26 31 5 20 42 46 19 21 10 6 0 0 265 269 ST 33 33 23 19 22 14 23 16 11 8 4	489-14.0 378-10.8 248-10.3 58-8.3 269-7.7 247-7.1 245-7.0 239-6.8 107-3.1 98-2.8 53-2.1 5-1.0 7-0.7 0-0.0 2443-69.8 2201-62.9 PtsAvg 489-14.8 420-12.4 157-7.9 220-6.5 204-6.0 184-5.4 149-5.3 156-5.2 129-3.9 95-2.9 47-1.9
RECORD: 2 Player Snaer James Miller Shannon White Loucks Dulkys Gibson Peterson Kreft Whisnant Portuondo Space Moreau Team FSU Opponents 2012- RECORD: 1 Player Snaer White Shannon Bookert Thomas Turpin Miller Whisnant Brandon Bojanovsky Gilchrist Moreau	25-10 G-GS 35-34 24-0 7-0 35-12 35-35 35-35 35-35 35-35 35-0 25-0 10-0 8-0 35 35 35 35 35 35 35 35 35 35	Min-Avg. 1,065-30.4 979-28.0 565-23.5 122-17.4 790-22.6 945-27.0 857-24.5 646-18.5 535-15.7 361-10.3 192-7.7 5-1.0 30-3.0 8-1.0 7100 7100 HOME: 10-8 Min-Avg. 1,079-32.7 983-28.9 419-21.0 730-21.5 632-18.6 537-15.8 517-17.2 652-19.8 365-11.1 209-8.4 7-1.2	FG-FGA 167-383 157-259 83-209 19-35 91-191 82-206 82-194 92-193 42-99 39-84 19-55 1-1 3-11 0-3 877-1923 749-1965 AWAY FG-FGA 155-365 138-270 60-130 67-137 73-179 70-137 50-153 52-128 49-116 35-64 21-49 2-5	Pct. 436 .606 .397 .543 .477 .543 .477 .424 .464 .345 1.000 .273 .000 .456 .381 6:4-7 Pct425 .511 .462 .489 .408 .511 .327 .406 .422 .547 .429 .400	3P-A 67-166 0-0 34-96 0-0 11-33 32-93 49-130 5-19 6-27 0-0 11-40 1-1 0-3 0-3 216-611 221-715 NEUTRAL: 4-1 3P-A 63-164 25-80 0-0 32-61 9-41 0-2 23-83 32-90 9-31 0-0 1-8 2-3	.404 .000 .354 .000 .333 .344 .222 .000 .000 .000 .000 .000 .000 .354 .309 Pct. .384 .313 .000 .525 .220 .000 .525 .220 .000 .277 .356 .290 .000 .277 .275 .220 .000 .000 .525 .220 .000 .525 .220 .000 .525 .220 .000 .00	88-104 64-116 48-62 20-33 76-101 51-72 32-40 50-74 17-31 20-27 4-6 2-2 1-1 0-0 473-669 482-674 FT-FTA 116-142 119-146 37-57 54-66 49-70 44-63 26-41 20-21 22-45 25-33 4-13 2-2	.846 .552 .774 .606 .752 .708 .800 .676 .548 .741 .667 1.000 1.000 .000 .707 .715 Pct. .817 .815 .649 .818 .700 .698 .634 .952 .489 .758 .308 1.000	33-99 107-176 11-36 11-20 56-97 16-100 21-69 55-95 5-48 31-50 10-15 0-0 2-5 0-1 46-58 404-869 430-738 Off-Def 22-125 74-127 42-70 9-53 23-57 42-59 6-40 6-23 12-47 28-35 6-23 0-0	132-3.8 283-8.1 47-2.0 31-4.4 153-4.4 116-3.3 90-2.6 150-4.3 53-1.6 81-2.3 25-1.0 0-0.0 7-0.7 1-0.1 104 1273-36.4 1168-33.4 Tot-Avg. 147-4.5 201-5.9 112-5.6 62-1.8 80-2.4 101-3.0 46-1.6 29-1.0 59-1.8 63-1.9 29-1.2 0-0.0	69-1 68 47-2 11 111-6 69 71-2 94-2 47 47 47 12 2 5 0 3 653-13 643 PF-DQ 81-1 103-5 56-2 48-0 34-0 79-1 48-2 24-0 48-2 37-0 17-0 0-0	68 16 30 5 18 152 43 14 61 8 12 0 0 0 427 370 AT 82 27 16 80 38 10 5 5 11 12 10 10 10 10 10 10 10 10 10 10 10 10 10	72 73 30 9 51 89 61 39 6 4 1 1 565 531 TO 91 54 45 57 48 30 40 13 62 21 18	13 82 2 4 14 12 18 44 1 20 0 0 1 0 1 0 213 114 15 38 12 5 10 43 0 3 8 25 6 6 0 0	39 26 31 5 20 42 46 19 21 10 6 0 0 265 269 ST 33 33 23 19 22 14 23 16 11 8 4 0	489-14.0 378-10.8 248-10.3 58-8.3 269-7.7 247-7.1 245-7.0 239-6.8 107-3.1 98-2.8 53-2.1 5-1.0 7-0.7 0-0.0 2443-69.8 2201-62.9 PtsAvg 489-14.8 420-12.4 157-7.9 220-6.5 204-6.0 184-5.4 149-5.3 156-5.2 129-3.9 95-2.9 47-1.9 8-1.3
RECORD: 2 Player Snaer James Miller Shannon White Loucks Dulkys Gibson Peterson Kreft Whisnant Portuondo Space Moreau Team FSU Opponents 2012- RECORD: 1 Player Snaer White Shannon Bookert Thomas Turpin Miller Whisnant Brandon Bojanovsky Gilchrist Moreau Ojo	25-10 G-GS 35-34 35-35 24-0 7-0 35-12 35-35 35-35 35-35 35-31 35-0 25-0 10-0 8-0 35 35 35 35 31 35 35 35 35 35 35 30 30 30 30 30 30 30 30 30 30	Min-Avg. 1,065-30.4 979-28.0 565-23.5 122-17.4 790-22.6 945-27.0 857-24.5 646-18.5 535-15.7 361-10.3 192-7.7 5-1.0 30-3.0 8-1.0 7100 7100 HOME: 10-8 Min-Avg. 1,079-32.7 983-28.9 419-21.0 730-21.5 632-18.6 537-15.8 526-18.8 517-17.2 652-19.8 365-11.1 209-8.4 7-1.2 136-5.0	FG-FGA 167-383 157-259 83-209 19-35 91-191 82-206 82-194 92-193 42-99 39-84 19-55 1-1 3-11 0-3 877-1923 749-1965 AWAY FG-FGA 155-365 138-270 60-130 67-137 73-179 70-137 50-153 52-128 49-116 35-64 21-49 2-5 7-24	Pct. 436 .606 .397 .543 .476 .398 .423 .477 .424 .464 .345 1.000 .273 .000 .456 .381 4:4-7 Pct425 .511 .462 .489 .408 .511 .327 .406 .422 .547 .429 .400 .292	3P-A 67-166 0-0 34-96 0-0 11-33 32-93 49-130 5-19 6-27 0-0 11-40 1-1 0-3 0-3 216-611 221-715 NEUTRAL: 4-1 3P-A 63-164 25-80 0-0 32-61 9-41 0-2 23-83 32-90 9-31 0-0 1-8 2-3 0-0	.404 .000 .354 .000 .333 .344 .377 .263 .222 .000 .000 .000 .000 .000 .354 .309 Pct. .384 .313 .000 .525 .220 .000 .277 .356 .290 .000 .277 .256 .290 .000 .275 .220 .000 .275 .220 .000 .000 .275 .275 .275 .275 .275 .275 .275 .275	88-104 64-116 48-62 20-33 76-101 51-72 32-40 50-74 17-31 20-27 4-6 2-2 1-1 0-0 473-669 482-674 FT-FTA 116-142 119-146 37-57 54-66 49-70 44-63 26-41 20-21 22-45 25-33 4-13 2-2 4-11	.846 .552 .774 .606 .752 .708 .800 .676 .548 .741 .667 1.000 1.000 .000 .707 .715 Pct. .817 .815 .649 .818 .700 .698 .694 .952 .489 .758 .308 .308 .308 .308 .308 .308 .308 .30	33-99 107-176 11-36 11-20 56-97 16-100 21-69 55-95 5-48 31-50 10-15 0-0 2-5 0-1 46-58 404-869 430-738 Off-Def 22-125 74-127 42-70 9-53 23-57 42-59 6-40 6-23 12-47 28-35 6-23 0-0 7-20	132-3.8 283-8.1 47-2.0 31-4.4 153-4.4 1163-3.3 90-2.6 150-4.3 53-1.6 81-2.3 25-1.0 0-0.0 7-0.7 1-0.1 104 1273-36.4 1168-33.4 Tot-Avg. 147-4.5 201-5.9 112-5.6 62-1.8 80-2.4 101-3.0 46-1.6 29-1.0 59-1.8 63-1.9 29-1.2 0-0.0 27-1.0	69-1 68 47-2 11 111-6 69 71-2 94-2 47 47 12 2 5 0 3 653-13 643 PF-DQ 81-1 103-5 56-2 48-0 34-0 79-1 48-2 24-0 48-2 37-0 17-0 0-0 24-0	68 16 30 5 18 152 43 14 61 8 12 0 0 0 427 370 AT 82 27 16 80 38 10 5 12 16 16 16 16 16 17 16 17 16 17 16 17 16 17 16 17 17 17 18 18 18 18 18 18 18 18 18 18 18 18 18	72 73 30 9 51 89 61 39 6 4 1 1 565 531 TO 91 54 45 57 48 30 40 13 62 21 18 9	13 82 2 4 14 12 18 44 1 22 0 0 1 0 1 0 2 13 114 15 38 12 5 10 43 0 3 8 25 6 6 7	39 26 31 5 20 42 46 19 21 10 6 0 0 265 269 ST 33 33 23 19 22 14 23 16 11 8 4 0 0 3	489-14.0 378-10.8 248-10.3 58-8.3 269-7.7 247-7.1 245-7.0 239-6.8 107-3.1 98-2.8 53-2.1 5-1.0 7-0.7 0-0.0 2443-69.8 2201-62.9 PtsAvg 489-14.8 420-12.4 157-7.9 220-6.5 204-6.0 184-5.4 149-5.3 156-5.2 129-3.9 95-2.9 47-1.9 8-1.3 18-0.7
RECORD: 2 Player Snaer James Miller Shannon White Loucks Dulkys Gibson Peterson Kreft Whisnant Portuondo Space Moreau Team FSU Opponents 2012- RECORD: 1 Player Snaer White Shannon Bookert Thomas Turpin Miller Whisnant Brandon Bojanovsky Gilchrist Moreau Ojo Portuondo	25-10 G-GS 35-34 24-0 7-0 35-12 35-35 35-35 35-35 35-35 35-0 25-0 10-0 8-0 35 35 35 35 35 35 35 35 35 35	Min-Avg. 1,065-30.4 979-28.0 565-23.5 122-17.4 790-22.6 945-27.0 857-24.5 646-18.5 535-15.7 361-10.3 192-7.7 5-1.0 30-3.0 8-1.0 7100 7100 HOME: 10-8 Min-Avg. 1,079-32.7 983-28.9 419-21.0 730-21.5 632-18.6 537-15.8 517-17.2 652-19.8 365-11.1 209-8.4 7-1.2	FG-FGA 167-383 157-259 83-209 19-35 91-191 82-206 82-194 92-193 42-99 39-84 19-55 1-1 3-11 0-3 877-1923 749-1965 AWAY FG-FGA 155-365 138-270 60-130 67-137 73-179 70-137 50-153 52-128 49-116 35-64 21-49 2-5	Pct. 436 .606 .397 .543 .477 .543 .477 .424 .464 .345 1.000 .273 .000 .456 .381 6:4-7 Pct425 .511 .462 .489 .408 .511 .327 .406 .422 .547 .429 .400	3P-A 67-166 0-0 34-96 0-0 11-33 32-93 49-130 5-19 6-27 0-0 11-40 1-1 0-3 0-3 216-611 221-715 NEUTRAL: 4-1 3P-A 63-164 25-80 0-0 32-61 9-41 0-2 23-83 32-90 9-31 0-0 1-8 2-3	.404 .000 .354 .000 .333 .344 .222 .000 .000 .000 .000 .000 .000 .354 .309 Pct. .384 .313 .000 .525 .220 .000 .525 .220 .000 .277 .356 .290 .000 .277 .275 .220 .000 .000 .525 .220 .000 .525 .220 .000 .525 .220 .000 .00	88-104 64-116 48-62 20-33 76-101 51-72 32-40 50-74 17-31 20-27 4-6 2-2 1-1 0-0 473-669 482-674 FT-FTA 116-142 119-146 37-57 54-66 49-70 44-63 26-41 20-21 22-45 25-33 4-13 2-2	.846 .552 .774 .606 .752 .708 .800 .676 .548 .741 .667 1.000 1.000 .000 .707 .715 Pct. .817 .815 .649 .818 .700 .698 .634 .952 .489 .758 .308 .000 .364 .000	33-99 107-176 11-36 11-20 56-97 16-100 21-69 55-95 5-48 31-50 10-15 0-0 2-5 0-1 46-58 404-869 430-738 Off-Def 22-125 74-127 42-70 9-53 23-57 42-59 6-40 6-23 12-47 28-35 6-23 0-0 7-20 0-0	132-3.8 283-8.1 47-2.0 31-4.4 153-4.4 1163-3 90-2.6 150-4.3 53-1.6 81-2.3 25-1.0 0-0.0 7-0.7 1-0.1 104 1273-36.4 1168-33.4 Tot-Avg. 147-4.5 201-5.9 112-5.6 62-1.8 80-2.4 101-3.0 46-1.6 29-1.0 59-1.8 63-1.9 29-1.2 0-0.0 27-1.0 0-0.0	69-1 68 47-2 11 111-6 69 71-2 94-2 47 47 47 12 2 5 0 3 653-13 643 PF-DQ 81-1 103-5 56-2 48-0 34-0 79-1 48-2 24-0 48-2 37-0 0-0	68 16 30 5 18 152 43 14 61 8 12 0 0 0 427 370 AT 82 27 16 80 38 10 5 12 10 10 10 10 10 10 10 10 10 10 10 10 10	72 73 30 9 51 89 61 39 6 4 1 1 565 531 TO 91 54 45 57 48 30 40 13 62 21 18	13 82 2 4 14 12 18 44 1 20 0 0 1 0 1 0 213 114 15 38 12 5 10 43 0 3 8 25 6 6 0 0	39 26 31 5 20 42 46 19 21 10 6 0 0 265 269 ST 33 33 23 19 22 14 23 16 11 8 4 0	489-14.0 378-10.8 248-10.3 58-8.3 269-7.7 247-7.1 245-7.0 239-6.8 107-3.1 98-2.8 53-2.1 5-1.0 7-0.7 0-0.0 2443-69.8 2201-62.9 PtsAvg 489-14.8 420-12.4 157-7.9 220-6.5 204-6.0 184-5.4 149-5.3 156-5.2 129-3.9 95-2.9 47-1.9 8-1.3
RECORD: 2 Player Snaer James Miller Shannon White Loucks Dulkys Gibson Peterson Kreft Whisnant Portuondo Space Moreau Team FSU Opponents 2012- RECORD: 1 Player Snaer White Shannon Bookert Thomas Turpin Miller Whisnant Brandon Bojanovsky Gilchrist Moreau Ojo Portuondo Team	25-10 G-GS 35-34 24-0 7-0 35-12 35-35 35-35 35-35 35-35 35-36 25-0 10-0 8-0 35 13 18-16 G-GS 33-33 34-34 20-0 34-11 34-12 34-25 28-5 30-19 33-22 33-0 25-0 6-0 27-9 6-0	Min-Avg. 1,065-30.4 979-28.0 565-23.5 122-17.4 790-22.6 945-27.0 857-24.5 646-18.5 535-15.7 361-10.3 192-7.7 5-1.0 30-3.0 8-1.0 7100 7100 HOME: 10-8 Min-Avg. 1,079-32.7 983-28.9 419-21.0 730-21.5 632-18.6 537-15.8 526-18.8 517-17.2 652-19.8 365-11.1 209-8.4 7-1.2 136-5.0 7-1.2	FG-FGA 167-383 157-259 83-209 19-35 91-191 82-206 82-194 92-193 42-99 39-84 19-55 1-1 3-11 0-3 877-1923 749-1965 AWAY FG-FGA 155-365 138-270 60-130 67-137 73-179 70-137 50-153 52-128 49-116 35-64 21-49 2-5 7-24 1-1	Pct. 436 .606 .606 .397 .543 .476 .398 .423 .477 .424 .464 .345 1.000 .273 .000 .456 .381 .511 .462 .489 .408 .511 .327 .406 .425 .547 .406 .422 .549 .400 .292 1.000	3P-A 67-166 0-0 34-96 0-0 11-33 32-93 49-130 5-19 6-27 0-0 11-40 1-1 0-3 0-3 216-611 221-715 NEUTRAL: 4-1 3P-A 63-164 25-80 0-0 32-61 9-41 0-2 23-83 32-90 9-31 0-0 1-8 2-3 0-0 0-0	.404 .000 .354 .000 .333 .344 .377 .263 .222 .000 .000 .000 .000 .354 .309 Pct. .384 .313 .000 .525 .220 .000 .277 .356 .290 .000 .277 .356 .290 .000 .277 .356 .290 .000 .000 .000 .000 .000 .000 .000	88-104 64-116 48-62 20-33 76-101 51-72 32-40 50-74 17-31 20-27 4-6 2-2 1-1 0-0 473-669 482-674 FT-FTA 116-142 119-146 37-57 54-66 49-70 44-63 26-41 20-21 22-45 25-33 4-13 2-2 4-11 0-0	.846 .552 .774 .606 .752 .708 .800 .676 .548 .741 .667 1.000 1.000 .000 .707 .715 .815 .649 .818 .700 .698 .634 .952 .489 .758 .308 1.000 .364 .000 .45-51	33-99 107-176 11-36 11-20 56-97 16-100 21-69 55-95 5-48 31-50 10-15 0-0 2-5 0-1 46-58 404-869 430-738 Off-Def 22-125 74-127 42-70 9-53 23-57 42-59 6-40 6-23 12-47 28-35 6-23 0-0 7-20 0-0 96	132-3.8 283-8.1 47-2.0 31-4.4 153-4.4 115-3.3 90-2.6 150-4.3 53-1.6 81-2.3 25-1.0 0-0.0 7-0.7 1-0.1 104 1273-36.4 1168-33.4 Tot-Avg. 147-4.5 201-5.9 112-5.6 62-1.8 80-2.4 101-3.0 46-1.6 29-1.0 59-1.8 63-1.9 29-1.2 0-0.0 27-1.0 0-0.0	69-1 68 47-2 11 111-6 69 71-2 94-2 47 47 12 2 5 0 3 653-13 643 PF-DQ 81-1 103-5 56-2 48-0 34-0 79-1 48-2 24-0 48-2 37-0 17-0 0-0 24-0 1-0	68 16 30 5 18 152 43 14 61 8 12 0 0 0 427 370 AT 82 27 16 80 38 10 52 18 47 9 2 0 0 3 1 1 1 1 1 1 1 1 1 1 1 1 1 1 1 1 1	72 73 30 9 51 89 61 39 6 4 1 1 565 531 TO 91 54 45 57 48 30 40 13 62 21 18 0 9 3	13 82 2 4 14 12 18 44 1 20 0 0 1 0 213 114 15 38 12 5 10 43 0 3 8 8 25 6 0 7 0	39 26 31 5 20 42 46 19 21 10 6 0 0 265 269 ST 33 33 23 19 22 14 23 16 11 8 4 0 3 1 1	489-14.0 378-10.8 248-10.3 58-8.3 269-7.7 247-7.1 245-7.0 239-6.8 107-3.1 98-2.8 53-2.1 5-1.0 7-0.7 0-0.0 2443-69.8 2201-62.9 PtsAvg 489-14.8 420-12.4 157-7.9 220-6.5 204-6.0 184-5.4 149-5.3 156-5.2 129-3.9 95-2.9 47-1.9 8-1.3 18-0.7 2-0.3
RECORD: 2 Player Snaer James Miller Shannon White Loucks Dulkys Gibson Peterson Kreft Whisnant Portuondo Space Moreau Team FSU Opponents 2012- RECORD: 1 Player Snaer White Shannon Bookert Thomas Turpin Miller Whisnant Brandon Bojanovsky Gilchrist Moreau Ojo Portuondo	25-10 G-GS 35-34 24-0 7-0 35-12 35-35 35-35 35-35 35-35 35-30 25-0 10-0 8-0 35 35 35 35 35-31 35-32 35-35 34-31 35-0 25-0 10-0 8-0 35 35 35 35 35 35 35 35 35 35	Min-Avg. 1,065-30.4 979-28.0 565-23.5 122-17.4 790-22.6 945-27.0 857-24.5 646-18.5 535-15.7 361-10.3 192-7.7 5-1.0 30-3.0 8-1.0 7100 7100 HOME: 10-8 Min-Avg. 1,079-32.7 983-28.9 419-21.0 730-21.5 632-18.6 537-15.8 526-18.8 517-17.2 652-19.8 365-11.1 209-8.4 7-1.2 136-5.0	FG-FGA 167-383 157-259 83-209 19-35 91-191 82-206 82-194 92-193 42-99 39-84 19-55 1-1 3-11 0-3 877-1923 749-1965 AWAY FG-FGA 155-365 138-270 60-130 67-137 73-179 70-137 50-153 52-128 49-116 35-64 21-49 2-5 7-24	Pct. 436 .606 .397 .543 .476 .398 .423 .477 .424 .464 .345 1.000 .273 .000 .456 .381 4:4-7 Pct425 .511 .462 .489 .408 .511 .327 .406 .422 .547 .429 .400 .292	3P-A 67-166 0-0 34-96 0-0 11-33 32-93 49-130 5-19 6-27 0-0 11-40 1-1 0-3 0-3 216-611 221-715 NEUTRAL: 4-1 3P-A 63-164 25-80 0-0 32-61 9-41 0-2 23-83 32-90 9-31 0-0 1-8 2-3 0-0	.404 .000 .354 .000 .333 .344 .377 .263 .222 .000 .000 .000 .000 .000 .354 .309 Pct. .384 .313 .000 .525 .220 .000 .277 .356 .290 .000 .277 .256 .290 .000 .275 .220 .000 .275 .220 .000 .275 .220 .000 .000 .000 .275 .275 .275 .275 .275 .275 .275 .275	88-104 64-116 48-62 20-33 76-101 51-72 32-40 50-74 17-31 20-27 4-6 2-2 1-1 0-0 473-669 482-674 FT-FTA 116-142 119-146 37-57 54-66 49-70 44-63 26-41 20-21 22-45 25-33 4-13 2-2 4-11	.846 .552 .774 .606 .752 .708 .800 .676 .548 .741 .667 1.000 1.000 .000 .707 .715 Pct. .817 .815 .649 .818 .700 .698 .634 .952 .489 .758 .308 .000 .364 .000	33-99 107-176 11-36 11-20 56-97 16-100 21-69 55-95 5-48 31-50 10-15 0-0 2-5 0-1 46-58 404-869 430-738 Off-Def 22-125 74-127 42-70 9-53 23-57 42-59 6-40 6-23 12-47 28-35 6-23 0-0 7-20 0-0	132-3.8 283-8.1 47-2.0 31-4.4 153-4.4 1163-3 90-2.6 150-4.3 53-1.6 81-2.3 25-1.0 0-0.0 7-0.7 1-0.1 104 1273-36.4 1168-33.4 Tot-Avg. 147-4.5 201-5.9 112-5.6 62-1.8 80-2.4 101-3.0 46-1.6 29-1.0 59-1.8 63-1.9 29-1.2 0-0.0 27-1.0 0-0.0	69-1 68 47-2 11 111-6 69 71-2 94-2 47 47 12 2 5 0 3 653-13 643 PF-DQ 81-1 103-5 56-2 48-0 34-0 79-1 48-2 24-0 48-2 37-0 17-0 0-0 24-0	68 16 30 5 18 152 43 14 61 8 12 0 0 0 427 370 AT 82 27 16 80 38 10 5 12 10 10 10 10 10 10 10 10 10 10 10 10 10	72 73 30 9 51 89 61 39 6 4 1 1 565 531 TO 91 54 45 57 48 30 40 13 62 21 18 9	13 82 2 4 14 12 18 44 1 22 0 0 1 0 1 0 2 13 114 15 38 12 5 10 43 0 3 8 25 6 6 7	39 26 31 5 20 42 46 19 21 10 6 0 0 265 269 ST 33 33 23 19 22 14 23 16 11 8 4 0 0 3	489-14.0 378-10.8 248-10.3 58-8.3 269-7.7 247-7.1 245-7.0 239-6.8 107-3.1 98-2.8 53-2.1 5-1.0 7-0.7 0-0.0 2443-69.8 2201-62.9 PtsAvg 489-14.8 420-12.4 157-7.9 220-6.5 204-6.0 184-5.4 149-5.3 156-5.2 129-3.9 95-2.9 47-1.9 8-1.3 18-0.7

YEAR-BY-YEAR STATS

2013-14															
RECORD: 22-14	HOME: 12-			NEUTRAL: 4-3											
Player G-GS	Min-Avg.	FG-FGA	Pct.	3P-A	Pct.	FT-FTA	Pct.	Off-Def	Tot-Avg.	PF-DQ	AT	TO	BL	ST	PtsAvg
Thomas 36-16	1,136-31.6	172-379	.454	39-105	.371	139-172	.808	36-116	152-4.2	88-3	65	88	11	57	522-14.5
Miller 33-7	938-28.4	146-325	.449 .514	65-163	.399 .375	96-110 134-168	.873 .798	11-72	83-2.5 243-6.8	64-1	92 34	96 68	1 40	24 27	453-13.7
White 36-35 Bookert 36-27	1,084-30.1 986-27.4	166-323 100-240	.514	24-64 44-102	.431	61-78	.782	75-168 19-96	115-3.2	108-7 67-0	102	72	2	38	490-13.6 305-8.5
Brandon 36-36	1,060-29.4	92-221	.416	9-36	.250	83-135	.615	54-121	175-4.9	65-0	54	50	1	33	286-7.7
Bojanovsky 36-21	740-20.6	77-131	.588	0-0	.000	57-84	.679	59-85	144-4.0	90-1	19	40	67	15	211-5.9
Gilchrist 36-24	474-13.2	47-104	.452	3-9	.333	10-26	.385	27-39	66-1.8	47-5	8	30	20	11	107-3.0
Ojo 36-12	428-11.9	35-64	.547	0-0	.000	20-47	.426	36-72	108-3.0	72-0	9	32	25	5	90-2.5
Smith 34-0	343-10.1	32-73	.438	4-17	.235	13-25	.520	17-33	50-1.5	39-1	2	28	24	2	81-2.4
Allen 14-0	26-1.9	3-5	.600	2-2	1.000	2-2	1.000	2-2	4-0.3	6-0	0	3	0	1	10-0.7
White 6-0	10-1.7	1-2	.500	1-2	.500	0-0	.000	0-1	1-0.2	1-0	0	1	0	0	3-0.5
Hopkins 13-0	25-1.9	2-6	.333	0-2	.000	2-8	.250	1-2 55-57	3-0.2 112	3-0	0	1	0	0	6-0.5
Team FSU 36	7,250	873-1873	.466	191-502	.380	617-855	.722	392-864	1256-34.9	650-18	385	512	191	213	2554-70.9
Opponents 36	7,250	824-2065	.399	228-694	.329	516-747	.691	482-734	1216-33.8	746-32	402	453	129	239	2392-66.4
	,														
2014-15															
RECORD: 17-16	HOME: 12-0			NEUTRAL: 2-3	_		_								
Player G-GS	Min-Avg.	FG-FGA	Pct.	3P-A	Pct.	FT-FTA	Pct.	Off-Def	Tot-Avg.	PF-DQ	AT	TO	BL	ST	PtsAvg
Rathan-Mayes, X. 32-30	1,110-34.7	165-397	.416	48-171	.281	98-142	.690	16-96	112-3.5	74-0	137	108	0	35	476-14.9
Thomas, A. 6-5 Brandon, M. 33-33	170-28.3 1,142-34.6	32-70 133-246	.457 .541	4-17 5-21	.235 .238	21-29 117-174	.724 .672	0-21 49-134	21-3.5 183-5.5	14-0 59-0	13 63	16 76	0 13	8 36	89-14.8 388-11.8
Bookert, D. 28-28	983-35.1	85-227	.374	53-135	.393	59-73	.808	13-88	101-3.6	56-1	74	69	3	27	282-10.1
Cofer, P. 33-24	737-22.3	78-171	.456	6-15	.400	67-106	.632	51-98	149-4.5	57-1	6	34	20	9	229-6.9
Smith, J. 33-9	586-17.8	75-149	.503	8-31	.258	45-60	.750	34-61	95-2.9	67-0	13	41	35	8	203-6.2
Bojanovsky, B. 33-0	540-16.4	57-99	.576	0-0	.000	54-80	.675	36-77	113-3.4	62-2	18	27	44	22	168-5.1
Turpin, K. 33-12	411-12.5	71-127	.559	0-0	.000	21-35	.600	36-40	76-2.3	89-1	3	31	23	7	163-4.9
Berwick, R. 33-3	361-10.9	26-89	.292	19-63	.302	9-17	.529	9-25	34-1.0	42-0	22	18	1	12	80-2.4
Ojo, M 33-21	292-8.8	27-51	.529	0-0	.000	17-44	.386	24-54	78-2.4	44-0	6	28	16	5	71-2.2
Saxton, M. 2-0	4-1.3	2-2	1.000	0-0	.000	0-0	.000	0-1	1-0.3	1-0	0	0 17	0	0	4-1.3
Watkins, D. 22-0 Allen, B. 24-0	198-9.0 116-4.8	7-25 5-16	.280 .313	1-8 3-9	.125 .333	14-21 2-2	.667 1.000	2-20 4-10	22-1.0 14-0.6	25-0 21-0	20 5	7	2	8 4	29-1.3 15-0.6
Team	110-4.0	3-10	.010	3-3	.000	2-2	54-56	110	14-0.0	21-0	6	,	2	2	15-0.0
FSU 33	6650	763-1,669	.457	147-470	.313	524-783	.669	328-781	1.109-33.6	612-5	380	478	157	181	2.199-66.6
Opponents 33	6650	766-1,825	.420	193-594	.325	485-692	.701	366-703	1,069-32.4	670	395	393	85	205	2,210-67.0
2016-16															
2015-16	HOME: 44	4 414/41	640	NEUTDALIE											
RECORD: 20-14	HOME: 11-4			NEUTRAL: 5-2	Dot	ET ETA	Dot	Off Def	Tot Ava	DE DO	ΛT	TO	DI	ет	Dto Ava
RECORD: 20-14 Player G-GS	Min-Avg.	FG-FGA	Pct.	3P-A	Pct.	FT-FTA 110-154	Pct.	Off-Def 46-151	Tot-Avg.	PF-DQ 73-1	AT 50	TO 74	BL 1	ST 33	PtsAvg
RECORD: 20-14 Player G-GS Bacon, D. 34-33	Min-Avg. 979-28.8	FG-FGA 197-441	Pct. .447	3P-A 32-114	.281	110-154	.714	46-151	197-5.8	73-1	50	74	1	33	536-15.8
RECORD: 20-14 Player G-GS	Min-Avg.	FG-FGA	Pct.	3P-A											
RECORD: 20-14 Player G-GS Bacon, D. 34-33 Beasley, M. 34-34	Min-Avg. 979-28.8 1,014-29.8	FG-FGA 197-441 185-393	Pct. .447 .471	3P-A 32-114 55-142	.281 .387	110-154 104-128 89-115 40-53	.714 .813	46-151 44-136	197-5.8 180-5.3	73-1 75-3	50 51	74 59	1 6 0 2	33 32 33 55	536-15.8 529-15.6
RECORD: 20-14 Player G-GS Bacon, D. 34-33 Beasley, M. 34-34 Rathan-Mayes, X. 33-32 Bookert, D. 33-2 Bojanovsky, B.34-34	Min-Avg. 979-28.8 1,014-29.8 968-29.3 868-26.3 612-18.0	FG-FGA 197-441 185-393 131-321 107-252 75-129	Pct. .447 .471 .408 .425 .581	3P-A 32-114 55-142 39-137 59-151 0-4	.281 .387 .285 .391 .000	110-154 104-128 89-115 40-53 59-85	.714 .813 .774 .755 .694	46-151 44-136 12-80 30-60 62-87	197-5.8 180-5.3 91-2.8 90-2.7 149-4.4	73-1 75-3 69-1 63-1 92-2	50 51 146 91 14	74 59 83 48 39	1 6 0 2 59	33 32 33 55 21	536-15.8 529-15.6 390-11.8 313-9.5 209-6.1
RECORD: 20-14 Player G-GS Bacon, D. 34-33 Beasley, M. 34-34 Rathan-Mayes, X3-32 Bookert, D. 33-2 Bojanovsky, B.34-34 Mann, T. 34-0	Min-Avg. 979-28.8 1,014-29.8 968-29.3 868-26.3 612-18.0 577-17.0	FG-FGA 197-441 185-393 131-321 107-252 75-129 73-125	Pct. .447 .471 .408 .425 .581 .584	3P-A 32-114 55-142 39-137 59-151 0-4 4-13	.281 .387 .285 .391 .000 .308	110-154 104-128 89-115 40-53 59-85 27-59	.714 .813 .774 .755 .694 .458	46-151 44-136 12-80 30-60 62-87 44-82	197-5.8 180-5.3 91-2.8 90-2.7 149-4.4 126-3.7	73-1 75-3 69-1 63-1 92-2 62-1	50 51 146 91 14 30	74 59 83 48 39 24	1 6 0 2 59 7	33 32 33 55 21 21	536-15.8 529-15.6 390-11.8 313-9.5 209-6.1 177-5.2
RECORD: 20-14 Player G-GS Bacon, D. 34-33 Beasley, M. 34-34 Rathan-Mayes, X. 33-32 Bookert, D. 33-2 Bojanovsky, B.34-34 Mann, T. 34-0 Smith, J. 34-0	Min-Avg. 979-28.8 1,014-29.8 968-29.3 868-26.3 612-18.0 577-17.0 489-14.4	FG-FGA 197-441 185-393 131-321 107-252 75-129 73-125 72-131	Pct447 .471 .408 .425 .581 .584 .550	3P-A 32-114 55-142 39-137 59-151 0-4 4-13 2-12	.281 .387 .285 .391 .000 .308 .167	110-154 104-128 89-115 40-53 59-85 27-59 29-41	.714 .813 .774 .755 .694 .458 .707	46-151 44-136 12-80 30-60 62-87 44-82 40-79	197-5.8 180-5.3 91-2.8 90-2.7 149-4.4 126-3.7 119-3.5	73-1 75-3 69-1 63-1 92-2 62-1 79-1	50 51 146 91 14 30 7	74 59 83 48 39 24 36	1 6 0 2 59 7 34	33 32 33 55 21 21 14	536-15.8 529-15.6 390-11.8 313-9.5 209-6.1 177-5.2 175-5.1
RECORD: 20-14 Player G-GS Bacon, D. 34-33 Beasley, M. 34-34 Rathan-Mayes, X. 33-32 Bookert, D. 33-2 Bojanovsky, B.34-34 Mann, T. 34-0 Smith, J. 34-0 Cofer, P. 11-3	Min-Avg. 979-28.8 1,014-29.8 968-29.3 868-26.3 612-18.0 577-17.0 489-14.4 132-12.0	FG-FGA 197-441 185-393 131-321 107-252 75-129 73-125 72-131 13-23	Pct447 .471 .408 .425 .581 .584 .550 .565	3P-A 32-114 55-142 39-137 59-151 0-4 4-13 2-12 0-1	.281 .387 .285 .391 .000 .308 .167	110-154 104-128 89-115 40-53 59-85 27-59 29-41 16-19	.714 .813 .774 .755 .694 .458 .707 .842	46-151 44-136 12-80 30-60 62-87 44-82 40-79 5-17	197-5.8 180-5.3 91-2.8 90-2.7 149-4.4 126-3.7 119-3.5 22-2.0	73-1 75-3 69-1 63-1 92-2 62-1 79-1 9-0	50 51 146 91 14 30 7	74 59 83 48 39 24 36 7	1 6 0 2 59 7 34 3	33 32 33 55 21 21 14 4	536-15.8 529-15.6 390-11.8 313-9.5 209-6.1 177-5.2 175-5.1 42-3.8
RECORD: 20-14 Player G-GS Bacon, D. 34-33 Beasley, M. 34-34 Rathan-Mayes, X. 33-32 Bookert, D. 33-2 Bojanovsky, B.34-34 Mann, T. 34-0 Smith, J. 34-0 Cofer, P. 11-3 Bell, B. 33-0	Min-Avg. 979-28.8 1,014-29.8 968-29.3 868-26.3 612-18.0 577-17.0 489-14.4 132-12.0 342-10.4	FG-FGA 197-441 185-393 131-321 107-252 75-129 73-125 72-131 13-23 39-99	Pct447 .471 .408 .425 .581 .584 .550 .565 .394	3P-A 32-114 55-142 39-137 59-151 0-4 4-13 2-12 0-1 23-54	.281 .387 .285 .391 .000 .308 .167 .000	110-154 104-128 89-115 40-53 59-85 27-59 29-41 16-19 25-45	.714 .813 .774 .755 .694 .458 .707 .842	46-151 44-136 12-80 30-60 62-87 44-82 40-79 5-17 8-26	197-5.8 180-5.3 91-2.8 90-2.7 149-4.4 126-3.7 119-3.5 22-2.0 34-1.0	73-1 75-3 69-1 63-1 92-2 62-1 79-1 9-0 29-0	50 51 146 91 14 30 7 2	74 59 83 48 39 24 36 7 22	1 6 0 2 59 7 34 3 0	33 32 33 55 21 21 14 4	536-15.8 529-15.6 390-11.8 313-9.5 209-6.1 177-5.2 175-5.1 42-3.8 126-3.8
RECORD: 20-14 Player G-GS Bacon, D. 34-33 Beasley, M. 34-34 Rathan-Mayes, X. 33-32 Bookert, D. 33-2 Bojanovsky, B.34-34 Mann, T. 34-0 Smith, J. 34-0 Cofer, P. 11-3 Bell, B. 33-0 Brandon, M. 33-31	Min-Avg. 979-28.8 1,014-29.8 968-29.3 868-26.3 612-18.0 577-17.0 489-14.4 132-12.0 342-10.4 655-19.8	FG-FGA 197-441 185-393 131-321 107-252 75-129 73-125 72-131 13-23 39-99 37-86	Pct447 .471 .408 .425 .581 .584 .550 .565 .394 .430	3P-A 32-114 55-142 39-137 59-151 0-4 4-13 2-12 0-1	.281 .387 .285 .391 .000 .308 .167 .000 .426 .286	110-154 104-128 89-115 40-53 59-85 27-59 29-41 16-19 25-45 30-55	.714 .813 .774 .755 .694 .458 .707 .842 .556	46-151 44-136 12-80 30-60 62-87 44-82 40-79 5-17 8-26 39-62	197-5.8 180-5.3 91-2.8 90-2.7 149-4.4 126-3.7 119-3.5 22-2.0 34-1.0 101-3.1	73-1 75-3 69-1 63-1 92-2 62-1 79-1 9-0 29-0 68-0	50 51 146 91 14 30 7	74 59 83 48 39 24 36 7	1 6 0 2 59 7 34 3	33 32 33 55 21 21 14 4	536-15.8 529-15.6 390-11.8 313-9.5 209-6.1 177-5.2 175-5.1 42-3.8 126-3.8 106-3.2
RECORD: 20-14 Player G-GS Bacon, D. 34-33 Beasley, M. 34-34 Rathan-Mayes, X. 33-32 Bookert, D. 33-2 Bojanovsky, B.34-34 Mann, T. 34-0 Smith, J. 34-0 Cofer, P. 11-3 Bell, B. 33-0	Min-Avg. 979-28.8 1,014-29.8 968-29.3 868-26.3 612-18.0 577-17.0 489-14.4 132-12.0 342-10.4	FG-FGA 197-441 185-393 131-321 107-252 75-129 73-125 72-131 13-23 39-99	Pct447 .471 .408 .425 .581 .584 .550 .565 .394	3P-A 32-114 55-142 39-137 59-151 0-4 4-13 2-12 0-1 23-54 2-7	.281 .387 .285 .391 .000 .308 .167 .000	110-154 104-128 89-115 40-53 59-85 27-59 29-41 16-19 25-45	.714 .813 .774 .755 .694 .458 .707 .842	46-151 44-136 12-80 30-60 62-87 44-82 40-79 5-17 8-26	197-5.8 180-5.3 91-2.8 90-2.7 149-4.4 126-3.7 119-3.5 22-2.0 34-1.0	73-1 75-3 69-1 63-1 92-2 62-1 79-1 9-0 29-0	50 51 146 91 14 30 7 2 29 32	74 59 83 48 39 24 36 7 22 33	1 6 0 2 59 7 34 3 0 8	33 32 33 55 21 21 14 4 10	536-15.8 529-15.6 390-11.8 313-9.5 209-6.1 177-5.2 175-5.1 42-3.8 126-3.8
RECORD: 20-14 Player G-GS Bacon, D. 34-33 Beasley, M. 34-34 Rafhan-Mayes, X. 33-32 Bookert, D. 33-2 Bojanovsky, B.34-34 Mann, T. 34-0 Smith, J. 34-0 Cofer, P. 11-3 Bell, B. 33-0 Brandon, M. 33-31 Saxton, M. 11-1 Koumadje, C. 26-0 Team	Min-Avg. 979-28.8 1,014-29.8 968-29.3 668-26.3 612-18.0 577-17.0 489-14.4 132-12.0 342-10.4 655-19.8 30-2.7 159-6.1	FG-FGA 197-441 185-393 131-321 107-252 75-129 73-125 72-131 13-23 39-99 37-86 6-15 13-27	Pct447 .471 .408 .425 .581 .584 .550 .565 .394 .430 .400 .481	3P-A 32-114 55-142 39-137 59-151 0-4 4-13 2-12 0-1 23-54 2-7 4-10 0-0	.281 .387 .285 .391 .000 .308 .167 .000 .426 .286 .400	110-154 104-128 89-115 40-53 59-85 27-59 29-41 16-19 25-45 30-55 0-0 7-17	.714 .813 .774 .755 .694 .458 .707 .842 .556 .545 .000	46-151 44-136 12-80 30-60 62-87 44-82 40-79 5-17 8-26 39-62 4-6 10-28 45-54	197-5.8 180-5.3 91-2.8 90-2.7 149-4.4 126-3.7 119-3.5 22-2.0 34-1.0 101-3.1 100-9 38-1.5 99-2.9	73-1 75-3 69-1 63-1 92-2 62-1 79-1 9-0 29-0 68-0 1-0 36-1	50 51 146 91 14 30 7 2 29 32 0	74 59 83 48 39 24 36 7 22 33 1	1 6 0 2 59 7 34 3 0 8 0	33 32 33 55 21 21 14 4 10 19 1	536-15.8 529-15.6 390-11.8 313-9.5 209-6.1 177-5.2 175-5.1 42-3.8 126-3.8 106-3.2 16-1.5 33-1.3
RECORD: 20-14 Player G-GS Bacon, D. 34-33 Beasley, M. 34-34 Rathan-Mayes, X. 33-32 Bookert, D. 33-2 Bojanovsky, B.34-34 Mann, T. 34-0 Smith, J. 34-0 Cofer, P. 11-3 Bell, B. 33-0 Brandon, M. 33-31 Saxton, M. 11-1 Koumadje, C. 26-0 Team FSU 34-33-33	Min-Avg. 979-28.8 1,014-29.8 968-29.3 868-26.3 612-18.0 577-17.0 489-14.4 132-12.0 342-10.4 655-19.8 30-2.7 159-6.1	FG-FGA 197-441 185-393 131-321 107-252 75-129 73-125 72-131 13-23 39-99 37-86 6-15 13-27	Pct447 .471 .408 .425 .581 .550 .565 .394 .430 .401 .481	3P-A 32-114 55-142 39-137 59-151 0-4 4-13 2-12 0-1 23-54 2-7 4-10 0-0	.281 .387 .285 .391 .000 .308 .167 .000 .426 .286 .400 .000	110-154 104-128 89-115 40-53 59-85 27-59 29-41 16-19 25-45 30-55 0-0 7-17	.714 .813 .774 .755 .694 .458 .707 .842 .556 .545 .000 .412	46-151 44-136 12-80 30-60 62-87 44-82 40-79 5-17 8-26 39-62 4-6 10-28 45-54 389-868	197-5.8 180-5.3 91-2.8 90-2.7 149-4.4 126-3.7 119-3.5 22-2.0 34-1.0 101-3.1 10-0.9 38-1.5 99-2.9 1,257-37.0	73-1 75-3 69-1 63-1 92-2 62-1 79-1 9-0 29-0 68-0 1-0 36-1	50 51 146 91 14 30 7 2 29 32 0 1	74 59 83 48 39 24 36 7 22 33 1 11 4	1 6 0 2 59 7 34 3 0 8 0 19	33 32 33 55 21 21 14 4 10 19 1 0	536-15.8 529-15.6 390-11.8 313-9.5 209-6.1 177-5.2 175-5.1 42-3.8 106-3.2 16-1.5 33-1.3
RECORD: 20-14 Player G-GS Bacon, D. 34-33 Beasley, M. 34-34 Rafhan-Mayes, X. 33-32 Bookert, D. 33-2 Bojanovsky, B.34-34 Mann, T. 34-0 Smith, J. 34-0 Cofer, P. 11-3 Bell, B. 33-0 Brandon, M. 33-31 Saxton, M. 11-1 Koumadje, C. 26-0 Team	Min-Avg. 979-28.8 1,014-29.8 968-29.3 668-26.3 612-18.0 577-17.0 489-14.4 132-12.0 342-10.4 655-19.8 30-2.7 159-6.1	FG-FGA 197-441 185-393 131-321 107-252 75-129 73-125 72-131 13-23 39-99 37-86 6-15 13-27	Pct447 .471 .408 .425 .581 .584 .550 .565 .394 .430 .400 .481	3P-A 32-114 55-142 39-137 59-151 0-4 4-13 2-12 0-1 23-54 2-7 4-10 0-0	.281 .387 .285 .391 .000 .308 .167 .000 .426 .286 .400	110-154 104-128 89-115 40-53 59-85 27-59 29-41 16-19 25-45 30-55 0-0 7-17	.714 .813 .774 .755 .694 .458 .707 .842 .556 .545 .000	46-151 44-136 12-80 30-60 62-87 44-82 40-79 5-17 8-26 39-62 4-6 10-28 45-54	197-5.8 180-5.3 91-2.8 90-2.7 149-4.4 126-3.7 119-3.5 22-2.0 34-1.0 101-3.1 100-9 38-1.5 99-2.9	73-1 75-3 69-1 63-1 92-2 62-1 79-1 9-0 29-0 68-0 1-0 36-1	50 51 146 91 14 30 7 2 29 32 0	74 59 83 48 39 24 36 7 22 33 1	1 6 0 2 59 7 34 3 0 8 0	33 32 33 55 21 21 14 4 10 19 1	536-15.8 529-15.6 390-11.8 313-9.5 209-6.1 177-5.2 175-5.1 42-3.8 126-3.8 106-3.2 16-1.5 33-1.3
RECORD: 20-14 Player G-GS Bacon, D. 34-33 Beasley, M. 34-34 Rathan-Mayes, X. 33-32 Bookert, D. 33-2 Bojanovsky, B.34-34 Mann, T. 34-0 Smith, J. 34-0 Cofer, P. 11-3 Bell, B. 33-0 Brandon, M. 33-31 Saxton, M. 11-1 Koumadje, C. 26-0 Team FSU 34 Opponents 34	Min-Avg. 979-28.8 1,014-29.8 968-29.3 868-26.3 612-18.0 577-17.0 489-14.4 132-12.0 342-10.4 655-19.8 30-2.7 159-6.1	FG-FGA 197-441 185-393 131-321 107-252 75-129 73-125 72-131 13-23 39-99 37-86 6-15 13-27	Pct447 .471 .408 .425 .581 .550 .565 .394 .430 .401 .481	3P-A 32-114 55-142 39-137 59-151 0-4 4-13 2-12 0-1 23-54 2-7 4-10 0-0	.281 .387 .285 .391 .000 .308 .167 .000 .426 .286 .400 .000	110-154 104-128 89-115 40-53 59-85 27-59 29-41 16-19 25-45 30-55 0-0 7-17	.714 .813 .774 .755 .694 .458 .707 .842 .556 .545 .000 .412	46-151 44-136 12-80 30-60 62-87 44-82 40-79 5-17 8-26 39-62 4-6 10-28 45-54 389-868	197-5.8 180-5.3 91-2.8 90-2.7 149-4.4 126-3.7 119-3.5 22-2.0 34-1.0 101-3.1 10-0.9 38-1.5 99-2.9 1,257-37.0	73-1 75-3 69-1 63-1 92-2 62-1 79-1 9-0 29-0 68-0 1-0 36-1	50 51 146 91 14 30 7 2 29 32 0 1	74 59 83 48 39 24 36 7 22 33 1 11 4	1 6 0 2 59 7 34 3 0 8 0 19	33 32 33 55 21 21 14 4 10 19 1 0	536-15.8 529-15.6 390-11.8 313-9.5 209-6.1 177-5.2 175-5.1 42-3.8 106-3.2 16-1.5 33-1.3
RECORD: 20-14 Player G-GS Bacon, D. 34-33 Beasley, M. 34-34 Rathan-Mayes, X. 33-32 Bookert, D. 33-2 Bojanovsky, B.34-34 Mann, T. 34-0 Smith, J. 34-0 Cofer, P. 11-3 Bell, B. 33-0 Brandon, M. 33-31 Saxton, M. 11-1 Koumadje, C. 26-0 Team FSU 34-33-33	Min-Avg. 979-28.8 1,014-29.8 968-29.3 868-26.3 612-18.0 577-17.0 489-14.4 132-12.0 342-10.4 655-19.8 30-2.7 159-6.1	FG-FGA 197-441 185-393 131-321 107-252 75-129 73-125 72-131 13-23 39-99 37-86 6-15 13-27 948-2,042 874-1,981	Pct. 447 .471 .408 .425 .581 .584 .550 .394 .430 .400 .481 .464 .442	3P-A 32-114 55-142 39-137 59-151 0-4 4-13 2-12 0-1 23-54 2-7 4-10 0-0	.281 .387 .285 .391 .000 .308 .167 .000 .426 .286 .400 .000	110-154 104-128 89-115 40-53 59-85 27-59 29-41 16-19 25-45 30-55 0-0 7-17	.714 .813 .774 .755 .694 .458 .707 .842 .556 .545 .000 .412	46-151 44-136 12-80 30-60 62-87 44-82 40-79 5-17 8-26 39-62 4-6 10-28 45-54 389-868	197-5.8 180-5.3 91-2.8 90-2.7 149-4.4 126-3.7 119-3.5 22-2.0 34-1.0 101-3.1 10-0.9 38-1.5 99-2.9 1,257-37.0	73-1 75-3 69-1 63-1 92-2 62-1 79-1 9-0 29-0 68-0 1-0 36-1	50 51 146 91 14 30 7 2 29 32 0 1	74 59 83 48 39 24 36 7 22 33 1 11 4	1 6 0 2 59 7 34 3 0 8 0 19	33 32 33 55 21 21 14 4 10 19 1 0	536-15.8 529-15.6 390-11.8 313-9.5 209-6.1 177-5.2 175-5.1 42-3.8 106-3.2 16-1.5 33-1.3
RECORD: 20-14 Player G-GS Bacon, D. 34-34 Rathan-Mayes, X. 33-32 Bookert, D. 33-2 Bojanovsky, B.34-34 Mann, T. 34-0 Smith, J. 34-0 Cofer, P. 11-3 Bell, B. 33-0 Brandon, M. 33-31 Saxton, M. 11-1 Koumadje, C. 26-0 Team FSU 34 Opponents 34 2016-17 RECORD: 26-9 Player G-GS	Min-Avg. 979-28.8 1,014-29.8 968-29.3 868-26.3 612-18.0 577-17.0 489-14.4 132-12.0 342-10.4 655-19.8 30-2.7 159-6.1 6,825 6,825 HOME: 18-4 Min-Avg.	FG-FGA 197-441 185-393 131-321 107-252 75-129 73-125 72-131 13-23 39-99 37-86 6-15 13-27 948-2,042 874-1,981 AWAY FG-FGA	Pct. 447 447 471 408 425 581 584 550 565 394 430 481 464 442	3P-A 32-114 55-142 39-137 59-151 0-4 4-13 2-12 0-1 23-54 2-7 4-10 0-0 220-645 265-733 NEUTRAL: 4-3 3P-A	.281 .387 .285 .391 .000 .308 .167 .000 .426 .286 .400 .000 .341 .362	110-154 104-128 89-115 40-53 59-85 27-59 29-41 16-19 25-45 30-55 0-0 7-17 536-771 501-728	.714 .813 .774 .755 .694 .458 .707 .842 .556 .545 .000 .412 .695 .688	46-151 44-136 12-80 30-60 62-87 44-82 40-79 5-17 8-26 39-62 4-6 10-28 45-54 389-868 342-798	197-5.8 180-5.3 91-2.8 90-2.7 149-4.4 126-3.7 119-3.5 22-2.0 34-1.0 101-3.1 10-0.9 38-1.5 99-2.9 1,257-37.0 1,140-33.5	73-1 75-3 69-1 63-1 92-2 62-1 79-1 9-0 29-0 68-0 1-0 36-1 656-11 656-11	50 51 146 91 14 30 7 2 29 32 0 1 453 447	74 59 83 48 39 24 36 7 22 33 1 11 4 441 464	1 6 0 2 59 7 34 3 0 8 0 19 139 103	33 32 33 55 21 21 14 4 10 19 1 0	536-15.8 529-15.6 390-11.8 313-9.5 209-6.1 177-5.2 175-5.1 42-3.8 126-3.8 126-3.2 16-1.5 33-1.3 2,652-78.0 2,516-74.0
RECORD: 20-14 Player G-GS Bacon, D. 34-33 Beasley, M. 34-34 Rathan-Mayes, X. 33-32 Bookert, D. 33-2 Bojanovsky, B.34-34 Mann, T. 34-0 Smith, J. 34-0 Cofer, P. 11-3 Bell, B. 33-0 Brandon, M. 33-31 Saxton, M. 11-1 Koumadje, C. 26-0 Team FSU 34 Opponents 34 2016-17 RECORD: 26-9 Player G-GS Bacon, D. 35-35	Min-Avg. 979-28.8 1,014-29.8 968-29.3 868-26.3 612-18.0 577-17.0 489-14.4 132-12.0 342-10.4 655-19.8 30-2.7 159-6.1 6,825 6,825 HOME: 18-1 Min-Avg. 1008-28.8	FG-FGA 197-441 185-393 131-321 107-252 75-129 73-125 72-131 13-23 39-99 37-86 6-15 13-27 948-2,042 874-1,981	Pct. 447 .471 .408 .425 .581 .584 .550 .400 .481 .464 .442 .556 .565 .394 .430 .400 .481 .464 .442	3P-A 32-114 55-142 39-137 59-151 0-4 4-13 2-12 0-1 23-54 2-7 4-10 0-0 220-645 265-733 NEUTRAL: 4-3 3P-A 57-171	.281 .387 .285 .391 .000 .308 .167 .000 .426 .286 .400 .000 .341 .362	110-154 104-128 89-115 40-53 59-85 27-59 29-41 16-19 25-45 30-55 0-0 7-17 536-771 501-728	.714 .813 .774 .813 .775 .694 .458 .707 .842 .556 .545 .000 .412 .695 .688	46-151 44-136 12-80 30-60 62-87 44-82 40-79 5-17 8-26 39-62 4-6 10-28 45-54 389-868 342-798	197-5.8 180-5.3 91-2.8 90-2.7 149-4.4 126-3.7 119-3.5 22-2.0 34-1.0 101-3.1 10-0.9 38-1.5 99-2.9 1,257-37.0 1,140-33.5	73-1 75-3 69-1 63-1 92-2 62-1 79-1 9-0 29-0 68-0 1-0 36-1 656-11 669	50 51 146 91 14 30 7 2 29 32 0 1 453 447	74 59 83 48 39 24 36 7 22 33 1 11 4 441 464	1 6 0 2 59 7 34 4 3 0 8 0 19 103 BL 4	33 32 33 55 21 21 14 4 10 19 1 0 243 180	536-15.8 529-15.6 390-11.8 313-9.5 209-6.1 1777-5.2 175-5.1 42-3.8 126-3.8 106-3.2 16-1.5 33-1.3 2,652-78.0 2,516-74.0
RECORD: 20-14 Player G-GS Bacon, D. 34-33 Beasley, M. 34-34 Rathan-Mayes, X. 33-32 Bookert, D. 33-2 Bojanovsky, B.34-34 Mann, T. 34-0 Smith, J. 34-0 Cofer, P. 11-3 Bell, B. 33-0 Brandon, M. 33-31 Saxton, M. 11-1 Koumadje, C. 26-0 Team FSU 34 Opponents 34 2016-17 RECORD: 26-9 Player G-GS Bacon, D. 35-35 Isaac, J. 32-32	Min-Avg. 979-28.8 1,014-29.8 968-29.3 868-26.3 612-18.0 577-17.0 489-14.4 132-12.0 342-10.4 655-19.8 30-2.7 159-6.1 6,825 6,825 HOME: 18-4 Min-Avg. 1008-28.8 839-26.2	FG-FGA 197-441 185-393 131-321 107-252 75-129 73-125 72-131 13-23 39-99 37-86 6-15 13-27 948-2,042 874-1,981 0 AWAY FG-FGA 221-489 130-256	Pct. 447 471 408 425 584 550 565 394 400 481 442 454 64 442	3P-A 32-114 55-142 39-137 59-151 0-4 4-13 2-12 0-1 23-54 2-7 4-10 0-0 220-645 265-733 NEUTRAL: 4-3 3P-A 57-171 31-89	.281 .387 .285 .391 .000 .308 .167 .000 .426 .286 .400 .000 .341 .362 Pct. .333 .348	110-154 104-128 89-115 40-53 59-85 27-59 29-41 16-19 25-45 30-55 0-0 7-17 536-771 501-728	.714 .813 .774 .813 .775 .694 .458 .707 .842 .556 .545 .000 .412 .695 .688	46-151 44-136 12-80 30-60 62-87 44-82 40-79 5-17 8-26 39-62 4-6 10-28 45-54 389-868 342-798 Of-Def. 35-112 56-195	197-5.8 180-5.3 91-2.8 90-2.7 149-4.4 126-3.7 119-3.5 22-2.0 34-1.0 101-3.1 100-9 38-1.5 99-2.9 1,257-37.0 1,140-33.5	73-1 75-3 69-1 92-2 62-1 79-1 9-0 29-0 68-0 1-0 36-1 656-11 669	50 51 146 91 14 30 7 2 29 32 0 1 453 447	74 59 83 48 39 24 36 7 22 33 1 11 4 441 464	1 6 0 2 59 7 34 3 0 8 0 19 103 BL 4 4 49	33 32 33 55 21 21 14 4 10 19 1 0 243 180	536-15.8 529-15.6 390-11.8 313-9.5 209-6.1 1777-5.2 175-5.1 42-3.8 106-3.2 16-1.5 33-1.3 2,652-78.0 2,516-74.0
RECORD: 20-14 Player G-GS Bacon, D. 34-33 Beasley, M. 34-34 Rathan-Mayes, X. 33-32 Bookert, D. 33-2 Bojanovsky, B.34-34 Mann, T. 34-0 Smith, J. 34-0 Cofer, P. 11-3 Bell, B. 33-0 Brandon, M. 33-31 Saxton, M. 11-1 Koumadje, C. 26-0 Team FSU 34 Opponents 34 2016-17 RECORD: 26-9 Player G-GS Bacon, D. 35-35 Isaac, J. 32-32 Rathan-Mayes, X. 35-35	Min-Avg. 979-28.8 1,014-29.8 968-29.3 868-26.3 612-18.0 577-17.0 489-14.4 132-12.0 342-10.4 655-19.8 30-2.7 159-6.1 6,825 6,825 HOME: 18-1 Min-Avg. 108-28.8 839-26.2 969-27,7	FG-FGA 197-441 185-393 131-321 107-252 75-129 73-125 72-131 13-23 39-99 37-86 6-15 13-27 948-2,042 874-1,981 0 AWAY FG-FGA 221-489 130-256 134-296	Pct. 4471 408 425 581 584 430 400 481 442 442 455 508 453	3P-A 32-114 55-142 39-137 59-151 0-4 4-13 2-12 0-1 23-54 2-7 4-10 0-0 220-645 265-733 NEUTRAL: 4-3 3P-A 57-171 31-89 40-124	.281 .387 .285 .391 .000 .308 .167 .000 .426 .286 .400 .000 .341 .362 .341 .342 .348 .323	110-154 104-128 89-115 40-53 59-85 27-59 29-41 16-19 25-45 30-55 0-0 7-17 536-771 501-728 FT-FTA 104-138 92-118 62-117	.714 .813 .774 .755 .694 .458 .707 .842 .556 .545 .000 .412 .695 .688	46-151 44-136 12-80 30-60 62-87 44-82 40-79 5-17 8-26 39-62 4-6 10-28 45-54 389-868 342-798 Of-Def. 35-112 56-195 22-90	197-5.8 180-5.3 91-2.8 90-2.7 149-4.4 126-3.7 119-3.5 22-2.0 34-1.0 101-3.1 10-0.9 38-1.5 99-2.9 1,257-37.0 1,140-33.5	73-1 75-3 69-1 63-1 92-2 62-1 79-1 9-0 29-0 68-0 1-0 36-1 656-11 656-11 669	50 51 146 91 14 30 7 2 29 32 0 1 453 447 AT 61 37 168	74 59 83 48 39 24 36 7 22 33 1 11 4 4441 464 TO 71 48 65	1 6 0 2 59 7 34 3 0 8 8 0 19 103 BL 4 49 4	33 32 33 55 21 21 4 4 10 19 1 0 243 180 ST 35 37 33	536-15.8 529-15.6 390-11.8 313-9.5 209-6.1 177-5.2 175-5.1 42-3.8 126-3.8 126-3.2 16-1.5 33-1.3 2,652-78.0 2,516-74.0 PtsAvg 603-17.2 383-12.0 370-10.6
RECORD: 20-14 Player G-GS Bacon, D. 34-33 Beasley, M. 34-34 Rathan-Mayes, X. 33-32 Bookert, D. 33-2 Bojanovsky, B.34-34 Mann, T. 34-0 Smith, J. 34-0 Cofer, P. 11-3 Bell, B. 33-0 Brandon, M. 33-31 Saxton, M. 11-1 Koumadje, C. 26-0 Team FSU 34 Opponents 34 2016-17 RECORD: 26-9 Player G-GS Bacon, D. 35-35 Isaac, J. 32-32 Rathan-Mayes, X. 35-35 Mann, T. 35-34	Min-Avg. 979-28.8 1,014-29.8 968-29.3 868-26.3 612-18.0 577-17.0 489-14.4 132-12.0 342-10.4 655-19.8 30-2.7 159-6.1 6,825 6,825 HOME: 18-1 Min-Avg. 1008-28.8 839-26.2 969-27.7 876-25.0	FG-FGA 197-441 185-393 131-321 107-252 75-129 73-125 72-131 13-23 39-99 37-86 6-15 13-27 948-2,042 874-1,981 0 AWAY FG-FGA 221-489 130-256 134-296 114-198	Pct. 447 447 447 447 4408 425 581 584 550 565 394 430 481 442 452 508 453 576	3P-A 32-114 55-142 39-137 59-151 0-4 4-13 2-12 0-1 23-54 2-7 4-10 0-0 220-645 265-733 NEUTRAL: 4-3 3P-A 57-171 31-89 40-124 7-23	.281 .387 .285 .391 .000 .308 .167 .000 .426 .286 .400 .000 .341 .362 Pct. .333 .348 .323 .304	110-154 104-128 89-115 40-53 59-85 27-59 29-41 16-19 25-45 30-55 0-0 7-17 536-771 501-728 FT-FTA 104-138 92-118 62-117 59-89	.714 .813 .774 .755 .694 .458 .707 .842 .556 .545 .000 .412 .695 .688	46-151 44-136 12-80 30-60 62-87 44-82 40-79 5-17 8-26 39-62 4-6 10-28 45-54 389-868 342-798 Of-Def. 35-112 56-195 22-90 65-94	197-5.8 180-5.3 91-2.8 90-2.7 149-4.4 126-3.7 119-3.5 22-2.0 34-1.0 101-3.1 10-0.9 38-1.5 99-2.9 1,257-37.0 1,140-33.5	73-1 75-3 69-1 63-1 92-2 62-1 79-1 9-0 29-0 68-0 1-0 36-1 656-11 669 PF-DQ 55-1 70-1 70-0 82-3	50 51 146 91 14 30 7 2 29 32 0 1 453 447 AT 61 37 168 58	74 59 83 48 39 24 36 7 22 33 1 11 4 441 464 TO 71 48 65 42	1 6 0 2 59 7 34 3 0 8 0 19 139 103 BL 4 49 4 6	33 32 33 55 21 21 14 4 10 19 1 0 243 180 ST 35 37 33 33	536-15.8 529-15.6 390-11.8 313-9.5 209-6.1 177-5.2 175-5.1 42-3.8 126-3.8 126-3.8 126-3.2 16-1.5 33-1.3 2,652-78.0 2,516-74.0 PtsAvg 603-17.2 383-12.0 370-10.6 294-8.4
RECORD: 20-14 Player G-GS Bacon, D. 34-33 Beasley, M. 34-34 Rathan-Mayes, X. 33-32 Bookert, D. 33-2 Bojanovsky, B.34-34 Mann, T. 34-0 Smith, J. 34-0 Cofer, P. 11-3 Bell, B. 33-0 Brandon, M. 33-31 Saxton, M. 11-1 Koumadje, C. 26-0 Team FSU 34 Opponents 34 2016-17 RECORD: 26-9 Player G-GS Bacon, D. 35-35 Isaac, J. 32-32 Rathan-Mayes, X. 35-35 Mann, T. 35-34 Savoy, PJ 28-0	Min-Avg. 979-28.8 1,014-29.8 968-29.3 868-26.3 612-18.0 577-17.0 489-14.4 132-12.0 342-10.4 655-19.8 30-2.7 159-6.1 6,825 6,825 HOME: 18-1 Min-Avg. 1008-28.8 839-26.2 969-27,7 876-25.0 228-8.1	FG-FGA 197-441 185-393 131-321 107-252 75-129 73-125 72-131 13-23 39-99 37-86 6-15 13-27 948-2,042 874-1,981 0 AWAY FG-FGA 221-489 130-256 134-296 114-198 47-114	Pct. 447 .471 .408 .425 .581 .584 .550 .400 .481 .464 .442 .5508 .452 .508 .453 .576 .412	3P-A 32-114 55-142 39-137 59-151 0-4 4-13 2-12 0-1 23-54 2-7 4-10 0-0 220-645 265-733 NEUTRAL: 4-3 3P-A 57-171 31-89 40-124 7-23 40-100	.281 .387 .285 .391 .000 .308 .167 .000 .426 .286 .400 .000 .341 .362 Pct. .333 .348 .323 .304 .400	110-154 104-128 89-115 40-53 59-85 27-59 29-41 16-19 25-45 30-55 0-0 7-17 536-771 501-728 FT-FTA 104-138 92-118 62-117 59-89 21-30	.714 .813 .774 .755 .694 .458 .707 .842 .556 .545 .000 .412 .695 .688 Pct754 .780 .530 .663 .700	46-151 44-136 12-80 30-60 62-87 44-82 40-79 5-17 8-26 39-62 4-6 10-28 45-54 389-868 342-798 Of-Def. 35-112 56-195 22-90 65-94 4-19	197-5.8 180-5.3 91-2.8 90-2.7 149-4.4 126-3.7 119-3.5 22-2.0 34-1.0 101-3.1 10-0.9 38-1.5 99-2.9 1,257-37.0 1,140-33.5 Tot-Avg. 147-4.2 251-7.8 112-3.2 159-4.5 23-0.8	73-1 75-3 69-1 92-2 62-1 79-1 9-0 29-0 68-0 1-0 36-1 656-11 669 PF-DQ 55-1 70-1 70-0 82-3 15-0	50 51 146 91 14 30 7 2 29 32 0 1 453 447 AT 61 37 168 58 7	74 59 83 48 39 24 36 7 22 33 1 11 4 441 464 TO 71 48 65 42 9	1 6 0 2 59 7 34 3 0 8 0 19 139 103 BL 4 49 4 6 1	33 32 33 55 21 21 14 4 10 19 1 0 243 180 ST 35 37 33 35 10	536-15.8 529-15.6 390-11.8 313-9.5 209-6.1 1777-5.2 175-5.1 42-3.8 126-3.8 106-3.2 16-1.5 33-1.3 2,652-78.0 2,516-74.0 PtsAvg 603-17.2 383-12.0 370-10.6 294-8.4 155-5.5
RECORD: 20-14 Player G-GS Bacon, D. 34-33 Beasley, M. 34-34 Rathan-Mayes, X. 33-32 Bookert, D. 33-2 Bojanovsky, B.34-34 Mann, T. 34-0 Smith, J. 32-32 Record Smith, J. 34-0	Min-Avg. 979-28.8 1,014-29.8 968-29.3 868-26.3 612-18.0 577-17.0 489-14.4 132-12.0 342-10.4 655-19.8 30-2.7 159-6.1 6,825 6,825 HOME: 18-4 Min-Avg. 1008-28.8 839-26.2 969-27.7 876-25.0 228-8.1 426-12.2	FG-FGA 197-441 185-393 131-321 107-252 75-129 73-125 72-131 13-23 39-99 37-86 6-15 13-27 948-2,042 874-1,981 0 AWAY FG-FGA 221-489 130-256 134-296 114-198 47-114 57-101	Pct. 4477 4471 408 425 581 584 550 565 394 430 400 481 442 442 455 508 453 576 412 5664	3P-A 32-114 55-142 39-137 59-151 0-4 4-13 2-12 0-1 23-54 2-7 4-10 0-0 220-645 265-733 NEUTRAL: 4-3 3P-A 57-171 31-89 40-124 7-23 40-100 0-0	.281 .387 .285 .391 .000 .308 .167 .000 .426 .286 .400 .000 .341 .362 .333 .348 .323 .304 .400 .000	110-154 104-128 89-115 40-53 59-85 27-59 29-41 16-19 25-45 30-55 0-0 7-17 536-771 501-728 FT-FTA 104-138 92-118 62-117 59-89 21-30 58-72	.714 .813 .774 .813 .774 .755 .694 .458 .707 .842 .556 .545 .000 .412 .695 .688 Pct754 .780 .530 .663 .700 .806	46-151 44-136 12-80 30-60 62-87 44-82 40-79 5-17 8-26 39-62 4-6 10-28 45-54 389-868 342-798 Of-Def. 35-112 56-195 22-90 65-94 4-19 55-57	197-5.8 180-5.3 91-2.8 90-2.7 149-4.4 126-3.7 119-3.5 22-2.0 34-1.0 101-3.1 10-0.9 38-1.5 99-2.9 1,257-37.0 1,140-33.5 Tot-Avg. 147-4.2 251-7.8 112-3.2 159-4.5 23-0.8 112-3.2	73-1 75-3 69-1 63-1 92-2 62-1 79-1 9-0 29-0 68-0 1-0 36-1 656-11 669	50 51 146 91 14 30 7 2 29 32 0 1 453 447 AT 61 37 168 58 7 7	74 59 83 48 39 24 36 7 22 33 1 11 4 441 464 TO 71 48 65 42 9 27	1 6 0 2 59 7 34 3 0 8 0 19 103 BL 4 49 4 6 1 30	33 32 33 55 21 21 14 4 10 19 1 0 243 180 ST 35 37 33 35 10 10	536-15.8 529-15.6 390-11.8 313-9.5 209-6.1 177-5.2 175-5.1 42-3.8 126-3.8 126-3.8 126-3.2 16-1.5 33-1.3 2,652-78.0 2,516-74.0 PtsAvg 603-17.2 383-12.0 370-10.6 294-8.4 155-5.5 172-4.9
RECORD: 20-14 Player G-GS Bacon, D. 34-33 Beasley, M. 34-34 Rathan-Mayes, X. 33-32 Bookert, D. 33-2 Bojanovsky, B. 34-34 Mann, T. 34-0 Smith, J. 34-0 Cofer, P. 11-3 Bell, B. 33-0 Brandon, M. 33-31 Saxton, M. 11-1 Koumadje, C. 26-0 Team FSU 34 Opponents 34 PCO16-17 RECORD: 26-9 Player G-GS Bacon, D. 35-35 Isaac, J. 32-32 Rathan-Mayes, X. 35-35 Mann, T 35-34 Savoy, PJ 28-0 Ojo, M. 35-34 Forrest, T. 35-0	Min-Avg. 979-28.8 1,014-29.8 968-29.3 868-26.3 612-18.0 577-17.0 489-14.4 132-12.0 342-10.4 655-19.8 30-2.7 159-6.1 6,825 6,825 HOME: 18-1 Min-Avg. 1008-28.8 839-26.2 969-27,7 876-25.0 228-8.1	FG-FGA 197-441 185-393 131-321 107-252 75-129 73-125 72-131 13-23 39-99 37-86 6-15 13-27 948-2,042 874-1,981 0 AWAY FG-FGA 221-489 130-256 134-296 114-198 47-114	Pct. 447 .471 .471 .408 .425 .581 .584 .430 .400 .481 .464 .442 .558 .576 .412 .564 .473	3P-A 32-114 55-142 39-137 59-151 0-4 4-13 2-12 0-1 23-54 2-7 4-10 0-0 220-645 265-733 NEUTRAL: 4-3 3P-A 57-171 31-89 40-124 7-23 40-100	.281 .387 .285 .391 .000 .308 .167 .000 .426 .286 .400 .000 .341 .362 Pct. .333 .348 .323 .304 .400	110-154 104-128 89-115 40-53 59-85 27-59 29-41 16-19 25-45 30-55 0-0 7-17 536-771 501-728 FT-FTA 104-138 92-118 62-117 59-89 21-30	.714 .813 .774 .755 .694 .458 .707 .842 .556 .545 .000 .412 .695 .688 Pct754 .780 .530 .663 .700	46-151 44-136 12-80 30-60 62-87 44-82 40-79 5-17 8-26 39-62 4-6 10-28 45-54 389-868 342-798 Of-Def. 35-112 56-195 22-90 65-94 4-19	197-5.8 180-5.3 91-2.8 90-2.7 149-4.4 126-3.7 119-3.5 22-2.0 34-1.0 101-3.1 10-0.9 38-1.5 99-2.9 1,257-37.0 1,140-33.5 Tot-Avg. 147-4.2 251-7.8 112-3.2 159-4.5 23-0.8 112-3.2 94-3.2	73-1 75-3 69-1 63-1 92-2 62-1 79-1 9-0 29-0 68-0 1-0 36-1 656-11 6669 PF-DQ 55-1 70-0 82-3 15-0 71-0 40-0	50 51 146 91 14 30 7 2 29 32 0 1 453 447 AT 61 37 168 58 7	74 59 83 48 39 24 36 7 22 33 1 11 4 441 464 TO 71 48 65 42 9 27 35	1 6 0 2 59 7 34 3 0 8 8 0 19 103 BL 4 4 4 4 6 6 1 30 5	33 32 33 55 21 21 14 4 10 19 1 0 243 180 ST 35 37 33 35 10	536-15.8 529-15.6 390-11.8 313-9.5 209-6.1 1777-5.2 175-5.1 42-3.8 126-3.8 106-3.2 16-1.5 33-1.3 2,652-78.0 2,516-74.0 PtsAvg 603-17.2 383-12.0 370-10.6 294-8.4 155-5.5
RECORD: 20-14 Player G-GS Bacon, D. 34-33 Beasley, M. 34-34 Rathan-Mayes, X. 33-32 Bookert, D. 33-2 Bojanovsky, B. 34-34 Mann, T. 34-0 Smith, J. 34-0 Cofer, P. 11-3 Bell, B. 33-0 Brandon, M. 33-31 Saxton, M. 11-1 Koumadje, C. 26-0 Team FSU 34 Opponents 34 PCO16-17 RECORD: 26-9 Player G-GS Bacon, D. 35-35 Baac, J. 32-32 Rathan-Mayes, X. 35-35 Mann, T 35-34 Savoy, PJ 28-0 OjO, M. 35-34 Forrest, T. 35-0	Min-Avg. 979-28.8 1,014-29.8 968-29.3 868-26.3 612-18.0 577-17.0 489-14.4 132-12.0 342-10.4 655-19.8 30-2.7 159-6.1 6,825 6,825 HOME: 18-4 Min-Avg. 1008-28.8 839-26.2 999-27,7 876-25.0 228-8.1 426-12.2 538-15.4	FG-FGA 197-441 185-393 131-321 107-252 75-129 73-125 72-131 13-23 39-99 37-86 6-15 13-27 948-2,042 874-1,981 0 AWAY FG-FGA 221-489 130-256 134-296 114-198 47-114 57-101 61-129	Pct. 4477 4471 408 425 581 584 550 565 394 430 400 481 442 442 455 508 453 576 412 5664	3P-A 32-114 55-142 39-137 59-151 0-4 4-13 2-12 0-1 23-54 2-7 4-10 0-0 220-645 265-733 NEUTRAL: 4-3 3P-A 57-171 31-89 40-124 7-23 40-100 0-0 1-8	.281 .387 .285 .391 .000 .308 .167 .000 .426 .286 .400 .000 .341 .362 .333 .348 .323 .304 .400 .000	110-154 104-128 89-115 40-53 59-85 27-59 29-41 16-19 25-45 30-55 0-0 7-17 536-771 501-728 FT-FTA 104-138 92-118 62-117 59-89 21-30 58-72 48-71	.714 .813 .774 .813 .775 .694 .458 .707 .842 .556 .545 .000 .412 .695 .688 Pct754 .780 .530 .663 .700 .806 .676	46-151 44-136 12-80 30-60 62-87 44-82 40-79 5-17 8-26 39-62 4-6 10-28 45-54 389-868 342-798 Of-Def. 35-112 56-195 22-90 65-94 4-19 55-57 31-63	197-5.8 180-5.3 91-2.8 90-2.7 149-4.4 126-3.7 119-3.5 22-2.0 34-1.0 101-3.1 10-0.9 38-1.5 99-2.9 1,257-37.0 1,140-33.5 Tot-Avg. 147-4.2 251-7.8 112-3.2 159-4.5 23-0.8 112-3.2	73-1 75-3 69-1 63-1 92-2 62-1 79-1 9-0 29-0 68-0 1-0 36-1 656-11 669	50 51 146 91 14 30 7 2 29 32 0 1 453 447 AT 61 37 168 58 7	74 59 83 48 39 24 36 7 22 33 1 11 4 441 464 TO 71 48 65 42 9 27	1 6 0 2 59 7 34 3 0 8 0 19 103 BL 4 49 4 6 1 30	33 32 33 35 55 21 21 14 4 10 19 1 0 243 180 ST 35 37 33 35 10 10 43	536-15.8 529-15.6 390-11.8 313-9.5 209-6.1 177-5.2 175-5.1 42-3.8 126-3.8 126-3.2 16-1.5 33-1.3 2,652-78.0 2,516-74.0 PtsAvg 603-17.2 383-12.0 370-10.6 294-8.4 155-5.5 172-4.9 171-4.9
RECORD: 20-14 Player G-GS Bacon, D. 34-34 Rathan-Mayes, X. 33-32 Bookert, D. 33-2 Bojanovsky, B.34-34 Mann, T. 34-0 Smith, J. 34-0 Smith, J. 34-0 Serich, B. 33-0 Berl, B.	Min-Avg. 979-28.8 1,014-29.8 968-29.3 868-26.3 612-18.0 577-17.0 489-14.4 132-12.0 42-10.4 655-19.8 30-2.7 159-6.1 6,825 6,825 HOME: 18-1 Min-Avg. 1008-28.8 339-26.2 969-27,7 876-25.0 228-8.1 426-12.2 538-15.4 414-12.5 402-11.8 460-13,1	FG-FGA 197-441 185-393 131-321 107-252 75-129 73-125 72-131 13-23 39-99 37-86 6-15 13-27 948-2,042 874-1,981 0 AWAY FG-FGA 221-489 130-256 134-296 114-198 47-114 57-101 61-129 54-136 52-115 60-115	Pct. 4477 4471 408 425 581 584 550 565 394 430 400 481 442 442 454 5508 576 412 564 473 397 452 522	3P-A 32-114 55-142 39-137 59-151 0-4 4-13 2-12 0-1 23-54 2-7 4-10 0-0 220-645 265-733 NEUTRAL: 4-3 3P-A 57-171 31-89 40-124 7-23 40-100 0-0 1-8 17-56 21-50 3-10	.281 .387 .285 .391 .000 .308 .167 .000 .426 .286 .400 .000 .341 .362 .334 .348 .323 .304 .400 .000 .125 .304 .300	110-154 104-128 89-115 40-53 59-85 27-59 29-41 16-19 25-45 30-55 0-0 7-17 536-771 501-728 FT-FTA 104-138 92-118 62-117 59-89 21-30 58-72 48-71 36-55 32-41 30-46	.714 .813 .774 .755 .694 .458 .707 .842 .556 .545 .000 .412 .695 .688 Pct754 .780 .663 .700 .806 .676 .655 .780 .652	46-151 44-136 12-80 30-60 62-87 44-82 40-79 5-17 8-26 39-62 4-6 10-28 45-54 389-868 342-798 Of-Def. 35-112 56-195 22-90 65-94 4-19 55-57 31-63 13-33 11-44 34-65	197-5.8 180-5.3 91-2.8 90-2.7 149-4.4 126-3.7 119-3.5 22-2.0 34-1.0 101-3.1 10-0.9 38-1.5 99-2.9 1,257-37.0 1,140-33.5 Tot-Avg. 147-4.2 251-7.8 112-3.2 159-4.5 23-0.8 112-3.2 94-3.2 46-2.7 55-1.4 99-1.6	73-1 75-3 69-1 63-1 92-2 62-1 79-1 9-0 29-0 68-0 1-0 36-1 656-11 669 PF-DQ 55-1 70-1 70-0 82-3 15-0 40-0 55-0 40-0 84-1	50 51 146 91 14 30 7 2 29 32 0 1 453 447 AT 61 37 168 58 7 7 55 44 42 17	74 59 83 48 39 24 36 7 22 33 1 11 4 441 464 TO 71 48 65 42 9 27 35 25 18 25	1 6 0 2 59 7 34 3 0 8 8 0 19 103 BL 4 49 4 6 1 30 5 2 4 30	33 32 33 35 55 21 21 14 4 10 19 1 0 243 180 ST 35 37 33 35 10 43 20 15 8	536-15.8 529-15.6 390-11.8 313-9.5 209-6.1 177-5.2 175-5.1 42-3.8 126-3.8 126-3.2 16-1.5 33-1.3 2,652-78.0 2,516-74.0 PtsAvg 603-17.2 383-12.0 370-10.6 294-8.4 155-5.5 172-4.9 171-4.9 157-4.6 153-4.4
RECORD: 20-14 Player G-GS Bacon, D. 34-33 Beasley, M. 34-34 Rathan-Mayes, X. 33-32 Bookert, D. 33-2 Bojanovsky, B. 34-34 Mann, T. 34-0 Smith, J. 34-0 Cofer, P. 11-3 Bell, B. 33-0 Brandon, M. 33-31 Saxton, M. 11-1 Koumadje, C. 26-0 Team FSU 34 Opponents 34 PCO16-17 RECORD: 26-9 Player G-GS Bacon, D. 35-35 Isaac, J. 32-32 Rathan-Mayes, X. 35-35 Mann, T 35-34 Savoy, PJ 28-0 Ojo, M. 35-34 Forrest, T. 35-0 Walker, CJ 32-0 Angola 34-0 Smith, J. 35-3 Koumadje, C. 35-0	Min-Avg. 979-28.8 1,014-29.8 968-29.3 868-26.3 612-18.0 577-17.0 489-14.4 132-12.0 342-10.4 655-19.8 30-2.7 159-6.1 6,825 6,825 HOME: 18-4 Min-Avg. 1008-28.8 839-26.2 969-27,7 876-25.0 228-8.1 426-12.2 538-15.4 414-12.5 402-11.8 400-13.1 355-10.1	FG-FGA 197-441 185-393 131-321 107-252 75-129 73-125 72-131 13-23 39-99 37-86 6-15 13-27 948-2,042 874-1,981 0 AWAY FG-FGA 221-489 130-256 134-296 114-198 47-114 57-101 61-129 54-136 52-115 60-115 53-81	Pct. 447 447 447 447 447 448 425 581 584 430 400 481 464 442 455 558 558 453 576 412 564 473 397 452 522 6554	3P-A 32-114 55-142 39-137 59-151 0-4 4-13 2-12 0-1 23-54 2-7 4-10 0-0 220-645 265-733 NEUTRAL: 4-3 3P-A 57-171 31-89 40-124 7-23 40-100 0-0 1-8 17-56 21-50 3-10 0-1	.281 .387 .285 .391 .000 .308 .167 .000 .426 .286 .400 .000 .341 .362 .333 .348 .323 .304 .400 .000 .125 .304 .420 .000	110-154 104-128 89-115 40-53 59-85 27-59 29-41 16-19 25-45 30-55 0-0 7-17 536-771 501-728 FT-FTA 104-138 92-118 62-117 59-89 21-30 58-72 48-71 36-55 32-41 30-46 12-25	.714 .813 .774 .755 .694 .458 .707 .842 .556 .545 .000 .412 .695 .688 Pct754 .780 .663 .700 .806 .676 .655 .780 .652 .480	46-151 44-136 12-80 30-60 62-87 44-82 40-79 5-17 8-26 39-62 4-6 10-28 45-54 389-868 342-798 Of-Def. 35-112 56-195 22-90 65-94 4-19 55-57 31-63 13-33 11-44 34-65 19-46	197-5.8 180-5.3 91-2.8 90-2.7 149-4.4 126-3.7 119-3.5 22-2.0 34-1.0 101-3.1 10-0.9 38-1.5 99-2.9 1,257-37.0 1,140-33.5 Tot-Avg. 147-4.2 251-7.8 112-3.2 159-4.5 23-0.8 112-3.2 94-3.2 46-2.7 55-1.4 99-1.6 65-2.8	73-1 75-3 69-1 63-1 92-2 62-1 79-1 9-0 29-0 68-0 1-0 36-1 656-11 656-11 70-0 82-3 15-0 71-0 40-0 55-0 40-0 84-1 60-1	50 51 146 91 14 30 7 2 29 32 0 1 453 447 AT 61 37 168 58 7 7 55 44 42 17 4	74 59 83 48 39 24 36 7 22 33 1 11 4 441 464 TO 71 48 65 42 9 27 35 25 18 25 17	1 6 0 2 59 7 34 3 0 8 0 19 103 BL 4 4 4 9 4 6 1 30 5 5 2 4 30 40	33 32 33 35 55 21 21 14 4 10 19 1 0 243 180 ST 35 37 33 35 10 10 43 20 15 8 7	536-15.8 529-15.6 390-11.8 313-9.5 209-6.1 177-5.2 175-5.1 42-3.8 126-3.8 126-3.8 126-3.2 16-1.5 33-1.3 2,652-78.0 2,516-74.0 PtsAvg 603-17.2 383-12.0 370-10.6 294-8.4 155-5.5 172-4.9 171-4.9 161-4.9 157-4.6 153-4.4
RECORD: 20-14 Player G-GS Bacon, D. 34-33 Beasley, M. 34-34 Rathan-Mayes, X. 33-32 Bookert, D. 33-2 Bojanovsky, B.34-34 Mann, T. 34-0 Smith, J. 34-0 Cofer, P. 11-3 Bell, B. 33-0 Brandon, M. 33-31 Saxton, M. 11-1 Koumadje, C. 26-0 Team FSU 34 Opponents 34 2016-17 RECORD: 26-9 Player G-GS Bacon, D. 35-35 Isaac, J. 32-32 Rathan-Mayex, X5-35 Mann, T. 35-34 Savoy, PJ 28-0 OjO. M. 35-34 Forrest, T. 35-0 Walker, CJ 32-0 Angola 34-0 Smith, J. 35-3 Koumadje, C. 35-0 Allen, B. 14-0	Min-Avg. 979-28.8 1,014-29.8 968-29.3 868-26.3 612-18.0 577-17.0 489-14.4 132-12.0 342-10.4 655-19.8 30-2.7 159-6.1 6,825 6,825 HOME: 18-1 Min-Avg. 1008-28.8 839-26.2 969-27.7 876-25.0 228-8.1 426-12.2 538-15.4 414-12.5 402-11.8 460-13,1 355-10.1 86-6.1	FG-FGA 197-441 185-393 131-321 107-252 75-129 73-125 72-131 13-23 39-99 37-86 6-15 13-27 948-2,042 874-1,981 0 AWAY FG-FGA 221-489 130-256 134-296 114-198 47-114 57-101 61-129 54-136 52-115 60-115 53-81 15-32	Pct. 447 .471 .408 .425 .581 .584 .550 .565 .394 .430 .481 .464 .442 .452 .508 .452 .508 .453 .576 .412 .564 .473 .397 .452 .522 .654 .469	3P-A 32-114 55-142 39-137 59-151 0-4 4-13 2-12 0-1 23-54 2-7 4-10 0-0 220-645 265-733 NEUTRAL: 4-3 3P-A 57-171 31-89 40-124 7-23 40-100 0-0 1-8 17-56 21-50 3-10 0-1 10-23	.281 .387 .285 .391 .000 .308 .167 .000 .426 .286 .400 .000 .341 .362 Pct. .333 .348 .323 .304 .400 .000 .125 .304 .420 .300 .000	110-154 104-128 89-115 40-53 59-85 27-59 29-41 16-19 25-45 30-55 0-0 7-17 536-771 501-728 FT-FTA 104-138 92-118 62-117 59-89 21-30 58-72 48-71 36-55 32-41 30-46 12-25 2-2	.714 .813 .774 .813 .775 .694 .458 .707 .842 .556 .545 .000 .412 .695 .688 Pct754 .780 .663 .700 .806 .676 .655 .780 .655 .780 .655 .480 1.000	46-151 44-136 12-80 30-60 62-87 44-82 40-79 5-17 8-26 39-62 4-6 10-28 45-54 389-868 342-798 Of-Def. 35-112 56-195 22-90 65-94 4-19 55-57 31-63 13-33 11-44 34-65 19-46 1-5	197-5.8 180-5.3 91-2.8 90-2.7 149-4.4 126-3.7 119-3.5 22-2.0 34-1.0 101-3.1 10-0.9 38-1.5 99-2.9 1,257-37.0 1,140-33.5 Tot-Avg. 147-4.2 251-7.8 112-3.2 159-4.5 23-0.8 112-3.2 94-3.2 46-2.7 55-1.4 99-1.6 65-2.8 6-0.4	73-1 75-3 69-1 63-1 92-2 62-1 79-1 9-0 29-0 68-0 1-0 36-1 656-11 669 PF-DQ 55-1 70-1 70-0 82-3 15-0 71-0 40-0 84-1 60-1 10-0	50 51 146 91 14 30 7 2 29 32 0 1 453 447 61 37 168 58 7 7 55 44 42 17 4	74 59 83 48 39 24 36 7 22 33 1 11 4 441 464 TO 71 48 65 42 9 27 35 25 18 25 17 3	1 6 0 2 59 7 34 3 0 8 0 19 103 BL 4 49 4 6 1 30 5 2 4 4 30 40 2	33 32 33 55 21 21 14 4 10 19 1 0 243 180 ST 35 37 35 37 35 10 10 43 20 15 8 7 2	536-15.8 529-15.6 390-11.8 313-9.5 209-6.1 177-5.2 175-5.1 42-3.8 126-3.8 126-3.8 126-3.8 126-3.8 126-3.8 126-3.9 161-1.5 33-1.3 2,652-78.0 2,516-74.0 PtsAvg 603-17.2 383-12.0 370-10.6 294-8.4 155-5.5 172-4.9 157-4.6 153-4.4 118-3.5 42-3.0
RECORD: 20-14 Player G-GS Bacon, D. 34-33 Beasley, M. 34-34 Rathan-Mayes, X. 33-32 Bookert, D. 33-2 Bojanovsky, B.34-34 Mann, T. 34-0 Smith, J. 34-0 Cofer, P. 11-3 Bell, B. 33-0 Brandon, M. 33-31 Saxton, M. 11-1 Koumadje, C. 26-0 Team FSU 34 Opponents 34 2016-17 RECORD: 26-9 Player G-GS Bacon, D. 35-35 Isaac, J. 32-32 Rathan-Mayes, X. 35-35 Mann, T. 35-34 Savoy, P.J 28-0 OjO. M. 35-34 Forrest, T. 35-0 Walker, C.J 32-0 Angola 34-0 Smith, J. 35-3 Koumadje, C. 35-0 Allen, B. 14-0 Cofer, P. 32-2	Min-Avg. 979-28.8 1,014-29.8 968-29.3 868-26.3 612-18.0 577-17.0 489-14.4 132-12.0 342-10.4 655-19.8 30-2.7 159-6.1 6,825 6,825 HOME: 18-4 Min-Avg. 1008-28.8 839-26.2 969-27,7 876-25.0 228-8.1 426-12.2 538-15.4 414-12.5 402-11.8 400-13.1 355-10.1	FG-FGA 197-441 185-393 131-321 107-252 75-129 73-125 72-131 13-23 39-99 37-86 6-15 13-27 948-2,042 874-1,981 0 AWAY FG-FGA 221-489 130-256 134-296 114-198 47-114 57-101 61-129 54-136 52-115 60-115 53-81	Pct. 447 447 447 447 447 448 425 581 584 430 400 481 464 442 455 558 558 453 576 412 564 473 397 452 522 6554	3P-A 32-114 55-142 39-137 59-151 0-4 4-13 2-12 0-1 23-54 2-7 4-10 0-0 220-645 265-733 NEUTRAL: 4-3 3P-A 57-171 31-89 40-124 7-23 40-100 0-0 1-8 17-56 21-50 3-10 0-1	.281 .387 .285 .391 .000 .308 .167 .000 .426 .286 .400 .000 .341 .362 .333 .348 .323 .304 .400 .000 .125 .304 .420 .000	110-154 104-128 89-115 40-53 59-85 27-59 29-41 16-19 25-45 30-55 0-0 7-17 536-771 501-728 FT-FTA 104-138 92-118 62-117 59-89 21-30 58-72 48-71 36-55 32-41 30-46 12-25	.714 .813 .774 .755 .694 .458 .707 .842 .556 .545 .000 .412 .695 .688 Pct754 .780 .663 .700 .806 .676 .655 .780 .652 .480	46-151 44-136 12-80 30-60 62-87 44-82 40-79 5-17 8-26 39-62 4-6 10-28 45-54 389-868 342-798 Of-Def. 35-112 56-195 22-90 65-94 4-19 55-57 31-63 13-33 11-44 34-65 19-46 1-5 21-41	197-5.8 180-5.3 91-2.8 90-2.7 149-4.4 126-3.7 119-3.5 22-2.0 34-1.0 101-3.1 10-0.9 38-1.5 99-2.9 1,257-37.0 1,140-33.5 Tot-Avg. 147-4.2 251-7.8 112-3.2 159-4.5 23-0.8 112-3.2 94-3.2 46-2.7 55-1.4 99-1.6 65-2.8 6-0.4 62-1.9	73-1 75-3 69-1 63-1 92-2 62-1 79-1 9-0 29-0 68-0 1-0 36-1 656-11 656-11 70-0 82-3 15-0 71-0 40-0 55-0 40-0 84-1 60-1	50 51 146 91 14 30 7 2 29 32 0 1 453 447 AT 61 37 168 58 7 7 55 44 42 17 4	74 59 83 48 39 24 36 7 22 33 1 11 4 4411 464 TO 71 48 65 42 9 27 35 25 18 25 17 3 25	1 6 0 2 59 7 34 3 0 8 0 19 103 BL 4 4 4 9 4 6 1 30 5 5 2 4 30 40	33 32 33 35 55 21 21 14 4 10 19 1 0 243 180 ST 35 37 33 35 10 10 43 20 15 8 7	536-15.8 529-15.6 390-11.8 313-9.5 209-6.1 177-5.2 175-5.1 42-3.8 126-3.8 126-3.8 126-3.2 16-1.5 33-1.3 2,652-78.0 2,516-74.0 PtsAvg 603-17.2 383-12.0 370-10.6 294-8.4 155-5.5 172-4.9 171-4.9 161-4.9 157-4.6 153-4.4
RECORD: 20-14 Player G-GS Bacon, D. 34-33 Beasley, M. 34-34 Rathan-Mayes, X. 33-32 Bookert, D. 33-2 Bojanovsky, B.34-34 Mann, T. 34-0 Smith, J. 34-0 Smith, J. 34-0 Serick, B. 33-0 Brandon, M. 33-31 Saxton, M. 11-1 Koumadje, C. 26-0 Team FSU 34 Opponents 34 POIG-17 RECORD: 26-9 Player G-GS Bacon, D. 35-35 Isaac, J. 32-32 Rathan-Mayes, X. 35-35 Mann, T 35-34 Savoy, PJ 28-0 OjO. M. 35-34 Forrest, T. 35-0 Walker, CJ 32-0 Angola 34-0 Smith, J. 35-3 Koumadje, C. 35-0 Allen, B. 14-0 Cofer, P. 32-2	Min-Avg. 979-28.8 1,014-29.8 968-29.3 868-26.3 612-18.0 577-17.0 489-14.4 132-12.0 42-10.4 655-19.8 30-2.7 159-6.1 6,825 6,825 HOME: 18-1 Min-Avg. 108-28.8 339-26.2 969-27,7 876-25.0 228-8.1 426-12.2 538-15.4 414-12.5 402-11.8 400-13.1 355-10.1 86-6.1 399-12.5	FG-FGA 197-441 185-393 131-321 107-252 75-129 73-125 72-131 13-23 39-99 37-86 6-15 13-27 948-2,042 874-1,981 0 AWAY FG-FGA 221-489 130-256 134-296 114-198 47-114 57-101 61-129 54-136 52-115 60-115 53-81 15-32 38-84	Pct. 4471 408 425 581 584 430 400 481 442 550 565 394 430 400 481 464 442 656 664 473 397 452 564 469 452	3P-A 32-114 55-142 39-137 59-151 0-4 4-13 2-12 0-1 23-54 2-7 4-10 0-0 220-645 265-733 NEUTRAL: 4-3 3P-A 57-171 31-89 40-124 7-23 40-100 0-0 1-8 17-56 21-50 3-10 0-1 10-23 6-16	.281 .387 .285 .391 .000 .308 .167 .000 .426 .286 .400 .000 .341 .362 .333 .348 .323 .304 .400 .000 .125 .304 .420 .000 .000 .125 .304 .426 .305 .306 .306 .306 .306 .306 .306 .306 .306	110-154 104-128 89-115 40-53 59-85 27-59 29-41 16-19 25-45 30-55 0-0 7-17 536-771 501-728 FT-FTA 104-138 92-118 62-117 59-89 21-30 58-72 48-71 36-55 32-41 30-46 12-25 2-2 12-20	7.14 8.13 7.74 8.13 7.75 6.94 4.58 7.07 8.42 5.56 5.45 5.000 4.12 6.95 6.688 Pct. 7.54 7.80 6.63 7.00 8.06 6.67 6.655 7.80 6.655 7.80 6.652 4.80 1.000 6.00	46-151 44-136 12-80 30-60 62-87 44-82 40-79 5-17 8-26 39-62 4-6 10-28 45-54 389-868 342-798 Of-Def. 35-112 56-195 22-90 65-94 4-19 55-57 31-63 13-33 11-44 34-65 19-46 1-5 21-41 42-51	197-5.8 180-5.3 91-2.8 90-2.7 149-4.4 126-3.7 119-3.5 22-2.0 34-1.0 101-3.1 10-0.9 38-1.5 99-2.9 1,257-37.0 1,140-33.5 Tot-Avg. 147-4.2 251-7.8 112-3.2 159-4.5 23-0.8 112-3.2 46-2.7 55-1.4 99-1.6 65-2.8 6-0.4 62-1.9 93-2.7	73-1 75-3 69-1 63-1 92-2 62-1 79-1 9-0 29-0 68-0 1-0 36-1 656-11 669 PF-DQ 55-1 70-0 82-3 15-0 40-0 55-0 40-0 84-1 60-1 10-0 32-0	50 51 146 91 14 30 7 2 29 32 0 1 453 447 AT 61 37 168 58 7 7 55 44 42 17 4 4 7	74 59 83 48 39 24 36 7 22 33 1 11 4 441 464 70 71 48 65 42 9 27 35 25 18 25 5 5	1 6 0 2 59 7 34 3 0 8 8 0 19 103 BL 4 9 4 6 1 30 5 2 4 30 40 2 3 3	33 32 33 35 55 21 21 14 4 10 19 1 0 243 180 ST 35 37 33 35 10 43 20 15 8 7 2 4	536-15.8 529-15.6 390-11.8 313-9.5 209-6.1 177-5.2 175-5.1 42-3.8 126-3.8 126-3.2 16-1.5 33-1.3 2,652-78.0 2,516-74.0 PtsAvg 603-17.2 383-12.0 370-10.6 294-8.4 155-5.5 172-4.9 171-4.9 161-4.9 161-4.9 167-4.6 153-4.4 118-3.5 42-3.0 94-2.9
RECORD: 20-14 Player G-GS Bacon, D. 34-33 Beasley, M. 34-34 Rathan-Mayes, X. 33-32 Bookert, D. 33-2 Bojanovsky, B.34-34 Mann, T. 34-0 Smith, J. 34-0 Cofer, P. 11-3 Bell, B. 33-0 Brandon, M. 33-31 Saxton, M. 11-1 Koumadje, C. 26-0 Team FSU 34 Opponents 34 2016-17 RECORD: 26-9 Player G-GS Bacon, D. 35-35 Isaac, J. 32-32 Rathan-Mayes, X. 35-35 Mann, T. 35-34 Savoy, P.J 28-0 OjO. M. 35-34 Forrest, T. 35-0 Walker, C.J 32-0 Angola 34-0 Smith, J. 35-3 Koumadje, C. 35-0 Allen, B. 14-0 Cofer, P. 32-2	Min-Avg. 979-28.8 1,014-29.8 968-29.3 868-26.3 612-18.0 577-17.0 489-14.4 132-12.0 342-10.4 655-19.8 30-2.7 159-6.1 6,825 6,825 HOME: 18-1 Min-Avg. 1008-28.8 839-26.2 969-27.7 876-25.0 228-8.1 426-12.2 538-15.4 414-12.5 402-11.8 460-13,1 355-10.1 86-6.1	FG-FGA 197-441 185-393 131-321 107-252 75-129 73-125 72-131 13-23 39-99 37-86 6-15 13-27 948-2,042 874-1,981 0 AWAY FG-FGA 221-489 130-256 134-296 114-198 47-114 57-101 61-129 54-136 52-115 60-115 53-81 15-32	Pct. 447 .471 .408 .425 .581 .584 .550 .565 .394 .430 .481 .464 .442 .452 .508 .452 .508 .453 .576 .412 .564 .473 .397 .452 .522 .654 .469	3P-A 32-114 55-142 39-137 59-151 0-4 4-13 2-12 0-1 23-54 2-7 4-10 0-0 220-645 265-733 NEUTRAL: 4-3 3P-A 57-171 31-89 40-124 7-23 40-100 0-0 1-8 17-56 21-50 3-10 0-1 10-23	.281 .387 .285 .391 .000 .308 .167 .000 .426 .286 .400 .000 .341 .362 Pct. .333 .348 .323 .304 .400 .000 .125 .304 .420 .300 .000	110-154 104-128 89-115 40-53 59-85 27-59 29-41 16-19 25-45 30-55 0-0 7-17 536-771 501-728 FT-FTA 104-138 92-118 62-117 59-89 21-30 58-72 48-71 36-55 32-41 30-46 12-25 2-2	.714 .813 .774 .813 .775 .694 .458 .707 .842 .556 .545 .000 .412 .695 .688 Pct754 .780 .663 .700 .806 .676 .655 .780 .655 .780 .655 .480 1.000	46-151 44-136 12-80 30-60 62-87 44-82 40-79 5-17 8-26 39-62 4-6 10-28 45-54 389-868 342-798 Of-Def. 35-112 56-195 22-90 65-94 4-19 55-57 31-63 13-33 11-44 34-65 19-46 1-5 21-41	197-5.8 180-5.3 91-2.8 90-2.7 149-4.4 126-3.7 119-3.5 22-2.0 34-1.0 101-3.1 10-0.9 38-1.5 99-2.9 1,257-37.0 1,140-33.5 Tot-Avg. 147-4.2 251-7.8 112-3.2 159-4.5 23-0.8 112-3.2 94-3.2 46-2.7 55-1.4 99-1.6 65-2.8 6-0.4 62-1.9	73-1 75-3 69-1 63-1 92-2 62-1 79-1 9-0 29-0 68-0 1-0 36-1 656-11 669 PF-DQ 55-1 70-1 70-0 82-3 15-0 71-0 40-0 84-1 60-1 10-0	50 51 146 91 14 30 7 2 29 32 0 1 453 447 61 37 168 58 7 7 55 44 42 17 4	74 59 83 48 39 24 36 7 22 33 1 11 4 4411 464 TO 71 48 65 42 9 27 35 25 18 25 17 3 25	1 6 0 2 59 7 34 3 0 8 0 19 103 BL 4 49 4 6 1 30 5 2 4 4 30 40 2	33 32 33 55 21 21 14 4 10 19 1 0 243 180 ST 35 37 35 37 35 10 10 43 20 15 8 7 2	536-15.8 529-15.6 390-11.8 313-9.5 209-6.1 177-5.2 175-5.1 42-3.8 126-3.8 126-3.8 126-3.8 126-3.8 126-3.8 126-3.9 161-1.5 33-1.3 2,652-78.0 2,516-74.0 PtsAvg 603-17.2 383-12.0 370-10.6 294-8.4 155-5.5 172-4.9 157-4.6 153-4.4 118-3.5 42-3.0



YEAR-BY-YEAR LEADERS

YEAR-BY-YEAR TEAM LEADERS

			Scoring						Blocked				Field		Free
Year	Points		Average	- 1	Rebounds		Assists		Shots		Steals	(Goal %	1	Throw %
1967-68	508 Dave Cowens	18.8	Dave Cowens	456					1			.555	Jan Gies	.840	Randy Cable
1968-69	508 Dave Cowens	20.3	Dave Cowens	437	Dave Cowens	155	Skip Young					.620	Jan Gies	.750	Dale Klay
1969-70	463 Dave Cowens	17.8	Dave Cowens	447	Dave Cowens	127	Skip Young					.636	Willie Williams	.895	Ken Macklin
1970-71	589 Ron King	22.7	Ron King	390	Reggie Royals	227	Otto Petty					.534	Vernell Ellzy	.833	Greg Samuels
1971-72	573 Ron King	17.9	Ron King	351	Reggie Royals	173	Otto Petty		NIA		NIA.	.538	Larry Gay	.754	Ron King
1972-73	430 Reggie Royals	16.5	Reggie Royals	265	Reggie Royals	202	Otto Petty		NA		NA	.580	Lawrence McCray	.700	Otis Cole
1973-74	440 Larry Warren	16.9	Larry Warren	254	Lawrence McCray	96	Otis Cole					.551	Greg Grady	.814	Eugene Harris
1974-75	400 Larry Warren	16.0	Larry Warren	267	Greg Grady	110	Wayne Smalls					.581	Greg Grady	.778	Larry Warren
1975-76	390 David Thompson	14.4	David Thompson	203	Greg Grady & David Thompson	91	Carlton Byrd					.638	Harry Davis	.759	Eugene Harris
1976-77	500 David Thompson	18.5	David Thompson	212	Harry Davis	159	Carlton Byrd	20	David Thompson	56	David Thompson	.567	Harry Davis	.838	Wayne Smalls
1977-78	546 Harry Davis	19.5	Harry Davis	211	David Thompson	166	Tony Jackson	14	Murray Brown	73	Tony Jackson	.577	Harry Davis	.816	Kris Anderson
									& Harry Davis						
1978-79	629 Murray Brown	21.7	Murray Brown	242	Murray Brown	158	Tony Jackson	25	Murray Brown	58	Tony Jackson	.691	Murray Brown		Kris Anderson
1979-80	635 Mickey Dillard	20.4	Mickey Dillard	245	Elvis Rolle	213	Tony Jackson	42	Elvis Rolle	65	Tony Jackson	.646	Murray Brown		
1980-81	515 Mickey Dillard	18.3	Mickey Dillard	257	Elvis Rolle	91	Mickey Dillard & Bobby Parks	47	Elvis Rolle	52	Mickey Dillard	.593	Kris Anderson	.794	Mickey Dillard
1981-82	523 Mitchell Wiggins	23.8	Mitchell Wiggins	213	Mitchell Wiggins	111	Tony William	20	Oren Gilmore	66	Tony William	.574	Mitchell Wiggins	.825	Tony William
1982-83	544 Mitchell Wiggins	22.7	Mitchell Wigging	196	Mitchell Wiggins	156	Tony William	9	Maurice Myrick	75	Tony William	.538	Michael Johnson	.770	Granville Arnold
1983-84	626 Alton Lee Gipson	20.2	Alton Lee Gipson	208	Alton Lee Gipson	215	Tony William	23	Randy Allen	70	Dean Shaffer	.574	Dean Shaffer	.842	Granville Arnold
1984-85	568 Alton Lee Gipson	18.9	Alton Lee Gipson	234	Alton Lee Gipson	171	Dean Shaffer	47	Alton Lee Gipson	81	Dean Shaffer	.612	Jerome Fitchett	.727	Joe Farrar
1985-86	486 Pee Wee Barber	16.8	Pee Wee Barber	163	Randy Allen	146	Pee Wee Barber	30	Randy Allen	52	Pee Wee Barber	.615	Jerome Fitchett	.808	LaRae Davis
1986-87	576 Pee Wee Barber	19.2	Pee Wee Barber	235	Randy Allen	144	Pee Wee Barber	26	Jerome Fitchett	38	Pee Wee Barber	.572	Jerome Fitchett	.819	Jerome Fitchett
1987-88	546 George McCloud	18.2	George McCloud	269	Tat Hunter	105	George McCloud	20	Jerome Fitchett	45	Tharon Mayes	.590	Michael Polite	.891	Brad Johnson
1988-89	683 George McCloud	22.8	George McCloud	249	Tat Hunter	125	George McCloud	20	Tat Hunter	53	George McCloud	.570	Tat Hunter	.875	George McCloud
1989-90	559 Tharon Mayes	23.3	Tharon Mayes	262	Michael Polite	93	Tharon Mayes	36	Rodney Dobard	52	Tharon Mayes	.582	Michael Polite	.833	Tharon Mayes
1990-91	524 Doug Edwards	16.4	Doug Edwards	273	Michael Polite	103	Charlie Ward	47	Rodney Dobard	71	Charlie Ward	.570	Rodney Dobard	.713	
1991-92	570 Sam Cassell	18.4	Sam Cassell	271	Doug Edwards	122	Charlie Ward	46	Rodney Dobard	75	Charlie Ward	.624	Rodney Dobard		Chuck Graham
1992-93	675 Bob Sura	19.9	Bob Sura	290	Doug Edwards	170	Sam Cassell	111	Rodney Dobard	97	Sam Cassell	.572	Rodney Dobard	.759	Sam Cassell
1993-94	573 Bob Sura	21.2	Bob Sura	213	Bob Sura	121	Bob Sura	54	Andre Reid	65	Bob Sura	.518	Kirk Luchman	.759	Chuck Graham
1994-95	502 Bob Sura	18.6	Bob Sura	210	Corey Louis	146	Bob Sura	74	Corey Louis	49	Bob Sura	.541	Andre Reid	.810	Derrick Carroll
1995-96	494 James Collins	18.3	James Collins	172	Kirk Luchman	131	LaMarr Greer	43	Corey Louis	62		.626	Kirk Luchman	.707	Scott Shepherd
1996-97	514 James Collins	16.6	James Collins	194	Randell Jackson	184	Kerry Thompson	46	Randell Jackson	55	James Collins	.516	Kirk Luchman	.730	Kirk Luchman
1997-98	394 Randell Jackson	12.7	Randell Jackson	225	Corey Louis	172	Kerry Thompson	50	Corey Louis	59	Terrell Baker	.556	Corey Louis	.798	Terrell Baker
1998-99	481 Ron Hale	16.0	Ron Hale	168	Ron Hale	181	Delvon Arrington	27	Ron Hale	80	Terrell Baker	.605	Damous Anderson	.800	Ron Hale
1999-00	438 Ron Hale	15.6	Ron Hale	137	Oliver Simmons	182	Delvon Arrington	43	David Anderson	44	Delvon Arrington	.508	Damous Anderson	.755	Ron Hale
2000-01	344 Delvon Arrington	11.5	Delvon Arrington	179	Michael Joiner	143	Delvon Arrington	44	Mike Mathews	56	Delvon Arrington	.484	Nigel Dixon	.808	Andrew Wilson
2001-02	434 Monte Cummings	15.5	Monte Cummings	180	Nigel Dixon	182	Delvon Arrington	34	Mike Mathews	61	Delvon Arrington	.528	Monte Cummings	.806	A. Waleskowski
2002-03	495 Tim Pickett	17.1	Tim Pickett	165	Tim Pickett	97	Todd Galloway	34	Trevor Harvey	82	Tim Pickett	.590	Trevor Harvey	.865	Tim Pickett
2003-04	543 Tim Pickett	16.5	Tim Pickett	178	A. Waleskowski	125	Nate Johnson	22	A. Waleskowski	82	Tim Pickett	.551	Alexander Johnson	.815	Anthony Richardson
2004-05	362 Von Wafer	12.5	Von Wafer	136	A. Waleskowski	92	Todd Galloway	18	Al Thornton	35	Todd Galloway	.543	Al Thornton	.822	Anthony Richardson
2005-06	484 Al Thornton	16.1	Al Thomton	216	Alexander Johnson	93	Todd Galloway	30	Alexander Johnson	48	Todd Galloway	.540	Alexander Johnson	.788	Ralph Mims
2006-07	690 Al Thornton	19.7	Al Thomton	251	Al Thornton	110	Isaiah Swann	40	Al Thornton	53	Al Thomton	.530	Al Thornton	.805	Ralph Mims
2007-08	524 Toney Douglas	15.4	Toney Douglas	248	Eche Uchefu	98	Toney Douglas	33	Eche Uchefu	90	Toney Douglas	.531	Ryan Reid		Uche Echefu
2008-09	751 Toney Douglas	21.5	Toney Douglas	197	Solomon Alabi	102	Toney Douglas	73	Solomon Alabi	63	Toney Douglas	.540	Solomon Alabi	.848	
2009-10 2010-11	374 Solomon Alabi 367 Chris Singleton	11.7 13.1	Solomon Alabi	223 201	Chris Singleton Bernard James	122 121	Derwin Kitchen Derwin Kietchen	75 82	Solomon Alabi Bernard James	71	Chris Singleton Derwin Kitchen	.534 .657	Solomon Alabi	.794 .828	Solomon Alabi Okaro White
			Chris Singleton							56			Bernard James	.846	
2011-12	489 Michael Snaer	14.0	Michael Snaer	283	Bernard James	152	Luke Loucks	82	Bernard James	46		.606	Bernard James		Michael Snaer
2012-13	489 Michael Snaer	14.8	Michael Snaer	201	Okaro White	82	Michael Snaer	38	Okaro White	33	& Okaro White	.511	Kiel Turpin & Okaro White	.817	Michael Snaer
2013-14	522 Aaron Thomas	14.8	Aaron Thomas	243	Okaro White	102	Devon Bookert	67	Boris Bojanvosky	57		.588	Boris Bojanovsky	.873	lan Miller
2014-15	476 Xavier Rathan-Mayes		Xavier Rathan-Mayes	183	Montay Brandon	137	Xavier Rathan-Mayes	44	Boris Bojanovsky	36	Montay Brandon	.559	Boris Bojanovsky	.808	Devon Bookert
2015-16	536 Dwayne Baconb	15.8	Dwayne Bacon	197	.,	146	Xavier Rathan-Mayes	59	Boris Bojanovsku	55	Devon Bookert	.584	Terance Mann	.813	
2016-17	603 Dwayne Bacon	17.2	Dwayne Bacon	251	Jonathan isaac	168	Xavier Rathan-Mayes	49	Jonathan Isaac	43	Trent Forrest	.654	Cbrist Koumadje	.806	Michael Ojo



Tharon Mayes led Florida State with a 23.3 points per game scoring average during the 1990 season. Xavier Rathan-Mayes, his son, led the Seminoles with a 14.9 points per game scoring average in 2014-15. Tharon and Xavier are the only father-son duo to both lead an ACC team in scoring in a single season.



David Thompson, the 21st all-time leading scorer in school history, was the Seminoles' leading scorer on Florida State's 1976-77 team that scored a school record 138 points against Baptist College on February 5, 1977.

FLORIDA STATE

SEASON TEAM RECORDS

SINGLE GAME

MOST POINTS - HOME

- 138 vs. Baptist, 1976–77 134 vs. Valdosta State, 1971–72
- 133 vs. Central Florida, 1988–89
- 125 vs. South Dakota, 1970-71
- 5. 122 vs. Miami 1967-68
 - 122 vs. Clemson, 1969-70
 - 122 vs. Samford, 1970-71

MOST POINTS - AWAY

- 123 at Tampa, 1961-62
- 121 at Pepperdine, 1969-70
- 116 at Tampa, 1960-61
- 112 at Miami, 1969-70 5. 111 at Miami, 1968-69

MOST POINTS - NEUTRAL

- 130 vs. LSU. 1967-68
- 117 vs. Southern Mississippi, 1970-71
- 3. 112 vs. Arkansas, 1988-89
- 108 vs. Furman, 1956-57 5.
- 108 vs. Tulane, 1969-70

MOST POINTS — BOTH TEAMS

- 230 FSU 130. LSU. 100. 1967-68
- 222 Jacksonville 114, FSU 108, 1970-71
- 220 FSU 114, Miami 106, 1970-71 4. 219 - FSU 117, USM 102, 1986-87
- 219 Georgia Tech 111, FSU, 108, 1998-99

HIGHEST MARGIN OF VICTORY

- 69 FSU 134, Valdosta, 65, 1971–72 67 FSU 139, Baptist 72, 1976–77
- 64 FSU 121, Tampa, 57, 1965-66
- 60 FSU 125, South Dakota 65, 70-71 5 58 - FSU 108, Georgia Tech 50, 71-72

MOST POINTS ALLOWED

- 115 at North Carolina, 1965-66
- 114 at Jacksonville, 1970–71 113 at Jacksonville, 1973–74
- 112 at Miami (Fla.), 1965-66
- 110 vs. Beloit, 1954-55
- 110 at Miami, 1966-67

FEWEST POINTS ALLOWED

- 21 vs. Mississippi College, 1948-49 24 vs. Mississippi College, 1949-50
- 27 vs. Troy State, 1949–50 34 vs. Samford, 1972–73
- 34 vs. Memphis State, 1978-79 34 vs. Alabama A&M, 2009-10

FIELD GOALS MADE

- 56 vs. Baptist, 1976-77
- 55 vs. Valdosta State, 1971-72 54 vs. South Dakota, 1970-71
- 3 54 vs. Samford, 1970-71
- 53 vs. Valdosta, 1968-69
- 53 vs. Central Florida, 1988-89

FIELD GOALS ATTEMPTED

- 120 vs. Beloit College, 1954-55 2 115 vs. LSU. 1965-66
- 111 vs. Valdosta, 1968–69 3
- 110 vs. Valdosta, 1971-72
- 109 vs. Valdosta, 1970-71

FIELD GOAL PERCENTAGE

- .727 vs. Minnesota (48-66), 1979-80
- .724 vs. Georgia Southern (42-58), 75-76
- .717 vs. Biscayne (43–60), 1975–76 .717 vs. UNC Asheville (43–60), 1991–92
- .709 vs. St. Joseph's (32-46), 1984-85

FREE THROWS MADE

- 42 vs. Cincinnati, 1988–89
- 39 vs. Florida Atlantic, 1993-94
- 3 38 vs. Stetson, 1956-57
- 37 vs. Marquette, 1980-81
- 36 vs. Georgia, 1957–58

FREE THROWS ATTEMPTED

- 53 vs. Stetson, 1957-58
- 52 vs. Arkansas, 1988–89
- 52 vs. Cincinnati, 1988-89
- 49 vs. Miami, 1989-90 48 vs. Georgia, 1957-58
 - 48 vs. Florida International, 1987-88

FREE THROW PCT. (MINIMUM 10 ATTEMPTS)

- 1.000 vs. Wake Forest (11-11), 1996-97 1.000 vs. Wake Forest (11–11), 2002–03 1.000 vs. Maryland (10-10), 2007-08
- 1.000 vs. Akron (10-10), 2007-08 .952 vs. Duquesne (20–21), 1964–65

THREE-POINT FG MADE

- 20 vs. Maine, 2007-08 17 at Stetson, 2003-04
- 17 vs. Nicholls State, 2016-17
 - 17 vs. Clemson, 2016-17
- 16 vs. Maryland, 2013-14
- 15 at North Carolina, 2003-04 15 at Wichita State, 2003-04

THREE-POINT FG ATTEMPTED

- 39 at Wichita State, 2003-04
- 37 at North Carolina, 2003-04 37 vs. Butler. 2005-06
- 35 vs. Maine, 2007-08
- 34 vs. Maryland, 1994-95

3-POINT FG PERCENTAGE

- .800 (8-10) vs. Memphis State, 1987-88 .700 (7–10) vs. Duke, 2000–01
- .692 (9-13) vs. Jacksonville, 1999-00
- .692 (9-13) vs. Alabama A&M (2009-10)
- 5 .668 (11-16) vs. Georgetown, 2013-14

REBOUNDS

- 84 vs. LSU, 1967-68
- 2.
- 82 vs. Valdosta, 1970–71 76 vs. Georgetown, 1969–70 76 vs. Wisconsin–Milwaukee, 1970–71
- 5. 72 vs. Valdosta, 1968-69

STEALS

3.

- 21 vs. Tulane, 1984-85
- 19 vs. Tulane, 1977-78
- 19 vs. Rice, 1996–97 19 vs. Butler, 1996-97

18 vs. Saint Leo, 1981-82

- 18 vs. NC State, 1995-96
- 18 vs. Nicholls State, 2003-04
- 18 vs. Nicholls State, 2007-08

BLOCKED SHOTS

- 15 vs. Florida Atlantic, 1994–95 15 at Virginia Tech, 2011-12
- 15 vs. USF. 2014-15
- 14 vs. Maryland, 1994–95
 - 14 vs. South Alabama, 2011-12
- 13 vs. UNC Greensboro, 1993-94 13 at Mercer 2009-10
 - 13 at Maryland, 2012-13

ASSISTS

- 36 vs. Baptist College, 1976-77
- 34 vs. Valdosta, 1971–72
- 32 vs. Eastern Kentucky, 1971-72
 - 32 vs. Cal State Bakersfield, 1973-74
 - 32 vs. Nicholls State, 2016-17
- 31 vs. South Dakota, 1970-71

31 vs. South Alabama, 1971-72

MOST FOULS

- 36 vs. NC State, 1995-96
- 35 vs. Florida, 1964-65
- 34 vs. Memphis State, 1959–60 33 vs. Vanderbilt, 1986–87
- 32 vs. Alabama, 1964-65
- 32 vs. Florida, 1967-68
- 32 vs. Missouri 1976-77
- 32 vs. San Diego State, 1982–83
- 32 vs. lowa, 1987-88

FEWEST FOULS

- 7 vs. Connecticut, 1972–73
- 8 vs. Southern Mississippi, 1990-91

 - 9 vs. Stetson, 1971–72 9 vs. Louisville, 1984–85
 - 9 vs. Radford, 1995-96 9 vs. Marist, 1996-97

SEASON

MOST	POINTS	
1.	3,020	1992-93 (35 Games)
2.	2,873	2016-17 (35 Games)
3.	2.781	1971-72 (32 Games)

1988-89 (30 Games)

2015-16 (34 Games)

1962-63 (25 Games)

2,739 5 2 652

MOST	POINTS PE	R GAME
1.	91.7	1969-70 (26 Games)
2.	91.5	1970-71 (26 Games)
3.	91.3	1988-89 (30 Games)
4.	90.3	1967-68 (27 Games)

5 88.3 1954-55 (26 Games)

1.680

5

FEWEST POINTS ALLOWED						
1.	1,427	1949-50 (25 Games)				
2.	1,567	1961-62 (23 Games)				
3.	1,595	1951-52 (23 Games)				
4	1 678	1952_53 (22 Games)				

FEWEST POINTS ALLOWED PER GAME

1.	57.1	1949-50 (25 Games)
2.	60.4	2009-10 (32 Games)
3.	62.0	2010-11 (34 Games)
4.	62.9	2011-12 (35 Games)
5.	63.6	1950-51 (27 Games)

HIGHE	EST MARGIN	OF VICTORY
1.	16.5	1969-70 (26 Games)
2.	15.5	1971–72 (32 Games)
3.	15.0	1975–76 (27 Games)
4.	11.9	1967-68 (27 Games)
5.	11.4	1974–75 (26 Games)

FIELD	GOALS MADE	
1.	1,145	1992-93 (35 Games)
2.	1,110	1971-72 (32 Games)
3.	1,036	2016-17 (35 Games)
4.	999	1988-89 (30 Games)

5. 1970–71 (26 Games) 990

FIELD GOALS ATTEMPTED						
1.	2,372	1971-72 (32 Games				
2.	2,315	1992-93 (35 Games				
3.	2,164	1954-55 (26 Games				
4	2 146	2016 17 (25 Compo				

5. 2 082 1970-71 (26 Games)

FIELD	O GOAL PERO	ENTAGE
1.	.532	1979-80 (31 Games)
2.	.529	1983-84 (31 Games)
3.	.512	1961-62 (23 Games)
4.	.510	1978-79 (29 Games)

1984-85 (29 Games)

5 509

FREE 1	THROWS MADE	
1.	707	1954-55 (26 Games)
2.	617	2013-14 (36 Games)
3.	568	2016-17 (35 Games)
4.	561	1971-72 (32 Games

5 560 1988-89 (30 Games) EDEC TUDOWS ATTEMPTED

1 11	LL IIIIOWO AI ILIII	ILU
1.	982	1954-55 (26 Games)
2.	855	2013-14 (36 Games)
3.	824	2016-17 (35 Games)
4.	809	1990-91 (32 Games)
5	907	1002 02 (25 Comos)

FREE THROW PERCENTAGE

1.	.773	2007-08 (34 Games)
2.	.755	2006-07 (35 Games)
3.	.735	2012-13 (34 Games)
4.	.729	1967–68 (27 Games)
5.	.727	1963-64 (28 Games)
	.727	1988-89 (25 Games)

TI

HRE	E-POINT FG I	MADE
	296	2003-04 (33 Games)
	237	2006-07 (35 Games)
	234	2007-08 (34 Games)
	233	2016-17 (35 Games)

4. 5. 2015-16 (34 Games) 220

THI	REE-POINT FG A	TTEMPTED
1.	788	2003-04 (33 Games)
2.	665	2007-08 (34 Games)
3.	671	2016-17 (35 Games)
4.	645	2015-16 (34 Games)

5. 634 2010-11 (34 Games)

3-POI	NT FG PERCI	ENTAGE
1.	.437	1987-88 (30 Games)
2.	.416	1986-87 (30 Games)
3.	.380	2006-07 (35 Games)
	.380	2013-14 (36 Games)
5	276	2002 04 (22 Campa)

2005-06 (31 Games)

2007-08 (34 Games) 2008-09 (35 Games)

.376

REBO	UNDS	
1.	1,608	1971-72 (32 Games)
2.	1,451	1969-70 (26 Games)
3.	1,422	1954-55 (26 Games)
4.	1,388	1967-68 (27 Games)
	1,388	1970-71 (26 Games)

1.388 REPOLINDS PER GAME

IVEDO	ONDO I EIX	OAIIIL
1.	55.4	1969-70 (26 Games)
2.	54.6	1954–55 (26 Games)
3.	53.4	1970–71 (26 Games)
4.	52.2	1959-60 (25 Games)
5.	52.0	1958–59 (23 Games)
STEA	LS	
1.	322	1992-93 (35 Games)
2.	291	2003-04 (33 Games)
3.	290	1991–92 (32 Games)

DI OCKED CHOTO

BLUC	VED SUDIS	
1.	210	1992-93 (35 Games)
2.	213	2011-12 (35 Games)
3.	203	2010-11 (34 Games)
4.	202	2008-09 (35 Games)
5.	200	2009-10 (32 Games)

ASSIS	STS	
1.	634	1971-72 (33 Games
2.	568	1851-52 (25 Games
3.	534	1983-84 (31 Games
4.	513	1972-73 (26 Games
5	511	2016-17 (35 Games

2016-17 (35 Games)

2008-09 (35 Games)

2015-16 (34 Games)

2011-12 (35 Games)

2010-11 (34 Games)

MOST FOULS 684 657

656

653

651

3.

4

5

FEWE	ST FOULS	
1.	383	1961-62 (23 Games)
2.	436	1968-69 (26 Games)
3.	451	1960-61 (24 Games)
4.	452	1972-73 (26 Games)
5.	462	1970-71 (26 Games)

FLORIDA STATE

MISC./TUCKER CENTER RECORDS

MISCELLANEOUS RECORDS

SINGLE GAME

Largest Winning Margin on the Road - 41 vs. Jacksonville (106-65), 1967-68 Largest Winning Margin at Home - 69 vs. Valdosta State (134-65), 1971-72 Most Points Scored in First Half - 70 vs. Pepperdine (121-83), 1969-70 Most Points Scored in Second Half - 78 vs. LSU (130-100), 1967-68 Fewest Points Allowed at Home - 21 vs. Mississippi College (53-21), 1948-49 Fewest Points Allowed on the Road - 34 vs. Samford (47-34), 1972-73 Fewest Points Allowed at a Neutral Site – 42 vs. Chicago State (47-42), 2003-04 Most Points Allowed at Home - 111 vs. Georgia Tech (111-108 2OT), 1998-99 Most Points Allowed on the Road - 115 vs. North Carolina (115-80), 1965-66 Most Points Allowed at a Neutral Site – 110 vs. Beloit (110-88), 1954-55 Fewest Points Scored at Home - 35 vs. Sewanee (43-35), 1948-49 Fewest Points Scored on the Road – 30 vs. Florida (50-30), 1966-67 Fewest Points Scored at a Neutral Site – 41 vs. Harvard (41-46), 2011-12 Highest Field Goal Percentage - .727 vs. Minnesota (48-of-66), 1979-80 Highest Field Goal Percentage in a Half - .826 vs. South Florida (19-of-23), 1998-99

SEASON

Most Games Played - 36, 2013-14 Fewest Games Played – 18, 1947-48 Most Victories - 27, 1971-72 Longest Winning Streak - 12, 2016-17

Longest Winning Streak at Home – 29, 1974-75 Longest Winning Streak on the Road - 7, 1949-51; 1954-55 Fewest Defeats - 3, 1969-70 Highest Winning Percentage - .885 (23-3), 1969-70 Most 100-Point Games – 11, 1988-89 Fewest Victories – 5, 1947-48; 1951-52 Most Points Allowed Per Game - 81.9 (23 games), 1959-60 Longest Losing Streak - 13, 1947-48 Longest Losing Streak at Home - 4, 1956-57; 2004-05 Longest Losing Streak on the Road – 25, 1956-59 Fewest Points – 850 (18 games), 1947-48 Fewest Points Per Game - 47.2 (18 games), 1947-48 Most Points Allowed -- 2788 (35 games), 1992-93 Lowest Winning Percentage - .200 (5-20), 1951-52 Highest Field Goal Percentage - .532 (964-1811), 1979-80 Highest Free Throw Percentage - .773 (529-684), 2007-08 Lowest Field Goal Percentage - .203, 1951-52 Lowest Free Throw Percentage - .586 (406-of-693), 1950-51 Fewest Personal Fouls - 383 (23 games), 1961-62 Most Personal Fouls -684 (35 games), 2016-17

TUCKER CENTER RECORDS

INDIVIDUAL

Points - 40, Pee Wee Barber vs. Miami, Feb. 26, 1987 Points (Half) - 27, Al Thornton vs. Virginia Tech, Jan. 17, 2007 Points By Opponent - 38, Terry Dozier (South Carolina), Jan. 21, 1987 Field Goals – 16, Alton Lee Gipson vs. Tampa, Nov. 26, 1984 Field Goals By Opponent - 16, Dell Curry (Virginia Tech), Feb. 24, 1986 Free Throws Attempted – 17, Chuck Graham vs. Jacksonville, Nov. 26, 1991; 17, Sam Cassell vs. Jacksonville, Nov. 26, 1991

Free Throws Attempted By Opponent – 16, Elliot Perry (Memphis State), Feb. 1, 1989
Free Throws Made – 16, Bob Sura vs. South Florida, Nov. 29, 1994
Free Throws Made By Opponent – 15, Elliot Perry (Memphis State), Feb. 1, 1989

Free Throw Percentage –

100% (8-8), Michael Johnson vs. Louisville, Jan. 30, 1982;

100% (14-14), Doug Edwards vs. Clemson, Feb. 8, 1992; 100% (11-11), Nick Bryant vs. Florida Atlantic, Dec. 1, 1993; 100% (16-16), Bob Sura vs. South Florida, Nov. 29, 1994; 100% (7-7), Ron Hale vs. NC State, Jan. 23, 1999; 100% (9-9), Ron Hale vs. Georgia Tech, Feb. 11, 1999; 100% (8-8), Antwuan Dixon vs. Virginia, Feb. 26, 2000; 100% (8-8), Tim Pickett vs. Virginia, March 1, 2003; 100% (11-11), Uche Echefu vs. La Salle, Jan. 5, 2008; 100% (8-8), Isaiah Swann vs. Georgia Southern, Nov. 12, 2007; 100% (8-8), Ralph Mims vs. Clemson, Feb. 19, 2008; 100% (10-10), Michael Snaer vs. Auburn, Jan. 4, 2012 100% (7-7), lan Miller vs. Tennessee-Martin, Nov. 17, 2013 100% (8-8), Aaron Thomas vs. Massachussets, Dec. 21, 2013 100% (9-9), Okaro White vs. Virginia Tech, Feb. 5, 2014

100% (8-8), Xavier Rathan-Mayes vs. Stetson, Dec. 22, 2014 100% (7-7), Jonathan Isaac vs. Louisville, Jan. 21, 2017

100% (7-7), Jonathan Isaac vs. Notre Dame, Jan. 18, 2017

Free Throw Percentage By Opponent -

100% (9-9), Ronnie Williams (Florida), Jan. 11, 1982; 100% (6-6), Kris Hunter (Jacksonville), Dec. 17, 2000; 100% (6-6), Jack McClinton (Miami), March 8, 2008 100% (10-10), Jilius Mays (NC State), Jan. 12, 2010 100% (7-7), C.J. Harris (Wake Forest), March 3, 2010 100% (6-6), Greivas Vasquez (Maryland), Feb. 4, 2010 100% (7-7), Myles Taylor, Tennessee-Martin, Nov. 17, 2013 100% (11-11), Robert Carter Jr., Georgia Tech, March 2, 2014 100% (8-8), Markel Starks, Georgetown, March 24, 2014 100% (8-8), Kenneth Smith, Louisiana Tech, March 26, 2014 100% (6-6), Devin Thomas, Wake Forest, Jan. 28, 2015 100% (6-6), Isaiah Hicks, North Carolina, Jan. 4, 2016 100% (9-9), Jaron Blossomgame, Clemson, Jan. 30, 2016 100% (6-6), Davon Reed, Miami, March 4, 2017

Rebounds - 21, Tat Hunter vs. Virginia Tech, March 1, 1989; 21, Michael Polite vs. Texas Southern, Nov. 29, 1991 Rebounds By Opponent - 23, Brice Johnson, North Carolina, Jan, 4, 2016 Assists - 16, Tony William vs. Jacksonville, Feb. 12, 1983 Assists By Opponent - 14, Kenny Siler (So. Miss.), Jan. 18, 1986

Points - 133 vs. Central Florida, Nov. 25, 1988 Points By Opponent - 109, Arkansas, Jan. 21, 1991 Points (Half) – 68 vs. Louisville, Feb. 7, 1987 Fewest Points – 47 vs. Florida, Dec. 5, 2012 Fewest Points By Opponent – 34, Alabama A&M, Dec. 31, 2009 Fewest Points (Half) – 15 vs. Florida, Dec. 5, 2012 (1st) Fewest Points By Opponent (Half) –

10, Jacksonville, Dec. 6, 1997 10, Stetson, Nov. 18, 2009 10, Alabama A&M, Dec. 31, 2009 9, Hardford, Dec. 5, 2010

Combined Score -

219, Florida State 117, Southern Miss. 102, Feb. 28, 1987; 219, Georgia Tech 111, Florida State 108, 2OT, Feb. 11, 1999 Personal Fouls - 30 vs. Georgia Tech, Feb. 11, 1999

Personal Fouls By Opponents – 33, Jacksonville, Nov. 26, 1992

Lowest Combined Personal Fouls -25 vs. Georgia Tech, Feb. 15, 1992; 25 vs. Georgia Tech, March 2, 1994;

25 vs. South Carolina, March 21, 2006

Fewest Personal Fouls - 8 vs. Southern Miss., Feb. 26, 1991

Fewest Personal Fouls By Opponent -9 vs. Tulane, Feb. 20, 1984; 9 vs. North Carolina, Jan. 6, 1999

Field Goal Percentage - 71.9 vs. UNC-Asheville, Jan. 2, 1992

Field Goal Percentage By Opponent - 64.0 vs. Southern Miss., Jan. 18, 1986

Field Goals - 53 vs. Central Florida, Nov. 25, 1988

Field Goals By Opponent - 43, Southern Miss., Jan. 18, 1986

Free Throws Attempted - 52 vs. Cincinnati, Jan. 21, 1989

Free Throws Attempted By Opponent - 41, Florida International, Dec. 12, 2004

Fewest Free Throws Attempted – 2 vs. North Carolina, Jan. 6, 1999

Fewest Free Throws Attempted By Opponent – 4 by Elon, Nov. 23, 2001 Free Throws – 42 vs. Cincinnati, Jan. 21, 1989

Free Throws By Opponent – 29, Florida International, Dec. 12, 2004

Fewest Free Throws - 1 vs. North Carolina, Jan. 6, 1999

Fewest Free Throws By Opponent – 3, Georgia Tech, Feb. 15, 1992 Rebounds – 65 vs. Texas Southern, Nov. 27, 1990

Rebounds By Opponents – 50, North Carolina, Jan. 4, 2016

Home Attendance – 145,410 (18 Games, 2016-17)

Home Average Attendance – 9,191 (15 games), 1992-93

Largest Crowd - 13,610 vs. Duke, Jan. 30, 1992

Winning Streak - 21, 2015-16 - 2016-17 (current entering 2017-18 season)

YEAR-BY-YEAR RESULTS

	OVER	RALL		FINAL	CO							E TOURNA	AMENT			
YEAR	WIN	LOSS	PCT.	AP RANK	AFFILIATION	WIN	LOSS	PCT.	FINISH	WIN	LOSS	PCT.	FINISH	COACH	POSTSEASON	
1947-48	5	13	.277		independent	_	_	_	_	_	_	_	_	Don Loucks		
1948-49	12	12	.500		independent	_	_	_	_	_	_	_	_	J.K. Kennedy		
1949-50	15	10	.600		Dixie	6	3	.667	_	0	1	.000	First Round	J.K. Kennedy		
1950-51	18	9	.667		Dixie	7	0	1.000	1st	0	1	.000	First Round	J.K. Kennedy	NAIB (3-1)	
1951-52	5	20	.200		independent	_	_	_	_	_	_	_	_	J.K. Kennedy		
1952-53	11	11	.500		independent	_	_	_	_	_	_	_	_	J.K. Kennedy		
1953-54	13	7	.619		independent	_	_	_	_	_	_	_	_	J.K. Kennedy		
1954-55	22	4	.846		Fla. Intercollegiate	10	0	1.000	1st	1	0	1.000	Champions	J.K. Kennedy		
1955-56	16	9	.640		Fla. Intercollegiate	9	1	.900	1st	0	1	.000	First Round	J.K. Kennedy		
1956-57	9	17	.346		Fla. Intercollegiate	5	5	.500	_	_	_	_	_	J.K. Kennedy		
1957-58	9	16	.360		independent	_	_	_	_	_	_	_	_	J.K. Kennedy		
1958-59	8	15	.347		independent	_	_	_	_	_	_	_	_	J.K. Kennedy		
1959-60	10	15	.400		independent	_	_	_	_	_	_	_	_	J.K. Kennedy		
1960-61	14	10	.583		independent	_	_	_	_	_	_	_	_	J.K. Kennedy		
1961-62	15	8	.651		independent	_	_	_	_	_	_	_	_	J.K. Kennedy		
1962-63	15	10	.600		independent	_	_	_	_	_	_	_	_	J.K. Kennedy		
1963-64	11	14	.400		independent	_	_	_	_	_	_	_	_	J.K. Kennedy		
1964-65	16	10	.615		independent	_	_	_	_	_	_	_	_	J.K. Kennedy		
1965-66	15	11	.577		independent	_	_	_	_	_	_	_	_	J.K. Kennedy		
1966-67	11	15	.423		independent	_	_	_	_	_	_	_	_	Hugh Durham		
1967-68	19	8	.704		independent	_	_	_	_	_	_	_	_	Hugh Durham	NCAA (0-1)	
1968-69	18	8	.692		independent	_	_	_	_	_	_	_	_	Hugh Durham		
1969-70	23	3	.885	10	independent	_	_	_	_	_	_	_	_	Hugh Durham		
1970-71	17	9	.654		independent	_	_	_	_	_	_	_	_	Hugh Durham		
1971-72	27	6	.818	10	independent	_	_	_	_	_	_	_	_	Hugh Durham	NCAA Finals (4-1)	
1972-73	18	8	.692		independent	_	_	_	_	_	_	_	_	Hugh Durham		
1973-74	18	8	.692		independent	_	_	_	_	_	_	_	_	Hugh Durham		
1974-75	18	8	.692		independent	_	_	_	_	_	_	_	_	Hugh Durham		
1975-76	21	6	.778		independent	_	_	_	_	_	_	_	_	Hugh Durham		
1976-77	16	11	.593		Metro	5	7	.417	5th	0	1	.000	First Round	Hugh Durham		
1977-78	23	6	.793	15	Metro	11	1	.917	1st	1	1	.500	Finals	Hugh Durham	NCAA (0-1)	
1978-79	19	10	.655		Metro	7	3	.700	3rd	2	1	.667	Finals	Joe Williams		
1979-80	22	9	.710		Metro	7	5	.583	4th	2	1	.667	Finals	Joe Williams	NCAA (1-1)	
1980-81	17	11	.607		Metro	7	5	.583	2nd	1	1	.500	Semifinals	Joe Williams		
1981-82	11	17	.392		Metro	4	8	.333	6th	1	1	.500	Semifinals	Joe Williams		
1982-83	14	14	.500		Metro	5	7	.417	5th	0	1	.000	Semifinals	Joe Williams		
1983-84	20	11	.645		Metro	9	5	.643	3rd	1	1	.500	Semifinals	Joe Williams	NIT (1-1)	
1984-85	14	16	.467		Metro	4	10	.286	7th	2	1	.667	Finals	Joe Williams		
1985-86	12	17	.414		Metro	4	10	.286	7th	1	1	.500	Semifinals	Joe Williams		
1986-87	19	11	.633		Metro	3	9	.250	6th	0	1	.000	First Round	Pat Kennedy	NIT (1-1)	
1987-88	19	11	.633		Metro	8	6	.571	2nd	1	1	.500	Semifinals	Pat Kennedy	NCAA (0-1)	
1988-89	22	8	.733	16	Metro	10	4	.714	2nd	1	1	.500	Finals	Pat Kennedy	NCAA (0-1)	
1989-90	16	15	.516		Metro	6	9	.400	5th	0	1	.000	First Round	Pat Kennedy		
1990-91	21	11	.592		Metro	12	5	.706	2nd	3	0	1.000	Champions	Pat Kennedy	NCAA (1-1)	
1991-92	22	10	.687	20	ACC	11	5	.688	2nd	1	1	.500	Semifinals	Pat Kennedy	NCAA Sweet 16 (2-1)	
1992-93	25	10	.714	11	ACC	12	4	.750	2nd	0	1	.000	Quarterfinals	Pat Kennedy	NCAA Elite 8 (3-1)	
1993-94	13	14	.481		ACC	6	10	.375	T7th	0	1	.000	Quarterfinals	Pat Kennedy		
1994-95	12	15	.444		ACC	5	11	.313	T6th	0	1	.000	Quarterfinals	Pat Kennedy		
1995-96	13	14	.481		ACC	5	11	.313	8th	0	1	.000	First Round	Pat Kennedy		
1996-97	20	12	.625		ACC	6	10	.375	7th	0	1	.000	Quarterfinals	Pat Kennedy	NIT Finals (4-1)	
1997-98	18	14	.563		ACC	6	10	.375	T6th	0	1	.000	First Round	Steve Robinson	NCAA (1-1)	
1998-99	13	17	.433		ACC	5	11	.313	T7th	1	1	.500	Quarterfinals	Steve Robinson		
1999-00	12	17	.414		ACC	6	10	.375	T6th	1	1	.500	Quarterfinals	Steve Robinson		
2000-01	9	21	.300		ACC	4	12	.333	8th	0	1	.000	First Round	Steve Robinson		
2001-02	12	17	.414		ACC	4	12	.333	T7th	1	1	.500	Quarterfinals	Steve Robinson		
2002-03	14	15	.483		ACC	4	12	.333	9th	1	1	.500	Quarterfinals	Leonard Hamilton		
2003-04	19	14	.576		ACC	6	10	.375	T7th	0	1	.000	Quarterfinals	Leonard Hamilton	NIT (1-1)	
2004-05	12	19	.387		ACC	4	12	.250	T10th	0	1	.000	First Round	Leonard Hamilton		
2005-06	20	10	.667		ACC	9	7	.563	5th	0	1	.000	First Round	Leonard Hamilton	NIT (1-1)	
2006-07	22	13	.629		ACC	7	9	.438	T8th	1	1	.500	Quarterfinals	Leonard Hamilton	NIT (1-1)	
2007-08	19	15	.559		ACC	7	9	.438	T7th	1	1	.500	Quarterfinals	Leonard Hamilton	NIT (0-1)	
2008-09	25	10	.714	22	ACC	10	6	.625	4th	2	1	.667	Champ. Game	Leonard Hamilton	NCAA (0-1)	
2009-10	22	10	.688		ACC	10	6	.625	T3rd	0	1	.000	Quarterfinals	Leonard Hamilton	NCAA (0-1)	
2010-11	23	11	.676	19	ACC	11	5	.688	3rd	0	1	.000	Quarterfinals	Leonard Hamilton	NCAA (2-1)	
2011-12	25	10	.714	10	ACC	12	4	.750	3rd	3	0	1.000	Champions	Leonard Hamilton	NCAA (1-1)	
2012-13	18	16	.529		ACC	9	9	.500	6th	1	1	.500	Quarterfinals	Leonard Hamilton	NIT (0-1)	
2013-14	24	14	.583		ACC	9	9	.500	T7th	1	1	.500	Quarterfinals	Leonard Hamilton	NIT (3-1)	
2014-15	17	16	.515		ACC	8	10	.444	T9th	1	1	.500	Quarterfinals	Leonard Hamilton	, ,	
2015-16	20	14	.588		ACC	8	10	.444	T11th	1	1	.500	Second Round	Leonard Hamilton	NIT (1-1)	
2016-17	26	9	.743	T16	ACC	12	6	.667	2nd	1	1	.500	Semifinals	Leonard Hamilton	NCAA (1-1)	
		-		-			-								/-	


Note - Florida State was a member of the Metro Conference from 1976-77 through 1990-91. Note - Florida State joined the Atlantic Coast Conference to begin the 1991-92 season.

YEAR-BY-YEAR TEAM STATS

YEAR	G	FGM-FGA	PCT.	3FGM-3FGA	PCT.	FTM-FTA	PCT.	O-D-REB	AVG.	PF	AST	то	BL	ST	PTS-AVG.
1947-48	18 18	312-NA 368-NA				226-NA 242-NA									850-47.2 978-54.3
948-49	24	487-NA				251-NA									1225-51.0
	24	449-NA	NA			316-NA	NA				NA				1214-50.6
1949-50	25	588-NA	I			316-NA					Ï				1492-59.7
1950-51	25 27	502-NA 693-NA				423-NA 406-NA									1427-57.1 1792-66.4
	27	639-NA	- 1			436-NA	ļ	NA	NA	NA					1714-63.5
1951-52	25	585-1925	.304			301-505	.596				658				1471-58.8
050.50	25	663-NA	200			417-NA	000				400				1743-69.7
952-53	22 22	599-1764 621-1717	.339 .362			449-694 436-725	.690 .601				462 439				1647-74.9 1678-76.3
1953-54	20	534-NA	.002			437-NA	.001				1				1505-75.3
	20	520-NA				408-NA				'					1448-72.4
954-55	26	794-2164	.367			707-982	.720	1422	54.6	522					2295-88.3
955-56	26 25	756-2059 667-1648	.367 .405			539-826 689-947	.653 .728	1061 1129	40.8 45.1	578 497					2051-78.9 2023-80.9
000 00	25	710-1703	.417			494-799	.618	1188	47.5	554					1914-76.5
956-57	26	704-1862	.378			543-799	.680	1091	42.0	496					1951-75.1
057.50	26	763-1981	.385			545-805	.677	1246	47.9	482					2061-79.3
957-58	25 25	621-1853 697-1766	.335 .395			447-622 454-689	.719 .659	1247 1352	49.9 54.1	494 448					1689-67.6 1848-73.9
958-59	23	667-1758	.379			436-646	.675	1195	52.0	486					1770-77.0
	23	698-1684	.415			479-699	.685	1312	57.1	455					1875-81.5
959-60	25	730-1883	.388			468-713	.656	1305	52.2	547					1928-77.1
960-61	25 24	719-1683 672-1467	.427 .458			512-783 442-634	.654 .697	1328 1054	53.1 43.9	505 451		NA			1950-78.0 1786-74.4
1900-01	24	629-1501	.419			411-629	.653	1023	42.6	467					1669-69.5
1961-62	23	709-1386	.512			363-525	.691	897	39.0	383	ΝA				1781-77.4
	23	615-1458	.422			337-482	.699	930	40.4	430	1				1567-68.1
1962-63	25	707-1513	.467			330-517	.638	1047	41.9	488			ΝA	NA	1744-69.8
1963-64	25 25	599-1434 724-1583	.418 .457			482-678 387-532	.717 .727	977 975	39.1 39.0	421 471					1680-67.2 1835-73.4
1000 04	25	686-1561	.457			387-532	.727	975	39.0	471					1838-73.4
1964-65	26	697-1574	.443			425-593	.717	1058	40.7	520					1819-70.0
1005.00	26	629-1444	.436			505-704	.717	1001	38.5	490					1763-67.8
1965-66	26 26	696-1588 647-1462	.438 .443			505-720 483-714	.701 .677	1109 991	42.7 38.1	553 542					1897-73.0 1777-68.4
1966-67	26	721-1596	.452			402-581	.692	1037	39.9	533					1844-70.9
	26	725-1634	.444	NA.	l NA	486-702	.692	1200	46.2	455					1936-75.5
1967-68	27	956-1960	.488	NA	NA	526-722	.729	1388	51.4	561					2438-90.3
1060 60	27	793-1911	.415			532-736	.723	1134	42.0	534					2118-78.4
1968-69	26 26	925-1965 774-1708	.471 .453			412-633 498-688	.651 .724	1336 1039	51.4 40.0	436 308	ı				2260-86.9 2056-79.1
1969-70	26	939-1950	.482			507-705	.719	1209	46.5	517	411				2385-91.7
	26	743-1837	.405			469-687	.683	1312	50.5	508	296				1955-75.2
1970-71	26	990-2082	.476			400-592	.676	1388	53.4	462	499				2380-91.5
1971-72	26 33	842-1943 1110-2372	.433 .468			401-612 561-800	.655 .701	1208 1608	46.5 48.7	534 564	384 634				2085-80.2 2781-84.3
107172	33	904-2153	.420			478-722	.662	1386	42.0	597	470				2286-69.3
1972-73	26	938-1886	.497			244-401	.609	1250	48.1	452	513				2120-81.5
1070 74	26	779-1817	.429			302-427	.707	1022	39.3	443	367	470			1860-71.5
1973-74	26 26	971-2055 856-1903	.473 .450			347-491 333-487	.707 .684	1230 1100	47.3 42.3	509 544	436 342	478 539			2289-88.0 2045-78.7
1974-75	26	932-1858	.502			294-456	.645	1099	42.3	517	425	472			2158-83.0
	26	766-1732	.442			330-474	.696	1019	39.2	521	335	548			1862-71.6
1975-76	27	956-1949	.491			350-507	.690	1168	43.3	585	459	462			2264-83.9
1976-77	27 27	751-1668 945-1888	.450 .501			360-540 361-547	.667 .660	980 1058	36.3 39.2	538 580	361 439	552 489			1862-69.0
1010-11	27	839-1735	.484			405-563	.719	1029	39.2 38.1	559	381	469 547	1	1	2251-83.4 2083-77.2
1977-78	29	986-1957	.504			444-683	.650	1161	40.0	576	408	451	67	276	2416-83.3
	29	861-1875	.459			368-532	.692	1045	36.0	621	282	544	75	191	2090-72.1
1978-79	29	882-1728	.510			461-672	.686	1022	35.2	637	379	407	61	223	2225-76.7
1979-80	29 31	829-1656 964-1811	.501 .532			476-674 529-772	.706 .685	889 1021	30.7 32.9	626 556	316 471	512 496	84 90	193 204	2134-73.6 2461-79.4
1373-00	31	968-1942	.499			383-559	.685	1018	32.8	669	405	499	99	234	2319-74.8
1980-81	28	772-1578	.489			525-766	.685	1028	36.7	603	287	402	98	190	2069-73.9
	28	770-1675	.460			457-654	.699	956	34.1	661	323	424	72	208	1993-71.2
1981-82	28	850-1740	.489			368-548	.672	967	34.5	570	328	484	45	210	2068-73.9
1982-83	28 28	851-1662 826-1716	.512 .481			418-623 470-653	.671 .720	936 958	33.4 34.2	540 602	407 353	452 448	84 43	191 237	2120-75.7 2122-75.8
1002 00	28	845-1665	.508			473-656	.721	954	34.1	597	374	481	73	182	2163-77.3
1983-84	31	936-1769	.529			426-630	.676	999	32.2	569	534	477	105	261	2298-74.1
1004.05	31	867-1837	.472			395-602	.656	1025	33.1	587	440	487	59	208	2129-68.8
1984-85	30 30	935-1877 860-1854	.498 .464			432-646 434-633	.669 .686	1101 1075	36.7 35.8	564 600	484 374	416 438	124 71	266 186	2302-76.7 2154-71.8
1985-86	29	945-1858	.509			434-633 414-593	.698	980	33.8	568	461	436 519	97	228	2304-71.6
	29	950-1899	.500	1	1	457-632	.723	1088	37.5	559	457	508	72	187	2357-81.3
1986-87	30	942-1940	.486	178-428	.416	448-638	.702	1161	38.7	589	381	436	88	159	2510-83.7
1007 00	30	899-2026	.444	118-295	.400	435-632	.688	1153	38.4	598 571	330	426	93	153	2351-78.4
1987-88	30 30	943-1857 865-1861	.508 .465	154-352 138-401	.438 .344	488-715 422-595	.683 .709	1147 957	38.2 31.9	571 627	401 365	430 450	69 94	214 193	2528-84.3 2285-76.2
		999-1980	.505	181-474	.382	560-770	.727	1116	37.2	557	411	419	71	251	2739-91.3
1988-89	30														
1988-89 1989-90	30 30 31	957-1989 882-1886	.481 .468	141-385 117-343	.366 .341	367-541 495-700	.678 .707	1096 1123	36.5 36.2	672 559	408 389	502 513	72 96	188 256	2422-80.7 2376-76.7

YEAR-BY-YEAR TEAM STATS

YEAR	G	FGM-FGA	PCT.	3FGM-3FGA	PCT.	FTM-FTA	PCT.	O-D-REB	AVG.	PF	AST	то	BL	ST	PTS-AVG.
1990-91	32	924-2001	.462	147-446	.330	542-809	.670	453-725-1261	39.4	622	440	492	152	275	2537-79.3
	32	883-1995	.443	171-476	.359	492-703	.700	413-642-1161	36.3	652	441	502	93	231	2429-75.9
1991-92	32	954-1970	.484	170-491	.346	487-734	.664	396-699-1194	38.5	595	469	482	145	290	2565-82.7
	32	859-1927	.446	213-558	.382	469-677	.693	371-649-1145	36.9	590	447	518	99	223	2400-77.4
1992-93	35	1145-2315	.495	187-564	.332	543-807	.673	460-784-1376	39.3	606	584	554	210	322	3020-86.3
	35	1170-2392	.450	220-587	.375	414-631	.656	551-790-1341	38.3	669	563	581	102	257	2788-79.7
1993-94	27	760-1713	.444	166-520	.319	392-598	.656	378-606-1076	39.9	514	377	431	110	231	2078-77.0
	27	714-1643	.435	169-468	.361	423-637	.664	382-632-1014	37.6	501	433	442	111	203	2020-74.8
1994-95	27	745-1679	.444	211-588	.359	326-486	.671	377-600-1036	38.4	515	386	440	167	186	2027-75.1
	27	714-1630	.438	166-438	.379	419-588	.713	376-589-965	35.7	468	355	379	68	202	2013-74.6
1995-96	27	727-1650	.441	175-506	.346	404-620	.652	359-560-1002	37.1	508	396	361	122	236	2033-75.3
1000 00	27	687-1554	.442	190-529	.359	409-604	.677	365-631-996	36.9	549	361	426	82	195	1973-73.1
1996-97	32	866-1928	.449	195-558	.349	421-656	.642	386-716-1206	37.7	601	492	439	142	280	2348-73.4
1330-37	32	758-1896	.400	172-538	.320	448-687	.652	475-715-1190	37.2	567	360	485	118	200	2136-66.8
1997-98	32	836-1830	.457	129-438	.295	486-731	.665	381-762-1240	38.8	631	461	543	165	237	2287-71.5
1997-90	32	766-1881	.407	179-569	.315	507-731	.694	406-674-1080	33.8	632	373	464	115	296	2218-69.3
1998-99	30	765-1721	.445	178-509	.339		.660	318-575-967	32.2	599	447	472	86	264	2118-70.6
1990-99	30			199-554		410-621	.665					523			2200-73.3
4000.00		766-1663	.461		.359	469-705		393-678-1071	35.7	566	429		121	241	
1999-00	29	656-1591	.412	175-490	.357	387-566	.684	319-655-1075	37.1	483	352	449	120	153	1874-64.6
0000 04	29	750-1758	.427	194-535	.363	342-536	.638	395-648-1043	36.0	509	404	341	128	238	2036-70.2
2000-01	30	742-1739	.427	148-464	.319	453-675	.671	396-701-1097	36.6	600	389	448	103	186	2085-69.5
	30	795-1756	.453	219-515	.395	479-688	.696	364-697-1061	35.4	580	420	389	131	226	2288-76.3
2001-02	29	759-1765	.430	169-503	.336	395-602	.656	450-676-1126	38.8	537	382	476	102	222	2082-71.8
	29	753-1709	.441	223-612	.364	417-589	.708	361-655-1016	35.0	573	429	461	122	247	2146-74.0
2002-03	29	748-1662	.432	186-559	.333	352-524	.672	308-696-1004	34.6	550	404	432	130	273	1974-68.1
	29	650-1662	.391	209-618	.338	421-571	.737	364-705-1069	36.9	531	388	473	93	200	1930-66.6
2003-04	33	815-1860	.438	296-788	.376	433-631	.686	387-805-1192	36.1	627	493	519	124	291	2359-71.5
	33	739-1844	.401	245-762	.322	425-645	.659	401-752-1153	34.9	611	408	538	95	231	2148-65.1
2004-05	31	756-1671	.452	200-557	.359	416-626	.665	309-719-1028	33.2	601	394	496	100	216	2128-68.6
	31	746-1736	.430	229-677	.338	449-667	.673	368-702-1070	34.5	599	402	454	97	251	2170-70.0
2005-06	30	806-1681	.479	184-490	.376	506-719	.704	338-681-1091	34.0	564	409	482	72	262	2302-76.7
	30	718-1666	.431	225-633	.355	416-576	.722	335-631-966	32.2	625	384	545	83	204	2077-69.2
2006-07	35	936-1947	.481	237-624	.380	498-657	.758	375-729-1104	31.5	627	433	513	116	276	2607-74.5
	35	873-1934	.451	216-647	.334	452-643	.703	412-696-1108	31.7	659	450	564	115	222	2414-69.0
2007-08	34	844-1905	.443	234-665	.352	529-684	.773	373-778-1151	33.9	641	375	519	130	290	2451-72.1
	34	829-1913	.433	230-664	.346	458-661	.693	397-740-1137	33.4	657	435	536	111	205	2346-69.0
2008-09	35	820-1866	.435	216-631	.342	536-739	.725	399-854-1253	35.8	657	423	548	202	284	2392-68.3
	35	771-1994	.387	239-731	.327	490-712	.688	468-753-1221	34.9	665	367	534	104	245	2271-64.9
2009-10	32	783-1733	.452	186-556	.336	431-669	.644	406-805-1211	37.8	575	446	528	200	267	2183-68.2
	32	660-1752	.377	203-619	.328	409-609	.672	385-659-1044	32.6	595	312	513	78	254	1932-60.4
2010-11	34	827-1903	.435	212-634	.334	482-725	.665	422-910-1332	29.2	651	423	541	203	288	2348-69.1
	34	696-1918	363	233-761	.306	484-696	.695	403-764-1167	34.3	675	383	517	109	251	2109-62.0
2011-12	35	877-1923	.456	216-611	.354	473-669	.707	404-869-1273	36.4	653	427	565	213	265	2,443-69.8
2011 12	35	749-1965	.381	221-715	.309	482-674	.715	430-738-1168	33.4	643	379	531	114	269	2,201-62.9
2012-13	34	780-1758	.444	196-563	.348	522-710	.735	322-730-1052	30.9	601	385	497	172	210	2278-67.0
2012 10	34	825-1886	.437	225-612	.368	454-656	.692	422-720-1142	33.6	648	443	465	103	244	2331-68.6
2013-14	36	873-1873	.466	191-502	.380	617-855	.722	392-864-1256	34.9	650	385	512	191	213	2554-70.9
2010-14	36	824-2065	.399	228-694	.329	515-747	.691	482-734-1216	33.8	746	402	453	129	239	2392-66.4
2014-15	33	763-1669	.457	147-470	.313	524-783	.669	328-781-1109	33.6	612	380	478	157	181	2199-66.6
2014-10	33	766-1825	.420	193-594	.325	485-692	.701	366-703-1069	33.6 32.4	670	395	393	85	205	2210-67.0
201E 16															
2015-16	34	948-2042	.464	220-645	.341	536-771	.695	389-868-1257	37.0	656	453	441	139	243	2652-78.0
2016 17	34	875-1981	.442	265-733	.362	501-728	.695	342-798-1140	33.5	669	447	464	103	180	2516-74.0
2016-17	35	1036-2146	.483	233-671	.347	568-824	.689	409-915-1324	37.8	684	511	415	180	259	2873-82.1
	35	857-2060	.416	259-743	.349	550-769	.715	388-802-1190	34.0	690	424	494	104	176	2523-72.1



Tim Pickett was a two-time All-ACC honoree in 2003 and 2004. He was an All-ACC First Team selection in 2004 — only the second player in school history to earn All-ACC First Team honors. He was selected in the second round of the 2004 NBA Draft by the New Orleans Hornets.



Douglas Edwards was a two-time All-ACC honoree and was drafted in the first round of the 1993 NBA Draft by the Atlanta Hawks. He is the sixth all-time leading scorer in school history with 1,604 career points in only three seasons.

FLORIDA STATE

INDIVIDUAL ACC RECORDS

FSU INDIVIDUAL RECORDS IN ACC GAMES

- 45, Al Thornton at Miami, March 3, 2007
- 37, Ron Hale at Wake Forest, Jan. 4, 2000
- 37, Al Thornton at Boston College, Jan. 14, 2006
- 37, Al Thornton at Duke, Feb. 4, 2006
- 35. Bob Sura at Duke. Jan. 22. 1994
- 35, Xavier Rathan-Mayes at North Carolina, Jan. 24, 2015
- 35, Xavier Rathan-Mayes at Miami, Feb. 25, 2015
- 34, Sam Cassell at Wake Forest, Jan. 11, 1992
- 34, Bob Sura at Maryland, Feb. 13, 1993
- 33, Tim Pickett vs. Georgia Tech, Feb. 3, 2004
- 32, Toney Douglas vs. North Carolina, Jan. 28, 2009
- 32, Deividas Dulkys vs. North Carolina, Jan. 14, 2012
- 31, Bob Sura vs. NC State, Feb. 16, 1994
- 31, Ron Hale vs. Clemson, Jan. 12, 1999
- 30. Sam Cassell at Clemson. Jan. 20. 1993
- 30, Bob Sura vs. Virginia, Jan. 4, 1995
- 30, Tim Pickett vs. North Carolina, Jan. 22, 2004
- 30, Von Wafer vs. Wake Forest, Jan. 18, 2005
- 30, Al Thornton at Virginia, Feb. 17, 2007
- 30, Toney Douglas at Miami, Jan. 21, 2009
- 30, Xavier Rathan-Mayes vs. Clemson, March 11, 2015
- 30, Xavier Rathan-Mayes vs. North Carolina, Jan. 4, 2016

FIELD GOALS MADE

- 17. Al Thornton at Duke, Feb. 4, 2006
- 16, Al Thornton at Miami, March 3, 2007
- 15, Al Thornton at Boston College, Jan. 14, 2006
- 14. Sam Cassell at Maryland, Feb. 5, 1992
- 14 Bob Sura at Duke Jan 22 1994
- 14, Xavier Rathan-Mayes at North Carolina, Jan. 24, 2015
- 13, Sam Cassell at Wake Forest, Jan. 11, 1992
- 13, Bob Sura at Maryland, Feb. 13, 1993
- 13, Corey Louis at North Carolina, Jan. 25, 1995
- 12, Sam Cassell at Clemson, Jan. 20, 1993
- 12, Bob Sura vs. NC State, Feb. 16, 1994
- 12, Al Thornton vs. Maryland, Jan. 30, 2007
- 12. Al Thornton at Virginia. Feb. 17, 2007
- 12, Derwin Kitchen vs. Maryland, Feb. 4, 2010
- 12, Deividas Dulkys vs. North Carolina, Jan. 14, 2012
- 11, Doug Edwards vs. Maryland, Jan. 13, 1993
- 11, Doug Edwards vs. Virginia, Feb. 8, 1993
- 11, Chuck Graham at North Carolina, Jan. 26, 1994
- 11, Ron Hale at Wake Forest, Jan. 4, 2000
- 11, Damous Anderson at Georgia Tech, Feb. 21, 2000
- 11, Monte Cummings at North Carolina, Feb. 17, 2002
- 11, Tim Pickett at Wake Forest, Jan. 26, 2003
- 11, Toney Douglas vs. Wake Forest, Feb. 11, 2008
- 11, Dwayne Bacon at Virginia, Dec. 31, 2016

FIELD GOALS ATTEMPTED

- 32, Al Thornton at Duke, Feb. 4, 2006
- 27. Bob Sura at Duke, Jan. 22, 1994
- 26, Xavier Rathan-Mayes at North Carolina, Jan. 24, 2015
- 24, Sam Cassell at Wake Forest, Jan. 11, 1992
- 24, Bob Sura at Maryland, Feb. 13, 1993
- 24, Bob Sura at Wake Forest, Jan. 7, 1995 24. Al Thornton at Miami, March 3, 2007
- 23, Sam Cassell at Maryland, Feb. 5, 1992
- 23, James Collins vs. Maryland, Jan. 10, 1995
- 23, Al Thornton vs. Maryland, Jan. 30, 2007
- 23, Toney Douglas vs. Duke, Jan. 10, 2009
- 22, Bob Sura vs. Clemson, Feb. 20, 1993
- 22, Jason Rich vs. Wake Forest, Feb. 14, 2008
- 21, Sam Cassell vs. Virginia, Jan. 4, 1992
- 21, Ron Hale vs. NC State, Jan. 23, 1999

FIELD GOAL PERCENTAGE (MINIMUM 5 FGM)

- 1.000, Rodney Dobard (6-6) at Georgia Tech, Jan. 23, 1992 1.000, Kirk Luchman (6-6) vs. Georgia Tech, Feb. 28, 1996
- 1.000, Monte Cummings (6-6) at Georgia Tech, Jan. 27, 2001
- 1.000, Mike Mathews (6-6) vs. Wake Forest, Feb. 10, 2001
- 1.000, Montay Brandon (7-7) vs. Miami, Feb. 1, 2015
- 1.000, Boris Bojanovsky (5-5) at Syracuse, Jan. 11, 2015
- 1.000, Malik Beasley (7-7) vs. Pittsburgh, Jan, 23, 2016
- .909, Doug Edwards (10-11) vs. NC State, March 13, 1992
- .889, Terrell Baker (8-9) vs. NC State, Jan. 28, 1998
- .875, Rodney Dobard (7-8) vs. NC State, Jan. 25, 1992 .875. Bob Sura (7-8) vs. NC State, Jan. 16, 1993
- .875, Corey Louis (7-8) vs. Clemson, Jan. 11, 1997
- .857, Rodney Dobard (6-7) at Maryland, Jan. 18, 1992
- .857, Sam Cassell (12-14) at Clemson, Jan. 20, 1993
- .857, Uche Echeu (6-7) at NC State, Jan. 13, 2009
- .857, Delvon Arrington (6-7) vs. Georgia Tech, Feb. 11, 1999
- .857, Michael Snaer (6-7) at Georgia Tech, Feb. 10, 2011
- .857, Deividas Dulkys (12-14) vs. N. Carolina, Jan. 14, 2012
- .833, Okaro White (5-6) at Virginia, Jan. 18, 2014

THREE-POINTERS MADE

- 8. Deividas Dulkys vs. North Carolina, Jan. 14, 2012
- 7, Andrew Wilson at North Carolina, Feb. 22, 2004
- 7, Von Wafer vs. Wake Forest, Jan. 18, 2005
- 7, Toney Douglas at Miami, Jan. 21, 2009
- 7, Andrew Wilson vs. Virginia, Feb. 18, 2006
- 7, Xavier Rathan-Mayes vs. North Carolina, Jan. 4, 2016
- 6, Sam Cassell at Wake Forest, Jan. 11, 1992
- 6, Sam Cassell vs. Georgia Tech, Feb. 15, 1992
- 6, Sam Cassell at Clemson, Jan. 20, 1993
- 6, Tim Pickett at Virginia, Jan. 29, 2003
- 6, Tim Pickett vs. Virginia, March 1, 2003
- 6, Tim Pickett vs. Georgia Tech, Feb. 3, 2004
- 6, Tim Pickett vs. Duke, Feb. 29, 2004
- 6. Tim Pickett vs. NC State, March 12, 2004
- 6, Ian Miller vs. Maryland, Jan. 12, 2014
- 6, Aaron Thomas vs. Virginia Tech, Feb. 5, 2014 6, Xavier Rathan-Mayes at Miami, Feb. 25, 2015
- 6, Devon Bookert at Clemson, Jan, 2, 2016
- 6. Dwayne Bacon at Virginia, Dec. 31, 2016
- 6, Dwayne Bacon vs. Clemson, Feb. 5, 2010
- 5, Chuck Graham vs. North Carolina, Feb. 27, 1992
- 5, Sam Cassell vs. North Carolina, Feb. 27, 1992
- 5. Bob Sura at Wake Forest, Feb. 10, 1994
- 5, Chuck Graham at Wake Forest, Feb. 10, 1994
- 5, Chuck Graham at North Carolina, Feb. 26, 1994 5, James Collins vs. Clemson, Jan. 17, 1996
- 5, James Collins at Clemson, Feb. 17, 1996
- 5, James Collins at North Carolina, Feb. 24, 1996
- 5, Geoff Brower at North Carolina, Feb. 24, 1996
- 5, James Collins vs. Wake Forest, March 7, 1997 5, Adrian Crawford at Virginia, Dec. 1, 1998
- 5, Von Wafer at Miami (Fla.), Jan. 15, 2003 5, Von Wafer at NC State, Jan. 26, 2005
- 5, Deividas Dulkys at North Carolina, Feb. 24, 2010
- 5, Michael Snaer vs. Georgia Tech, Feb. 1, 2012
- 5, Ian Miller at Virginia, March 1, 2012
- 5. Michael Snaer vs. Clemson, March 4, 2012
- 5, Xavier Rathan-Mayes at North Carolina, Jan. 24, 2015

THREE-POINTERS ATTEMPTED

- 14, Toney Douglas at Miami, Jan. 21, 2009
- 13. James Collins at Clemson, Feb. 17, 1996
- 13, Tim Pickett at North Carolina, Feb. 22, 2004
- 12, Sam Cassell at North Carolina, Jan. 27, 1993 12, Bob Sura vs. North Carolina, Feb. 27, 1993
- 12, James Collins vs. Wake Forest, Jan. 6, 1996
- 12. James Collins vs. Clemson, Jan. 11, 1997
- 12, Tim Pickett vs. Duke, Feb. 29, 2004 12, Von Wafer vs. Wake Forest, Jan. 18, 2005
- 12, Isaiah Swann vs. North Carolina, Feb. 3, 2008 11, Sam Cassell at Wake Forest, Jan. 11, 1992

- 11, Bob Sura vs. Maryland, Jan. 10, 1995
- 11, James Collins vs. Maryland, Jan. 10, 1995
- 11, Tim Pickett at Georgia Tech, Jan. 14, 2003
- 11, Tim Pickett at Wake Forest, Jan. 26, 2003
- 11, Tim Pickett vs. Virginia, March 1, 2003 11, Tim Pickett at Clemson, Jan. 13, 2004
- 11, Andrew Wilson vs. Virginia, Feb. 18, 2006
- 11, Deividas Dulkys at North Carolina, Feb. 24, 2010
- 11, Xavier Rathan-Mayes at North Carolina, Jan. 24, 2015
- 11, Xavier Rathan-Mayes at Miami, Feb. 25, 2015

3-POINT PERCENTAGE (MINIMUM 3 FGM)

- 1.000. Sam Cassell (6-6) at Clemson, Jan. 20, 1993
- 1.000, Geoff Brower (5-5) at North Carolina, Feb. 24, 1996
- 1.000, Adrian Crawford (4-4) vs. Wake Forest, Jan. 20, 1999
- 1.000, Delvon Arrington (3-3) at Virginia, Jan. 16, 2001
- 1.000, Adrian Crawford (4-4) at North Carolina, Feb. 22, 2001 1.000, Michael Joiner (3-3) vs. Virginia, March 1, 2003
- 1.000, Derwin Kitchen (3-3) at Virginia Tech, Feb. 21, 2009
- 1.000, Solomo Alabi (8-8) at Boston College, Feb. 24, 2009
- 1.000, Toney Douglas (3-3) at Virginia Tech, Jan. 29, 2008
- 1.000, Derwin Kitchen (3-3) vs. Maryland, Feb. 4, 2010
- 1,000, Derwin Kitchens (3-3) vs. Boston College Jan. 22, 2011
- 1.000, Michael Snaer (4-4) at Wake Forest, Jan. 25, 2012
- 1.000, Devon Bookert (4-4) vs. Georgia Tech, March 2, 2014
- 1.000, Devon Bookert (3-3) at Virginia Tech. Feb. 7, 2015
- 1.000, Devon Bookert (4-4) at NC State, Jan. 13, 2016 1.000, Malik Beasley (3-3) vs. Virginia, Jan. 17, 2016
- 1.000, Braian Angola (3-3) vs. Clemson, Feb. 5, 2017 1.000, Brandon Allen (3-3) vs. Clemson, Feb. 5, 2017

FREE THROWS MADE

- 15, Al Thornton vs. Duke, March 1, 2006 14, Toney Douglas at Miami, Jan. 21, 2008
- 14, Doug Edwards vs. Clemson, Feb. 8, 1992
- 13, Toney Douglas vs. North Carolina, Jan. 28, 2009
- 12, Al Thornton at Clemson, Feb. 7, 2007 11, Doug Edwards at NC State, Feb. 10, 1992
- 11, Ron Hale at Wake Forest, Jan. 4, 2000 11, Tim Pickett vs. North Carolina, Jan. 22, 2004
- 11. Al Thornton vs. Wake Forest, Jan. 27, 2007
- 11, Al Thornton at Miami, March 3, 2007
- 11, Toney Douglas vs. Clemson, Feb. 19, 2008
- 11, Aaron Thomas at Pittsburgh, Feb. 23, 2014 10, Sam Cassell vs. Clemson, Feb. 20, 1993
- 10. Scott Shepard vs. Maryland, Feb. 10, 1996
- 10, James Collins at Maryland, March 4, 1996
- 10, Ron Hale vs. Maryland, Feb. 29, 1997 10, Monte Cummings vs. Georgia Tech, March 2, 2002
- 10, Anthony Richardson at Georgia Tech, Jan. 14, 2003
- 10, Alexander Johnson vs. Duke, March 1, 2006 10, Alexander Johnson vs. Clemson, Feb. 1, 2006
- 10, Okaro White vs. North Carolina, Jan. 12, 2013
- 10, Okaro White vs. Maryland, Jan. 30, 2013 10, Okaro White vs. Georgia Tech, March 2, 2014
- 9, Bob Sura vs. Virginia, Feb. 8, 1993 9, Doug Edwards at Maryland, Feb. 13, 1993
- 9, Bob Sura at Duke, Feb. 24, 1993 9. Bob Sura vs. Virginia, Jan. 4, 1995
- 9, Bob Sura vs. NC State, Jan. 15, 1995
- 9, Ron Hale vs. Georgia Tech, Feb. 11, 1999 9, Alexander Johnson vs. Clemson, Jan. 12, 2005

9, Xavier Rathan-Mayes at Miami, Feb. 25, 2015

- FREE THROWS ATTEMPTED 16, Al Thornton vs. Duke, March 1, 2006
- 14, Doug Edwards vs. Clemson, Feb. 8, 1992 14, Doug Edwards at Maryland, Feb. 13, 1993
- 14, Toney Douglas vs. Clemson, Feb. 19, 2008
- 13, Bob Sura vs. Virginia, Feb. 8, 1993

INDIVIDUAL ACC RECORDS

FSU INDIVIDUAL RECORDS IN ACC GAMES

- 13, Bob Sura vs. Maryland, Feb. 12, 1994
- 13, Tim Pickett vs. North Carolina, Jan. 22, 2004
- 13 Alexander Johnson vs. Duke, March 1, 2006
- 13 Al Thornton vs. Wake Forest, Jan. 27, 2007.
- 12, Doug Edwards at NC State, Feb. 10, 1992
- 12, Bob Sura vs. NC State, March 13, 1992
- 12, Bob Sura vs. NC State, Jan. 15, 1995
- 12, Ron Hale at Wake Forest, Jan. 4, 2000
- 12, Ralph Mims vs. Miami, March 8, 2008
- 12, Toney Douglas vs. Miami, March 8, 2008
- 12. Toney Douglas at Clemson, Feb. 5, 2009
- 12, Devon Bookert vs. NC State, March 9, 2013 12, Aaron Thomas at Pittsburgh, Feb. 23, 2014
- 12, Devon Bookert vs. Duke, Feb. 9, 2015
- 11, Bob Sura at Virginia, Jan. 6, 1993
- 11. Sam Cassell vs. Clemson. Feb. 20, 1993
- 11. Bob Sura at Duke, Feb. 24, 1993
- 11, Nigel Dixon vs. Virginia, Feb. 20, 2002
- 11, Monte Cummings vs. Georgia Tech, March 2, 2002
- 11. Alexander Johnson vs. Clemson, Jan. 12, 2005
- 11, Von Wafer vs. Georgia Tech, Feb. 20, 2005
- 11, Toney Douglas vs. Clemson, Jan 28, 2009
- 11, Okaro White vs. Georgia Tech, Feb. 5, 2014 11, Jonathan Isaac vs. NC State, Feb. 8, 2017

FREE THROW PERCENTAGE (MINIMUM 7 FTM)

- 1.000, Doug Edwards (14-14) vs. Clemson, Feb. 8, 1992
- 1.000, Randell Jackson (7-7) vs. Virginia, Feb. 28, 1998
- 1.000, Ron Hale (8-8) vs. NC State, Jan. 23, 1999
- 1.000, Ron Hale (7-7) at Maryland, Jan. 27, 1999
- 1.000, Ron Hale (9-9) vs. Georgia Tech, Feb. 11, 1999
- 1.000, Antwuan Dixon (8-8) vs. Virginia, Feb. 26, 2000
- 1.000, Anthony Richardson (10-10) at Ga. Tech, Jan. 14, 2003 1.000, Tim Pickett (8-8) vs. Virginia, March 1, 2003
- 1.000. Tim Pickett (7-7) vs. Georgia Tech, Feb. 3, 2004
- 1.000, Alexander Johnson (7-7) vs. Virginia, Feb. 18, 2006
- 1.000, Al Thornton (9-9) at Boston College, Jan. 23, 2007
- 1.000, Al Thornton (11-11) at Miami, March 3, 2007 1.000, lan Miller (8-8) vs. Maryland, Jan. 17, 2012
- 1.000, Luke Loucks (8-8) vs. Miami, March 9, 2012
- 1.000, Okaro White (10-10) vs. Maryland, Jan. 30, 2013
- 1.000, Michael Snaer (8-8) vs. Wake Forest, Feb. 26, 2013
- 1.000, Okaro White (7-7) vs. Clemson, March 14, 2013
- 1.000, Aaron Thomas (8-8) at Virginia, Jan. 18, 2014
- 1.000, Okaro White (9-9) vs. Virginia Tech, Feb. 5, 2014
- 1.000, Montay Brandon (7-7) at Maryland, Feb. 8, 2014
- 1.000, Jonathan Isaac (7-7) vs. Loiusville, Jan. 21, 2017
- 1.000, Jonathan Isaac (7-7) vs. Notre Dame, Jan. 18, 2017

OFFENSIVE REBOUNDS

- 9, Bernard James at Virginia Tech, Jan. 10, 2012
- 8, Corey Louis at Virginia, Feb. 4, 1995 7. Doug Edwards at Virginia, Jan. 6, 1993
- 7, Doug Edwards vs. Duke, Jan. 24, 1993
- 7, Doug Edwards at North Carolina, Jan. 27, 1993
- 7, Doug Edwards vs. NC State, Feb. 10, 1993
- 7, Doug Edwards vs. Clemson, March 12, 1993
- 7, Corey Louis vs. Clemson, Feb. 18, 1995
- 7, Kirk Luchman at Wake Forest, Jan. 25, 1997
- 7, Ron Hale vs. NC State, Jan. 23, 1999
- 7, Michael Joiner at NC State, Feb. 25, 2001
- 7, Nigel Dixon vs. Georgia Tech, March 2, 2002 7. Al Thornton at Maryland, Dec. 19, 2004
- 7, Al Thornton vs. Duke, Feb. 4, 2006
- 6, Doug Edwards vs. Georgia Tech, Jan. 31, 1993
- 6, Randell Jackson at Georgia Tech, Jan. 15, 1997
- 6, Nigel Dixon vs. Duke, Jan. 6, 2002
- 6, Nigel Dixon vs. Maryland, Feb. 27, 2002
- 6, Ryan Reid vs. North Carolina, March 4, 2008
- 6, Okaro White vs. North Carolina, Jan. 14, 2012
- 6, Bernard James vs. Clemson, March 4, 2012
- 6, Okaro White at Maryland, Jan. 9, 2013

DEFENSIVE REBOUNDS

- 12, Rodney Dobard at North Carolina, Dec. 15, 1991
- 12. Michael Joiner at Wake Forest, Jan. 9, 2001
- 11, Bob Sura vs. NC State, Jan. 15, 1995
- 11, Tim Pickett vs. North Carolina, Dec. 22, 2002
- 11, Al Thornton at Maryland, Feb. 21, 2007 10, Oliver Simmons at NC State, Feb. 2, 2000
- 10, Tim Pickett at Duke, Jan. 29, 2004
- 10, Adam Waleskowski at Maryland, Dec. 19, 2004
- 10, Alexander Johnson vs. Virginia, Feb. 18, 2006
- 10, Al Thornton at Virginia, Feb. 17, 2007 10. Uche Echefu vs. Miami, Feb. 18, 2009
- 10, Uche Echefu at Duke, March 3, 2009
- 10, Derwin Kitchen at NC State, March 6, 2011
- 10, Chris Singleton at Georgia Tech, Feb. 10, 2011
- 10, Aaron Thomas at Wake Forest, Feb. 15, 2014
- 10, Montay Brandon at Pittsburgh, Feb. 23, 2014
- 10, Montay Brandon vs. Georgia Tech, March 2, 2014
- 10, Jonathan Isaac vs. Louiisville, Jan. 21, 2017
- 9, Doug Edwards at Georgia Tech, Jan. 23, 1992
- 9. Bob Sura vs. Marvland, Jan. 10, 1995
- 9, Kirk Luchman vs. Wake Forest, March 1, 1997
- 9, Corey Louis at Virginia, Feb. 4, 1998
- 9, Delvon Arrington at Maryland, Feb. 14, 2001 9, Delvon Arrington vs. Georgia Tech, Feb. 28, 2001
- 9. Tim Pickett at Virginia, Jan. 18, 2004
- 9, Tim Pickett at North Carolina, Feb. 22, 2004
- 9, Chris Singleton at Maryland, Jan. 10, 2010
- 9. Derwin Kitchen vs. Duke, Jan 12, 2011
- 9, Okaro White at Georgia Tech, Feb. 5, 2013
- 9, Dwayne Bacon at Boston College, Jan. 26, 2016
- 9, Jonathan Isaac at Syracuse, Jan. 28, 2017

TOTAL REBOUNDS

- 17, Michael Joiner at Wake Forest, Jan. 9, 2001
- 16. Al Thornton at Virginia, Feb. 17, 2007
- 15, Rodney Dobard at Maryland, Jan. 18, 1992 15, Bernard James at Virginia Tech, Jan. 10, 2012
- 15, Doug Edwards vs. Clemson, March 12, 1993
- 15, Al Thornton at Duke, Feb. 4, 2006
- 15, Al Thornton at Maryland, Feb. 21, 2007
- 14, Dwayne Bacon at Boston College, Jan. 26, 2016
- 14, Jarquez Smith vs. Virginia Tech, March 9, 2016
- 14, Adam Waleskowski at Maryland, Dec. 19, 2004
- 14, Chris Singelton at Maryland, Jan. 10, 2010 13, Doug Edwards at Maryland, Jan. 18, 1992
- 13, Doug Edwards vs. Maryland, Feb. 5, 1992
- 13, Bob Sura at Virginia, Feb. 4, 1995 13, Al Thornton at Maryland, Dec. 19, 2004
- 13, Alexander Johnson vs. Virginia, Feb. 18, 2006
- 13. Alexander Johnson vs. Duke, March 1, 2006
- 13, Al Thornton vs. Miami, March 5, 2006
- 13. Derwin Kitchen at NC State. March 6, 2011 12, Rodney Dobard at North Carolina, Dec. 15, 1991
- 12, Doug Edwards vs. Virginia, Jan. 4, 1992
- 12, Rodney Dobard vs. Maryland, Feb. 5, 1992
- 12, Doug Edwards vs. North Carolina, Feb. 27, 1992
- 12, Bob Sura vs. NC State, Jan. 15, 1995
- 12, Corey Louis at Virginia, Feb. 4, 1995
- 12, Randell Jackson vs. Wake Forest, March 1, 1997
- 12, Nigel Dixon vs. Duke, Jan. 6, 2002
- 12, Montay Brandon at Pittsburgh, Feb. 23, 2014
- 12, Montay Brandon vs. Georgia Tech, March 2, 2014 12. Jonathan Isaac at North Carolina, Jan. 14, 2017
- 12, Jonathan Isaac at Syracuse, Jan. 28, 2017

- 13, Delvon Arrington at Georgia Tech, Jan. 9, 1999
- 13. Luke Loucks vs. North Carolina. March 11, 2012
- 12, Bob Sura vs. NC State, Jan. 15, 1995
- 11, Charlie Ward at Georgia Tech, Jan. 23, 1992 11, Xavier Rathan-Mayes at Virginia Tech, Feb. 7, 2015
- 10, Charlie Ward vs. NC State, Jan. 16, 1993

- 10, Kerry Thompson vs. North Carolina, Jan. 22, 1997
- 10, Delvon Arrington at Georgia Tech, Jan. 19, 2000
- 10, Delvon Arrington vs. Georgia Tech, Feb. 21, 2000
- 10, Delvon Arrington vs. North Carolina, Feb. 23, 2000 10, Delvon Arrington at Maryland, March 1, 2000
- 10, Delvon Arrington vs. Duke, Jan. 6, 2002
- 10, Derwin Kitchen at Duke, jan. 27, 2010
- 9. Sam Cassell at Virginia, Jan. 6, 1993
- 9, Bob Sura at Wake Forest, Jan. 8, 1994 9, Charlie Ward at Wake Forest, Feb. 10, 1994
- 9, Kerry Thompson vs. Duke, Feb. 15, 1997
- 9, Delvon Arrington vs. Georgia Tech, March 2, 2002
- 9, Nate Johnson vs. Georgia Tech, Feb. 3, 2004
- 9, Todd Galloway at Virginia, Feb. 9, 2005

BLOCKED SHOTS

- 9, Corey Louis vs. Maryland, Jan. 10, 1995
- 7, Rodney Dobard vs. Maryland, Jan. 13, 1993
- 7, Solomon Alabi vs. Boston College, Feb. 14, 2010
- 7. Jonathan Isaac vs. Notre Dame, Jan. 11, 2017
- 6, Rodney Dobard at Wake Forest, Jan. 9, 1993
- 6, Rodney Dobard at North Carolina, Jan. 27, 1993 6, Rodney Dobard at NC State, Feb. 17, 1993
- 6, Randell Jackson vs. Virginia, Feb. 28, 1998
- 6, David Anderson vs. Duke, Jan. 21, 2000
- 6, Delvon Arrington at Georgia Tech, Jan. 27, 2001
- 6, Okaro White at Maryland, Jan. 9, 2013 6, Boris Bojanovsky at Wake Forest, Feb. 15, 2014
- 6, Boris Bojanovsky vs. Notre Dame, Marech 27, 2016
- 5, Rodney Dobard at Duke, Feb. 24, 1993
- 5, Randell Jackson vs. Wake Forest, Jan. 6, 1996 5, Corey Louis vs. North Carolina, Jan. 24, 1996
- 5, Corey Louis vs. Maryland, Feb. 10, 1996
- 5, Karim Shabazz at Virginia, Dec. 1, 1998
- 5, Mike Mathews vs. Virginia, Feb. 17, 2001
- 5, Anthony Richardson vs. Georgia Tech, Feb. 15, 2003
- 5, Alexander Johnson vs. Virginia, Feb. 18, 2006 5. Solomon Alabi at Clemson, Feb. 7, 2009
- 5, Chris Singleton vs. Maryland, Jan. 17, 2009
- 5, Bernard James vs. Virginia, Feb. 12, 2011 5, Deividas Dulkys at Virginia Tech, Jan. 10, 2012
- 5. Barnard James vs. Duke. Feb. 23, 2012 5. Bernard James vs. North Carolina, March 11, 2012

- 9, Bob Sura at Georgia Tech, March 2, 1995 8, Charlie Ward at Wake Forest, Jan. 11, 1992
- 7, Delvon Arrington at Clemson, Feb. 23, 2002
- 6, Charlie Ward vs. Clemson, Feb. 8, 1992 6, James Collins vs. NC State, Feb. 14, 1996
- 6, Kerry Thompson vs. Maryland, Jan. 29, 1997
- 6, Delvon Arrington at Georgia Tech, Jan. 27, 2001 6 Ralph Mims vs. Duke Jan. 16, 2008
- 6, Toney Douglas vs. Virginia, Jan. 23, 2008
- 6, Toney Douglas vs. Georgia Tech, Feb. 5, 2009
- 5, Charlie Ward at Clemson, Feb. 16, 1994
- 5, Bob Sura vs. Duke, Jan. 21, 1995 5, Kerry Thompson at NC State, Jan. 3, 1998
- 5, Delvon Arrington at North Carolina, Jan. 22, 1999
- 5, Delvon Arrington vs. Virginia, Jan. 30, 1999
- 5, Delvon Arrington at North Carolina, Feb. 7, 1999 5. Delvon Arrington at North Carolina, Jan. 22, 2000
- 5, Tim Pickett at Georgia Tech, Jan. 14, 2003
- 5, Tim Pickett at Wake Forest, Feb. 25, 2004 5, Tim Pickett at Georgia Tech, March 6, 2004
- 5, Isaiah Swann at Virginia Tech, Feb. 25, 2006 5, Derwin Kitchen vs. Duke, Jan. 10, 2009
- 5, Derwin Kitchen vs. Wake Forest, March 3, 2010 5, Chris Singelton vs. Boston College, Feb. 14, 2010
- 5. Chris Singleton at Clemson, Jan. 29 2011 5, Michael Snaer vs. Georgia Tech, Feb. 2, 2012

TEAM ACC RECORDS

.579, vs. Clemson (11-19), March 4, 2012

FSU TEAM RECORDS IN ACC GAMES

MOST POINTS IN A GAME

111, vs. Wake Forest, Feb. 10, 1993 110, vs. North Carolina, Feb. 27, 1992 109, vs. Clemson, Feb. 5, 2012 108, vs. Georgia Tech. Feb. 11, 1999 105, vs. Maryland, Jan. 13, 1993 104, vs. Boston College, Feb. 20, 2017 102, vs. Clemson, Feb. 8, 1992 102, vs. Clemson, Feb. 20, 1993 100, vs. Virginia, Feb. 6, 1994 100, vs. Maryland, Feb. 10, 1996 99, vs. Virginia, Feb. 8, 1993 98 vs NC State Jan 25 1992 96, vs. Georgia Tech, Jan. 31, 1993 96, at Duke, Feb. 4, 2006 93. vs. NC State. March 13, 1992 91. at Maryland, Jan. 18, 1992 91, vs. Wake Forest, Jan. 18, 2005 91, at Wake Forest, Feb. 6, 2016

FIRST HALF POINTS

57, vs. Wake Forest, Feb. 10, 1993 55, vs. Boston College, Feb. 20, 2017 53, vs. Clemson, Feb. 20, 1993 52, vs. NC State, Jan. 15, 1995 51, vs. Clemson, Feb. 8, 1992 51, vs. Georgia Tech, Jan. 31, 1993 51, vs. Clemson, Feb. 5, 2017 50, at Clemson, March 3, 2001 50, vs. North Carolina, Jan. 22, 2006 49, at NC State, Feb. 10, 1992 49 vs Maryland Jan 30 2007 48, at North Carolina, Feb. 24, 2010 47, vs. Virginia, Feb. 6, 1994 47, at Virginia, Jan. 11, 2006 47 vs Miami Jan 20 2007 46, at North Carolina, Dec. 15, 1991 46, vs. North Carolina, Feb. 27, 1992 46, at North Carolina, Feb. 24, 1996 46. vs. North Carolina, Jan. 22, 1997 46, vs. Wake Forest, Jan. 18, 2005

SECOND HALF POINTS

65. vs. Marvland, Jan. 13, 1993 65, vs. Maryland, Feb. 10, 1996 64, vs. North Carolina, Feb. 27, 1992 58. vs. Clemson, Feb. 5, 2017 57, vs. Virginia, Feb. 8, 1993 56, at Virginia Tech, Jan. 29, 2008 56, at NC State, Jan. 15, 2011 54, vs. Wake Forest, Feb. 10, 1993 54 vs Wake Forest Feb. 1, 2011 54 vs. North Carolina, Jan. 14, 2012 53, vs. Virginia, Feb. 6, 1994 54 at Wake Forest Feb 6 2016 53. at Wake Forest, Feb. 19, 2011 52, at Maryland, Feb. 13, 1993 51, vs. NC State, Jan. 25, 1992 51. vs. Clemson, Feb. 8, 1992 51, vs. Virginia, Feb. 28, 1998 51, vs. Georgia Tech, Feb. 11, 1999 50, vs. NC State, March 13, 1992 50, vs. Miami, Feb. 18, 2009

FIELD GOALS MADE

44, vs. Wake Forest, Feb. 10, 1993 42, vs. Georgia Tech, Feb. 11, 1999 42, at Duke, Feb. 4, 2006 41, vs. Georgia Tech, Jan. 31, 1993 41, vs. NC State, Jan. 15, 1995 41. vs. Clemson, Feb. 5, 2017 39, vs. North Carolina, Feb. 27, 1992 39, vs. NC State, March 13, 1992 39, vs. Boston College, Feb. 20, 2017 37. vs. Marvland, Jan. 13, 1993 37, vs. Clemson, Feb. 20, 1993 37, vs. Maryland, Jan. 30, 2007 36 at Wake Forest Jan 11 1992 36. vs. Duke. Jan. 24, 1993

FIELD GOALS ATTEMPTED

85, vs. Georgia Tech, Jan. 31, 1993 85, at Duke, Feb. 4, 2006 80, at Georgia Tech, Jan. 27, 1996 79, vs. Georgia Tech, Feb. 11, 1999 77 vs. Clemson, March 12, 1993. 76, vs. Duke, Jan. 24, 1993 76, vs. Wake Forest, Feb. 10, 1993

75. vs. North Carolina, March 11, 1994 75. vs. Marvland, Jan. 10, 1995

FIELD GOAL PERCENTAGE

.661 vs. Clemson, Feb. 5, 2017 .639, vs. NC State (39-61), March 13, 1992 .617, vs. Maryland (37-60), Jan. 30, 2007 .615. vs. Wake Forest (24-39), Jan. 20, 1999 .614, vs. Clemson (27-44), Jan. 17, 1996 .612, vs. NC State, Jan. 15, 1995 .600, vs. Duke, Feb. 2, 2003 .600, at Virginia, Jan. 11, 2006 .596, at Miami, March 3, 2007 .589, vs. North Carolina, Jan. 14, 2012 .580, vs. Notre Dame (29-50), Jan. 21, 2014 .579, vs. Wake Forest, Feb. 10, 1993 .578, at NC State (26-45), Jan. 3, 1998 .574, vs. Maryland (31-54), Feb. 10, 1996 .569, at North Carolina (29-51), Feb. 24, 1996 .568, at Boston College (25-44), March 4, 2014 .558, vs. Duke, Jan. 21, 1995 .552, vs. Maryland, Jan. 13, 1993

THREE-POINTERS MADE

17, vs. Clemson, Feb. 5, 2017 16. vs. Marvland, Jan. 12, 2014 15. at North Carolina, Feb. 21, 2004 13, vs. North Carolina, Feb. 27, 1992 13, at NC State, Feb. 15, 1995 13, vs. Miami, Jan. 20, 2007 12. at Clemson, Jan. 20, 1993 12, at Wake Forest, Feb. 10, 1994 12, at Clemson, Jan. 18, 1995 12, vs. North Carolina, Feb. 25, 1995 12. at Wake Forest, Feb. 25, 2004 12, vs. Wake Forest, Jan. 18, 2005 12, vs. North Carolina, Jan. 14, 2012 12. vs. Clemson, Feb. 5, 2017 12, vs. Boston College, Feb. 20, 2017 11, at North Carolina, Feb. 25, 1994 11, at North Carolina, Feb. 24, 1996 11, vs. Wake Forest, March 7, 1997 11. vs. Virginia, March 1, 2003 11, vs. Wake Forest, Jan. 25, 2004 11, vs. Virginia, Feb. 18, 2006 11, at Wake Forest, Jan. 24, 2006 11. at Miami. Jan. 8, 2009 11, at North Carolina, Feb. 24, 2010 11, vs. North Carolina, March 11, 2012 11 vs North Carolina Jan 12 2013 11. vs. Notre Dame, Feb. 27, 2016

THREE-POINTERS ATTEMPTED

37, at North Carolina, Feb. 21, 2004 34, vs. Maryland, Jan. 10, 1995 32, at North Carolina, Feb. 25, 1994 31, vs. North Carolina, March 11, 1994 31 vs. North Carolina, Jan. 6, 1999. 31, at Virginia, Jan. 18, 2004 31, at Georgia Tech, March 6, 2004 31, at Miami, Jan. 18, 2009 30, vs. Miami (Fla.), Feb. 22, 2005 30, vs. Clemson, Feb. 5. 2017 29, at Georgia Tech, Jan. 27, 1996 29, vs. Wake Forest, Feb. 26, 2003 29. at Virginia, Feb. 17, 2007 29, vs. Boston College, Feb. 20, 2017 28, at Virginia, Feb. 4, 1995 28, vs. Clemson, Feb. 18, 1995 28, vs. Wake Forest, Jan. 25. 2004 28, at North Carolina, Jan. 14, 2017 27, at Clemson, Jan. 18, 1995 27. at NC State, Feb. 15, 1995 27, at Wake Forest, Feb. 7, 1996 27, at NC State, Feb. 26, 1997 27, at Wake Forest, Feb. 25, 2004 27, at Wake Forest, Jan. 20, 2008 27. vs Wake Forest, Feb. 1, 2011 27, vs. North Carolina, Jan. 14, 2012

THREE-POINT PERCENTAGE

.700, vs. Duke (7-10), Jan. 4, 2001 .667 vs. Maryland (16-24), Jan. 12, 2014 .667 vs. Boston College (8-12), Feb. 18, 2015 .643, at North Carolina (9-14), Feb. 22, 2001 .600. vs. Virginia (6-10). Feb. 17, 2001 .647, at North Carolina (11-17), Feb. 24, 1996 .591, vs. North Carolina (13-22), Feb. 27, 1992 .571, vs. Wake Forest (8-14), Jan. 20, 1999 .567, vs. Clemson, Feb. 5, 2017. .563. vs. Miami (9-16). Jan. 29, 2006 563, vs. Miami (9-16), March 9, 2012 .563, vs. Virginia Tech (9-16), Feb. 5, 2014 .556, vs. North Carolina (10-18), Jan. 22, 2000 .556, at Miami (10-18), March 6, 2010 556, vs. Pitt (5-9), March 7, 2015 .550, vs. Virginia (11-20), Feb. 18, 2006 .550, at Wake Forest (11-20), Jan. 24, 2006 .533, at Virginia, Jan. 24, 2009 526, vs. North Carolina (10-19), Jan. 16, 2002 .500, vs. Georgia Tech (10-20), Feb. 15, 1992 .500, at Clemson (12-24), Jan. 20, 1993 .500, vs. Wake Forest (7-14), Feb. 10, 1993 500, at Wake Forest (12-24), Feb. 10, 1994 .500, at Virginia (6-12), Jan. 3, 1996 .500, vs. Clemson (10-20), Jan. 17, 1996 .500, vs. Maryland (9-18), Feb. 10, 1996 500, vs. Virginia (8-16), Feb. 28, 1998 .500, vs. Clemson (9-18), March 4, 1999 .500, at Virginia (8-16), Jan. 20, 2002 .500, vs. Georgia Tech (71-64), Feb. 15, 2003 500, vs. Wake Forest (12-24), Jan. 18, 2005 .500, vs. Georgia Tech (8-16), Jan. 13, 2007 .500, at Duke (8-16), Feb. 4, 2007 .500, vs. NC State (10-20), Feb. 24, 2007 500, at Duke (7-14), Jan. 21, 2012 .500, at Wake Forest (8-16), Jan. 25, 2012 .500, vs. N. Carolina (11-22), March 11, 2012

FREE THROWS MADE

37, vs. Clemson, Feb. 8, 1992 32, vs. Duke, March 1, 2006 32, vs. Miami, March 8, 2008 31, vs. Virginia Tech, Jan. 17, 2007 31, vs. Georgia Tech, March 2, 2014 31, vs. Miami, Feb. 18, 2009 29, vs. Maryland, Feb. 10, 1996 29, vs. Clemson, Feb. 1, 2006 28, vs. Virginia Tech, Jan. 7, 2006 28, at Wake Forest, Feb. 19, 2011 27, at Pittsburgh, Feb. 23, 2014 26, vs. Wake Forest, Feb. 26, 2013 25. vs. Virginia, Feb. 8, 1993 25, vs. Clemson, Feb. 15, 1998 25, vs. NC State, Jan. 12, 2010 25, vs. Mlami, March 9, 2012 24, vs. Virginia, Feb. 6. 1994 25, vs. Louisville, Jan. 21, 2017 24, vs. Virginia, Feb. 26, 2000 24, vs. Maryland, Dec. 28, 2004 24, at Georgia Tech, Feb. 10, 2011 24, at Virginia Tech, Feb. 7, 2015 24, vs. North Carolina, Jan, 4, 2016 24. vs. Virginia Tech, Jan. 7, 2017 23. at NC State. Feb. 10, 1992 23, vs. Maryland, Jan. 13, 1993 23, at Clemson, Jan. 13, 1998 23, vs. NC State, Jan. 23, 1999 23. vs. Clemson, Jan. 31, 2001 23, at Maryland, Feb. 14, 2001

23. vs. Wake Forest, Jan. 28, 2015 FREE THROWS ATTEMPTED

48, vs. Clemson, Feb. 8, 1992 42, vs. Miami, March 8, 2008 40, vs. Maryland, Feb. 10, 1996 40, vs. Clemson, Feb. 15, 1998 40, vs. Duke, March 1, 2006 37, at Clemson, Jan. 13, 1998 37, vs. Georgia Tech, March 2, 2014 36. vs. Louisville, Jan. 21, 2017 35, vs. Clemson, March 4, 1999 35, at Maryland, Feb. 14, 2001 35, vs. Clemson, Feb. 1, 2006 35, vs. Virginia Tech, Jan. 7, 2006 35, vs. Miami, Feb. 18, 2009 35, at Wake Forest, Feb.19, 2011 35, at Georgia Tech, Feb 10, 2011 35, at Virginia Tech, Feb. 7, 2015 34, vs. Maryland, Jan. 13, 1993 34, vs. North Carolina, Jan. 20, 2002 34, vs. Virginia Tech, Jan. 17, 2007 34, vs. Georgia Tech, Feb. 5, 2009 34, vs. NC State, Jan. 12, 2010 34, vs. North Carolina, Jan., 4, 2016

FREE THROW PERCENTAGE

1.000, at Wake Forest (11-11), Jan. 25, 1997 1.000, at Maryland (10-10), Feb. 16, 2008 .950, vs. Georgia Tech (19-20), Feb. 3, 2004 .941, at Maryland (16-17), Jan. 11, 1994 .941, vs. Virginia (16-17), Feb. 28, 1999 .933, at Miami (14-15), Feb. 1, 2017 .930, at Boston College (15-16), Feb. 24, 2009 .929, at Georgia Tech (13-14), Jan. 14, 2003 .912, vs. Viginia Tech, Jan. 17, 2007 .909, at Duke (10-11), Feb. 4, 2006 .900, vs. North Carolina (9-9), Jan. 20, 2001 .900, at Virginia Tech (9-10), Feb. 21, 2009 .900, vs. Clemson (18-20), Jan. 24, 2013 .886 vs. Miami (32-35), Feb. 18, 2009 .882, at Wake Forest (90-87), Feb. 25, 2004 .875, vs. Maryland (14-16), Jan. 30, 2007 .875, vs Virginia Tech (14-16), March 8, 2009 .871, at Pittsburgh (27-31) Feb. 23, 2014 .870, vs. Maryland (20-23), Jan. 17, 2012 .867, vs. Georgia Tech (13-15), March 2, 1994 .867, vs. Clemson (13-15), Feb. 18, 1995 .867, vs. Wake Forest (26-30), Feb. 26, 2013 .864, at NC State, Feb. 27, 2008 .857, at Georgia Tech (13-15), Jan. 13, 2007 .857, vs. Boston College (12-14), Feb. 16, 2013 .857, at Clemson (12-14), Jan. 19, 2015 .850, vs. NC State, Jan. 26, 2008 .846, vs. Duke (11-13), Feb. 2, 2013 .842, at Clemson (16-19), March 3, 2001

OFFENSIVE REBOUNDS

26, at Georgia Tech, Jan. 15, 1997 25, vs. Georgia Tech, Jan. 31, 1993 25, vs. NC State, March 7, 1996 23, vs. North Carolina, March 11, 1994 23, vs. Clemson, Feb. 18, 1995 23, vs. Georgia Tech, Feb. 18, 1998 22, vs. Maryland, Jan. 10, 1995 22, vs. Maryland, Feb. 27, 1999 21, vs. North Carolina, Jan. 24, 1996 21, at Maryland, Dec. 19, 2004 21 vs. NC State, Feb. 8, 2017

DEFENSIVE REBOUNDS 39. vs. Georgia Tech. Feb. 28, 2001 37, vs. NC State, Jan. 15, 1995

35, at Maryland, Dec. 19, 2004

34, vs. Maryland, Jan. 13, 1993 33 vs Virginia Feb 12 2011 31, at Clemson, March 3, 2001 30, vs. Wake Forest, Jan. 22, 1998 30, vs. Duke, Jan. 6, 2002 30, at Wake Forest, Feb 19, 2011 30, at Georgia Tech, Feb. 14, 2011 30, vs Wake Forest, Feb. 1, 2011 30, at Wake Forest, Feb. 6, 2016 29. at Marvland, Jan. 18, 1992 29, vs. Virginia, Feb. 6, 1994 29, at Wake Forest, Jan. 7, 1995 29. at NC State, Feb. 2, 2000 29. vs. Clemson, Feb. 1, 2006 28, vs. NC State, Jan. 25, 1992 28, at Virginia, Jan. 6, 1993 28, at Maryland, Jan. 7, 1998 28, vs. Clemson, March 4, 1999 28, at South Florida, Jan. 8, 2000 28, vs. Clemson, Jan. 26, 2002 28, vs. Clemson, Feb. 14. 2004 28, at Duke, Feb. 4, 2006 28, vs. Maryland, Feb. 22, 2006 28, at Virginia, Feb. 17, 2007 28 vs North Carolina Jan 14 2012 28, vs. Georgia Tech, March 2, 2014 28, vs. Notre Dame, Feb. 27, 2016 28, vs. NC State, Feb. 8, 2017

TOTAL REBOUNDS

56, at Maryland, Dec. 19, 2004 54, vs. NC State, Jan. 15, 1995 51. vs. NC State, March 7, 1996 50, at Virginia, Jan. 6, 1993 49, vs. Georgia Tech, Jan. 31, 1993 49, at Georgia Tech, Jan. 15, 1996 49 at Duke Feb 1 2006 49, vs. NC State, Feb. 8, 2017 48, at Wake Forest, Jan. 7, 1995 47. vs. Virginia, Feb. 6, 1994

47. vs Wake Forest, Feb. 1, 2011

ASSISTS

26, vs. NC State, Jan. 15, 1995 26, vs. Clemson, Feb. 5, 2017 26, vs. Boston College, Feb. 20, 2017 24, at Georgia Tech, Jan. 23, 1992 24, vs. Wake Forest, Feb. 10, 1993 23, vs. NC State, March 13, 1992 23, vs. Maryland, Jan. 13, 1993 22, at Wake Forest, Jan. 11, 1992 22, vs. North Carolina, Feb. 27, 1992 22, at Clemson, Jan. 20, 1993 21, vs. Clemson, Feb. 20, 1993 21, at NC State, Feb. 15, 1995 21, at Georgia Tech, Jan. 9, 1999 21, vs. Miami, Jan. 20, 2007 21, vs. North Carolina, March 11, 2012

BLOCKED SHOTS

15, at Virginia Tech, Jan. 10, 2012 14, vs. Maryland, Jan. 10, 1995 11. vs. Virginia, Feb. 28, 1998 11, vs. Notre Dame, Jan. 18, 2017

STEALS

18, vs. NC State, Feb. 14, 1996 16, vs. Wake Forest, Feb. 1, 2011 16, at Wake Forest, Jan. 11, 1992 16, vs. NC State, March 13, 1992 16, at Georgia Tech, March 2, 1995 15, vs. NC State, Jan. 25, 1992 14, vs. Maryland, Dec. 28, 2004 14. vs. Clemson, Feb. 1, 2006 14, vs. Georgia Tech, Feb. 9, 2006 14, vs. North Carolina, Feb. 3, 2008 14, vs. Georgia Tech, Feb. 1, 2012 13, vs. North Carolina, Feb. 27, 1992 13, at Wake Forest, Jan. 9, 1993 13, at Georgia Tech, March 4, 1993 13, at Georgia Tech, Jan. 27, 1996 13. vs. Duke, Feb. 22, 1996 13. at Maryland, Jan. 9, 2013 13, vs. Clemson, Jan. 23, 2016

TURNOVERS

28, at Maryland, Feb. 13, 1993 28, vs. Virginia Tech, Jan. 8, 2005 25, at Maryland, Dec. 19, 2004 24, at Duke, Jan. 6, 1992 24, at Maryland, Feb. 11, 1995 24, at Clemson, Jan. 13, 1998 24, at Duke, Feb. 7, 2002 23, at North Carolina, Jan. 27, 1993 23, vs. Maryland, Feb. 12, 1994 23, at Maryland, Jan. 27, 1999 23, vs. Maryland, Feb. 27, 1999 23, vs. Maryland, March 5, 1999 23, at NC State, Feb. 15, 2006 23, vs. Virginia Tech, Jan,. 16, 2010 22, at Maryland, Jan. 11, 1994 22. vs. Maryland, Jan. 29, 1997 22, at Wake Forest, Feb. 20, 1999 22, at Wake Forest, Dec. 16, 2001 22, vs. Clemson, Jan. 12, 2005 22, at North Carolina, Jan. 22, 2005 22, at Virginia Tech, Jan. 24, 2009 22, at Clemson, Jan. 29, 2011

PERSONAL FOULS

36, vs. NC State, March 7, 1996 32, at Clemson, Feb. 27, 2005 31. vs. Clemson, March 4, 1999 31, at Virginia, Jan. 20, 2002 30, vs. North Carolina, March 14, 1992 30, at Maryland, Jan. 7, 1998 30 at Clemson Jan 13 1998 30, vs. Georgia Tech, Feb. 11, 1999 29, vs. North Carolina, March 11, 1994 29, at Virginia Tech, Jan. 29, 2008 29, at Miami, Feb. 26, 2012 29, at Duke, Jan. 25,2014 28, vs. Virginia, Jan. 4, 2014 28, at Duke, Feb. 4, 2006 28, at Miami, Feb. 25, 2015 28, at Clemson, Feb. 25, 2015 27, at North Carolina, Feb. 21, 2004 27, at Wake Forest, Feb. 14, 2009

TEAM ACC RECORDS

FSU MISCELLANEOUS ACC RECORDS

LARGEST WINNING MARGIN

48, Clemson (109-61), Feb. 5, 2017

36, vs. Virginia (100-64), Feb. 6, 1994

33, vs. North Carolina (90-57), Jan. 14, 2012

32. vs. Boston College (104-72), Feb. 20, 2017 28, vs. NC State (107-79), Jan. 15, 1995

26, vs. NC State (78-52), Feb. 24, 2007 25, vs. Virginia (88-63), Feb. 28, 1998 24, vs. Wake Forest (83-59), Jan. 22, 1998

24, vs. Maryland (85-61), Jan. 12, 2014

23, at Wake Forest (75-52), Jan. 25, 2012

22, vs. NC State (98-76), Jan. 25, 1992

22 vs Maryland (100-78) Feb 10 1996

21, vs. Notre Dame (77-56), Feb. 27, 2016

LARGEST WINNING MARGIN ON THE ROAD

23, at Wake Forest (75-52), Jan. 25, 2012

19, at Georgia Tech (75-56), Jan. 9, 1999

19, at Virginia (69-59), Feb. 17, 2010 18, at Clemson (89-71), Jan. 20, 1993 18, at Miami (75-57), Feb. 1, 2017

15, vs. Boston College (62-47), Feb. 14, 2010

13, at NC State (68-55), Jan. 3, 1998

12, at North Carolina (86-74), Dec. 15, 1991

LARGEST LOSING MARGIN

48, at North Carolina (103-55), Jan. 24, 1998 42, at Duke (100-58), Feb. 4, 2001

34, at North Carolina (98-64), Feb. 7, 1999

33, at Clemson (78-45), Feb. 14, 1999 33, at Duke (101-68), Feb. 16, 2000

33, at Maryland (96-63), Jan. 26, 2002

31, vs. Duke (85-54), Jan. 16, 2000 31, at Duke (49-80), Feb. 7, 2002

30, at North Carolina (100-70), Jan. 25, 1995

29, vs. Clemson (78-49), Feb. 15, 1998

BEST RECORD

12-4, second place in 1992-93; 12-4, third place in 2011-12

WORST RECORD

4-12 in 2000-01, 2001-02, 2002-03, 2004-05

BEST LEAGUE FINISH

Second place, three times (1991-92, 1992-93 and 2016-17)

WORST LEAGUE FINISH

T11th place (2015-16)

LONGEST WINNING STREAK

7 (Jan. 10, 2012-Feb. 4, 2012)

LONGEST HOME WINNING STREAK

10. Feb. 1, 1992 - Feb. 27, 1993

LONGEST ROAD WINNING STREAK

5, Jan. 11, 1992 - Feb. 18, 1992

LONGEST LOSING STREAK

9, Jan. 27, 1999 - Feb. 27, 1999

LONGEST HOME LOSING STREAK

4, Jan. 30, 1999 - Feb. 27,1999; Jan. 4, 2001 - Jan. 25, 2001; Jan. 22, 2005 - Feb. 22, 2005

LONGEST ROAD LOSING STREAK

26, Dec. 16, 2001 - Jan. 26, 2005

BEST FIRST HALF

7-1 in 2011-12


BEST SECOND HALF

6-2 in 1991-92 and 1992-93

BEST HOME RECORD

BEST ROAD RECORD

6-2 in 1991-92



FLORIDA STATE

ACC SERIES ANATOMIES

BOSTON COLLEGE (Florida State leads 10-5)

Last Florida State Win: Feb. 20, 2017, 104-72, Home

Last Boston College Win: Feb. 8, 2012, 60-64, Away Leonard Hamilton vs. Boston College: 17-13 (10-5 at Florida State, 7-8 at Miami)

Seminoles At Home: 6-1

Seminoles On The Road: 3-4

Seminoles On A Neutral Court: 1-0

Seminoles Since 2006: 10-5

Longest Winning Streak: 6 (Feb. 16, 2013-Present) Largest Margin Of Victory: +32, 104-72, Feb. 18, 2017; Home Largest Margin In Loss: -5, 67-72, Feb. 24, 2009, Away

Most Points Scored: 104, 104-72, Feb. 20, 2017, Home

CLEMSON (Florida State leads 40-31)

Last Florida State Win: JFeb. 25, 2017, 76-74, Away

Last Clemson Win: Jan. 2, 2016; 75--84; Away

Leonard Hamilton vs. Clemson: 16-16 (16-14 at Florida State, 0-2 at Miami)

Seminoles At Home: 21-9

Seminoles On The Road: 12-19

Seminoles On A Neutral Court: 7-3

Seminoles Since 1992: 34-14

Longest Winning Streak: 5 (Jan. 19, 1994-Jan. 17, 1996)

Largest Margin Of Victory: +48, 104-72, Feb. 5, 2017, Home Largest Margin In A Loss: -33, 45-78, Feb. 14, 1999, Away

Most Points Scored: 122-80, Jan. 22, 1970, Home

DUKE (Duke leads, 36-10)

Last Florida State Win: Jan. 10, 2017, 88-72, Home

Last Duke Win: Feb, 28, 2017, 70-75, Away Leonard Hamilton vs. Duke: 7-15 (all at Florida State)

Seminoles At Home: 7-15

Seminoles On The Road: 2-20 Seminoles On A Neutral Court: 1-1

Seminoles Since 1992: 10-33

Longest Winning Streak: 2 (March 1, 2006-Feb. 4, 2007) Largest Margin Of Victory: +16, Jan. 10, 2017, 88-72

Largest Margin In Loss: -42, 58-100, Feb. 4, 2001, Away

Most Points Scored: 96-97, Feb. 4, 2006, Away

GEORGIA TECH (Florida State leads 39-29)

Last Florida State Win: Feb. 14, 2015, 57-53, Away Last Georgia Tech Win: Jan. 25, 2017, 56-78, Away

Leonard Hamilton vs. Georgia Tech: 12-7 (11-6 at Florida State, 2-0 at Miami)

Seminoles At Home: 20-11 Seminoles On The Road: 16-17

Seminoles On A Neutral Court: 3-1

Seminoles Since 1992: 23-18

Longest Winning Streak: 10 (Dec, 30, 2007 - Feb. 14 2015)

Largest Margin Victory: +58, 108-50, Feb. 19, 1972, Home Largest Margin In Loss: -22, Jan. 25, 2017, Away

Most Points Scored: 108-50, Feb. 19, 1972, Home

LOUISVILLE (Louisville leads 32-10)

Last Florida State Win: Jan. 21, 2017, 73-68, Home

Last Louisville Win: Jan. 20, 2016; 84-65, Away

Leonard Hamilton vs. Louisville: 1-4 (1-2 at Florida State) (0-2 at Oklahoma State)

Seminoles At Home: 7-11

Seminoles On The Road: 2-18

Seminoles On A Neutral Court: 1-3

Seminoles Since 2014-15: 1-2

Longest Winning Streak: 2 (Jan. 22, 1978-Feb. 17, 1978)

Largest Margin Victory: +15, 75-60, Feb. 6, 1984, Home Largest Margin In Loss: -27, 69-96, Jan. 8, 1983, Home Most Points Scored: 93-94, March 4, 1978, Neutral

MIAMI (Florida State leads 44-35)

Last Florida State Win: March 4, 2017, 66-57, Home

Last Miami Win: Feb. 14, 2016: 65-67, Home

Leonard Hamilton vs. Miami: 18-11 (16-11 at Florida State, 1-0 at Oklahoma State)

Seminoles At Home: 28-8 Seminoles On The Road: 14-26

Seminoles On A Neutral Court: 2-1

Seminoles Since 2005: 16-11

Longest Winning Streak: 6 (Most recent-Feb. 18, 2009-Feb. 11, 2012; Dec. 6, 1968-Jan. 8, 1971) Largest Margin Of Victory: +41, 104-63, Jan. 9, 1970, Home

Largest Margin In Loss: -37, 56-93, Jan. 11, 1952, Away Most Points Scored: 122-92, Jan. 12, 1968, Home

NORTH CAROLINA (North Carolina leads 48-13)

Last Florida State Win: March 11, 2012, 85-82, Neutra Last North Carolina Win: Jan. 14, 2017, 83-96, Away

Leonard Hamilton vs. North Carolina: 4-18 (4-17 at Florida State, 0-1 at Miami)

Seminoles At Home: 5-17

Seminoles On The Road: 4-24 Seminoles On A Neutral Court: 3-8

Seminoles Since 1992: 9-38

Longest Winning Streak: 2 (Dec. 15, 1991-Feb. 27, 1992; Feb. 24, 1996-Jan. 22, 1997)

Largest Margin Of Victory: +33, 90-57, Jan. 14, 2011, Home Largest Margin In Loss: -48, 55-103, Jan. 24, 1998, Away Most Points Scored: 110-96, Feb. 27, 1992, Home

Last NC State Win: Jan 17 2015 72-63 Home

NC STATE (NC State leads, 31-24) Last Florida State Win: Feb. 8, 2017; 95-71, Home

Leonard Hamilton vs. NC State: 10-13 (all at Florida State)

Seminoles At Home: 14-8

Seminoles On The Road: 10-16

Seminoles On A Neutral Court: 1-6

Seminoles Since 1992: 20-26

Longest Winning Streak: 5 (Jan. 25, 1992-Feb. 17, 1993)

Largest Margin Of Victory: +28, 107-79, Jan. 15, 1995, Home

Largest Margin In Loss: -25, 46-71, Feb. 25, 2001, Away Most Points Scored: 107-79, Jan. 15, 1995, Home

NOTRE DAME (Florida State leads, 4-3)

Last Florida State Win: Jan. 18, 2017; 83-80, Homes

Last Notre Dame Win: March 9, 2017, 73-77, Neutral Leonard Hamilton vs. Notre Dame: 111-6 (4-3 at Florida State, 7-3 at Miami)

Seminoles At Home: 3-0

Seminoles On The Road: 0-3

Seminoles On A Neutral Court: 1-1 Seminoles Since 2013-14: 3-3

Longest Winning Streak: 2 (March 20, 2011-Jan. 21, 2014)

Largest Margin Of Victory: +21, Feb. 27, 2016; 77-56 Largest Margin In Loss: -20, 83-63, Dec. 13, 2014, Away

Most Points Scored: 83, Jan. 18, 2017, Home

PITTSBURGH (Pittsburgh leads, 11-4)

Last Florida State Win: March 7, 2015, 61-52, Home

Last Pittsburgh Win: Feb. 18, 2017, 80-66, Away Leonard Hamilton vs. Pittsburgh: 7-15 (2-6 at Florida State, 5-7 at Miami, 0-2 at Oklahoma State)

Seminoles At Home: 1-3

Seminoles On The Road: 1-7

Seminoles On A Neutral Court: 1-2

Seminoles Since 2013-14: 2-3 Longest Winning Streak: 1 (March 7, 2015)

Largest Margin Of Victory: +9, March 7, 2015, Hoime

Largest Margin In Loss: -22 (Dec. 8, 1973, Nov. 24, 2006) Most Points Scored: 89, Dec. 20, 1983

SYRACUSE (Syracuse leads, 7-2)

Last Florida State Win: March 5, 2016; 78-73, Home Last Syracuse Win: Jan. 28, 2017, 72-82, Away

Leonard Hamilton vs. Syracuse: 5-16 (1-4 at Florida State, 4-12 at Miami)

Seminoles At Home: 1-1

Seminoles On The Road: 1-4

Seminoles On A Neutral Court: 0-2 Seminoles Since 2013-14: 1-4

Longest Winning Streak: 1 (March 12, 1997, 82-67) (March 5, 2016, 78-73)

Largest Margin Of Victory: +15, March 12, 1997, 82-67 Largest Margin In Loss: -21, Feb. 3, 1990

Most Points Scored: 82, March 12, 1997

VIRGINIA (Florida State leads, 24-23)

Last Florida State Win: Dec. 31, 2016, 60-58, Away

Last Virginia Win: March 12, 2015, 58-44, Neutral

Leonard Hamilton vs. Virginia: 13-9 (all at Florida State) Seminoles At Home: 15-7

Seminoles On The Road: 8-15

Seminoles On A Neutral Court: 0-2

Seminoles Since 1992: 24-23

Longest Winning Streak: 7 (Jan. 23, 2008-March 1, 2012) Largest Margin Of Victory: +36, 100-64, Feb. 6, 1994, Home Largest Margin In Loss: -20, 64-84, Jan. 6, 1994, Away

Most Points Scored: 100-64, Feb. 6, 1994, Home

VIRGINIA TECH (Florida State leads, 32-22)

Last Florida State Win: March 8, 2017, 74-68, Neutral Last Virginia Tech Win: Match 9, 2016; 96-85, Neutral

Leonard Hamilton vs. Virginia Tech: 13-7 (all at Florida State) Seminoles At Home: 19-4

Seminoles On The Road: 9-15

Seminoles On A Neutral Court: 4-3

Seminoles Since 1996: 15-7

Longest Winning Streak: 7 (Jan,. 26, 1991 - Jan. 7, 2006)

Largest Margin Of Victory: +29, 107-78, Feb. 23, 1987, Home Largest Margin In Loss: -14, 71-85, Jan. 14, 1985, Away

Most Points Scored: 117-97, March 1, 1989, Home

WAKE FOREST (Florida State leads, 25-24)

Last Florida State Win: Dec. 28, 2016, 88-72, Home

Last Wake Forest Win: Feb. 9, 2013; 71-46, Away Leonard Hamilton vs. Wake Forest: 14-11 (14-10 at Florida State, 0-1 at Miami)

Seminoles At Home: 15-6

Seminoles On The Road: 8-15

Seminoles On A Neutral Court: 2-3 Longest Winning Streak: 5 (Dec. 22, 1973-Feb. 10, 1993)

Seminoles Since 1992: 22-23

Largest Margin Of Victory: +24, 83-59, Jan. 22, 1998, Home; 85-61, Feb. 1, 2011, Home Largest Margin In Loss: -39, 48-47, Feb. 12, 2005, Away

Most Points Scored: 111-94, Feb. 10, 1993, Home

MARGINS & HISTORY

MARGIN OF VICTORY

LARGEST MARGIN OF VICTORY

RANK	MARGIN	OPPONENT (DATE)	SCORE
1.	+69	Valdosta (Dec. 12, 1970)	134-65
2.	+67	Baptist (Feb. 5, 1977)	139-72
3.	+64	Tampa (Dec. 6, 1965)	121-57
4.	+60	South Dakota (Dec. 5, 1970)	125-65
5.	+58	Georgia Tech (Feb. 19, 1972)	108-50
6.	+57	Palm Beach Atlantic (Dec. 13, 1975)	109-52
7.	+55	Nicholls State (Dec. 8, 2016)	118-63
8.	+54	Central Florida (Nov. 25, 1988)	133-79
9.	+53	Baptist College (Jan. 14, 1976)	107-54
	+53	UNC-Asheville (Jan. 2, 1992)	107-54
11.	+52	New Hampshire (Dec. 30, 1968)	104-52
	+52	Savannah State (Nov. 20, 2002)	93-41
13.	+51	Florida Atlantic (Dec. 1, 993)	110-59
14.	+48	Valdosta State (Dec. 12, 1970)	111-63
	+48	Clemson (Feb. 5, 2017)	109-61
16.	+47	Alabama A&M (Dec. 31, 2009)	81-34
	+47	Nicholls State (Nov. 15, 2016)	109-62
18.	+46	Florida International (Dec. 2, 1987)	121-75
	+46	Rider (Jan. 4, 1989)	113-67
	+46	Campbell (Dec. 29, 2001)	93-47
21.	+45	Valdosta State (Dec. 2, 1968)	120-75
	+45	Valdosta State (Feb. 24, 1976)	
	+45	Eckerd (Nov. 27, 1978)	
	+45	Nicholls State (Nov. 26, 2004)	99-54
25.	+44	Jacksonville (Dec. 21, 2004)	101-57
26.	+43	Rollins (Feb. 11, 1960)	101-58
	+43	Samford (Jan. 16, 1971)	122-79
	+43	East Tennessee State (Jan. 8, 1972)	106-63
29.	+42	Clemson (Jan. 22, 1970)	122-80
	+42	South Alabama (Feb. 23, 1974)	105-63
	+42	Stetson (Nov. 18, 2009)	80-38
32.	+41	Jacksonville (Feb. 16, 1968)	
	+41	Miami (Fla.) (Jan. 9, 1970)	
	+41	Chattanooga (Feb. 1, 1975)	
	+41	South Alabama (Nov. 20, 2012)	
36.	+40	SW Louisiana (Jan. 24, 1976)	
	+40	Purdue (Nov. 29, 2005)	
	+40	Texas A&M Corpus Christi (Jan. 4, 2010)	

LARGEST MARGIN OF DEFEAT

RANK	MARGIN	OPPONENT (DATE)	SCORE
1.	-52	West Virginia (Jan. 30, 1958)	51-103
2.	-48	North Carolina (Jan. 25, 1995)	55-103
3.	-45	North Carolina (Dec. 31, 1985)	64-109
4.	-43	Duke (Feb. 4, 2001)	58-101
5.	-40	The Citadel (Feb. 15, 1960)	60-100
	-40	Southern Mississippi (Feb. 8, 1986)	96-102
7.	-39	Marshall (Feb. 1, 1958)	68-107
8.	-35	North Carolina (Dec. 16, 1965)	80-115
9.	-34	North Carolina (Feb. 7, 1999)	98-64
10.	-33	Clemson (Feb. 14, 1999)	45-78
	-33	Duke (Feb. 16, 2000)	68-101
	-33	Maryland (March 8, 2002)	59-85



Florida State defeated North Carolina, 90-57, on Jan. 14, 2012 for its largest margin of victory (+33) over the Tar Heels in school history.

TOURNAMENT HISTORY

CHAMPIONSHIPS NAIB District 25 – 1950-51; 1954-55 Savannah Invitational – 1962-63

Savannah Invitational – 1962-63
Civitan Classic – 1968-69; 1971-72
Gator Bowl – 1969-70
Far West Classic – 1971-72
Senior Bowl – 1971-72
NCAA Mideast – 1971-72
Big Sun – 1973-74; 1977-78
Birmingham Classic – 1977-78
Cotton States Classic – 1980-81
Red Lobster Classic – 1986-87
Metro Conference – 1990-91
Global Sports Classic – 2008-09
Old Spice Classic – 2009-10
Coaches vs. Cancer – 2012-13

APPEARANCES

In-Season

1950-51 NAIB District 25 (2-0, Champions) 1950-51 NAIB Nationals (2-1, Quarterfinals) 1951-52 Gator Bowl (0-3, Round Robin) 1951-52 NAIB District 25 (1-1, Second) 1952-53 NAIB District 25 (1-1, Second) 1954-55 Gator Bowl (1-1, Third) 1954-55 NAIB District 25 (2-0, Champions) NAIB Nationals (1-1, Second Round) 1954-55 Carousel Tournament (1-2, Sixth) 1955-56 1955-56 Orange Bowl (1-2, Seventh) Senior Bowl (1-1, Third) Senior Bowl (1-1, Third) 1956-57 1957-58 1958-59 Citadel Invitational (0-2, Fourth) 1959-60 Gator Bowl (1-1, Second) 1960-61 Gator Bowl (0-1) 1962-63 Savannah Invitational (3-0, Champions) 1963-64 Gator Bowl (1-1, Third) 1964-65 Vanderbilt Invitational (1-1, Third) All College Tournament (1-2, Seventh) Tampa Invitational (1-1, Second) 1964-65 1965-66 1967-68 Milwaukee Classic (1-1, Third) 1967-68 Evansville Tournament (1-1, Second)

1970-71 Sun Bowl (0-2) Civitan Classic (2-0, Champions) 1971-72 Far West Classic (3-0, Champions) Senior Bowl (2-0, Champions) 1971-72 1971-72 1972-73 Marshall Invitational (1-1, Third) Dayton Invitational (1-1, Third) All College (2-1, Third) Steel Bowl (1-1, Second) 1972-73 1972-73 1973-74 1973-74 Big Sun Classic (2-0, Champions) 1973-74 Mercer Bear Classic (1-1, Third) Bluebonnet Classic (1-1, Second) 1973-74 1973-74 Big Sun (2-0, First) 1974-75 Louisville Holiday (1-1, Second) Big Sun (1-1, Second) Far West Classic (1-2, Seventh) 1975-76 1975-76 1976-77 IPTAY Tournament (1-1, Second) 1976-77 Cable Car Classic (1-1, Second) 1976-77 Vermont Classic (1-1, Third) Big Sun (2-0, First) 1977-78 1977-78 Birmingham Classic (2-0, First) 1977-78 Pillsbury Classic (1-1, Second) 1978-79 Dayton Invitational (1-1, Second) 1978-79 Old Dominion Classic (1-1, Second) 1980-81 Cotton States Classic (2-0, First) 1981-82 Florida Four (1-1, Second) 1981-82 Dayton Invitational (1-1, Second) 1982-83 Florida Four (1-1, Third) Cabrillo Classic (1-1, Third) 1982-83 1986-87 Red Lobster Classic (2-0, Champions) Red Lobster Classic (1-1, Third)
Red Lobster Classic (1-1, Second) 1987-88 1988-89 1989-90 Great Alaska Shootout (1-2, Fifth) 1989-90 ECAC Holiday Festival (1-1, Third) Preseason NIT (2-2, Fourth) Preseason NIT (3-1, Second) 1992-93 1997-98 1998-99 Rainbow Classic (2-1, Fifth)

Florida Sunshine Classic (2-0, Champions)

Florida Sunshine Classic (1-1, Second)

Gator Bowl (2-0, Champions)

1968-69

1969-70

1970-71

2000-01

2002-03

2003-04

2004.05	Common Chairtí Callan Tinnan Challanna (4.3)
2004-05	Corpus Christi Caller Times Challenge (1-3)
2006-07	Colonial Classic (3-1)
2007-08	Glenn Wilkes Classic (1-2)
2008-09	Global Sports Classic (4-0)
2009-10	Old Spice Classic (3-0)
2010-11	Diamond Head Classic (2-1)
2011-12	Battle 4 Atlantis (1-2)
2012-13	Coaches vs. Cancer (3-1, Champions)
2013-14	Puerto Rico Tip-Off (2-1)
2014-15	Basketball Hall of Fame Tip-Off Classic (1-3)
2015-16	Paradise Jam (2-1)
2016-17	NIT Season Tip-Off (3-1)
Confere	nce

Conferen	ice
1948-49	Dixie Conference (1-2, Fourth)
1949-50	Dixie Conference (1-1, Third)
1950-51	Dixie Conference (1-1, Second)
1976-77	Metro Tournament (0-1)
1977-78	Metro Tournament (1-1, Second)
1978-79	Metro Tournament (2-1, Second)
1979-80	Metro Tournament (2-1, Second)
1980-81	Metro Tournament (1-1, Fourth)
1981-82	Metro Tournament (1-1, Third)
1982-83	Metro Tournament (0-1)
1983-84	Metro Tournament (1-1)
1984-85	Metro Tournament (2-1, Second)
1985-86	Metro Tournament (1-1)
1986-87	Metro Tournament (0-1)
1987-88	Metro Tournament (1-1)
1988-89	Metro Tournament (1-1)
1989-90	Metro Tournament (0-1)
1990-91	Metro Tournament (3-0, Champions)
1991-92	ACC Tournament (1-1)
1992-93	ACC Tournament (0-1)
1993-94	ACC Tournament (0-1)
1994-95	ACC Tournament (0-1)
1995-96	ACC Tournament (0-1)
1996-97	ACC Tournament (0-1)
1997-98	ACC Tournament (0-1)
1998-99	ACC Tournament (1-1)
1999-00	ACC Tournament (1-1)
2000-01	ACC Tournament (0-1)

Univ. of Pittsburgh Holiday Hoops Classic (3-1, Second)

Great Alaska Shootout (1-2, Seventh)

Fiesta Bowl Classic (1-1, Third)

TOURNAMENT HISTORY

TOURNAMENT HISTORY

2001-02 2002-03 2003-04 2004-05 2005-06 2006-07 2007-08 2008-09 2009-10 2010-11 2011-12 2012-13 2013-14 2014-15	ACC Tournament (1-1) ACC Tournament (0-1) ACC Tournament (0-1) ACC Tournament (0-1) ACC Tournament (0-1) ACC Tournament (1-1) ACC Tournament (1-1) ACC Tournament (2-1) ACC Tournament (0-1) ACC Tournament (0-1) ACC Tournament (0-1) ACC Tournament (1-1)	2015-16 2016-17 Postsea 1967-68 1971-72 1977-78 1979-80 1983-84 1986-87 1987-88 1988-89 1990-91 1991-92 1992-93	ACC Tournament (1-1) ACC Tournament (1-1) SON NCAA Tournament (0-1) NCAA Tournament (4-1, National Runner-up) NCAA Tournament (0-1) NCAA Tournament (1-1) National Invitation Tournament (1-1) NCAA Tournament (0-1) NCAA Tournament (0-1) NCAA Tournament (1-1)	1996-97 1997-98 2003-04 2005-06 2006-07 2007-08 2008-09 2009-10 2010-11 2011-12 2012-13 2013-14 2015-16 2016-17	National Invitation Tournament (1-1) NCAA Tournament (1-1) National Invitation Tournament (1-1) National Invitation Tournament (1-1) National Invitation Tournament (2-1) National Invitation Tournament (0-1) NCAA Tournament (0-1) NCAA Tournament (0-1) NCAA Tournament (2-1) NCAA Tournament (1-1) National Invitation Tournament (0-1) National Invitation Tournament (3-1, Third) National Invitation Tournament (1-1) NCAA Tournament (1-1)
--	---	---	---	--	--

IN-SEASON TOURNAMENTS

	Jacksonville, Fla.)	
March 2, 1951	vs. Stetson W	65-58
March 3, 1951	vs. Georgia TeachersW	69-67 (champions)
NAIB District 25 (====
Feb. 28, 1952	vs. Miami (Fla.)W	73-70
Feb. 29, 1952	vs. TampaL	57-78
March 4, 1953	vs. MercerW	87-77
March 5, 1953	vs. StetsonL	81-94
NAIB District 25 (
Feb. 28, 1955	vs. Stetson W	86-77
March 1, 1955	vs. Georgia TeachersW	91-83 (champions)
	urnament (Kansas City, Mo.)	05.70
March 13, 1951	vs. South Dakota State W	85-70
March 14, 1951	vs. Pepperdine W	61-59
March 15, 1951	vs. MillikinL	60-91 (quarterfinals)
March 7, 1955	vs. Montana StateW	93-84
March 9, 1955	vs. BeloitL	88-110
•	ament(Oklahoma City, Okla.)	
Dec. 28, 1964	vs. DePaulL	44-52
Dec. 29, 1964	vs. CreightonL	77-85
Dec. 30, 1964	vs. RiceW	81-56
Dec. 27, 1972	vs. Penn StateW	70-60
Dec. 28, 1972	vs. Brigham YoungL	77-80
Dec. 30, 1972	vs. Oklahoma CityW	94-80
	Nassau, Bahamas)	
Nov. 24, 2012	vs. UMassW	73-53
Nov. 25, 2012	vs. HarvardL	41-46
Nov. 26, 2012	vs. UConnL	76-78 (OT)
-	St. Petersburg, Fla.)	
Dec. 21, 1973	vs. Western KentuckyW	107-87
Dec. 22, 1973	vs. Wake Forest W	66-48 (champions)
Dec. 19, 1975	vs. South FloridaW	78-51
Dec. 20, 1975	vs. AlabamaL	72-76
Dec. 9, 1977	vs. South FloridaW	76-67
Dec. 10, 1977	vs. Seton HallW	94-63 (champions)
•	sic (Birmingham, Ala.)	
Dec. 16, 1977	vs. Texas A&MW	100-77
Dec. 17, 1977	vs. NavyW	82-55 (champions)
	sic (Houston, Texas)	
Jan. 4, 1974	vs. Texas A&MW	99-79
Jan. 5, 1974	vs. HoustonL	74-79
	c (San Francisco, Calif.)	
Dec. 17, 1976	vs. Santa Clara W	94-80
Dec. 18, 1976	vs. San FranciscoL	87-93
Cabrillo Classic (
Dec. 29, 1982	at San Diego StateL	85-89
Dec. 30, 1982	vs. TulsaW	92-80
	nent (Charlotte, N.C.)	
Dec. 19, 1955	vs. ClemsonL	76-94
Dec. 20, 1955	vs. Boston UniversityW	86-52
Dec. 21, 1955	vs. Mississippi StateL	71-79
	tional (Charleston, S.C.)	70.05
Dec. 19, 1958	vs. Miami (Fla.)L	79-85
Dec. 20, 1958	vs. GeorgiaL	72-83

Coaches vs. Cano Nov. 9, 2012	vs. South Alabama*	L	71-76
Nov. 12, 2012	vs. Buffalo*	W	95-68
Nov. 16, 2012	vs. BYU&	W	88-70
Nov. 17, 2012	vs. Saint Joseph's&		73-66
	Tallahassee, Fla. * and Pittsburgh, Pa. &)		
Nov. 12, 2006	vs. McNeese State*	W	85-65
Nov. 13, 2006	vs. Illinois State*		73-59
Nov. 14, 2006	vs. SMU*		59-52
Nov. 24, 2006	at Pittsburgh ^{&}		66-88
	iller Times Challenge (Tallahassee, Fla. * and		
Nov. 22, 2004	vs. Texas A&M-Corpus Christi*		67-70
Nov. 24, 2004	vs. Shawnee State*		88-65
Nov. 27, 2004	vs. Kent State &		59-69
Nov. 28, 2004	vs. Texas Christian &	<u>-</u>	70-71
	ssic (Atlanta, Ga.)		70-71
Dec. 19, 1980	vs. Missouri	14/	68-64
	vs. Georgia		
Dec. 20, 1980	•	VV	64-62 (champions)
Dayton Invitation	vs. Alabama		00.74
Dec. 22, 1972			68-74
Dec. 23, 1972	vs. Northwestern		91-73
Dec. 22, 1978	at Dayton		80-97
Dec. 23, 1978	vs. Penn State		57-64
Dec. 29, 1981	vs. UNC Charlotte		76-73
Dec. 30, 1981	at Dayton	L	79-93
	assic (Honolulu, HI)		
Dec. 22, 2010	at Hawaii		70-62
Dec. 23, 2010	vs Butler		64-67
Dec. 25, 2010	vs Baylor	W	68-61
-	stival (New York, N.Y.)		
Dec. 27, 1989	vs. NC State		72-90
Dec. 29, 1989	vs. Rhode Island	W	95-76
Evansville Tourna	ment (Evansville, Ind.)		
Dec. 29, 1967	vs. George Washington		94-69
Dec. 30, 1967	vs. Evansville	L	67-76
Far West Classic			
Dec. 27, 1971	vs. Washington	W	85-77
Dec. 29, 1971	vs. Oregon State	W	73-72
Dec. 30, 1971	vs. Washington State	W	85-61 (champions)
Dec. 26, 1975	vs. Washington	L	54-69
Dec. 27, 1975	vs. Oregon State	L	75-78
Dec. 28, 1975	vs. Colorado State	W	84-54
Fiesta Bowl Class	ic (Tucson, Ariz.)		
Dec. 28, 2002	vs. Boston University	L	69-84
Dec. 30, 2002	vs. Davidson	W	82-66
Florida Four Tour	nament (Tampa, Fla.)		
Dec. 4, 1981	vs. Jacksonville	W	94-93 (OT)
Dec. 5, 1981	vs. South Florida	L	67-82
Florida Four Tour	nament (Gainesville, Fla.)		
Dec. 10, 1982	vs. South Florida	L	77-90
Dec. 11, 1982	vs. Jacksonville	\A/	81-66

TOURNAMENT HISTORY

Florida Sunshine C	Classic (Jacksonville, Fla.)	
Dec. 6, 1968	vs. Miami (Fla.) W	111-84
Dec. 7, 1968	vs. JacksonvilleW	93-88 (champions)
Dec. 7, 1970	vs. Southern MississippiW	117-84
Dec. 8, 1970	vs. JacksonvilleL	108-114
Dec. 6, 1971	vs. StetsonW	90-54
Dec. 7, 1971	vs. JacksonvilleW	90-83 (champions)
Gator Bowl Tourna	ment (Jacksonville, Fla.)	
Dec. 28, 1951	vs. GeorgiaL	50-59
Dec. 29, 1951	vs. ClemsonL	56-62
Dec. 30, 1951	vs. FloridaL	51-61
Dec. 27, 1954	vs. FloridaL	79-82
Dec. 28, 1954	vs. GeorgiaW	97-87
Dec. 29, 1959	vs. JacksonvilleW	86-69
Dec. 30, 1959	vs. GeorgiaL	66-69
Dec. 28, 1960	vs. GeorgiaL vs. Air ForceL	56-62 53-78
Dec. 26, 1963 Dec. 27, 1963	vs. Manhattan W	85-81
Dec. 29, 1969	vs. Army W	86-51
Dec. 30, 1969	vs. Florida W	88-63
	sic (Daytona Beach, Fla.)	00 00
Nov. 16. 2007	vs. UABW	78-70
Nov. 17, 2007	vs. Cleveland StateL	66-69 (OT)
Nov. 18, 2007	vs. USFL	67-68
Global Sports Clas	sic (Tallahasseen Fla. * and Las Vegas, Nev. &)	
Nov. 22, 2008	vs. Coastal Carolina*W	82-70
Nov. 24, 2008	vs. Western Illinois*W	67-55
Nov. 28, 2008	vs. Cincinnati ^{&} W	58-47
Nov. 29, 2008	vs. California ^{&} W	80-77
Great Alaska Shoot	tout (Anchorage, Alaska)	
Nov. 24, 1989	vs. Kansas StateL	70-71
Nov. 25, 1989	vs. Alaska AnchorageW	75-74
Nov. 26, 1989	vs. ConnecticutL	60-63
Nov. 23, 2000	vs. Ohio StateL	65-90
Nov. 24, 2000	vs. DePaulL	74-80
Nov. 25, 2000	vs. Rhode IslandW	86-71
IPTAY Tournament		70.00
Nov. 26, 1976	vs. Toledo	70-66
Nov. 27, 1977	vs. ClemsonL	92-108
-	Classic (Louisville, Ky.) vs. PurdueW	60 66
Dec. 26, 1974 Dec. 27, 1974	vs. LouisvilleL	69-66 61-79
Marshall Invitationa		01-79
Dec. 15, 1972	vs. PrincetonL	59-61
Dec. 16, 1972	vs. Baylor W	85-67
Mercer Bear Classi		
Dec. 27, 1973	vs. Indiana StateL	92-93
Dec. 28, 1973	vs. Wisconsin-MilwaukeeW	84-82
Milwaukee Classic	(Milwaukee, Wisc.)	
Dec. 15, 1967	vs. MarquetteL	58-78
Dec. 16, 1967	vs. Louisiana StateW	130-100
Naismith Basketba	II Hall of Fame Tip-Off Classic (Tallahassee, Fla. * an	d Uncasville, Conn. &)
Nov. 15, 2014	vs. Manhattan*W	81-66
Nov. 18, 2014	vs. Northeastern*L	73-76
Nov. 22, 2014	vs. Providence ^{&} L	54-80
Nov. 23, 2014	vs. UMass ^{&} L	69-73
	(Tallahassee, Fla. * and Brooklyn, N.Y. &)	400.00
Nov. 18, 2016	vs Winthrop*W vs. Detroit Mercy*	100-86
Nov. 20, 2016	vs. Detroit Mercy*	100-71
Nov. 24, 2016	vs. Illinois ^{&} W	86-89
Nov. 25, 2016 Old Dominion Class		72-61
Jan. 5, 1979	vs. Georgia SouthernW	96-83
Jan. 6, 1979	vs. Old DominionL	76-80
	(Lake Buena Vista, Fla.)	, 0-00
Nov. 26, 2009	vs. lonaW	54-49
Nov. 27, 2009	vs. Alabama W	60-51
Nov. 29, 2009	vs. MarquetteW	57-56 (champions)

Orange Bowl Tou	rnament (Miami, Fla.)	
Dec. 28, 1955	vs. West VirginiaL	69-78
Dec. 29, 1955	vs. Santa ClaraL	59-61
Dec. 30, 1955	vs. New York UniversityW	85-83
Paradise Jam (St.	Thomas, U.S. Virgin Islands)	
Nov. 20, 2016	vs. HofstraL	77-82
Nov. 21, 2016	vs. DePaulW	83-67
Nov. 22, 2016	vs. OhioW	90-81
Pillsbury Classic	(Minneapolis, Minn.)	
Dec. 30, 1977	vs. TulaneW	71-56
Dec. 31, 1977	vs. MinnesotaL	74-88
Pittsburgh Holida	y Hoops Classic (Tallahassee, Fla. * and Pittsburg	h, Pa. &)
Nov. 24, 2003	vs. Georgetown College* W	81-67
Dec. 18, 2003	vs. Wagner*W	83-62
Dec. 20, 2003	vs. Chicago State ^{&} W	47-42
Dec. 22, 2003	vs. Pittsburgh ^{&} L	56-63
	Off (Bayamon, Puerto Rico)	
Nov. 21, 2013	vs. VCUW	85-67
Nov. 22, 2013	vs. MichiganL	80-82 (OT)
Nov. 24, 2013	vs. NortheasternW	62-60
Preseason NIT		
Nov. 18, 1992	vs. Siena	89-80
Nov. 20, 1992	vs. Iowa StateW	109-86
Nov. 25, 1992	vs. IndianaL	78-81 (OT)
Nov. 27, 1992	vs. UCLAL	83-86
Nov. 17, 1997	vs. Loyola (Md.)W	89-72
Nov. 19, 1997	vs. Utah State	66-55
Nov. 26, 1997	vs. ConnecticutW	67-60
Nov. 28, 1997	vs. KansasL	58-73
	(Honolulu, Hawaii)	40.50
Dec. 28, 1998	vs. Princeton L	46-50
Dec. 29, 1998	vs. Mississippi StateW vs. Murray StateW	69-58
Dec. 30, 1998	•	80-76 (OT)
Dec. 29, 1986	sic (Orlando, Fla.) vs. Alcorn StateW	84-62
Dec. 29, 1900 Dec. 28, 1987	vs. PittsburghL	71-72
Dec. 29, 1987	vs. Central FloridaW	101-67
Dec. 28, 1988	vs. Central Florida	97-64
Dec. 29, 1988	vs. VillanovaL	67-68
Dec. 30, 1987	vs. TennesseeW	91-90 (OT) (champions)
•	onal (Savannah, Ga.)	or ou (or) (onampiono)
Dec. 27, 1962	vs. GeorgiaW	77-69
Dec. 28, 1962	vs. AlabamaW	49-48
Dec. 29, 1962	vs. Georgia SouthernW	79-60 (champions)
Senior Bowl Tour	nament (Mobile, Ala.)	, , ,
Jan. 2, 1957	vs. Morehead StateL	75-97
Jan. 3, 1957	vs. FurmanW	108-96
Jan. 1, 1958	vs. The CitadelL	57-59
Jan. 2, 1958	vs. GeorgiaW	92-80
Jan. 3, 1972	vs. DenverW	88-70
Jan. 4, 1972	vs. Saint LouisW	63-62 (champions)
Steel Bowl Tourna	ament (Pittsburgh, Pa.)	
Dec. 7, 1973	vs. ClemsonW	65-58
Dec. 8, 1973	vs. PittsburghL	60-82
Sun Bowl Tourna	ment (El Paso, Texas)	
Dec. 18, 1970	vs. Southern CaliforniaL	85-94
Dec. 19, 1970	vs. Miami (Ohio)L	64-67
Tampa Invitationa		
Dec. 20, 1965	vs. Virginia MilitaryW	65-64
Dec. 21, 1965	vs. AuburnL	58-59
Vanderbilt Invitati	ional (Nashville, Tenn.)	
Dec. 18, 1964	vs. Oklahoma StateL	56-60
Dec. 19, 1964	vs. BaylorW	82-64
Vermont Classic (-	
Dec. 29, 1976	vs. ArmyL	71-72
Dec. 30, 1976	vs. VermontW	76-67

TOURNAMENT HISTORY

POSTSEASON TOURNAMENTS

NCAA APPEARANCES: 15

Overall Record: 16-14 (.533 winning percentage) Times To National Championship Game: 1 (1972)

Times To Final Four: 1 (1972) Times To Elite Eight: 1 (1972)

Times To Sweet 16: 4 (1972, 1992, 1993, 2011)

Overall Appearances

Year	Florida State Results	FSU Seed
1968	Mideast Regional First Round	n/a
1972	NCAA National Championship Game	n/a
1978	Mideast Regional First Round	n/a
1980	Mideast Regional Second Round	8
1988	West Regional First Round	12
1989	Southeast Regional First Round	4
1991	Southeast Regional Second Round	7
1992	West Regional Semifinals	3
1993	Southeast Regional Finals	3
1998	Midwest Regional Second Round	12
2009	East Regional First Round	5
2010	West Regional First Round	9
2011	Southwest Regional Semifinals	10
2012	East Regional Third Round	3
2017	West Regional Second Round	3

1968

Mideast Regional First Round

Site: Kent. Ohio Date: March 9, 1968 East Tennessee State 79, Florida State 69

NATIONAL CHAMPIONSHIP GAME

Mideast Regional First Round

Site: Knoxville, Tenn. Date: March 11, 1972 Florida State 83, Eastern Kentucky 81

Mideast Regional Semifinals/Finals

Site: Davton, Ohio Dates: March 16-18, 1972 Florida State 70, Minnesota 56

Florida State 73, Kentucky 54 NCAA Semifinals/Finals

Site: Los Angeles, Calif. Dates: March 23-25, 1972 Florida State 79. North Carolina 75 UCLA 81. Florida State 76

Mideast Regional First Round

Site: Knoxville, Tenn. Date: March 11, 1978 Kentucky 85, Florida State 76

Mideast Regional Second Round

Site: Bowling Green, Ken. Dates: March 7-9, 1980 No. 8 Florida State 94, No. 9 Toledo 91 No. 1 Kentucky 97, No. 8 Florida State 78

West Regional First Round

Date: March 18, 1988 Site: Los Angeles, Calif. No. 5 Iowa 102, No. 12 Florida State 98

Southeast Regional First Round

Site: Knoxville, Tenn. Date: March 16, 1989 No. 13 Middle Tennessee State 97, No. 4 Florida State 83

Southeast Regional Second Round

Site: Louisville, Ken. Date: March 14-16, 1991 No. 7 Florida State 75, No. 10 Southern California 72 No. 2 Indiana 82, No. 7 Florida State 60

1992

WEST REGIONAL SEMIFINALS

West Regional First and Second Rounds

Dates: March 19-21, 1992 Site: Boise, Idaho No. 3 Florida State 78, No. 14 Montana 68 No. 3 Florida State 78, No. 6 Georgetown 68

West Regional Semifinals

Site: Albuquerque N.M. Date: March 26 1992 No. 2 Indiana 85, No. 3 Florida State 74

1993

SOUTHEAST REGIONAL FINALS

Southeast Regional First and Second Rounds

Site: Orlando, Fla. Date: March 18-20, 1993 No. 3 Florida State 82, No. 14 Evansville 70 No. 3 Florida State 94. No. 11 Tulane 63

Southeast Regional Semifinals and Finals

Site: Charlotte, N.C. Date: March 25-27, 1993 No. 3 Florida State 81, No. 7 Western Kentucky 78 (OT) No. 1 Kentucky 106, No. 3 Florida State 81

Midwest Regional Second Round

Site: Oklahoma City, Okla. Dates: March 13-15, 1998 No. 12 Florida State 96, No. 5 Texas Christian 87 No. 13 Valparaiso 83, No. 12 Florida State 77 (OT)

2009

East Regional First Round

Dates: March 20, 2009 Site: Boise, Idaho No. 12 Wisconsin 61. Florida State 59 (OT)

West Regional First Round

Site: Buffalo, N.Y. Dates: March 18, 2010 No. 8 Gonzaga 67, Florida State 60

SOUTHWEST REGIONAL SEMIFINALS

Southeast Regional Second and Third Rounds

Site: Chicago, III. Dates: March 18-20, 2011 No. 10 Florida State 57, No. 7 Texas A&M 50 No. 10 Florida State 71, No. 2 Notre Dame 57

Southeast Regional Semifinals

Site: San Antonio, Texas Date: March 25, 2011 No. 11 VCU 72, Florida State 71 (OT)

2012

FAST REGIONAL THIRD ROUND

East Regional Second and Third Rounds

Dates: March 16-18 2012 Site: Nashville Tenn No. 3 Florida State 66, No. 14 St. Bonaventure 63 No. 6 Cincinnati 62, No. 3 Florida State 56

West Regional First and Second Rounds

Site: Orlando, Fla. Dates: March 16-18, 2017 No. 3 Florida State 86, No. 14 Florida Gulf Coast 80

No. 11 Xavier 91. Florida State 66

NIT APPEARANCES: 10

Overall Record: 14-10 (.583 winning percentage)

Overall Appearances

Year	Florida State Results
1984	Second Round (1-1)
1987	Second Round (1-1)
1997	National Runners-Up (4-1)
2004	Second Round (1-1)
2006	Second Round (1-1)
2007	Quarterfinal Round (2-1)
2008	First Round (0-1
2013	First Round (0-1)
2014	National Semifinals (3-1)
2016	Second Round (1-1)

1984

First Round

Site: Raleigh, N.C. Date: March 15, 1984 Florida State 74. NC State 71 (OT)

Second Round

Site: Greensboro, N.C. Date: March 18, 1984 Pittsburgh 66, Florida State 63

First Round

Site: Tallahassee, Fla. Date: March 12, 1987 Florida State 107, Rhode Island 92

Site: Nashville, Tenn. Date: March 16, 1987 Vanderbilt 109, Florida State 92

1997

CHAMPIONSHIP FINALS

First Round

Site: Syracuse, N.Y. Date: March 12, 1997 Florida State 82, Syracuse 67

Second Round

Site: Tallahassee, Fla. Date: March 17, 1997 Florida State 68, Michigan State 63

Third Round

Site: Morgantown, W.V. Date: March 19, 1997 Florida State 76, West Virginia 71

Date: March 25, 1997 Florida State 71, Connecticut 65

Championship

Site: New York, N.Y. Date: March 27, 1997 Michigan 82, Florida State 73

First Round

Site: Wichita, Kan. Date: March 17 2004 Florida State 91, Wichita State 84 (2OT)

Second Round

Site: Tallahassee Fla Date: March 23 2004 Iowa State 62. Florida State 59

First Round

Site: Tallahassee, Fla. Date: March 17, 2006 Florida State 67, Butler 64

Second Round

Site: Tallahassee, Fla. Date: March 21, 2006 South Carolina 69, Florida State 68 (OT)

QUARTERFINAL ROUND

First Round

Site: Tallahassee, Fla. Date: March 13, 2007 Florida State 77, Toledo 61 Second Round

Site: Tallahassee Fla Date: March 15, 2007 Florida State 87, Michigan 66

Quarterfinal Round

Site: Starkville, Miss. Date: March 20, 2007 Mississippi State 86, Florida State 71

Site: Tallahassee, Fla. Date: March 18, 2008 Akron 65, Florida State 60 (OT)

2013

First Round

Site: Tallahassee, Fla. Date: March 19, 2013 Louisiana Tech 71, Florida State 66

2014

NATIONAL SEMIFINALS

First Round

Site: Tallahassee Fla Date: March 18, 2014 Florida State 58 Florida Gulf Coast 53

Second Round

Site: Tallahassee, Fla. Date: March 24, 2014 Florida State 101, Georgetown 90

Third Round

Site: Tallahassee, Fla. Date: March 26, 2014 Florida State 78, Louisiana Tech 75

Date: April 1, 2014

Semifinals Site: New York, N.Y. Minnesota 67, Florida State 64 (OT)

First Round Site: Tallahassee, Fla. Date: March 15, 2016 Florida State 74, Davidson 74

Second Round

Site: Valparaiso, Ind. Date: March 17, 2016 Valparaiso 81, Florida State 69

TOURNAMENT HISTORY

NCAA TOURNAMENT HISTORY

YEAR	REGIONAL	OPPONENT	W/L	SCORE	SEED
1967-68	Mideast First Round	East Tennessee State	L	69-79	_
1971-72	Mideast First Round	Eastern Kentucky	W	83-81	_
	Mideast Regional Series	Minnesota	W	70-56	_
	Mideast Regional Final	Kentucky	W	73-54	_
	Final Four	North Carolina	W	79-75	_
	National Championship	UCLA	L	76-81	_
1977-78	Mideast First Round	Kentucky	L	76-85	_
1979-80	Mideast First Round	No. 9 Toledo	W	94-91	No. 8
	Mideast Second Round	No. 1 Kentucky	L	78-97	_
1987-88	West First Round	No. 5 Iowa	L	98-102	No. 12
1988-89	Southeast First Round	No. 13 Middle Tennessee State	L	83-97	No. 4
1990-91	Midwest First Round	No. 10 Southern California	W	75-72	No. 7
	Midwest Second Round	No. 2 Indiana	L	60-82	_
1991-92	West First Round	No. 14 Montana	W	78-68	No. 3
	West Second Round	No. 6 Georgetown	W	78-68	_
	West Regional Series	No. 2 Indiana	L	74-85	_
1992-93	Southeast First Round	No. 14 Evansville	W	82-70	No. 3
	Southeast Second Round	No. 11 Tulane	W	94-63	_
	Southeast Regional Semis	No. 7 W. Kentucky	W	81-78	_
	Southeast Regional Final	No. 1 Kentucky	L	81-106	_
1997-98	Midwest First Round	No. 5 Texas Christian	W	96-87	No. 12
	Midwest Second Round	No. 13 Valparaiso	L	77-83 (OT)	_
2008-09	East First Round	No. 12 Wisconsin	L	59-61 (OT)	No. 5
2009-10	West First Round	No. 8 Gonzaga	L	60-67	No. 9
2010-11	Southeast Semifinals	No. 7 Texas A&M	W	57-50	_
		No. 2 Notre Dame	W	71-57	_
		No. 11 VCU	L	71-72 (OT)	_
2011-12	East Third Round	No. 14 St. Bonaventure	W	66-63	No. 3
		No. 6 Cincinnati	L	56-62	_
2016-17	West Second Round	No. 14 Florida Gulf Coast	W	86-80	No. 3
		No. 11 Xavier	L	61-91	

CONFERENCE TOURNAMENT HISTORY

ACC TOURNAMENT RESULTS

Charlotte Coliseum, Charlotte, NC Florida State 93, NC State 80 (Quarterfinals) North Carolina 80, Florida State 76 (Semifinals)

Charlotte Coliseum, Charlotte, NC Clemson 87, Florida State 75 (Quarterfinals)

Charlotte Coliseum, Charlotte, NC North Carolina 83. Florida State 69 (Quarterfinals)

Greensboro Coliseum, Greensboro, NC Maryland 71, Florida State 64 (Quarterfinals)

Greenshoro Coliseum, Greenshoro, NC NC State 80, Florida State 65 (First Round)

Greensboro Coliseum, Greensboro, NC Wake Forest 66, Florida State 65 (Quarterfinals)

Greensboro Coliseum, Greensboro, NC NC State 65, Florida State 63 (First Round)

Charlotte Coliseum, Charlotte, NC Florida State 87, Clemson 85 (OT) (First Round) Marvland 93, Florida State 69 (Quarterfinals)

Charlotte Coliseum Charlotte NC Florida State 63, Georgia Tech 62 (First Round) Maryland 82, Florida State 61 (Quarterfinals)

Georgia Dome, Atlanta, GA Clemson 66, Florida State 64 (First Round)

Charlotte Coliseum, Charlotte, NC Florida State 91 Clemson 84 (OT) (First Round) Maryland 85, Florida State 59 (Quarterfinals)

2003

Greensboro Coliseum, Greensboro, NC Florida State 72, Clemson 61 (First Round) Wake Forest 69, Florida State 61 (Quarterfinals)

Greensboro Coliseum, Greensboro, NC NC State 78. Florida State 71 (Quarterfinals)

MCI Center, Washington, D.C. NC State 70 Florida State 54 (First Round)

Greensboro Coliseum, Greensboro, NC Wake Forest 78, Florida State 66 (First Round)

2007

St. Pete Times Forum, Tampa, FL Florida State 67, Clemson 66 (First Round) North Carolina 73, Florida State 58 (Quarterfinals)

Charlotte Bobcats Arena, Charlotte, NC Florida State 70. Wake Forest 60 (First Round) North Carolina 82, Florida State 70 (Quarterfinals)

2009

Georgia Dome, Atlanta, GA Florida State 64, Georgia Tech 62 (Quarterfinals) Florida State 73, North Carolina 70 (Semifinals) Duke 79, Florida State 69 (Championship)

Greensboro Coliseum, Greensboro, N.C. NC State 58. Florida State 52 (Quarterfinals)

Greenshoro Coliseum Greenshoro N.C. Virginia Tech 52, Florida State 51 (Quarterfinals)

Philips Arena, Atlanta, GA Florida State 82, Miami 71 (First Round) Florida State 62. Duke 59 (Semifinals) Florida State 85. North Carolina 82 (Championship)

Greenshoro Coliseum Greenshoro N.C. Florida State 73, Clemson 69 (First Round) North Carolina 83, Florida State 62 (Quarterfinals)

2014

Greensboro Coliseum, Greensboro, N.C. Florida State 67, Maryland 65 (First Round) Virginia 64, Florida State 51 (Quarterfinals)

Greensboro Coliseum, Greensboro, N.C. Florida State 76. Clemson 73 (First Round) Virginia 58, Florida State 44 (Quarterfinals)

Verizon Center, Wshington, D.C. Florida State 88, Boston College 88 (First Round) Virginia Tech 96, Florida State 85 (Second Round)

Barclavs Center, Brooklyn, N.Y. Florida State 74, Virginia Tech 68 (Quarterfinals) Notre Dame 77, Florida State 73 (Semifinals)

METRO TOURNAMENT RESULTS

Mid-South Coliseum, Memphis, TN Georgia Tech 72, Florida State 67 (First Round)

Riverfront Coliseum, Cincinnati, OH Florida State 71, Georgia Tech 69 (Semifinals) Louisville 94, Florida State 93 (Championship)

Mid-South Coliseum, Memphis, TN Florida State 101, Tulane 92 (First Round) Florida State 35, Memphis State 34 (Semifinals) Virginia Tech 68, Florida State 60 (Championship)

Freedom Hall, Louisville, KY Florida State 85, Tulane 73 (First Round) Florida State 79, Cincinnati 69 (Semifinals) Louisville 81, Florida State 72 (Championship)

Freedom Hall, Louisville, KY Florida State 84, St. Louis 77 (First Round) Cincinnati 58, Florida State 57 (Semifinals)

1982

Mid-South Coliseum, Memphis, TN Florida State 54, Tulane 49 (First Round) Louisville 97, Florida State 73 (Semifinals)

Riverfront Coliseum, Cincinnati, OH Memphis State 84, Florida State 74 (Semifinals)

Mid-South Coliseum, Memphis, TN Florida State 72, South Carolina 65 (First Round) Memphis State 65, Florida State 63 (Semifinals)

Freedom Hall, Louisville, KY Florida State 97, Virginia Tech 93 (First Round) Florida State 75, Cincinnati 65 (Semifinals) Memphis State 90, Florida State 86 (OT) (Championship)

Freedom Hall, Louisville, KY Florida State 77, Virginia Tech 76 (First Round) Memphis State 73, Florida State 71 (Semifinals)

Freedom Hall, Louisville, KY South Carolina 86, Florida State 85 (First Round)

Mid-South Coliseum, Memphis, TN Florida State 84. Cincinnati 74 (First Round) Memphis State 81, Florida State 74 (Semifinals)

1989


Carolina Coliseum, Columbia, SC Florida State 80, South Carolina 63 (Semifinals) Louisville 87, Florida State 80 (Championship)

1990


Gulf Coast Coliseum, Biloxi, MS Cincinnati 65, Florida State 64 (OT) (First Round)

Roanoke Civic Center, Roanoke, VA Florida State 65, South Carolina 55 (First Round) Florida State 91, Virginia Tech 71 (Semifinals) Florida State 76. Louisville 69 (Champion)

NCAA TOURNAMENT HISTORY




Dave Cowens helped Florida State to its first berth in the NCAA Tournament.



Florida State played in the 1972 NCAA National Championship game against UCLA.





1967-68: COWENS AND FLORIDA STATE MAKE Their first NCAA appearance

Led by sophomore Dave Cowens, Florida State made its first NCAA Tournament appearance during the 1967-68 season. The Seminoles finished the year with a 19-8 record after a 79-69 loss to East Tennessee State in the first round of the Mideast Regional. Cowens had an outstanding season averaging 18.8 points and 17.0 rebounds per game while hitting 53.8 percent (206-of-383) from the floor. Junior Jeff Hogan (15.8 ppg) and sophomore Jan Gies (12.7 ppg) also averaged in double figures for head coach Hugh Durham's second FSU team.

1971-72: THE UPSTART SEMINOLES SHOCK THE COLLEGE BASKETBALL WORLD

Entering the 1971-72 season, Florida State head coach Hugh Durham had one primary goal for his players. Said Durham, "I want to get our players to play to their potential. If they do that, the wins will take care of themselves." By any standard, Durham succeeded. That season, Florida State fielded its most successful team in school history. The season culminated with an NCAA Mideast Regional Championship, a trip to the Final Four and a date with five-time defending national champion UCLA and legendary coach John Wooden in the national championship game. Along the way to the title game, Florida State knocked off perennial powers Minnesota, Kentucky and North Carolina. In the championship game. FSU fell just five points short of a national title, going down 81-76 to the Bruins.

1977-78: COACH DURHAM TAKES HIS FINAL FSU TEAM BACK TO THE TOURNAMENT

Florida State found its way back to the NCAA Tournament in head coach Hugh Durham's final season at FSU, 1977-78. The Seminoles rolled through the Metro Conference to win the league's regular season title with an 11-1 record before falling in the conference tournament title game to Louisville 94-93. FSU's season ended in the NCAA Mideast Regional when it lost to eventual national champion Kentucky 85-76. Harry Davis capped his Seminole career by leading Florida State in scoring (19.5 ppg) and rebounding (7.4 rpg).

1979-80: COACH JOE WILLIAMS GUIDES THE SEMINOLES TO THE TOURNAMENT IN HIS SECOND SEASON

The trio of guard Mickey Dillard, forward Murray Brown and center Elvis Rolle helped Florida State to its second postseason appearance in three seasons with its trip to the 1980 NCAA Tournament. The Seminoles posted a 22-9 record and finished as Metro Conference runners-up. FSU beat Toledo 94-91 in the first round of the NCAA Mideast Regional for its first postseason win in eight years before being eliminated by Kentucky. Dillard led Florida State with a 20.4 points per game scoring average while Brown (18.6) and Rolle (15.3) also averaged in double figures for head coach Joe Williams' club.

1987-88: COACH PAT KENNEDY'S CINDERELLA SEMINOLES RETURN TO THE NCAA SHOW AFTER SEVEN YEARS

Head coach Pat Kennedy's second team at Florida State returned to the NCAA Tournament after a seven-year absence. The Seminoles' Cinderella season began with low expectations as the Tribe had been picked to finish near the basement of the Metro Conference standings. But two personnel decisions turned the season into a satisfying one for Seminole fans. The first was to move a previously overweight, seldom-used forward to point guard and the other was to offer a scholarship to a junior college transfer whose left leg was shorter than his right. The twosome - George McCloud (point guard) and Tony Dawson (junior college transfer) – transformed FSU into an NCAA Tournament club that earned the 12th seed in the West Regional before falling to lowa 102-98 in the first round. McCloud (18.2 ppg) and Dawson (17.9 ppg) both averaged more than 17 points per game for the 19-11 Seminoles.

1988-89: FSU RETURNS TO THE TOURNAMENT FOR THE SECOND YEAR IN A ROW

Florida State used the 1988-89 season to serve as a national coming-out party. The Seminoles topped one outstanding season with another, making the NCAA Tournament in consecutive seasons for the first time in school history. FSU, which returned four starters from the previous year, opened the season by winning 16 of its first 17 games, the best start in school history, and rose to as high as No. 8 in the national polls. The Seminoles also won the Metro Conference regular season crown, earned the fourth seed in the NCAA Southeast Regional and finished with a 22-8 record. George McCloud (22.8 ppg) and Tony Dawson (21.0 ppg) again led FSU by both averaging at least 21.0 points per game.

1990-91: CHARLIE WARD MAKES THE DIFFERENCE, AS SEMINOLES ADVANCE TO SECOND ROUND

After a one-vear absence. Florida State returned to the NCAA Tournament in 1990-91. Heading into the season, most experts thought that it would be head coach Pat Kennedy's most challenging since coming to Tallahassee. The Seminoles struggled early in the season and opened the year just 5-5. But in game 11 head coach Pat Kennedy inserted Charlie Ward in the starting lineup at point guard and FSU began to surge. Florida State won 12 of its final 17 games and rolled through the Metro Conference Tournament in three games to claim its first tournament title in its final season in the league. The Seminoles were the seventh seed in the NCAA Tournament's Midwest Regional and defeated USC in the first round 75-72, for FSU's first tournament win since 1980. Florida State's season would end with a 21-11 record after a second-round loss to Indiana

NCAA TOURNAMENT HISTORY

1991-92: ANOTHER SEMINOLE CINDERELLA SQUAD MAKES THE SWEET 16

Not many college basketball experts predicted that Florida State's first game and season in the Atlantic Coast Conference would be so successful. The Seminoles' first game turned out to be one of the greatest wins in school history and the season was one of the finest in program annals. FSU's ACC opener at North Carolina would provide a glimpse of what was to follow that season. Playing without star forward Doug Edwards and with just one senior on the roster, the Seminoles went into the Dean Smith Center and stunned the fifth-ranked Tar Heels 86-74 before more than 19.000. Florida State rolled on to a 22-10 record. an 11-5 conference record and second- place finish, and an appearance in the NCAA Tournament's Sweet 16. Seeded third in the West Regional, FSU defeated Montana and Georgetown before giving Indiana everything it could handle in defeat.

1992-93: ANOTHER STEP UP THE LADDER: The elite eight

One year after advancing to the Sweet 16 of the NCAA Tournament, the 1992-93 Seminoles did their predecessor one better – a trip to the Elite Eight. The second-most successful season in Florida State basketball history ended just 40 minutes shy of the Final Four with a loss to Kentucky in the Southeast Regional Championship Game. Led by the quintet of Sam Cassell, Rodney Dobard, Doug Edwards, Bob Sura and Charlie Ward, the Seminoles went 25-10, including a 12-4 mark in the ACC. Florida State's 25 wins were the second most in school history.

1997-98: COACH STEVE ROBINSON TAKES THE SEMINOLES BACK TO THE BIG SHOW

Steve Robinson's first season as the Seminoles' head coach was a successful one as he took his team back to the NCAA Tournament. Florida State opened the season by winning 12 of its first 14 games, including an 84-79 win over defending national champion Arizona in Tallahassee. After a late season stumble, FSU picked itself back up in the first round of the NCAA Tournament's Midwest Regional. The Seminoles, seeded 12th, played one of their best games of the year in beating No. 5 Texas Christian 96-87. Florida State's season would end in the second round with a heart-breaking 83-77 overtime loss to Valparaiso and an 18-14 record.

2008-09: LEONARD HAMILTON RETURNS SEMINOLES TO NCAA TOURNAMENT

Leonard Hamilton, who was named the 2009 National Coach of the Year by Basketball Times and the ACC Coach of the Year by the Atlantic Coast Sports Media Association, guided the Florida State men's basketball team to one of the most successful seasons in school history in 2009. The Seminoles finished the season with a 25-10 record, a No. 5 seed in the NCAA Tournament and the first ACC Championship game appearance in school history. The Seminoles defeated four ranked teams including No. 1 North Carolina in the

semifinals of the ACC Tournament during the season. The Seminoles faced No. 12 seed Wisconsin in a dreaded five-12 game and lost in the first round to the Badgers, 61-59 in overtime in Boise, Idaho.

2010-11: SEMINOLES WIN THEIR WAY BACK TO THE SWEET SIXTEEN

With victories over No. 2 seeded and No. 5 ranked Notre Dame and No. 7 seeded and No. 20 ranked Texas A&M, the Seminoles advanced to the Sweet 16 of the NCAA Tournament for the fourth time in school history and the first time since 1993. It marked the second time in school history that Florida State had defeated two ranked teams in the same NCAA Tournament. With four victories over ranked teams during the season - including No. 1 Duke - the Seminoles finished the season with a 23-11 overall record and an 11-5 mark in the ACC. Florida State was the best defensive team in the nation for the second consecutive season as it led the nation in field goal percentage defense and ranked fifth nationally in blocked shots. The Seminoles defeated Texas A&M and Notre Dame in the second and third rounds of the NCAA Tournament before falling to VCU in the Southeast Regional semifinals.

2011-12: SEMINOLES REACH NCAA TOURNEY FOR FOURTH STRAIGHT SEASON

Coach Leonard Hamilton's Seminoles reached the NCAA Tournament for the fourth straight year in 2012. Florida State earned the third seed in the NCAA Tournament's East Regional, after capturing the first ACC Tournament Championship in school history by defeating Miami, Duke and North Carolina in Atlanta, Georgia. The win over the Tar Heels was the second of the year for Florida State versus UNC, as FSU also handed the third-ranked Tar Heels a 90-57 destruction in Tallahassee on January 14, 2012. The third-seeded Seminoles opened NCAA play with a win over No. 14 seeded St. Bonaventure. Two days later, Florida State was upset by the No. 6 seeded Cincinnati Bearcats.

2016-17: HAMILTON'S YOUNG SEMINOLE TEAM EARNS NCAA TOURNAMENT BID AFTER FIVE-YEAR ABSENCE


For the first time in five years, coach Leonard Hamilton guided a young FSU Seminole squad to an NCAA Tournament appearance and number three seed in the West Regional. It was a memorable season for the Seminoles, with a 26-9 final record that left them one win short of matching the school's all-time mark for single season victories. FSU posted seven wins over ranked opponents, finished tied for second in the brutal Atlantic Coast Conference and matched its highest-ever seeding in the NCAA tournament. After dispatching in-state neighbor Florida Gulf Coast in Orlando in the first round of the NCAA Tournament, the Seminoles fell to a hot-shooting 11th-seeded Xavier group after the Musketeers made 11 of 17 shots from beyond the arc. Two players from the 2016-17 Seminoles were later picked in the NBA draft: Dwayne Bacon and Jonathan Isaac.



Tony Dawson led Florida State to the NCAA Tournament in both 1988 and 1989.



Bob Sura, Florida State's all-time leading scorer, played in the 1992 and 1993 NCAA Tournaments.



Leonard Hamilton led FSU to a No. 5 seed in the 2009 NCAA Tournament and a No. 3 seed in the 2012 NCAA Tournament.



Florida State advanced to the Sweet 16 of the 2011 NCAA Tournament.

SERIES RECORDS

SERIES RECORDS BY OPPONENT

SEKTES KECOK	DJ D1	OFFUNENT							
Opponent (Games Played)	Record	Opponent (Games Played)	Record	Opponent (Games Played)	Record	Opponent (Games Played)	Record	Opponent (Games Played)	Record
Air Force (1)	0-1	Detroit-Mercy (2)	2-0	Lipscomb (2)	1-1	Notre Dame (7)	4-3	Southern Methodist (1)	1-0
Akron (1)	0-1	Drury (1)	0-1	Louisiana-Lafayette (4)	4-0	Oglethorpe (3)	2-1	Southern Mississippi (25)	17-8
Alabama (16)	8-8	Duke (46)	10-36	Louisiana Monroe (2)	2-0	Ohio (3)	2-1	Southern University (1)	1-0
Alabama A&M (1)	1-0	Duquesne (4)	2-2	Louisiana State (5)	2-3	Ohio State (6)	0-6	Spring Hill (6)	3-3
Alabama-Birmingham (3)	3-0	East Carolina (1)	1-0	Louisiana Tech (2)	1-1	Oklahoma (2)	0-2	Stetson (53)	42-11
Alabama State (3)	3-0	East Tennessee State (4)	1-3	Louisville (42)	10-32	Oklahoma City (6)	4-2	Steubenville (1)	0-1
Alaska-Anchorage (1)	1-0	Eastern Kentucky (7)	6-1	Loyola-Maryland (1)	1-0	Oklahoma State (1)	0-1	Syracuse (9)	2-7
Alcorn State (2)	2-0	Eckerd (1)	1-0	Loyola Marymount (2)	2-0	Old Dominion (1)	0-1	Tampa (39)	31-8
American (1)	0-1	Elon (1)	1-0	Loyola of New Orleans (21)	8-13	Oral Roberts (2)	2-0	Temple (4)	1-3
Arizona (4)	3-1	Erskine (2)	1-1	Maine (3)	3-0	Oregon (1)	1-0	Tennessee (8)	3-5
Arkansas (2)	1-1	Evansville (2)	1-1	Manhattan (4)	4-0	Oregon State (3)	2-1	Tennessee-Chattanooga (2)	2-0
Arkansas-Little Rock (1)	1-0	Fairleigh Dickinson (3)	3-0	Marist (1)	1-0	Palm Beach Atlantic (1)	1-0	Tennessee-Martin (3)	3-0
Arkansas State (2)	1-1	Florida (68)	25-43	Marquette (4)	2-2	Panama Nationals (1)	1-0	Tennessee State (1)	1-0
Army (3)	1-2	Florida A&M (5)	5-0	Marshall (4)	1-3	Paris Island Marines (2)	0-2	Tennessee Tech (2)	2-0
Auburn (31)	8-23	Florida Atlantic (5)	5-0	Maryland (55)	15-30	Penn State (4)	3-1	Texas (2)	2-0
Austin Peay (1)	1-0	Florida Gulf Coast (2)	2-0	Maryland-Baltimore County (2)	2-0	Pepperdine (3)	3-0	Texas A&M (4)	3-1
Baylor (3)	3-0	Florida Institute of Technology (1)	1-0	Maryland-Eastern Shore (1)	1-0	Pittsburgh (15)	3-12	Texas A&M-Corpus Christi (4)	3-1
Beloit (1)	0-1	Florida International (10)	9-1	Massachusetts (8)	4-4	Princeton (3)	0-3	Texas Christian (3)	1-2
Bethune-Cookman (1)	1-0	Florida Presbyterian (1)	1-0	McNeese State (1)	1-0	Providence (3)	1-2	Texas Pan American (2)	2-0
Binghamton (1)	1-0	Florida Southern (30)	23-7	Memphis State (53)	22-31	Purdue (2)	2-0	Texas Southern (2)	2-0
Birmingham Southern (4)	2-2	Furman (10)	7-3	Mercer (25)	16-9	Radford (1)	1-0	Toledo (3)	3-0
Boston College (15)	10-5	Gardner Webb (1)	1-0	Miami (Fla.) (79)	44-35	Rhode Island (3)	3-0	Troy State (9)	8-1
Boston University (3)	1-2	George Washington (3)	3-0	Miami (Ohio) (1)	0-1	Rhodes College (1)	0-1	Tulane (35)	23-12
Bowling Green (1)	1-0	Georgetown (4)	4-0	Michigan (3)	1-2	Rice (7)	5-2	Tulsa (4)	4-0
Bradley (1)	0-1	Georgetown College (1)	1-0	Michigan State (2)	1-1	Richmond (4)	1-3	UCLA (2)	0-2
Brigham Young (2)	1-1	Georgia (31)	19-12	Middle Tennessee State (1)	0-1	Rider (1)	1-0	UNC Asheville (3)	3-0
Bucknell (1)	1-0	Georgia Southern (19)	15-4	Millikin (1)	0-1	Robert Morris (1)	1-0	UNC Charlotte (6)	4-2
Buffalo (1)	1-0	Georgia State (7)	7-0	Millsaps (2)	2-0	Rollins (22)	20-2	UNC Greensboro (4)	4-0
Butler (5)	2-3	Georgia Tech (68)	39-29	Minnesota (11)	5-6	Rutgers (1)	1-0	Union (TN) (1)	0-1
Cal (1)	1-0	Gonzaga ((1)	0-1	Mississippi (4)	3-1	Saint Bonaventure (1)	1-0	Utah State (1)	1-0
California (Pa.) (1)	1-0	Hardin-Simmons (1)	1-0	Mississippi College (6)	5-1	Saint Joseph's (Pa.) (2)	2-0	Valdosta State (15)	15-0
California-Irvine (1)	1-0	Hartford (1)	1-0	Mississippi State (10)	5-5	Saint Leo (3)	3-0	Valparaiso (2)	0-2
California-Santa Barabra (1)	1-0	Harvard (1)	0-1	Missouri (3)	2-1	Saint Louis (12)	11-1	Vanderbilt (4)	1-3
California State-Bakersfield (1)	1-0	Hawaii (4)	2-2	Missouri State (1)	0-1	Saint Peter's (1)	1-0	Vermont (1)	1-0
Campbell (2)	2-0	High Point (1)	1-0	Missouri Western (1)	1-0	Saint Thomas (6)	6-0	Villanova (1)	0-1
Canisius (2)	1-1	Hofstra (4)	4-0	Monmouth College (2)	2-0	Sam Houston State (1)	1-0	Virginia (47)	24-23
Centenary (5)	2-3	Houston (5)	2-3	Montana (1)	1-0	Samford (Howard) (12)	12-0	VCŬ (3)	2-1
Central Connecticut State (1)	1-0	Howard (1)	1-0	Montana State (1)	1-0	San Diego State (1)	0-1	Virginia Military (3)	2-1
Central Florida (11)	11-0	Idaho (1)	1-0	Morehead State (2)	1-1	San Francisco (1)	0-1	Virginia Tech (54)	32-22
Central Methodist (MO) (2)	0-2	Illinois (1)	1-0	Morgan State (3)	3-0	Santa Clara (2)	1-1	Wagner (1)	1-0
Charleston, College of (3)	3-0	Ilinois State (4)	3-1	Morningside (1)	1-0	Savannah State (3)	3-0	Wake Forest (49)	25-24
Charleston Southern (10)	10-0	Indiana (4)	0-4	Mount Saint Mary's (1)	1-0	Seton Hall (4)	3-1	Washington (2)	1-1
(formerly Baptist College)		Indiana State (1)	0-1	Murray State (3)	2-1	Sewanee (6)	3-3	Washington State (1)	1-0
Chicago State (1)	1-0	Iona (2)	2-0	Navy (1)	1-0	Shawnee State (1)	1-0	West Virginia (4)	1-3
Cincinnati (38)	22-16	lowa (3)	2-1	Nebraska (2)	1-1	Siena (1)	1-0	Western Carolina (3)	2-1
The Citadel (10)	6-4	Iowa State (2)	1-1	Nevada-Las Vegas (1)	0-1	South Alabama (13)	10-3	Western Illinois (1)	1-0
Clemson (71)	40-31	Jacksonville (67)	48-19	New Hampshire (1)	1-0	South Carolina (30)	16-14	Western Kentucky (7)	7-0
Cleveland State (4)	2-2	Jacksonville State (Ala.) (3)	3-0	New Mexico (4)	3-1	South Carolina-Aiken (1)	1-0	Wichita State (1)	1-0
Coastal Carolina (2)	2-0	James Madison (2)	2-0	New Orleans (5)	3-2	South Carolina-Spartanburg (1)	1-0	Winthrop (1)	1-0
Colorado State (1)	1-0	Kansas (2)	0-2	New York University (1)	1-0	South Carolina State (1)	1-0	Wisconsin (3)	0-3
Connecticut (7)	4-3	Kansas State (2)	0-2	Nicholls State (4)	4-0	South Dakota (1)	1-0	Wisconsin-Green Bay (1)	1-0
Creighton (1)	0-1	Kent State (3)	1-2	Norfolk State (1)	1-0	South Dakota State (1)	1-0	Wisconsin-Milwaukee (3)	3-0
Culver-Stockton (1)	0-1	Kentucky (8)	2-6	North Carolina (61)	12-49	South Florida (32)	20-12	Wofford (2)	0-2
Davidson (2)	2-0	La Salle (4)	3-1	North Carolina State (55)	25-30	Southeast Missouri State (1)	1-0	Xavier (Ohio) (2)	0-2
Dayton (6)	3-3	Lafayette (1)	1-0	North Florida (3)	3-0	Southeastern Louisiana (2)	2-0	, , , ,	
Denver (1)	1-0	Lamar Tech (1)	1-0	Northeastern (2)	1-1	Southern California (4)	2-2		
DePaul (6)	3-3	Lambuth (2)	0-2		3-2		1-1		

SERIES RECORDS – GAME-BY-GAME

SENTES NEGGIND	O OAIVIL	DI GANE						
Air Force (0-1) H-0-0; A-0-0; N-0-1		Alabama State (3-0) H-3-0; A-0-0; N-0-0		Feb. 4, 1953A Feb. 20,1954 H	L W	77-88 78-68	Dec. 5, 1999 A L Dec. 17, 2009 H W	54-55 76-72
Dec. 26, 1963 N	L 53-78	Feb. 24, 1988 H W	108-90				Jan. 3, 2011A L	60-65
		Feb. 13, 1991 H W	113-88	Army (1-			Jan. 4, 2012 H W	85-56
Akron (0-1)		Feb. 19, 1997 H W	94-49	H-0-1; A-0-0;	; N-1-1	00.74	Jan. 2, 2013A L	72-78
H-0-1; A-0-0; N-0-0				Feb. 7, 1957 H	L	62-71		
March 18, 2008 H	L (OT) 60-65	Alaska-Anchorage (1-0) H-0-0; A-0-0; N-1-0		Dec. 29, 1969 N Dec. 29, 1976 N	W L	86-51 71-72	Austin Peay (1-0) H-1-0; A-0-0; N-0-0	
Alabama (8-8)		Nov. 25, 1989 N W	75-74				Dec. 4, 1976 H W	97-87
H-4-1; A-2-5; N-2-2	2			Auburn (8				
Dec. 14, 1959A	W 86-74	Alcorn State (2-0)		H-6-8; A-2-10); N-0-5		Baylor (3-0)	
Jan. 31, 1961 H	W 68-57	H-1-0; A-0-0; N-1-0		Dec. 17, 1958A	L	74-95	H-0-0; A-0-0; N-3-0	
Jan. 31, 1962A	L 57-72	Dec. 29, 1986 N W	84-62	Dec. 29, 1958 H	L	62-69	Dec. 19, 1964 N W	84-62
	W 72-53	Nov. 21, 2005 H W	85-67	Dec. 12, 1959A	L	58-62	Dec. 16, 1972 N W	85-67
Dec. 28. 1962 N	W 49-48			Dec. 28, 1959 H	L	63-76	Dec. 25, 2010N	1
Jan. 28. 1963 N	W 63-61	American (0-1)		Dec. 10, 1960A	L	57-74		
Dec. 9,1963A	L 53-62	H-0-1; A-0-0; N-0-0		Jan. 17, 1961N	L	67-74	Beloit (0-1)	
Jan. 29. 1964 H	W 95-77	Dec. 22, 2001 H L	72-77	Dec. 9, 1961A	W	56-52	H-0-0; A-0-0; N-0-1	
Dec. 7. 1964A	L 73-76			Dec. 30, 1961 H	L	57-62	March 9, 1955 N L	88-110
Jan. 30, 1965 H	L 66-75	Arizona (3-1)		Dec. 8, 1962A	L	47-65		
Dec. 28, 1966A	L 79-80	H-2-0; A-1-1; N-0-0		Dec. 21, 1962 H	L	70-77	Bethune-Cookman (1-0)	
Dec. 22, 1972N	L 68-74	Jan. 5. 1970A W	87-78	Dec. 7, 1963 H	W	69-67	H-1-0; A-0-0; N-0-0	
Dec. 20,1975N	L 72-76	Dec. 31, 1970 H W	95-85	Jan. 28, 1964A	L	59-63	Dec. 5, 1993 H W	80-70
Dec. 16,1985A	L 89-100	Dec. 6, 1994A L	78-96	Dec. 5, 1964A	L	68-92		
Dec. 6, 1986 H	W 72-71	Dec. 23, 1997 H W	84-79	Jan. 25, 1965 H	W	58-55	Binghamton (1-0)	
Nov. 27, 2009 N	W 60-51			Dec. 21,1965 N	L	58-59	H-1-0; A-0-0; N-0-0	
		Arkansas (1-1)		Dec. 27, 1965 N	L	64-80	Dec. 21, 2000 H W	79-57
Alabama A&M (1-0	1)	H-0-1; A-0-0; N-1-0		Dec. 27,1966 N	L	59-67		
H-1-0; A-0-0; N-0-0	ĺ	Jan. 18, 1989 N W	112-105	Dec. 4, 1978A	W	71-70	Birmingham Southern (2-2))
Dec. 31, 2009 H	W 81-34	Jan. 21, 1991 H L	92-109	Feb. 4, 1980 H	W	73-69	H-2-1; A-0-1; N-0-0	
				Dec. 17, 1980 N	L	74-78	Feb. 23, 1949 H L	44-50
Alabama-Birmingham	(3-0)	Arkansas-Little Rock (1-0)	Dec. 19, 1981 H	L	76-77	Jan. 21, 1950A L	45-55
H-1-0; A-1-0; N-1-0) ′	H-1-0; A-0-0; N-0-0	•	Dec. 1, 1982A	L	68-78	Dec. 4, 2001 H W	78-62
Dec. 30, 1978A	W 85-66	Dec. 22, 1992 H W	95-64	Dec. 5, 1983 H	L	69-76	Dec. 15, 2004 H W	56-47
Feb. 20, 1980 H	W 89-87	1		Dec. 3,1989 H	W	82-78		
Nov. 16, 2007 N	W 78-70	Arkansas State (1-1)		Dec. 15, 1990 H	L	96-99	Boston College (10-5)	
		H-1-0; A-0-1; N-0-0		Dec. 6, 1998 H	L	68-80	H-6-1; A-3-4; N-1-0	

SERIES RECORDS

SERIES RECORDS - GAME-BY-GAME

SERIES RECORD)S –	GAME-	·BY-GAME			
Jan. 14, 2006A	L	87-90	Dec. 28, 1989	N	W	97-64
Jan. 23, 2007A	L	82-85	Nov. 14, 2011		W	73-50
Feb. 11, 2007H	L	67-68	Nov. 13, 2013		W	80-68
Feb. 23, 2008H Feb. 24, 2009A	W L	66-63 67-72	Dec. 6, 2014	Н	W	96-73
Jan. 30, 2010A	w	61-57	Central	Methodist (M	o.) (0-2)	
Feb. 14, 2010 H	W	62-47	H-	-0-1; A-0-1; N-0		
Jan. 22, 2011 H	W	67-51	Dec. 19, 1949		L	50-62
Feb. 8, 2012A Feb. 16, 2013H	L W	60-64 69-66	Dec. 15, 1952	Н	L	59-62
March 4, 2014A	W	74-70		harleston (3-0	0)	
Feb. 18, 2015 H	W	69-60		-2-0; A-1-0; N-0		
Jan. 26, 2016A	W	72-62	Dec. 15, 1949		W	72-37
March 8, 2016 N Feb. 20, 2017 H	W	88-66 104-72	Dec. 9, 1950 Dec. 18, 2007		W	74-54 66-61
Feb. 20, 2017	VV	104-72	Dec. 10, 2007	17	VV	00-01
Boston University				ston Southerr		
H-0-0; A-0-1; N-1	l-1 W	86-52		nown as Bapt		e)
Dec. 20,1955 N Dec. 28, 2002 N	L VV	69-84	Jan. 14, 1976	10-0; A-0-0; N-I H	U-U W	107-54
Feb. 24, 2009A	Ĺ	67-72	Feb. 5, 1977		W	139-72
			Jan. 10, 1981		W	87-60
Bowling Green (1 H-0-0; A-0-0; N-1			Jan. 18, 1984 Dec. 18, 2008		W	92-75 71-48
Dec. 17, 2005 N	W	71-60	Dec. 5, 2011		W	76-51
	**		Dec. 30, 2013		W	67-59
Bradley (0-1)			Nov. 28, 2014		W	58-47
H-0-0; A-0-1; N-0 Dec. 8, 1956A)-()	66-90	Dec. 21, 2015 Nov. 12, 2016		W	75-64 88-67
Dec. 0, 1350	L	00-30	1404. 12, 2010	11	**	00-07
Brigham Young (1-1)		Ch	icago State (1	i-0)	
H-0-0; A-0-0; N-1				-0-0; A-0-0; N-1		.=
Dec. 29, 1972 N	L W	77-80	Dec. 20, 2003	N	W	47-42
Nov. 16, 2012 N	VV	88-70	c	incinnati (22-1	(6)	
Bucknell (1-0)				2-3; A-6-10; N-		
H-1-0; A-0-0; N-0)-0		March 4, 1972		L	64-88
Nov. 28, 1987 H	W	87-58	Jan. 13, 1973 Feb. 10, 1973		W L	78-74 62-89
Buffalo (1-0)			Dec. 27, 1977		Ĺ	75-77
H-1-0; A-0-0; N-0)-0		Jan. 17, 1978		w	76-66
Nov. 12, 2012 H	W	95-68	Jan. 27, 1979		W	80-77
Butler (2-3)			Feb. 17, 1979 Feb. 2, 1980		W	76-71 54-52
H-2-0; A-0-1; N-0)-2		Feb. 9, 1980		W	77-74
Dec. 30, 1996 H	W	87-68	Feb. 29, 1980		W	79-69
Dec. 23, 1998A	L	65-77	Jan. 5, 1981		W	79-77
March 17, 2006 H Dec. 15, 2007N	W L	67-63 68-79	Feb. 14, 1981 March 6, 1981		L L	79-80 57-58
Dec. 23, 2010 N	Ĺ	64-67	Feb. 20, 1982		Ĺ	83-84
,	-		Feb. 27, 1982		Ĺ	71-73
California (1-0			Jan. 22, 1983		W	86-78
H-0-0; A-0-0; N-1 Nov. 29, 2008N	I-O	80-77	Feb. 5, 1983 Jan. 14, 1984		L W	48-63 71-57
NOV. 29, 2000	VV	00-11	Feb. 29, 1984		W	85-64
California (Pa.) (1	1-0)		Jan. 2, 1985		Ĺ	63-62
H-0-0; A-0-0; N-1	1-0		Feb. 27, 1985		W	86-60
Jan. 9, 1986 H	W	113-75	March 8, 1985 Jan. 11, 1986		W	76-65 76-73
California-Irvine (1-0)		Feb. 15, 1986		L	72-78
H-1-0; A-0-0; N-0)-0		Jan. 17, 1987		L	67-69
Jan. 30, 1971H	W	82-69	Feb. 2, 1987 Jan. 23, 1988		W	77-75
California-Santa Barb	ara (1-0)		Feb. 6, 1988		W	74-71 101-68
H-1-0; A-0-0; N-0			March 11, 1988		W	84-74
Jan. 18, 1965 H	W	62-61	Jan. 21, 1989		W	95-80
California State-Bakers	field (4 U)		Feb. 4, 1989 Jan. 11, 1990		W L	66-65 69-72
H-1-0; A-0-0; N-0			Feb. 8, 1990		Ĺ	62-82
Dec. 18, 1974H	W	96-66	March 8, 1990		Ĺ	64-65
			Jan. 10, 1991		W	72-67
Campbell (2-0) H-2-0; A-0-0; N-0			Feb. 7, 1991 Nov. 28, 2008		L W	67-76 58-42
Dec. 29, 2001 H	W	93-47	March 18, 2012		Ľ	56-62
Dec. 22, 2005 H	W	108-73				
01-1 (4.4)				he Citadel (6-4		
Canisius (1-1) H-1-0; A-0-1; N-0			Jan. 1, 1958	-4-1; A-2-2; N-0 N	J-1 L	57-59
Feb. 6, 1974H	W	91-74	Jan. 5, 1960		Ĺ	74-76
Jan. 25, 1975A	L	75-81	Feb. 15, 1960	A	L	60-100
2 / /22			Feb. 6, 1961		W	83-77
Centenary (2-3 H-2-0; A-0-3; N-0			Feb. 18, 1961 Dec. 19, 1966		L W	66-79 83-67
March 1, 1957A	Ĺ	74-92	Jan. 2, 1968		W	96-75
Feb. 2, 1959A	L	63-87	Feb. 7, 1968		W	93-50
Jan. 7, 1960 H	W	81-71	Dec. 30, 1999		W	77-51
Feb. 11, 1963H Feb. 8, 1964A	W L	82-68 72-79	Nov. 25, 2014	П	W	66-55
1 05. 0, 1004	-	1210	l c	lemson (40-31	1)	
Central Connecticut S			H-2	1-9; A-12-19; N		F0.00
(Formerly known as Connectic		hers)	Dec. 28, 1951		L L	56-62 76-94
H-1-0; A-0-0; N-0 Dec. 14, 1950H	,-0 W	76-68	Dec. 19, 1955 Dec. 18, 1959		L	76-94 64-68
		. 0 00	Dec. 12, 1960		W	74-57
Central Florida (1			Dec. 19, 1960	A	W	65-64
H-8-0; A-1-0; N-2		57 A4	Dec. 14, 1961		L	77-82
Nov. 28, 1980 H Nov. 26, 1983 H	W	57-41 95-56	Jan. 8, 1962 Feb. 7, 1969		L W	69-75 70-67
Jan. 6, 1986H	W	76-58	Jan. 22, 1970		W	122-80
Jan. 26, 1987 H	W	76-57	Dec. 7, 1973	N	W	65-58
Dec. 29,1987 N	W	101-67	Nov. 27, 1976		L W	92-108
Jan. 28, 1988 H Nov. 25, 1989 H	W	93-69 133-79	Feb. 8, 1992 Feb. 18, 1992		W L	102-90 67-68
,			,		-	00

Jan. 20, 1993	Δ	W	89-71
Feb. 20, 1993	H	W	102-92
March 12, 1993		L W	75-87 60-57
Jan. 19, 1994 Feb. 19, 1994		W	79-71
Jan. 18, 1995		W	67-66
Feb. 18, 1995 Jan. 17, 1996	Н	W	62-57 75-62
Feb. 17, 1996	A	L	59-67
Jan. 11, 1997 Feb. 23, 1997		L W	70-76 67-65
Jan. 13, 1998	A	L	65-86
Feb. 15, 1998 Jan. 12, 1999	H	L W	49-78 70-64
Feb. 14, 1999		Ľ	45-78
March 4, 1999 Jan. 12, 2000	N	W	(OT) 87-85
Feb. 12, 2000		W L	60-57 84-58
Jan. 31, 2001	H	W	(OT) 88-84
March 3, 2001 March 8, 2001		W L	75-63 64-66
Jan. 24, 2002 Feb. 23, 2002		W	68-63
Feb. 23, 2002 March 7, 2002	A N	L W	78-87 (OT) 91-84
Jan. 21, 2003	H	W	60-59
Feb. 22, 2003		L W	60-74
March 13, 2003 Jan. 13, 2004		L VV	72-61 48-53
Feb. 14, 2004	H	W	65-52
Jan. 12, 2005 Feb. 27, 2005		L L	54-56 74-83
Jan. 4. 2006	A	L	55-61
Feb. 1, 2006	Н	W L	69-59 66-68
Jan. 3, 2007 Feb. 7, 2007	A	Ĺ	58-71
March 8, 2007	N	W	67-66
Jan. 12, 2008 Feb. 19, 2008	H	L W	(2OT) 85-97 64-55
Feb. 7, 2009	A	W	65-61
Feb. 28, 2009 Feb. 10, 2010	H Δ	W L	73-66 67-77
Feb. 28, 2010	H	L	50-53
Dec. 12, 2010 Jan. 29, 2011	H	W L	75-69 44-62
Jan. 7, 2012		Ĺ	59-79
March 4, 2012	H	W	80-72
Jan. 5, 2013 Jan. 24, 2013		W	74-66 60-57
March 14, 2013	N	W	73-69
Jan. 9, 2014 Feb. 1, 2014	A H	W	56-41
Jan. 9, 2014 Feb. 1, 2014 Jan. 19, 2015	H		56-41 53-49 59-55
Feb. 1, 2014 Jan. 19, 2015 Feb. 4, 2015	A H	W L W L	56-41 53-49 59-55 56-62
Feb. 1, 2014 Jan. 19, 2015 Feb. 4, 2015 March 11, 2015	H A H N	W L W	56-41 53-49 59-55
Feb. 1, 2014 Jan. 19, 2015 Feb. 4, 2015 March 11, 2015 Jan. 2, 2016 Jan. 30, 2016	HHNA	W L W L W	56-41 53-49 59-55 56-62 76-73 75-84 76-65
Feb. 1, 2014 Jan. 19, 2015 Feb. 4, 2015 March 11, 2015 Jan. 2, 2016 Jan. 30, 2016 Feb. 5, 2017	HHNAH	W L W L W L	56-41 53-49 59-55 56-62 76-73 75-84 76-65 109-61
Feb. 1, 2014 Jan. 19, 2015 Feb. 4, 2015 March 11, 2015 Jan. 2, 2016 Jan. 30, 2016 Feb. 5, 2017 Feb. 25, 2017	HNAHHHH	W L W L W W W	56-41 53-49 59-55 56-62 76-73 75-84 76-65
Feb. 1, 2014 Jan. 19, 2015 Feb. 4, 2015 March 11, 2015 Jan. 2, 2016 Jan. 30, 2016 Feb. 5, 2017 Feb. 25, 2017	HNAHHHHH	W L W L W W W	56-41 53-49 59-55 56-62 76-73 75-84 76-65 109-61
Feb. 1, 2014 Jan. 19, 2015 Feb. 4, 2015 March 11, 2015 Jan. 2, 2016 Jan. 30, 2016 Feb. 5, 2017 Feb. 25, 2017	HANAHHHA Cleveland Sta H-2-0; A-0-1;H	W L W L W W W W N-0-1	56-41 53-49 59-55 56-62 76-73 75-84 76-65 109-61
Feb. 1, 2014 Jan. 19, 2015 Feb. 4, 2015 March 11, 2015 Jan. 2, 2016 Feb. 5, 2017 Feb. 25, 2017 Feb. 18, 1980 Dec. 19, 2000	HANAHHA Cleveland Sta H-2-0; A-0-1;A	W L W L W W W W W W W W L W W W W W W W	56-41 53-49 59-55 56-62 76-73 75-84 76-65 109-61 76-74 86-83 (2OT) 85-87
Feb. 1, 2014 Jan. 19, 2015 Feb. 4, 2015 March 11, 2015 Jan. 2, 2016 Jan. 30, 2016 Feb. 5, 2017 Feb. 25, 2017	HAAHAHA Cleveland Sta H-2-0; A-0-1;HH	W L W L W W W W N-0-1	56-41 53-49 59-55 56-62 76-73 75-84 76-65 109-61 76-74
Feb. 1, 2014 Jan. 19, 2015 Feb. 4, 2015 March 11, 2015 Jan. 2, 2016 Jan. 2, 2016 Jan. 30, 2016 Feb. 5, 2017 Feb. 25, 2017 Feb. 18, 1980 Dec. 19, 2000 Dec. 19, 2001 Nov. 17, 2007	HNNHHHA Cleveland Sta H-2-0; A-0-1;HHHN	W L W L W L W W W W W W W W W W L W L W	56-41 53-49 59-55 56-62 76-73 75-84 76-65 109-61 76-74 86-83 (20T) 85-87 76-63
Feb. 1, 2014 Jan. 19, 2015 Feb. 4, 2015 March 11, 2015 Jan. 2, 2016 Jan. 2, 2016 Jan. 30, 2016 Feb. 5, 2017 Feb. 25, 2017 Feb. 18, 1980 Dec. 19, 2000 Dec. 19, 2001 Nov. 17, 2007	HNHHHHA Cleveland Sta H-2-0; A-0-1;HHHHH	W L W L W W W W W W W W L W W W L W W W W L W W W L W W L W L W W L W L W L W W L W W L W W L W W L W W L W W L W	56-41 53-49 59-55 56-62 76-73 75-84 76-65 109-61 76-74 86-83 (20T) 85-87 76-63
Feb. 1, 2014 Jan. 19, 2015 Feb. 4, 2015 March 11, 2015 Jan. 2, 2016 Jan. 30, 2016 Jeb. 5, 2017 Feb. 5, 2017 Feb. 25, 2017 Feb. 18, 1980 Dec. 19, 2000 Dec. 19, 2001 Dec. 19, 2001 Dec. 21, 2006	H H H H H H H H H H H H H H H H H H H	W L W L W L W W W W W W W W W L W W W W	56-41 53-49 59-55 56-62 76-73 75-84 76-65 109-61 76-74 86-83 (20T) 85-87 76-63 (OT) 66-69
Feb. 1, 2014 Jan. 19, 2015	H H H H H H H H H H H H H H H H H H H	W L W L W W W W W W W W W W L W W W W W	56-41 53-49 59-55 56-62 76-73 75-84 76-65 109-61 76-74 86-83 (2OT) 85-87 76-63 (OT) 66-69
Feb. 1, 2014 Jan. 19, 2015 Feb. 4, 2015 March 11, 2015 Jan. 2, 2016 Jan. 30, 2016 Jeb. 5, 2017 Feb. 5, 2017 Feb. 25, 2017 Feb. 18, 1980 Dec. 19, 2000 Dec. 19, 2001 Dec. 19, 2001 Dec. 21, 2006	H A A H H A A A A A A A A A A A A A A A	W L W L W W W W W W W W W W W W W W W W	56-41 53-49 59-55 56-62 76-73 75-84 76-65 109-61 76-74 86-83 (20T) 85-87 76-63 (OT) 66-69
Feb. 1, 2014 Jan. 19, 2015 Feb. 4, 2015 Feb. 4, 2015 March 11, 2015 Jan. 2, 2016 Jan. 30, 2016 Jeb. 5, 2017 Feb. 25, 2017 Feb. 18, 1980 Dec. 19, 2000 Dec. 19, 2001 Nov. 17, 2007 Dec. 21, 2006 Nov. 22, 2008	H A A A A A A A A A A A A A A A A A A A	W L W L W L W W W W W W L W W W L W W W L W L W W W L W L W W W L W L W W W L W	56-41 53-49 59-55 56-62 76-73 75-84 76-85 109-61 76-74 86-83 (2OT) 85-87 76-63 (OT) 66-69
Feb. 1, 2014 Jan. 19, 2015 Feb. 4, 2015 March 11, 2015 Jan. 2, 2016 Jan. 30, 2016 Jeb. 5, 2017 Feb. 5, 2017 Feb. 25, 2017 Feb. 18, 1980 Dec. 19, 2000 Dec. 19, 2001 Dec. 19, 2001 Dec. 21, 2006	H A A A A A A A A A A A A A A A A A A A	W L W L W W W W W W W W W W W W W W W W	56-41 53-49 59-55 56-62 76-73 75-84 76-65 109-61 76-74 86-83 (20T) 85-87 76-63 (OT) 66-69
Feb. 1, 2014 Jan. 19, 2015 Feb. 4, 2015 Feb. 4, 2015 March 11, 2015 Jan. 2, 2016 Jan. 30, 2016 Jeb. 5, 2017 Feb. 25, 2017 Feb. 18, 1980 Dec. 19, 2000 Dec. 19, 2001 Nov. 17, 2007 Dec. 21, 2006 Nov. 22, 2008	H A A H H A A A A A A A A A A A A A A A	W L W L W W W W W W L W W W W L W W W W	56-41 53-49 59-55 56-62 76-73 75-84 76-85 109-61 76-74 86-83 (2OT) 85-87 76-63 (OT) 66-69
Feb. 1, 2014 Jan. 19, 2015 Feb. 4, 2015 Feb. 4, 2015 Feb. 4, 2015 March 11, 2015 Jan. 2, 2016 Jan. 30, 2016 Jeb. 5, 2017 Feb. 25, 2017 Feb. 25, 2017 Feb. 28, 2017 Dec. 19, 2000 Dec. 19, 2001 Dec. 19, 2001 Dec. 22, 2008	H A A A A A A A A A A A A A A A A A A A	W L W L W W W W W W L W W W W L W W W W	56-41 53-49 59-55 56-62 76-73 75-84 76-85 109-61 76-74 86-83 (2OT) 85-87 76-63 (OT) 66-69
Feb. 1, 2014 Jan. 19, 2015 Feb. 4, 2015 Jan. 2015 Jan. 2015 Jan. 2, 2016 Jan. 2016 Jan. 30, 2016 Jeb. 5, 2017 Feb. 25, 2017 Feb. 25, 2017 Feb. 25, 2017 Feb. 27, 2000 Dec. 19, 2000 Dec. 19, 2001 Nov. 17, 2007 Dec. 21, 2006 Nov. 22, 2008 Dec. 28, 1975 Jan. 6, 1973 Nov. 26, 1989	H	W L W L W W L W W L W W L W W L W W L W W L W W L W W L W W W L W	56-41 53-49 59-55 56-62 76-73 75-84 76-65 109-61 76-74 86-83 (20T) 85-87 76-63 (OT) 66-69 78-65 82-70 84-54
Feb. 1, 2014 Jan. 19, 2015 Feb. 4, 2015 Feb. 4, 2015 Feb. 4, 2015 March 11, 2015 Jan. 2, 2016 Jan. 30, 2016 Feb. 5, 2017 Feb. 25, 2017 Feb. 25, 2017 Feb. 28, 1980 Dec. 19, 2000 Dec. 19, 2001 Dec. 19, 2001 Dec. 21, 2006 Nov. 22, 2008 Dec. 28, 1975 Jan. 6, 1973 Nov. 26, 1989 Jan. 6, 1973 Nov. 26, 1989	H A A A A A A A A A A A A A A A A A A A	W L W L W W L W W W L W W L W W L W W L W W L W L W W L W L W W L W L W W L W W W L W	56-41 53-49 59-55 56-62 76-73 75-84 76-65 109-61 76-74 86-83 (20T) 85-87 76-63 (OT) 66-69 78-65 82-70 84-54
Feb. 1, 2014 Jan. 19, 2015 Feb. 4, 2015 Feb. 4, 2015 Feb. 4, 2015 Jan. 2, 2016 Jan. 30, 2016 Feb. 5, 2017 Feb. 25, 2017 Feb. 25, 2017 Feb. 25, 2017 Dec. 19, 2000 Dec. 19, 2001 Nov. 17, 2007 Dec. 22, 2008 Dec. 28, 1975	H A A A H H N A A Cleveland State H-2-0; A-0-1; H H A Colorado State H-0-0; A-0-0; N N N A H H H H A Colorado State H-0-0; A-0-0; M N N N A A H H N N N N N N N N N N N N N	W L W L W W L W W L W W L W W L W W L W W L W W L W W W L W W W L W	56-41 53-49 59-55 56-62 76-73 75-84 76-65 109-61 76-74 86-83 (OT) 85-87 76-63 (OT) 66-69 78-65 82-70 84-54
Feb. 1, 2014 Jan. 19, 2015 Feb. 4, 2015 Feb. 4, 2015 Feb. 4, 2015 Jan. 2, 2016 Jan. 30, 2016 Feb. 5, 2017 Feb. 25, 2017 Feb. 25, 2017 Feb. 25, 2017 Dec. 19, 2000 Dec. 19, 2001 Nov. 17, 2007 Dec. 22, 2008 Dec. 28, 1975	H A A A H H N A A Cleveland State H-2-0; A-0-1; H H A Colorado State H-0-0; A-0-0; N N N A H H H H A Colorado State H-0-0; A-0-0; M N N N A A H H N N N N N N N N N N N N N	W L W L W W L W W W L W W L W W L W L W	56-41 53-49 59-55 56-62 76-73 75-84 76-65 109-61 76-74 86-83 (20T) 85-87 76-63 (OT) 66-69 78-65 82-70 84-54
Feb. 1, 2014 Jan. 19, 2015 Feb. 4, 2015 Jan. 2, 2015 March 11, 2015 Jan. 2, 2016 Jan. 2, 2016 Jan. 2, 2016 Jeb. 25, 2017 Feb. 25, 2017 Feb. 25, 2017 Feb. 25, 2017 Feb. 28, 2000 Dec. 19, 2000 Dec. 19, 2000 Dec. 19, 2001	H A A A H H N A A Cleveland State H-2-0; A-0-1; H H A Colorado State H-0-0; A-0-0; N N N A H H H H A Colorado State H-0-0; A-0-0; M N N N A A H H N N N N N N N N N N N N N	W L W L W W L W W L W W L W W L W W L W W L W W L W W W L W W W L W	56-41 53-49 59-55 56-62 76-73 75-84 76-65 109-61 76-74 86-83 (OT) 85-87 76-63 (OT) 66-69 78-65 82-70 84-54
Feb. 1, 2014 Jan. 19, 2015 Feb. 4, 2015 Feb. 4, 2015 Feb. 4, 2015 Jan. 2, 2016 Jan. 30, 2016 Feb. 5, 2017 Feb. 25, 2017 Feb. 25, 2017 Feb. 25, 2017 Dec. 19, 2000 Dec. 19, 2001 Nov. 17, 2007 Dec. 22, 2008 Dec. 28, 1975	H A A H H A A A A A A A A A A A A A A A	W L W L W W W W L W W W L W W W W L W	56-41 53-49 59-55 56-62 76-73 75-84 76-65 109-61 76-74 86-83 (20T) 85-87 76-63 (OT) 66-69 78-65 82-70 84-54
Feb. 1, 2014 Jan. 19, 2015 Feb. 4, 2075 March 11, 2015 Jan. 2, 2016 Jan. 2, 2016 Jan. 30, 2016 Jeb. 25, 2017 Feb. 25, 2017 Feb. 25, 2017 Feb. 27, 2000 Dec. 19, 2000 Dec. 19, 2000 Dec. 19, 2000 Dec. 21, 2006 Nov. 17, 2007	H A A H H A A Cleveland Sta H-2-0; A-0-1; A-0-0; A-0-0; A-1-1; A-1-0; A-0-0; A-	W L W L W W W W L W W W L W W W W L W	56-41 53-49 59-55 56-62 76-73 75-84 76-65 109-61 76-74 86-83 (OT) 85-87 76-63 (OT) 66-69 78-65 82-70 84-54 91-55 60-63 86-74 67-60 (OT) 71-65 67-60 (OT) 76-78
Feb. 1, 2014 Jan. 19, 2015 Feb. 4, 2015 Jan. 2, 2015 March 11, 2015 Jan. 2, 2016 Jan. 2, 2016 Jan. 2, 2016 Jeb. 25, 2017 Feb. 25, 2017 Feb. 25, 2017 Feb. 25, 2017 Feb. 28, 2017 Dec. 19, 2000 Dec. 19, 2000 Dec. 19, 2000 Dec. 29, 2001 Nov. 17, 2007 Dec. 21, 2006 Nov. 22, 2008 Dec. 28, 1975 Jan. 6, 1973 Nov. 26, 1989 Feb. 6, 1993 March 25, 1997 Nov. 26, 1997 Nov. 26, 1997 Nov. 26, 1997 Nov. 26, 2011 Dec. 29, 1964	H A A H H N A A A A A A A A A A A A A A	W L W L W W L W W L W W L W W L W W L W W L W W L W W L W W W L W	56-41 53-49 59-55 56-62 76-73 75-84 76-65 109-61 76-74 86-83 (20T) 85-87 76-63 (OT) 66-69 78-65 82-70 84-54
Feb. 1, 2014 Jan. 19, 2015 Feb. 4, 2015 Jan. 2, 2015 March 11, 2015 Jan. 2, 2016 Jan. 2, 2016 Jan. 2, 2016 Jeb. 25, 2017 Feb. 25, 2017 Feb. 25, 2017 Feb. 25, 2017 Feb. 28, 2017 Dec. 19, 2000 Dec. 19, 2000 Dec. 19, 2000 Dec. 29, 2001 Nov. 17, 2007 Dec. 21, 2006 Nov. 22, 2008 Dec. 28, 1975 Jan. 6, 1973 Nov. 26, 1989 Feb. 6, 1993 March 25, 1997 Nov. 26, 1997 Nov. 26, 1997 Nov. 26, 1997 Nov. 26, 2011 Dec. 29, 1964	H A A A H H A A Cleveland State H-2-0; A-0-1; A-0-0; A-0-0; N N A A H H H A Colorado State H-2-0; A-0-0; N N Connecticu H-1-1; A-1-0; A-0-0; N N N N N N N N N N N N N N N N N N N	W L W L W W L W W W L W W W L W W L W W W L W W W L W W W L W W L W W W L W W W L W W W W L W W W L W W W L W W W L W W W L W W W L W W W W L W W W L W W W L W W W L W W W W L W W W W L W W W W L W W W W L W W W W L W W W W L W W W W L W	56-41 53-49 59-55 56-62 76-73 75-84 76-65 109-61 76-74 86-83 (OT) 85-87 76-63 (OT) 66-69 78-65 82-70 84-54 91-55 60-63 86-74 67-60 (OT) 71-65 67-60 (OT) 76-78
Feb. 1, 2014 Jan. 19, 2015 Feb. 4, 2015 Jan. 2, 2015 March 11, 2015 Jan. 2, 2016 Jan. 2, 2016 Jan. 2, 2016 Jeb. 25, 2017 Feb. 25, 2017 Feb. 25, 2017 Feb. 25, 2017 Feb. 28, 2017 Dec. 19, 2000 Dec. 19, 2000 Dec. 19, 2000 Dec. 29, 2001 Nov. 17, 2007 Dec. 21, 2006 Nov. 22, 2008 Dec. 28, 1975 Jan. 6, 1973 Nov. 26, 1989 Feb. 6, 1993 March 25, 1997 Nov. 26, 1997 Nov. 26, 1997 Nov. 26, 1997 Nov. 26, 2011 Dec. 29, 1964	H A A A H H A A A A A A A A A A A A A A	W L W L W W L W W W L W W W L W W L W W W L W W W L W W W L W W L W W W L W W W L W W W W L W W W L W W W L W W W L W W W L W W W L W W W W L W W W L W W W L W W W L W W W W L W W W W L W W W W L W W W W L W W W W L W W W W L W W W W L W	56-41 53-49 59-55 56-62 76-73 75-84 76-65 109-61 76-74 86-83 (OT) 85-87 76-63 (OT) 66-69 78-65 82-70 84-54 91-55 60-63 86-74 67-60 (OT) 71-65 67-60 (OT) 76-78
Feb. 1, 2014 Jan. 19, 2015 Feb. 4, 2015 Jan. 2, 2015 March 11, 2015 Jan. 2, 2016 Jan. 2, 2016 Jan. 2, 2016 Jeb. 2, 2017 Feb. 25, 2017 Feb. 25, 2017 Feb. 25, 2017 Feb. 28, 2017 Dec. 19, 2000 Dec. 19, 2001 Nov. 17, 2007 Dec. 22, 2008 Dec. 28, 1975 Jan. 6, 1973 Nov. 26, 1989 Feb. 6, 1993 March 25, 1997 Nov. 26, 2011 Dec. 29, 1964	H A A A A A A A A A A A A A A A A A A A	W L W L W W L W W W L W W L W W L W W L W W L W L W W L W L W W L W L W W L W W L W W W L W W L W W L W W L W W L W W L W W L W W W L W W L W W W W L W W W W L W	56-41 53-49 59-55 56-62 76-73 75-84 76-65 109-61 76-74 86-83 (2OT) 85-87 76-63 (OT) 66-69 84-54 91-55 60-63 86-74 61-79 (OT) 71-65 67-60 (OT) 76-78
Feb. 1, 2014 Jan. 19, 2015 Feb. 4, 2015 Feb. 4, 2015 Feb. 4, 2015 March 11, 2015 Jan. 2, 2016 Jan. 30, 2016 Jan. 30, 2016 Feb. 5, 2017 Feb. 25, 2017 Feb. 25, 2017 Feb. 25, 2017 Feb. 28, 1980 Dec. 19, 2000 Dec. 19, 2001 Dec. 19, 2001 Dec. 21, 2006 Nov. 22, 2008 Dec. 28, 1975 Jan. 6, 1973 Nov. 26, 1989 Feb. 6, 1993 Dec. 12, 1995 March 25, 1997 Nov. 26, 2011 Dec. 29, 1964 Dec. 29, 1964 Dec. 29, 1964	H A A A A A Cleveland State H-2-0; A-0-0; A-	W L W L W W L W W W L W W W L W W W L W W W L W W W L W W W L W W W L W W W L W W W W W W W W W W L W W W L W W W L W W W W L W W W W L W W W W L W W W W L W W W W L W W W W W L W	56-41 53-49 59-55 56-62 76-73 75-84 76-65 109-61 76-74 86-83 (OT) 85-87 76-63 (OT) 66-69 78-65 82-70 84-54 91-55 60-63 86-74 61-79 (OT) 71-65 67-60 (OT) 76-78
Feb. 1, 2014 Jan. 19, 2015 Feb. 4, 2015 Feb. 4, 2015 Feb. 4, 2015 March 11, 2015 Jan. 2, 2016 Jan. 30, 2016 Feb. 5, 2017 Feb. 18, 1980 Dec. 19, 2000 Dec. 19, 2000 Dec. 19, 2001 Dec. 19, 2001 Dec. 29, 2008 Dec. 28, 1975 Jan. 6, 1973 Nov. 26, 2018 Dec. 12, 1995 March 25, 1997 Nov. 26, 2011 Dec. 29, 1964 Dec. 8, 1951 Dec. 8, 1951	H A A A A A A A A A A A A A A A A A A A	W L W L W W L W W L W W L W W L W W L W W L W W L W L W W L W L W L W L W L W W L W L W W L W L W W L W W L W W L W W L W W L W W W L W W W L W W W L W W W L W W W L W W W L W W W L W	56-41 53-49 59-55 56-62 76-73 75-84 76-65 109-61 76-74 86-83 (20T) 85-87 76-63 (OT) 66-69 78-65 82-70 84-54 91-55 60-63 86-74 61-79 (OT) 71-65 67-60 (OT) 76-78
Feb. 1, 2014 Jan. 19, 2015 Feb. 4, 2015 Feb. 4, 2015 Feb. 4, 2015 March 11, 2015 Jan. 2, 2016 Jan. 30, 2016 Jan. 30, 2016 Feb. 5, 2017 Feb. 25, 2017 Feb. 25, 2017 Feb. 25, 2017 Feb. 28, 1980 Dec. 19, 2000 Dec. 19, 2001 Dec. 19, 2001 Dec. 21, 2006 Nov. 22, 2008 Dec. 28, 1975 Jan. 6, 1973 Nov. 26, 1989 Feb. 6, 1993 Dec. 12, 1995 March 25, 1997 Nov. 26, 2011 Dec. 29, 1964 Dec. 29, 1964 Dec. 29, 1964	H A A A A A A A A A A A A A A A A A A A	W L W L W W L W W W L W W W L W W W L W W W L W W W L W W W L W W W L W W W L W W W W W W W W W W L W W W L W W W L W W W W L W W W W L W W W W L W W W W L W W W W L W W W W W L W	56-41 53-49 59-55 56-62 76-73 75-84 76-65 109-61 76-74 86-83 (OT) 85-87 76-63 (OT) 66-69 78-65 82-70 84-54 91-55 60-63 86-74 61-79 (OT) 71-65 67-60 (OT) 76-78
Feb. 1, 2014 Jan. 19, 2015 Feb. 4, 2015 Feb. 4, 2015 Feb. 4, 2015 March 11, 2015 Jan. 2, 2016 Jan. 30, 2016 Feb. 5, 2017 Feb. 18, 1980 Dec. 19, 2000 Dec. 19, 2000 Dec. 19, 2001 Dec. 19, 2001 Dec. 29, 2008 Dec. 28, 1975 Jan. 6, 1973 Nov. 26, 2018 Dec. 12, 1995 March 25, 1997 Nov. 26, 2011 Dec. 29, 1964 Dec. 8, 1951 Dec. 8, 1951	H A A A A A A A A A A A A A A A A A A A	W L W L W W L W W L W W L W W L W W L W W L W W L W W L W W W L W	56-41 53-49 59-55 56-62 76-73 75-84 76-65 109-61 76-74 86-83 (20T) 85-87 76-63 (OT) 66-69 78-65 82-70 84-54 91-55 60-63 86-74 61-79 (OT) 71-65 67-60 (OT) 76-78

Feb. 18, 1977 Dec. 22, 1978	A A	W	76-71 80-97
Dec. 30, 1981	A	Ĺ	79-93
		4.0)	
	Denver (* H-0-0; A-0-0		
Jan. 3, 1972		W	88-70
	DePaul (3 H-0-0; A-1-0		
Dec. 28,1964		L	44-52
Feb. 23, 1992		L	75-85
Dec. 9, 1995 Dec. 31, 1997		W	85-80 66-55
Nov. 24, 2000		ï	74-80
Nov. 21, 2016		W	83-67
	Detroit Merc	v (2-0)	
(For	merly known	as Detroit)	
Dec. 29, 1994	H-2-0; A-0-0; H	; N-0-0 W	84-83
Nov. 20, 2016		W	100-71
	Drury (0	L1)	
	H-0-0; A-0-1	; N-0-0	
Dec. 20, 1949	A	L	52-59
	Duke (10-		
	I-7-15; A-2-2		75.07
Jan. 3, 1954 Jan. 6, 1992		L	75-97 70-86
Jan. 30, 1992	H	Ĺ	62-75
Jan. 24, 1993	H	W	(OT) 89-88
Feb. 24, 1993 Jan. 22, 1994	A	L L	75-98 79-106
Feb. 23, 1994	H	Ĺ	72-84
Jan. 21, 1995	H	W	78-75
Feb. 22, 1995	A	L	67-72
Jan. 20, 1996 Feb. 22, 1996	A	L L	65-85 87-93
Dec. 5, 1996		Ĺ	(OT) 66-72
Feb. 15, 1997		Ĺ	79-89
Jan. 10, 1998	H	L	63-75
Feb. 10, 1998 Jan. 16, 1999	Λ	L	72-86 75-98
Feb. 17, 1999	H	Ĺ	59-85
Feb. 17, 1999 Jan. 16, 2000	H	Ĺ	54-85
Feb. 16, 2000	A	L	68-101
Jan. 4, 2001 Feb. 4, 2001		L L	72-99 58-100
Jan. 6, 2002	H	W	77-76
Feb. 7, 2002	A	L	49-80
Feb. 2, 2003		W	75-70
March 6, 2003 Jan. 29, 2004	A A	L L	56-72 49-56
Feb. 29, 2004	H	Ĺ	65-70
Jan. 22, 2005	H	L	56-88
Feb. 4, 2006 March 1, 2006	A	L W	(OT) 96-97
Feb. 4, 2007		W	79-76 68-67
Jan. 16, 2008	H	Ľ	57-70
Jan. 10, 2009	H	L	58-66
March 3, 2009		L	81-84
March 15, 2009 Jan. 27, 2010		L L	69-79 56-70
Jan. 12, 2011		w	66-61
Jan. 21, 2012	A	W	76-73
Feb. 23, 2012		L	66-74
March 10, 2012 Feb. 2, 2013		W L	62-59 60-79
Jan. 25, 2014	A	Ĺ	56-78
Feb. 9. 2015	H	L	70-73
Feb. 25, 2016 Jan, 10, 2017	A	L	65-80
Feb. 28, 2017	H	W L	88-72 70-75
	Duquesne H-1-0; A-0-2		
Dec. 1, 1956	A	L	54-80
Feb. 4, 1965	N	W	62-58
Dec. 29, 1991 Dec. 15, 1992	H	W L	88-73 84-91
			U-T-01
	East Carolin H-1-0; A-0-0;		
Feb. 3, 1968		W	110-100
Fast	Tennessee	State (1-3)	
	H-1-1; A-0-2	; N-0-0	
Dec. 3, 1955 Dec. 15, 1956		L	54-80 59-65
March 9, 1968	A	Ĺ	69-79
Jan. 8, 1972		W	106-83
	stern Kentu		
	H-2-0; A-2-1;		59-81
Dec. 4, 1971	H	W	96-83
March 11, 1972	N	W	83-81
Dec. 10, 1973		W	93-60
Dec. 4, 1974 Jan. 4, 1975		W	87-70 107-75
Dec. 6, 1975		W	65-59

SERIES RECORDS

SERIES RECORDS - GAME-BY-GAME

SEKIES	KEUU	KD2.	- GAIVIE
	Eckerd (H-1-0; A-0-0		
Nov. 27, 1978		W	116-71
	Elon (1		
Nov. 23, 2001	H-1-0; A-0-0 H	; N-U-U W	89-59
	Erskine ((1-1)	
Feb. 5, 1948	H-1-0; A-0-1	; N-0-0	45-47
Feb. 28, 1948		W	49-48
	Evansville		
Dec. 30, 1967	H-0-0; A-0-1 A	; N-1-0 L	67-76
March 18, 1993		W	82-70
F	airleigh Dicki	nson (3-0)	
Feb. 26, 1974	H-3-0; A-0-0	; N-0-0 W	86-58
Jan. 11, 1978 Dec. 6, 2003		W	85-43 83-46
DC0. 0, 2000			00 40
	Florida (2 H-11-16; A-8-2	20; N-7-6	
Dec. 29, 1951 Dec. 27, 1954 Dec. 10, 1956	N	L L	51-61 79-82
Dec. 10, 1956	N	L	65-67
Dec. 11, 1957 Dec. 13, 1958	H	L W	70-71 82-60
Dec. 5, 1959	A	L	71-81 67-74
Dec. 14, 1960 Feb. 22, 1961	A	L	74-75
Dec. 7, 1961 Feb. 21, 1962	A A	W	85-71 79-56
Dec. 6, 1962	H	Ľ L	59-80
Jan. 23, 1963 Dec. 3, 1963 Jan. 23, 1964	H	L	50-52 55-78
Jan. 23, 1964 Dec. 9, 1964	А	L W	50-52 51-50
eb. 23, 1965	A	L	65-77
Dec. 8, 1965 Jan. 18, 1966	H	L L	62-75 65-74
Dec. 7, 1966 Feb. 22, 1967	A	L L	30-50 75-90
ec. 7, 1967	H	L	87-95
eb. 21, 1968 Dec. 30, 1969	A N	L W	64-89 88-63
ec. 9, 1978 ec. 8, 1979	N	W	68-61
Dec. 13, 1980 an. 26, 1981	N	L	87-70 74-81
an. 26, 1981 ec. 12, 1981	A N	W L	82-71 65-81
an. 11, 1982 lec. 19, 1982	H	W	82-67
ec 2 1983	Α	L W	63-84 67-60
lec. 23, 1983 lov. 30, 1984	H H	W	87-64 65-68
eb. 4, 1985	A	L	79-86
lov. 29, 1965 lov. 28, 1986	H	L W	66-85 80-76
Nov. 29, 1985 Nov. 28, 1986 Dec. 12, 1987 Dec. 3, 1988	A H	L W	48-71 104-86
Jec. I, 1969	A	L	69-82
Nov. 30, 1990 Ian. 27, 1992	A	L W	68-85 68-67
lan. 2, 1993 Dec. 18, 1993	H	L W	86-89 69-59
eb. 21, 1994	A	L	61-72
Dec. 17, 1994 eb. 20, 1995	H	L L	(2 OT) 65-71 62-75
Dec 16 1995	N	W	74-52 79-65
Dec. 21, 1996 Dec. 14, 1997 Nov. 20, 1998	N	W	83-81
Nov. 20, 1998 Nov. 19, 1999	A	L L	66-82 61-96
Nov. 17, 2000 Nov. 16, 2001	H	L L	70-85 47-68
Dec. 6, 2002	H	L	57-58
lan. 3, 2004 lan. 2, 2005		L W	73-87 82-69
Nov. 25, 2005	A	L	66-74
Dec. 3, 2006 Nov. 23, 2007	A	W	70-66 65-51
Nov. 23, 2007 Dec, 7, 2008 Nov. 24, 2009	H	W L	57-55 52-68
Nov. 28, 2010	H	L	51-55
Dec. 22, 2011 Dec. 5, 2012	H	L L	64-82 47-72
Nov. 29, 2013 Dec. 30, 2014	A	L W	66-67 65-63
Dec. 29, 2015	A	W	73-71
Dec. 11, 2016		W	83-78
day 20 4070	Florida A&I H-5-0; A-0-0	; N-0-0	404.00
Nov. 30, 1979 Feb. 21, 1981 Nov. 29, 1981	H H	W	101-63 92-79
Nov. 29, 1981 Dec. 6, 1982	H H	W	81-67 81-79
Dec. 7, 1991	Н	W	(forfeit) 2-0

ву-даме			
-	Florida Atlar	ntic (5-0)	
	H-5-0; A-0-0		
Dec. 1, 1993 Dec. 3, 1994	H	W	110-59
Dec. 3, 1994	H	W	101-63
Dec. 2, 1996 Dec. 2, 1997	Н	W	93-56 90-52
Dec. 19, 2015		W	64-59
	Florida Gulf C		
March 18, 2014	H-1-0; A-0-0	J; N-1-0 W	58-53
March 16, 2017		W	86-80
Florid	la Institute of 7 H-1-0; A-0-0	lechnology (1-0)
Dec. 14, 1985		W W	122-83
l	Florida Interna H-7-1; A-2-0		
Dec. 10, 1983		W. W	94-75
Dec. 3, 1984 Dec. 2, 1987	H	W	97-43
Dec. 2, 1987	H	W	121-75
Nov. 27, 1988	H	W	100-75 92-73
Nov. 25, 1994	H	W	88-41
Dec. 2, 1987 Nov. 27, 1988 Dec. 29, 1990 Nov. 25, 1994 Nov. 28, 1995 Dec. 12, 2004	H	W	92-44
Dec. 12, 2004	H	L W	60-65
Dec. 6, 2009 Nov. 18, 2010		W	82-62 89-66
ı	Florida Presby		
Dec. 2, 1967	H-0-0; A-1-0); N-0-0 W	90-66
DC0. 2, 1007			50 00
	Florida South		
Feb 13 1948	H-13-1; A-9-	6; N-0-1 L	41-47
Feb. 21, 1948	H	w	55-48
Feb. 13, 1948 Feb. 21, 1948 Dec. 10, 1948 Dec. 11, 1948	H	W	46-38
Dec. 11, 1948	H	W	63-45
Jan. 13, 1950	Α	L L	65-71 48-59
Jan. 14, 1950 Feb. 28, 1950	A	Ĺ	56-68
Dec. 16, 1950	A	W	86-55
Jan. 13, 1951 Jan. 16, 1952	H	W	44-41 51-54
Jan. 13, 1952 Jan. 13, 1953 Feb. 13, 1953 Jan. 13, 1954	H	W	72-53
Jan. 13, 1953	A	W	71-69
Feb. 13, 1953	A	W	79-77
Jan. 13, 1954 Jan. 21, 1954	A	W	98-80 99-71
Jan. 7, 1955	A	W	73-69
Feb. 7, 1955	H	W	84-63
Feb. 13, 1956	H	W	92-74
Feb. 18, 1956 Feb. 5, 1957	٨	W L	85-81 63-78
Feb. 11, 1957	H	Ĺ	67-73
Feb. 24, 1966	H	W	99-54
Feb. 3, 1957 Feb. 11, 1957 Feb. 24, 1966 Feb. 18, 1967 Feb. 10, 1968 Feb. 27, 1969 Feb. 10, 1970	A	W	84-76 104-82
Feb. 10, 1968 Feb. 27, 1969	Η	W	84-79
Feb. 10, 1970	H	W	98-74
Feb. 25, 1971 Jan. 29, 1972	А	W	74-66
Jan. 29, 1972 Dec. 18, 1978	H	W	84-63 106-75
Feb. 11, 1980		W	85-77
	_	(7.0)	
	Furman H-4-1; A-2		
Jan. 3, 1957	N	_, . v	108-96
Dec. 14, 1957	A	L	89-95
Dec. 6, 1958	H	W	73-72 105-98
Feb. 13, 1960 Feb. 20, 1961	H	W	99-57
Jan. 6, 1962 Feb. 6, 1964	A	L	64-67
Feb. 6, 1964	Н	W	57-48
Dec. 30, 1983 Dec. 29, 1984		W	93-91 97-75
Dec. 4, 2000		Ë	(OT) 74-79
	Cardner We	hh/4 0\	
	Gardner We H-1-0; A-0-0	0; N-0-0	
Nov. 15, 2010		W	78-53
	George Washi	naton (3-0)	
	H-0-0; A-2-0	D; N-1-0	
Dec. 29, 1967	A	W	94-69
Jan. 25, 1979 Dec. 4, 2016	A	W	71-68 67-48
Dec. 4, ∠010	IN	vv	01-40
	Georgetow		
Dec. 20, 1969	H-3-0; A-0-0	0; N-1-0 W	98-65
Jan. 8, 1973		W	101-70
March 21, 1992 March 24, 2014	N	W	78-68
March 24, 2014	H	W	101-90
(Georgetown C		
	H-1-0; A-0-0		91 67
Nov. 24, 2003	П	VV	81-67
	Georgia (
	H-9-3; A-6-5	o; N-4-4	

40	
Jan. 17, 1948A	L 46-65
Feb. 12, 1948 H Dec. 27, 1951 N Dec. 28, 1954 N	L 42-44 L 50-79
Dec. 28, 1954 N Jan. 15, 1955 H	W 97-87
Feb. 14, 1955A	W 90-81 W 88-79
Jan. 13, 1956A March 5, 1956H	W 79-76 W 80-75
Jan. 1, 1957 H	L 68-72
Jan. 21, 1957A Jan. 2, 1958N	W 86-63 W 92-80
March 3, 1958 H Dec. 20, 1958 N	W 85-77 L 72-83
Jan. 18. 1959	L 91-94
Dec. 30, 1959 N Feb. 29, 1960 H Dec. 28, 1960 N	L 66-69 W 95-82
Dec. 28, 1960 N	L 56-62
Feb. 16, 1961A Feb. 15, 1962A	W 77-68 W 71-62
March 2, 1962 H	W 101-69 W 77-69
Dec. 27, 1962 N Jan. 14, 1963 H	W 88-54
Jan. 17, 1963A Jan. 18, 1964H	L 76-90 W 64-63
March 3, 1964A	L 70-85 W 64-55
Jan. 7, 1965A March 6, 1965H	W 64-55 W 85-83
Jan. 3, 1966A	L 57-63 W 87-69
March 5, 1966 H Dec. 20, 1980 N	W 64-62
Dec. 1, 1981 H	L 67-70
H-7-2; A	outhern (15-4) n-3-2; N-5-0
Jan. 15, 1948H Feb. 20, 1948A	L 56-60 L 47-65
March 3, 1951N Jan. 19, 1952H	W 69-67
Dec. 6, 1952A	L 75-93 W 68-63
Dec. 11, 1953 H Feb. 17, 1954 A	W 68-58 W 89-85
Dec. 6, 1954 H March 1, 1955 H	W 75-67
March 1, 1955 H Jan. 14, 1956A	W 91-83 L 81-90
Dec. 29, 1962 N Feb. 11, 1971A	W 79-60
Dec. 1, 1972 H	W 109-97
Jan. 14, 1974N Feb. 9, 1975N	W 92-89 W 101-77
Feb. 22, 1975 H	W 104-71
Jan. 5, 1979N Dec. 20, 1998H	W 96-83 W 80-43
Dec. 20, 1998 H Nov. 12, 2007 H	W 92-67
H-4-0; A	State (7-0) -3-0; N-0-0
Feb. 13, 1975 H Jan. 31, 1976A	W 81-72 W 66-58
Feb. 21, 1976 H	W 92-70
Dec. 7, 2006A Nov. 20, 2007H	W 87-55 W 78-48
Dec. 13, 2009A Dec. 15, 2009H	W 62-57 W 62-55
H-20-11; A Jan. 19, 1963A	Tech (39-29) 1-16-17; N-3-1 L 55-70
Feb. 15, 1964A	L 73-77
Jan. 20, 1965H Feb. 15, 1965A	W 72-65 L 76-77
Jan. 31, 1966 H	W 71-66
Feb. 14, 1966A Jan. 28, 1967H	L 88-95 L 68-75
Feb. 25, 1967A	L 84-102 W 73-57
Jan. 20, 1968	W 72-67
Feb. 18, 1969 H Feb. 22, 1969A	L 76-84 W 98-80
Jan. 24, 1970A	W 89-83
Feb. 21, 1970 H Jan. 23, 1971 H	W 97-80 L 67-85
Feb. 8, 1971A Jan. 22, 1972A	W 81-76 W 71-69
Feb. 19, 1972 H	W 108-50
March 3, 1977N Feb. 21, 1978H	L 67-72 W 78-72
Feb. 21, 1978 H Feb. 25, 1978 A	W 85-82 W 71-69
March 2, 1978 N Jan. 23, 1979 H	W 79-73
Feb. 10, 1979A Jan. 23, 1992A	L 73-75 W 83-79
Feb. 15, 1992 H	W 80-67
Jan. 31, 1993 H March 4, 1993A	W 96-77 W 83-82
Jan. 29, 1994A	W 74-73
March 2, 1994 H Jan. 29, 1995 H	W 71-68 L 67-80
March 2 1005 A	L 67-69 L 58-79
Jan. 27, 1996	L 68-83
Jan. 15, 1997A Feb. 9, 1997H	L 58-71 W 64-62
Jan. 18, 1998A	W 70-67

Feb. 18, 1998H	L	59-72
Jan. 9, 1999A	W	75-56
Feb. 11, 1999H	L	(2 OT) 108-1
Jan. 19, 2000A Feb. 21, 2000H	L W	62-65 64-54
March 9 2000 N	W	63-62
Jan. 27, 2001A	L	68-77
Feb. 28, 2001 H	W	69-59
Jan. 30, 2002A	Ļ	46-77
March 2, 2002 H	Ļ	78-86
Jan. 14, 2003A Feb. 15, 2003H	L W	74-81 71-64
Feb. 3, 2004H	W	81-65
March 6, 2004A	Ë	60-63
Feb. 2, 2005A	L	61-64
Feb. 20, 2005 H	L	75-76
Feb. 9, 2006 H	W	81-80
Jan. 13, 2007A Feb. 13, 2007H	L	80-88
Dec. 30, 2007A	L W	57-63 66-64
Feb. 5, 2009H	W	62-58
March 13, 2009N	W	64-63
Dec. 20, 2009A	W	(OT) 66-59
Jan. 14, 2010 H	W	68-66
Feb. 10, 2011A	W	72-63
Feb. 1, 2012 H	W	68-54 56-54
Feb. 5, 2013A March 2, 2014	W	81-71
Feb. 14, 2015A	W	57-53
Feb. 17, 2016 H	Ĺ	80-86
Feb. 17, 2016 H Jan. 25, 2017 A	L	56-78
Gonzaga (0-		
H-0-0; A-0-0; N March 19, 2010N	√-0-1 L	60-67
		00-07
Hardin-Simmon H-1-0; A-0-0; N		
Jan. 21, 1987H	W	93-79
Hartford (1	0)	
Hartford (1- H-1-0; A-0-0; N		
Dec. 5, 2010 H	W	60-38
Harvard (0-	1)	
H-0-0; A-0-0; N	1-0-1 L	44.46
Nov. 25, 2012N	L	41-46
Hawaii (2-2	2)	
H-1-0; A-1-2; N	Ý-0-0	
Jan. 23, 1969 H	W	92-60
Dec. 18, 1971A	Ļ	(forfeit) 10-3
Dec. 22, 1971A Dec. 22, 2010A	L	76-80
Dec. 22, 2010A	W	70-62
High Point (1	1-0)	
H-1-0; A-0-0; N Dec. 18, 2006 H	1-0-0	81-64
DCC. 10, 200011	**	0104
Hofstra (3- H-3-0; A-0-0; N		
Jan. 26, 1968H	W	109-71
Nov. 30, 1973H	W	92-63
Jan. 18, 1975 H	W	107-71
Nov. 20, 2015 N	L	77-82
Houston (2-	-3)	
H-2-0; A-0-3; N	1-Ó-O	
Feb. 5, 1962A	L	76-84
Jan. 26, 1963H	W	76-69
Jan. 15, 1972H	W	86-79
Feb. 4, 1972A Jan. 5, 1974A	L L	86-94 74-79
		14-10
Howard (1- H-1-0; A-0-0; N		
H-1-0; A-0-0; N Nov. 26, 1995H	₩ W	97-81
20, 1000II	vV	<i>31</i> -01
Idaho (1-0)	
H-1-0; A-0-0; N	1-0-0	
Nov. 24, 1998H	W	70-57
III	١١	
Illinois (1-0 H-0-0; A-0-0; N		
Nov. 25, 2016N	W	72-61
Illinois State (H-3-0; A-0-1; N	(3-1)	
	₩ W	72-70
Dec. 3, 1974 H Feb. 2, 1976A	L	80-82
Feb. 12, 1976 H Nov. 13, 2006 H	W	109-81
,	W	73-59
Nov. 13, 2006 H		
	4)	
Indiana (0- - H-0-0; N-0-1; N		
Indiana (0 H-0-0; N-0-1; N Dec. 8, 1975A	N-0-3 L	59-83
Indiana (0 H-0-0; N-0-1; N Dec. 8, 1975A March 16, 1991N	N-0-3 L L	60-82
Indiana (0- H-0-0; N-0-1; N Dec. 8, 1975	V-0-3 L L L	60-82 74-85
Indiana (0 H-0-0; N-0-1; N Dec. 8, 1975A March 16, 1991N	N-0-3 L L	60-82 74-85
Indiana (0 H-0-0; N-0-1; N Dec. 8, 1975	V-0-3 L L L	60-82 74-85
Indiana (0- H-0-0; N-0-1; N Dec. 8, 1975A March 16, 1991N March 26, 1992N Nov. 25, 1992N	V-0-3 L L L L	60-82
Indiana (0 H-0-0; N-0-1; N Dec. 8, 1975	V-0-3 L L L L	60-82 74-85
Indiana (0- H-0-0; N-0-1; N March 16, 1991	N-0-3 L L L L (0-1) N-0-1	60-82 74-85 (OT) 78-8



SERIES RECORDS – GAME-BY-GAME

lona (2-0)					
H-1-0; A-0-0; Nov. 26, 2009N	W	54-49			
Nov. 15, 2016H	W	99-78			
lowa (1-2) H-1-0; A-0-1; N					
March 18, 1988N	L	98-102			
Dec. 2, 2002H Dec. 2, 2015A	W L	80-67 (OT) 75-78			
Iowa State (1_1)				
H-1-1; A-0-0; N	V-0-0	400.00			
Nov. 20, 1992 H March 23, 2004 H	W L	109-86 59-62			
Jacksonville (4	18-19)				
H-23-13; A-23-5	; N-2-0	22.22			
Dec. 29, 1959 H Feb. 22, 1964A	W	86-69 101-77			
Feb. 10, 1965A	W L	97-74 86-90			
Jan. 24, 1966 H Feb. 10, 1966A	W	78-49			
Jan. 23, 1967A Feb. 8, 1967H	W	81-70 68-67			
Jan. 16, 1968A	W	92-79			
Feb. 16, 1968H Dec. 7, 1968H	W	106-65 93-88			
Jan. 4, 1969H	L W	68-76 93-89			
Feb. 1, 1969A Jan. 27, 1970A	W	89-83			
Feb. 18, 1970 H Dec. 8, 1970 H	L L	81-85 108-114			
Dec. 8, 1970 H Jan. 27, 1971 H Feb. 15, 1971 A	L	65-83 79-90			
Dec. 7, 1971 H	L W	90-83			
Jan. 26, 1972A Feb. 23, 1972H	L W	82-84 70-61			
Jan. 20, 1973 H	L	66-70			
Feb. 14, 1973A Jan. 24, 1974A	W	83-74 78-74			
Feb. 13, 1974H Feb. 6, 1975A	L W	89-113 63-55			
Feb. 19. 1975 H	L	71-76			
Jan. 10, 1976 H Feb. 18, 1976A	W	77-57 74-65			
Jan. 26, 1977H Feb. 23, 1977A	L	70-77			
Jan. 3, 19/9A	L L	64-70 68-71			
Feb. 3, 1979 H Dec. 2, 1979 H	W L	84-81 76-77			
Feb. 16, 1980A	W	64-55			
Dec. 6, 1980A Jan. 20, 1981 H	W	59-57 59-50			
Dec. 4, 1981 N Dec. 9, 1981A	W L	94-93 80-83			
Jan. 27, 1982H Dec. 11, 1982N	L	79-80			
Dec. 11, 1982 N Jan. 4, 1983 H	W	81-66 61-60			
Feb. 12, 1983A Dec. 8, 1983A	W	83-74			
Feb. 13, 1984H	L	76-63 47-56			
Dec. 5, 1984 H Feb. 13, 1985A	W	61-60 88-72			
Jan. 4, 1986A	L	62-69			
Jan. 3, 1987H Jan. 6, 1988A	L W	78-90 87-63			
Jan. 11, 1989H Jan. 8, 1990H	W	85-70 104-99			
Feb. 16, 1991A Nov. 26, 1991H	W	99-79			
Nov. 26, 1991H Feb. 2, 1993A	W	100-91 92-77			
Feb. 2, 1993A Dec. 2, 1995 H Dec. 14, 1996A	W	87-80 108-84			
Dec. 6, 1997H	W	77-44			
Dec. 17, 1998A Nov. 27, 1999H	W	72-53 83-59			
Dec. 17, 2000 H	W	75-61			
Dec. 21, 2004 H Nov. 19, 2005A	W	101-57 78-48			
Nov. 15, 2008A Nov. 16, 2009H	W	59-57 87-61			
Nov. 11, 2011H	W	79-67			
Nov. 8, 2013 H Nov. 17, 2016 H	W	89-61 98-79			
Jacksonville State	(Ala) (2 ())			
H-3-0; A-0-0; N	V-0-0				
Dec. 16, 1953 H Dec. 4, 1954 H	W	72-61 103-76			
Dec. 8, 2013 H	W	77-53			
James Madisor		llama)			
(Formerly known as Ma H-1-0; A-1-0; N	iaison Co N-0-0				
Feb. 14, 1976A Jan. 12, 1977 H	W	85-65 69-66			
		00 00			
Kansas (0- H-0-0; A-0-1; N					
Dec. 9, 1966A Nov. 28, 1997N	L	48-62 58-73			
1404. 40, 1001IV	L	JU-1 J			

BY-GAME			
or GAME	Kansas Stat	te (0-2)	
Dec. 10, 1966	H-0-0; A-0-1	; N-0-1 L	58-81
Nov. 24, 1989	N	Ĺ	70-71
	Kent State H-0-1; A-1-0	(1-2)	
Jan. 13, 1969	H	L	67-76
Feb. 5, 1970 Nov. 27, 2004	N	W L	80-79 59-69
	Kentucky	(2-6)	
Dec. 1, 1958	H-0-0; A-1-5	; N-1-1 L	68-91
Dec. 3, 1960 Dec. 12, 1962	A	W	63-58 54-83
March 18, 1972	N	W	73-54
Feb. 7, 1977 March 11, 1978	A	L	57-97 76-85
March 9, 1980 March 27, 1993		L L	78-97 81-106
	La Salle (3-1)	
Feb. 23, 1989	H-2-0; A-1-1	; N-0-0 L	100-101
Dec. 9, 1990 Jan. 5, 2008	H	W	83-74 81-76
Nov. 18, 2008		W	65-61
	Lafayette		
Jan. 2, 1994	H-1-0; A-0-0 H	; N-0-0 W	105-87
	Lamar Tech	n (1-0)	
Dec. 1, 1965	H-1-0; A-0-0		73-68
Dec. 1, 1905			75-00
	Lambuth H-0-0; A-0-1	; N-0-1	
Dec. 28, 1948 Feb. 28, 1949		L L	50-56 49-63
	Lipscomb	(1-1)	
Feb. 10, 1950	H-1-0; A-0-1	; N-0-0 W	57-53
Jan. 5, 1951	A	L	73-88
	ouisiana Lafa		ouiciana)
	H-2-0; A-2-0	; N-0-0	
Jan. 24, 1976 March 4, 1976	A	W	110-70 68-65
Nov. 22, 1997 Dec. 29, 1997	A	W	96-70 80-71
	Louisiana Mor	roe (2-0)	
Dec. 2, 2005	H-2-0; A-0-0		85-62
Dec. 17, 2012		W	63-48
	Louisiana Sta H-1-0; A-0-2		
Dec. 18, 1957 Dec. 27, 1958	A	L	65-67
Dec. 27, 1958 Dec. 1, 1959	A	W L	82-67 78-89
Dec. 1, 1959 Dec. 16, 1967 Dec. 30, 2004	N	W L	130-100 50-67
	Louisiana Te	ch (1-1)	
March 19, 2013	H-1-1; A-0-0		66-71
March 26, 2014		W	78-75
	Louisville (H-7-11; A-2-1	10-32)	
Dec. 16, 1968	Δ	L	78-79
Dec. 22, 1969 Dec. 15, 1973	A	W L	79-69 78-90
Dec. 15, 1973 Dec. 14, 1974 Dec. 27, 1974	 A	L L	75-84 61-79
Jan. 3, 1977 Jan. 22, 1978	A A	L W	75-78 70-60
Feb. 17, 1978 March 4, 1978	H	W	81-70 93-94
Jan. 20, 1979	H	L	65-67
Feb. 1, 1979 Jan. 27, 1980	A	L	71-84 73-79
Feb. 24, 1980 March 1, 1980	A	L L	75-83 72-81
March 1, 1980 Jan. 17, 1981 Feb. 7, 1981 Jan. 4, 1982	A H	L L	78-98 73-82
Jan. 4, 1982 Jan. 30, 1982	А Н	L W	57-79 71-65
March 6, 1982	N	L	73-97
Jan. 8, 1983 Feb. 7, 1983	A	L L	69-96 63-89
Jan. 25, 1984 Feb. 6, 1984	H	L W	71-95 75-60
Jan. 12, 1985 Feb. 20, 1985	Λ.	L L	62-63 72-83
Jan. 15, 1986 Feb. 19, 1986	Н Д	L L	64-85 67-89
len 7 1007			64.72

Feb. 18, 1987A	L	71-87
Jan. 9, 1988H	W	83-76
Feb. 17, 1988A Feb. 6, 1989A	L W	62-82 81-78
Feb. 16, 1989 H	Ĺ	(OT) 77-78
March 12, 1989N	Ļ	80-87
Jan. 14, 1990 H Feb. 6, 1990A	L L	66-73 50-69
Jan. 12, 1991H	W	77-66
Fah 0 1001 Δ	L	72-88
March 9, 1991	W	76-69
.lan 20 2016 A	L L	59-81 65-84
Jan. 21, 2017H	W	73-68
Loyola-Mary	rland (1.0)	
H-1-0; A-0-		
Nov. 17, 1997 H	W	89-72
Loyola-Maryn	nount (2-0)	
H-1-0; A-1- Dec. 18, 2010A	0; N-0-0 W	74-63
Dec. 18, 2011H	W	77-61
Loyola of New C H-7-4; A-1-)rleans (8-13) .g. N.n.n	
Feb. 9, 1951H	L	65-75
Jan. 5, 1952A	L	52-74
Jan. 6, 1953H	L	66-72
Feb. 21, 1953A Jan. 7, 1954 H	L L	77-85 76-80
Feb. 13, 1954A	Ĺ	72-88
Feb. 19, 1955A Feb. 22, 1955 H	L	95-101
Feb. 22, 1955 H Jan. 16, 1956 H	W	87-84 85-75
March 3. 1956A	L	72-75
March 3, 1956A Feb. 20, 1957 H March 2, 1957A	W	79-72
March 2, 1957A	L	56-82
Dec. 17, 1957A Jan. 6, 1958 H	L L	56-82 67-79
Feb. 7. 1959 H	W	61-60
Feb. 7, 1959 H Dec. 2, 1959A	Ĺ	64-71
Feb. 22, 1960 H	W	69-50
Jan. 9, 1961H	W	73-55 72-68
Feb. 28, 1961A Jan. 10, 1966 H	W	73-53
Feb. 7, 1966A	L	62-63
Maine	(3-0)	
H-3-0; A-0-		
Nov. 21, 2003 H	W	69-49
Dec. 8, 2007 H	W	95-55
Dec. 9, 2012 H	VV	91-59
Manhatta		
H-2-0; A-0-		05.04
Dec. 27, 1963 N	W	85-81 98-68
Jan. 11, 1971H Nov. 15, 2014H	W	81-66
Dec. 17, 2016 N	W	83-67
Marist	(1-0)	
H-1-0; A-0-		
Dec. 28, 1996 H	W	76-48
Marquett		
H-0-0; A-0-	2; N-2-0 L	58-78
Dec. 15, 1967A Jan. 19, 1980A	i	64-74
March 1, 1981 N	W	81-78
Nov. 29, 2009 N	W	57-56
Marshal	I (1-3)	
H-1-2; A-0-		
Feb. 1, 1958A Jan. 25, 1967 H	L L	68-109 71-77
Feb. 26, 1973 H	Ĺ	59-71
Dec. 7, 1974 H	W	90-63
Maryland	(15-30)	
H-10-10; A-4	-16; N-1-4	
Jan. 18, 1992A	W	91-83
Feb. 5, 1992 H	L W	85-93 105-85
Jan. 13, 1993 H Feb. 13, 1993A	W	87-84
Jan. 11, 1994A	L	74-80
Feb. 12, 1994 H	L L	66-69
Jan. 10, 1995 H Feb. 11, 1995A	L	57-70 65-80
March 10, 1995 N	L	64-71
Feb. 10, 1996 H	W	100-78
March 4, 1996A Jan. 29, 1997H	L W	78-88 74-70
Eab 12 1007 A	L	57-73
Jan. 7, 1998A	L	74-81
Feb. 7, 1998 H	L	62-68 87-107
Jan. 7, 1998	L L	87-107 75-84
March 5, 1999N	L	69-93
Jan. 29, 2000 H	Ļ	63-82
March 1, 2000A March 10, 2000N	L L	70-85 61-82
Jan. 14, 2001H	Ĺ	55-76

Feb. 14, 2001A	W 74-71
Jan. 26, 2002A	L 63-84
Feb. 27, 2002 H March 8, 2002 N	L 63-96 L 59-85
Jan. 11. 2003A	L 62-89
Feb. 12, 2003 H	L 72-74
Dec. 28, 2003 H	W 79-75
Feb. 8, 2004A	L 62-73
Dec. 19, 2004A Feb. 22, 2006H	L (OT) 88-90 W 71-60
Jan. 30, 2007H	W 96-79
Feb. 21, 2007A	L 55-73
Feb. 16, 2008A	L 72-82
Jan. 17, 2009 H	W (OT) 73-70
Jan. 10, 2010A Feb. 4, 2010H	L 68-77 L 65-71
Feb. 23, 2011A	L 62-78
Jan. 17, 2012 H Jan. 9, 2013A	W 84-70
	W 65-62
Jan. 30, 2013H	W 73-71
Jan. 12, 2014 H Feb. 8, 2014A	W 85-61 L 71-83
March 13, 2014N	W 67-65
	ore County (2-0)
H-2-0; A-1 Dec. 28, 1992 H	0-0; N-0-0 W 109-80
Dec. 28, 1995H	W 80-56
	01 (1.0)
Maryland-East H-1-0; A-	ern Shore (1-0)
Dec. 30, 1995 H	W 79-66
	setts (4-4)
H-2-0; A-1 Dec. 2, 1992 H	0-2; N-2-2 W 67-64
Feb. 3, 1994A	L 58-62
Dec. 18, 1999N	L 60-69
Feb. 15, 2005A	L 68-78
Feb. 12, 2006 H	W 73-63
Nov. 24, 2011N Dec. 21, 2013N	W 73-53 W 60-55
Nov. 23, 2014 N	L 69-75
	State (1-0) 0-0; N-0-0
Nov. 12, 2006 H	U-U; N-U-U W 85-65
	known as Memphis State) 6-20; N-0-4
Feb. 2, 1953A	L 73-87
Jan. 13, 1958A	L 56-59
Feb. 18, 1958 H	L 51-68
Feb. 18, 1958 H Jan. 13, 1959 H	L 51-68 L 72-75
Feb. 18, 1958 H Jan. 13, 1959 H Feb. 10, 1959 A Jan. 11, 1960 A	L 51-68
Feb. 18, 1958	L 51-68 L 72-75 L 69-93 L 71-86 L 69-83
Feb. 18, 1958	L 51-68 L 72-75 L 69-93 L 71-86 L 69-83 W 91-90
Feb. 18, 1958	L 51-68 L 72-75 L 69-93 L 71-86 L 69-83 W 91-90 L 72-84
Feb. 18, 1958	L 51-68 L 72-75 L 69-93 L 71-86 L 69-83 W 91-90 L 72-84 W 74-61
Feb. 18, 1958	L 51-68 L 72-75 L 69-93 L 71-86 L 69-83 W 91-90 L 72-84 W 74-61
Feb. 18, 1958 H Jan. 13, 1959 A Jan. 11, 1959 A Jan. 11, 1960 A Jan. 11, 1960 A Jan. 16, 1964 H Feb. 10, 1964 A Jan. 16, 1965 H Feb. 1, 1965 A Jan. 15, 1965 A Jan. 15, 1966 A	L 51-68 L 72-75 L 69-93 L 71-86 L 69-83 W 91-90 L 72-84 W 74-61 W 81-70 W 67-63 L 66-81
Feb. 18, 1958	L 51-68 L 72-75 L 69-93 L 71-86 L 69-80 U 91-90 L 72-84 W 74-61 W 81-70 W 67-63 L 66-81 L 42-46
Feb. 18, 1958 H Jan. 13, 1959 H Feb. 10, 1959 A Jan. 11, 1960 A Jan. 11, 1960 A Jan. 16, 1964 H Feb. 10, 1964 A Jan. 16, 1965 H Feb. 6, 1965 A Jan. 16, 1965 A Jan. 16, 1965 A Jan. 16, 1967 A Jan. 16, 1967 A	L 51-68 L 72-75 L 69-93 L 71-86 L 69-83 W 91-90 L 72-81 W 74-61 W 81-70 W 67-63 L 66-81 L 42-66 W 55-51
Feb. 18, 1958 H Jeb. 10, 1959 A Jan. 13, 1959 A Jan. 11, 1960 A Jan. 11, 1960 A Jan. 16, 1964 H Feb. 10, 1965 A Jan. 16, 1967 A Jeb. 1, 1966 B Jeb. 1, 1967 B Jeb. 1, 1968 B Jeb. 1, 1	L 51-68 L 72-75 L 69-93 L 71-86 L 69-80 U 91-90 L 72-84 W 74-61 W 81-70 W 67-63 L 66-81 L 42-46
Feb. 18, 1958 H Jan. 13, 1959 A Jan. 13, 1959 A Jan. 11, 1960 A Jan. 11, 1960 A Jan. 16, 1964 H Feb. 10, 1964 A Jan. 16, 1965 H Feb. 6, 1966 A Jan. 16, 1965 H Feb. 6, 1966 A Jan. 16, 1967 A Jan. 16, 1967 A Jan. 16, 1967 B Dec. 9, 1974 H Dec. 18, 1973 H Dec. 18, 1976 H	L 51-68 L 72-75 L 69-93 L 71-86 L 69-83 W 91-90 L 72-84 W 74-61 W 81-70 W 67-63 L 66-81 L 42-46 W 55-51 W 88-80
Feb. 18, 1958 H Jan. 13, 1959 H Feb. 10, 1959 A Jan. 11, 1960 A Jan. 11, 1960 A Jan. 16, 1964 H Feb. 10, 1964 A Jan. 16, 1965 H Feb. 6, 1965 A Jan. 16, 1966 A Jan. 16, 1967 B Jan. 17, 1976 B Jan. 17, 1976 B Jan. 17, 1976 B Jan. 17, 1977 A	L 51-68 L 72-68 L 69-93 L 71-86 L 69-83 W 91-90 L 72-84 W 74-61 W 81-70 W 67-63 L 66-81 L 42-46 W 55-51 W 88-80 L 69-70 W 100-70 L 75-81
Feb. 18, 1958 H Jan. 13, 1959 H Feb. 10, 1959 A Jan. 11, 1960 A Jan. 16, 1964 H Feb. 10, 1965 A Jan. 16, 1964 A Jan. 16, 1965 H Feb. 6, 1965 A Jan. 16, 1965 A Jan. 16, 1965 H Feb. 6, 1965 A Jan. 16, 1967 A Jan. 16, 1967 H Dec. 18, 1973 H Dec. 18, 1973 H Dec. 18, 1973 H Jan. 17, 1976 H Jan. 17, 1976 H Jan. 15, 1977 A	L 51-68 L 72-75 L 69-93 L 71-86 L 69-83 W 91-90 L 72-81 W 74-61 W 81-70 W 67-63 L 66-81 L 69-70 W 88-80 L 69-70 U 100-79 L 75-81 W 95-89
Feb. 18, 1958	L 51-68 L 72-75 L 69-93 L 71-86 L 69-83 W 91-90 L 72-84 W 74-61 W 81-70 W 67-63 L 66-81 L 42-46 W 58-80 L 69-70 W 100-79 L 75-81 W 98-82 W 98-82
Feb. 18, 1958	L 51-68 L 72-75 L 69-93 L 71-86 L 69-83 W 91-90 L 72-81 W 74-61 W 81-70 W 67-63 L 66-81 L 69-70 W 88-80 L 69-70 U 100-79 L 75-81 W 95-89
Feb. 18, 1958	L 51-68 L 72-75 L 69-93 L 71-86 L 69-83 W 91-90 L 73-84 W 74-61 W 81-70 W 67-63 L 66-81 L 42-46 W 55-51 W 88-80 L 69-70 W 100-79 L 75-81 W 95-89 W 93-82
Feb. 18, 1958 H Jan. 13, 1959 H Feb. 10, 1959 A Jan. 11, 1960 A Jan. 11, 1960 A Jan. 16, 1964 H Feb. 10, 1964 A Jan. 16, 1965 H Feb. 6, 1965 A Jan. 16, 1965 A Jan. 16, 1965 H Feb. 5, 1966 A Jan. 16, 1967 A Jan. 16, 1967 A Jan. 16, 1967 B Jan. 17, 1976 H Jec. 18, 1973 H Jec. 9, 1974 A Jan. 16, 1976 H Jan. 15, 1977 A Feb. 6, 1978 A Feb. 11, 1978 A Feb. 11, 1978 A Feb. 11, 1978 A Feb. 12, 1979 H March 2, 1979 A Jan. 18, 1979 A	L 51-68 L 72-75 L 69-93 L 71-86 L 69-83 W 91-90 L 72-81 W 74-61 W 81-70 W 67-63 L 66-81 L 42-46 W 55-51 W 88-80 L 69-70 W 100-79 L 75-81 W 95-89 W 99-82 W 90-87 W 33-86 W 90-87 W 33-86
Feb. 18, 1958	L 51-68 L 72-75 L 69-93 L 71-86 L 69-83 W 91-90 L 72-84 W 74-61 W 81-70 W 67-63 L 66-81 L 42-46 W 55-51 W 88-80 L 69-70 W 100-79 L 75-81 W 99-87 W 55-54
Feb. 18, 1958 H Jan. 13, 1959 H Feb. 10, 1959 A Jan. 11, 1960 A Jan. 11, 1960 A Jan. 16, 1964 H Feb. 6, 1966 A Jan. 16, 1965 H Feb. 10, 1966 H Feb. 7, 1966 H Feb. 7, 1966 H Feb. 8, 1966 H Feb. 8, 1967 A Feb. 10, 1967 H Feb. 6, 1977 A Feb. 6, 1978 A Jan. 15, 1978 H Feb. 11, 1978 H Feb. 11, 1978 A Feb. 11, 1978 A Feb. 11, 1978 A Feb. 11, 1978 A Feb. 11, 1979 A Jan. 16, 1979 A Jan. 10, 1980 A Jan. 13, 1979 A Jan. 10, 1980 A Jan. 10, 1980 A Jan. 10, 1980 A Jan. 13, 1979 A Jan. 10, 1980 A Jan. 13, 1979 A Jan. 10, 1980 A Jan. 10, 1980 B Jan. 13, 1981 B Jan. 13, 1981 B	L 51-68 L 72-75 L 69-93 L 71-86 L 69-83 W 91-90 L 73-84 W 74-61 W 81-70 W 67-63 L 66-81 L 42-46 W 55-51 W 88-80 L 69-70 W 100-79 L 75-81 W 95-89 W 99-82 W 99-87 W 90-87 W 90-87 W 74-69 W 55-54 W 84-66
Feb. 18, 1958 H Jan. 13, 1959 H Feb. 10, 1959 A Jan. 11, 1960 A Jan. 11, 1960 A Jan. 11, 1960 A Jan. 16, 1964 H Feb. 10, 1964 A Jan. 16, 1965 H Feb. 19, 1966 A Jan. 16, 1965 H Feb. 5, 1966 A Jan. 16, 1967 A Jan. 16, 1967 A Jan. 16, 1967 A Jan. 16, 1967 B Jan. 17, 1976 H Jan. 18, 1977 A Feb. 1, 1977 A Feb. 1, 1978 A Feb. 11, 1978 H Jan. 18, 1979 A Feb. 11, 1978 A Jan. 18, 1979 A Feb. 11, 1978 A Jan. 18, 1979 A Feb. 11, 1978 A Jan. 10, 1980 A Feb. 1979 A Jan. 10, 1980 A Jan. 10, 1980 A	L 51-68 L 72-75 L 69-93 L 71-86 L 69-83 W 91-90 L 72-84 W 74-61 W 81-70 W 67-63 L 66-81 L 42-46 W 55-51 W 88-80 L 69-70 W 100-79 L 75-81 W 99-87 W 55-54
Feb. 18, 1958	L 51-68 L 72-75 L 69-93 L 71-86 L 69-83 W 91-90 L 72-81 W 81-70 W 67-63 L 66-81 L 42-46 W 55-51 W 88-80 L 69-70 W 100-79 L 75-81 W 99-82 W 99-82 W 99-87 W 33-34 W 74-69 W 55-54 W 84-66 W 55-54 W 88-80 U 69-70 U 75-89 W 99-87 W 90-87 W 35-34 W 90-87 W 35-34 W 94-66 W 90-88 L 63-60 W 62-60
Feb. 18, 1958	L 51-68 L 72-55 L 69-93 L 71-86 L 69-83 W 91-90 L 72-84 W 74-61 W 81-70 W 67-63 L 66-81 L 42-46 W 55-51 W 88-80 L 69-79 L 75-81 W 93-86 W 93-86 W 93-86 W 93-86 W 90-87 W 93-86 W 90-87 W 93-86 W 90-87 W 94-66 W 95-54 W 94-66 W 96-68 U 96-69 W 96-6
Feb. 18, 1958 H Jan. 13, 1959 H Feb. 10, 1959 H Feb. 10, 1959 A Jan. 11, 1960 A Jan. 11, 1960 A Jan. 16, 1964 H Feb. 6, 1966 A Jan. 16, 1965 H Feb. 10, 1966 H Feb. 6, 1966 H Feb. 7, 1966 H Feb. 7, 1966 H Feb. 8, 1967 A Jan. 16, 1977 A Feb. 4, 1967 H Jan. 16, 1978 A Feb. 11, 1978 H Jan. 17, 1976 H Jan. 18, 1977 A Feb. 6, 1978 A Feb. 11, 1978 H Jan. 15, 1979 A Jan. 16, 1979 A Jan. 10, 1980 A Jan. 19, 1982 A Jan. 1988 H J Jan. 19, 1982 A Jan. 1988 H J Feb. 26, 1983 H	L 51-68 L 72-75 L 69-93 L 71-86 L 69-83 W 91-90 L 74-81 W 81-70 W 67-63 L 66-81 L 42-46 W 55-51 W 88-80 L 69-70 W 100-79 L 75-81 W 95-89 W 99-82 W 99-87 W 93-86 W 90-87 W 35-54 W 94-69 W 55-54 W 84-66 W 55-54 W 94-69 W 74-69 W 55-54 W 84-66 W 56-60 W 74-72 L 63-90 W 62-60 W 74-72 L 63-90 U 62-60 W 74-72 L 63-90 U 62-60 W 74-72 L 67-94
Feb. 18, 1958 H Jan. 13, 1959 H Feb. 10, 1959 A Jan. 11, 1960 A Jan. 11, 1960 A Jan. 11, 1960 A Jan. 16, 1964 H Feb. 10, 1964 A Jan. 16, 1965 H Feb. 19, 1966 A Jan. 16, 1965 A Jan. 16, 1965 H Feb. 5, 1966 A Jan. 16, 1967 A Jan. 16, 1967 H Feb. 6, 1967 H Dec. 18, 1973 H Dec. 18, 1973 H Dec. 18, 1973 H Dec. 19, 1974 A Jan. 17, 1976 H Jan. 15, 1977 A Feb. 1, 1978 A Feb. 11, 1978 A Feb. 11, 1978 H Jan. 18, 1979 A Feb. 25, 1979 H March 2, 1979 A Jan. 10, 1980 A Feb. 7, 1980 A Jan. 19, 1982 H Feb. 26, 1981 A Jan. 19, 1982 H Feb. 26, 1983 H March 3, 1983 N	L 51-68 L 72-75 L 69-93 L 71-86 L 69-83 W 91-90 L 72-84 W 74-61 W 81-70 W 67-63 L 66-81 L 42-46 W 55-51 W 88-80 L 69-70 W 100-79 L 75-81 W 95-89 W 99-87 W 99-87 W 90-87 W 90-87 W 90-87 W 90-87 W 90-78 L 63-90 W 62-60 W 62-60 W 74-72 L 63-90 W 62-60 W 74-72 L 63-90
Feb. 18, 1958	L 51-68 L 72-68 L 69-93 L 71-86 L 69-83 W 91-90 L 72-84 W 74-61 W 81-70 W 67-681 L 42-46 W 55-54 W 88-80 L 69-70 W 100-79 L 75-81 W 99-82 W 93-86 W 93-86 W 93-86 W 90-87 W 74-69 W 74-69 W 74-69 W 74-69 W 74-69 W 74-72 L 67-94 L 67-94 L 67-94 L 67-94 L 67-94 L 74-82 U 74-62 U 74-72 U 74-72 U 74-72 U 74-72 U 74-72 U 74-72 U 67-94 U 74-72 U 74
Feb. 18, 1958 H Jan. 13, 1959 H Feb. 10, 1959 A Jan. 11, 1960 A Jan. 11, 1960 A Jan. 11, 1960 A Jan. 16, 1964 H Feb. 10, 1964 A Jan. 16, 1965 H Feb. 19, 1966 A Jan. 16, 1965 A Jan. 16, 1965 H Feb. 5, 1966 A Jan. 16, 1967 A Jan. 16, 1967 H Feb. 6, 1967 H Dec. 18, 1973 H Dec. 18, 1973 H Dec. 18, 1973 H Dec. 19, 1974 A Jan. 17, 1976 H Jan. 15, 1977 A Feb. 1, 1978 A Feb. 11, 1978 A Feb. 11, 1978 H Jan. 18, 1979 A Feb. 25, 1979 H March 2, 1979 A Jan. 10, 1980 A Feb. 7, 1980 A Jan. 19, 1982 H Feb. 26, 1981 A Jan. 19, 1982 H Feb. 26, 1983 H March 3, 1983 N	L 51-68 L 72-68 L 69-93 L 71-86 L 69-83 W 91-90 L 72-84 W 74-61 W 81-70 W 67-63 L 66-81 L 42-46 W 55-51 W 88-80 L 69-70 W 100-79 L 75-81 W 93-86 W 93-86 W 93-86 W 93-86 W 93-86 W 93-86 W 94-69 W 74-69 W 84-66 W 84-66 W 85-54 W 74-69 W 74-69 W 74-72 L 67-94 L 67-94 L 67-94 L 67-94 L 67-94 L 74-94 L 69-73
Feb. 18, 1958 H Jan. 13, 1959 H Feb. 10, 1959 A Jan. 11, 1960 A Jan. 11, 1960 A Jan. 16, 1964 H Feb. 10, 1965 H Feb. 10, 1965 H Feb. 10, 1965 H Feb. 10, 1965 H Feb. 10, 1966 H Feb. 10, 1966 H Feb. 5, 1966 A Jan. 16, 1966 H Feb. 5, 1967 A Feb. 4, 1967 H Jan. 16, 1977 A Feb. 6, 1978 A Feb. 11, 1978 H Jan. 15, 1977 A Jan. 10, 1979 A Jan. 10, 1980 A Feb. 7, 1980 H Jan. 10, 1980 A Feb. 13, 1981 H Feb. 28, 1981 A Jan. 19, 1982 A Feb. 13, 1982 H Feb. 26, 1983 A March 11, 1983 A Feb. 11, 1984 H Feb. 15, 1984 H Feb. 15, 1984 A Jan. 19, 1982 A	L 51-68 L 72-75 L 69-93 L 71-86 L 69-83 W 91-90 L 74-81 W 81-70 W 67-63 L 66-81 L 42-46 W 55-51 W 88-80 L 69-70 W 100-79 L 75-81 W 95-89 W 99-82 W 99-87 W 90-87 W 35-34 W 74-69 W 55-54 W 94-66 W 55-54 W 74-69 W 74-72 L 63-90 U 62-60 W 74-72 L 63-90 U 62-60 U 74-75 L 63-90 U 62-60 U 74-75 L 69-75 L 69-75 L 69-75 L 69-75 L 69-75 L 69-75 L 69-75 L 69-75 L 69-75 L 69-74
Feb. 18, 1958 H Jan. 13, 1959 H Feb. 10, 1959 H Feb. 10, 1959 A Jan. 11, 1960 A Jan. 11, 1960 A Jan. 16, 1964 H Feb. 10, 1964 H Feb. 10, 1964 A Jan. 16, 1965 H Feb. 6, 1965 A Jan. 16, 1966 H Feb. 5, 1966 A Jan. 16, 1967 A Jan. 16, 1967 H Dec. 18, 1973 H Dec. 18, 1973 H Dec. 18, 1973 H Dec. 19, 1974 A Jan. 17, 1976 H Jan. 15, 1977 A Feb. 1, 1978 A Feb. 11, 1978 A Feb. 11, 1978 H Jan. 15, 1979 A Feb. 25, 1979 H March 2, 1979 A Feb. 26, 1981 A Jan. 19, 1980 A Feb. 7, 1980 H Jan. 19, 1980 A Feb. 7, 1980 H Jan. 19, 1980 A Jan. 19, 1982 H Feb. 26, 1981 A Jan. 19, 1982 H Feb. 26, 1983 H Feb. 11, 1984 A March 19, 1984 A March 1985 A	L 51-68 L 72-75 L 69-93 L 71-86 L 69-83 W 91-90 L 72-81 W 81-70 W 67-63 L 66-81 L 42-46 W 55-51 W 88-80 L 69-70 W 100-79 L 75-81 W 99-89 W 39-82 W 39-86 W 90-87 W 35-34 W 74-69 W 55-54 W 62-60 W 74-72 L 67-94 L 69-73 L 67-75 L 63-65 L 69-70 L 69-70 L 75-81
Feb. 18, 1958 H Jan. 13, 1959 H Feb. 10, 1959 A Jan. 11, 1960 A Jan. 11, 1960 A Jan. 16, 1964 H Feb. 19, 1966 A Jan. 16, 1965 H Feb. 10, 1966 H Feb. 10, 1966 H Feb. 1966 A Jan. 16, 1966 H Feb. 5, 1966 A Jan. 16, 1967 A Feb. 1967 A Feb. 1977 A Feb. 1977 A Feb. 1978 A Jan. 17, 1976 H Jan. 18, 1977 A Feb. 1980 B Feb. 11, 1978 B Jan. 18, 1979 A Jan. 10, 1980 A Jan. 19, 1982 A Jan. 19, 1982 A Jan. 19, 1982 A Jan. 19, 1983 A Jan. 19, 1982 A Jan. 19, 1982 A Jan. 1988 A Jan. 19	L 51-68 L 72-68 L 69-93 L 71-86 L 69-83 W 91-90 L 72-84 W 74-61 W 81-70 W 66-81 L 42-46 W 55-51 W 88-80 L 69-70 U 100-79 L 75-81 W 93-86 W 93-86 W 93-86 W 93-86 W 93-86 W 90-87 U 100-79 L 75-81 U 93-86 W 93-86 W 90-87 U 100-79 L 75-81 U 93-86 U 93-86 U 90-79 L 75-81 U 93-86 U 90-79 U 100-79 L 75-81 U 93-86 U 90-87 U 100-79 L 75-81 U 90-82 U 90-87 U 100-79 L 75-81 U 90-82 U 90-87 U 100-79 L 75-81 U 90-82 U 90-87 U 100-79 L 75-81 U 90-82 U 90-87 U 90-87 U 100-79 L 75-81 U 90-82 U 90-87 U 90-
Feb. 18, 1958 H Jan. 13, 1959 H Feb. 10, 1959 A Jan. 11, 1960 A Jan. 11, 1960 A Jan. 16, 1964 H Feb. 10, 1964 A Jan. 16, 1965 H Feb. 19, 1966 A Jan. 16, 1965 H Feb. 19, 1966 H Feb. 19, 1966 H Feb. 5, 1966 H Jan. 16, 1967 A Feb. 4, 1967 H Dec. 18, 1973 H Dec. 18, 1973 H Dec. 19, 1974 A Jan. 17, 1976 H Jan. 15, 1977 A Feb. 11, 1978 A Feb. 11, 1978 H Jan. 15, 1979 A Feb. 1990 A Feb. 7, 1980 H Jan. 10, 1980 A Feb. 7, 1980 H Jan. 10, 1980 A Feb. 7, 1980 H Jan. 19, 1982 H Feb. 28, 1981 A Jan. 19, 1982 H Feb. 28, 1981 A March 11, 1983 N Feb. 11, 1984 A March 11, 1984 N Jan. 23, 1985 H Feb. 16, 1985 A March 19, 1985 N Feb. 16, 1985 A March 19, 1985 N Feb. 16, 1985 A	L 51-68 L 72-75 L 69-93 L 71-86 L 69-83 W 91-90 L 72-81 W 81-70 W 67-63 L 66-81 L 42-46 W 55-51 W 88-80 L 69-70 W 100-79 L 75-81 W 99-89 W 39-82 W 39-86 W 90-87 W 35-34 W 74-69 W 55-54 W 62-60 W 74-72 L 67-94 L 69-73 L 67-75 L 63-65 L 69-70 L 69-70 L 75-81
Feb. 18, 1958 H Jan. 13, 1959 H Feb. 10, 1959 A Jan. 11, 1960 A Jan. 11, 1960 A Jan. 16, 1964 H Feb. 10, 1964 A Jan. 16, 1965 H Feb. 19, 1966 A Jan. 16, 1965 H Feb. 19, 1966 H Feb. 19, 1966 H Feb. 5, 1966 H Jan. 16, 1967 A Feb. 4, 1967 H Jan. 15, 1977 A Feb. 19, 1978 A Jan. 10, 1978 A Feb. 11, 1978 A Feb. 11, 1978 H Jan. 15, 1979 A Feb. 19, 1979 A Jan. 10, 1980 H Feb. 28, 1981 A Jan. 10, 1980 H Jan. 3, 1981 H Feb. 28, 1981 A Jan. 19, 1982 H Feb. 28, 1981 A Jan. 19, 1982 H Feb. 28, 1983 H Feb. 11, 1984 A March 11, 1984 N Jan. 21, 1984 A March 11, 1984 N Jan. 21, 1985 H Feb. 16, 1985 N Feb. 11, 1984 A March 11, 1985 N	L 51-68 L 72-75 L 69-93 L 71-86 L 69-83 W 91-90 L 74-81 W 81-70 W 67-63 L 66-81 L 66-81 L 69-70 W 100-79 L 75-81 W 98-82 W 99-82 W 99-82 W 99-87 W 99-82 W 99-87 W 74-69 W 74-69 W 74-69 U 74-64 W 74-64 W 74-64 U 90-87 U 90-
Feb. 18, 1958	L 51-68 L 72-75 L 69-93 L 71-86 L 69-83 W 91-90 L 72-81 W 81-70 W 67-63 L 66-81 L 42-46 W 88-80 U 69-70 W 100-79 L 75-81 W 98-82 W 99-82 W 99-87 W 99-87 W 95-89 W 99-87 U 74-69 W 90-87 U 74-69 U 74-72 L 69-70 L 63-90 U 74-72 L 69-73 L 69-73 L 69-70 L 75-81 U 98-80 U 99-85 U 99-87 U 99-
Feb. 18, 1958	L 51-68 L 72-68 L 72-84 W 91-90 L 72-84 W 74-61 W 81-70 W 67-63 L 66-81 L 42-46 W 58-80 L 99-89 W 93-86 W 93-86 W 93-86 W 90-87 W 35-34 W 90-87 W 35-34 U 66-81 L 67-65 L 67-65 L 67-65 L 69-74 L 67-94 L 74-84 L 69-73 L 67-75 L 63-65 L 69-74 L 63-90 U 74-72 L 67-94 L 74-84 L 69-73 L 67-75 L 63-65 L 69-74 L 68-90 L 71-73 L 68-90 U 73-99 U 82-80 U 71-73 L 68-90 U 71-73 L 68-90 U 71-73
Feb. 18, 1958	L 51-68 L 72-75 L 69-93 L 71-86 L 69-93 L 71-86 L 69-83 W 91-90 L 74-81 W 81-70 W 67-63 L 66-81 L 66-81 L 69-70 W 100-79 L 75-89 W 99-82 W 99-87 W 99-82 W 99-87 W 74-69 W 74-69 W 74-72 L 74-84 L 69-70 L 74-84 L 69-75 L 63-65 L 69-70 L 63-65 L 69-70 L 63-70 L 63-76 W 92-85
Feb. 18, 1958	L 51-68 L 72-68 L 72-84 W 91-90 L 72-84 W 74-61 W 81-70 W 67-63 L 66-81 L 42-46 W 58-80 L 99-89 W 93-86 W 93-86 W 93-86 W 90-87 W 35-34 W 90-87 W 35-34 U 66-81 L 67-65 L 67-65 L 67-65 L 69-74 L 67-94 L 74-84 L 69-73 L 67-75 L 63-65 L 69-74 L 63-90 U 74-72 L 67-94 L 74-84 L 69-73 L 67-75 L 63-65 L 69-74 L 68-90 L 71-73 L 68-90 U 73-99 U 82-80 U 71-73 L 68-90 U 71-73 L 68-90 U 71-73
Feb. 18, 1958	L 51-68 L 72-75 L 69-93 L 71-86 L 69-83 W 91-90 L 72-81 W 81-70 W 67-63 L 66-81 L 42-46 W 88-80 L 69-70 U 100-79 L 75-81 W 98-89 W 99-82 W 99-87 W 33-86 W 90-87 W 100-79 L 75-54 W 33-86 C 99-70 L 74-84 U 63-70 U 62-60 U 74-72 L 69-73 L 69-73 L 69-73 L 69-73 L 69-70 L 74-84 L 69-73 L 74-84 L 69-73 L 74-84 L 69-73 L 77-84 U 74-84 L 69-73 L 77-84 L 78-86 U 78-79 U 78-86 U 78-86 U 78-79 U 78-86 U 78
Feb 18, 1958 H Jan. 13, 1959 H Feb. 10, 1959 A Jan. 11, 1960 A Jan. 11, 1960 A Jan. 11, 1960 A Jan. 16, 1964 H Feb. 10, 1964 B Jan. 16, 1965 H Feb. 10, 1965 H Feb. 10, 1965 H Feb. 10, 1965 A Jan. 16, 1965 H Feb. 5, 1966 H Feb. 5, 1966 H Feb. 5, 1966 H Feb. 5, 1966 H Jan. 16, 1967 A Jan. 16, 1967 B Jan. 16, 1967 H Dec. 19, 1974 A Jan. 16, 1967 H Dec. 19, 1974 B Jan. 17, 1976 H Jan. 16, 1977 A Feb. 11, 1978 H Jan. 10, 1999 H March 2, 1979 H March 2, 1979 H March 2, 1979 H March 2, 1979 H March 3, 1981 H Feb. 26, 1983 H Feb. 11, 1984 H Feb. 15, 1984 A Jan. 9, 1982 H Feb. 11, 1984 H Feb. 15, 1984 A March 11, 1983 N Feb. 11, 1984 H Feb. 15, 1984 A March 19, 1985 N Feb. 10, 1986 A Feb. 11, 1987 H March 2, 1988 A March 12, 1989 A	L 51-68 L 72-68 L 72-84 W 91-90 L 72-84 W 74-61 W 81-70 W 67-63 L 66-81 L 42-46 W 58-80 L 90-89 W 93-86 W 93-86 W 93-86 W 93-86 W 93-86 W 94-69 L 67-94 L 67-94 L 74-81 L 69-73 L 67-65 L 69-74 L 68-90 L 71-73 L 68-90 W 92-85 L 74-81 L 98-89 W 92-85 L 76-81
Feb 18, 1958 H Jan. 13, 1959 H Feb. 10, 1959 A Jan. 11, 1960 A Jan. 16, 1964 H Feb. 10, 1964 A Jan. 16, 1964 H Feb. 10, 1965 H Feb. 10, 1967 A Feb. 10, 1967 H Feb. 10, 1968 H Feb. 11, 1984 H Feb. 12, 1984 H Feb. 12, 1984 H Feb. 12, 1984 H Feb. 13, 1985 H Feb. 11, 1984 H Feb. 12, 1984 H Feb. 12, 1984 H Feb. 13, 1985 H Feb. 11, 1984 H Feb. 12, 1985 H Feb. 11, 1984 A Feb. 11, 1984 A Feb. 11, 1984 A Feb. 11, 1985 H Feb. 10, 1986 A Feb. 10, 1986 A Feb. 11, 1987 H Jan. 19, 1986 H Feb. 10, 1986 A Feb. 11, 1987 H Jan. 19, 1987 A Feb. 11, 1987 H Jan. 13, 1988 H Feb. 10, 1988 H	L 51-68 L 72-75 L 69-93 L 71-86 L 69-83 W 91-90 L 72-81 W 81-70 W 67-63 L 66-81 L 42-46 W 88-80 L 69-70 U 100-79 L 75-81 W 98-89 W 99-82 W 99-87 W 33-86 W 90-87 W 100-79 L 75-54 W 33-86 C 99-70 L 74-84 U 63-70 U 62-60 U 74-72 L 69-73 L 69-73 L 69-73 L 69-73 L 69-70 L 74-84 L 69-73 L 74-84 L 69-73 L 74-84 L 69-73 L 77-84 U 74-84 L 69-73 L 77-84 L 78-86 U 78-79 U 78-86 U 78-86 U 78-79 U 78-86 U 78

SERIES RECORDS

SERIES RECORDS - GAME-BY-GAME

SERIES F	RECO	RDS -	· GAME	-BY-GAME		
	Mercer (16			Feb. 1, 2015H	W	55-54
	I-11-3 A-3-6;		40.04	Feb. 25, 2015A Jan. 9, 2016A	L L	77-81 59-72
Jan. 23, 1948 Feb. 3, 1948		L L	48-61 43-68	Feb. 14, 2016H	Ĺ	65-67
Jan. 18, 1949		Ĺ	56-65	Feb. 1, 2017A	W	75=57
Jan. 28, 1949		Ĺ	59-62	March 4, 2017H	W	66-57
Feb. 26, 1949	N	W	52-46	** : (0) :) (0 4)		
Jan. 17, 1950		W	63-45	Miami (Ohio) (0-1)		
Feb. 1, 1950		L W	61-69 55-52	H-0-0; A-0-0; N-0-1 Dec. 19, 1970N	L	64-67
Dec. 11, 1950 Feb. 17, 1951		W	69-64	500. 10, 1070	_	04 07
Feb. 27, 1951		Ľ	65-69	Michigan (1-2)		
Dec. 5, 1952		L	62-78	H-1-0; A-0-0; N-0-2		
Dec. 13, 1952		W	77-76	March 27, 1997N	L	73-82
March 4, 1953		W	87-77	March 15, 2007H Nov. 22, 2013N	W L	87-66 (OT) 80-82
Dec. 8, 1953 Jan. 30, 1954		W L	72-70 63-70	NOV. 22, 2013	L	(01) 00-02
Jan. 11, 1972		W	96-78	Michigan State (1-1)	
March 3, 1973		W	112-94	H-1-0; A-0-1; N-0-0		
Feb. 24, 1975		W	91-68	March 17, 1997H	W	68-63
Feb. 28, 1976		W	90-67	Nov. 30, 2011A	L	49-65
Jan. 31, 1977 Jan. 20, 1992		W	66-65 78-64	Middle Tennessee State	(0-1)	
Nov. 27, 2002		W	83-47	H-0-0; A-0-0; N-0-1	. ,	
Nov. 21, 2009		W	89-50	March 16, 1989N	L	83-97
Nov. 23, 2010		W	79-55	BATTUTE (0.4)		
Dec. 2, 2012	Н	L	56-61	Millikin (0-1) H-0-0; A-0-0; N-0-1		
	Miami (FL) (4	44-35)		March 15, 1951N	L	60-91
	28-8; A-14-2					
Dec. 19, 1950	A	L	61-80	Millsaps (2-0)		
Jan. 11, 1952		L	56-93	H-0-0; A-1-0; N-1-0	w	40.46
Feb. 11, 1952		L	63-76	Feb. 5, 1949A Jan. 26, 1950N	W	49-46 62-45
Feb. 28, 1952 Jan. 9, 1953		W L	73-70 63-93	Juli 20, 1000IV	**	02-40
Feb. 23, 1953		w	81-75	Minnesota (5-6)		
Jan. 9, 1954	A	L	61-78	H-3-3; A-1-3; N-1-1		
Feb. 5, 1954		W	76-69	March 16, 1972N	W	70-56 74-88
Dec. 20, 1954 Feb. 25, 1955		W	71-66 86-80	Dec. 31, 1977 A Dec. 20, 1979H	L W	112-91
Jan. 7, 1956		W	78-76	Dec. 2, 1980A	Ĺ	66-79
Feb. 25, 1956		Ĺ	85-91	Nov. 29, 2000H	L	71-76
Jan. 12, 1957		L	77-85	Nov. 30, 2004A	W	70-69
Feb. 23, 1957		L	82-98	Nov. 27, 2007H Nov. 27, 2012H	W L	75-61 68-77
Jan. 18, 1958 Feb. 22, 1958		W L	71-70 66-86	Dec. 3, 2013A	Ĺ	61-71
Dec. 19, 1958		Ĺ	79-85	April 1, 2014N	L	(OT) 64-67
Jan. 17, 1959		W	93-69	Nov. 28, 2016H	W	75-67
Feb. 28, 1959		L	85-92	Mississippi (2.4)		
Jan. 16, 1960 Feb. 27, 1960	H	L L	91-93 89-107	Mississippi (3-1) H-2-0; A-1-1; N-0-0		
Jan. 14, 1961		w	89-78	Jan. 9, 1951H	W	63-58
Feb. 25, 1961		Ĺ	73-75	Feb. 14, 1951A	L	75-79
Jan. 13, 1962		W	65-60	Dec. 3, 2003H	W	66-60
Feb. 24, 1962		W	83-80	Dec. 4, 2004A	W	69-64
Jan. 12, 1963 Feb. 23, 1963		W L	77-74 70-99	Mississippi College (5	5-1)	
Jan. 11, 1964		w	80-78	H-3-0; A-1-1; N-1-0		
Feb. 29, 1964		L	80-82	Dec. 7, 1948H	W	53-21
Jan. 9, 1965		W	67-66	Feb. 4, 1949A	L W	46-57
March 1, 1965 Jan. 7, 1966		L W	72-85 78-62	Dec. 5, 1949H Dec. 6, 1949H	W	43-24 51-45
Feb. 28, 1966		L	90-112	Feb. 28, 1950N	W	74-63
Jan. 7, 1967		w	61-60	Feb. 15, 1951A	W	77-54
March 1, 1967		L	90-110		5 \	
Jan. 12, 1968		W	122-93	Mississippi State (5- H-3-0; A-1-4; N-1-1	5)	
March 1, 1968 Dec. 6, 1968	A N	L W	84-96 111-84	Dec. 10, 1951A	L	47-75
Jan. 10, 1969		W	86-81	Dec. 20, 1952H	W	82-52
March 1, 1969	A	W	89-86	Dec. 4, 1953A	L	75-87
Jan. 9, 1970		W	104-63	Jan. 19, 1955A	W	71-76
Feb. 28, 1970		W	112-96 114-106	Feb. 21, 1955H Dec. 21, 1955N	L	102-86 71-79
Jan. 8, 1971 Feb. 27, 1971		L	94-100	Dec. 29, 1998N	W	69-58
Jan. 20, 1986		Ĺ	75-83	March 20, 2007A	L	71-86
Feb. 3, 1986		W	90-72	Jan. 2, 2015A	L	55-62
Feb. 4, 1987		L	57-63	Dec. 16, 2015H	W	90-66
Feb. 26, 1987 Jan. 18, 1990		W	108-84 97-101	Missouri (2-1)		
Feb. 17, 1990		W	92-73	H-1-0; A-0-1; N-1-0		
Dec. 8, 2002		W	72-55	Dec. 11, 1976A	L	63-65
Dec. 14, 2003	A	W	67-58	Dec. 21, 1977H	W	97-64
Jan. 15, 2005		L	63-64	Dec. 19, 1980N	W	68-64
Feb. 22, 2005 Jan. 29, 2006		L	49-65 (OT) 78-84	Missouri State (0-1)	
March 5, 2006		w	67-64	(Formerly known as Southwest I		uri State)
Jan. 20, 2007	H	W	82-73	H-0-0; A-0-1; N-0-0		
March 3, 2007		W	(OT) 98-90	Dec. 21, 1949A	L	52-79
Feb. 6, 2008		W	62-55	Miccouri Western /1	O)	
March 8, 2008 Jan. 21, 2009		W	(OT) 75-72 69-75	Missouri Western (1- H-1-0; A-0-0; N-0-0		
Feb. 18, 2009		W	80-67	Nov. 30, 1976H	W	109-80
Feb. 6, 2010	Н	W	71-65			
March 6, 2010	A	W	61-60	Monmouth College (2		
Jan. 19, 2011		W	55-53 65-50	H-2-0; A-0-0; N-0-0 March 5, 1984H	w	82-55
Feb. 26, 2011 Feb. 11, 2012		W	65-59 64-59	Feb. 2, 1988H	W	82-68
Feb. 26, 2012		L	62-78	,		
March 9, 2012	N	W	82-71	Montana (1-0)		
Jan. 27, 2013	A	Ļ	47-71	H-0-0; A-0-0; N-1-0	w	70.00
Feb. 13, 2013		L	68-74	March 19, 1992N	٧V	78-68
Jan. 15, 2014 Feb. 10, 2014		W L	63-53 73-77			
0, 20 . 7		_				

	Montana State H-0-0; A-0-0; N	√-1-0	
March 7, 1955	N	W	93-84
	Morehead State H-1-0; A-0-0; N		
Jan. 2, 1957	N	L	75-97
Jan. 30, 1960		W	78-75
	Morgan State H-3-0; A-0-0; N		
Dec. 3, 1990	H	W	89-48 90-67
Dec. 20, 1993 Dec. 30, 2000	H	W	74-64
	Morningside		
Dec. 16, 1955	H-1-0; A-0-0; N H	1-0-0	104-93
	Mount Saint Mar	v'e (1-N)	
	H-1-0; A-0-0; N	1-0-0	
Dec. 22, 1993		W	108-81
	Murray State H-1-0; A-0-1; N		
Dec. 7, 1957 Feb. 9, 1959	H	W	84-60 71-96
Dec. 30, 1998		W	(OT) 80-76
	Navy (1-0)	
Dec. 17, 1977	H-0-0; A-0-0; N	√-1-0 W	82-55
		1)	02 00
	Nebraska (1 H-0-1; A-0-0; N	l-1- 0	
Dec. 31, 2005 Dec. 1, 2014		W L	74-60 65-70
	Nevada-Las Veg	as (0-1)	
Dec. 22, 1990	H-0-0; A-0-1; N		69-101
Dec. 22, 1990		_	09-101
	New Hampshire H-1-0; A-0-0; N	1-0-0	
Dec. 30, 1968	Н	W	104-52
	New Mexico (H-2-0; A-1-1; N		
Feb. 1, 1974 Jan. 27, 1975		W	90-71
Jan. 2, 1983	A	W	(OT) 78-84 74-71
Feb. 22, 1983	Н	W	79-77
	New Orleans H-3-0; A-0-2; N		
Jan. 22, 1986 Feb. 12, 1986	A	L W	55-76 96-77
Feb. 21, 1989	A	L W	77-83
Dec. 9, 1989 Dec. 19, 2006		W	66-64 69-50
1	New York Univers	sity (1-0)	
Dec. 30, 1955	H-0-0; A-0-0; N		85-83
200. 00, 1000			00 00
	Nicholls State H-4-0; A-0-0; N	1-0-0	00.54
Nov. 26, 2003 Nov. 9, 2007	H	W	99-54 81-58
Nov. 15, 2015 Dec. 8, 2016	H H	W	109-62 118-63
	Norfolk State	(1-0)	
Nov. 23, 1999	H-1-0; A-0-0; N	i-0-0 W	81-70
NOV. 23, 1999		-	01-70
	North Carolina H-5-17; A-4-24;	N-3-10	
Dec. 16, 1965 Dec. 20, 1966	A	L L	80-115 54-81
Feb. 1, 1968 Feb. 8, 1969	A	L L	80-86 82-100
Dec. 13, 1969	A	L	75-86
Feb. 22, 1971 March 23, 1972	N	L W	61-70 79-75
Feb. 17, 1973 Feb. 16, 1974	N N	L L	79-91 85-104
Jan. 5, 1985 Dec. 31, 1985	N	Ĺ	69-78 64-109
Dec. 15, 1991	A	W	86-74
Feb. 27, 1992 March 14, 1992	N	W L	110-96 76-80
Jan. 27, 1993 Feb. 27, 1993	A	L L	77-82 76-86
Feb. 27, 1993 Jan. 26, 1994 Feb. 26, 1994	H	L	77-90
March 11, 1994	N	L L	75-78 69-83
Jan. 25, 1995 Feb. 25, 1995	A H	L L	70-100 78-80
Jan. 24, 1996 Feb. 24, 1996	Н	Ĺ W	71-82 84-80
Jan. 22, 1997	H	W	84-71
Feb. 6, 1997	A	L	62-90

Dec. 20, 1997			
Dec. 1, 1955. A L 63-88 Jan. 10, 1957. A L 59-64 March 15, 1984. A W 74-71 Jan. 19, 1985. A L 66-72 Dec. 21, 1989. N L 72-90 Jan. 25, 1992. H W 98-76 Feb. 10, 1992. A W 87-79 March 13, 1992. N W 93-80 Jan. 16, 1993. H W 70-64 Feb. 17, 1993. A W 72-71 Jan. 16, 1993. H W 70-64 Feb. 16, 1994. A L 70-78 Feb. 16, 1994. A L 70-78 Feb. 16, 1994. A L 70-78 Feb. 16, 1995. H W 107-79 Feb. 15, 1995. A L 77-86 Jan. 13, 1996. A L 65-71 Feb. 14, 1996. H W 79-66 March 7, 1996. N L 65-80 Jan. 4, 1997. H W 71-51 Feb. 26, 1997. A L 44-67 Jan. 3, 1998. A W 68-55 Jan. 28, 1998. N L 63-85 Jan. 28, 1998. N L 63-85 Jan. 28, 1999. H W 64-52 March 5, 1998. N L 63-85 Jan. 28, 1999. A L 63-71 Feb. 2000. A L 58-86 March 5, 2000. H L 63-71 Feb. 2000. A L 58-86 March 5, 2000. H L 67-76 Jan. 13, 1904. A L 63-71 Feb. 10, 2002. H L 63-77 Feb. 10, 2002. H L 63-77 Feb. 10, 2002. H L 63-77 Feb. 10, 2005. N L 63-85 Jan. 12, 1999. A L 63-71 Feb. 2000. H L 63-77 Feb. 10, 2002. H L 63-70 Feb. 18, 2003. A L 63-77 Feb. 10, 2005. N L 63-86 March 5, 2000. H L 63-70 Feb. 18, 2003. A L 63-77 Feb. 10, 2005. H L 63-70 Feb. 18, 2003. A L 63-77 Feb. 10, 2005. H L 63-70 Feb. 18, 2005. N L 54-70 Feb. 19, 2013. A W 78-85 Jan. 15, 2001. H W 79-86 Jan. 26, 2005. N L 64-86 Feb. 12, 2007. H W 79-86 Jan. 12, 2005. A W 78-85 Jan. 15, 2001. H W 79-85 Jan. 16, 2001. H W 79-85 Jan. 18, 2007. H W 79-85 Jan. 19, 2005. A W 78-85 Jan. 18, 2007. H W 78-85 Jan. 18,	Jan. 24, 1998. A Jan. 6, 1999. H Feb. 7, 1999. A Jan. 22, 2000. A Feb. 23, 2000. H Jan. 20, 2001. H Jan. 20, 2001. H Feb. 22, 2001. A Jan. 16, 2002. H Feb. 17, 2002. A Jan. 16, 2002. H Feb. 17, 2002. A Jan. 22, 2004. H Feb. 21, 2004. H Feb. 3, 2008. H March 3, 2005. A Jan. 22, 2006. H Jan. 7, 2007. A March 9, 2007. N Feb. 3, 2008. H March 14, 2008. N Jan. 28, 2009. H March 19, 2009. N Feb. 24, 2010. A March 19, 2009. N Feb. 24, 2011. H Jan. 14, 2015. A Jan. 12, 2013. N Feb. 17, 2014. H Jan. 14, 2015. A Jan. 14, 2015. A Jan. 14, 2017. A Jan. 14, 2018. A Jan. 14, 2018. A Jan. 14, 2018. A Jan. 14,	L U U U U U U U U U U U U U U U U U U U	55-103 54-72 64-98 76-71 67-70 70-80 67-95 81-71 85-95 48-69 60-61 90-81 71-78 60-81 76-91 80-91 58-73 77-87 77-67 69-89 70-72 90-57 77-67 69-89 70-72 90-57 85-82 72-77 85-82
H-3-0; A-0-0; N-0-0 Nov. 12, 2010H W 75-55 Nov. 21, 2012H W 75-67	Dec. 1, 1955. A Jan. 10, 1957. A Jan. 10, 1957. A March 15, 1984. A Jan. 19, 1985. A Dec. 4, 1985. B Dec. 27, 1989. N Jan. 25, 1992. H Feb. 10, 1992. A March 13, 1992. N Jan. 16, 1993. A Jan. 16, 1993. A Feb. 17, 1993. A Feb. 17, 1993. A Feb. 17, 1993. A Jan. 16, 1994. B Jan. 16, 1994. B Jan. 16, 1994. B Jan. 18, 1995. B Jan. 13, 1996. A Feb. 14, 1996. A Jan. 13, 1996. A Jan. 13, 1998. A Jan. 13, 1998. A Jan. 28, 1999. B March 7, 1996. N Jan. 4, 1997. B March 7, 1996. N Jan. 29, 1999. B March 5, 1998. A Jan. 21, 1999. B March 5, 1998. A Jan. 21, 1999. B March 5, 1998. N Jan. 23, 1999. B March 5, 1998. N Jan. 23, 1999. B March 5, 1998. N Jan. 11, 1999. B March 5, 1998. N Jan. 11, 1999. B March 5, 1998. N Jan. 11, 1999. B March 19, 1999. B March 19, 1999. B March 19, 2000. A March 19, 2000. B March 19, 2000. B March 19, 2000. B March 19, 2000. N Jan. 18, 2000. N Jan. 18, 2000. N Jan. 18, 2000. N March 19, 2000. N Jan. 19, 2004. N Jan. 18, 2003. A Jan. 11, 2004. N Jan. 18, 2003. A Jan. 11, 2004. N Jan. 18, 2005. N Feb. 15, 2006. A March 10, 2005. N Feb. 15, 2006. A March 10, 2005. N Feb. 15, 2006. A Jan. 11, 2004. N Jan. 12, 2010. N Jan. 15, 2011. H March 12, 2010. N Jan. 15, 2011. H March 12, 2010. N Jan. 15, 2011. H March 19, 2013. A Jan. 11, 2004. A Jan. 11, 2004. A Jan. 13, 2009. A Jan. 14, 2001. A Jan. 15, 2011. H March 19, 2013. H Jan. 19, 2014. A Jan. 11, 2016. A Feb. 19, 2013. A Feb. 19, 2013. H Jan. 19, 2014. A Jan. 11, 2016. H Feb. 19, 2015. H	L W L W W W W W W W	59-64 74-71 66-72 76-67 72-90 98-76 87-79 93-80 70-54 72-71 77-86 75-70 67-76 66-58-71 58-68 51-70 60-71 63-70 64-86 78-52 66-69 72-62 78-65 81-88 82-71 72-62 78-65 81-88 82-71 70-70 70-74 63-72 85-78 77-73
	H-3-0; A- Nov. 12, 2010H Nov. 21, 2012H	0-0; N-0-0 W W	75-67

Northeastern (1-1) H-0-1; A-0-0; N-1-0

SERIES RECORDS

SERIES RECORDS - GAME-BY-GAME

SERIES R	ECORD	s -	- GAME-I	BY-GAME
			1	Jan. 2, 1970
Nov. 24, 2013 Nov. 18, 2014		W L	62-60 73-76	Jan. 2, 1971
			75-70	Pitt
	orthwestern (3-2 -1-0; A-1-2; N-1-0			H-1- Dec. 8, 1973
Dec. 23, 1972		W	91-73	Dec. 22, 1982
Dec. 1, 1999	A	W	60-46	Dec. 20, 1983
Nov. 28, 2001		L W	50-57	March 18, 1984
Dec. 1, 2003 Dec. 3, 2008		L	71-53 59-73	Dec. 21, 1984 Dec. 21, 1985
				Dec. 28, 1987
	lotre Dame (4-3)			Dec. 22, 2003
March 20, 2011	l-3-0; A-0-2; N-1-1 N	W	71-57	Nov. 24, 2006 Dec. 21, 2008
Jan. 21, 2014	H	W	76-74	Feb. 23, 2014
Dec. 13, 2014		L	63-83	Jan. 14, 2015
Feb. 27, 2016 Jan. 18, 2017		W	77-56 83-80	March 7, 2015 Jan. 23, 2016
Feb. 11, 2017		Ľ	72-84	Feb. 18, 2017
Match 10, 2017	N	L	73-77	
(Oglethorpe (2-1)			Pri H-0-
H	-2-0; A-0-1; N-0-0)		Dec. 15, 1972
Jan. 27, 1949		L W	52-64 47-46	Dec. 28, 1998 Dec. 30, 2011
Feb. 12, 1949 Dec. 1, 1971		W	112-69	Dec. 30, 2011
				Pro
н	Ohio (2-1) -1-0; A-0-1; N-1-0	1		H-0- Dec. 29, 2006
Feb. 3, 1958	A	L	66-86	Dec. 22, 2007
Dec. 21, 1974	H	W	67-60	Nov. 22, 2014
Nov. 23, 2015	N	W	90-81	Р
	Ohio State (0-6)			H-1-
	-0-2; A-0-3; N-0-1		57.70	Dec. 26, 1974
Dec. 2, 1961 Dec. 4, 1967		L	57-72 69-76	Nov. 29, 2005
Dec. 27, 1968		Ĺ	86-93	R
Nov. 23, 2000		L	65-90	H-1-
Dec. 2, 2009 Nov. 30, 2010		L	64-77 44-58	Dec. 20, 1995
1404. 00, 2010		-	44 00	Rho
	Oklahoma (0-2) -0-1; A-0-1; N-0-0	,		H-1- March 12, 1987
Dec. 13, 1986		L	92-109	Dec. 29, 1989
Dec. 10, 1987		L	87-89	Nov. 25, 2000
Ol	dahoma City (4-2	2)		Rhod
H	-2-1; A-2-1; N-0-0)		(Formerly known a
Feb. 12, 1958		W	57-52	H-0-
Jan. 31, 1959 Feb. 16, 1959		L	75-103 84-98	Dec. 30, 1948
Jan. 4, 1962		W	99-74	
Feb. 3, 1962		W	81-79	H-3-
Dec. 30, 1972	A	W	94-80	Dec. 6, 1961 Dec. 11, 1963
Ok	lahoma State (0-	-1)		Dec. 30, 1964
	-0-0; A-0-0; N-Ò-1			Dec. 5, 1966
Dec. 18, 1964	N	L	56-60	Jan. 20, 1969 Nov. 29, 1996
0	ld Dominion (0-1	1)		Nov. 14, 1997
	-0-0; A-0-1; N-0-0		70.00	Di-
Jan. 6, 1979	A	L	76-80	Rio H-0-
	ral Roberts (2-0			Dec. 22, 1962
March 1, 1977	-1-0; A-1-0; N-0-0 H	W	91-87	Jan. 2, 1964 Dec. 16, 1966
Feb. 27, 1978		W	80-76	Dec. 20, 1967
	Orogon (1.0)			
Н	Oregon (1-0) -1-0; A-0-0; N-0-0)		H-1-
Dec. 4, 1969		W	100-84	Jan. 4, 1989
0	regon State (2-1)		Rob
Н	-1-0; A-0-0; N-1-1	ĺ		H-1-
Dec. 2, 1969 Dec. 29, 1971		W	69-68 73-72	Dec. 23, 1991
Dec. 27, 1975		L	75-78	R
D-I	D b A41 41	(4.0)		H-13
	Beach Atlantic -1-0; A-0-0; N-0-0			Feb. 1, 1951 Feb. 20, 1951
Dec. 13, 1975		W	109-52	Feb. 1, 1952
				Feb. 8, 1952
Pan ⊢	ama Nationals (1 -1-0; A-0-0; N-0-0	1-U)		Dec. 12, 1952 Dec. 31, 1952
Jan. 28, 1966		W	96-73	Jan. 11, 1954
		(0.0)		Jan. 19, 1954
	Island Marines -0-1; A-0-1; N-0-0			Jan. 31, 1955 Feb. 16, 1955
Nov. 26, 1951		Ĺ	46-78	Dec. 5, 1955
Jan. 26, 1952		L	62-64	Jan. 9, 1956
	Donn State 12 41			Feb. 4, 1957
	Penn State (3-1) -1-0; A-1-0; N-1-1	1		Feb. 16, 1957 Feb. 13, 1958
Dec. 27, 1972	N	W	70-60	Feb. 23, 1959
Dec. 23, 1978		L W	57-64 63-60	Feb. 11, 1960
Dec. 5, 1987 Dec. 17, 1988		W	63-60 87-81	Jan. 28, 1961 Jan. 11, 1962
				Dec. 8, 1969
	Pepperdine (3-0) -1-0; A-1-0; N-1-0			Dec. 2, 1975 Nov. 28, 1977
March 14, 1951		W	61-59	INUV. 20, 13//
			'	

3Y-GAME Jan. 2, 1970A W	121-83
Jan. 2, 1970 W Jan. 2, 1971H W	101-82
Pittsburgh (3-12)	
H-1-3; A-1-7; N-1-2 Dec. 8, 1973N L	60-82
Dec. 22, 1982 H	74-75
Dec. 20, 1983 A L March 18, 1984 N L	89-102 63-66
Dec. 21, 1984N W	83-76
Dec. 21, 1985 A L Dec. 28, 1987 A L	75-88 71-72
Dec. 22, 2003 A	56-63
Nov. 24, 2006 A L Dec. 21, 2008 H L	66-88 56-48
Feb. 23, 2014 A W	71-66
Jan. 14, 2015A L March 7, 2015H W	64-73 61-52
Jan. 23, 2016H	72-74
Feb. 18, 2017 A	66-80
Princeton (0-3) H-0-1; A-0-0; N-0-2	
Dec. 15, 1972 N L	59-61
Dec. 28, 1998N L	46-50 Γ)73-75
	.,
Providence (1-2) H-0-0; A-0-1; N-1-1	
Dec. 29, 2006N W	92-62
Dec. 22, 2007 A L Nov. 22, 2014N L	95-101 54-80
Purdue (2-0)	
H-1-0; A-0-0; N-1-0	00.00
Dec. 26, 1974N W Nov. 29, 2005H W	69-66 97-57
Radford (1-0)	
H-1-0; A-0-0; N-0-0	
Dec. 20, 1995 H W	79-59
Rhode Island (3-0) H-1-0; A-1-0; N-1-0	
	107-92
	95-76
Dec. 29, 1989 A W	
Nov. 25, 2000N W	86-71
Dec. 29, 1989	86-71
Nov. 25, 2000	86-71 is])
Nov. 25, 2000	86-71
Nov. 25, 2000	86-71 is]) 47-54
Nov. 25, 2000	86-71 is]) 47-54 76-66
Nov. 25, 2000	86-71 is]) 47-54 76-66 81-102 81-56
Nov. 25, 2000	86-71 is]) 47-54 76-66 81-102 81-56 76-72
Nov. 25, 2000	86-71 is]) 47-54 76-66 81-102 81-56 76-72 80-83 79-54
Nov. 25, 2000	86-71 is]) 47-54 76-66 81-102 81-56 76-72 80-83
Nov. 25, 2000 N W Rhodes College (0-1) (Formerly known as Southwestern [Memph H-0-0; A-0-1; N-0-0] Dec. 30, 1948 A L Rice (5-2) H-3-0; A-1-2; N-1-0 Dec. 6, 1961 H W Dec. 11, 1963 A L Dec. 30, 1964 N W Dec. 5, 1966 H W Jan. 20, 1969 A L Nov. 29, 1996 H W Nov. 14, 1997 A W Richmond (1-3)	86-71 is]) 47-54 76-66 81-102 81-56 76-72 80-83 79-54
Nov. 25, 2000 N W Rhodes College (0-1) (Formerly known as Southwestern [Memph H-0-0; A-0-1; N-0-0 Dec. 30, 1948 A L Rice (5-2) H-3-0; A-1-2; N-1-0 Dec. 6, 1961 H W Dec. 11, 1963 A L Dec. 30, 1964 N W Dec. 5, 1966 H W Jan. 20, 1969 A L Nov. 29, 1996 H W Nov. 14, 1997 A W	86-71 is]) 47-54 76-66 81-102 81-56 76-72 80-83 79-54
Nov. 25, 2000 N W Rhodes College (0-1) (Formerly known as Southwestern [Memph H-0-0; A-0-1; N-0-0] Dec. 30, 1948 A L Rice (5-2) H-3-0; A-1-2; N-1-0 Dec. 6, 1961 H W Dec. 11, 1963 A L Dec. 30, 1964 N W Dec. 5, 1966 H W Jan. 20, 1969 A L Nov. 29, 1996 H W Nov. 14, 1997 A W Richmond (1-3) H-0-1; A-1-2; N-0-0 Dec. 22, 1962 H L Jan. 2, 1964 A L	86-71 is]) 47-54 76-66 81-102 81-56 76-72 80-83 79-54 65-53
Nov. 25, 2000 N W Rhodes College (0-1) (Formerly known as Southwestern [Memph H-0-0; A-0-1; N-0-0] Dec. 30, 1948 A L Rice (5-2) H-3-0; A-1-2; N-1-0 Dec. 6, 1961 H W Dec. 11, 1963 A L Dec. 30, 1964 N W Dec. 5, 1966 H W Jan. 20, 1969 A L Nov. 29, 1996 H W Nov. 14, 1997 A W Richmond (1-3) H-0-1; A-1-2; N-0-0 Dec. 22, 1962 H L	86-71 47-54 76-66 81-102 81-56 76-72 80-83 79-54 65-53
Nov. 25, 2000 N W Rhodes College (0-1) (Formerly known as Southwestern [Memph H-0-0; A-0-1; N-0-0 Dec. 30, 1948 A L Rice (5-2) H-3-0; A-1-2; N-1-0 Dec. 6, 1961 H W Dec. 11, 1963 A L Dec. 30, 1964 N W Dec. 5, 1966 H W Jan. 20, 1969 A L Nov. 29, 1996 H W Nov. 14, 1997 A W Richmond (1-3) H-0-1; A-1-2; N-0-0 Dec. 22, 1962 H L Jan. 2, 1964 A L Dec. 16, 1966 A L Dec. 20, 1967 A W	86-71 (is]) 47-54 76-66 81-102 81-56 76-72 80-83 79-53 56-62 65-69 76-80
Nov. 25, 2000 N W Rhodes College (0-1) (Formerly known as Southwestern [Memph H-0-0; A-0-1; N-0-0] Dec. 30, 1948 A L Rice (5-2) H-3-0; A-1-2; N-1-0 Dec. 6, 1961 H W Dec. 11, 1963 A L Dec. 30, 1964 N W Dec. 51,966 H W Jan. 20, 1969 A L Nov. 29, 1996 H W Richmond (1-3) H-0-1; A-1-2; N-0-0 Dec. 22, 1962 H L Jan. 2, 1964 A L Dec. 16, 1966 A L Dec. 16, 1966 A L Dec. 20, 1967 A W Rider (1-0) H-1-0; A-0-0; N-0-0	86-71 (is]) 47-54 76-66 81-102 81-56 76-72 80-83 79-54 65-53 56-62 65-69 76-80 114-91
Nov. 25, 2000 N W Rhodes College (0-1) (Formerly known as Southwestern [Memph H-0-0; A-0-1; N-0-0] Dec. 30, 1948 A L Rice (5-2) H-3-0; A-1-2; N-1-0 Dec. 6, 1961 H W Dec. 11, 1963 A L Dec. 30, 1964 N W Dec. 5, 1966 H W Jan. 20, 1969 A L Nov. 29, 1996 H W Nov. 14, 1997 A W Richmond (1-3) H-0-1; A-1-2; N-0-0 Dec. 22, 1962 H L Jan. 2, 1964 A L Dec. 16, 1966 A L Dec. 20, 1967 A W Rider (1-0)	86-71 (is]) 47-54 76-66 81-102 81-56 76-72 80-83 79-53 56-62 65-69 76-80
Nov. 25, 2000 N W Rhodes College (0-1) (Formerly known as Southwestern [Memph H-0-0; A-0-1; N-0-0 Dec. 30, 1948 A L Rice (5-2) H-3-0; A-1-2; N-1-0 Dec. 6, 1961 H W Dec. 11, 1963 A L Dec. 30, 1964 N W Dec. 5, 1966 H W Jan. 20, 1969 A L Nov. 29, 1996 H W Nov. 14, 1997 A W Richmond (1-3) H-0-1; A-1-2; N-0-0 Dec. 22, 1962 H L Jan. 2, 1964 A L Dec. 16, 1966 A L Dec. 20, 1967 A W Rider (1-0) Jan. 4, 1989 H W Robert Morris (1-0)	86-71 (is]) 47-54 76-66 81-102 81-56 76-72 80-83 79-54 65-53 56-62 65-69 76-80 114-91
Nov. 25, 2000 N W Rhodes College (0-1) (Formerly known as Southwestern [Memph H-0-0; A-0-1; N-0-0] Dec. 30, 1948 A L Rice (5-2) H-3-0; A-1-2; N-1-0 Dec. 6, 1961 H W Dec. 11, 1963 A L Dec. 30, 1964 N W Dec. 5, 1966 H W Jan. 20, 1969 A L Nov. 29, 1996 H W Nov. 14, 1997 A W Richmond (1-3) H-0-1; A-1-2; N-0-0 Dec. 22, 1962 H L Jan. 2, 1964 A L Dec. 16, 1966 A L Dec. 20, 1967 A W Rider (1-0) H-1-0; A-0-0; N-0-0 Jan. 4, 1989 H W	86-71 (is]) 47-54 76-66 81-102 81-56 76-72 80-83 79-54 65-53 56-62 65-69 76-80 114-91
Nov. 25, 2000 N W Rhodes College (0-1) (Formerly known as Southwestern [Memph H-0-0; A-0-1; N-0-0 Dec. 30, 1948 A L Rice (5-2) H-3-0; A-1-2; N-1-0 Dec. 6, 1961 H W Dec. 11, 1963 A L Dec. 30, 1964 N W Dec. 11, 1963 A L Dec. 30, 1964 N W Nov. 29, 1996 H W Nov. 29, 1996 H W Nov. 14, 1997 A W Richmond (1-3) H-0-1; A-1-2; N-0-0 Dec. 22, 1962 H L Jan. 2, 1964 A L Dec. 16, 1966 A L Dec. 20, 1967 A W Rider (1-0) H-1-0; A-0-0; N-0-0 Jan. 4, 1989 H W Robert Morris (1-0) H-1-0; A-0-0; N-0-0 Dec. 23, 1991 H W Rollins (20-2)	86-71 47-54 76-66 81-102 81-56 76-72 80-83 79-54 65-53 56-62 65-69 714-91 113-67
Nov. 25, 2000 N W Rhodes College (0-1) (Formerly known as Southwestern [Memph H-0-0; A-0-1; N-0-0] Dec. 30, 1948 A L Rice (5-2) H-3-0; A-1-2; N-1-0 Dec. 6, 1961 H W Dec. 11, 1963 A L Dec. 30, 1964 N W Dec. 5, 1966 H W Jan. 20, 1969 A L Nov. 29, 1996 H W Nov. 14, 1997 A W Richmond (1-3) H-0-1; A-1-2; N-0-0 Dec. 22, 1962 H L Jan. 2, 1964 A L Dec. 16, 1966 A L Dec. 16, 1966 A L Dec. 20, 1967 A W Rider (1-0) Jan. 4, 1989 H W Robert Morris (1-0) H-1-0; A-0-0; N-0-0 Dec. 23, 1991 H W Rollins (20-2) H-13-0; A-7-2; N-0-0	86-71 47-54 76-66 81-102 81-56 76-72 80-83 79-54 65-53 56-62 65-69 76-80 114-91 113-67
Nov. 25, 2000 N W Rhodes College (0-1) (Formerly known as Southwestern [Memph H-0-0; A-0-1; N-0-0 Dec. 30, 1948 A L Rice (5-2) H-3-0; A-1-2; N-1-0 Dec. 6, 1961 H W Dec. 11, 1963 A L Dec. 30, 1964 N W Dec. 5, 1966 H W Jan. 20, 1969 A L Nov. 29, 1996 H W Nov. 14, 1997 A W Richmond (1-3) H-0-1; A-1-2; N-0-0 Dec. 22, 1962 H L Jan. 2, 1964 A L Dec. 16, 1966 A L Dec. 16, 1966 A L Dec. 20, 1967 A W Rider (1-0) H-1-0; A-0-0; N-0-0 Jan. 4, 1989 H W Robert Morris (1-0) H-1-0; A-0-0; N-0-0 Dec. 23, 1991 H W Rollins (20-2) H-13-0; A-7-2; N-0-0 Feb. 1, 1951 A W Feb. 20, 1951 H W	86-71 47-54 76-66 81-102 81-56 76-72 80-83 76-72 80-83 76-80 114-91 113-67 76-60
Nov. 25, 2000 N W Rhodes College (0-1) (Formerly known as Southwestern [Memph H-0-0; A-0-1; N-0-0 Dec. 30, 1948 A L Rice (5-2) H-3-0; A-1-2; N-1-0 Dec. 6, 1961 H W Dec. 11, 1963 A L Dec. 30, 1964 N W Dec. 5, 1966 H W Jan. 20, 1969 A L Nov. 29, 1996 H W Nov. 14, 1997 A W Richmond (1-3) H-0-1; A-1-2; N-0-0 Dec. 22, 1962 H L Jan. 2, 1964 A L Dec. 16, 1966 A L Dec. 16, 1966 A L Dec. 20, 1967 A W Rider (1-0) H-1-0; A-0-0; N-0-0 Jan. 4, 1989 H W Robert Morris (1-0) H-1-0; A-0-0; N-0-0 Dec. 23, 1991 H W Rollins (20-2) H-13-0; A-7-2; N-0-0 Feb. 1, 1951 A W Feb. 20, 1951 H W	86-71 47-54 76-66 81-102 81-56 76-72 80-83 79-54 65-53 56-62 65-69 76-80 114-91 113-67 76-60
Nov. 25, 2000 N W Rhodes College (0-1) (Formerly known as Southwestern [Memph H-0-0; A-0-1; N-0-0 Dec. 30, 1948 A L Rice (5-2) H-3-0; A-1-2; N-1-0 Dec. 6, 1961 H W Dec. 11, 1963 A L Dec. 30, 1964 N W Dec. 11, 1963 A L Dec. 30, 1964 N W Nov. 29, 1996 H W Nov. 29, 1996 H W Nov. 14, 1997 A W Richmond (1-3) H-0-1; A-1-2; N-0-0 Dec. 22, 1962 H L Jan. 2, 1964 A L Dec. 16, 1966 A L Dec. 20, 1967 A W Rider (1-0) H-1-0; A-0-0; N-0-0 Jan. 4, 1989 H W Robert Morris (1-0) H-1-0; A-0-0; N-0-0 Dec. 23, 1991 H W Rollins (20-2) H-13-0; A-7-2; N-0-0 Feb. 1, 1951 A W Feb. 20, 1951 H W Feb. 20, 1951 H W Feb. 1, 1952 H W Feb. 1, 1952 H W Feb. 8, 1952 A L	86-71 47-54 76-66 81-102 81-56 76-72 80-83 79-54 65-63 56-62 65-69 76-80 114-91 113-67 76-60
Nov. 25, 2000 N W Rhodes College (0-1) (Formerly known as Southwestern [Memph H-0-0; A-0-1; N-0-0] Dec. 30, 1948 A L Rice (5-2) H-3-0; A-1-2; N-1-0 Dec. 6, 1961 H W Dec. 11, 1963 A L Dec. 30, 1964 N W Dec. 5, 1966 H W Jan. 20, 1969 A L Nov. 29, 1996 H W Nov. 14, 1997 A W Richmond (1-3) H-0-1; A-1-2; N-0-0 Dec. 22, 1964 A L Dec. 16, 1966 A L Dec. 16, 1966 A L Dec. 20, 1967 A W Rider (1-0) H-1-0; A-0-0; N-0-0 Jan. 4, 1989 H W Robert Morris (1-0) H-1-0; A-0-0; N-0-0 Dec. 23, 1991 H W Rollins (20-2) Feb. 1, 1951 A W Feb. 20, 1951 H W Feb. 1, 1952 H W Feb. 8, 1952 A L Dec. 21, 1952 H W Feb. 8, 1952 A L Dec. 21, 1952 H W Feb. 8, 1952 A L Dec. 21, 1952 H W Feb. 8, 1952 A L Dec. 21, 1952 H W	86-71 47-54 47-54 76-66 81-102 81-56 76-72 80-83 79-54 65-53 56-62 65-69 114-91 113-67 76-60 60-57 62-45 74-71 55-69 90-83
Nov. 25, 2000 N W Rhodes College (0-1) (Formerly known as Southwestern [Memph H-0-0; A-0-1; N-0-0 Dec. 30, 1948	86-71 47-54 76-66 81-102 81-56 76-72 80-83 79-54 65-53 56-62 65-69 76-80 114-91 113-67 76-60 60-57 62-45 74-71 55-69 90-83 79-82 82-72 82-72 82-72
Nov. 25, 2000 N W Rhodes College (0-1) (Formerly known as Southwestern [Memph H-0-0; A-0-1; N-0-0 Dec. 30, 1948 A L Rice (5-2) H-3-0; A-1-2; N-1-0 Dec. 6, 1961 H W Dec. 11, 1963 A L Dec. 30, 1964 N W Dec. 11, 1963 A L Dec. 30, 1964 N W Nov. 29, 1996 H W Nov. 29, 1996 H W Nov. 14, 1997 A W Richmond (1-3) H-0-1; A-1-2; N-0-0 Dec. 22, 1962 H U Dec. 16, 1966 A L Dec. 16, 1966 A L Dec. 20, 1967 A W Rider (1-0) H-1-0; A-0-0; N-0-0 Jan. 4, 1989 H W Robert Morris (1-0) H-1-0; A-0-0; N-0-0 Dec. 23, 1991 H W Rollins (20-2) H-13-0; A-7-2; N-0-0 Feb. 1, 1951 A W Feb. 20, 1951 H W Feb. 1, 1952 H W Feb. 1, 1952 A L Dec. 12, 1952 H W Dec. 31, 1954 A L Jan. 11, 1954 A W Jan. 19, 1955 H W Jan. 19, 1955 H W Jan. 19, 1954 H W Jan. 19, 1955 H W Jan. 19, 1955 H W Jan. 19, 1955 H W Jan. 11, 1954 A W Jan. 11, 1954 H W Jan. 11, 1955 H W	86-71 47-54 76-66 81-102 81-56 76-72 80-83 76-72 80-83 76-80 114-91 113-67 76-60 60-57 62-45 74-71 55-69 90-83 79-82 82-72
Nov. 25, 2000 N W Rhodes College (0-1) (Formerly known as Southwestern [Memph H-0-0; A-0-1; N-0-0 Dec. 30, 1948 A L Rice (5-2) H-3-0; A-1-2; N-1-0 Dec. 6, 1961 A L Dec. 11, 1963 A L Dec. 30, 1984 N W Dec. 5, 1966 H W Jan. 20, 1969 A L Nov. 29, 1996 H W Nov. 14, 1997 A W Richmond (1-3) H-0-1; A-1-2; N-0-0 Dec. 22, 1964 A L Dec. 10, 1966 A L Dec. 20, 1967 A W Rider (1-0) H-1-0; A-0-0; N-0-0 Jan. 4, 1989 H W Robert Morris (1-0) H-1-0; A-0-0; N-0-0 Dec. 23, 1991 H W Rollins (20-2) Feb. 1, 1951 A W Feb. 20, 1951 H W Feb. 1, 1952 H W Feb. 8, 1952 A L Jan. 11, 1954 A W Jec. 15, 1955 A W Feb. 16, 1955 A W	86-71 47-54 76-66 81-102 81-56 81-52 80-83 79-54 65-53 56-62 65-69 714-91 113-67 76-60 60-57 62-45 74-71 55-69 90-83 82-72 82-72 82-72 81-83 86-74 110-87
Nov. 25, 2000 N W Rhodes College (0-1) (Formerly known as Southwestern [Memph H-0-0; A-0-1; N-0-0 Dec. 30, 1948 A L Rice (5-2) H-3-0; A-1-2; N-1-0 Dec. 6, 1961 H W Dec. 11, 1963 A L Dec. 30, 1964 N W Dec. 5, 1966 H W Jan. 20, 1969 A L Nov. 29, 1996 H W Nov. 14, 1997 A W Richmond (1-3) H-0-1; A-1-2; N-0-0 Dec. 22, 1962 H W Richmond (1-3) H-0-1; A-1-2; N-0-0 Dec. 22, 1964 A L Dec. 10, 1966 A L Dec. 20, 1967 A W Rider (1-0) H-1-0; A-0-0; N-0-0 Jan. 4, 1989 H W Robert Morris (1-0) H-1-0; A-0-0; N-0-0 Dec. 23, 1991 H W Rollins (20-2) Feb. 1, 1951 A W Feb. 20, 1951 H W Feb. 1, 1952 H W Feb. 8, 1952 A L Jan. 11, 1954 A W Jan. 19, 1954 A W Jan. 11, 1954 A W Jan. 19, 1955 A W Jan.	86-71 47-54 76-66 81-102 81-56 76-72 80-83 79-54 65-63 56-62 65-69 76-80 114-91 113-67 76-60 60-57 62-45 74-71 55-69 90-83 79-82 85-68 86-74 110-82
Nov. 25, 2000 N W Rhodes College (0-1) (Formerly known as Southwestern [Memph H-0-0; A-0-1; N-0-0 Dec. 30, 1948 A L Rice (5-2) H-3-0; A-1-2; N-1-0 Dec. 6, 1961 H W Dec. 11, 1963 A L Dec. 30, 1964 N W Dec. 5, 1966 H W Jan. 20, 1969 A L Nov. 29, 1996 H W Nov. 14, 1997 A W Richmond (1-3) H-0-1; A-1-2; N-0-0 Dec. 22, 1962 H W Richmond (1-3) H-0-1; A-1-2; N-0-0 Dec. 22, 1964 A L Dec. 10, 1966 A L Dec. 20, 1967 A W Rider (1-0) H-1-0; A-0-0; N-0-0 Jan. 4, 1989 H W Robert Morris (1-0) H-1-0; A-0-0; N-0-0 Dec. 23, 1991 H W Rollins (20-2) Feb. 1, 1951 A W Feb. 20, 1951 H W Feb. 1, 1952 H W Feb. 8, 1952 A L Jan. 11, 1954 A W Jan. 19, 1954 A W Jan. 11, 1954 A W Jan. 19, 1955 A W Jan.	86-71 47-54 76-66 81-102 81-56 76-72 80-83 79-54 65-53 56-62 65-69 76-80 114-91 113-67 76-60 60-57 62-45 74-71 76-60 60-57 62-45 74-71 79-82 82-72 85-68 86-74 110-82 1101-67 71-70 97-94 90-79
Nov. 25, 2000 N W Rhodes College (0-1) (Formerly known as Southwestern [Memph H-0-0; A-0-1; N-0-0] Dec. 30, 1948 A L Rice (5-2) H-3-0; A-1-2; N-1-0 Dec. 6, 1961 H W Dec. 11, 1963 A L Dec. 30, 1964 N W Dec. 5, 1966 H W Jan. 20, 1999 A L Nov. 29, 1996 H W Nov. 14, 1997 A W Richmond (1-3) H-0-1; A-1-2; N-0-0 Dec. 22, 1962 H W Roe. 16, 1966 A L Dec. 16, 1966 A L Dec. 20, 1967 A W Rider (1-0) H-1-0; A-0-0; N-0-0 Jan. 4, 1989 H W Robert Morris (1-0) H-1-0; A-0-0; N-0-0 Dec. 23, 1991 H W Rollins (20-2) H-1-0; A-0-0; N-0-0 Feb. 1, 1951 A W Feb. 20, 1951 H W Feb. 1, 1952 H W Feb. 1, 1952 H W Jan. 19, 1954 A L Dec. 11, 1955 A L Jan. 11, 1954 A W Jan. 19, 1955 A W Jan. 19, 1955 A W Jan. 19, 1955 A W Feb. 16, 1955 A W Feb. 1957 H W Feb. 1, 1955 A W Feb. 1, 1957 H W Feb. 13, 1958 H W	86-71 47-54 76-66 81-102 81-56 76-72 80-83 79-54 65-53 56-62 65-69 76-80 114-91 113-67 76-60 60-57 62-45 74-71 55-69 90-83 79-82 82-72 82-72 82-72 82-72 101-67 71-70 97-94
Nov. 25, 2000 N W Rhodes College (0-1) (Formerly known as Southwestern [Memph H-0-0; A-0-1; N-0-0] Dec. 30, 1948 A L Rice (5-2) H-3-0; A-1-2; N-1-0 Dec. 6, 1961 H W Dec. 11, 1963 A L Dec. 30, 1964 N W Dec. 5, 1966 H W Jan. 20, 1999 A L Nov. 29, 1996 H W Nov. 14, 1997 A W Richmond (1-3) H-0-1; A-1-2; N-0-0 Dec. 22, 1962 H W Roe. 16, 1966 A L Dec. 16, 1966 A L Dec. 20, 1967 A W Rider (1-0) H-1-0; A-0-0; N-0-0 Jan. 4, 1989 H W Robert Morris (1-0) H-1-0; A-0-0; N-0-0 Dec. 23, 1991 H W Rollins (20-2) H-1-0; A-0-0; N-0-0 Feb. 1, 1951 A W Feb. 20, 1951 H W Feb. 1, 1952 H W Feb. 1, 1952 H W Jan. 19, 1954 A L Dec. 11, 1955 A L Jan. 11, 1954 A W Jan. 19, 1955 A W Jan. 19, 1955 A W Jan. 19, 1955 A W Feb. 16, 1955 A W Feb. 1957 H W Feb. 1, 1955 A W Feb. 1, 1957 H W Feb. 13, 1958 H W	86-71 47-54 76-66 81-102 81-56 76-72 80-83 76-72 80-83 76-80 76-80 114-91 113-67 76-60 60-57 62-45 74-71 76-60 60-57 62-45 74-71 70-82 85-68 86-74 110-82 1101-67 71-70 97-94 96-79 90-81 94-83 101-58
Nov. 25, 2000 N W Rhodes College (0-1) (Formerly known as Southwestern [Memph H-0-0; A-0-1; N-0-0 Dec. 30, 1948 A L Rice (5-2) H-3-0; A-1-2; N-1-0 Dec. 6, 1961 H W Dec. 11, 1963 A L Dec. 30, 1964 N W Dec. 5, 1966 H W Jan. 20, 1969 A L Nov. 29, 1996 H W Nov. 14, 1997 A W Richmond (1-3) H-0-1; A-1-2; N-0-0 Dec. 22, 1962 H W Richmond (1-3) H-0-1; A-1-2; N-0-0 Dec. 22, 1964 A L Dec. 10, 1966 A L Dec. 20, 1967 A W Rider (1-0) H-1-0; A-0-0; N-0-0 Jan. 4, 1989 H W Robert Morris (1-0) H-1-0; A-0-0; N-0-0 Dec. 23, 1991 H W Rollins (20-2) H-1-0; A-0-0; N-0-0 Feb. 1, 1951 A W Feb. 20, 1951 H W Feb. 1, 1952 H W Feb. 1, 1952 A L Jan. 11, 1954 A W Jan. 19, 1955 A W Jan. 1, 1955 H W Feb. 16, 1955 A W Feb. 16, 1955 A W Feb. 16, 1957 H W Feb. 16, 1957 H W Feb. 16, 1957 H W Feb. 1, 1957 H W Feb. 1, 1957 H W Feb. 16, 1957 H W Feb. 13, 1958 H W Feb. 16, 1957 H W Feb. 21, 1959 A W Feb. 21, 1959 A W Feb. 21, 1959 A W Feb. 23, 1959 A W Feb. 23, 1959 A W Feb. 23, 1959 A W	86-71 47-54 76-66 81-102 81-56 81-52 80-83 79-54 65-53 56-62 65-69 76-80 114-91 113-67 76-60 60-57 62-45 74-71 55-69 90-83 82-72 82-72 101-67 77-70 97-94 90-79 80-61 101-67 77-70 97-94 90-79 80-61

33 32	Rutgers (1		
12	H-1-0; A-0-0; l Dec. 22, 1967H	W-0-0	87-77
	Saint Bonaventi	ure (1-0)	
2	H-0-0; A-0-0; I	N-1-0	
5)2	March 16, 2012N	W	66-63
6 6	Saint Joseph's (
8	H-1-0; A-0-0; I Jan. 7, 1985H	N-1-0 W	88-72
2 3	Nov. 17, 2012N	W	73-66
8	Saint Leo (3		
8 6	H-3-0; A-0-0; I Dec. 5, 1977H	N-0-0 W	90-49
3	Jan. 25, 1982H	W	101-74
2 4	Nov. 29, 1982H	W	92-54
0	Saint Louis (
	H-3-0; A-6-1; I Jan. 4, 1972N	N-2-U W	63-62
1	Jan. 26, 1978A Feb. 4, 1978A	W	88-75 72-68
0	Jan. 12, 1979A	W	61-59
5	Feb. 12, 1979H Jan. 4, 1980A	W	84-79 75-73
	Feb. 14, 1980A	W	71-69
2	Feb. 4, 1981A Feb. 9, 1981H	L W	71-72 70-57
)1	March 5, 1981N	W	84-77
0	Jan. 13, 1982A Jan. 23, 1982H	W	75-74 89-73
6	Saint Peter's H-1-0; A-0-0; I		
7	Dec. 23, 2006H	W	76-63
	Saint Thomas	s (6-0)	
9	H-3-0; A-3-0; I Dec. 3, 1970H	N-0-0 W	106-70
•	Feb. 28, 1972A	W	94-66
	Dec. 9, 1972H Dec. 3, 1973H	W	97-62
92	Jan. 11, 1975A	W	109-71 88-59
6 1	Jan. 20, 1975A	W	95-85
	Sam Houston St		
	H-1-0; A-0-0; I Nov. 13, 1998H	N-0-0 W	88-51
4			
4	Samford (Howar H-8-0; A-3-0; I		
	Jan. 20, 1950A	W	59-58
6	Feb. 4, 1950H Dec. 15, 1950H	W	50-39 60-44
02 6	Jan. 19, 1951A	W	58-51
2	Feb. 26, 1951N Feb. 18, 1966H	W	64-54 77-66
3 4	Dec. 9, 1967H	W	104-89
3	Jan. 16, 1971H Jan. 25, 1973A	W	122-79 47-34
	Dec. 19, 1989H	W	100-62
	Dec. 2, 2007H Dec. 19, 2016H	W	61-45 76-68
2 9			
0	San Diego Stat H-0-0; A-0-1; I		
91	Dec. 29, 1982A	L	85-89
	San Francisco		
67	H-0-0; A-0-1; I Dec. 18, 1976A	N-0-0 L	87-93
		_	01 00
	Santa Clara H-0-0; A-0-0; I		
0	Dec. 29, 1955N	L	59-61
	Dec. 17, 1976N	W	94-80
7	Savannah Stat		
7 5	H-3-0; A-0-0; I Nov. 24, 2002H	N-0-0 W	79-46
1 9	Nov. 20, 2001H	W	93-41
3	Feb. 1, 2004H	W	88-73
2	Seton Hall (
8	H-0-1; A-1-0; I Feb. 3, 1973N	N-2-0 W	80-61
4	Dec. 10, 1977N	W	94-63
32 37	Jan. 18, 1997A Dec. 11, 1999H	W L	67-56 56-79
0 4			
9	Sewanee (3 H-1-1; A-2-1; I		
1	Feb. 18, 1949H	L	35-43
3 58	Feb. 19, 1949H Feb. 17, 1950A	W	47-39 80-59
0	Feb. 18, 1950A	W	85-65
53 36	Dec. 26, 1951N Dec. 17, 1952A	L L	48-58 58-69
7	1	-	

Nov. 24, 2004	н	W	88-65
1404. 24, 2004		**	00-03
	Siena (1-0)		
N= 40 4000	H-1-0; A-0-0; N		00.00
Nov. 18, 1992	Н	W	89-80
	South Alabama	(10-3)	
	H-6-2 A-4-1; N-	0-0	
Jan. 19, 1972	Н	W	105-72
Feb. 7, 1972		W	104-81
Feb. 23, 1973 Feb. 23, 1974		W	86-69 105-63
March 4, 1974		w	96-91
Jan. 22, 1977	Н	W	115-86
Feb. 2, 1978	H	L	56-58
Feb. 6, 1979		L	61-78
Dec. 14, 1988		W	87-82
Jan. 2, 1990 Dec. 16, 2004		W	78-75 83-52
Nov. 20, 2012	H	W	80-39
Nov. 9, 2012		Ĺ	71-76
	South Carolina (H-6-8; A-8-5; N	1 6-14) -2-1	
Jan. 4, 1960		W	93-75
Dec. 17, 1960	A	Ĺ	72-81
lan 28 1969	н	W	87-76
Dec. 30, 1980 Feb. 18, 1981 Dec. 22, 1981 Feb. 22, 1982	H	Ļ	78-80
Feb. 18, 1981	A	L	70-83
Dec. 22, 1981	A	W L	82-77 84-87
Feb. 2, 1983		W	90-85
Feb. 28, 1983		Ľ	76-79
Jan. 3, 1984	H	Ĺ	68-76
Jan. 28, 1984	A	W	87-82
March 8, 1984		W	72-65
Feb. 2, 1985		L	77-92
March 2, 1985		W L	87-75 73-81
Feb. 1, 1986 March 1, 1986	LI	W	68-62
.lan 21 1987	H	L	60-63
Jan. 21, 1987 Feb. 14, 1987 March 6, 1987 Jan. 25, 1988 Feb. 27, 1988	A	w	80-72
March 6, 1987	N	Ĺ	85-86
Jan. 25, 1988	H	L	72-80
Feb. 27, 1988	A	L	78-81
Jan. 26, 1989	A	W	69-67
Feb. 8, 1989 March 11, 1989		W	88-72
Jan. 20, 1990		L VV	80-63 53-56
March 3, 1990	A	w	79-70
Jan. 19, 1991	٨		
	A	W	81-80
March 2, 1991	H	W	70-59
March 2, 1991 March 7, 1991	H N	W	70-59 65-55
March 2, 1991 March 7, 1991 March 21, 2006	H N	W	70-59
March 2, 1991 March 7, 1991 March 21, 2006	HHH buth Carolina-Aik	W W L	70-59 65-55
March 2, 1991 March 7, 1991 March 21, 2006	H H H Duth Carolina-Aik H-1-0; A-0-0; N	W W L sen (1-0)	70-59 65-55 (OT) 68-69
March 2, 1991 March 7, 1991 March 21, 2006	H H H Duth Carolina-Aik H-1-0; A-0-0; N	W W L	70-59 65-55
March 2, 1991 March 7, 1991 March 21, 2006 Sc Jan. 14, 1980	H N N Carolina-Aik H-1-0; A-0-0; N Carolina-Sparta	W W L sen (1-0) -0-0 W	70-59 65-55 (OT) 68-69 82-69
March 2, 1991 March 7, 1991 March 21, 2006 So Jan. 14, 1980	H N Carolina-Aik H-1-0; A-0-0; N Carolina-Sparta H-1-0: A-0-0: N	W W L sen (1-0) -0-0 W	70-59 65-55 (OT) 68-69 82-69
March 2, 1991 March 7, 1991 March 21, 2006 Sc Jan. 14, 1980	H N Carolina-Aik H-1-0; A-0-0; N Carolina-Sparta H-1-0: A-0-0: N	W W L sen (1-0) -0-0 W	70-59 65-55 (OT) 68-69 82-69
March 2, 1991 March 7, 1991 March 21, 2006 So Jan. 14, 1980 South	H N N H Carolina-Aik H-1-0; A-0-0; N H Carolina-Sparta H-1-0; A-0-0; N H Out Carolina-Sparta H-1-0; A-0-0; N H Out Carolina St.	W W L sen (1-0) -0-0 W unburg (1 -0-0 W	70-59 65-55 (OT) 68-69 82-69
March 2, 1991 March 7, 1991 March 21, 2006 So Jan. 14, 1980 South Dec. 4, 1986	H	W W L sen (1-0) -0-0 W unburg (1 -0-0 W	70-59 65-55 (OT) 68-69 82-69 -0)
March 2, 1991 March 7, 1991 March 21, 2006 So Jan. 14, 1980 South	H	W W L sen (1-0) -0-0 W unburg (1 -0-0 W	70-59 65-55 (OT) 68-69 82-69
March 2, 1991 March 7, 1991 March 21, 2006 So Jan. 14, 1980 South Dec. 4, 1986	H N H H H-1-0; A-0-0; N H-1-0; A-0-0; N H H-1-0; A-0-0; N H South Dakota (W W L seen (1-0) -0-0 W snburg (1 -0-0 W ate (1-0) -0-0 W	70-59 65-55 (OT) 68-69 82-69 -0)
March 2, 1991	H N N H Outh Carolina-Aik H-1-0; A-0-0; N H 1 Carolina-Sparta H-1-0; A-0-0; N H outh Carolina St H-1-0; A-0-0; N H South Dakota (H-1-0; A-0-0; N	W W L sen (1-0) -0-0 W snburg (1 -0-0 W ate (1-0) -0-0 W (1-0)	70-59 65-55 (OT) 68-69 82-69 -0) 97-69 81-46
March 2, 1991 March 7, 1991 March 21, 2006 So Jan. 14, 1980 South Dec. 4, 1986	H N N H Outh Carolina-Aik H-1-0; A-0-0; N H 1 Carolina-Sparta H-1-0; A-0-0; N H outh Carolina St H-1-0; A-0-0; N H South Dakota (H-1-0; A-0-0; N	W W L seen (1-0) -0-0 W snburg (1 -0-0 W ate (1-0) -0-0 W	70-59 65-55 (OT) 68-69 82-69 -0)
March 2, 1991	H N N H Carolina-Alk H-1-0; A-0-0; N H 1-0; A-0-0;	W W L sen (1-0) -0-0 W snburg (1-0-0 W ate (1-0) -0-0 W 1-0) -0-0 W te (1-0)	70-59 65-55 (OT) 68-69 82-69 -0) 97-69 81-46
March 2, 1991 March 7, 1991 March 21, 2006 So Jan. 14, 1980 South Dec. 4, 1986 S Nov. 28, 2003 Dec. 5, 1970 S	H N N H H H H 1-0; A-0-0; N H H 1-10; A-0-0; N H 1-10; A-0-0; A-0-0; N H 1-10; A-0-0; A-0-0; A-0-0; N H 1-10; A-0-0;	W W L sen (1-0) -0-0 W snburg (1-0-0 W ate (1-0) -0-0 W 1-0) -0-0 W te (1-0)	70-59 65-55 (OT) 68-69 82-69 97-69 81-46
March 2, 1991	H N N H H H H 1-0; A-0-0; N H H 1-10; A-0-0; N H 1-10; A-0-0; A-0-0; N H 1-10; A-0-0; A-0-0; A-0-0; N H 1-10; A-0-0;	W W L sen (1-0) -0-0 W snburg (1-0-0 W ate (1-0) -0-0 W 1-0) -0-0 W te (1-0)	70-59 65-55 (OT) 68-69 82-69 -0) 97-69 81-46
March 2, 1991 March 7, 1991 March 21, 2006 So Jan. 14, 1980 South Dec. 4, 1986 S Nov. 28, 2003 Dec. 5, 1970 S	H N N H Outh Carolina-Aik H-1-0; A-0-0; N H 1 Carolina-Sparta H-1-0; A-0-0; N H Outh Carolina Str H-1-0; A-0-0; N H South Dakota H-1-0; A-0-0; N H South Dakota Sta H-0-0; A-0-0; N	W W L sen (1-0) -0-0 W snburg (1 -0-0 W ate (1-0) -0-0 W 1-0) W te (1-0) -1-0 W	70-59 65-55 (OT) 68-69 82-69 97-69 81-46
March 2, 1991	H N N H Carolina-Alk H-1-0; A-0-0; N H Carolina-Sparta H-1-0; A-0-0; N H South Dakota (H-1-0; A-0-0; N N N South Dakota Sta H-0-0; A-0-0; N N South Florida (2 H-1-2-2; A-6-8; N South Florida	W W L seen (1-0) -0-0 W subburg (1 -0-0 W ate (1-0) -0-0 W 1-0) -0-0 W te (1-0) -1-0 W	70-59 65-55 (OT) 68-69 82-69 97-69 81-46 125-65 85-70
March 2, 1991 March 7, 1991 March 71, 1991 South Dec. 4, 1986 South Dec. 5, 1970 S March 13, 1951 Jan. 29, 1973	H N N H Outh Carolina-Aik H-1-0; A-0-0; N H Carolina-Sparta H-1-0; A-0-0; N H South Dakota St H-1-0; A-0-0; N H South Dakota St H-0-0; A-0-0; N South Florida (2 H-12-2; A-6-8; N	W W L Left (1-0) W nnburg (1 -0-0-0 W W 1-0-0-0 W W 1-0) -0-0 W W te (1-0) -1-1-0 W 1-1-12 W W 1-1-12 W	70-59 (OT) 68-69 82-69 97-69 81-46 125-65 85-70
March 2, 1991 March 7, 1991 March 71, 1991 South Dec. 4, 1986 South Dec. 5, 1970 S March 13, 1951 Jan. 29, 1973	H N N H Outh Carolina-Aik H-1-0; A-0-0; N H Carolina-Sparta H-1-0; A-0-0; N H South Dakota St H-1-0; A-0-0; N H South Dakota St H-0-0; A-0-0; N South Florida (2 H-12-2; A-6-8; N	W W L L nen (1-0) 0-0 W N Nburg (1 W N-0-0-0 W 1-0) 0-0-0 W 1-10 W 1-12) H-3-2 W L	70-59 65-55 (OT) 68-69 82-69 -0) 97-69 81-46 125-65 85-70 95-53 94-95
March 2, 1991	H N N H H Douth Carolina-Aik H-1-0; A-0-0; N H 1-0; A-0-0; N N South Dakota Sta H-0-0; A-0-0; N N N South Florida (2 H-12-2; A-6-8; N H 1-12-2; A-6-8; N H 1-12-2; A-6-8; N H 1-12-2; A-12-12 H 1-12-2; A-12-2; A-	W W L L see (1-0) W Inburg (1 0-0 W W 1-0) W 1-10) W 1-1-10 W 1-1-12 W W W W W W W W W W W W W	70-59 65-55 (OT) 68-69 82-69 97-69 81-46 125-65 85-70 95-53 94-95 118-84
March 2, 1991	H N N H Outh Carolina-Aik H-1-0; A-0-0; N H Carolina-Sparta H-1-0; A-0-0; N Outh Carolina Str H-1-0; A-0-0; N H South Dakota (H-1-0; A-0-0; N H South Pakota (H-1-0; A-0-0; N H South Florida (H-1-2-2; A-6-8; N H A	W W L L see (1-0) -0-0 W Inburg (1 -0-0 W Inburg (1 -0-0 W W Inburg (1-0) W Inburg (1-0) W W Inburg (1-0) W Inburg (1-	70-59 65-55 (OT) 68-69 82-69 -0) 97-69 81-46 125-65 85-70 95-53 94-95 118-84 77-77
March 2, 1991	H N N H Carolina-Alk H-1-0; A-0-0; N H 1-0; A-0-0; N H 1-0; A-0-0; N H 1-1-0; A-0-0; N H 1-1-0; A-0-0; N H 1-1-0; A-0-0; N N N N N N N N N N N N South Dakota Sta H-0-0; A-0-0; N H 1-1-2: 2; A-6-8; N H A A H H A A H	W W L L see (1-0) W Inburg (1 0-0 W W 1-0) W 1-10) W 1-1-10 W 1-1-12 W W W W W W W W W W W W W	70-59 65-55 (OT) 68-69 82-69 97-69 81-46 125-65 85-70 95-53 94-95 118-84
March 2, 1991	H N N H Douth Carolina-Aik H-1-0; A-0-0; N H 1 Carolina-Sparta H-1-0; A-0-0; N Outh Carolina Sta H-1-0; A-0-0; N H South Dakota (H-1-0; A-0-0; N H South Dakota Sta H-0-0; A-0-0; N N N South Florida (2 H-12-2; A-6-8; N H A A A A A A A A A A A A A A A A A A	W W L L sen (1-0) W nburg (1 0-0-0 W N nburg (1 0-0-0 W V 1-0) W 1-10) W 1-10) W 1-12) W 1-12) W L W L W L W	70-59 65-55 (OT) 68-69 82-69 -0) 97-69 81-46 125-65 85-70 95-53 94-95 118-84 71-77 77-64
March 2, 1991 March 7, 1991 March 71, 1991 South Dec. 4, 1986 South Dec. 5, 1970 S March 13, 1951 Jan. 19, 1973 Jan. 19, 1974 Jan. 15, 1975 Dec. 19, 1976	H N N H Outh Carolina-Alk H-1-0; A-0-0; N H 1-0; A-0-0; N H-1-0; A-0-0; N H 1-0; A-0-0; N N South Dakota Sta H-0-0; A-0-0; N N N South Florida (2 H-12-2; A-6-8; N H A A H H N A A H H	W W L L sen (1-0) W nburg (1 -0-0 W -0-0 W 1-0) -0-0 W 1-0) -0-0 W 1-0) -0-0 W L 1-10 W L L W L W W W W W	70-59 65-55 (OT) 68-69 82-69 -0) 97-69 81-46 125-65 85-70 95-53 94-95 118-84 71-77 77-64 78-71 76-72 88-62
March 2, 1991	H N N H Outh Carolina-Aik H-1-0; A-0-0; N H 1 Carolina-Sparta H-1-0; A-0-0; N H-1-0; A-0-0; N H-1-0; A-0-0; N H South Carolina Sta H-1-0; A-0-0; N H South Dakota Sta H-0-0; A-0-0; N H South Florida (2 H-12-2; A-6-8; N H A H A A H A A A A A A A A A A A A A	W W L	70-59 65-55 (OT) 68-69 82-69 -0) 97-69 81-46 125-65 85-70 95-53 94-95 118-84 71-77 77-64 78-71 76-72 88-62 97-74
March 2, 1991 March 7, 1991 March 71, 1991 March 21, 2006 South Dec. 4, 1986 South Dec. 5, 1970 S March 13, 1951 Jan. 19, 1974 Jan. 19, 1974 Jan. 15, 1975 Dec. 19, 1975 Jan. 19, 1975 Jan. 20, 1976 Jan. 20, 19776	H N N H Carolina-Alk H-1-0; A-0-0; N H Carolina-Sparta H-1-0; A-0-0; N H Outh Carolina St. H-1-0; A-0-0; N H Outh Dakota (H-1-0; A-0-0; N N N N N N N N N N N N N N N N N N N	W W L	70-59 65-55 (OT) 68-69 82-69 -0) 97-69 81-46 125-65 85-70 95-53 94-95 118-84 71-77 77-64 78-71 76-72 88-62 97-74 103-72
March 2, 1991 March 7, 1991 March 71, 1991 March 21, 2006 South Dec. 4, 1986 South Dec. 5, 1970 S March 13, 1951 Jan. 19, 1974 Jan. 19, 1974 Jan. 15, 1975 Dec. 19, 1975 Jan. 19, 1975 Jan. 20, 1976 Jan. 20, 19776	H N N H Carolina-Alk H-1-0; A-0-0; N H Carolina-Sparta H-1-0; A-0-0; N H Outh Carolina St. H-1-0; A-0-0; N H Outh Dakota (H-1-0; A-0-0; N N N N N N N N N N N N N N N N N N N	W W L W L Note (1-0) W Note (1-0) W Note (1-0) W W Note (1-0) W W Note (1-0) W W U 1-0) W U 1-1-0 W U 1-1-1 W U 1-1-1 W U U W W W W W W W W W W W W W W W W W	70-59 65-55 (OT) 68-69 82-69 97-69 81-46 125-65 85-70 95-53 94-95 118-84 71-77 77-64 78-71 76-72 88-62 97-74 103-72 76-67
March 2, 1991 March 7, 1991 March 71, 1991 South Dec. 4, 1986 South Dec. 5, 1970 S March 13, 1951 Jan. 29, 1973 Jan. 19, 1974 Feb. 9, 1974 Jan. 20, 1975 Feb. 28, 1975 Feb. 28, 1975 Feb. 28, 1975 Feb. 29, 1977 Jan. 20, 1977 Feb. 26, 1977 Feb. 26, 1977 Feb. 27, 1976 Feb. 7, 1976 Feb. 7, 1976 Feb. 7, 1976 Feb. 7, 1976 Feb. 28, 1977 Feb. 29, 1977 Feb. 26, 1979	H N N H Outh Carolina-Aik H-1-0; A-0-0; N H Carolina-Sparta H-1-0; A-0-0; N Outh Carolina Str H-1-0; A-0-0; N H South Dakota (H-1-0; A-0-0; N H South Dakota Sta H-0-0; A-0-0; N H South Florida (2 H-12-2; A-6-8; N H A H H A H H N N A A A A A A A A A A	W W L L sen (1-0) -0-0 W unburg (1 -0-0 W white (1-0) -0-0 W te (1-0) -1-0 W L W W W W W W W W W W W W W W W W W	70-59 65-55 (OT) 68-69 82-69 -0) 97-69 81-46 125-65 85-70 95-53 94-95 118-84 71-77 77-64 78-71 76-72 88-62 97-74 103-72 76-67 89-71
March 2, 1991 March 7, 1991 March 71, 1991 South Dec. 4, 1986 South Dec. 5, 1970 S March 13, 1951 Jan. 29, 1973 Jan. 19, 1974 Feb. 9, 1974 Jan. 20, 1975 Feb. 28, 1975 Feb. 28, 1975 Feb. 28, 1975 Feb. 29, 1977 Jan. 20, 1977 Feb. 26, 1977 Feb. 26, 1977 Feb. 27, 1976 Feb. 7, 1976 Feb. 7, 1976 Feb. 7, 1976 Feb. 7, 1976 Feb. 28, 1977 Feb. 29, 1977 Feb. 26, 1979	H N N H Outh Carolina-Aik H-1-0; A-0-0; N H Carolina-Sparta H-1-0; A-0-0; N Outh Carolina Str H-1-0; A-0-0; N H South Dakota (H-1-0; A-0-0; N H South Dakota Sta H-0-0; A-0-0; N H South Florida (2 H-12-2; A-6-8; N H A H H A H H N N A A A A A A A A A A	W W L L sen (1-0) -0-0 W unburg (1 -0-0 W unburg (1 -0-0 W unturg (1 -0-0	70-59 65-55 (OT) 68-69 82-69 97-69 81-46 125-65 85-70 95-53 94-95 118-84 71-77 77-64 78-71 76-72 88-62 97-74 103-72 76-67
March 2, 1991 March 7, 1991 March 71, 1991 March 21, 2006 South Dec. 4, 1986 South Dec. 4, 1986 S Nov. 28, 2003 Dec. 5, 1970 S March 13, 1951 Jan. 29, 1973 Jan. 19, 1974 Feb. 28, 1974 Jan. 20, 1977 Dec. 19, 1975 Dec. 19, 1975 Dec. 6, 1977 Dec. 6, 1977 Dec. 6, 1979 Jan. 7, 1980 Dec. 6, 1979 Jan. 7, 1980 Dec. 6, 1979 Dec. 6, 1979 Jec. 1981	H N N H Outh Carolina-Aik H-1-0; A-0-0; N H 1 Carolina-Sparta H-1-0; A-0-0; N Outh Carolina Stat H-1-0; A-0-0; N H South Dakota (H-1-0; A-0-0; N H South Dakota Sta H-0-0; A-0-0; N N N South Florida (2 H-12-2; A-6-8; N H A A H H N A A H H N A A H N A A H N A A H N A A H N N A A H N N A A H N N A A H N N A A H N N N N	W W L L sen (1-0) W nnburg (1 0-0-0 W nnburg (1 0-0-0 W 1-0) 0-0-0 W 1-0) W te (1-0) 1-1-0 W L W W W W W W W W W W W U L L	70-59 65-55 (OT) 68-69 82-69 97-69 81-46 125-65 85-70 95-53 94-95 118-84 71-77 77-64 78-71 76-72 88-62 97-74 103-72 76-67 88-71 98-71 184-69 67-82 77-90
March 2, 1991 March 7, 1991 March 71, 1991 March 14, 1980 South Dec. 4, 1986 South Dec. 5, 1970 S March 13, 1951 Jan. 29, 1973 Jan 19, 1974 Jan. 15, 1975 Jan. 20, 1976 Jan. 20, 1976 Jan. 20, 1976 Jan. 20, 1977 Feb. 26, 1977 Dec. 6, 1979 Jan. 7, 1980 Dec. 5, 1981 Dec. 1982 Dec. 5, 1981 Dec. 1982	H N N H Outh Carolina-Aik H-1-0; A-0-0; N H O Carolina-Sparta H-1-0; A-0-0; N H N South Carolina St H-1-0; A-0-0; N H South Dakota (H-1-0; A-0-0; N H South Dakota Sta H-0-0; A-0-0; N N South Florida (2 H-12-2; A-6-8; N H A A H A A H A A H A A A A A A A A A	W W L L sen (1-0) W nburg (1 -0-0 W 1-0-0 W 1-0-0 W 1-0-0 W 1-0) U 1-0-0 W L 1-10 W L W W W W W W W W W W W W L L L	70-59 65-55 (OT) 68-69 82-69 97-69 81-46 125-65 85-70 95-53 94-95 118-84 71-77 77-64 78-71 76-67 88-62 97-74 103-72 76-67 98-71 84-69 67-82 77-90 51-53
March 2, 1991 March 7, 1991 March 71, 1991 March 11, 2006 South Dec. 4, 1986 South Dec. 5, 1970 Dec. 5, 1970 March 13, 1951 Jan. 29, 1973 Jan. 19, 1974 Jan. 15, 1975 Feb. 28, 1975 Dec. 19, 1977 Dec. 6, 1977 Dec. 6, 1977 Dec. 6, 1977 Jan. 20, 1977 Dec. 6, 1979 Jan. 7, 1980 Dec. 10, 1982 Feb. 22, 1984 Dec. 10, 1985	H N N H Outh Carolina-Aik H-1-0; A-0-0; N H 1 Carolina-Sparta H-1-0; A-0-0; N Outh Carolina Sta H-1-0; A-0-0; N H South Dakota H-1-0; A-0-0; N H South Dakota Sta H-0-0; A-0-0; N H South Florida (2 H-12-2; A-6-8; N H A H H N N A H H N N A H H A H H N N A H H A H H N N A H H A H H N N A H H A H H A H H N N A H H A H H A H H A H H A H H H H	W W L L sen (1-0) -0-0 W unburg (1-0-0 W unburg (1-0-0-0 W unburg (1-0-0-0-0 W unburg (1-0-0-0-0 W unburg (1-0-0-0-0-0 W unburg (1-0-0-0-0-0 W unburg (1-0-0-0-0-0-0 W unburg (1-0-0-0-0-0 W unburg (1-0-0-0-0-0 W unburg (1-0-0-0-0-0-0 W unburg (1-0-0-0-0-0-0 W unburg (1-0-0-0-0-0-0 W unburg (1-0-0-0-0-0 W unburg (1-0-0-0-0-0-0 W unburg (1-0-0-0-0-0 W unburg (1-0-0-0-0-0-0 W unburg (1-0-0-0-0-0-0 W unburg (1-0-0-0-0-0-0 W unburg (1-0-0-0-0-0-0-0-0-0 W unburg (1-0-0-0-0-0-0-0-0-0-0-0-0 W unburg (1-0-0-0-0-0-0-0-0-0-0-0-0-0-0-0-0-0-0-0	70-59 65-55 (OT) 68-69 82-69 -0) 97-69 81-46 125-65 85-70 95-53 94-95 118-84 71-77 77-64 78-71 76-72 88-62 97-74 103-72 76-67 89-71 84-69 96-82 277-90 51-53 54-56
March 2, 1991 March 7, 1991 March 71, 1991 March 21, 2006 South Dec. 4, 1986 South Dec. 4, 1986 S Nov. 28, 2003 Dec. 5, 1970 S March 13, 1951 Jan. 19, 1974 Jan. 15, 1975 Jan. 19, 1974 Feb. 28, 1975 Dec. 19, 1975 Jan. 20, 1976 Jan. 20, 1976 Jan. 20, 1976 Jan. 7, 1980 Dec. 5, 1981 Dec. 10, 1982 Feb. 22, 1984 Jan. 3, 1985 Feb. 22, 1984 Jan. 9, 1985 Jan. 9, 1985 Feb. 22, 1984 Jan. 9, 1985 Feb. 1982 Feb. 1982 Feb. 1987	H N N H Carolina-Alk H-1-0; A-0-0; N H Carolina-Sparta H-1-0; A-0-0; N H Outh Carolina St. H-1-0; A-0-0; N H Outh Dakota (H-1-0; A-0-0; N N N N N N N N N N N N N N N N N N N	W W L L sen (1-0) W nburg (1 0-0-0 W 1-0) 0-0 W 1-0) 0-0 W 1-0) 0-0 W L 1-0) 1-0 W L W W W W W W W W W W W W W W W W W W	70-59 65-55 (OT) 68-69 82-69 97-69 81-46 125-65 85-70 95-53 94-95 118-94 71-77 77-64 78-71 76-67 88-72 97-74 103-72 76-67 89-71 84-69 67-82 77-90 51-53 54-56 83-78
March 2, 1991 March 7, 1991 March 71, 1991 March 11, 1991 South Dec. 4, 1986 South Dec. 4, 1986 S Nov. 28, 2003 Dec. 5, 1970 S March 13, 1951 Jan. 19, 1974 Jan. 15, 1975 Feb. 28, 1974 Jan. 15, 1975 Feb. 28, 1975 Dec. 19, 1975 Dec. 10, 1976 Feb. 7, 1976 Jan. 20, 1977 Dec. 5, 1981 Dec. 10, 1982 Feb. 22, 1984 Jan. 16, 1988 Jan. 18, 1988 Jan. 16, 1988 Jan. 16, 1988 Jan. 18, 1988 Jan. 18, 1985 Jan. 16, 1988 Jan. 1989 Jan.	H N N H Outh Carolina-Aik H-1-0; A-0-0; N H 1 Carolina-Sparta H-1-0; A-0-0; N H Outh Carolina Stat H-1-0; A-0-0; N South Dakota (H-1-0; A-0-0; N H South Dakota Sta H-0-0; A-0-0; N N South Florida (2 H-12-2; A-6-8; N H A H A H A H A H H A H A H H A H A H	W W L L sen (1-0) -0-0 W unburg (1 -0 W unburg (1	70-59 65-55 (OT) 68-69 82-69 97-69 81-46 125-65 85-70 95-53 94-95 118-84 71-77 77-64 78-71 76-72 88-62 97-74 103-72 76-67 89-71 84-69 67-82 77-90 51-53 54-56 83-78 86-70
March 2, 1991 March 7, 1991 March 7, 1991 March 11, 2006 South Dec. 4, 1986 South Dec. 4, 1986 South Dec. 5, 1970 S March 13, 1951 Jan. 29, 1973 Jan 19, 1974 Feb. 9, 1974 Jan. 15, 1975 Feb. 28, 1975 Jan. 20, 1976 Feb. 7, 1976 Jan. 20, 1977 Feb. 26, 1977 Dec. 6, 1979 Jan. 7, 1980 Dec. 5, 1981 Dec. 10, 1982 Jan. 16, 1982 Jan. 16, 1983 Jan. 16, 1985 Jan. 16, 1989 Jan. 16, 1987 Jan. 16, 1988 Jan. 16, 1987 Jan. 16, 1988 Jan. 16, 1989 Dec. 20, 1988 Jan. 16, 1989 Dec. 20, 1988 Dec. 16, 1989	H N N H Outh Carolina-Aik H-1-0; A-0-0; N H OCAROlina Stat H-1-0; A-0-0; N H South Dakota (H H-1-0; A-0-0; N H South Dakota (H H-1-0; A-0-0; N H South Dakota Stat H-0-0; A-0-0; N H South Florida (2 H-12-2; A-6-8; N H A H A H A H A H A A H A A H A A A A	W W L L sen (1-0) W nburg (1 0-0-0 W 1-0) 0-0 W 1-0) 0-0 W 1-0) 0-0 W L 1-0) 1-0 W L W W W W W W W W W W W W W W W W W W	70-59 65-55 (OT) 68-69 82-69 97-69 81-46 125-65 85-70 95-53 94-95 118-94 71-77 77-64 78-71 76-67 88-72 97-74 103-72 76-67 89-71 84-69 67-82 77-90 51-53 54-56 83-78
March 2, 1991 March 7, 1991 March 71, 1991 March 11, 1991 South Dec. 4, 1986 South Dec. 4, 1986 Nov. 28, 2003 Dec. 5, 1970 S March 13, 1951 Jan. 29, 1973 Jan. 19, 1974 Feb. 9, 1974 Jan. 15, 1975 Dec. 19, 1975 Dec. 19, 1975 Dec. 19, 1975 Dec. 6, 1979 Jan. 20, 1977. Feb. 28, 1977 Dec. 6, 1979 Jan. 20, 1977. Feb. 28, 1977 Dec. 6, 1979 Jan. 7, 1980 Dec. 10, 1982 Feb. 16, 1987 Jan. 16, 1988 Dec. 20, 1988 Dec. 20, 1988 Dec. 20, 1988 Dec. 16, 1989 Dec. 20, 1988 Dec. 16, 1989 Dec. 1988 Dec. 16, 1989 Dec. 1988 Dec. 16, 1989 Dec. 1988 Dec. 16, 1989	H N N H Outh Carolina-Aik H-1-0; A-0-0; N I Carolina-Sparta H-1-0; A-0-0; N Outh Carolina Stat H-1-0; A-0-0; N H South Dakota (H-1-0; A-0-0; N H South Dakota Sta H-0; A-0-0; N H South Florida (2 H-12-2; A-6-8; N H A A H A H A A H A H A A H A A H A A H A A H A A H A A H A A H A A H A A H A A H A A H A A H A A A H A A H A A H A A H A A H A A H A A H A A H A A H A A H A A H A A H A A H A A H A A H A A H A A H A A H A A H A A A H A A H A A H A A H A A H A A A H A A A H A A H A A A H A A A H A A A H A A A H A A A H A A A H A A A H A A A H A A H A A A H A A H A A A H A A H A A H A A H A A H A A H A A H A A H A A H A A H A A H A A H A H A A H A H A A H A A H A H A A H A A H A A H A A H A H A A H A H A H A A H H A A H H A A H H A A H H A A H H A A H H A A H H A H H A H H A H H A H	W W L L sen (1-0) W nburg (1 0-0-0 W nburg (1 0-0-0 W 1-0) 0-0-0 W te (1-0) 1-0 U U U U U W W W W W W W W W W W W W W	70-59 65-55 (OT) 68-69 82-69 97-69 81-46 125-65 85-70 95-53 94-95 118-84 71-77 77-64 78-71 76-72 88-62 97-74 103-72 76-67 99-71 94-69 67-82 77-90 51-53 54-56 83-78 86-70
March 2, 1991 March 7, 1991 March 71, 1991 March 11, 1991 South Dec. 4, 1986 South Dec. 4, 1986 Nov. 28, 2003 Dec. 5, 1970 S March 13, 1951 Jan. 29, 1973 Jan. 19, 1974 Feb. 9, 1974 Jan. 15, 1975 Dec. 19, 1975 Dec. 19, 1975 Dec. 19, 1975 Dec. 6, 1979 Jan. 20, 1977. Feb. 28, 1977 Dec. 6, 1979 Jan. 20, 1977. Feb. 28, 1977 Dec. 6, 1979 Jan. 7, 1980 Dec. 10, 1982 Feb. 16, 1987 Jan. 16, 1988 Dec. 20, 1988 Dec. 20, 1988 Dec. 20, 1988 Dec. 16, 1989 Dec. 20, 1988 Dec. 16, 1989 Dec. 1988 Dec. 16, 1989 Dec. 1988 Dec. 16, 1989 Dec. 1988 Dec. 16, 1989	H N N H Outh Carolina-Aik H-1-0; A-0-0; N I Carolina-Sparta H-1-0; A-0-0; N Outh Carolina Stat H-1-0; A-0-0; N H South Dakota (H-1-0; A-0-0; N H South Dakota Sta H-0; A-0-0; N H South Florida (2 H-12-2; A-6-8; N H A A H A H A A H A H A A H A A H A A H A A H A A H A A H A A H A A H A A H A A H A A H A A H A A A H A A H A A H A A H A A H A A H A A H A A H A A H A A H A A H A A H A A H A A H A A H A A H A A H A A H A A H A A A H A A H A A H A A H A A H A A A H A A A H A A H A A A H A A A H A A A H A A A H A A A H A A A H A A A H A A A H A A H A A A H A A H A A A H A A H A A H A A H A A H A A H A A H A A H A A H A A H A A H A A H A H A A H A H A A H A A H A H A A H A A H A A H A A H A H A A H A H A H A A H H A A H H A A H H A A H H A A H H A A H H A A H H A H H A H H A H H A H	W W L L sen (1-0) W nburg (1 0-0-0 W 1-0) 0-0 W 1-0) 0-0 W 1-0) 0-0 W L 1-0) 1-0 W L W W W W W W W W W W W W W W W W W W	70-59 65-55 (OT) 68-69 82-69 97-69 81-46 125-65 85-70 95-53 94-95 118-84 71-77 77-64 78-71 76-72 88-62 97-74 103-72 77-66 67-82 77-90 51-53 54-69 67-82 77-90 51-53 54-69 68-70 113-81 86-70
March 2, 1991 March 7, 1991 March 71, 1991 March 11, 1991 South Dec. 4, 1986 South Dec. 4, 1986 Nov. 28, 2003 Dec. 5, 1970 S March 13, 1951 Jan. 29, 1973 Jan. 19, 1974 Feb. 9, 1974 Jan. 15, 1975 Dec. 19, 1975 Dec. 19, 1975 Dec. 19, 1975 Dec. 6, 1979 Jan. 20, 1977. Feb. 28, 1977 Dec. 6, 1979 Jan. 20, 1977. Feb. 28, 1977 Dec. 6, 1979 Jan. 7, 1980 Dec. 10, 1982 Feb. 16, 1987 Jan. 16, 1988 Dec. 20, 1988 Dec. 16, 1989 Dec. 1989 Dec. 1988 Dec. 16, 1989 Dec. 1988 Dec. 16, 1989 Dec. 1988 Dec. 16, 1989	H N N H Outh Carolina-Aik H-1-0; A-0-0; N I Carolina-Sparta H-1-0; A-0-0; N Outh Carolina Stat H-1-0; A-0-0; N H South Dakota (H-1-0; A-0-0; N H South Dakota Sta H-0; A-0-0; N H South Florida (2 H-12-2; A-6-8; N H A A H A H A A H A H A A H A A H A A H A A H A A H A A H A A H A A H A A H A A H A A H A A H A A A H A A H A A H A A H A A H A A H A A H A A H A A H A A H A A H A A H A A H A A H A A H A A H A A H A A H A A H A A A H A A H A A H A A H A A H A A A H A A A H A A H A A A H A A A H A A A H A A A H A A A H A A A H A A A H A A A H A A H A A A H A A H A A A H A A H A A H A A H A A H A A H A A H A A H A A H A A H A A H A A H A H A A H A H A A H A A H A H A A H A A H A A H A A H A H A A H A H A H A A H H A A H H A A H H A A H H A A H H A A H H A A H H A H H A H H A H H A H	W W L L sen (1-0) -0-0 W unburg (1 -0-0 -0 W) ate (1-0) -0-0 W 4 -0-0 W 4 -0-0 W 4 -0-0 W 4 -0-0 W 4 -0-0 W 4 -0-0 W 4 -0-0 W 4 -0-0 W 5 -0-0 W 6 -0-0 W 6 -0-0 W 7 -0-0 W 8 -0-0 W 8 -0-0 W 9 W 9 W 9 W 9 W 9 W 9 W 9 W 9 W 9 W 9	70-59 65-55 (OT) 68-69 82-69 -0) 97-69 81-46 125-65 85-70 95-53 94-95 118-84 71-77 77-64 78-71 76-72 88-62 97-74 103-72 76-67 89-71 84-69 67-82 77-90 51-53 54-56 83-78 86-70 113-81 78-72 88-72 88-70 113-81 78-72 88-72 88-70 113-81 78-72 88-72 88-70 113-81 88-70
March 2, 1991 March 7, 1991 March 7, 1991 March 11, 2006 South Dec. 4, 1986 South Dec. 4, 1986 South Dec. 5, 1970 S March 13, 1951 Jan. 29, 1973 Jan 19, 1974 Feb. 9, 1974 Jan. 15, 1975 Feb. 28, 1975 Jan. 20, 1976 Feb. 7, 1976 Jan. 20, 1977 Feb. 26, 1977 Dec. 6, 1979 Jan. 7, 1980 Dec. 5, 1981 Dec. 10, 1982 Jan. 16, 1982 Jan. 16, 1983 Jan. 16, 1985 Jan. 16, 1989 Jan. 16, 1987 Jan. 16, 1988 Jan. 16, 1987 Jan. 16, 1988 Jan. 16, 1989 Dec. 20, 1988 Jan. 16, 1989 Dec. 20, 1988 Dec. 16, 1989	H N N H Outh Carolina-Aik H-1-0; A-0-0; N I Carolina-Sparta H-1-0; A-0-0; N Outh Carolina Stat H-1-0; A-0-0; N H South Dakota (H-1-0; A-0-0; N H South Florida (2 H-12-2; A-6-8; N H A H H N N A H H N N A H H A H H A H A	W W L L sen (1-0) W nburg (1 0-0-0 W 1-0) 0-0 W 1-0) 0-0 W 1-0) 0-0 W L 1-0) 1-0 W L W W W W W W W W W W W W W W W W W W	70-59 65-55 (OT) 68-69 82-69 97-69 81-46 125-65 85-70 95-53 94-95 118-84 71-77 77-64 78-71 76-72 88-62 97-74 103-72 77-66 67-82 77-90 51-53 54-69 67-82 77-90 51-53 54-69 68-70 113-81 86-70

Shawnee State (1-0) H-1-0; A-0-0; N-0-0

SERIES RECORDS

SERIES RECORDS - GAME-BY-GAME

SERIES REC	ORDS – C	SAME	-BY-GAME		
Jan. 31, 1998A	L	68-70	Jan. 6, 1968A	W	72-60
Feb. 2, 1999H	W	77-66	Feb. 29, 1968H	W	111-81
Jan. 8, 2000A	L L	55-66 54-69	Feb. 10, 1969H	W	95-67
Dec. 7, 2000H Jan. 2, 2002A	W	78-74	Feb. 26, 1970A Jan. 18, 1971H	W	94-64 78-71
Nov. 18, 2007N	Ë	67-68	Dec. 6, 1971A	W	49-47
Dec. 20, 2014N	W	75-62	Feb. 26, 1972N	W	90-54
04l4 Mi-	04-4- (4.0)		Jan. 17, 1973H	W	84-67
	souri State (1-0) -0-0; N-0-0		March 5, 1975A Dec. 11, 1975H	L W	54-63 81-71
Dec. 22, 1994H	W W	100-75	Feb. 12, 1977A	W	87-80
Dec. 13, 2015H	W	75-58	Jan. 12, 1987H	W	83-75
			Dec. 16, 1987N	W	80-67
	Louisiana (2-0)		Dec. 9, 1988H	W	91-74 92-83
Dec. 10, 2006H	-0-0; N-0-0 W	88-62	Dec. 22, 1989H Jan. 14, 1991N	W	69-64
Dec. 13, 2015H	W	75-58	Dec. 18, 2002H	W	93-76
			Dec. 30, 2003A	W	87-72
	alifornia (2-2)		Dec. 23, 2004H	W	71-61
H-1-U; A- Dec. 21, 1968H	-0-1; N-1-1 W	70-68	Dec. 20, 2005H Dec. 5, 2006A	W	75-57 82-63
Jan. 3, 1970A	L VV	68-71	Nov. 30, 2007H	W	72-59
Dec. 18, 1970N	Ĺ	85-94	Nov. 20, 2008H	W	79-77
March 14, 1991N	W	75-72	Nov. 18, 2009H	W	80-38
0 11			Dec. 15, 2010H	W	97-63
	Illinois (1-1) -0-1; N-0-0		Nov. 16, 2011H Dec. 22, 2014H	W	79-66 63-59
Jan. 27, 1973H	W	78-73	Dec. 22, 2014	**	03-03
Jan. 21, 1974A	L	73-77	Steubenville	(0-1)	
C4h M	-4111-4 (4 0)		H-0-0; A-0-1;		04.70
	ethodist (1-0) -0-0; N-0-0		Dec. 3, 1956A	L	64-79
Nov. 14, 2006H	W	59-52	Syracuse (
0 (1 18)			H-1-1; A-1-4;		00.00
	ssissippi (17-8) 5-6; N-1-0		Feb. 3, 1990N Feb. 18, 1991A	L	69-90 79-88
Dec. 11, 1951A	-3-0, N-1-0 L	83-84	Dec. 3, 1991N	Ĺ	71-89
Dec. 14, 1951H	L	70-78	March 12, 1997A	W	82-67
Feb. 18, 1957H	W	81-72	March 9, 2014H	L	74-58
Jan. 6, 1959H	W	65-62	Jan. 11, 2015A	L	57-70
Jan. 9, 1960A Dec. 7, 1970N	L W	78-87 117-84	Feb. 11, 2016A March 5, 2016H	L W	72-85 78-73
Jan. 13, 1983H	W	71-65	Jan. 28, 2017A	Ľ	72-82
Jan. 29, 1983A	W	94-82			
Jan. 7, 1984A	W	83-64	Tampa (31		
Feb. 4, 1984H Jan. 26, 1985A	W L	78-74 63-77	H-20-0; A-11-6 Jan. 15, 1949A	i; N-0-2 L	56-58
Feb. 11, 1985H	w	91-79	Feb. 2, 1949A	w	60-58
Jan. 18, 1986H	Ĺ	92-94	March 1, 1949N	Ĺ	47-56
Feb. 8, 1986A	L	96-102	Jan. 12, 1950A	L	60-80
Jan. 14, 1987A	W	95-74	Feb. 11, 1950H	W	58-56
Feb. 28, 1987H Feb. 13, 1988H	W	117-102 83-75	Jan. 17, 1951H Jan. 25, 1951A	W L	80-69 66-76
March 5, 1988A	W	87-83	Jan. 15, 1952A	W	72-66
Jan. 7, 1989H	W	104-79	Feb. 15, 1952H	W	79-60
March 4, 1989A	W	81-78	Feb. 29, 1952N	L	57-78
Jan. 6, 1990H	W	113-82	Jan. 12, 1953A	L	73-77
Jan. 31, 1990A Jan. 5, 1991A	L L	72-84 72-84	Feb. 14, 1953H Jan. 6, 1954H	W	83-74 74-58
Feb. 26, 1991H	w	85-83	Jan. 12, 1954A	W	73-63
Dec. 6, 2016H	W	98-49	Dec. 14, 1954H	W	90-62
			Jan. 8, 1955A	W	96-61
	niversity (1-0)		Dec. 13, 1955A	W	89-67
Dec. 6, 1991H	-0-0; N-0-0 W	95-75	Feb. 7, 1956H Feb. 2, 1957A	W	88-73 82-67
200.0, 1001	••	00.10	Feb. 25, 1957H	W	88-57
	Hill (3-3)		Jan. 9, 1958H	W	72-53
	-1-2; N-0-0		Feb. 24, 1958A	L	56-79
Dec. 10, 1947 H Jan. 24, 1948 A	W L	39-36 54-76	Jan. 14, 1960H Feb. 1, 1960A	W L	72-67 68-83
Dec. 19, 1951 A	Ĺ	54-64	Dec. 1, 1960H	W	88-60
Dec. 19, 1953H	Ĺ	60-69	Feb. 24, 1961 A	W	116-95
Jan. 18, 1955A	W	81-72	Feb. 12, 1962H	W	91-71
Dec. 9, 1958H	W	100-70	Feb. 26, 1962H	W	123-92
Stetso	n (42-11)		Dec. 1, 1962H Feb. 25, 1963A	W	92-60 80-58
	-13-7; N-4-0		Dec. 21, 1963H	W	107-61
Jan. 13, 1948A	L	56-65	Feb. 20, 1965A	W	71-64
Feb. 24, 1948H	W	41-38	Dec. 6, 1965H	W	121-57
Jan. 5, 1949A Jan. 14, 1949A	W	49-40 40-36	Feb. 26, 1966A Jan. 30, 1967H	W	99-70 109-72
Jan. 28, 1950H	ï	61-70	Feb. 27, 1967A	W	87-84
Jan. 12, 1951H	L	66-67	Nov. 28, 1983H	W	83-70
Jan. 27, 1951A	L	53-71	Nov. 26, 1984H	W	89-52
March 2, 1951N Feb. 7, 1952A	W L	65-58 48-58	Nov. 28, 1985H	W	86-62
Feb. 23, 1952H	Ĺ	64-66	Temple (1	-3)	
Feb. 10, 1953A	W	83-79	H-0-1; A-0-1;	N-1-1	
Feb. 25, 1953A	W	76-66	Dec. 20, 1992N	W	91-80
March 5, 1953H Dec. 18, 1953H	L W	81-94 74-71	Dec. 14, 1998 A Nov. 29, 1999H	L L	(OT) 66-75 58-69
Jan. 16, 1954A	L VV	60-82	Nov. 24, 2016N	L	86-89
Dec. 18, 1954H	W	94-79	,	-	-0 00
Jan. 29, 1955A	W	84-73	Tennessee		
Feb. 28, 1955H	W	86-77	H-1-0; A-1-4;		E7 74
Dec. 10, 1955H Feb. 20, 1956A	W	71-78 89-84	Dec. 9, 1957 A Jan. 4, 1961 A	L L	57-74 68-70
Jan. 14, 1957A	Ë	70-97	Dec. 16, 1961A	w	69-62
Jan. 19, 1957H	W	104-86	Jan. 2, 1963A	Ļ	65-66
Jan. 16, 1958H	W	77-60 01-08	Dec. 22, 1964N	L W	43-65
Feb. 21, 1959 A Feb. 9, 1963H	L W	91-98 73-57	Dec. 30, 1986N Dec. 19, 1987A	VV L	91-90 78-81
Feb. 27, 1964A	W	80-60	Jan. 15, 1989H	w	101-90

Tennessee-Chattanoog	a (2-0)	
H-1-0; A-1-0; N-0-0		
Jan. 3, 1963A	W	72-55 111-70
Feb. 1, 1975H	VV	111-70
Tennessee-Martin (3		
H-3-0; A-0-0; N-0-0	W	00.70
Dec. 18, 1984H Dec. 22, 2009H	W	90-73 95-68
Nov. 17, 2013H	W	89-61
	•	
Tennessee State (1- H-1-0; A-0-0; N-0-0		
Dec. 17, 1996H	W	100-62
Tannasaa Tash (2	0)	
Tennessee Tech (2- H-2-0; A-0-0; N-0-0		
Dec. 2, 1957H	W	74-71
Dec. 16, 2008H	W	69-59
Texas (2-0)		
H-1-0; A-1-0; N-0-0		
Dec. 27, 1969H	W	82-61
Dec. 1, 1970A	VV	80-78
Texas A&M (3-1)		
H-0-1; A-1-0; N-2-0 Dec. 13, 1956H	L	74-83
Jan. 4, 1974N	W	99-79
Dec. 16, 1977 A	W	100-77
March 18, 2011N	W	57-50
Texas A&M-Corpus Chris	sti (3-1)	
H-3-1; A-0-0; N-0-0		
Jan. 6, 2003H	W	72-56
Nov. 22, 2004 H Jan. 3, 2009 H	L W	67-70 69-48
Jan. 4, 2010H	W	95-54
Texas Christian (1-	2)	
H-0-0; A-0-1; N-1-1		
Dec. 12, 1963 A	L	60-66
March 13, 1998N Nov. 28, 2004N	W L	96-87 70-71
		10-11
Texas Pan American		
(Formerly known as Pan A H-1-0; A-1-0; N-0-0		
Dec. 23, 1970A	W	95-90
lon 24 4072 LI		400.00
Jan. 31, 1972H	W	109-83
		109-83
Texas Southern (2- H-2-0; A-0-0; N-0-0	0)	109-83
Texas Southern (2- H-2-0; A-0-0; N-0-0 Nov. 19, 2004	0) W	71-62
Texas Southern (2- H-2-0; A-0-0; N-0-0	0)	
Texas Southern (2- H-2-0; A-0-0; N-0-0 Nov. 19, 2004H Dec. 7, 2005H Toledo (3-0)	w W	71-62
Texas Southern (2- H-2-0; A-0-0; N-0-0 H-2-0; A-0-0; N-0-0 H-1-0; A-1-0; N-1-0 H-1-0; A-1-0; N-1-0	w w	71-62 90-59
Texas Southern (2-H-2-0; A-0-0; N-0-0 H-2-0; A-0-0; N-0-0 H Dec. 7, 2005 H Toledo (3-0) H-1-0; A-1-0; N-1-0 Nov. 26, 1976 N	w W	71-62
Texas Southern (2- H-2-0; A-0-0; N-0-0 H-2-0; A-0-0; N-0-0 H-1-0; A-1-0; N-1-0 H-1-0; A-1-0; N-1-0	W W	71-62 90-59 70-66
Texas Southern (2-H-2-0; A-0-0; N-0-0 H-2-0; A-0-0; N-0-0 H Dec. 7, 2005	W W W	71-62 90-59 70-66 94-91
Texas Southern (2-H-2-0; A-0-0; N-0-0 H-2-0; A-0-0; N-0-0 H-2-0; A-0-0; N-0-0 H-1-0; A-1-0; N-1-0 Nov. 26, 1976 N March 7, 1980 A March 13, 2007 H Troy State (8-1) H-6-0; A-2-1; N-0-0	W W W	71-62 90-59 70-66 94-91 77-61
Texas Southern (2-H-2-0; A-0-0; N-0-0-1) Nov. 19, 2004 H Dec. 7, 2005 H Toledo (3-0) H-1-0; A-1-0; N-1-0 Nov. 26, 1976 N March 7, 1980 A March 13, 2007 H Troy State (8-1) H-6-0; A-2-1; N-0-0 Dec. 12, 1947 H	W W W W W	71-62 90-59 70-66 94-91 77-61
Texas Southern (2-H-2-0; A-0-0; N-0-0-1) Nov. 19, 2004	W W W	71-62 90-59 70-66 94-91 77-61
Texas Southern (2-H2-0; A-0-0; N-0-0-1) Nov. 19, 2004	W W W W W W W	71-62 90-59 70-66 94-91 77-61 57-37 48-49 68-64 63-45
Texas Southern (2-H-2-0; A-0-0; N-0-0-0) Nov. 19, 2004 H Dec. 7, 2005 H Toledo (3-0) H-1-0; A-1-0; N-1-0 Nov. 26, 1976 N March 7, 1980 A March 13, 2007 H Troy State (8-1) H-6-0; A-2-1; N-0-0 Dec. 12, 1947 A Dec. 15, 1948 A Dec. 15, 1948 A Jan. 21, 1949 H Dec. 10, 1949 H	W W W W W W W W W W W W W W W W W W W	71-62 90-59 70-66 94-91 77-61 57-37 48-49 68-64 63-45 61-27
Texas Southern (2-H-2-0; A-0-0; N-0-0-1) Nov. 19, 2004	W W W W W W W	71-62 90-59 70-66 94-91 77-61 57-37 48-49 68-64 63-45
Texas Southern (2-H-2-0; A-0-0; N-0-0-1) Nov. 19, 2004	W W W W W W W W W W W W W W W W W W W	71-62 90-59 70-66 94-91 77-61 57-37 48-49 68-64 63-45 61-27 79-71 90-65 83-69
Texas Southern (2-H2-0; A-0-0; N-0-0-1) Nov. 19, 2004 H Dec. 7, 2005 H Toledo (3-0) H-1-0; A-1-0; N-1-0 Nov. 26, 1976 N March 7, 1980 A March 13, 2007 H Troy State (8-1) H-6-0; A-2-1; N-0-0 Dec. 12, 1947 H Jan. 30, 1948 A Jan. 21, 1949 H Dec. 10, 1949 H	W W W W W W W W W W W W W W W W W W W	71-62 90-59 70-66 94-91 77-61 57-37 48-49 68-64 63-45 61-27 79-71 90-65
Texas Southern (2-H2-0; A-0-0; N-0-0-1) Nov. 19, 2004 H Dec. 7, 2005 H Toledo (3-0) H-1-0; A-1-0; N-1-0 Nov. 26, 1976 N March 7, 1980 A March 13, 2007 H Troy State (8-1) H-6-0; A-2-1; N-0-0 Dec. 12, 1947 H Jan. 30, 1948 A Jan. 21, 1949 H Dec. 10, 1949 H Dec. 10, 1949 H Dec. 10, 1949 H Dec. 10, 1949 H Dec. 11, 1977 H Dec. 1, 1977 H Dec. 1, 1977 H	W W W W W W W W W W W W W W W W W W W	71-62 90-59 70-66 94-91 77-61 57-37 48-49 68-64 63-45 61-27 79-71 90-65 83-69
Texas Southern (2-H2-0; A-0-0; N-0-0-1) Nov. 19, 2004	W W W W W W W W W W W W W W W W W W W	71-62 90-59 70-66 94-91 77-61 57-37 48-49 68-64 63-45 61-27 79-71 90-65 83-69 110-82
Texas Southern (2-H-2-0; A-0-0; N-0-0-1) Nov. 19, 2004	W W W W W W W W W W W W W W W W W W W	71-62 90-59 70-66 94-91 77-61 57-37 48-49 68-64 63-45 61-27 79-71 90-65 83-69
Texas Southern (2-H-2-0; A-0-0; N-0-0-1) Nov. 19, 2004 H Dec. 7, 2005 H Toledo (3-0) Nov. 26, 1976 N March 7, 1980 A March 13, 2007 H Troy State (8-1) H-6-0; A-2-1; N-0-0-1 Dec. 12, 1947 H Jan. 30, 1948 A Dec. 15, 1948 A Jan. 21, 1949 H Dec. 10, 1949 H Feb. 15, 1956 A Feb. 11, 1957 H Tulane (23-12) H-12-3; A-8-9; N-3-4 Feb. 11, 1967 A	W W W W W W W W W W W W W W W W W W W	71-62 90-59 70-66 94-91 77-61 57-37 48-49 68-64 63-45 61-27 90-65 83-69 110-82
Texas Southern (2-H2-0; A-0-0; N-0-0-1) Nov. 19, 2004 H Dec. 7, 2005 H Toledo (3-0) H-1-0; A-1-0; N-1-0 Nov. 26, 1976 N March 7, 1980 A March 13, 2007 H Troy State (8-1) H-6-0; A-2-1; N-0-0 Dec. 12, 1947 H Jan. 30, 1948 A Dec. 15, 1948 A Jan. 21, 1949 H Dec. 10, 1949 H Dec. 10, 1949 H Dec. 10, 1949 H Dec. 11, 1977 H Dec. 1, 1967 A Feb. 11, 1967 A Jan. 14, 1967 A Jan. 18, 1969 A	W W W W W W W W W W W W W W W W W W W	71-62 90-59 70-66 94-91 77-61 57-37 48-49 68-64 63-45 61-27 79-71 98-69 110-82 85-87 100-90 97-94 99-90
Texas Southern (2-H-2-0; A-0-0; N-0-0-1) Nov. 19, 2004 H Dec. 7, 2005 H Toledo (3-0) Nov. 26, 1976 N March 7, 1980 A March 13, 2007 H Troy State (8-1) H-6-0; A-2-1; N-0-0-1 Jan. 30, 1948 A Jan. 21, 1949 H Dec. 10, 1949 H Dec. 10, 1949 H Feb. 15, 1956 H Jan. 8, 1977 H Tulane (23-12) H-12-3; A-8-9; N-3-4 Feb. 11, 1967 H A Jan. 14, 1967 H Jan. 18, 1969 A Jan. 18, 1969 H Jan. 17, 1970 H Jan. 18, 1969 H Jan. 17, 1970 H Jeb. 1, 1977 H Jan. 18, 1969 H Jan. 18, 1969 H Jan. 17, 1970 H	W W W W W W W W W W W W W W W W W W W	71-62 90-59 70-66 94-91 77-61 57-37 48-49 68-64 63-45 61-27 90-65 83-69 110-82
Texas Southern (2-H2-0; A-0-0; N-0-0-1) Nov. 19, 2004 H Dec. 7, 2005 H Toledo (3-0) H-1-0; A-1-0; N-1-0 Nov. 26, 1976 N March 7, 1980 A March 13, 2007 H Troy State (8-1) H-6-0; A-2-1; N-0-0 Dec. 12, 1947 H Jan. 30, 1948 A Dec. 15, 1948 A Jan. 21, 1949 H Dec. 10, 1949 H Dec. 10, 1949 H Dec. 10, 1949 H Dec. 11, 1977 H Jan. 8, 1977 H Jan. 8, 1977 H Jan. 8, 1969 A Jan. 14, 1967 H Jan. 8, 1969 H Jan. 17, 1970 A Feb. 14, 1970 A Feb. 14, 1977 H Feb. 15, 1969 H Jan. 17, 1970 A Feb. 14, 1977 H Feb. 14, 1977 H Feb. 15, 1969 H Jan. 17, 1970 A Feb. 14, 1977 H	W W W W W W W W W W W W W W W W W W W	71-62 90-59 70-66 94-91 77-61 57-37 48-49 68-64 61-27 79-71 90-65 83-69 97-94 100-90 97-94 102-77 112-77 112-77
Texas Southern (2-H2-0; A-0-0; N-0-0-1) Nov. 19, 2004 H Dec. 7, 2005 H Toledo (3-0) H-1-0; A-1-0; N-1-0 Nov. 26, 1976 N March 7, 1980 A March 13, 2007 H Troy State (8-1) H-6-0; A-2-1; N-0-0 Dec. 12, 1947 H Jan. 30, 1948 A Dec. 15, 1948 A Jan. 21, 1949 H Dec. 10, 1949 H Dec. 10, 1949 H Dec. 10, 1949 H Dec. 11, 1977 H Jan. 8, 1977 H Jan. 8, 1977 H Jan. 8, 1969 A Jan. 14, 1967 H Jan. 8, 1969 H Jan. 17, 1970 A Feb. 14, 1970 A Feb. 14, 1977 H Feb. 15, 1969 H Jan. 17, 1970 A Feb. 14, 1977 H Feb. 14, 1977 H Feb. 15, 1969 H Jan. 17, 1970 A Feb. 14, 1977 H	W W W W W W W W W W W W W W W W W W W	71-62 90-59 70-66 94-91 77-61 57-37 48-49 68-64 61-27 79-71 10-82 85-87 99-90 97-94 99-90 112-77 69-88
Texas Southern (2-H2-0; A-0-0; N-0-0-1) Nov. 19, 2004 H Dec. 7, 2005 H Toledo (3-0) H-1-0; A-1-0; N-1-0 Nov. 26, 1976 N March 7, 1980 A March 13, 2007 H Troy State (8-1) H-6-0; A-2-1; N-0-0 Dec. 12, 1947 H Jan. 30, 1948 A Dec. 15, 1948 A Jan. 21, 1949 H Dec. 10, 1949 H Dec. 10, 1949 H Dec. 10, 1949 H Dec. 11, 1977 H Dec. 1, 1977 H Jan. 8, 1969 A Jan. 18, 1969 A Jan. 18, 1969 A Jan. 18, 1969 H Jan. 17, 1970 A Feb. 14, 1970 H Feb. 14, 1971 H Feb. 15, 1971 H Jan. 13, 1971 H Jec. 10, 1972 H Jan. 13, 1971 H Jec. 30, 1977 A Jan. 17, 1970 A Feb. 14, 1970 H Jan. 13, 1971 H Jec. 30, 1977 A Jan. 7, 1978 A	W W W W W W W W W W W W W W W W W W W	71-62 90-59 70-66 94-91 77-61 57-37 48-49 68-64 61-27 79-71 90-65 83-69 91-94 97-94 85-87 112-77 69-94 98-94 98-94 97-94 98-97 97-94 98-97 97-94 98-97 97-94 98-97 97-94 98-97 97-94 98-97 97-94 98-97 97-94 98-97 97-94 98-97 97-94 98-97 97-94 98-97 97-94 98-97 97-94
Texas Southern (2-H2-0; A-0-0; N-0-0-1) Nov. 19, 2004 H Dec. 7, 2005 H Toledo (3-0) H-1-0; A-1-0; N-1-0 Nov. 26, 1976 N March 7, 1980 A March 13, 2007 H Troy State (8-1) H-6-0; A-2-1; N-0-0 Dec. 12, 1947 H Jan. 30, 1948 A Dec. 15, 1948 A Jan. 21, 1949 H Dec. 10, 1949 H Dec. 10, 1949 H Dec. 10, 1949 H Dec. 11, 1977 H Dec. 1, 1977 H Jan. 8, 1969 A Jan. 18, 1969 A Jan. 18, 1969 A Jan. 18, 1969 H Jan. 17, 1970 A Feb. 14, 1970 H Feb. 14, 1971 H Feb. 15, 1971 H Jan. 13, 1971 H Jec. 10, 1972 H Jan. 13, 1971 H Jec. 30, 1977 A Jan. 17, 1970 A Feb. 14, 1970 H Jan. 13, 1971 H Jec. 30, 1977 A Jan. 7, 1978 A	WWWWWWWWWWWWWWWWWWWWWWWWWWWWWWWWWWWWWW	71-62 90-59 70-66 94-91 77-61 57-37 48-49 68-64 63-45 61-27 79-71 100-90 99-90 65 83-69 110-82 85-87 100-90 99-90 87-85 87-85 87-85 87-85
Texas Southern (2-H2-0; A-0-0; N-0-0-1) Nov. 19, 2004 H Dec. 7, 2005 H Toledo (3-0) H-1-0; A-1-0; N-1-0-1 Nov. 26, 1976 N March 7, 1980 A March 13, 2007 H Troy State (8-1) H-6-0; A-2-1; N-0-0 Dec. 12, 1947 H Jan. 30, 1948 A Dec. 15, 1948 A Jan. 21, 1949 H Dec. 10, 1949 H Dec. 10, 1949 H Dec. 10, 1949 H Dec. 11, 1977 H Jan. 8, 1977 H Jan. 8, 1977 H Jan. 8, 1969 A Jan. 14, 1967 H Jan. 18, 1969 H Jan. 17, 1970 A Feb. 14, 1977 H Feb. 12, 1972 H Jan. 13, 1971 H Feb. 21, 1977 H Dec. 30, 1977 A Jan. 17, 1970 A Feb. 14, 1977 H Jan. 18, 1969 H Jan. 17, 1970 A Feb. 14, 1977 H Jan. 1971 H Feb. 21, 1972 H Jan. 1971 H Feb. 21, 1972 H Jan. 1971 H Jan. 1979 A Jan. 7, 1978 A Jan. 7, 1978 A Jan. 7, 1978 A Jan. 14, 1979 A	W W W W W W W W W W W W W W W W W W W	71-62 90-59 70-66 94-91 77-61 57-37 48-49 10-82 85-87 100-90 97-94 100-90 97-94 100-90 82-77 112-77 100-90 87-85 87-85 103-85 87-85
Texas Southern (2-H2-0; A-0-0; N-0-0-1) Nov. 19, 2004 H Dec. 7, 2005 H Toledo (3-0) H-1-0; A-1-0; N-1-0 Nov. 26, 1976 N March 7, 1980 A March 13, 2007 H Troy State (8-1) H-6-0; A-2-1; N-0-0 Dec. 12, 1947 H Jan. 30, 1948 A Dec. 19, 1949 H Dec. 10, 1949 H Dec. 10, 1949 H Dec. 10, 1949 H Dec. 10, 1949 H Dec. 11, 1977 H Dec. 1, 1977 H Dec. 30, 1977 A Dec. 30, 1977 B Dec. 30, 1978 B Dec. 30, 1978 B Dec. 30, 1978 B Dec. 30, 1979 B Dec. 30, 1978 B Dec. 30,	W W W W W W W W W W W W W W W W W W W	71-62 90-59 70-66 94-91 77-61 57-37 48-49 90-65 61-27 90-65 83-69 110-82 85-87 100-90 97-94 99-90 82-77 69-88 94-84 87-85 60-74 89-84 89-84
Texas Southern (2-H2-0; A-0-0; N-0-0-1) Nov. 19, 2004 H Dec. 7, 2005 H Toledo (3-0) H-1-0; A-1-0; N-1-0 Nov. 26, 1976 N March 7, 1980 A March 13, 2007 H Troy State (8-1) H-6-0; A-2-1; N-0-0 Dec. 12, 1947 H-6-0; A-2-1; N-0-0 Dec. 12, 1948 A Jan. 21, 1949 H Jan. 21, 1949 H Dec. 10, 1949 H Dec. 10, 1949 H Dec. 10, 1949 H Dec. 11, 1977 H Dec. 1, 1977 H Jan. 8, 1977 H Jan. 8, 1977 H Jan. 14, 1967 A Feb. 14, 1969 H Jan. 17, 1970 A Feb. 14, 1970 H Jan. 18, 1969 H Jan. 17, 1970 A Feb. 14, 1977 H Feb. 12, 1972 H Dec. 30, 1977 A Feb. 14, 1977 H Dec. 30, 1977 A Jan. 14, 1978 A Jan. 17, 1978 A Jan. 17, 1978 A Jan. 17, 1978 A Jan. 17, 1978 A Jan. 1999 H Jan. 17, 1978 A Jan. 1999 H Jan. 1979 A Jan. 2, 1980 N	W W W W W W W W W W W W W W W W W W W	71-62 90-59 70-66 94-91 77-61 57-37 48-49 68-64 61-27 79-71 90-65 83-69 91-08 82-77 112-77 112-77 112-77 112-77 89-84 101-92 103-85 60-74 89-84 89-84 89-86 80 80 80 80 80 80 80 80 80 80 80 80 80
Texas Southern (2-H2-0; A-0-0; N-0-0-1) Nov. 19, 2004 H Dec. 7, 2005 H Toledo (3-0) H-1-0; A-1-0; N-1-0-1 Nov. 26, 1976 N March 7, 1980 A March 13, 2007 H Troy State (8-1) H-6-0; A-2-1; N-0-0-1 Dec. 12, 1947 H Jan. 30, 1948 A Dec. 15, 1948 A Jan. 21, 1949 H Dec. 10, 1949 H Dec. 10, 1949 H Dec. 10, 1949 H Dec. 11, 1977 H Jan. 8, 1977 H Jan. 8, 1977 H Jan. 8, 1977 H Jan. 14, 1967 A Feb. 14, 1970 A Feb. 15, 1989 H Jan. 17, 1970 A Feb. 14, 1977 H Feb. 12, 1972 H Dec. 30, 1977 A Jan. 14, 1978 A Jan. 14, 1978 A Jan. 17, 1970 A Jan. 1971 H Feb. 20, 1977 A Jan. 1978 A Jan. 14, 1978 A Jan. 1979 A Jan. 2, 1980 N Jan. 1, 1980 N Jan. 1, 1979 A Jan. 2, 1980 N Jan. 1, 1980 N Jan. 1, 1979 A Jan. 2, 1980 N Jan. 1, 1980 N Jan. 1, 1980 N Jan. 1, 1980 N Jan. 1, 1980 N	W W W W W W W W W W W W W W W W W W W	71-62 90-59 70-66 94-91 77-61 57-37 48-49 90-65 61-27 90-65 83-69 110-82 85-87 100-90 97-94 99-90 82-77 69-88 94-84 87-85 60-74 89-84 89-84
Texas Southern (2-H2-Q; A-Q-Q; N-Q-Q; N-Q-Q-Q; N-Q-Q; N-Q-Q-Q; N-Q-Q; N-Q-Q-Q; N-Q-Q; N-Q-Q-Q; N-Q-Q-Q; N-Q-Q-Q; N-Q-Q-Q; N-Q-Q-Q; N-Q-Q-Q; N-Q-Q-Q; N-Q-Q-Q-Q; N-Q-Q-Q-Q-Q-Q-Q-Q-Q-Q-Q-Q-Q-Q-Q-Q-Q-Q-Q	WWWWWWWWWWWWWWWWWWWWWWWWWWWWWWWWWWWWWW	71-62 90-59 70-66 94-91 77-61 57-37 48-49 68-64 63-45 61-27 99-90 97-94 99-90 97-94 99-90 10-82 85-87 71-56 60-74 89-84 101-92 85-77 79-80 85-73 79-80 85-74
Texas Southern (2-H2-0; A-0-0; N-0-0-1) Nov. 19, 2004 H Dec. 7, 2005 H Toledo (3-0) H-1-0; A-1-0; N-1-0-1 Nov. 26, 1976 N March 7, 1980 A March 13, 2007 H Troy State (8-1) H-6-0; A-2-1; N-0-0 Dec. 12, 1947 H Jan. 30, 1948 A Jan. 21, 1949 H Dec. 10, 1949 H Feb. 15, 1950 A Feb. 6, 1956 H Jan. 8, 1977 H Dec. 1, 1977 H Jan. 8, 1977 H Jan. 8, 1977 H Jan. 8, 1977 H Dec. 1, 1977 H Jan. 8, 1969 H Jan. 17, 1970 A Feb. 14, 1970 H Jan. 18, 1969 H Jan. 17, 1970 H Jan. 1979 H Jan. 1979 H Jan. 1979 H Jan. 1979 A Jan. 1980 A Jan. 14, 1978 A Jan. 1980 A Jan. 14, 1978 A Jan. 1980 A Jan. 1980 A Jan. 1981 A	W W W W W W W W W W W W W W W W W W W	71-62 90-59 70-66 94-91 77-61 57-37 48-49 90-65 61-27 90-65 83-69 110-82 85-87 100-90 97-94 99-90 82-77 69-88 94-94 112-77 69-88 94-91 112-77 69-81 89-81
Texas Southern (2-H2-0; A-0-0; N-0-0-1) Nov. 19, 2004 H Dec. 7, 2005 H Toledo (3-0) H-1-0; A-1-0; N-1-0 Nov. 26, 1976 N March 7, 1980 A March 13, 2007 H Troy State (8-1) H-1-0; A-2-1; N-0-0 Dec. 12, 1947 H Jan. 30, 1948 A Jan. 21, 1949 H Dec. 10, 1949 H Dec. 10, 1949 H Dec. 11, 1947 H Dec. 1, 1977 H Jan. 13, 1971 H Jan. 10, 1979 A Jan. 7, 1978 A Jan. 7, 1978 A Jan. 7, 1978 A Jan. 1979 H Jan. 1979 A Jan. 2, 1980 A Feb. 28, 1980 A Jan. 24, 1981 H Jan. 31, 1981 A Feb. 10, 1982 H	WWWWWWWWWWWWWWWWWWWWWWWWWWWWWWWWWWWWWW	71-62 90-59 70-66 94-91 77-61 57-37 48-49 68-64 63-45 61-27 99-90 97-94 99-90 97-94 99-90 10-82 85-87 71-56 60-74 89-84 101-92 85-77 79-80 85-73 79-80 85-74
Texas Southern (2-H2-0; A-0-0; N-0-0-1) Nov. 19, 2004 H Dec. 7, 2005 H Toledo (3-0) H-1-0; A-1-0; N-1-0 Nov. 26, 1976 N March 7, 1980 A March 13, 2007 H Troy State (8-1) H-1-0; A-2-1; N-0-0 Dec. 12, 1947 H Jan. 30, 1948 A Jan. 21, 1949 H Dec. 10, 1949 H Dec. 10, 1949 H Dec. 11, 1947 H Dec. 1, 1977 H Jan. 13, 1971 H Jan. 10, 1979 A Jan. 7, 1978 A Jan. 7, 1978 A Jan. 7, 1978 A Jan. 1979 H Jan. 1979 A Jan. 2, 1980 A Feb. 28, 1980 A Jan. 24, 1981 H Jan. 31, 1981 A Feb. 10, 1982 H	W W W W W W W W W W W W W W W W W W W	71-62 90-59 70-66 94-91 77-61 57-37 48-49 100-90 97-94 100-90 97-94 100-90 82-77 112-77 100-90 82-77 112-77 100-90 82-73 103-85
Texas Southern (2-Nov. 19, 2004 H-2-0; A-0-0; N-0-0-0 H-2-0; A-0-0; N-0-0-0 H-2-0; A-0-0; N-0-0-0 H-1-0; A-1-0; A-1-0; N-1-0 H-1-0; A-1-0; N-1-0 H-1-0; A-1-0; N-1-0 H-1-0; A-1-0; N-1-0 H-1-0; A-1-1; N-1-0-0 H-1-0; A-1-1; N-1-0-0; A-1-0-0; A-	WWWWWWWWWWWWWWWWWWWWWWWWWWWWWWWWWWWWWW	71-62 90-59 70-66 94-91 77-61 57-37 48-49 68-64 61-27 99-90 97-94 99-90 97-94 99-90 97-94 99-90 103-85 85-87 71-58 94-84 101-92 85-77 79-80 85-73 79-80 85-74 85-74 85-7
Texas Southern (2-H2-0; A-0-0; N-0-0-1) Nov. 19, 2004 H Dec. 7, 2005 H Toledo (3-0) H-1-0; A-1-0; N-1-0 Nov. 26, 1976 N March 7, 1980 A March 13, 2007 H Troy State (8-1) H-1-0; A-2-1; N-0-0 Dec. 12, 1947 H Jan. 30, 1948 A Jan. 21, 1949 H Dec. 10, 1949 H Dec. 10, 1949 H Dec. 11, 1947 H Dec. 1, 1977 H Jan. 13, 1971 H Jan. 10, 1979 A Jan. 7, 1978 A Jan. 7, 1978 A Jan. 7, 1978 A Jan. 1979 H Jan. 1979 A Jan. 2, 1980 A Feb. 28, 1980 A Jan. 24, 1981 H Jan. 31, 1981 A Feb. 10, 1982 H	W W W W W W W W W W W W W W W W W W W	71-62 90-59 70-66 94-91 77-61 57-37 48-49 100-90 97-94 100-90 97-94 100-90 82-77 112-77 100-90 82-77 112-77 100-90 82-73 103-85

Eah 6 1005	W	74-51
Feb. 6, 1985H Jan. 4, 1990H	W	92-68
Feb. 20, 1990A	w	69-67
Jan. 3. 1991A	Ë	61-77
Jan. 3, 1991A Feb. 2, 1991H	W	85-79
March 20, 1993N	W	94-63
Dec. 10, 1994H	W	81-74
Dec. 5, 1995A	L	77-78
Tulsa (4-0		
H-1-0; A-1-0; N	√-2-0 W	91-76
Dec. 23, 1963H Dec. 26, 1964A Dec. 30, 1982N	W	74-72
Dec. 30, 1982N	W	96-80
Dec. 29, 2012N	W	82-63
UCLA (0-2	:)	
H-0-0; A-0-1; N March 26, 1972A	√-0-1 L	76-81
Nov. 27, 1992N	Ĺ	83-86
UNC Asheville		
H-3-0; A-0-0; N Jan. 2, 1992H	1-0-0	107-54
Dec. 17, 1997H	W	77-60
Jan. 6, 2001H	W	76-68
UNC Charlotte	(4-2)	
H-1-1; A-1-1; N	1-2-0	05.70
Jan. 29, 1977H Feb. 13, 1978A	L	65-76
Dec. 29, 1981N	L W	79-88 76-73
Dec. 19, 1992N	W	63-59
Dec. 22, 2012 A	W	79-76
Dec. 17, 2013H	W	106-62
UNC Greensbor		
H-2-0; A-2-0; N Dec. 30, 1993H	1-0-0 W	94-76
Feb. 1, 1995A	W	75-65
Nov. 14, 2010A	W	97-73
Dec. 11, 2011H	W	75-60
Union (TN) (
H-0-0; A-0-1; N Dec. 29, 1948A		52-56
	L 0.	JZ-JU
Utah State (1 H-1-0; A-0-0; N		
Nov. 19, 1997H	W	66-55
Valdosta State		
H-13-0; A-2-0; I		00.00
Feb. 9, 1961H	W	86-66 72-42
Feb. 8, 1962H Dec. 3, 1962H	W	72-42 65-42
Feb. 5, 1963A	W	61-56
Dec. 1, 1964H	W	81-57
Dec. 2 1965 H	W	69-67
Dec. 1, 1966H Jan. 30, 1968H	W	62-58
Jan. 30, 1968H	W	81-71
Dec. 2, 1968H Feb. 3, 1969A	W	120-75 84-81
Feb. 3, 1969A Dec. 12, 1970H	W	84-81 111-63
Nov. 30, 1974H	W	81-74
Feb. 24, 1976H	W	106-61
Dec. 20, 1986H	W	85-75
Valparaiso (0		
H-0-0; A-0-1; N March 15, 1998N	L	(OT) 77-88
March 17, 1996A	L	69-81
Vanderbilt (1 H-1-0; A-0-3; N		
Dec. 5, 1960A	L	55-75
March 16, 1987A	L	92-109
Dec. 22, 1999 H Dec. 9, 2000 A	W L	70-65 60-72
		00-12
Vermont (1- H-0-0; A-1-0; N	√u) √-0-0	
Dec. 30, 1976A	W	76-67
Villanova (0		
H-0-0; A-0-0; N Dec. 19, 1988N	√-0-1 L	67-68
		01-00
Virginia (24- H-15-7; A-9-14;		
Jan. 4, 1992H	L	68-77
Feb. 13, 1992A	w	64-63
Jan. 6, 1993A	L	76-80
Feb. 8, 1993H Jan. 6, 1994A	W L	99-84 64-84
Feb. 6. 1994 H	W	64-84 100-64
Jan. 4, 1995H	L	75-81
Feb. 6, 1994H Jan. 4, 1995H Feb. 4, 1995A	L	(OT) 63-76
Jan. 3, 1996A Feb. 3, 1996H	W	69-64
Feb. 3, 1996H Jan. 8, 1997H	L L	59-64 61-64
Jan. 8, 1997A Feb. 1, 1997A	L	61-64 60-73

SERIES RECORDS/OVERTIME GAMES

CENTEC	RECORDS .	- CARAE D	V_C^R_
SEKIES	RELUKUS'	- 134IVIE-B	A-1217 IAIL

SERIES				BY-
Feb. 28, 1998 Dec. 1, 1998		W	88-63 72-69	l
Jan. 30, 1999 Jan. 26, 2000	H	Ľ	60-67	De
Jan. 26, 2000	A	L W	81-86	
Feb. 26, 2000 Jan. 16, 2001	A	VV L	71-64 71-89	
Feb. 17, 2001	H	L	66-69	De
Jan. 20, 2002 Feb. 20, 2002		L W	74-91 66-59	Der
Jan. 29, 2003	A	Ë	72-85	Jar Fel
March 1, 2003		W	73-59 67-76	Jar
Jan. 18, 2004 Feb. 17, 2004		W	76-57	Fet Jar
Feb. 9, 2005		L W	55-56	Feb
March 6, 2005 Jan. 1, 2006		W	68-63 (OT) 87-82	Jar Fel
Feb. 18, 2006	H	W	76-62	Feb
Feb. 17, 2007 Jan. 23, 2008	A	L W	70-73 69-67	Jar Fel
Jan. 24, 2009	A	W	73-62	Jar
Feb. 10, 2009 Feb. 17, 2010		W	68-57 69-50	Ma
Feb. 12, 2011		W	63-56	Ma Jar
Feb. 4, 2012		W	58-55 63-60	Feb
March 1, 2012 Jan. 19, 2013		L VV	36-56	Jar Fel
March 7, 2013		W	53-51	Jar
Jan. 4, 2014 Jan. 18, 2014	A	L L	60-52 66-78	Fet Jar
March 14, 2014	N	L	51-64	Feb
Feb. 22, 2015 March 12, 2015		L L	41-51 44-58	De: Feb
Jan. 17, 2016		w	69-62	Jar
Dece. 31, 2016	A	W	60-58	Feb
Virg	ginia Commo	nwealth (2-1)		Ma Jar
	H-0-0; A-0-		(OT) 74 70	Feb
March 25, 2011 Nov. 21, 2013		W	(OT) 71-72 85-67	Jar Fel
Dec. 6, 2016		W	76-71	Jar
	Virginia Mili	tary (2-1)		Ma Jar
	H-1-0; A-1-	1; N-0-0		Jar
Jan. 4, 1964 Dec. 3, 1964		L W	72-83 76-72	Feb Ma
Dec. 20, 1965		W	65-64	Feb
	Virginia Tec	h (32-22)		Ma Feb
	H-19-4; A-9-	15; N-4-3		Feb
Dec. 14, 1968	A	L W	74-77 83-73	Jar
Jan. 31, 1970 Feb. 1, 1973		L	82-91	Feb Feb
Jan. 10, 1974 March 3, 1979	Н	W L	85-80 60-68	Feb
Jan. 21, 1980	H	Ĺ	77-79	Jar Fel
Feb. 22, 1980		L L	76-78 70-80	De
Jan. 12, 1981 Feb. 16, 1981		w	80-76	
Jan. 16, 1982		W L	69-65	_
Feb. 25, 1982 Jan. 15, 1983		L	76-77 69-70	Dei Dei
Feb. 19, 1983	Н	W	82-78	50
Feb. 25, 1984 March 3, 1984	Δ	W	58-57 93-79	
Jan. 14, 1985	A	L	71-85	De
Feb. 23, 1985 March 7, 1985	H N	L W	75-87 97-93	
Jan. 25, 1986	A	Ë	73-86	
Feb. 24, 1986 March 3, 1986		L W	84-92 77-76	De
Jan. 31, 1987		L	79-82	De: Jar
Feb. 23, 1987	H	W	107-78	Ma
Jan. 30, 1988 March 2, 1988	Н	W	87-88 92-79	
Jan. 28, 1989	A	W	100-97	_
March 1, 1989 Jan. 27, 1990	A	W	117-97 67-63	Dei Dei
Feb. 24, 1990	Н	L	74-84	De
Jan. 26, 1991 Feb. 23, 1991	A	W	71-60 91-79	
March 8, 1991	N	W	91-71	
Dec, 27, 2001 Jan. 4, 2003		W	78-49 76-69	No
Jan. 8, 2005	Н	W	77-70	
Jan. 7, 2006 Feb. 25, 2006		W	74-68 61-72	
Jan. 17, 2007		W	82-73	De: Jar
Jan. 29, 2008		L W	80-89	De
Feb. 21, 2009 March 8, 2009	Н	W	67-65 63-53	No De
Jan. 16, 2010	Н	W	63-58	Ma
Jan. 8, 2011 March 11, 2011		L L	59-71 51-52	Jar De
Jan. 10, 2012	A	W	63-59	50
Feb. 16, 2012 Feb. 24, 2013		W L	48-47 70-80	
Feb. 5, 2014	Н	W	70-50	Ma
Jan. 6, 2015 Feb. 7, 2015		W	86-75 73-65	
Feb. 20, 2016	A	L	73-83	
March 9, 2016 Jan. 7, 2017		L W	85-96 93-78	No
March 8, 2017	N	W	74-68	

	-,4	
.,		
Y-GAME		
Wagner (1-0) H-1-0; A-0-0; N-0-0		1
Dec. 18, 2003H	W	83-62
Wake Forest (25-24	1	
H-15-6; A-8-15; N-2-		
Dec. 1, 1958 A Dec. 22, 1973N	L W	64-73
Jan. 11, 1992A	W	66-48 88-85
Feb. 1,1992H	W	79-78
Jan. 9, 1993A Feb. 10, 1993H	W	74-72 111-94
Jan. 8, 1994H	L	66-90
Feb. 10, 1994A	L	69-77
Jan. 7, 1995A Feb. 8, 1995H	L W	64-72 69-67
Feb. 3, 2008H	L	(OT) 73-84
Jan. 6, 1996H Feb. 7, 1996A	L	(OT) 73-75 67-81
Jan. 25, 1997A	Ĺ	58-61
March 1, 1997H	W	59-55
March 7, 1997N Jan. 22, 1998H	L W	65-66 83-59
Feb. 21, 1998A	L	68-69
Jan. 20, 1999H	W	74-68
Feb. 20, 1999 A Jan.4, 2000 A	L W	65-67 66-64
Feb. 5, 2000H	W	66-61
Jan. 9, 2001A	L L	53-76
Feb. 10, 2001H Dec. 16, 2001A	Ĺ	65-71 69-79
Feb. 2, 2002H	L	80-89
Jan. 26, 2003 A Feb. 26, 2003 H	L L	60-71 56-60
March 14, 2003N	Ĺ	61-69
Jan. 25, 2004H	W	75-70
Feb. 25, 2004 A Jan. 18, 2005 H	L W	87-90 (OT) 91-83
Feb. 12, 2005 A Jan. 24, 2006 A	L	48-87
Jan. 24, 2006A	W	75-68
March 9, 2006N Jan. 27, 2007H	L W	66-78 74-66
Jan. 20, 2008A	L	57-74
Feb. 14, 2008H	L	70-78
March 13, 2008N Feb. 14, 2009A	W	70-60 63-86
March 8, 2010H	W	51-47
Feb. 1, 2011H Feb. 19, 2011A	W	85-61 84-66
Jan. 25, 2012A	W	75-52
Feb. 9, 2013A	L	46-71
Feb. 26, 2013H Feb. 15, 2014A	W	76-62 67-60
Jan. 28, 2015H	W	(2OT) 82-76
Feb. 6, 2016A	W	91-71
Dec. 28, 2016H	W	88-72
Washington (1-1)		
H-0-0; A-0-0; N-1-1	w	85-77
Dec. 27, 1971N Dec. 26, 1975N	L	54-69
Washington State (1 H-0-0; A-0-0; N-1-0		
Dec. 30, 1971N	W	85-61
West Virginia (1-3) H-0-0; A-0-2; N-1-1		
Dec. 28,1955N	L	69-78
Dec. 4, 1956A	L	54-88
Jan. 30, 1958A March 19, 1997N	W	51-103 76-71
Western Carolina (2- H-1-1; A-1-0; N-0-0	-1)	
Dec. 7, 1985H	W	91-83
Dec. 16, 1986A	W	101-76
Dec. 8, 2001H	L	69-79
Western Illinois (1-	0)	
H-1-0; A-0-0; N-0-0 Nov. 24, 2008H	w	67-55
1407. 24, 200011	vv	07-33
Western Kentucky (7		
H-2-0; A-2-0; N-3-0 Dec. 21, 1973N	W	107-87
Jan. 8, 1976H	W	88-80
Dec. 5, 1977A	W	93-73
Nov. 30, 1978H Dec. 29, 1979A	W	70-59 67-65
March 25, 1993N	W	(OT)81-78
Jan. 24, 2009A	W	73-62
Dec. 28, 2008N	VV	69-48
Wichita State (1-0)		
H-0-0; A-1-0; N-0-0 March 17, 2004A	w	91-84
	.,	0.04
Winthrop (1-0)		
H-1-0; A-1-0; N-0-0 Nov. 18, 2016H	W	100-86
-,		

	Wisconsir			
Dec. 4, 1961	H-0-0; A-0-2	2; N-0-1 L		63-64
Dec. 28, 2006.	A	L		66-81
March 20, 2009	9N	L		59-61
	Wisconsin-Gree H-1-0; A-0-0)	
Jan. 5, 1987), IN-U-U W		57-49
	Wisconsin-Milw	raukaa (2 0	١	
	H-2-0; A-0-0); N-1-0	,	
Feb. 3, 1971 Dec. 28, 1973 .	H	W		98-61 84-82
Jan. 7, 1975		W		104-82
	Wofford	(0-2)		
1 10 1010	H-0-0; A-0-2	2; N-0-0		45.40
Jan. 10, 1948 Feb. 6, 1948		L L		45-48 38-77
	Xavier (OH	1) (0.2)		
	H-0-0; A-0-1	; N-0-1		
Feb. 4, 1958 March 18, 2017	A 7 N	L L		60-76 66-91
Waron 10, 2011		_		00 01
OVERT:	IME GA	MES		
All-Time Recor		39-51		
Dixie Conferen Metro Conferen		1-1		3-6
ACC Record		12-12		3.0
By Decades:	1	By Tournar	nent	
1950s		ACC		2-0
1960s		Metro		1-3
1970s		NCAA.		
1980s		NIT		2-5
1990s 2000s				
2010s				
By Site:				
Home				
TLCCC Away				
Neutral				
lam 00 40E0	OT C1-4			64.70
Jan. 28, 1950 Dec. 14, 1950	OT Stet OT Conn. St.		L W	61-70 76-68
Dec. 13, 1952	OT Mer		W	77-76
Feb. 14, 1955	OT at Ge		W	88-79
Jan. 5, 1960 Jan. 4, 1961	OT The C OT at Tenr		L L	74-76 68-70
Dec. 14, 1961	2OT Clem	nson	L	77-82
Dec. 21, 1962	2OT Aub		L	70-77
Jan. 12, 1963 Jan. 28, 1963	OT Mia OT at Ala		W	77-74 63-61
Feb. 15, 1964	OT at Georg		L	73-77
Jan. 7, 1965	OT at Ge		W	64-55
March 1, 1969 Jan. 19, 1974	OT at M OT at South		W L	89-86 94-95
Jan. 27, 1975	OT at New		Ĺ	78-84
Feb. 2, 1976	OT at Illinoi	s State	L	80-82
Jan. 3, 1977 Jan. 31, 1977	OT * at Lo		L W	75-78 66-65
Feb. 12, 1977	OT at Ste		W	87-80
Feb. 27, 1978	OT at Oral F		W	80-76
Jan. 6, 1979 Jan. 18, 1979	2OT at Old Do OT * at Memp	ominion on the other	L W	76-80 93-86
Feb. 29, 1980	2OT vs Cinc		W	79-69
Dec. 13, 1980	20T vs Flo	orida ³	L	74-81
Jan. 12, 1981 Feb. 7, 1981	OT * at Virgi OT * Loui		L L	70-80 73-82
Dec. 4, 1981	OT vs Jack		W	94-93
Jan. 27, 1982	OT at Jacks		L	79-80
Feb. 2, 1983 Feb. 14, 1983	OT * at South 2OT * Tul		W L	90-85 79-80
Dec. 30, 1983	OT Furr		W	93-91
March 15, 1984	OT vs NC	State ⁴	W	74-71
March 9, 1985 March 8, 1986	OT vs Mempl OT vs Mempl		L L	86-90 71-73
Dec. 30, 1986	OT vs Tenn		W	91-90
Jan. 31, 1987	OT * at Virgi	nia Tech	L	79-82
Dec. 19, 1987	OT at Tenn OT at Arka		L W	78-81
Jan. 18, 1989 Feb. 16, 1989	OT at Arka		L	112-105 77-78
Jan. 8, 1990	2OT Jackson	onville	W	104-99
Jan. 18, 1990 March 8, 1990	2OT at M OT vs. Cinc		L L	97-101 64-65
Jan. 19, 1991	OT * at South		W	64-65 81-80
Jan 4 1992	OT * Viro		1	68-77

Jan. 11, 1992	OT	* at Wake Forest	W	88-85
Jan. 18, 1992	OT	* at Maryland	W	91-83
Nov. 25, 1992	OT	vs Indiana8	L	78-81
Nov. 27, 1992	OT	vs UCLA8	L	83-86
Dec. 20, 1992	OT	vs Temple9	W	91-80
Jan. 9, 1993	OT	* at Wake Forest	W	74-72
Jan. 24, 1993	OT	* Duke	W	89-88
March 25, 1993		vs Western Kentuckv10	W	81-78
Dec. 17, 1994	20T	vs Florida ¹¹	L	65-71
Feb. 4, 1994	OT	* at Virginia	Ĺ	63-76
Jan 6, 1996	OT	* Wake Forest	Ĺ	73-75
Dec. 5, 1996	OT	* at Duke	Ĺ	66-72
March 25, 1997	OT	vs Connecticut ¹²	w	71-65
March 15, 1998	OT	vs Valparaiso ¹³	Ĺ	77-83
Dec. 30, 1998	OT	vs Murray State ¹⁴	w	80-76
Feb. 11, 1999	2OT	* Georgia Tech	Ľ	108-111
March 4, 1999	OT	vs Clemson ¹⁵	w	87-85
Dec. 4, 2000	OT	Furman	L	74-79
Dec. 4, 2000 Dec. 19, 2000		at Cleveland State	Ĺ	85-87
Jan. 25, 2001	OT	* NC State	Ĺ	81-84
Jan. 31, 2001	OT	* Clemson	w	88-84
March 7, 2001	OT	vs Clemson ¹⁵	W	91-84
Jan. 18, 2004	OT	* at Virginia	L	91-64 67-76
			W	
Jan. 22, 2004	OT	* North Carolina		90-81
Feb. 25, 2004	OT	* at Wake Forest	L	87-90
March 17, 2004	20T	at Wichita State ¹⁶	W	91-84
Dec. 19, 2004	OT	* at Maryland	L	88-90
Jan. 18, 2005	OT	* Wake Forest	W	91-83
Jan. 11, 2006	OT	* at Virginia	W	87-82
Jan. 29, 2006	OT	* Miami	L	78-84
Feb. 4. 2006	OT	* at Duke	L	96-97
March 21, 2006	OT	South Carolina ¹⁷	L	68-69
March 3, 2007	OT	* at Miami	W	98-90
Nov. 17, 2007	OT	vs. Cleveland State18	L	66-69
Jan. 12, 2008	20T	* at Clemson	L	85-97
Feb. 3, 2008	OT	* North Carolina	L	73-84
March 8, 2008	OT	* Miami	W	75-72
March 18, 2008	OT	Akron ¹⁷	L	60-65
Jan. 17, 2009	OT	*Maryland	W	73-70
March 20, 2009	OT	Wisconsin	L	59-61
March 25, 2011	OT	VCU20	L	71-72
Nov. 26, 2011	OT	UConn21	L	76-78
Dec. 30, 2011	3OT	Princeton	L	73-75
Nov. 22, 2013	OT	Michigan	L	80-82
April 1, 2014	OT	Minnesota23	L	64-67
Jan. 28, 2015	2 OT	*Wake Forest	W	82-76
Dec. 2, 2016	OT	lowa	Ĺ	75-78
,			-	
1-Old Dominion	Class	sic, Norfolk, Va.		

2-Metro Conference Tournament, Louisville, Ky. 3-Jacksonville, Fla.

4-National Invitation Tournament, Raleigh, N.C.
 5-Metro Conference Tournament, Louisville, Ky.
 6-Red Lobster Classic, Orlando, Fla.
 7-Metro Conference Tournament, Biloxi, Miss.
 8-Preseason National Invitation Tournament, New York, N.Y.

9-Milk Classic, Orlando, Fla. 10-NCAA Southeast Regional Seminfinals, Charlotte, N.C.

11-Milk Challenge, Orlando, Fla. 12-National Invitation Tournament Semifinals, New

York, N.Y. 13-NCAA Midwest Regional Second Round, Okla. City, Okla.

14-Rainbow Classic, Honolulu, Hawaii 15-ACC Tournament, Charlotte, N.C.

16-National Invitation Tournament, Wichita, Kan. 17-National Invitation Tournament, Tallahassee, Fla. 18-Glenn Wilkes Classic, Daytona Beach, Fla. 19-NCAA East Regional First Round, Boise, Idaho 20-NCAA Southwest Regional Semifinal, San Antonio Texas

21-Battle 4 Atlantis, Nassau, Bahamas 22-Puerto Rico Tip-Off, Bayamon, Puerto Rico 23-National Invitation Tournament, New York, N.Y. *-denotes conference game (Metro-1976–91; ACC-1992–pr.)

Jan. 4, 1992 OT * Virginia

L 68-77

ALL-TIME RESULTS

- *-denotes member of the Dixie Conference from 1948-49
- to 1950-51
 *-denotes member of the Florida Intercollegiate Conference from 1954-55 to 1956-57
- *-denotes member of the Metro Conference from 1976-77 to 1990-91

to 1990-91
"-denotes member of the Atlantic Coast Conference from
1991-92 to present
Associated Press Poll rankings listed in brackets (Florida
Statle first/Opponent second). The AP polls began in 1948-49.
From 1960-61 to 1967-68, the Associated Press ranked only the nation's top-10 teams.

1947-48		
Record: 5-13 H: 5-4 A: 0-9		
D10Spring Hill College ¹	W	39-36
D12Troy State	W	57-37
J10Wofford College	L	45-48
J13 at Stetson	L	56-65
J15 Georgia Teachers	L	56-60
J17 at Georgia Savannah	L	46-63
J23Mercer	L	48-61
J24 at Spring Hill College	L	54-76
J30 at Troy State	L	48-49
F3 at Mercer	L	43-68
F5 at Erskine College	L	45-47
F6 at Wofford College	L	38-77
F12 Georgia Savannah	L	42-44
F13 at Southern		
F19 at Georgia Teachers	L	47-65
F21 Southern	W	55-48
F24 Stetson	W	41-38
F28 Erskine College	W	49-48
1-First game played at West Campus Gymnas	ium in Ta	llahassee, Fla.

1948-49		
Record: 12-12 H: 8-3 A: 3-7 N: 1-2 D	Dixie: 6-6	
D7* Mississippi College	W	53-21
D10Southern	W	46-38
D11 Southern	W	63-45
D15 at Troy State	W	68-64
D28* at Lambuth College	L	50-57
D29 at Union	L	52-56
D30 at SW-Memphis	L	47-54
J5* Stetson	W	49-40
J14* at Stetson	W	40-36
J15* at Tampa	L	51-63
J18* Mercer	L	56-65
J21Troy State	W	63-45
J27* at Oglethorpe	L	52-64
J28* at Mercer	L	59-62
F2* Tampa	W	60-58
F4* at Mississippi College	L	46-57
F5* at Millsaps College	W	49-46
F12* Oglethorpe	W	47-46
F18 Sewanee	L	35-43
F19 Sewanee	W	47-39
F23 Birmingham Southern	L	44-50
F28vs Mercer	W	52-46
M1vs Tampa	L	47-58
M2vs Lambuth College ¹		
1-Dixie Conference Tournament at Jackson, I		

1949-50			
Record: 15-10	H: 10-2 A: 5-7 N: 0-1	Dixie: 6-3	3
D5	* Mississippi College	W	43-24
	* Mississippi College		
	Troy State		
	College of Charleston		
	vs Central College		
	at Drury College		
D21	at SW Missouri State	L	34-79
J12	at Tampa	L	60-80
	* at Florida Southern		
J14	* at Florida Southern	L	48-59
J17	* Mercer	W	57-45
J20	* at Howard	W	59-58
J21	at Birm. Southern	L	45-55
J26	* Millsaps College	W	62-45
	Stetson		
F1	* at Mercer	L	61-69
F4	* Howard	W	50-39
F10	David Lipscomb	W	57-53
F11	Tampa	W	58-56
F15	at Troy State	W	79-71
F17	at Sewanee	W	80-59
F18	at Sewanee	W	85-65
F23	at Stetson	W	74-68
F28	Florida Southern1	L	56-68
M1	Mississippi College ¹	W	72-63
1-Dixie Conferer	nce Tournament at Tallahas	see, Fla.	
1050-51			

1950-51		
Record: 18-9 H: 7-2 A: 6-6 N: 5-1		
Dixie: 7-0/1st Place/Regular Season Cha	mpion	
Postseason: NAIB Fourth Round		
D9 at Col. of Charleston	W	74-54
D11* at Mercer	W	55-52
D14 Conn. State Teachers	W	(OT) 76-68
D15* Howard	W	60-44
D16* at Florida Southern	W	86-55
D19 at Miami	L	61-80
J5 at Lipscomb College	L	73-86
J9Mississippi	W	63-58

J12LL	
J13* Florida SouthernW	44-41
J17W	80-69
J19* at HowardW	58-51
J25LL	66-76
J27 at StetsonL	
F1WW	60-57
F9Loyola New OrleansL	
F14 at MississippiL	75-79
F15* at Mississippi CollegeW	77-54
F17 * Mercer	69-64
F23 Rollins CollegeW	62-45
F27vs Howard ¹ W	64-54
F28 at Mercer ¹ L	65-69
M2 vs Stetson W	65-58
M3vs Georgia Teachers2W	69-67
M12vs South Dakota State3W	
M14vs Pepperdine3W	61-59
M15vs Millikin ³ L	60-91
1-Dixie Conference Tournament at Macon, Ga.: 2-NAIB	District 25
Tournament at Jacksonville, Fla.; 3-NAIB National Tourn	nament at
Kansas City, Mo.	

1951-52 Record: 5-20 H: 3-6 A: 1-9 N: 1-5		
N26 at Parris Island USM	c 1	46.78
D8Culver-Stockton		
D10at Mississippi State		
D12 at Mississippi Southe		
D14 Mississippi Southern		
D19 at Spring Hill College		
D21 vs Sewanee ¹		
D27vs Georgia ²		
D28vs Clemson ²		
D29 vs Florida ²		
J5 at Loyola-New Orlean	nsL.	52-74
J11 at Miami		
J15 at Tampa	W	72-66
J16 at Florida Southern		
J19 Georgia Teachers		
J23 Florida Southern		
J26Parris Island USMC	L	62-64
F1 Rollins College	W	74-71
F7 at Stetson	L	48-58
F8 at Rollins College	L	55-69
F11 Miami	L	63-76
F16 Tampa	W	79-60
F23 Stetson	L	64-66
F29 vs Miami ³	W	73-70
W1vs Tampa ³	L	57-78
1-at Tampa, Fla.; 2-Gator Bowl Tourname		

3-NAID DISTILL 23 TOURNAMENT AT DELANG, FIA		
1952-53		
Record: 11-11 H: 6-2 A: 4-9 N: 1-0		
Postseason: NAIB Second Round		
D5 at Mercer	L	61-76
D6 at Georgia Teachers	W	68-63
D12Rollins College	W	90-83
D13Mercer		
D15Central College		
D19 at Sewanee		
D20 Mississippi State	W	82-52
J6Loyola-New Orleans		
J9 at Miami		
J12 at Tampa	L	73-77
J13 at Florida Southern		
J31 at Rollins College	L	79-82
F2 at Memphis State	L	73-87
F4 at Arkansas State		
F10 Stetson	W	76-66
F13 at Florida Southern	W	79-77
F14 Tampa	W	83-74
F21 at Loyola-New Orleans		
F23 Miami		
F25 at Stetson	W	83-79
F27vs Mercer ¹		
F28 at Stetson1		81-94
1-NAIB District 25 Tournament at DeLand, Fla		

F28 at Stetson ¹		
1-NAIB District 25 Tournament at DeLand, Fla	l.	
1050.51		
1953-54		
Record: 13-7 H: 9-2 A: 4-5		
D4 at Mississippi State		
D8Mercer		
D11 Georgia Teachers	W	66-58
D16Jacksonville State	W	72-61
D18Stetson	W	74-71
D19Spring Hill College	L	60-69
J6Tampa	W	74-58
J7Loyola-New Orleans	L	76-80
J9 at Miami	L	61-78
J11 at Rollins College	W	82-72
J12 at Tampa		
J13at Florida Southern		
J16 at Stetson	L	60-82
J19Rollins College		
J21Florida Southern		
J30 at Mercer		
F5 Miami		
F13 at Loyola-New Orleans		
F17 at Georgia Teachers		
F20 Arkansas State		
1 20 / what is as Otate	* *	7 0-00
1954-55		
Record: 22-4 H: 12-0 A: 7-2 N: 3-2		

Florida Intercollegiate: 10-0/1st Place		
Postseason: NAIB Fourth Round		
D4Jacksonville State	۱۸/	103-76
D6Georgia Teachers		
D14* Tampa		
D18 * Stetson		
D20* Miami		
D27vs Florida1		
D28vs Georgia ¹		
J3		
J7* at Duke J7* at Florida Southern		
J8* vs Tampa²		
J15Georgia	VV	90-81
J18 at Spring Hill College		
J19 at Mississippi State		
J29* at Stetson		
J31* Rollins College		
F7* Florida Southern		
F14 at Georgia	W	. (OT) 88-79
F16* at Rollins College		
F19 at Loyola-New Orleans.	L	95-101
F21 Mississippi State	W	102-86
F23 Loyola-New Orleans	W	87-84
F25* at Miami3	W	86-80
F28 Stetson4	W	86-77
M1 Ga. Teachers College4	W	91-83
M7vs Montana State5		
M9vs Beloit College5	L	88-110
1-Gator Bowl Tournament at Jacksonville, Fl	a.: 2-at Cle	earwater, Fla.:
3-Florida Intercollegiate Conference Champi		
4-NAIB District 25 Tournament at Tallahasse		
Tournament at Kansas City, Mo.		

Tournament at Kansas City, Mo.				
L	63-88			
L	54-79			
	101-67			
W	91-78			
W	89-67			
W	104-83			
	76-94			
W	86-52			
L	71-79			
L	69-78			
L	59-61			
W	85-83			
W	78-76			
W	71-70			
W	79-76			
L	81-90			
W	85-75			
W	90-65			
W	88-73			
	92-74			
W	85-81			
W	89-83			
L	85-91			
L	72-75			
W	80-75			
	wl Tourname			
	mpionship			

1956-57		
Record: 9-17 H: 6-5 A: 2-11 N: 1-1		
Florida Intercollegiate: 5-5		
D1at Duquesne	L	55-70
D3 at Steubenville	L	64-79
D4 {13} at West Virginia	L	54-89
D8 at Bradley	L	66-90
D10 at Florida	L	65-67
D13Texas A&M1	L	74-83
D15 East Tennessee State	L	58-65
J1 Georgia	L	68-72
J2vs Morehead State	L	75-97
J3vs Furman ²	W	108-96
J10 at NC State	L	58-63
J12* Miami	L	77-85
J14* at Stetson	L	70-97
J19* Stetson	W	104-86
J21 at Georgia	W	86-63
F2* at Tampa	W	84-66
F4* Rollins College		
F5* at Florida Southern	L	63-78
F11* Florida Southern	L	67-73
F16* Rollins College	W	96-79
F18 Mississippi Southern	W	81-72
F20 Loyola New Orleans	W	79-77
F23* at Miami	L	82-98
F25* Tampa	W	88-57
M1 at Centenary College	L	74-92
M2 at Loyola New Orleans	L	58-83
1-First game played at Tully Gymnasium on Flo	rida State	University
campus; 2-Senior Bowl Tournament at Mobile, A		

1957-58		
Record: 9-16 H: 8-3 A: 0-12 N: 1-1		
D2Tennessee Tech	W	74-71
D7 Murray State	W	84-60
D9 at Tennessee	L	57-74
D11 at Florida	L	70-71
D14 at Furman	L	89-95
D17 at Loyola	L	56-82

018	at Louisiana State	L	65-67
11	vs The Citadel1	L	57-59
2	vs Georgia ¹	W	92-80
6	Loyola New Orleans	L	67-79
9	Tampa	W	72-53
13	. {18} at Memphis State	L	56-59
16	Stetson	W	77-60
118	Miami	W	71-70
31	. {1} at West Virginia	L	51-103
1	at Marshall	L	68-109
3	at Ohio	L	66-86
4	at Xavier	L	60-76
7	Army	L	62-71
12	Oklahoma City	W	57-52
13	Rollins College	W	80-61
18	Memphis State	L	51-68
22	at Miami	L	66-86
24	at Tampa	L	56-79
/3		W	85-77
-Senior	Bowl Tournament at Mobile, Ala.		

1958-59		
Record: 8-15 H: 7-3 A: 1-10 N: 0-2		
D1 {2} at Kentucky	L	68-91
D6 Furman	W	73-72
D9Spring Hill College	W	100-70
D11 at Wake Forest	L	64-73
D13Florida	W	82-60
D17 {13} at Aubum	L	74-95
D19vs Miami1	L	79-85
D20vs Georgia1	L	72-83
D27Louisiana State	W	82-67
D29 {8} Auburn	L	62-69
J6 Mississippi Southern	W	65-62
J13 {18} Memphis State	L	72-75
J17 Miami	W	93-69
J19 at Georgia	L	91-94
J31 {14} at Oklahoma City	L	75-103
F2 at Centenary College	L	63-83
F7 Loyola New Orleans	W	61-60
F9 at Murray State	L	71-96
F10 at Memphis State	L	69-93
F16 {18} Oklahoma City	L	84-98
F21 at Stetson		
F23 at Rollins College	W	94-83
F28 at Miami	L	85-92
1 The Citadel Invitational at Charleston, S.C.		

1959-60		
Record: 10-15 H: 7-4 A: 3-10 N: 0-	1	
D1 at Louisiana State	L	78-89
D2 at Loyola New Orleans	sL	64-71
D5 at Florida	L	71-81
D12 at Aubum	L	58-62
D14 at Alabama	W	86-74
D18 at Clemson	L	64-68
D28Auburn	L	63-76
D29 at Jacksonville1	W	86-69
D30vs Georgia1	L	66-69
J4South Carolina	W	93-75
J5 The Citadel	L	(OT) 74-76
J7 Centenary College	W	81-71
J9 at Mississippi Souther	nL	78-87
J11 at Memphis State	L	71-86
J14Tampa	W	72-67
J16 {15} Miami	L	91-93
J30 Morehead State	W	78-75
F1 at Tampa	L	68-83
F9 Memphis State	L	67-83
F11Rollins College	W	101-58
F13 at Furman	W	105-98
F15 at The Citadel	L	60-100
F22 Loyola New Orleans	W	69-50
F27 {9} at Miami	L	89-107
F29 Georgia	W	95-82
40 L D LT		

F29 Georgia	W	95-82
1-Gator Bowl Tournament at Jacksonville, Fla		
1960-61		
Record: 14-10 H: 8-1 A: 6-7 N: 0-2		
D1Tampa	W	88-60
D3 {20} at Kentucky	W	63-58
D5 at Vanderbilt	L	55-75
D10 {11} at Auburn	L	57-74
D12Clemson		
D14Florida	L	67-74
D17 at South Carolina	L	72-81
D19at Clemson	W	65-64
D28vs Georgia ¹	L	56-62
J4 at Tennessee		
J9 Loyola New Orleans		
J14 Miami		
J17vs Aubum ²		
J28 at Rollins College		
J31 Alabama		
F6 The Citadel	W	83-77
F11Valdosta State	W.	86-66
F16 at Georgia	W	77-68
F18 at The Citadel		
F20 Furman		
F22 at Florida		
F24 at Tampa	W	116-95
F25 at Miami		
F28 at Loyola New Orleans		
1-Gator Bowl Tournament at Jacksonville. Fla		
Columbus Ga	, _ oui	, 50 01

ALL-TIME RESULTS

	100		71
			479
		all the	
1961-62			
Record: 15-8 H: 8-2 A: 7-6 D2 41} at Ohio Stati		1	57-72
D4 at Wisconsir	1	L	63-64
D6Rice		W	76-66
D7at Florida D9at Auburn			
D14Clemson			
D16 at Tennesse	e	W	69-62
D30Auburn			
J4 Oklahoma C J6 at Furman			
J8 at Clemson		L	69-75
J11Rollins Colle	ge	W	110-53
J13 Miami		W	65-60
J31 at Alabama F3 at Oklahoma			
F5 at Uklanoma			
F8 Valdosta Sta	ite	W	72-42
F12 Tampa		W	91-71
F15 at Georgia		W	71-62
F21 Florida			
F24 at Miami F26 at Tampa		VV	83-80
M2 Georgia			
-			
1962-63	7 11 0 0		
Record: 15-10 H: 8-3 A: 4- D1Tampa		W	02.60
D3Valdosta Sta			
D6Florida			
D8 at Aubum		L	47-65
D10 Alabama			
D12 at Kentucky. D21 Auburn		L	54-83
D22Richmond		L	56-62
D27vs Georgia1.		W	77-69
D28vs Alabama ¹		W	49-48
D29vs Georgia S	Southern1	W	79-60
J2 at Tennesse J3 at UT – Cha	e ttanoona	L	00-00 72-55
J12 Miami	uariooga	W(OT)77-74
J14 Georgia			
J17 at Georgia		L	76-90
J19 {7} at Georgia T	ech	L	55-70
J23 at Florida J26 Houston			
J28 at Alabama			
F5 at Valdosta			
F9 Stetson			
F11 Centenary C			
F23 at Miami F25 at Tampa			
1-Savannah Invitational Tournar			00-30
<u>1963-64</u>			
Record: 11-14 H: 9-1 A: 1- D3 at Florida			FF 70
D7 Auburn			
D9 at Alabama			
D11 at Rice		L	81-102
D12at Texas Chi			
D21Tampa		W	107-61
D23 Tulsa D26 vs. Air Force			
D27vs. Manhatta	n Colleae1	W	85-81
J2 at Richmond	l	L	65-69
J4at Virginia M	ilitary	L	72-83
J11Miami			
J 10 IVIEITIDIIIS ST	atC	VV	ອ ເ−ອ∪

1963-64		
Record: 11-14 H: 9-1 A: 1-12 s 1-1		
D3 at Florida	L	55-78
D7 Auburn	W	69-67
D9 at Alabama	L	53-62
D11 at Rice	L	81-102
D12 at Texas Christian	L	60-66
D21Tampa	W	107-61
D23Tulsa		
D26vs. Air Force1	L	53-78
D27vs Manhattan College1	W	85-81
J2 at Richmond	L	65-69
J4 at Virginia Military	L	72-83
J11Miami		
J16 Memphis State	W	91-90
J18Georgia	W	64-63
J23Florida	L	50-52
J28 at Auburn	L	59-63
J29Alabama	W	95-77
F6 Furman	W	57-48
F8 at Centenary College	L	72-79
F10 at Memphis State	L	71-84
F15 at Georgia Tech	L	(OT) 73-77
F22Jacksonville	W	101-77
F27 at Stetson	W	80-60
F29 at Miami	L	80-82
M3 at Georgia	L	70-85
1-Gator Bowl Tournament at Jacksonville, Fla.		
1964-65		

1-Gator Bowl Tournament at Jacksonville, Fla.					
1964-65					
Record: 16-10	H: 9-1 A: 4-5 N: 3-4				
D1	Valdosta State	W	81-57		
D3	Virginia Military	W	76-72		
D5	at Auburn	L	68-92		
D7	at Alabama	L	73-76		
D9	Florida	W	51-50		
D18	vs Oklahoma State1	L	56-60		
D19	vs Baylor1	W	82-64		
	., vs Tennessee ²				
D26	at Tulsa	W	74-72		
	vs DePaul3				
	vs Creighton3				
	vs Rice3				
	at Georgia				
	Miami				
	Memphis State				
	Georgia Tech				
	Auburn				
	Alabama				
	vs Duquesne4				

	. at Memphis State		
	at Georgia Tech		
F20	. at Tampa	W	71-64
F23	. at Florida	L	65-77
M1	. at Miami	L	75-82
M6	. Georgia	W	85-83
	ational at Nashville, Tenn. ent at Oklahoma City, Ok		

College Tournament at Oklahoma City, Okla.; 4-at Baltimore, Md.			
1965-66			
Record: 15-11 H: 13-1 A: 1-8 N: 1-2			
D1Lamar Tech	W	73-68	
D2Valdosta State	W	69-68	
D6Tampa	W	121-57	
D8 at Florida	L	62-75	
D16 at North Carolina	L	80-115	
D18Cal-Santa Barbara	W	62-61	
D20vs Virginia Military1	W	65-64	
D21vs Auburn ¹	L	58-59	
D27vs Auburn ²	L	64-80	
J3 at Georgia	L	57-63	
J7Miami			
J10Loyola New Orleans	W	73-53	
J15 Memphis State	W	67-63	
J18Florida	L	65-74	
J24 at Jacksonville	L	86-90	
J28Panama Nationals	W	96-73	
J31 Georgia Tech	W	71-66	
F5 at Memphis State	L	66-81	
F7 at Loyola New Orleans			
F10 Jacksonville	W	78-49	
F14 at Georgia Tech	L	88-95	
F19 Samford			
F24 Florida Southern	W	99-54	
F26 at Tampa	W	99-70	
F28 at Miami	L	90-112	
M5 Georgia	W	87-69	
1-Tampa Holiday Invitational at Tampa, Fla.; 2-			

1- lampa Holiday Invitational at Tampa, Fla.; 2-at Pensacola, Fla.			
1966-67			
Record: 11-15	H: 7-3 A: 3-6 N: 1-6		
D1	. Valdosta State	W	. 62-58
D5	. Rice	W	. 76-72
D7	. at Florida	L	. 30-50
	. vs. Kansas ¹		
D10	at Kansas State1	L	. 58-81
	vs. Richmond ²		
D17	. vs. Eastern Kentucky ²	L	. 59-81
D19	vs. The Citadel3	W	. 83-67
D20 {3}	.vs North Carolina3	L	. 54-81
D27	. vs Aubum ⁴	L	. 59-67
D28	. vs Alabama4	L	. 79-80
J7	. Miami	W	. 61-60
J14	. at Tulane	L	. 85-87
J16	at Memphis State	L	. 42-46
J23	. Jacksonville	W	. 81-70
J25	. Marshall	L	. 71-77
J28	. Georgia Tech	L	. 68-75
	. Tampa		
F4	. Memphis State	W	. 55-51
F8	at Jacksonville	W	. 68-67
F11	. Tulane	W	100-90
F18	at Florida Southem	W	. 84-76
F22	. Florida	L	. 75-90
F25	. at Georgia Tech	L	. 84-102
F27	. at Tampa	W	. 87-84
M1	. at Miami	L	. 90-110
1-Sunflower Clas	sic at Manhattan, Kan.; Virgini	a Tech Invita	itional at
Blacksburg, Va.; Tampa Holiday Invitational at Tampa, Fla.; Mobile			
Classic at Mobile	, Ala.		

	,		
1967-68			
Record: 19-	8 H: 12-1 A: 5-6 N: 2-1		
Postseason	: NCAA First Round		
D2	at Florida Presbyterian	W	90-66
	at Ohio State		
D7	Florida	L	87-95
D9	Samford	W	104-89
D15	at Marquette1	L	58-78
D16	vs Louisiana State ¹	W	130-100
D20	Richmond	W	114-91
D22	Rutgers	W	87-77
D29	vs George Washington2	W	94-69
	at Evansville2		
J2	at The Citadel	W	96-75
J6	Stetson	W	111-81
J12	Miami	W	122-93
J16	Jacksonville	W	92-79
J20	at Georgia Tech	W	73-57
J26	Hofstra	W	109-71
J30	Valdosta State	W	81-71
F1 {3}	at North Carolina	L	80-86
F3	East Carolina	W	110-100
F7	The Citadel	W	93-50
F10	Florida Southern	W	104-82
F16	at Jacksonville	W	106-65
	at Florida		
F24	Georgia Tech	W	72-67
F29	at Stetson	W	72-60
M1	at Miami	L	84-96
	vs E. Tennessee State3		
1-Milwaukee	Classic at Milwaukee, Wisc.; 2-E	vansville l	invitational at
Evansville, In	d.; 3-NCAA Mideast Regional Fire	st Round	at Kent, Ohio

1968-69		
Record: 18-8 H: 10-3 A: 7-4 N: 1-1		
D2Valdosta State	W	120-75
D6vs. Miami1	W	111-84
D7 at Jacksonville1	W	93-88
D14 at Virginia Tech	L	74-77
D16 {19} at Louisville		
D21Southern California	W	70-68
D27 {16} Ohio State	L	86-93
D31New Hampshire		
J4 at Jacksonville		
J8 at Tulane	W	97-94
J10 Miami	W	86-81
J13 Kent State	L	67-76
J18Tulane	W	99-90
J20 at Rice	L	80-83
J23 Hawaii	W	92-60
J28 {19} South Carolina	W	87-76
F1Jacksonville	W	93-89
F3 at Valdosta State	W	84-81
F7 at Clemson	W	70-67
F8 {2} vs North Carolina2	L	82-100
F10 Stetson		
F15 {17} Dayton	W	79-71
F18 Georgia Tech		
F22 at Georgia Tech		
F27 at Florida Southern		
M1at Miami		
1-Civitan Sunshine Classic at Jacksonville, F		
,		

1000 70		
<u>1969-70</u>		
Record: 23-3 H: 12-0 A: 9-2 N: 2-1		
Postseason: AP No. 11		
D2 Oregon State		
D4Oregon		
D8 at Rollins College	W	107-86
D13 {5} vs North Carolina1	L	75-86
D20Georgetown	W	98-65
D22 {14} Louisville	W	79-69
D27Texas		
D29vs Army ²	W	86-51
D30vs Florida ²	W	88-63
J2 at Pepperdine	W	121-83
J3 {19} at Southern California	L	68-71
J5 at Arizona	W	87-78
J9 Miami	W	104-63
J17 at Tulane	W	82-77
J22Clemson	W	122-80
J24 at Georgia Tech	W	89-83
J27{18}{6} Jacksonville	W	89-83
J31 {18} Virginia Tech		
F5 {12} at Kent State		
F7 {12} at Dayton		
F10 . {9} Florida Southern	W	98-74
F14 . {9} Tulane		
F18 . {8}{6} at Jacksonville		
F21 . {8} Georgia Tech		
F26 {10} at Stetson		
F28 {10} at Miami		
1-at Greensboro, N.C.: 2-Gator Bowl Tournar		

<u>1970-71</u>		
Record: 17-9 H: 12-2 A: 4-5 N: 1-2		
D1 at Texas	W	80-78
D3 Biscayne	W	106-70
D5South Dakota	W	125-65
D7vs Southern Miss	W	117-84
D8 {3} at Jacksonville1	L	108-114
D12Valdosta State	W	111-63
D18{17}{8} vs S. California2	L	85-94
D19. {17} vs. Miami (Ohio)2	L	64-67
D23 at Pan American		
D31Arizona	W	95-85
J2Pepperdine	W	101-82
J8Miami	W	114-106
J11 Manhattan College	W	96-68
J13 at Tulane	L	69-88
J16 Samford	W	122-79
J18Stetson	W	78-71
J23 Georgia Tech	L	67-85
J27 {6} at Jacksonville	L	65-83
J30Cal Irvine	W	82-69
F3 Wisconsin-Milwaukee	W	98-61
F8 at Georgia Tech	W	81-76
F11 Georgia Southern	W	113-81
F15 {6} Jacksonville	L	79-90
F22 (8) at North Carolina	L	61-70
F25 at Florida Southern	W	74-66
F27 at Miami	L	94-100
1-Civitan Classic at Jacksonville, Fla.; 2-Sun E	Bowl Touri	nament at El
Paso, Texas		

1 000, 10/00		
1971-72		
Record: 27-6 H: 11-1 A: 5-5 N: 11-0		
Postseason: NCAA Championship Game	; AP No. 1	10
D1Oglethorpe	W	112-69
D4 Eastern Kentucky	W	96-83
D6vs Stetson ¹	W	90-54
D7{18}{6} at Jacksonville1		
D11{18}Valdosta State	W	134-65
D18{9} at Hawaii ²	L	10-30
D22{14} at Hawaii	L	76-81
D27{14}vs Washington3	W	85-77
D29vs Oregon State ³	W	73-72
D30vs Washington State ³	W	85-61

J3vs Denver ⁴			
J4{20}vs Saint Louis4	W	63-62	
J8 {20}E ast Tennessee State	W	106-63	
J11{12}Mercer	W	96-78	
J15 (12) Houston	W	86-79	
J19{11}South Alabama	W	105-72	
J22{11} at Georgia Tech	W	71-69	
J26{10}Jacksonville	L	82-84	
J29{10} Florida Southern	W	84-63	
J31{10}Pan American College	W	109-83	
F4{12} at Houston			
F7 {12} at South Alabama			
F12{14}Tulane			
F19 {14} Georgia Tech			
F23{11} at Jacksonville			
F26{11}vs. Stetson ⁵			
F28{11} at Biscayne			
M4{10} at Cincinnati			
M11{14}vs Eastern Kentucky			
M16 .{10}{11} vs Minnesota6			
M18 .{10}{18}vs Kentucky ⁶			
M23 .{10}{2} vs North Carolina7			
M25 .{10}{1} at UCLA8			
1-Civitan Classic at Jacksonville, Fla.; 2-Gam			
State: 3-Far West Classic at Portland, Ore.: 4			
at Mobile, Al; 5-Game played at Winter Park,			
and Second Rounds at Knoxville, Tenn.: 7-NCAA Mideast Regional			
Semifinal and Final at Dayton, Ohio: NCAA S			
Calif.; 8-NCAA Championship at Los Angeles		J,	
. , , , ,	,		

1972-73		
Record: 18-8 H: 11-1 A: 2-3 N: 5-4		
D1{2}Georgia Southern	W	109-97
D4{2}vs. Eastern Kentucky1	W	87-70
D9{2}Biscayne	W	97-62
D15{2}vs Princeton ²	L	59-61
D16{2}vs. Baylor ²	W	85-67
D22{7}vs Alabama3	L	68-74
D23{7}vs Northwestern3	W	91-73
D28{12}vs Penn State4	W	70-60
D29 {12} {13} vs Brigham Young4	L	77-80
D30{12}at Oklahoma City4	W	94-80
J6{19} Connecticut	W	91-55
J8{19} Georgetown	W	101-70
J13{18}Cincinnati	W	78-74
J17{19} Stetson		
J20{19}{15} at Jacksonville	L	66-70
J25 at Samford	W	47-34
J27 Southern Mississippi	W	78-73
J29South Florida	W	95-53
F1at Virginia Tech	L	82-91
F3vs Seton Hall ⁵	W	80-61
F10 at Cincinnati	L	62-89
F14{13} . Jacksonville	W	83-74
F17{6} vs North Carolina6	L	79-91
F23 South Alabama	W	86-69
F26 Marshall	L	59-71
M3 Mercer	W	112-94
1-at Louisville, Ky.; 2-Marshall Invitational Tou	rnament a	t Huntington,
W.V.; 3-Dayton Invitational at Dayton, Ohio; 4-	All Colleg	e Tournament
at Oklahoma City, Okla.; 5-at New York, N.Y.		

Record: 18-8 H: 10-0 A: 2-6 N: 6-2		
N30 Hofstra	W	92-63
D3 Biscayne	W	109-71
D7vs Clemson1	W	65-58
D8 at Pittsburgh ¹	L	60-82
D10at Eastern Kentucky	W	93-60
D15{9} at Louisville	L	78-90
D18(12) . Memphis State		
D21vs. Western Kentucky ² .		
D22vs Wake Forest ²	W	66-48
D27vs Indiana State ³	L	92-93
D28vs Wisconsin Milwaukee ³	W	84-82
J4vs Texas A&M4	W	99-79
J5 at Houston4	L	74-79
J10 Virginia Tech	W	85-80
J14vs Georgia Southern⁵	W	92-89
J19 at South Florida	L	(OT)94-95
J21 at Southern Illinois	L	73-77
J24 Jacksonville	W	78-74
F1	W	90-71
F6 Canisus College	W	91-74
F9 South Florida	W	118-84
F13 at Jacksonville	L	89-113
F16{4} vs North Carolina6	L	85-104
F23 South Alabama		
F26 Fairleigh Dickinson	W	86-58
M4 at South Alabama	W	96-91
1-Steel Bowl Tournament at Pittsburgh, Pa	.; 2-Big \$	Sun Classic at
St. Petersburg, Fla.; 3-Mercer Classic Tour	nament	at Macon, Ga.;
4-Bluebonnet Classic at Houston, Texas; 5 Greensboro, N.C.	-at Sava	nnah, Ga.; 6-at

1974-75		
Record: 18-8 H: 15-1 A: 0-7 N: 3-0		
N30Valdosta State College.	W	81-74
D3Illinois State	W	72-70
D7 Marshall	W	90-63
D9 [16]. at Memphis State	L	69-70
D14{4} Louisville	L	75-84
D18Cal State Bakersfield	W	96-66
D21 Ohio	W	67-60
D26 {15} . vs Purdue ¹	W	69-66
D27{4} at Louisville1	L	61-79

ALL-TIME RESULTS

1974-75 (continued)		
J4 Eastern Kentucky	W	107-75
J7Wisconsin-Milwaukee		
J11 Biscayne	W	88-59
J15 at South Florida	L	71-77
J18 Hofstra		
J20vs Biscayne ²	W	95-85
J25 at Canisus College		
J27 at New Mexico	L	(OT)78-84
F1 UT - Chattanooga	W	111-70
F6Jacksonville	W	63-55
F9vs Georgia Southern	W	101-77
F13 Georgia State ³	W	81-72
F19 at Jacksonville	L	71-76
F22 Georgia Southern	W	104-71
F24 Mercer	W	91-68
F28 South Florida	W	77-64
M5 at Stetson	L	54-63
1-Holiday Classic at Louisville, Ky.; 2-at Fort La	uderdale	e, Fla.; 3-Game
played at Savannah, Ga.		

1975-76

1313-10				
Record: 21-6 H: 13-0 A: 6-2 N: 2-4				
D2Rollins College				
D6 at Eastern Kentucky	W	65-59		
D8[1] vs Indiana1	L	59-83		
D11 Stetson				
D13 Palm Beach Atlantic	W	109-52		
D19vs South Florida2	W	78-71		
D20 {8} vs Alabama2				
D26 (13) . vs Washington3	L	54-69		
D29vs Oregon State3				
D30vs Colorado State3				
J8 Western Kentucky	W	88-80		
J10 at Jacksonville	W	77-57		
J14 Baptist College	W	107-64		
J17 Memphis State	W	100-79		
J20 at South Florida	W	76-72		
J24 SW Louisiana	W	110-70		
J31 at Georgia State	W	66-58		
F2 at Illinois State	L	(OT)80-82		
F7 South Florida	W	88-62		
F12 Illinois State	W	109-81		
F14 at Madison	W	85-65		
F18 Jacksonville				
F21 Georgia State	W	92-70		
F24Valdosta State	W	106-61		
F28 Mercer	W	90-76		
M4	W	68-65		
M6	L	81-95		
1-at Indianapolis, Ind.; 2-Big Sun Classic at S	t. Pete	rsburg, Fla.;		
3-Far West Classic at Portland, Ore.				

1976-77 Record: 16-11 H: 8-2 A: 5-6 N: 3-3 Metro: 0-2/5th Place/5-7 record against designated

opponents	t desigi	ialeu
N26vs. Toledo1	W	70-66
N27 at Clemson ¹		
N30 Missouri Western St		
D4 Austin Peav State		
D11 at Missouri		
D17vs Santa Clara ²		
D18{5} at San Francisco ²		
D29vs Army ³		
D30 at Vermont ³		
J3{14}. * at Louisville		
J5 at Western Kentucky		
J8Troy State		
J12 Madison		
J15{18}. * at Memphis State		
J20 at South Florida	W	97-74
J22South Alabama	W	115-86
J26 at Jacksonville	L	70-77
J29UNC-Charlotte	L	65-76
J31 at Mercer	W	(OT)66-65
F5 Baptist College	W	139-72
F7{3} vs Kentucky ⁴	L	57-97
F12 at Stetson	W	(OT)87-80
F18vs Dayton5	W	76-71
F23 Jacksonville	L	64-70
F26 South Florida	W	103-72
M1 Oral Roberts		
M3vs Georgia Tech6		
1-IPTAY Classic at Clemson, S.C.; 2-Cable		
Francisco, Calif.; 3-Vermont Classic at Bur		
ville, Ky.; 5-at St. Petersburg, Fla.; 6-Metro	Confere	ence Tourname
at Memphis, Tenn.		

1077 70

1977-70		
Record: 23-6 H: 10-1 A: 6-2 N: 7-3		
Metro: 12-1/ 1st Place		
Postseason: NCAA First Round; AP No	. 15	
N28Rollins College	W	83-59
D1 Troy State	W	110-82
D5 Saint Leo College	W	90-49
D9vs. South Florida1	W	76-67
D10vs. Seton Hall ¹	W	94-63
D16vs. Texas A&M ²	W	100-77
D17vs. Navy ²	W	82-55
D23vs Missouri3	W	97-64
D27.{18}.{11}. * at Cincinnati	L	75-77
D30.{18}* vs Tulane4	W	71-56
D31.{18} vs Minnesota4	L	74-88
J7* at Tulane	W	87-85

J14. *Tulane. W	J11 Fairleigh Dickenson W85-43
J17. **Cincinnati. W	
J26, {17} *Saint Louis. W .88-75 F2. (15) South Alabama L .56-58 F4. (15) *at Saint Louis. W .72-68 F6. (15) *at Memphis State. W .98-89 F11. (16) Memphis State. W .98-82 F13 (16) at UNC Charlottle. L .79-88 F17 (14) (9) *Louisville. W .81-70 F21. (12) *Georgia Tech. W .78-72 F22 (12) *at Georgia Tech. W .78-72 F27 (12) at Oral Roberts. W (OT)80-76 W M3. (11) vs Georgia Tech. W .71-69 M4. (21) (20) vs Louisville. L .76-85 1-Big Sun Tournament at St Petersburg, Fla; 2-Bilmingham Classic at Birmingham, Ala; 3-at Orlando, Fla; 4-Pillsbury Holiday Classic at Birmingham, Mar.; 3-Metro Conference Tournament at Cincinnati, Ohio; 6-NCAA Mideast Regional First and Second	
F2 _ (15)	J22{9}* at Louisville
F4(15)* at Saint Louis	J26{17} * Saint Louis
F4(15)* at Saint Louis	F2{15} South AlabamaL
F11. [16] Memphis State. W. 88-82 F17. [14] (9] * Louisville. W. 81-70 F21. [12] * Georgia Tech W. 78-72 F25. [12] * Georgia Tech W. 78-72 F25. [12] * 14 Georgia Tech W. 78-72 F25. [12] * 14 Georgia Tech W. 78-72 F27. [12] * 14 Georgia Tech W. 71-69 M3[11] * vs Georgia Tech* W. 71-69 M4[21] (20) * vs Louisville* L. 93-94 M11[13]. [1] * vs Kentucky* L. 76-85 * 1-18ijS un Tournament at St. Petersburg, Fla. 2-Elimingham Classic at Blomington, Minn.; 5-Metro Conference Tournament at Cincinnate, Ohio, 6-NCA Mideast Regional First and Second	
F13 [16] at UNC Charlotte L 79-88 F17 [14] [9] "Louisville. W 81-70 F21 [12] "Georgia Tech W 87-72 F25 [12] "at Georgia Tech W 85-82 F27 [12] at Georgia Tech W 85-82 F27 [12] at Gral Roberts W (07)80-76 M3[11] "vs Georgia Tech" W 71-69 M4[21] [20] vs Louisville" L 33-94 M11[13] .[1] "vs Kentucky" L 76-85 T-Big Sun Tournament at St. Petersburg, Fla; 2-Bilmingham Classic at Birmingham, Ala; 3-at Orlando, Fla; 4-Pillsbury Holiday Classic at Birmingham, Min.; 5-Metro Conference Tournament at Cincinnati, Ohio, 6-NCAA Mideast Regional First and Second	F6{15} * at Memphis State W95-89
F17 [14] {9}. "Louisville W	F11{16} Memphis State
F21 (12) "Georgia Tech W. 78-72 F25 (12) "at Georgia Tech W. (07)80-76 M3. (11) vs Georgia Tech W. (07)80-76 M3. (11) vs Georgia Tech" W. 71-69 M4. (21) (20) vs Louisville" L. 39-94 M11(13). (1) vs Kentucky" L. 76-85 H38) vs Kentucky" L. 76-85 H38) vs Kentucky Flaz 2-Birmingham Classic at Birmingham, Ala.; 3-at Orlando, Flaz; 4-Pillsbury Holiday Classic at Birmingham, Ala.; 3-at Orlando, Flaz; 4-Pillsbury Holiday Classic at Birmingham, Ala.; 3-at Orlando, Flaz; 4-Pillsbury Holiday Classic at Birmingham, Ala.; 3-at Orlando, Flaz; 4-Pillsbury Holiday Classic at Birmingham, Ala.; 3-at Orlando, Flaz; 4-Pillsbury Holiday	F13 .{16} at UNC Charlotte L
F25 {12} * at Georgia Tech * W . 85-82 F27 {12} * at Oral Roberts * W . (OT)80-76 M3{11} * vs Georgia Tech* W . (OT)80-78 M4{21}, {20} · vs Louisville* L	F17 .{14} .{9} * Louisville W W
F27 [12] at Oral Roberts W (OT)80-76 M3 (11) vs Georgia Tech ⁵ W 71-69 M4 (21) (20). vs Louisville ⁶ L 76-85 H15lig Sun Tournament at St. Petersburg, Fla.; 2-Birmingham Classic at Birmingham, Ala; 3-at Orlando, Fla.; 4-Pillsbury Holiday Classic at Bloomington, Minn.; 5-Metro Conference Tournament at Cincinnati, Ohio, 6-MCAM Mdesst Regional First and Second	F21 .{12} * Georgia Tech W W
M3(11)	F25 .{12} * at Georgia Tech W85-82
M.4(21), [20]. vs. Louisville ⁸	F27 .{12} at Oral Roberts W (OT)80-76
M11(13)(1) vs Kentucky ^a L	M3{11} vs Georgia Tech5
1-Big Sun Tournament at St. Petersburg, Fla.; 2-Birmingham Classic at Birmingham, Ala.; 3-at Orlando, Fla.; 4-Pilisbury Holiday Classic at Bloomington, Minn; 5-Metro Conference Tournament at Cincinnati, Ohio; 6-NCAA Mideast Regional First and Second	M4{21}.{20}. vs Louisville ⁶ L93-94
Classic at Birmingham, Ala.; 3-at Orlando, Fla.; 4-Pillsbury Holiday Classic at Bloomington, Minn.; 5-Metro Conference Tournament at Cincinnati, Ohio; 6-NCAA Mideast Regional First and Second	M11{13}{1} vs Kentucky ⁶ L
Classic at Bloomington, Minn.; 5-Metro Conference Tournament at Cincinnati, Ohio; 6-NCAA Mideast Regional First and Second	1-Big Sun Tournament at St. Petersburg, Fla.; 2-Birmingham
at Cincinnati, Ohio; 6-NCAA Mideast Regional First and Second	Classic at Birmingham, Ala.; 3-at Orlando, Fla.; 4-Pillsbury Holiday
	Classic at Bloomington, Minn.; 5-Metro Conference Tournament
Bounds at Knowille Tonn	at Cincinnati, Ohio; 6-NCAA Mideast Regional First and Second
Rounus at Knoxville, Terin.	Rounds at Knoxville, Tenn.

1978-79

1310-13			
Record: 19-10	H: 9-1 A: 7-7 N: 3-2		
Metro: 7-3/3rd			
N27	Eckerd College	. W	116-71
N30	Western Kentucky	. W	70-59
D4	at Auburn	. W	71-70
D9	vs Florida1	. W	68-61
D18	Florida Southern	. W	106-75
D22	at Dayton2	L	80-97
	vs Penn State ²		
D31	. at Ala. Birmingham	W	85-66
J3	at Jacksonville	L	68-71
J5	vs Georgia Southern3	. W	96-83
J6	at Old Dominion3	L (20T	76-80
	* at Tulane		
J12	* at Saint Louis	. W	61-59
J18	* at Memphis State	. W (OT	Γ)93-86
J20{7}	* Louisville	L	65-67
J23	. Georgia Tech	. W	79-73
J25	at George Washington	. W	71-68
J27	* at Cincinnati	. W	80-77
J29	. * Tulane	. W	89-84
J31{6}	* at Louisville	L	71-84
F3	Jacksonville	. W	84-81
F6	at South Alabama	L	61-78
	at Georgia Tech		
F12	* Saint Louis	. W	84-79
F17	* Cincinnati	. W	76-71
F25	* Memphis State	. W	90-87
M1	vs Tulane4	. W	101-92
M2	at Memphis State4	. W	35-34
M3	vs Virginia Tech4	L	60-68
1-at Jacksonville	e, Fla.; 2-Dayton Invitational a	t Dayton, (Ohio; 3-Old
Dominion Classi	c at Norfolk, Va.; 4-Metro Cor	nference To	ournament
at Memphis. Ten	in.		

1979-80

1313-00		
Record: 22-9 H: 10-3 A: 7-5 N: 5-1		
Metro: 7-5/4th Place		
Postseason: NCAA Second Round		
N30 Florida A&M		
D2Jacksonville		
D6 at South Florida		
D8vs Florida1		
D20 Minnesota		
D29 at Western Kentucky		
D31* vs. Tulane ²		
J4* at Saint Louis	W	75-73
J7 South Florida		
J10* at Memphis State	W	74-69
J12* at Tulane	L	79-80
J14 South Carolina Aiken	W	82-69
J19 at Marquette	L	64-74
J21* Virginia Tech	L	77-79
J27{7} * at Louisville		
F2* at Cincinnati	W	54-52
F4 Auburn	W	73-69
F7* Memphis State3	W	55-54
F9* Cincinnati	W	77-74
F11 at Florida Southern	W	85-78
F14* Saint Louis	W	71-69
F16 at Jacksonville	W	64-55
F18 Cleveland State	W	86-83
F20 Alabama Birmingham	W	89-87
F22* at Virginia Tech	L	76-78
F24{2} * Louisville	L	75-83
F28vs Tulane ⁴	W	85-73
F29vs Cincinnati4	W . (20	T) 79-69
M1{4} at Louisville4	L	72-81
M7vs Toledo ⁵	W	94-91
M9{4} vs Kentucky ⁵	L	78-97
1-at Jacksonville, Fla.; 1-at Miami, Fla.; 3-Ga	ame forfeit	ed by
Memphis State; 4-Metro Conference Tournal	ment at Lo	uisville, Ky.
5-NCAA Mideast First and Second Round at	Bowling G	Green, Ky.
	-	

1980-81

Record: 17-11	H: 8-2	A: 5-6	N: 4-3		
Metro: 7-5/2nd	Place				
N28	Central	Florida.		. W	.57-41
D2	at Minn	esota		L	.66-79
D6	Jacksor	ville		. W	.59-57
D13	vs Flori	da1		L (20T)	74-81

D17 at Auburn	W	68-64
D20vs Georgia ² D31vs South Carolina ³		
J3* Memphis State		
J5* at Cincinnati		
J10Baptist College		
J12* at Virginia Tech		
J17* at Louisville		
J20 at Jacksonville		
J24* Tulane		
J26 at Florida		
J31* at Tulane	W	74-68
F4* at Saint Louis	L	71-72
F7* Louisville	L	(OT)73-82
F9* Saint Louis	W	70-57
F14* Cincinnati	L	79-80
F16* Virginia Tech	W	80-76
F18 at South Carolina		
F21 Florida A&M	W	92-79
F28 * at Memphis State	W	80-78
M1vs Marquette ⁴		
M5vs Saint Louis ⁵		
M6vs Cincinnati ⁵		
1-at Jacksonville, Fla.; 2-Cotton States Cla		
Miami, Fla.; 4-at Tampa, Fla.; 5-Metro Cor		
at Louisville, Ky.		

1981-82

1981-82		
Record: 11-17 H: 5-8 A: 3-6 N: 3-3		
Metro: 4-8/6th Place		
N29 Florida A&M1	W	81-67
D1 Georgia	L	67-70
D4vs Jacksonville	W	(OT)94-93
D5vs South Florida2	L	67-82
D9Jacksonville ²	L	80-83
D12vs Florida3	L	65-81
D19 Auburn		
D22 at South Carolina		
D29vs UNC-Charlotte4		
D30 at Dayton4	L	79-93
J4[14] . * at Louisville	L	57-79
J9* at Memphis State		
J11 Florida		
J14* at Saint Louis		
J16* at Virginia Tech	W	69-65
J23* Saint Louis		
J25 Saint Leo College	W	101-74
J27 at Jacksonville		
J30* Louisville		
F1* at Tulane		
F10* Tulane		
F13* Memphis State		
F20* at Cincinnati		
F22 South Carolina		
F25* Virginia Tech	L	76-77
F27* Cincinnati		
M5vs Tulane ⁵		
M6vs. Louisville ⁵		
1-First game played at Tallahassee Leon Co		
2-Florida Four Tournament at Tampa, Fla.; 3		
4-Dayton Invitational at Dayton, Ohio; 5-Met	ro Con	ference Tourna-
ment at Memphis, Tenn.		

1982-83		
Record: 14-14 H: 8-5 A: 4-7 N: 2-2		
Metro: 6-8/5th Place		
N29 Saint Leo College	. W	92-54
D1 at Auburn	L	68-78
D6 Florida A&M		
D10vs South Florida1	L	77-90
D11vs Jacksonville1	. W	81-66
D19Florida	L	63-84
D22Pittsburgh	L	74-75
D29 at San Diego State ²	L	85-89
D30 [19] . vs Tulsa2		
J2 at New Mexico		
J4 at Jacksonville		
J8{13}. * Louisville	L	69-96
J13* Southern Miss		
J15* at Virginia Tech	L	69-70
J22* Cincinnati		
J29* at Southern Miss		
F2* at South Carolina	. W	. (OT)90-85
F5* at Cincinnati	L	48-63
F7{12} . * at Louisville	L	63-89
F12 Jacksonville		
F14* Tulane		
F19* Virginia Tech		
F22 New Mexico		
F26 {14} . * Memphis State	. W	74-72
F28* South Carolina		
M3{17} . * at Memphis State		
M5* at Tulane		
M11.{17}.vs Memphis State3		
1-Florida Four Tournament at Gainesville, Fla		
Classic at San Diego, Calif.; 3-Metro Confere	nce To	urnament at
Cincinnati, Ohio		

1983-84

Record: 20-11 H: 13-3 A: 5-7 N: 2-1
Metro: 9-5/3rd Place
Postseason: NIT Second Round
N26
N28

D2	at Florida	W	67-60
D5	Aubum	L	69-76
D8	Jacksonville	W	76-63
D10	Florida International	W	94-75
D20	at Pittsburgh	L	89-102
D23	Florida	W	87-64
	Furman		
J3	* South Carolina	L	68-76
J7	* at Southern Miss	W	83-64
	* at Tulane		
J14	* Cincinnati	W	71-57
J18	Baptist College	W	92-75
J25{14	}. * at Louisville	L	71-95
J28	* at South Carolina	W	87-82
F4	* Southern Miss	W	78-74
F6{17	}. * Louisville	W	75-60
F11{9}	* Memphis State	L	69-73
F13	at Jacksonville	L	47-56
F15{8}	* at Memphis State	L	67-75
F20	* Tulane	W	52-51
F22	at South Florida	L	51-53
F25	* Virginia Tech	W	58-57
F29	* at Cincinnati	W	85-64
M3	* at Virginia Tech	W	93-79
	Monmouth		
M8	vs South Carolina1	W	72-65
M9{17	}. at Memphis State ¹	L	63-65
M15	vs NC State ²	W	. (OT)74-71
M18	vs Pittsburgh3	L	63-66
	rence Tournament at Mempl		
Invitation Touri	nament at Raleigh, N.C.; 3-N	National Ir	vitation Tourna-

1984-85		
Record: 14-16 H: 9-5 A: 2-9 N: 3-2		
Metro: 4-10/7th Place		
N26 Tampa	W	89-52
N30Florida	L	65-68
D3 Florida International		
D5 at Jacksonville	W	61-60
D18 Tennessee Martin	W	90-73
D21vs Pittsburgh ¹	W	83-76
D29 at Furman	W	97-75
J2* at Cincinnati	L	62-63
J5{9} vs North Carolina2		
J7 St. Joseph's		
J9 South Florida		
J12* Louisville	L	62-63
J14* at Virginia Tech	L	71-85
J19 at NC State		
J23{9}* Memphis State	L	69-74
J26* at Southern Miss	L	63-77
J28* at Tulane	L	61-64
F2* at South Carolina	L	77-92
F4 at Florida		
F6* Tulane	W	74-51
F11* Southern Miss		
F13 Jacksonville		
F16{4} * at Memphis State	L	68-70
F20* at Louisville	L	72-83
F23* Virginia Tech	L	75-87
F27* Cincinnati		
M2* South Carolina		
M7vs Virginia Tech3		
M8vs Cincinnati ³	W	75-65
M9{4} vs Memphis State3	L	(OT)86-90
1-at Orlando, Fla.; 2-at Miami, Fla.; 3-Metro	Confere	nce Tourna-
ment at Louisville, Ky.		

1985-86		
Record: 12-17 H: 11-4 A: 0-10 N: 1-	-3	
Metro: 3-9/7th Place		
N23Tampa	W	86-62
N29 at Florida	L	66-85
D4 NC State		
D7 Western Carolina	W	91-83
D14 Fla. Institute of Tech	W	122-83
D16vs Alabama1	L	89-100
D21 at Pittsburgh	L	75-88
D31{1} vs North Carolina2	L	64-109
J4Jacksonville	L	62-69
J6 Central Florida		
J9 California (Pa.)	W	113-75
J11* Cincinnati	W	76-73
J15{18}. * Louisville		
J18* Southern Miss	L	92-94
J20 at Miami		
J22 at New Orleans	L	55-76
J25{25}.* at Virginia Tech	L	73-86
F1* at South Carolina		
F3 Miami	W	90-72
F8* at Southern Miss		
F10{3} * at Memphis State		
F12 New Orleans		
F15* at Cincinnati		
F19{10} . * at Louisville	L	67-89
F22{4} * Memphis State		
F24{24} . * Virginia Tech		
M1* South Carolina	W	68-62
M7vs Virginia Tech3	W	77-76
M8{10}. vs Memphis State3		
1- at Birmingham, Ala.; 2-at Charlotte, N.C.	; 3-Metro	Conference

Tournament at Louisville, Ky.

ALL-TIME RESULTS

1986-87		
Record: 19-11 H: 14-2 A: 3-8 N: 2-1		
Metro: 6-6/6th Place		
Postseason: NIT Second Round		
N28Florida	W	80-76
D4USC-Spartanburg		
D6	W	72-71
D1(9) at Oklahoma	L	92-109
D16 at Western Carolina	W	101-76
D20Valdosta State		
D29vs Alcorn State1		
D30vs Tennessee1	W	(OT)91-90
J3 at Jacksonville		
J5 Wisconsin Green Bay	W	57-49
J7* Louisville	L	64-73
J12Stetson		
J17* at Cincinnati		
J19* at Memphis State	L	68-76
J21* South Carolina		
J24* at Southern Miss	W	94-74
J26 Central Florida	W	76-57
J31* at Virginia Tech		
F2* Cincinnati	W	77-75
F4 at Miami		
F11* Memphis State	W	98-89
F14* at South Carolina	W	80-72
F16 South Florida	W	83-78
F18* at Louisville		
F23* Virginia Tech		
F26 Miami		
F28 * Southern Miss		
M6vs. South Carolina ²	L	85-86
M12Rhode Island ³	W	107-92
M16 at Vanderbilt ⁴		
1-Red Lobster Classic at Orlando, Fla.; 2-M		
Tournament at Louisville, Ky.; 3-National Inv		
Tallahassee, Fla.; 4-National Invitation Tour	nament	at Nashville,
Tonn		

1987-88 Record: 19-11 H: 13-2 A: 4-7 N: 2-2 Metro: 7-5/2nd Place

Metro: 7-5/2nd Place		
Postseason: NCAA Second Round		
N28Bucknell	W	87-58
D2Florida International	W	121-75
D5 Penn State	W	63-60
D10 [16] . Oklahoma	L	87-89
D12{12}. at Florida	L	48-71
D16vs. Stetson1	W	80-67
D19 at Tennessee	L	. (OT)78-81
D21 Hardin Simmons	W	93-79
D28 {3} vs. Pittsburgh2	L	71-72
D29 at Central Florida2	W	101-67
J6Jacksonville	W	87-63
J9* Louisville	W	83-76
J13* Memphis State	W	92-85
J16 at South Florida	W	86-70
J23* at Cincinnati		
J25* South Carolina	L	72-80
J28 Central Florida	W	93-69
J30* at Virginia Tech	L	87-88
F2 Monmouth	W	82-68
F6* Cincinnati	W	101-68
F13* Southern Miss		
F17* at Louisville	L	62-82
F20* at Memphis State	L	76-81
F24 Alabama State	W	108-90
F27* at South Carolina	L	78-81
M2* Virginia Tech	W	92-79
M5* at Southern Miss	W	87-83
M11vs. Cincinnati ³	W	84-74
M12 at Memphis State3	L	74-81
M18{17}. vs lowa4	L	98-102
1-at Daytona Beach, Fla.; 2-Citrus Bowl Clas	sic at 0	Orlando, Fla.;
3-Metro Conference Tournament at Memphis	s, Tenn.	; 4-NCAA We
Regional First Round at Los Angeles, Calif.		

1988-89

1300-03		
Record: 22-8 H: 12-2 A: 10-3 N: 0-3		
Metro: 9-3/1st Place		
Postseason: NCAA First Round; AP No.	16	
N25.{17} Central Florida		
N29.{14} Florida International	W .	100-75
D3{14}.{19}. Florida	W .	104-86
D9{13} Stetson	W .	91-74
D14.{12} South Alabama	W .	87-82
D17.{12} at Penn State	W .	78-71
D20.{11} South Florida	W .	113-81
D28.{10} at Central Florida1	W .	97-64
D29.{10}.{17}. vs Villanova1	L	67-68
J4{15} Rider	W .	113-67
J7{15} * Southern Miss	W .	104-79
J11{14} at Jacksonville	W .	85-70
J15{14}.{17}. Tennessee	W .	101-90
J18{14} at Arkansas	W.	(OT) 112-105
J21{14}* Cincinnati	W .	95-80
J26{11} * at South Carolina	W .	69-67
J28{11} * at Virginia Tech	W .	100-97
F1{8} * Memphis State	L	82-99
F4{8} * at Cincinnati	W .	66-65
F6{8}{7} * at Louisville	W .	81-78
F8{12} * South Carolina	W .	88-72
F16 .{7}{10} . * Louisville	L	(OT) 77-78
F18 .{7} * at Memphis State		
F21 .{12} at New Orleans		

F23 .{12} .{14} . at La Salle L	100-101
M1{16} * Virginia Tech	117-97
M4 {16} * at Southern Missi W	81-78
M11.{14} at South Carolina2 W	80-63
M12{14}{16}. vs Louisville2L	80-87
M16. {16}vs Middle Tennessee St.3L.	83-97
1-Red Lobster Classic at Orlando, Fla.; 2-Metro Confe	erence
Tournament at Columbia, S.C.; 3-NCAA Southeast Re	egional First
Round at Nashville, Tenn.	

1-Red Lobster Classic at Orlando, Fla.; 2- Tournament at Columbia, S.C.; 3-NCAA S		
Round at Nashville, Tenn.		
1989-90		
Record: 16-15 H: 9-4 A: 6-6 N: 1-5	5	
Metro: 6-8/5th Place		
N24vs Kansas State ¹		
N25 at Alaska Anchorage ¹ .		
N26vs Connecticut ¹		
D1{24} . at Florida		
D3 Auburn		
D9 New Orleans		
D16 at South Florida		
D19 Samford		
D22Stetson		
D27 [19] . vs NC State ²	L	72-90
D29vs Rhode Island ²	W	95-76
J2 at South Alabama		
J4* Tulane		
J6* Southern Miss	W	113-82
J8Jacksonville	W(2	2OT)104-99
J11* at Cincinnati	L	62-82
J14{11} . * Louisville	L	66-73
J18 at Miami	L(2OT)97-101
J20* South Carolina	L`	53-56
J25* Memphis State		
J27* at Virginia Tech		
J31* at Southern MissL	W	72-84
F3[7] vs Syracuse ³	L	69-90
F6{15} . * at Louisville	L	50-69
F8* Cincinnati		
F13* at Memphis State		
F17 Miami		
F20 * at Tulane		
F24* Virginia Tech	L	74-84
M3* at South Carolina	W	79-70
M8vs. Cincinnati ⁴		
1-Great Alaska Shootout at Anchorage, Al		
Festival at New York, N.Y.; 3-Game player		
4 Mates Confession Townson at at Biland		., . ,

1990-91		
Record: 21-11 H: 12-2 A: 4-8 N: 5-1		
Metro: 9-5/2nd Place (Tournament Cha	mpions	:)
Postseason: NCAA Second Round		
N27Texas Southern	W	95-71
N30Florida		
D3 Morgan State	W	89-48
D9La Salle	W	83-74
D15 at Auburn		
D18South Florida		
D22{1} at Nevada Las Vegas	L	69-101
D29 at Florida Itnl		
J3* at Tulane		
J5* at So. Mississippi		
J10* Cincinnati	W	72-67
J12* Louisville		
J14vs. Stetson ¹		
J19{22} . * at South Carolina		
J21[2] Arkansas		
J24* at Memphis State		
J26* at Virginia Tech	W	71-60
F2* Tulane		
F7* at Cincinnati		
F9* at Louisville		
F13 Alabama State		
F16 at Jacksonville	W	99-79
F18{7} at Syracuse		
F21* Memphis State	W	76-64
F23* Virginia Tech	W	91-79
F26* Southern Mississippi .	W	85-83
M2* South Carolina		
M7vs. South Carolina2		
M8vs. Virginia Tech2		
M9vs. Louisville ²	W	76-69
M14vs S. California ³		
M16.{3}vs Indiana3		
1-at Orlando, Fla.; 2-Metro Conference Tou		

4-Metro Conference Tournament at Biloxi, Miss.

Louisville, Ky.		
1991-92		
Record: 22-10 H: 12-3 A: 7-4 N: 3-3		
ACC: 11-5/2nd Place		
Postseason: NCAA Sweet 16;		
Final AP No. 20/USA Today No. 14		
N26Jacksonville	W	100-91
D3vs Syracuse ¹	L	71-89
D6Southern2	W	95-75
D7Florida A&M3	W	2-0
D15{5}* at North Carolina	W	86-74
D20 at South Florida	L	88-92
D23Robert Morris	W	76-60
D29 Duquesne	W	88-73
J2UNC Asheville	W	107-54
J4* Virginia	L	(OT) 68-77
J61}* at Duke	L	70-86
J11(19)* at Wake Forest	W	(OT) 88-85

Va.; 3-NCAA Southeast Regional First and Second Rounds at

140 * -+ 14	141	(OT) 04 00
J18* at Maryland		
J20 Mercer		
J23{18} * at Georgia Tech		
J25* NC State	W	98-76
J27 at Florida	W	68-67
J30 {23} .{1}* Duke	L	62-75
F1		
F5[23] * Maryland		
F8{23}* Clemson		
F10{23}* at NC State		
F13{23}* at Virginia		
F15{23} * Georgia Tech		
F18{16}* at Clemson		
F23 . {16} at DePaul		
F27 . {22} . {10} * North Carolina		
M13 {18}vs NC State ⁴		
M14 {18} .{20} vs North Carolina4		
M19 {20}vs Montana5	W	78-68
M21 {20} vs Georgetown ⁵	W	78-68
M26 {20} .{4} Indiana6		
1-ACC/Big East Challenge at Atlanta, Ga.; 2	-Capitol C	City Classic at
Tallahassee, Fla.; 3-Capitol City Classic at Tallahassee, Fla.; 3-Capitol City Classic		
Florida State; 4-ACC Tournament at Charlott		
Regional First and Second Rounds at Boise		
Regional Semifinal at Albuquerque, N.M.	, 100110, 0	
regional ochimilal at Albuquerque, N.W.		

Regional Semifinal at Albuquerque, N.M.		
1992-93		
Record: 25-10 H: 13-2 A: 7-4 N: 5-4		
ACC: 12-4/2nd Place		
Postseason: NCAA Elite Eight;		
Final AP Poll No. 11/USA Today No. 7		
N18. {9} Siena College ¹	W	90.90
N20. {9}{19} lowa State ¹		
N25. {7}{4} vs Indiana ²		
N27. {7}{21} vs UCLA ²		
D2{11}{19} Massachusetts		
D15. {10} at Duquesne D19. {10} vs UNC Charlotte ³		
D20 . {10} vs Temple ³		
D22. {18} Arkansas Little Rock		
D28. {18} MdBaltimore County		
D30. {18} South Florida		
J2{18} Florida		
J6 {23} . {25} * at Virginia	L	76-80
J9		
J13* Maryland		
J16* NC State		
J20* at Clemson		
J24* Duke		
J27 {19} . {3} * at North Carolina		
J31 {19} . {18} * Georgia Tech		
F2 {12} at Jacksonville	W	92-77
F6 {12} at Connecticut	W	86-74
F8 (12) .(24) * Virginia		
F10 . {10} . {9} * Wake Forest	W	111-94
F13 . {10} * at Maryland		
F17 . {9}* at NC State	W	72-71
F20 . {9}* Clemson	W	102-92
F24 . (6) (9) * at Duke	L	75-98
F27 . (6)(3) * North Carolina	L	76-86
M4 {11}* at Georgia Tech	W	83-82
M12 {10} vs Clemson ⁴		
M18 {11}vs Evansville5		
M20 {11}vs Tulane ⁵		
M25 {11}{25} vs Western Kentucky ⁶		
M27 {11}{2} vs Kentucky ⁶	L	81-106
1-Preseason National Invitation Tournament at		
2-Preseason National Invitation Tournament at		
Classic at Orlando, Fla.; 4-ACC Tournament at		
O II I I I I I I I I I I I I I I I I I		

1993-94		
Record: 13-14 H: 10-4 A: 2-9 N: 1-1		
ACC: 6-10/T7th Place		
D1Florida Atlantic	W	110-59
D5 Bethune Cookman	W	80-70
D11 at South Florida	L	63-65
D18vs Florida1	W	69-59
D20Morgan State	W	90-67
D22 Mt. St. Mary's	W	108-81
D30UNC Greensboro	W	94-76
J2Lafayette	W	105-87
J6* at Virginia		
J8* Wake Forest	L	66-90
J11* at Maryland	L	74-80
J16* at NC State	L	70-78
J19* Clemson	W	60-57
J22{5}* at Duke	L	79-106
J26{4}* North Carolina		
J29 21} * at Georgia Tech		
F3[11] at Massachusetts	L	58-62
F6* Virginia	W	100-64
F10* at Wake Forest	L	69-77
F12* Maryland	L	66-69
F16* NC State	W	75-70
F19* at Clemson	W	79-71
F21{16} at Florida	L	61-72
F23{2}* Duke	L	72-84
F26{4} * at North Carolina	L	75-78
M2* Georgia Tech	W	71-68
M11{11} vs North Carolina2	L	69-83
1-Milk Challenge at Orlando, Fla.: 2- ACC Tour		

Southeast Regional First and Second Rounds at Orlando, Fla.; 6-NCAA Southeast Regional Seminfinals and Final at Charlotte, N.C.

1994-95			
Record: 12-15	H: 10-5 A: 2-8 N: 0-2		
ACC: 5-11/T6th	Place		
N25	Florida International	.W	88-41
N29	South Florida	.W	95-88
D3	Florida Atlantic	.W	101-63
D6{8}	at Arizona	L	78-96
D10	Tulane	.W	81-74
D17{8}	vs Florida1	L(2	2OT) 65-71
D22	SE Missouri State	.W	100-75
D29	Detroit Mercy	.W	84-83
J4	* Virginia	L	75-81
J7{18}	* at Wake Forest	L	64-72
J10{9}	* Maryland	L	57-70
J15	* NC State	.W	107-79
J18	* at Clemson	.W	67-66
J21	* Duke	.W	78-75
J25{3}	* at North Carolina	L	70-100
	* Georgia Tech		
F1	at UNC Greensboro	.W	75-65
F4{15}	* at Virginia	L	(OT) 63-76
	* Wake Forest		
	* at Maryland		
F15	* at NC State	L	77-86
F18	* Clemson	.W	62-57
	Florida		
	* at Duke		
F25{3}	* North Carolina	L	78-80
	* at Georgia Tech		
	vs Maryland ²		
1-Milk Challenge	at Orlando, Fla.; 2-ACC Tourna	ment a	it

1995-9	6			
Record: 13	3-14	H: 9-6 A: 2-7 N: 2-1		
ACC: 5-11	/8th F	Place		
N27		Howard	W	97-81
N28		Florida International	W	92-44
D2		Jacksonville	W	87-80
D5		at Tulane	L	77-78
D9		vs DePaul1	W	85-80
D12	{8}	Connecticut	L	61-79
D16		vs Florida2	W	74-52
		Radford		
D28		MD-Baltimore County	W	80-56
D30		MD-Eastern Shore	W	79-66
J3		* at Virginia	W	69-64
		* Wake Forest		
		* at NC State		
J17	{19}	* Clemson	W	75-62
J20		* at Duke	L	65-85
J24	{11}	* North Carolina	L	71-82
J27		* at Georgia Tech	L	58-79
F3		* Virginia	L	59-64
F7	{9}	* at Wake Forest	L	67-81
F10		* Maryland	W	100-78
F14		* NC State	W	79-66
F17		* at Clemson	L	59-67
F22		* Duke	L	87-93
F24	{17}	* at North Carolina	W	84-80
F28	{18}	* Georgia Tech	L	68-83
M4		* at Maryland	L	78-88
M7		vs NC State3	L	65-80
1-at St. Pete	ersbui	rg, Fla.; 2-Milk Challenge at Or	lando,	Fla.; 3-ACC
T		h N.O		

Tournament at Greensboro, N.C.		
1996-97		
Record: 20-12 H: 13-3 A: 5-7 N: 2-2		
ACC: 6-10/7th Place		
Postseason: Postseason NIT Finals		
N22Southwestern La	W	96-70
N29Rice		
D2Florida Atlantic	W	93-56
D5[10] * at Duke	L	(OT)66-72
D14 at Jacksonville	W	108-84
D17Tennessee State	W	100-62
D21vs Florida1		
D28 Marist College ²	W	76-48
D30Butler	W	87-68
J4* NC State		
J8* Virginia	L	61-64
.111 {5} * Clemson	- 1	70-76
J15* at Georgia Tech	L	58-71
J18 at Seton Hall	W	67-56
J22[19] * North Carolina		
J25 4}* at Wake Forest	L	58-61
J29(5)* Maryland	W	74-70
F1* at Virginia	L	60-73
F6	L	62-90
F9* Georgia Tech	W	64-62
F13{10} * at Maryland	L	57-73
F15{6} * Duke	L	79-89
F19 Alabama State	W	94-49
F23{8}* at Clemson	W	67-65
F26* at NC State	L	44-67
M1{5}* Wake Forest	W	59-55
M7{8} vs Wake Forest3	L	65-66
M12 at Syracuse ⁴	W	82-67
M17 Michigan State5	W	68-63
M19 at West Virginia ⁶		
M25vs Connecticut ⁷		
M27vs Michigan ⁷		
•		

ALL-TIME RESULTS

1996-97 (continued)

I JOHN IN IREA Of Mandy Fig. 2-Capitol City Classic at Tallahassee, Fla.; 3-ACC Tournament at Greensboro, N.C.; 4-National Invitation Tournament at Syracuse, N.Y.; 5-National Tournament at Tallahassee, Fla.; 6-National Invitation Tournament at Morgantown, W.V.; 7-National Invitation Tournament Semifinals and Final at New

1997-98

1331-30		
Record: 18-14 H: 9-5 A: 6-6 N: 3-3		
ACC: 6-10/T6th Place		
Postseason: NCAA Second Round		
N14 at Rice		
N17Loyola College (Md.)1		
N19Utah State ¹		
N26. {25}. {1} vs Connecticut ²		
N28. {25}{2} vs Kansas ²		
D2[19] Florida Atlantic		
D6[19] Jacksonville		
D14{16} vs Florida3		
D17		
D20. {17}. {1} * North Carolina		
D23. {17}. {5} Arizona		
D29 {15} at Southwestern La	W	80-71
D31{15} at DePaul		
J3[15] * at NC State	W	68-55
J7	L	74-81
J10 {13} . {2} * Duke		
J13[17] * at Clemson		
J18[17] * at Georgia Tech	W	70-67
J22[20] * Wake Forest		
J24 {20} . {2} * at North Carolina	L	55-103
J28{23} * NC State	W	64-52
J31{23} at South Florida	L	68-70
F4* at Virginia	W	71-63
F7[23] * Maryland	L	62-68
F10{2} * at Duke	L	72-86
F15* Clemson	L	49-78
F18* Georgia Tech	L	59-72
F21* at Wake Forest	L	68-69
F28* Virginia	W	88-63
M5vs NC State4	L	63-65
M13 {15}vs Texas Christian5	W	96-87
M15vs Valparaiso5	L (OT)77-83
1-Preseason National Invitation Tournament at T	allahassee	, Fla.; 2-Pre-
season National Invitation Tournament at New Y	ork, N.Y.; 3	-Milk Classic a
Orlando, Fla.; 4-ACC Tournament at Greensboro		
Regional First and Second Rounds at Oklahoma	a City, Okla	

1998-99

Record: 13-17 H: 7-7 A: 3-8 N: 3-2	
ACC: 5-11/T7th Place	
N13Sam Houston State	88-51
N20Florida	L66-82
N24Idaho	
D1* at Virginia	W72-69
D6Auburn	68-80
D14 at Temple	66-75
D17 at Jacksonville	W72-53
D20Georgia Southern	W80-43
D23 at Butler	
D28vs Princeton1	
D29vs Mississippi State1	W69-58
D30vs Murray State1	W (OT) 80-76
J6{11} * North Carolina	
J9* at Georgia Tech	
J12{25} * Clemson	
J16{2}* at Duke	73-98
J20* Wake Forest	
J23* NC State	
J27{4}* at Maryland	
J30* Virginia	
F2 South Florida	
F7[12]* at North Carolina	
F11* Georgia Tech	L(2OT) 108-111
F14* at Clemson	45-78
F17 1} * Duke	59-85
F20* at Wake Forest	65-67
F24* at NC State	63-71
F27{5} * Maryland	
M4vs Clemson ²	
M5{5} vs Maryland2	69-93
1-Rainbow Classic at Honolulu, Hawaii; 2-AC	C Tournament at
Charlotte, N.C.	

1999-00

Record: 12-17 H: 8-6 A: 3-9 N: 1-2		
ACC: 6-10/T6th Place		
N19{7} at Florida		
N23Norfolk State	W	81-70
N27Jacksonville	W	83-59
N29{11} Temple	L	58-69
D1 at Northwestern	W	60-46
D5	L	54-55
D11 Seton Hall	L	56-79
D18vs Massachusetts1	L	60-69
D22Vanderbilt	W	70-65
D30 The Citadel	W	77-51
J4* at Wake Forest	W	66-64
J8 at South Florida	L	55-66
J12* Clemson	W	60-57
J16{6}* Duke	L	54-85
J19* at Georgia Tech	L	62-65
J22[21] * at North Carolina	W	76-71
J26* at Virginia	L	81-86

J29{22}* Maryland	L	63-82
F2* at NC State	L	58-68
F5* Wake Forest	W	66-61
F12* at Clemson	L	58-84
F16 3} * at Duke	L	68-101
F21* Georgia Tech	W	64-54
F23* North Carolina	L	67-70
F26* Virginia	W	71-64
M1 {17}* at Maryland	L	70-85
M5* NC State	L	51-70
M9vs Georgia Tech2	W	63-62
M10{20} vs Maryland2	L	61-82
1-Orange Bowl Classic at Sunrise, Fla.; 2-A	CC Tournam	ent at
Charlotte N.C.		

2000-01		
Record: 9-21 H: 6-10 A: 2-8 N: 1-3		
ACC: 4-12/8th Place		
N17{11} Florida	L	70-85
N23vs Ohio State ¹	L	65-90
N24{21} vs DePaul1	L	74-80
N25vs Rhode Island1	W	86-71
N29Minnesota ²	L	71-76
D4Furman		
D7South Florida	L	54-69
D9 at Vanderbilt	L	60-72
D17Jacksonville	W	75-61
D19 at Cleveland State	L(2	OT) 85-87
D21Binghamton	W	79-57
D30 Morgan State	W	74-64
J4{3}* Duke	L	72-99
J6UNC Asheville	W	76-68
J9 * at Wake Forest	L	53-76
J14{14} * Maryland	L	55-76
J16[13] * at Virginia		
J20	L	70-80
J25* NC State	L	(OT)81-84
J27* at Georgia Tech	L	68-77
J31* Clemson	W	(OT) 88-84
F4* at Duke	L	58-100
F10	L	65-71
F14 17} * at Maryland	W	74-71
F17{12} * Virginia	L	66-69
F22 2} * at North Carolina	L	67-95
F25* at NC State		
F28* Georgia Tech	W	69-59
M3* at Clemson	W	75-63
M8vs Clemson3	L	64-66
1-Great Alaska Shootout at Anchorage, Alas	ka.; 2-ACC	Big Ten Chal-
lenge at Tallahassee, Fla.; 3-ACC Tourname	ent at Atlanta	a, Ga.

2001-02

2001-02		
Record: 12-17 H: 10-6 A: 1-10 N: 1-1		
ACC: 4-12/T7th Place		
N16{6} at Florida		
N20Savannah State	W	93-41
N23Elon	W	89-59
N28 at Northwestern1	L	50-57
D4 Birmingham Southern	W	78-62
D8 Western Carolina	L	69-79
D16{19} * at Wake Forest	L	72-93
D19Cleveland State	W	76-63
D22American	L	72-77
D27Virginia Tech	W	78-49
D29Campbell	W	93-47
J2 at South Florida	W	78-74
J6{1}* Duke	W	77-76
J8* at NC State	L	62-77
J16* North Carolina	W	81-71
J20{10}* at Virginia	L	74-91
J24* Clemson	W	68-63
J26{3}* Maryland	L	63-84
J30* at Georgia Tech		
F2[24] * Wake Forest	L	80-89
F7		
F10* NC State		
F17* at North Carolina	L	85-95
F20{22} * Virginia	W	66-59
F23* at Clemson		
F27{2}* Maryland	L	63-96
M2* Georgia Tech		
M7vs Clemson ²	W(OT)91-84
M8{2} vs Marvland ²		
1-ACC/Big Ten Challenge at Evanston, III.; 2-A	ACC Tourn	ament at
Charlotte, N.C.		

2002-03		
Record: 14-15 H: 11-5 A: 1-8 N: 2-2		
ACC: 4-12/9th Place		
N24Savannah State	W	79-46
N27 Mercer	W	83-47
D2lowa1	W	80-67
D6[8]Florida		
D8Miami	W	72-55
D15 Birmingham Southern	W	56-47
D18Stetson		
D22{23}* North Carolina	L	48-69
D28vs Boston University ²	L	69-84
D30vs Davidson College ²	W	82-66
J4 at Virginia Tech	W	76-69
J6 Texas A&M Corpus Ch	W	72-56
J11{21} * at Maryland	L	62-89
J14* at Georgia Tech		
J18* NC State	L	63-70
J21* Clemson	W	60-59

J26[17]* at Wake Forest	L	60-71
J29* at Virginia	L	72-85
F2{5}* Duke	W	75-70
F8* at North Carolina	L	60-61
F12{16} * Maryland	L	72-74
F15* Georgia Tech	W	71-64
F18* at NC State	L	60-71
F22* at Clemson	L	60-74
F26 {12} * Wake Forest	L	56-60
M1* Virginia	W	73-59
M6{10} * at Duke	L	56-72
M13vs Clemson ³		
M14 {9}vs Wake Forest3	L	61-69
1-ACC/Big Ten Challenge at Tallahassee, F	la.; 2-Fiesta	Bowl Classic
Honoring Bobbi Olsen at Tucson, Ariz.; 3-A	CC Tournam	ent at
Charlotte, N.C.		

2003-04

Record: 19-14 H: 15-3 A: 3-10 N: 1-1		
ACC: 6-10/T7th Place		
Postseason: NIT Second Round		
N21Maine	.W	. 69-49
N24 Georgetown College ¹		
N26Nicholls State		
N28 South Carolina State	.w	. 81-46
D1Northwestern ²		
D3Mississippi	.W	. 66-60
D6Fairleigh Dickinson	.W	. 83-46
D14 at Miami	.W	. 67-58
D18Wagner1	.W	. 83-62
D20vs Chicago State ²	.W	.47-42
D22	L	. 56-63
D28{24}* Maryland	.W	. 79-75
D30 at Stetson		
J3	L	73-87
J11* NC State		
J13* at Clemson		
J18* at Virginia		
J22	(OT	90-81
J25[10] * Wake Forest	.W	. 75-70
J29{1}* at Duke	L	. 49-56
F1 Savannah State	.W	. 88-73
F3[15]* Georgia Tech	.W	. 81-65
F8* at Maryland	L	. 62-73
F10{21}* at NC State	L	. 59-75
F14* Clemson	.W	. 65-52
F17* Virginia	.W	76-57
F21 {16}* at North Carolina	L	71-78
F25 11} * at Wake Forest		
F29{5} * Duke		
M6[19] * at Georgia Tech	L	. 60-63
M12		
M17 at Wichita State4		
M23lowa State ⁵		
1-University of Pittsburgh Holiday Hoops Classic		
Fla.; 2-University of Pittsburgh Holiday Hoops Cl		
Pa.; 3-ACC Tournament at Greensboro, N.C.; 4-		
Tournament at Wichita, Kan.; 5-National Invitatio	n Tourname	ent at
Tallahacean Ela		

Tallahassee, Fla.

idididasco, i id.		
2004-05		
Record: 12-19 H: 9-7 A: 3-8 N: 0-4		
ACC: 4-12/T10th Place		
N19Texas Southern		
N22 Texas A&M Corpus Ch1		
N24Shawnee State ¹		
N27vs. Kent State ²		
N28vs. Texas Christian ²	L	70-71
N30 at Minnesota ³	W	70-69
D4 at Mississippi		
D12Florida International		
D16South Alabama	W	83-52
D19{23} * at Maryland		
D21Jacksonville	W	101-57
D23 Stetson		
D30vs Louisiana State4	L	50-67
J2Florida	W	82-69
J8* Virginia Tech	W	77-70
J12* Clemson	L	54-56
J15* at Miami	L	63-64
J18{3} * Wake Forest	W	(OT) 91-83
J22{4}* Duke	L	56-88
J26* at NC State		
F2{25}* at Georgia Tech		
F6{2} * North Carolina	L	60-81
F9* at Virginia	L	55-56
F12 6} * at Wake Forest	L	48-87
F15 at Massachusetts	L	68-78
F20* Georgia Tech	L	75-76
F22* Miami		
F27* at Clemson		
M3 2} * at North Carolina	L	76-91
M6* Virginia		
M10 vs NC State ⁵		
1-Corpus Christi Caller Times Invitational at Ta	llahass	ee. Fla.: 2-Com
Christi Caller Times Invitational at Corpus Chr		
Ten Challenge at Minneapolis, Minn.; 4-Sugar		
Orleans, La.; 5-ACC Tournament at Washington		
*		

Record: 20-10 H: 14-3 A: 4-6 N: 2-1 ACC: 9-7/5th Place Postseason: NIT Second Round

N25{14} at Florida		
N29Purdue ¹		
D2Louisiana Monroe	W	85-62
D7Texas Southern	W	90-59
D17vs Bowling Green2	W	71-60
D20 Stetson	W	75-57
D22Campbell	W	108-73
D31vs Nebraska3	W	74-60
J4* at Clemson	L	55-61
J7* Virginia Tech	W	74-68
J11* at Virginia		
J14{15}* at Boston College	L	87-90
J22{24}* North Carolina		
J24* at Wake Forest		
J29* Miami	L	. (OT) 78-84
F1* Clemson	W	69-59
F4{2}* at Duke	L	. (OT) 96-97
F9* Georgia Tech	W	80-79
F12 Massachusetts		
F15[21] * at NC State	L	64-86
F18* Virginia	W	76-62
F22* Maryland	W	71-60
F25* at Virginia Tech	L	61-72
M1		
M5* at Miami		
M9vs Wake Forest4	L	66-78
M17 Butler ⁵	W	67-63
M21 South Carolina5		
1-ACC/Big Ten Challenge at Tallahassee, F	la.; 2-Coors	s Classic
at Mobile, Ala.; 3-Orange Bowl Classic at S		
Tournament at Greensboro, N.C.; 5-Nation		
T		

rananasso, r ia.			
2006-07			
Record: 22-13	H: 16-3 A: 4-9 N: 2-1		
ACC: 7-9/T8th F	Place		
Postseason: NI	T Quarterfinals		
N12	McNeese State ¹	.W	.85-65
	. Illinois State ¹		
N14	.SMU ¹	.W	.59-52
N19	New Orleans	.W	.69-50
N24{3}	at Pittsburgh2	L	.66-88
N28{12}	at Wisconsin3	L	.66-81
D3{4}	Florida	.W	.70-66
D5	at Stetson	.W	.82-63
D7	at Georgia State	.W	.87-55
D10	. SW Louisiana	.W	.88-62
D18	High Point	.W	.81-64
D21	Coastal Carolina	.W	.78-65
D23	Saint Peter's	.W	.76-63
D29	vs Providence4	.W	.92-62
J3{23}	*Clemson	L	.66-68
J7{2}	*at North Carolina	L	.58-84
	*at Georgia Tech		
	*Virginia Tech		
J20	*Miami	.W	.86-67
	*at Boston College		
	*Wake Forest		
	*Maryland		
	*at Duke		
	*at Clemson		
F11	*Boston College	L	.67-68
F13	*Georgia Tech	L	.57-63
	*at Virginia		
	*at Maryland		
F24	*NC State	W	78-52
	*at Miami		
	**vs Clemson4		
	*vs North Carolina4		
	Toledo5		
	Michigan ⁵		
	at Mississippi State ⁶		
	at Tallahassee, Fla.; 2-Colonia		
	en Challenge at Madison, Wisc		
	Tournament at Tallahassee, F		

tion Tournament at Starkville, Miss.

2007-08			
Record: 19-15	H: 13-5 A: 4-6 N: 2-4		
ACC: 7-9/T7th F	Place		
Postseason: NI	T First Round		
N9	Nicholls State	.W	81-58
N12	. Georgia Southern	.W	92-67
N16	. vs UAB1	.W	78-70
N17	vs Cleveland State1	L(OT) .	66-69
N18	. vs USF1	L	67-68
N20	. Georgia State	.W	78-48
N23{25}	. at Florida	.W	65-51
N27	. Minnesota ²	.W	75-61
N30	Stetson	.W	72-59
D2	. Samford	.W	61-45
D8	. Maine	.W	95-55
D15{18}	. vs Butler3	L	68-79
D18	. College of Charleston	.W	66-61
D22	at Providence	L	95-101
D30	. * at Georgia Tech	.W	66-64
J5	. La Salle	.W	81-76
J12{18}	.* at Clemson	L(2OT)	85-97
J16{7}	.* Duke	L	57-70
J20	.* at Wake Forest	L	57-74
J23	.*Virginia	.W	69-67
J26	. * NC State	L	66-69
J29	. * at Virginia Tech	L	80-89
F3{4}	.* North Carolina	L(OT)	73-84
	. * at Miami		

ALL-TIME RESULTS

F14* Wake Forest	L	.70-78
F16* at Maryland	L	.72-82
F19* Clemson	W	. 64-55
F23* Boston College	W	. 66-63
F27* at NC State	W	.72-62
M4	L	.77-90
M8* Miami	W(OT).	.75-72
M13* vs Wake Forest4	W	.70-60
M14 {1}* vs North Carolina4	L	.70-82
M18 Akron ⁵	L(OT).	. 60-65
1-Glenn Wilkes Classic at Daytona Beach, Fla.;	2-ACC/Big	Ten Chal-
lenge at Tallahassee, Fla.; 3-Wooden Tradition a	at Indianapol	lis, Ind.;
4-ACC Tournament at Charlotte, N.C.; 5-National	al Invitation 7	Tournamen
et Tellehennen Ele		

at Tallahassee, Fla.			
2008-09			
Record: 25-10 H: 13-3 A: 7-5 N: 5-2			
ACC: 10-6/4th			
Postseason: NCAA First Round			
N15 at Jacksonville	W	59-57	
N18 at La Salle	W	65-61	
N20 Stetson			
N22Coastal Carolina1	W	82-7-0	
N24 Western Illiniois ¹	W	67-55	
N29vs. Cincinnati ²			
N29vs. California ²			
D3 at Northwestern3	L	59-73	
D7{23} Florida			
D13 at Georgia State	W	62-57	
D16 Tennessee Tech	W	69-59	
D18 Charleston Southern			
D21{3} Pittsburgh			
D28vs. Western Kentucky4	W	82-69	
J3 Texas A&M Corpus Ch	W	69-48	
J10{2}* Duke	L	58-66	
J13* at NC State	W	78-65	
J17* Maryland	W	(OT) 76-73	
J21* at Miami	L	69-75	
J24* at Virginia	W	73-62	
J28{5}* North Carolina	L	77-80	
F5* Georgia Tech	W	62-58	
F7* at Clemson	W	65-61	
F10{25}* Virginia	W	68-57	
F14 . {25} . {7} * at Wake Forest	L	63-86	
F18* Miami	W	80-67	
F21* at Virginia Tech	W	67-65	
F24{23} * at Boston College	L	67-72	
F28 . {23} . {12} * Clemson	W	73-66	
M3 {24} .{7} * at Duke	L	81-84	
M18 {24}* Virginia Tech			
M13 {22}vs. Georgia Tech5	W	64-62	
144 (00) (4) 11 11 0 11 5	141	70.70	

ici at Las Vegas, Nev. 3 – ACC/Big Ten Challenge at Evanston, Ill. 4 – Orange Bowl Classic at Sunrise, Fla. 5 – ACC Tournament at Atlanta Ga. 6 – NCAA Tournament First Round at Boise, Idaho.

2009-10 Record: 22-10 H: 13-3 A: 6-5 N: 3-2 ACC: 10-6/T3rd Postseason: NCAA Tournament First Round N18 Stetson W 80-38 N21 at Mercer W 89-50 J4... [18] Lexas A&M Corpus Ch... W... 94-54 J10... [18] -* at Manyland L... 68-77 J12... [25] -* NC State... L... 81-88 J16... [25] -* Virginia Tech... W... 63-58 J24... [49] -* Georgia Tech... W... 68-66 J27... [8] -* at Duke... L... 56-70 J30... at Boston College... W... 61-57 F4... *Manyland -* 67-71 F10 ** at Clemson ... L ... 67-77 F14 *** Boston College ... W ... 62-47 * Wake Forest ... W ... 51-47 ... 61-60 ... vs. NC State³ 52-58 М3. lenge at Columbus, Ohio; 3 - ACC Tournament at Greensboro, N.C.; 4 - NCAA Tournament at Buffalo, N.Y. 2010-11

Record: 23-11... H: 12-3 A: 8-5 N: 3-3 ACC: 11-5/3rd

 Postseason: NCAA Tournament Sweet 16

 N12
 North Florida
 W
 75-55

 N14
 at UNC Greensboro
 W
 97-73

	Gardner Webb		
	at Florida International		
	Mercer		
	Florida		
	Ohio State1		
	.Hartford		
	.* Clemson		
	Stetson		
	at Loyola Marymount		
	at Hawaii ²		
	vs. Butler ²		
D25{15}	.vs. Baylor ²	W	68-61
	at Aubum		
	. * at Virginia Tech		
	.* Duke		
	* NC State		
	* at Miami		
J22 {22}	* Boston College	W	67-51
J29	* at Clemson	L	44-62
	* Wake Forest		
F6	* at North Carolina	L	69-89
F10	* at Georgia Tech	W	72-63
	* Virginia		
F19	* at Wake Forest	W	84-66
F23	* at Maryland	L	62-78
F26	* Miami	W	65-59
M2{13}	* North Carolina	L	70-72
M6	* NC State	W	72-62
M11	Virginia Tech3	L	51-52
M18{20}	vs. Texas A&M4	W	57-50
	vs. Notre Dame4		
	. vs. VCU5		
1 - ACC/Big 10 C	hallenge at Tallahassee, Fl	a.; 2 – Dian	nond Head
Classic at Honolu	lu, Haw.; 3 - ACC Tournam	ent at Gree	nsboro, N.C

1 – AUCPtig 10 Challenge at Iallahassee, Ha.; 2 – Diamond Head Classic at Honolulu, Haw.; 3 – ACC Tournament at Greensboro, N.C 4 – NCAA Tournament at Chicago. III; 5 – NCAA Tournament at San Antonio, Tex.

Antonio, Iex.		
2011-12		
Record: 25-10 H: 15-2 A: 5-5	N: 5-3	
ACC: 12-4/3rd		
ACC Champions		
Postseason: NCAA Second Round		
N11 Jacksonville		
N14UCF		
N26. {25} Stetson		
N20. {25} South Alabama		
N24. {22}vs. UMass ¹		
N25. {22} Harvard ¹		
N26{22}{4} vs. Connecticut1	L(OT)76-78	В
N30 at Michigan State ²		
D5 Charleston Southern		
D11 UNC Greensboro		
D18Loyola Marymount		
D122{12} at Florida		
D30Princeton		,
J4 Auburn		
J7* at Clemson		
J10* at Virginia Tech		
J14{3}* North Carolina		
J17* Maryland		
J21{4}* at Duke	76-73	
J25{23} * at Wake Forest		
F1{21} * Georgia Tech		
F4 {21} .{18) * Virginia		
F8[15] * at Boston College.		
F11{15} * Miami		
F16[20] * Virginia Tech	W 48-47	
F18{20} * at NC State		
F23 . {15} . {4} * Duke		
F26{15} * at Miami		
M1 {22} . {24} * at Virginia		
M4{22}* Clemson		
M9{17} vs. Miami ³		
M10 {17} .{6} vs. Duke ³	62-59	
M11. {17} . {4} vs. North Carolina ³		
M16 {10}vs. St. Bonaventure		
M18 {10} .v s. Cincinnati4		
1 - Battle4Atlantis, Paradise Island, I		
Ten Challenge at East Lansing, Mich Atlanta, Ga. 4 – NCAA Tournament I		
Audina, Ga. 4 - NOMA IDUITIBILI	i ii at ariu occoriu Nourius	

at radirino, roini.		
2012-13		
Record: 18-16 H: 15-2 A: 5-5 N: 5-3		
ACC: 9-9/6th		
Postseason: NIT First Round		
N9{24} South Alabama1	L	71-76
N12Buffalo1	W	95-68
N16BYU2		
N17Saint Joseph's2	W	73-66
N21North Florida	W	75-67
N27Minnesota3	L	68-77
D2Mercer	L	56-61
D5Florida	L	47-72
D9Maine	W	91-59
D17Louisiana Monroe	W	63-48
D22vs. Charlotte4	W	79-76
D29Tulsa5		
J2 at Auburn	L	72-78
J5* at Clemson		
J9* at Maryland	W	65-62
J12* North Carolina	L	72-77
J19* at Virginia		
J24* Clemson	W	60-57
J27{25) * at Miami	L	47-71

J30* Maryland	W	73-71
F2 * Duke	L	60-79
F5* at Georgia Tech	W	56-54
F9* at Wake Forest	L	47-71
F13{3}* Miami	L	68-74
F16* Boston College	W	69-66
F19* at NC State	L	66-84
F24* at Virginia Tech	L	70-80
F26* Wake Forest	W	76-62
M3* at North Carolina	L	58-79
M7* Virginia	W	53-51
M9* NC State	W	71-67
M14 Clemson6	W	73-69
M15 North Carolina	L	62-83
M19 Louisiana Tech7	L	66-71
1 - Coaches vs. Cancer Classic, Tallahas	see, Fla 2 - Co	aches
vs. Cancer Classic, Brooklyn, N.Y. 3 - AC	CC/Big Ten Challe	enge at
Tallahassee, Fla. 4 - at Time Warner Arer	na, Charlotte, N.C	C. 5 - Orange
Bowl Classic at Sunrise, Fla. 6 - ACC Tou	rnament at Gree	nsboro, N.C.
7 - NIT First Round at Tallahassee, Fla.		

/ - NIT First Round at Tallanassee, Fla.				
2013-14				
Record: 22-14 H: 15-2 A: 5-5 N: 5-3				
ACC: 9-9/T7th				
Postseason: NIT Semifinals				
N8Jacksonville	W	91-67		
N13 at UCF	W	80-68		
N17UT Martin	W	89-61		
N21[10] vs. VCU1	W	85-67		
N22{20} vs. Michigan1	W	(OT) 80-82		
N24vs. Northeastern1	W	62-60		
N29{13} at Florida	L	66-67		
D3 at Minnesota ²	L	61-71		
D8Jacksonville State	W	77-53		
D17Charlotte	W	106-62		
D21{20} vs. UMass3				
D30 Charleston Southern	W	67-59		
J4Virginia	L	50-62		
J9 at Člemson	W	56-41		
J12Maryland				
J15 at Miami	W	63-53		
J18 at Virginia				
J21Notre Dame				
J25{18} at Duke				
J29 at NC State				
F1 Clemson				
F5 Virginia Tech	W	70-50		
F8 at Maryland	L	71-83		
F10 Miami				
F15 at Wake Forest				
F17 North Carolina				
F23 at Pitt				
M2 Georgia Tech				
M4 at Boston College				
M9{7} Syracuse				
M13vs. Maryland4	W	67-65		
M14{6} vs. Virginia4	L	51-64		
M18 Florida Gulf Coast5				
M24 Georgetown ⁵	W	101-90		
M26 Louisiana Tech5				
A1vs. Minnesota6				
1 - Puerto Rico Tip-Off Classic, San Juan, Pue				
Challenge, Minneapolis, Minn. 3- Orange Bowl Classic, Sunrise, Fla.				
4 - ACC Tournament, Greensboro, N.C. 5 - N	IT First	Round, Tallahas-		

2014-15		
Record: 17-16	H: 12-6 A: 3-7 N: 2-3	
ACC: 8-10/T9tl	h	
N15	Manhattan1W	81-66
N18	Northeastern1L	73-76
N22	vs. Providence ² L	54-80
N23	vs. UMass ² L	69-75
N25	The CitadelW	68-55
N28	Charleston SouthernW	58-47
D1	Nebraska ³ L	65-70
	UCFW	96-73
D13 {25}	* at Notre DameL	63-83
	North FloridaW	93-77
	USF4W	75-62
D22	StetsonW	63-59
	FloridaW	65-63
	at Mississippi StateL	55-62
	* Virginia TechW	86-75
J11	* at SyracuseL	57-70
	* at PittsburghL	64-73
	* NC StateL	63-72
	* at ClemsonW	59-55
J24 {15}	* at North CarolinaL	74-78
	* Wake ForestW (2OT)	82-76
.F1 {23}	* MiamiW	55-54
F4	* ClemsonL	56-62
	* at Virginia TechW	73-65
	* DukeL	70-73
	* at Georgia TechW	57-53
	* Boston CollegeW	69-60
	* at VirginiaL	41-51
	at MiamiL	77-81
	* LouisvilleL	59-81
	* PittsburghW	61-52
	Clemson ⁵ W	76-73
M12 {3}	Virginia5L	44-58

see, Fla. 6 - NIT Semifinals, New York, N.Y.

1 – Naismith Basketball Hall of Farme Tip-Off Classic, Tallahassee, Fla. 2 – Naismith Basketball Hall of Farme Tip-Off Classic, Uncasville, Ct. 3 –ACC/Big Ten Challenge, Tallahassee, Fla. 4 – Orange Bowl Classic, Sunrise, Fla. 5 – ACC Tournament, Greensboro, N.C.

ournoo, ria. o	too roumanioni, orounoport	,, , , , , , , , , , , , , , , , , , , ,	
2015-16			
	H: 11-4	A: 4-8	N: 5-2
ACC: 8-10/T11tl			
N15	Nicholls State	W	109-62
	Jacksonville		
N20	.Hofstra1	L	77-82
N21	DePaul1	W	83-67
N23	Ohio1	W	90-81
D2	at lowa2	L	(OT) 75-78
	vs. VCU3		
	Southeastern Louisiana		
	Mississippi State		
	vs. Florida Atlantic4		
	Charleston Southern		
	at Florida		
J4{6}	North Carolina	L	90-106
	at Miami		
	at NC State		
	Virginia		
J20{17}	at Louisville	L	65-84
J23{20}	Pittsburgh	L	72-74
	at Boston College		
	Clemson		
	NC State		
	at Wake Forest		
	at Syracuse		
F14{12}	Miami	L	65-67
F17	. Georgia Tech	L	80-86
	at Virginia Tech		
	at Duke		
	Notre Dame		
M5	Syracuse	W	78-73
	vs. Boston College5		
	vs. Virginia Tech5		
	Davidson6		
	at Valparaiso7		
	, St. Thomas, U.S. Virgin Islan		
	City, Ia. 3 – at Philips Arena, A		
	nrise, Fla. 5 – ACC Tournamer		gton, D.C.
6 – NIT at Tallaha	ssee, Fla. 7 - NIT at Valpara	iso, Ind.	

2016-17

2016-17			
Record: 26-9	. H: 18-0; A: 4-6; N: 4-3		
ACC: 12-6/2nd			
	CAA Second Round		
	Charleston Southern		
	.lona		
N18	. Winthrop1	W	. 100-86
N20	. Detroit Mercy1	W	. 100-71
	. vs Temple ²		
N25. {25}	. vs. Illinois ²	W	.72-61
N28	. Minnesota3	W	. 75-67
D4	at George Washington4	W	. 67-48
D6	. Southern Mississippi	W	. 98-49
D8	Nicholls State	W	. 118-63
D11[21]	. Florida	W	. 83-78
D17. {23}	. vs. Manhattan5	W	. 83-67
	Samford		
D28. {20}	.* Wake Forest	W	. 88-72
	* at Virginia		
	. * Virginia Tech		
J10{9}{7}	.* Duke	W	. 88-72
	.* at North Carolina		
	* Notre Dame		
	* Louisville		
	* at Georgia Tech		
	* at Syracuse		
	.* at Miami		
F5 {15}	* Clemson	W	109-61
	* NC State		
	* at Notre Dame		
F18 {17}	* at Pittsburgh	1	66-80
	* Boston College		
	* at Clemson		
F28 {15} {17}	* at Duke	1	70-75
	* Miami		
	vs. Virginia Tech6		
	vs. Notre Dame ⁶		
M16 {16}	vs. Florida Golf Coast7	W	86-80
M18 {16}	vs. Xavier ⁷	1	66-91
	ip-Off at Tallahassee, Fla. 2 -		
	- ACC/Big Ten Challenge at T		
	Washington, D.C. 5 – Orange		
	rnament at Brooklyn, N.Y. 7 –		
at Orlando, Fla.			
at Onando, i id.			

100-POINT GAMES

		r games	1972-73 (2)			1991-92 (4)			1967-68 (2)		
Total 100-Point 0			Dec. 1, 1972	109-97	Georgia Southern	Nov. 26, 1991	100-91	Jacksonville	Dec. 16, 1967	130-100	vs. LSU
		Season: 10 (1989)	March 3, 1973	112-94	Mercer	Jan. 2, 1992	107-54	UNC Asheville	Feb. 3, 1968	110-100	vs. East Carolina
Most Consecutiv			1973-74 (4)			Feb. 8, 1992	102-90	Clemson	1968-69 (1)		
	•	3-Dec. 12, 1970)	Dec. 3, 1973	109-71	Biscayne College	Feb. 27, 1992	110-96	North Carolina	Feb. 8, 1969	82-100	at North Carolina
Last 100-Point G			Dec. 21, 1973	107-87	Western Kentucky	1992-93 (5)			1970-71 (3)		
	ston College	72 (Feb. 20, 2017)	Feb. 9, 1974	118-84	South Florida	Nov. 20, 1992	109-86	Iowa State	Dec. 8, 1970	108-114	at Jacksonville
1954-55 (2)			Feb. 23, 1974	105-63	South Alabama	Dec. 28, 1992	109-80	MD-Baltimore Co.	Jan. 8, 1971	114-106	vs. Miami
Feb. 16, 1955	110-82	at Rollins	1974-75 (6)			Jan. 13, 1993	105-85	Maryland	Feb. 27, 1971	94-100	at Miami (Fla.)
Feb. 21, 1955	102-86	Mississippi State	Jan. 4, 1975	107-75	Eastern Kentucky	Feb. 10, 1993	111-94	Wake Forest	1973-74 (2)		
1955-56 (2)			Jan. 7, 1975	104-82	WiscMilwaukee	Feb. 20, 1993	102-92	Clemson	Feb. 13, 1974	89-113	at Jacksonville
Dec. 5, 1955	101-67	Rollins	Jan. 18, 1975	107-71	Hofstra	1993-94 (4)			Feb. 16, 1974	85-104	vs. North Carolina
Dec. 16, 1955	104-83	Morningside	Feb. 1, 1975	111-70	Chattanooga	Dec. 1, 1993	110-59	Florida Atlantic	1976-77 (1)		
1956-57 (2)			Feb. 9, 1975	101-71	vs. Ga. Southern	Dec. 22, 1993	108-81	Mount Saint	Nov. 27, 1976	92-108	vs. Clemson
Jan. 3, 1957	108-96	vs. Furman	Feb. 22, 1975	104-71	Georgia Southern	Mary's	405.07		1983-84 (1)	00.400	
Jan. 19, 1957	104-86	Stetson	1975-76 (6)	400 50	D D A	Jan. 2, 1994	105-87	Lafayette	Dec. 20, 1983	89-102	at Pittsburgh
1958-59 (1)			Dec. 13, 1975	109-52	Palm Beach Atl.	Feb. 6, 1994	100-64	Virginia	1985-86 (3)	00.400	(4) 1
Dec. 9, 1958	100-70	Spring Hill	Jan. 14, 1976	107-54	Baptist College	1994-95 (3)	404.00	FI 11 AU C	Dec. 16, 1985	89-100	at Alabama
1959-60 (2)			Jan. 17, 1976	100-79	Memphis State	Dec. 3, 1994	101-63	Florida Atlantic	Dec. 31, 1985	64-109	at North Carolina
Feb. 11, 1960	101-58	Rollins	Jan. 24, 1976	110-70	SW Louisiana	Dec. 22, 1994	100-75	S.E. Missouri St.	Feb. 8, 1986	96-102	at Southern Miss
Feb. 13, 1960	105-98	at Furman	Feb. 12, 1976	109-81	Illinois State	Jan. 15, 1995	107-79	NC State	Dec. 13, 1986	93-109	at Oklahoma,
1960-61 (1)		_	Feb. 24, 1976	106-61	Valdosta State	1995-96 (1)	400.70		1986-87 (3)	447.400	0 " 1"
Feb. 24, 1961	116-95	at Tampa	1976-77 (4)	400.00	Minary No.	Feb. 10, 1996	100-78	Maryland	Feb. 28, 1987	117-102	vs. Southern Miss
1961-62 (3)			Nov. 30, 1976	109-90	Missouri Western	1996-97 (2)	400.04	la alsa assilla	Mar. 16, 1987	92-109	vs. Vanderbilt
Jan. 11, 1962	110-53	Rollins	Jan. 22, 1977	115-86	South Alabama	Dec. 14, 1996	108-84	Jacksonville	1987-88 (1)	00 400	va lavia
Feb. 26, 1962	123-92	at Tampa	Feb. 5, 1977	139-72	Baptist College	Dec. 17, 1996	100-62	Tennessee State	Mar. 18, 1988	98-102	vs. Iowa
March 2, 1962	101-69	Georgia	Feb. 26, 1977	103-72	South Florida	1998-99 (1)	400 444	O- T (0 OT)	1988-89 (2)	440 405	-t A-l (OT)
1963-64 (1)	404 ==		1977-78 (3)	110.00	Troy Ctata	Feb. 11,1999	108-111	Ga. Tech (2 OT)	Jan. 18, 1989	112-105 100-102	at Arkansas (OT) at La Salle
Feb. 22, 1964	101-77	Jacksonville	Dec. 1, 1977	110-82	Troy State	2004-05 (1)	101 E7	la aka an villa	Feb. 23, 1989	100-102	at La Salle
1965-66 (1)	404 57	-	Dec. 16, 1977	100-77 103-85	vs. Texas A&M Tulane	Dec. 21, 2004	101-57	Jacksonville	1989-90 (1)	97-101	at Miami (Fla.) (2 OT)
Dec. 6, 1965	121-57	Tampa	Jan. 14, 1978 1978-79 (3)	103-03	Tulatie	2005-06 (1) Dec. 22, 2005	108-75	Campbell	Jan. 18, 1990 1990-91 (2)	97-101	at Miami (Fla.) (2 OT)
1966-67 (2)	400.70	T	Nov. 27, 1978	116-71	Eckerd	2013-14 (1)	100-73	Campbell	Dec. 22, 1990	69-101	at UNLV
Jan. 30, 1967	109-72	Tampa	Dec. 18, 1978	106-71	Florida Southern	Dec. 17, 2013	106-62	Charlotte	Jan. 21, 1991	92-109	Arkansas
Feb. 11, 1967	100-90	Tulane	March 1, 1979	100-73	vs. Tulane	2015-16 (1)	100-02	Chanolle	1992-93 (1)	32-103	Airaiisas
1967-68 (9)	104.00	Comford	1979-80 (3)	101-32	vs. ruiane	Nov. 15, 2015	109-62	Nicholls State	Mar. 27, 1993	81-106	vs. Kentucky
Dec. 9, 1967 Dec. 16, 1967	104-89 130-100	Samford vs. Louisiana St.	Nov. 30, 1979	101-63	Florida A&M	2016-17 (5)	100 02	Nicholis Otato	1993-94 (1)	01 100	vo. Northboxy
Dec. 10, 1967 Dec. 20, 1967	114-91	Richmond	Dec. 20, 1979	112-91	Minnesota	Nov. 18, 2016	100-86	Winthrop	Jan. 22, 1994	79-106	at Duke
Jan. 6, 1968	111-81	Stetson	Jan. 2, 1980	108-97	Tulane	Nov. 20, 2016	100-71	Detroit Mercy	1994-95 (1)		at Dano
Jan. 12, 1968	122-93	Miami (Fla.)	1981-82 (1)	.00 01	Talano	Dec. 8, 2016	118-63	Nicholls State	Jan. 25, 1995	70-100	at North Carolina
Jan. 26, 1968	109-71	Hofstra	Jan. 25, 1982	101-74	St. Leo	Feb. 5, 2017	109-61	Clemson	1997-98 (1)		at Horar Garonna
Feb. 3, 1968	110-100	East Carolina	1985-86 (2)			Feb. 20, 2017	104-72	Boston College	Jan. 24, 1998	55-103	North Carolina
Feb. 10, 1968	104-82	Florida Southern	Dec. 14, 1985	122-83	Fla Inst. of Tech.	., .			1998-99 (2)		
Feb. 16, 1968	106-65	at Jacksonville	Jan. 9, 1986	113-75	California (Pa.)	OPPONE	NTS' 1	DO-POINT	Jan. 27, 1999	87-107	at Maryland
1968-69 (3)	.00 00	at odolloon mo	1986-87 (5)		,	GAMES			Feb. 11, 1999	108-111	vs. Ga. Tech (2 OT)
Dec. 2, 1968	120-75	Valdosta State	Dec. 16, 1986	101-76	at Western	Total 100-Point	Games: 43		1999-00 (1)		,
Dec. 6, 1968	111-84	vs. Miami (Fla.)	Carolina			Most 100-Point		Season:	Feb. 16, 2000	68-101	at Duke
Dec. 30, 1968	104-52	New Hampshire	Feb. 23, 1987	107-78	Virginia Tech		3 (1970,		2000-01 (1)		
1969-70 (7)			Feb. 26, 1987	108-84	Miami (Fla.)	Most Consecutiv	,		Feb. 4, 2001	58-100	at Duke
Dec. 4, 1969	100-84	Oregon	Feb. 28, 1987	117-102	Southern Miss			13-Feb. 16, 1974)	2007-08 (1)		
Dec. 8, 1969	107-86	at Rollins	Mar. 12, 1987	107-92	vs. Rhode Island	Last 100-Point (Dec. 22, 2007	95-101	at Providence
Jan. 2, 1970	121-83	at Pepperdine	1987-88 (4)					e 90 (Jan. 4, 2016)	2015-16 (1)		
Jan. 9, 1970	104-63	Miami (Fla.)	Dec. 2, 1987	121-75	Fla. International	1954-55 (2)		(Jan. 4, 2016	90-106	North Carolina
Jan. 22, 1970	122-80	Clemson	Dec. 29, 1987	101-67	Central Florida	Feb. 19, 1955	95-101	at Loyola			
Feb. 14, 1970	112-77	Tulane	Feb. 6, 1988	101-68	Cincinnati			(New Orleans)			
Feb. 28, 1970	112-96	at Miami (Fla.)	Feb. 24, 1988	108-90	Alabama State	March 9, 1955	88-110	vs. Beloit			
1970-71 (9)			1988-89 (10)			1957-58 (2)					
Dec. 3, 1970	106-70	Biscayne College	Nov. 25, 1988	133-79	Central Florida	Jan. 30, 1958	51-103	at West Virginia			
Dec. 5, 1970	125-65	South Dakota	Nov. 27, 1988	100-75	Fla. International	Feb. 1, 1958	68-107	at Marshall			
Dec. 7, 1970	117-84	vs. Southern Miss.	Dec. 3, 1988	104-86	Florida	1958-59 (1)					
Dec. 8, 1970	108-114	at Jacksonville	Dec. 20, 1988	113-81	South Florida	Jan. 31, 1959	75-103	at Oklahoma City			
Dec. 12, 1970	111-63	Valdosta State	Jan. 4, 1989	113-67	Rider	1959-60 (2)					
Jan. 2, 1971	101-82	Pepperdine	Jan. 7, 1989	104-79	Southern Miss	Feb. 15, 1960	60-100	at The Citadel			
Jan. 8, 1971	114-106	Miami (Fla.)	Jan. 15, 1989	101-90	Tennessee	Feb. 27, 1960	89-107	at Miami (Fla.)			
Jan. 16, 1971	122-79	Samford	Jan. 18, 1989	112-105	at Arkansas (OT)	1963-64 (1)					
Feb. 11, 1971	113-81	Georgia Southern	Jan. 28, 1989	100-97	at Virginia Tech	Dec. 11, 1963	81-102	at Rice			
1971-72 (6)			Feb. 23, 1989	100-101	at La Salle	1965-66 (2)					
Dec. 1, 1971	112-69	Oglethorpe	1989-90 (3)	100	0 ()	Dec. 16, 1965	80-115	at North Carolina			
Dec. 11, 1971	134-65	Valdosta State	Dec. 19, 1989	100-62	Samford	Feb. 28, 1966	90-112	at Miami (Fla.)			
Jan. 8, 1972	106-63	East Tennessee St	Jan. 6, 1990	113-82	Southern Miss.	1966-67 (2)					
Jan. 19, 1972	105-72	South Alabama	Jan. 8, 1990	104-99	Jacksonville (2 OT)	Feb. 25, 1967	84-102	at Georgia Tech			
Jan. 31, 1972	109-83	Pan American	1990-91 (1)	442.00	Alahama Ct-t-	March 1, 1967	90-110	at Miami (Fla.)			
Feb. 19, 1972	108-50	Georgia Tech	Feb. 13, 1991	113-88	Alabama State	I			I		

FSU IN THE NATIONAL POLLS

FLORIDA STATE IN THE ASSOCIATED PRESS POLL

1969-70
Jan. 27
Feb. 3
Feb. 109th
Feb. 17 8th
Feb. 24
March 311th
March 1011th
1970-71
Dec. 15 17th
1971-72
Dec. 7
Dec. 149th
Dec. 21
Jan. 4. 20th
Jan. 11
Jan. 18
Jan. 25
Feb. 1
Feb. 8
Feb. 15
Feb. 22
Feb. 29
March 7
March 14. 10th
Waldi 141001
1972-73
Preseason 2nd
Dec. 5
Dec. 12
Dec. 19
Dec. 19
Jan. 2
Jan. 9
Jan. 16
1975-76
March 218th

1977-78
Dec. 27
Jan. 24
Jan. 31
Feb. 7
Feb. 14
Feb. 21
Feb. 2811th
March 613th
March 13
1988-89
Preseason
Nov. 22
Nov. 29 14th
Dec. 6. 13th
Dec. 13
Dec. 20
Dec. 27
Jan. 3. 15th
Jan. 10
Jan. 17
Jan. 24
Jan. 31 8th
Feb. 7
Feb. 14
Feb. 21
Feb. 28
March 714th
March 14
1991-92
Jan. 2723rd
Feb. 3
Feb. 10
Feb. 17
Feb. 24
March 219th
March 918th
March 16

1992-93	
Preseason9	th
Nov. 23	th
Nov. 3011	th
Dec. 7	
Dec. 14	
Dec. 21	
Dec. 28	
Jan. 4. 23	
Jan. 25	th
Feb. 1	
Feb. 8	
Feb. 15 9	
Feb. 22	th
March 111	
March 8	
March 1511	
1993-94	
Preseason	th
1997-98	
Dec. 1	th
Dec. 8	th
Dec. 15	th
Dec. 22	th
Dec. 29	th
Jan. 513	th
Jan. 1117	th
Jan. 18	th
2003-04	
Dec. 29	th
2008-09	
Feb. 9	th
Feb. 23	rd
March 224	th
March 9	hd

2009-10	
Nov. 30	219
Dec. 28	
Jan. 4	
Jan. 11	
	200
2010-11	
Jan. 24	22nc
2011-12	
Nov. 14	25th
Nov. 21	
Jan. 23	
Jan. 30	21s
Feb. 6	
Feb. 13	20th
Feb. 20	
Feb. 27	
March 5	17th
March 12	10th
2012-13	
Preseason	24th
2016-17	
Nov. 21	25th
Dec. 12	
Dec. 19	
Dec. 19 Dec. 26	
Dec. 19	
Dec. 19 Dec. 26	12th
Dec. 19	12th
Dec. 19	12th 9th 10th
Dec. 19	12th 9th 10th 6th
Dec. 19	12th 9th 10th 6th 15th
Dec. 19	12th 9th 10th 6th 15th 14th
Dec. 19	12th 9th 10th 6th 15th 17th 19th
Dec. 19	12th 9th 10th 6th 15th 17th 17th 15th
Dec. 19	12th 9th 10th 6th 15th 17th 17th 15th

FLORIDA STATE IN THE ESPN/USA TODAY COACHES' POLL

Feb. 3 23rd Feb. 10 21st Feb. 17 16th Feb. 24 21st March 9 13th March 16 17th April 8 (Final) 14th
1992-93 Nov. 30
1993-94 Nov. 22 24th Nov. 29 24th 1997-98 25th Nov. 24 25th Dec. 1 18th Dec. 8 15th Dec. 15 17th Dec. 22 18th Dec. 29 15th

Jan. 5. 13th Jan. 12. 16th Jan. 19. 20th Jan. 26. 23rd
2003-04 Dec. 29
2008-09 Feb. 9 25th Feb. 23 25th March 9 22nd March 6 16th March 23 (Final) 22nd
2009-10 Dec. 28 25th Jan. 4 19th Jan. 11 25th
2010-11 April 519th
2011-12 Nov. 14 24th Nov. 21 20th Jan. 30. 24th Feb. 6 17th Feb. 13 21st Feb. 20 16th Feb. 27 22nd March 5 17th March 11. 12th April 4 (Final) 15th
2012-13 Preseason
2012-13 Preseason

2016-17	
Dec. 12	23rd
Dec. 19	22nd
Dec. 26	20th
Jan. 2	13th
Jan. 9	10th
Jan. 16	12th
Jan. 23	8th
Jan. 30	16th
Feb. 6	15th
Feb. 13	18th
Feb. 20	20th
Feb. 27	17th
March 6	17th
March 13	18th
April 3 (Final)	24th

Michael Snaer was a three-time All-ACC and two-time ACC All-Defensive Team selection who finished his career ranked eighth in school history in scoring with 1,560 career points.



ALL-TIME VS OPPONENTS IN THE AP POLL


1957-58					
Date	Ranking	Opponent	Site	W/L	Score
Jan. 13, 1958	No. 18	Memphis State	Memphis, TN	L	56-59
Jan. 30, 1958	No. 1	West Virginia	Morgantown, WV	L	51-103
4050 50					
1958-59		• .	0"	14/0	•
Date	Ranking	Opponent	Site	W/L	Score
Dec. 1, 1958	No. 2	Kentucky	Lexington, KY	L L	68-91
Dec. 17, 1958 Dec. 29, 1958	No. 13 No. 8	Auburn Auburn	Auburn, AL Tallahassee, FL	L	74-95 62-69
Jan. 13, 1959	No. 18	Memphis State	Tallahassee, FL	L	72-75
Jan. 31, 1959	No. 14	Oklahoma City	Oklahoma City, OK	Ĺ	75-103
Feb. 16, 1959	No. 18	Oklahoma City	Tallahassee, FL	Ĺ	84-98
		•			
1959-60					
Date	Ranking	Opponent	Site	W/L	Score
Jan. 16, 1960	No. 15	Miami	Tallahassee, FL	L	91-93
Feb. 27, 1960	No. 9	Miami	Miami, FL	L	89-107
1960-61					
Date	Ranking	Opponent	Site	W/L	Score
Dec. 3, 1960	No. 20	Kentucky	Lexington, KY	W	63-58
Dec. 10, 1960	No. 11	Auburn	Auburn, AL	L	57-74
1961-62	_				
Date	Ranking	Opponent	Site	W/L	Score
Dec. 2, 1961	No. 1	Ohio State	Columbus, OH	L	57-72
1966-67					
Date	Ranking	Opponent	Site	W/L	Score
Dec. 20, 1966	No. 3	North Carolina	Chapel Hill, NC	L	54-81
			, ,		
1967-68					
Date	Ranking	Opponent	Site	W/L	Score
Feb. 1, 1968	No. 3	North Carolina	Chapel Hill, NC	L	80-86
1968-69					
Date	Ranking	Opponent	Site	W/L	Score
Dec. 16, 1968	No. 19	Louisville	Louisville, KY	L	78-79
Dec. 27, 1968	No. 16	Ohio State	Tallahassee, FL	Ĺ	86-93
Jan. 28, 1969	No. 19	South Carolina	Tallahassee, FL	W	87-76
Feb. 8, 1969	No. 2	North Carolina	Chapel Hill, NC	L	82-100
Feb. 15, 1969	No. 17	Dayton	Tallahassee, FL	W	79-71
4000 70					
1969-70	Danking	Onnonent	Cito	W/I	Caara
Date Dec. 13, 1969	Ranking No. 5	Opponent North Carolina	Site Chapel Hill, NC	W/L L	75-86
Dec. 22, 1969	No. 14	Louisville	Tallahassee, FL	W	79-69
Jan. 3, 1970	No. 14	Southern Cal	Los Angeles, CA	L	68-71
Jan. 27, 1970	No. 6	Jacksonville	Jacksonville, FL	W	89-83
Feb. 18, 1970	No. 6	Jacksonville	Tallahassee, FL	L	81-85
1970-71					
Date	Ranking	Opponent	Site	W/L	Score
Dec. 8, 1970	No. 3	Jacksonville	Jacksonville, FL	L	108-114
Dec. 18, 1970	No. 8	Southern Cal	El Paso, TX	L L	85-94
Jan. 27, 1971 Feb. 15, 1971	No. 6 No. 6	Jacksonville Jacksonville	Tallahassee, FL Jacksonville, FL	L	65-83 79-90
Feb. 22, 1971	No. 8	North Carolina	Chapel Hill, NC	L	61-70
100.22, 1011	110.0	North Carolina	Gridpor Filli, 140	-	0170
1971-72					
Date	Ranking	Opponent	Site	W/L	Score
Dec. 7, 1971	No. 6	Jacksonville	Tallahassee, FL	W	90-83
Mar. 16, 1972	No. 11	Minnesota	Dayton, OH	W	70-56
Mar. 18, 1972	No. 18	Kentucky	Dayton, OH	W	73-54
Mar. 24, 1972	No. 2	North Carolina	Los Angeles, CA	W	79-75 76.91
Mar. 26, 1972	No. 1	UCLA	Los Angeles, CA	L	76-81
1972-73					
Date	Ranking	Opponent	Site	W/L	Score
	Ranking No. 13	Opponent Brigham Young	Site Oklahoma City, OK	W/L L	77-80
Date Dec. 28, 1972 Jan. 20, 1973	No. 13 No. 15	Brigham Young Jacksonville	Oklahoma City, OK Tallahassee, FL	L L	77-80 66-70
Date Dec. 28, 1972 Jan. 20, 1973 Feb. 14, 1973	No. 13 No. 15 No. 13	Brigham Young Jacksonville Jacksonville	Oklahoma City, OK Tallahassee, FL Jacksonville, FL	L L W	77-80 66-70 83-74
Date Dec. 28, 1972 Jan. 20, 1973	No. 13 No. 15	Brigham Young Jacksonville	Oklahoma City, OK Tallahassee, FL	L L	77-80 66-70

# # # # # # # # # # # # # # # # # # #		AV AV			
1973-74					
Date	Ranking	Opponent	Site	W/L	Score
Dec. 15, 1973	No. 9	Louisville	Louisville, KY	L	78-90
Dec. 18, 1973	No. 19	Memphis State	Tallahassee, FL	W	88-80
Feb. 1, 1974	No. 17	New Mexico	Tallahassee, FL	W	90-71
Feb. 16, 1974	No. 4	North Carolina	Greensboro, NC	Ľ	85-104
1 00. 10, 1074	140. 4	1401til Odlollila	Greensboro, NO	_	00-104
1974-75					
Date	Ranking	Opponent	Site	W/L	Score
Dec. 9, 1974	No. 16	Memphis State	Memphis, TN	L	69-70
Dec. 14, 1974	No. 4	Louisville	Tallahassee, FL	L	75-84
Dec. 26, 1974	No. 15	Purdue	Louisville, KY	W	69-66
Dec. 27, 1974	No. 4	Louisville	Louisville, KY	Ľ	61-79
1975-76					
Date	Ranking	Opponent	Site	W/L	Score
Dec. 8, 1975	No. 1	Indiana	Bloomington, IN	L	59-83
Dec. 20, 1975	No. 8	Alabama	St. Petersburg, FL	Ĺ	72-76
Dec. 26, 1975	No. 13	Washington	Portland, OR	Ĺ	54-69
,					
1976-77					
Date	Ranking	Opponent	Site	W/L	Score
Dec. 18, 1976	No. 5	San Francisco	San Francisco, CA	L	87-93
Jan. 3, 1977	No. 14	Louisville	Louisville, KY	Ĺ	(OT) 75-78
Jan. 15, 1977	No. 18	Memphis State	Memphis, TN	L	75-81
Feb. 3, 1977	No. 3	Kentucky	Lexington, KY	L	57-97
		,			
1977-78					
Date	Ranking	Opponent	Site	W/L	Score
Dec. 27, 1977	No. 11	Cincinnati	Cincinnati, OH	L	75-77
Jan. 22, 1978	No. 9	Louisville	Louisville, KY	W	70-66
Feb. 17, 1978	No. 9	Louisville	Tallahassee, FL	W	81-70
Mar. 4, 1978	No. 20	Louisville	Cincinnati, OH	L	93-94
Mar. 11, 1978	No. 1	Kentucky	Lexington, KY	L	76-85
		•			
1978-79					
Date	Ranking	Opponent	Site	W/L	Score
Jan. 20, 1979	No. 7	Louisville	Tallahassee, FL	L	65-67
Feb. 1, 1979	No. 6	Louisville	Louisville, KY	L	71-84
1979-80					
Date	Ranking	Opponent	Site	W/L	Score
Jan. 27, 1980	No. 7	Louisville	Louisville, KY	L	73-79
Feb. 24, 1980	No. 2	Louisville	Tallahassee, FL	L	75-83
Mar. 1, 1980	No. 4	Louisville	Louisville, KY	L	72-81
Mar. 9, 1980	No. 4	Kentucky	Lexington, KY	L	78-97
1981-82					
Date	Ranking	Opponent	Site	W/L	Score
Jan. 4, 1982	No. 14	Louisville	Louisville, KY	L	57-79
4000 00					
1982-83			•		_
Date	Ranking	Opponent	Site	W/L	Score
Dec. 30, 1982	No. 19	Tulsa	San Diego, CA	W	96-80
Jan. 8, 1983	No. 13	Louisville	Tallahassee, FL	L	69-96
Feb. 7, 1983	No. 12	Louisville	Louisville, KY	L	63-89
Feb. 26, 1983	No. 14	Memphis State	Tallahassee, FL	W	74-72
Mar. 3, 1983	No. 17	Memphis State	Memphis, TN	L	67-94
Mar. 11, 1983	No. 17	Memphis State	Cincinnati, OH	L	74-84
1002 04					
1983-84	B 11		011	14//	
Date	Ranking	Opponent	Site	W/L	Score
Jan. 25, 1984	No. 14	Louisville	Louisville, KY	L	71-95
Feb. 6, 1984	No. 17	Louisville	Tallahassee, FL	W	75-60
Feb. 11, 1984	No. 9	Memphis State	Tallahassee, FL	L	69-73
Feb. 15, 1984	No. 8	Memphis State	Memphis, TN	L	67-75 63-65
Mar. 9, 1984	No. 17	Memphis State	Memphis, TN	L	63-65
1984-85					
Date	Rankina	Onnoneré	Site	W/L	Score
Jan. 5, 1985	No. 9	Opponent North Carolina	Miami, FL	L	69-78
Jan. 23, 1985	No. 9	Memphis State	Tallahassee, FL	L	69-76
Feb. 16, 1985	No. 4	Memphis State	Memphis, TN	L	68-70
Mar. 9, 1985	No. 4	Memphis State	Louisville, TN	L	86-90
11101. 0, 1000	110. 7	Momphis Glate	Louisvillo, TIV	_	00-00

ALL-TIME VS OPPONENTS IN THE AP POLL

1985-86					
Date	Ranking	Opponent	Site	W/L	Score
Dec. 31, 1985	No. 1	North Carolina	Charlotte, NC	L	64-109
Jan. 15, 1986	No. 18	Louisville	Tallahassee, FL	L	64-85
Jan. 25, 1986	No. 25	Virginia Tech	Blacksburg, VA	L	73-86
Feb. 10, 1986	No. 3	Memphis State	Memphis, TN	L	73-99
Feb. 19, 1986	No. 10	Louisville	Louisville, KY	L	67-89
Feb. 22, 1986	No. 4	Memphis State	Tallahassee, FL	W	82-80
Feb. 24, 1986	No. 24	Virginia Tech	Tallahassee, FL	L	84-92
Mar. 8, 1986	No. 10	Memphis State	Louisville, KY	L	71-73
1986-87					
Date	Ranking	Opponent	Site	W/L	Score
Dec. 6, 1986 Dec. 13, 1986	No. 8 No. 9	Alabama Oklahoma	Tallahassee, FL Norman, OK	W L	72-71 92-109
	140. 0	Olianoma	Norman, OK	_	02 100
1987-88 Date	Ranking	Opponent	Site	W/L	Score
Dec. 10, 1987	No. 16	Oklahoma	Tallahassee, FL	L	87-89
Dec. 12, 1987	No. 12	Florida	Gainesville, FL	Ĺ	48-71
Dec. 28, 1987	No. 3	Pittsburgh	Orlando, FL	L	71-72
Mar. 18, 1988	No. 17	lowa	Los Angeles, CA	L	98-102
1988-89					
Date	Ranking	Opponent	Site	W/L	Score
Dec. 3, 1988	No. 19	Florida	Tallahassee, FL	W	104-86
Dec. 29, 1988	No. 17	Villanova	Orlando, FL	L	67-68
Jan. 15, 1989	No. 17	Tennessee	Tallahassee, FL	W	101-90
Feb. 6, 1989	No. 7	Louisville	Louisville, KY	W	81-78
Feb. 16, 1989	No. 10	Louisville	Tallahassee, FL	L	(OT) 77-78
Feb. 23, 1989	No. 14	La Salle	Philadelphia, PA	L	100-101
Mar. 12, 1989	No. 16	Louisville	Columbia, SC	L	80-87
1989-90					
Date	Ranking	Opponent	Site	W/L	Score
Dec. 1, 1989	No. 24	Florida	Tallahassee, FL	L	69-82
Dec. 27, 1989	No. 19	NC State	New York, NY	L	72-90
Jan. 14, 1990	No. 11	Louisville	Tallahassee, FL	L	66-73
Feb. 3, 1990	No. 7	Syracuse	Orlando, FL	L	69-90
Feb. 6, 1990	No. 15	Louisville	Louisville, KY	L	50-69
1990-91					
Date	Ranking	Opponent	Site	W/L	Score
Dec. 22, 1990	No. 1	UNLV	Las Vegas, NV	L	69-101
Jan. 19, 1991	No. 22	South Carolina	Columbia, SC	W	(OT) 81-80
Jan. 21, 1991	No. 2	Arkansas	Tallahassee, FL	L	92-109
Feb. 18, 1991	No. 7	Syracuse	Syracuse, NY	L	79-88
Mar. 16, 1991	No. 3	Indiana	Louisville, KY	L	60-82
1991-92					
Date	Ranking	Opponent	Site	W/L	Score
Dec. 15, 1991	No. 5	North Carolina	Chapel Hill, NC	W	86-74
Jan. 6, 1992	No. 1	Duke	Durham, NC	L	70-86
Jan. 11, 1992	No. 19	Wake Forest	Winston-Salem, NC	W	88-85
Jan. 23, 1992	No. 18	Georgia Tech	Atlanta, GA	W	83-79
Jan. 30, 1992	No. 1	Duke	Tallahassee, FL	L	62-75
Feb. 27, 1992	No. 10	North Carolina	Tallahassee, FL	W	110-96
Mar. 14, 1992 Mar. 26, 1992	No. 20 No. 4	North Carolina Indiana	Charlotte, NC Alburquerque, NM	L L	76-80 74-85
1992-93					
Date	Ranking	Opponent	Site	W/L	Score
Nov. 20, 1992	No. 19	Iowa State	Tallahassee, FL	W	109-86
Nov. 25, 1992	No. 4	Indiana	New York, NY	L	(OT) 78-81
Nov. 27, 1992	No. 21	UCLA	New York, NY	L	(OT) 83-86
Dec. 2, 1992	No. 19	Massachusetts	Tallahassee, FL	W	67-64
Jan. 6, 1993	No. 25	Virginia	Charlottesville, VA	L	76-80
Jan. 24, 1993	No. 6	Duke	Tallahassee, FL	W	(OT) 89-88
Jan. 27, 1993	No. 3	North Carolina	Chapel Hill, NC	L	77-82
Jan. 31, 1993	No. 18	Georgia Tech	Tallahassee, FL	W	96-77
Feb. 8, 1993	No. 24	Virginia	Tallahassee, FL	W	99-84
Feb. 10, 1993	No. 9	Wake Forest	Tallahassee, FL	W	111-94
Feb. 24, 1993	No. 9	Duke	Durham, NC	Ĺ	75-98

Feb. 27, 1993	No. 3	North Carolina	Iallanassee, FL	L	76-86
Mar. 25, 1993	No. 25	W. Kentucky	Charlotte, NC	W	(OT) 81-78
Mar. 27, 1993	No. 2	Kentucky	Charlotte, NC	L	81-106
1993-94					
Date	Ranking	Opponent	Site	W/L	Score
Jan. 22, 1994	No. 5	Duke	Durham, NC	L	79-106
Jan. 26, 1994	No. 4	North Carolina	Tallahassee, FL	L	77-90
Jan. 29, 1994	No. 21	Georgia Tech	Atlanta, GA	W	74-73
Feb. 3, 1994	No. 11	Massachusetts	Amherst, MA	L	58-62
Feb. 21, 1994	No. 16	Florida	Gainesville, FL	L	61-72
Feb. 23, 1994	No. 2	Duke	Tallahassee, FL	L	72-84
Feb. 26, 1994	No. 4	North Carolina	Chapel Hill, NC	L	75-78
Mar. 11, 1994	No. 11	North Carolina	Charlotte, NC	L	69-83
1994-95					
Date	Ranking	Opponent	Site	W/L	Score
Dec. 6, 1994	No. 8	Arizona	Tucson, AZ	L	78-96
Dec. 17, 1994	No. 8	Florida	Orlando, FL	L	(2OT) 65-71
Jan. 7, 1995	No. 18	Wake Forest	Winston-Salem, NC	L	64-72
Jan. 10, 1995	No. 9	Maryland	Tallahassee, FL	L	57-70
Jan. 25, 1995	No. 3	North Carolina	Chapel Hill, NC	L	70-100
Jan. 29, 1995	No. 21	Georgia Tech	Tallahassee, FL	L	67-80
Feb. 4, 1995	No. 15	Virginia	Charlottesville, VA	L	(OT) 63-76
Feb. 8, 1995	No. 11	Wake Forest	Tallahassee, FL	W	69-67
Feb. 11, 1995	No. 8	Maryland	College Park, MD	L	65-80
Feb. 25, 1995	No. 3	North Carolina	Tallahassee, FL	L	78-80
Mar. 10, 1995	No. 10	Maryland	Charlotte, NC	L	64-71




Gary Schull, who is one of only four players who averaged in double figures in rebounding for his entire career, was also a prolific scorer. He is ranked seventh in school history with 781 rebounds and a 10.1 rebounds per game average and is ranked 28th in school history with 1,142 points and a 15.0 points per game scoring average.

ALL-TIME VS OPPONENTS IN THE AP POLL

1995-96					
Date	Ranking	Opponent	Site	W/L	Score
Dec. 12, 1995	No. 8	Connecticut	Tallahassee, FL	L	61-79
Jan. 6, 1996	No. 12	Wake Forest	Tallahassee, FL	L	(OT) 73-75
Jan. 17, 1996	No. 19	Clemson	Tallahassee, FL	W	75-62
Jan. 24,1996	No. 11	North Carolina	Tallahassee, FL	L	71-82
Feb. 7, 1996	No. 9	Wake Forest	Winston-Salem, NC	L	67-81
Feb. 24, 1996	No. 17	North Carolina	Chapel Hill, NC	W	84-80
Feb. 28, 1996	No. 18	Georgia Tech	Tallahassee, FL	L	68-83
1996-97					
Date	Ranking	Opponent	Site	W/L	Score
Dec. 5, 1996	No. 10	Duke	Durham, NC	L	(OT) 66-72
Jan. 11, 1997	No. 5	Clemson	Tallahassee, FL	L	70-76
Jan. 22, 1997	No. 19	North Carolina	Tallahassee, FL	W	84-71
Jan. 25, 1997	No. 4	Wake Forest	Winston-Salem, NC	L	58-61
Jan. 29, 1997	No. 5	Maryland	Tallahassee, FL	W	74-70
Feb. 6, 1997	No. 20	North Carolina	Chapel Hill, NC	L	62-90
Feb. 13, 1997	No. 10	Maryland	College Park, MD	L	57-73
Feb. 15, 1997	No. 6	Duke	Tallahassee, FL	L	79-89
Feb. 23, 1997	No. 8	Clemson	Clemson, SC	W	67-65
Mar. 1, 1997	No. 5	Wake Forest	Tallahassee, FL	W	59-55
Mar. 7, 1997	No. 8	Wake Forest	Greensboro, NC	L	65-66

1005-06



Sam Cassell, who won three NBA championships (two with Houston and one with Boston), started all 35 games in leading the Seminoles to the Elite Eight of the NCAA Tournament during the 1993 season.

1997-98					_
Date	Ranking	Opponent	Site	W/L	Score
Nov. 26, 1997 Nov. 28, 1997	No. 11 No. 2	Connecticut Kansas	New York, NY New York, NY	W L	67-60 58-73
Dec. 20, 1997	No. 1	North Carolina	Tallahassee, FL	L	73-81
Dec. 23, 1997	No. 5	Arizona	Tallahassee, FL	W	84-79
Jan. 10, 1998	No. 2	Duke	Tallahassee, FL	L	63-75
Jan. 24, 1998	No. 2	North Carolina	Chapel Hill, NC	L	55-103
Feb. 7, 1998	No. 23	Maryland	Tallahassee, FL	L	62-68
Feb. 10, 1998	No. 2	Duke	Durham, NC	L	72-86
Mar. 13, 1998	No. 15	Texas Christian	Oklahoma City, OK	W	96-87
1000 00					
1998-99 Date	Danking	Onnonont	Site	W/L	Score
Jan. 6, 1999	Ranking No. 11	Opponent North Carolina	Tallahassee, FL	L	54-72
Jan. 12, 1999	No. 25	Clemson	Tallahassee, FL	W	70-64
Jan. 16, 1999	No. 2	Duke	Durham, NC	Ľ	73-98
Jan. 27, 1999	No. 4	Maryland	College Park, MD	Ĺ	87-107
Feb. 7, 1999	No. 12	North Carolina	Chapel Hill, NC	L	64-98
Feb. 17, 1999	No. 1	Duke	Tallahassee, FL	L	59-85
Feb. 27, 1999	No. 5	Maryland	Tallahassee, FL	L	75-84
Mar. 5, 1999	No. 5	Maryland	Charlotte, NC	L	69-93
4000 00					
1999-00	Danking	Onnonent	Cito	14//1	Coore
Date Nov. 19, 1999	Ranking No. 7	Opponent Florida	Site Gainesville, FL	W/L L	Score 61-96
Nov. 29, 1999	No. 11	Temple	Tallahassee, FL	Ĺ	58-69
Dec. 5, 1999	No. 7	Auburn	Auburn, AL	Ĺ	54-55
Jan. 16, 2000	No. 6	Duke	Tallahassee, FL	Ĺ	54-85
Jan. 22, 2000	No. 21	North Carolina	Chapel Hill, NC	W	76-71
Jan. 29, 2000	No. 22	Maryland	Tallahassee, FL	L	63-82
Feb. 16, 2000	No. 3	Duke	Durham, NC	L	68-101
Mar. 1, 2000	No. 17	Maryland	College Park, MD	L	70-85
Mar. 10, 2000	No. 20	Maryland	Charlotte, NC	L	61-82
2000 04					
2000-01 Date	Ranking	Opponent	Site	W/L	Score
Nov. 17, 2000	No. 11	Florida	Tallahassee, FL	L	70-85
	No. 21	DePaul	Anchorage, AK	Ĺ	74-80
NOV 74 7000					
Nov. 24, 2000 Jan. 4. 2001		Duke	•	Ĺ	72-99
Jan. 4, 2001	No. 3 No. 6	Duke Wake Forest	Tallahassee, FL		
	No. 3		•	L	72-99
Jan. 4, 2001 Jan. 9, 2001	No. 3 No. 6	Wake Forest	Tallahassee, FL Winston-Salem, NC	L L	72-99 53-76
Jan. 4, 2001 Jan. 9, 2001 Jan. 14, 2001	No. 3 No. 6 No. 14	Wake Forest Maryland	Tallahassee, FL Winston-Salem, NC Tallahassee, FL	L L L	72-99 53-76 55-76
Jan. 4, 2001 Jan. 9, 2001 Jan. 14, 2001 Jan. 16, 2001	No. 3 No. 6 No. 14 No. 13	Wake Forest Maryland Virginia	Tallahassee, FL Winston-Salem, NC Tallahassee, FL Charlottesville, VA	L L L	72-99 53-76 55-76 71-89
Jan. 4, 2001 Jan. 9, 2001 Jan. 14, 2001 Jan. 16, 2001 Jan. 20, 2001	No. 3 No. 6 No. 14 No. 13 No. 6	Wake Forest Maryland Virginia North Carolina	Tallahassee, FL Winston-Salem, NC Tallahassee, FL Charlottesville, VA Tallahassee, FL		72-99 53-76 55-76 71-89 70-80
Jan. 4, 2001 Jan. 9, 2001 Jan. 14, 2001 Jan. 16, 2001 Jan. 20, 2001 Feb. 4, 2001 Feb. 10, 2001 Feb. 14, 2001	No. 3 No. 6 No. 14 No. 13 No. 6 No. 2 No. 19 No. 17	Wake Forest Maryland Virginia North Carolina Duke Wake Forest Maryland	Tallahassee, FL Winston-Salem, NC Tallahassee, FL Charlottesville, VA Tallahassee, FL Durham, NC Tallahassee, FL College Park, MD	L L L L L	72-99 53-76 55-76 71-89 70-80 58-100 65-71 74-71
Jan. 4, 2001 Jan. 9, 2001 Jan. 14, 2001 Jan. 16, 2001 Jan. 20, 2001 Feb. 4, 2001 Feb. 10, 2001 Feb. 14, 2001 Feb. 17, 2001	No. 3 No. 6 No. 14 No. 13 No. 6 No. 2 No. 19 No. 17 No. 12	Wake Forest Maryland Virginia North Carolina Duke Wake Forest Maryland Virginia	Tallahassee, FL Winston-Salem, NC Tallahassee, FL Charlottesville, VA Tallahassee, FL Durham, NC Tallahassee, FL College Park, MD Tallahassee, FL	L L L L L W	72-99 53-76 55-76 71-89 70-80 58-100 65-71 74-71 66-69
Jan. 4, 2001 Jan. 9, 2001 Jan. 14, 2001 Jan. 16, 2001 Jan. 20, 2001 Feb. 4, 2001 Feb. 10, 2001 Feb. 14, 2001	No. 3 No. 6 No. 14 No. 13 No. 6 No. 2 No. 19 No. 17	Wake Forest Maryland Virginia North Carolina Duke Wake Forest Maryland	Tallahassee, FL Winston-Salem, NC Tallahassee, FL Charlottesville, VA Tallahassee, FL Durham, NC Tallahassee, FL College Park, MD	L L L L L	72-99 53-76 55-76 71-89 70-80 58-100 65-71 74-71
Jan. 4, 2001 Jan. 9, 2001 Jan. 14, 2001 Jan. 16, 2001 Jan. 20, 2001 Feb. 4, 2001 Feb. 10, 2001 Feb. 14, 2001 Feb. 17, 2001 Feb. 22, 2001	No. 3 No. 6 No. 14 No. 13 No. 6 No. 2 No. 19 No. 17 No. 12	Wake Forest Maryland Virginia North Carolina Duke Wake Forest Maryland Virginia	Tallahassee, FL Winston-Salem, NC Tallahassee, FL Charlottesville, VA Tallahassee, FL Durham, NC Tallahassee, FL College Park, MD Tallahassee, FL	L L L L L W	72-99 53-76 55-76 71-89 70-80 58-100 65-71 74-71 66-69
Jan. 4, 2001 Jan. 9, 2001 Jan. 14, 2001 Jan. 16, 2001 Jan. 20, 2001 Feb. 4, 2001 Feb. 10, 2001 Feb. 14, 2001 Feb. 17, 2001	No. 3 No. 6 No. 14 No. 13 No. 6 No. 2 No. 19 No. 17 No. 12 No. 2	Wake Forest Maryland Virginia North Carolina Duke Wake Forest Maryland Virginia North Carolina	Tallahassee, FL Winston-Salem, NC Tallahassee, FL Charlottesville, VA Tallahassee, FL Durham, NC Tallahassee, FL College Park, MD Tallahassee, FL	L L L L L W	72-99 53-76 55-76 71-89 70-80 58-100 65-71 74-71 66-69
Jan. 4, 2001 Jan. 9, 2001 Jan. 14, 2001 Jan. 16, 2001 Jan. 20, 2001 Feb. 4, 2001 Feb. 10, 2001 Feb. 14, 2001 Feb. 17, 2001 Feb. 22, 2001	No. 3 No. 6 No. 14 No. 13 No. 6 No. 2 No. 19 No. 17 No. 12	Wake Forest Maryland Virginia North Carolina Duke Wake Forest Maryland Virginia	Tallahassee, FL Winston-Salem, NC Tallahassee, FL Charlottesville, VA Tallahassee, FL Durham, NC Tallahassee, FL College Park, MD Tallahassee, FL Chapel Hill, NC	L L L L W L	72-99 53-76 55-76 71-89 70-80 58-100 65-71 74-71 66-69 67-95
Jan. 4, 2001 Jan. 9, 2001 Jan. 14, 2001 Jan. 16, 2001 Jan. 20, 2001 Feb. 4, 2001 Feb. 10, 2001 Feb. 14, 2001 Feb. 14, 2001 Feb. 22, 2001	No. 3 No. 6 No. 14 No. 13 No. 6 No. 2 No. 19 No. 17 No. 12 No. 2	Wake Forest Maryland Virginia North Carolina Duke Wake Forest Maryland Virginia North Carolina Opponent	Tallahassee, FL Winston-Salem, NC Tallahassee, FL Charlottesville, VA Tallahassee, FL Durham, NC Tallahassee, FL College Park, MD Tallahassee, FL Chapel Hill, NC	L L L L W L	72-99 53-76 55-76 71-89 70-80 58-100 65-71 74-71 66-69 67-95
Jan. 4, 2001 Jan. 9, 2001 Jan. 14, 2001 Jan. 16, 2001 Jan. 20, 2001 Feb. 4, 2001 Feb. 10, 2001 Feb. 17, 2001 Feb. 17, 2001 Feb. 22, 2001 2001-02 Date Nov. 16, 2001	No. 3 No. 6 No. 14 No. 13 No. 6 No. 2 No. 19 No. 17 No. 12 No. 2	Wake Forest Maryland Virginia North Carolina Duke Wake Forest Maryland Virginia North Carolina Opponent Florida	Tallahassee, FL Winston-Salem, NC Tallahassee, FL Charlottesville, VA Tallahassee, FL Durham, NC Tallahassee, FL College Park, MD Tallahassee, FL Chapel Hill, NC	L L L L U W L L	72-99 53-76 55-76 71-89 70-80 58-100 65-71 74-71 66-69 67-95 Score 47-68
Jan. 4, 2001 Jan. 9, 2001 Jan. 14, 2001 Jan. 16, 2001 Jan. 20, 2001 Feb. 4, 2001 Feb. 10, 2001 Feb. 17, 2001 Feb. 17, 2001 Feb. 22, 2001 2001-02 Date Nov. 16, 2001 Dec. 16, 2001	No. 3 No. 6 No. 14 No. 13 No. 6 No. 2 No. 19 No. 17 No. 12 No. 2	Wake Forest Maryland Virginia North Carolina Duke Wake Forest Maryland Virginia North Carolina Opponent Florida Wake Forest	Tallahassee, FL Winston-Salem, NC Tallahassee, FL Charlottesville, VA Tallahassee, FL Durham, NC Tallahassee, FL College Park, MD Tallahassee, FL Chapel Hill, NC Site Gainesville, FL Winston-Salem, NC	L L L L W L L	72-99 53-76 55-76 71-89 70-80 58-100 65-71 74-71 66-69 67-95 Score 47-68 72-93
Jan. 4, 2001 Jan. 9, 2001 Jan. 14, 2001 Jan. 16, 2001 Jan. 20, 2001 Feb. 4, 2001 Feb. 14, 2001 Feb. 17, 2001 Feb. 22, 2001 2001-02 Date Nov. 16, 2001 Dec. 16, 2001 Jan. 6, 2002 Jan. 20, 2002 Jan. 26, 2002	No. 3 No. 6 No. 14 No. 13 No. 6 No. 2 No. 19 No. 17 No. 12 No. 2 Ranking No. 6 No. 19 No. 19	Wake Forest Maryland Virginia North Carolina Duke Wake Forest Maryland Virginia North Carolina Opponent Florida Wake Forest Duke Virginia Maryland	Tallahassee, FL Winston-Salem, NC Tallahassee, FL Charlottesville, VA Tallahassee, FL Durham, NC Tallahassee, FL College Park, MD Tallahassee, FL Chapel Hill, NC Site Gainesville, FL Winston-Salem, NC Tallahassee, FL Charlottesville, VA College Park, MD	L L L L W L L W/L	72-99 53-76 55-76 71-89 70-80 58-100 65-71 74-71 66-69 67-95 Score 47-68 72-93 77-76
Jan. 4, 2001 Jan. 9, 2001 Jan. 14, 2001 Jan. 16, 2001 Jan. 20, 2001 Feb. 4, 2001 Feb. 10, 2001 Feb. 17, 2001 Feb. 17, 2001 Feb. 22, 2001 2001-02 Date Nov. 16, 2001 Jan. 6, 2002 Jan. 20, 2002 Jan. 26, 2002 Feb. 2, 2002	No. 3 No. 6 No. 14 No. 13 No. 6 No. 2 No. 17 No. 12 No. 2 Ranking No. 6 No. 19 No. 1 No. 10 No. 3 No. 24	Wake Forest Maryland Virginia North Carolina Duke Wake Forest Maryland Virginia North Carolina Opponent Florida Wake Forest Duke Virginia	Tallahassee, FL Winston-Salem, NC Tallahassee, FL Charlottesville, VA Tallahassee, FL Durham, NC Tallahassee, FL College Park, MD Tallahassee, FL Chapel Hill, NC Site Gainesville, FL Winston-Salem, NC Tallahassee, FL Charlottesville, VA College Park, MD Tallahassee, FL	L L L L W L L W/L	72-99 53-76 55-76 71-89 70-80 58-100 65-71 74-71 66-69 67-95 Score 47-88 72-93 77-76 74-91 63-84 80-89
Jan. 4, 2001 Jan. 9, 2001 Jan. 14, 2001 Jan. 16, 2001 Jan. 20, 2001 Feb. 4, 2001 Feb. 10, 2001 Feb. 17, 2001 Feb. 17, 2001 Feb. 22, 2001 2001-02 Date Nov. 16, 2001 Jan. 6, 2002 Jan. 20, 2002 Jan. 26, 2002 Feb. 2, 2002 Feb. 7, 2002	No. 3 No. 6 No. 14 No. 13 No. 6 No. 2 No. 19 No. 17 No. 12 No. 2 Ranking No. 6 No. 19 No. 1 No. 1 No. 1 No. 1 No. 1	Wake Forest Maryland Virginia North Carolina Duke Wake Forest Maryland Virginia North Carolina Opponent Florida Wake Forest Duke Virginia Maryland Wake Forest Duke Uske Forest Duke Duke Duke	Tallahassee, FL Winston-Salem, NC Tallahassee, FL Charlottesville, VA Tallahassee, FL Durham, NC Tallahassee, FL College Park, MD Tallahassee, FL Chapel Hill, NC Site Gainesville, FL Winston-Salem, NC Tallahassee, FL Charlottesville, VA College Park, MD Tallahassee, FL Durham, NC	L L L L W L L W/L L W	72-99 53-76 55-76 71-89 70-80 58-100 65-71 74-71 66-69 67-95 Score 47-68 72-93 77-76 74-91 63-84 80-89 49-80
Jan. 4, 2001 Jan. 9, 2001 Jan. 14, 2001 Jan. 16, 2001 Jan. 20, 2001 Feb. 4, 2001 Feb. 10, 2001 Feb. 17, 2001 Feb. 17, 2001 Feb. 22, 2001 2001-02 Date Nov. 16, 2001 Jan. 6, 2002 Jan. 20, 2002 Jan. 20, 2002 Jan. 26, 2002 Feb. 7, 2002 Feb. 7, 2002 Feb. 7, 2002	No. 3 No. 6 No. 14 No. 13 No. 6 No. 2 No. 19 No. 17 No. 12 No. 2 Ranking No. 6 No. 19 No. 1 No. 1 No. 10 No. 3 No. 24 No. 1	Wake Forest Maryland Virginia North Carolina Duke Wake Forest Maryland Virginia North Carolina Opponent Florida Wake Forest Duke Virginia Maryland Wake Forest Duke Virginia Vake Forest Duke Virginia	Tallahassee, FL Winston-Salem, NC Tallahassee, FL Charlottesville, VA Tallahassee, FL Durham, NC Tallahassee, FL College Park, MD Tallahassee, FL Chapel Hill, NC Site Gainesville, FL Winston-Salem, NC Tallahassee, FL Charlottesville, VA College Park, MD Tallahassee, FL Durham, NC Tallahassee, FL		72-99 53-76 55-76 71-89 70-80 58-100 65-71 74-71 66-69 67-95 Score 47-68 72-93 77-76 74-91 63-84 80-89 49-80 66-59
Jan. 4, 2001 Jan. 9, 2001 Jan. 14, 2001 Jan. 16, 2001 Jan. 20, 2001 Feb. 4, 2001 Feb. 10, 2001 Feb. 17, 2001 Feb. 22, 2001 2001-02 Date Nov. 16, 2001 Jan. 6, 2002 Jan. 20, 2002 Jan. 20, 2002 Jan. 26, 2002 Feb. 2, 2002 Feb. 2, 2002 Feb. 7, 2002 Feb. 20, 2002 Feb. 27, 2002	No. 3 No. 6 No. 14 No. 13 No. 6 No. 2 No. 19 No. 17 No. 12 No. 2 Ranking No. 6 No. 19 No. 1 No. 10 No. 3 No. 24 No. 1 No. 22 No. 2	Wake Forest Maryland Virginia North Carolina Duke Wake Forest Maryland Virginia North Carolina Opponent Florida Wake Forest Duke Virginia Maryland Wake Forest Duke Virginia Maryland Wake Forest Duke Virginia Maryland Maryland	Tallahassee, FL Winston-Salem, NC Tallahassee, FL Charlottesville, VA Tallahassee, FL Durham, NC Tallahassee, FL College Park, MD Tallahassee, FL Chapel Hill, NC Site Gainesville, FL Winston-Salem, NC Tallahassee, FL Charlottesville, VA College Park, MD Tallahassee, FL Durham, NC Tallahassee, FL Tallahassee, FL Tallahassee, FL		72-99 53-76 55-76 71-89 70-80 58-100 65-71 74-71 66-69 67-95 Score 47-68 72-93 77-76 74-91 63-84 80-89 49-80 66-59 63-96
Jan. 4, 2001 Jan. 9, 2001 Jan. 14, 2001 Jan. 16, 2001 Jan. 20, 2001 Feb. 4, 2001 Feb. 10, 2001 Feb. 17, 2001 Feb. 17, 2001 Feb. 22, 2001 2001-02 Date Nov. 16, 2001 Jan. 6, 2002 Jan. 20, 2002 Jan. 20, 2002 Jan. 26, 2002 Feb. 7, 2002 Feb. 7, 2002 Feb. 7, 2002	No. 3 No. 6 No. 14 No. 13 No. 6 No. 2 No. 19 No. 17 No. 12 No. 2 Ranking No. 6 No. 19 No. 1 No. 1 No. 10 No. 3 No. 24 No. 1	Wake Forest Maryland Virginia North Carolina Duke Wake Forest Maryland Virginia North Carolina Opponent Florida Wake Forest Duke Virginia Maryland Wake Forest Duke Virginia Vake Forest Duke Virginia	Tallahassee, FL Winston-Salem, NC Tallahassee, FL Charlottesville, VA Tallahassee, FL Durham, NC Tallahassee, FL College Park, MD Tallahassee, FL Chapel Hill, NC Site Gainesville, FL Winston-Salem, NC Tallahassee, FL Charlottesville, VA College Park, MD Tallahassee, FL Durham, NC Tallahassee, FL		72-99 53-76 55-76 71-89 70-80 58-100 65-71 74-71 66-69 67-95 Score 47-68 72-93 77-76 74-91 63-84 80-89 49-80 66-59
Jan. 4, 2001 Jan. 9, 2001 Jan. 9, 2001 Jan. 14, 2001 Jan. 16, 2001 Jan. 20, 2001 Feb. 4, 2001 Feb. 14, 2001 Feb. 17, 2001 Feb. 22, 2001 2001-02 Date Nov. 16, 2001 Jan. 6, 2002 Jan. 20, 2002 Jan. 26, 2002 Feb. 2, 2002 Feb. 7, 2002 Feb. 27, 2002	No. 3 No. 6 No. 14 No. 13 No. 6 No. 2 No. 19 No. 17 No. 12 No. 2 Ranking No. 6 No. 19 No. 1 No. 10 No. 3 No. 24 No. 1 No. 22 No. 2	Wake Forest Maryland Virginia North Carolina Duke Wake Forest Maryland Virginia North Carolina Opponent Florida Wake Forest Duke Virginia Maryland Wake Forest Duke Virginia Maryland Wake Forest Duke Virginia Maryland Maryland	Tallahassee, FL Winston-Salem, NC Tallahassee, FL Charlottesville, VA Tallahassee, FL Durham, NC Tallahassee, FL College Park, MD Tallahassee, FL Chapel Hill, NC Site Gainesville, FL Winston-Salem, NC Tallahassee, FL Charlottesville, VA College Park, MD Tallahassee, FL Durham, NC Tallahassee, FL Tallahassee, FL Tallahassee, FL		72-99 53-76 55-76 71-89 70-80 58-100 65-71 74-71 66-69 67-95 Score 47-68 72-93 77-76 74-91 63-84 80-89 49-80 66-59 63-96
Jan. 4, 2001 Jan. 9, 2001 Jan. 14, 2001 Jan. 16, 2001 Jan. 20, 2001 Feb. 4, 2001 Feb. 10, 2001 Feb. 17, 2001 Feb. 22, 2001 2001-02 Date Nov. 16, 2001 Jan. 6, 2002 Jan. 20, 2002 Jan. 20, 2002 Jan. 26, 2002 Feb. 2, 2002 Feb. 2, 2002 Feb. 7, 2002 Feb. 20, 2002 Feb. 27, 2002	No. 3 No. 6 No. 14 No. 13 No. 6 No. 2 No. 19 No. 17 No. 12 No. 2 Ranking No. 6 No. 19 No. 1 No. 10 No. 3 No. 24 No. 1 No. 22 No. 2	Wake Forest Maryland Virginia North Carolina Duke Wake Forest Maryland Virginia North Carolina Opponent Florida Wake Forest Duke Virginia Maryland Wake Forest Duke Virginia Maryland Wake Forest Duke Virginia Maryland Maryland	Tallahassee, FL Winston-Salem, NC Tallahassee, FL Charlottesville, VA Tallahassee, FL Durham, NC Tallahassee, FL College Park, MD Tallahassee, FL Chapel Hill, NC Site Gainesville, FL Winston-Salem, NC Tallahassee, FL Charlottesville, VA College Park, MD Tallahassee, FL Durham, NC Tallahassee, FL Tallahassee, FL Tallahassee, FL		72-99 53-76 55-76 71-89 70-80 58-100 65-71 74-71 66-69 67-95 Score 47-68 72-93 77-76 74-91 63-84 80-89 49-80 66-59 63-96
Jan. 4, 2001 Jan. 9, 2001 Jan. 9, 2001 Jan. 14, 2001 Jan. 16, 2001 Jan. 20, 2001 Feb. 4, 2001 Feb. 14, 2001 Feb. 17, 2001 Feb. 22, 2001 2001-02 Date Nov. 16, 2001 Jan. 6, 2002 Jan. 20, 2002 Jan. 26, 2002 Feb. 2, 2002 Feb. 7, 2002 Feb. 27, 2002 Feb. 27, 2002 Feb. 27, 2002 Mar. 8, 2002 2002-03	No. 3 No. 6 No. 14 No. 13 No. 6 No. 2 No. 19 No. 12 No. 2 Ranking No. 6 No. 19 No. 1 No. 10 No. 3 No. 24 No. 1 No. 2 No. 1 No. 2	Wake Forest Maryland Virginia North Carolina Duke Wake Forest Maryland Virginia North Carolina Opponent Florida Wake Forest Duke Virginia Maryland Maryland	Tallahassee, FL Winston-Salem, NC Tallahassee, FL Charlottesville, VA Tallahassee, FL Durham, NC Tallahassee, FL College Park, MD Tallahassee, FL Chapel Hill, NC Site Gainesville, FL Winston-Salem, NC Tallahassee, FL Charlottesville, VA College Park, MD Tallahassee, FL Durham, NC Tallahassee, FL Durham, NC Tallahassee, FL Charlotte, NC		72-99 53-76 55-76 71-89 70-80 58-100 65-71 74-71 66-69 67-95 Score 47-68 72-93 77-76 74-91 63-84 80-89 49-80 66-59 63-96 59-85
Jan. 4, 2001 Jan. 9, 2001 Jan. 14, 2001 Jan. 16, 2001 Jan. 20, 2001 Feb. 4, 2001 Feb. 10, 2001 Feb. 17, 2001 Feb. 22, 2001 2001-02 Date Nov. 16, 2001 Jan. 6, 2002 Jan. 20, 2002 Jan. 26, 2002 Feb. 2, 2002 Feb. 2, 2002 Feb. 2, 2002 Feb. 27, 2002 Mar. 8, 2002 2002-03 Date Dec. 6, 2002 Date	No. 3 No. 6 No. 14 No. 13 No. 6 No. 2 No. 19 No. 17 No. 12 No. 2 Ranking No. 6 No. 19 No. 1 No. 10 No. 3 No. 24 No. 2 No. 2 No. 2	Wake Forest Maryland Virginia North Carolina Duke Wake Forest Maryland Virginia North Carolina Opponent Florida Wake Forest Duke Virginia Maryland Wake Forest Duke Virginia Maryland Morth Carolina	Tallahassee, FL Winston-Salem, NC Tallahassee, FL Charlottesville, VA Tallahassee, FL Durham, NC Tallahassee, FL College Park, MD Tallahassee, FL Chapel Hill, NC Site Gainesville, FL Winston-Salem, NC Tallahassee, FL Charlottesville, VA College Park, MD Tallahassee, FL Charlottesville, VA College Park, MD Tallahassee, FL Durham, NC Tallahassee, FL Charlotte, NC Site Tallahassee, FL Tallahassee, FL Tallahassee, FL Tallahassee, FL	L L L L L L L L L L L L L L L L L L L	72-99 53-76 55-76 71-89 70-80 58-100 65-71 74-71 66-69 67-95 Score 47-68 72-93 77-76 74-91 63-84 80-89 66-59 63-96 59-85 Score 57-58 48-69
Jan. 4, 2001 Jan. 9, 2001 Jan. 14, 2001 Jan. 16, 2001 Jan. 20, 2001 Feb. 4, 2001 Feb. 10, 2001 Feb. 17, 2001 Feb. 17, 2001 Feb. 22, 2001 2001-02 Date Nov. 16, 2001 Jan. 6, 2002 Jan. 20, 2002 Jan. 20, 2002 Jan. 20, 2002 Feb. 2, 2002 Feb. 2, 2002 Feb. 27, 2002 Mar. 8, 2002 2002-03 Date Dec. 6, 2002 Date Dec. 6, 2002 Date Dec. 22, 2002 Date Date	No. 3 No. 6 No. 14 No. 13 No. 6 No. 2 No. 19 No. 17 No. 12 No. 2 Ranking No. 6 No. 19 No. 1 No. 10 No. 3 No. 24 No. 2 No. 2 No. 2 Ranking No. 2 No. 23 No. 23 No. 21	Wake Forest Maryland Virginia North Carolina Duke Wake Forest Maryland Virginia North Carolina Opponent Florida Wake Forest Duke Virginia Maryland Wake Forest Duke Virginia Maryland	Tallahassee, FL Winston-Salem, NC Tallahassee, FL Charlottesville, VA Tallahassee, FL Durham, NC Tallahassee, FL College Park, MD Tallahassee, FL Chapel Hill, NC Site Gainesville, FL Winston-Salem, NC Tallahassee, FL Charlottesville, VA College Park, MD Tallahassee, FL Charlottesville, VA College Park, MD Tallahassee, FL Charlottesville, VA College Park, MD Tallahassee, FL	L L L L L L L L L L L L L L L L L L L	72-99 53-76 55-76 71-89 70-80 58-100 65-71 74-71 66-69 67-95 Score 47-68 72-93 77-76 74-91 63-84 80-89 49-80 66-59 63-96 59-85 Score 57-58 48-69 62-89
Jan. 4, 2001 Jan. 9, 2001 Jan. 9, 2001 Jan. 14, 2001 Jan. 16, 2001 Jan. 20, 2001 Feb. 4, 2001 Feb. 10, 2001 Feb. 17, 2001 Feb. 17, 2001 Feb. 22, 2001 2001-02 Date Nov. 16, 2001 Jan. 6, 2002 Jan. 20, 2002 Jan. 26, 2002 Feb. 2, 2002 Feb. 2, 2002 Feb. 7, 2002 Feb. 27, 2002 Mar. 8, 2002 2002-03 Date Dec. 6, 2002 Dec. 22, 2002 Jan. 11, 2003 Jan. 26, 2003	No. 3 No. 6 No. 14 No. 13 No. 6 No. 19 No. 17 No. 12 No. 2 Ranking No. 6 No. 19 No. 1 No. 10 No. 3 No. 24 No. 1 No. 2 No. 2 No. 2 Ranking No. 6 No. 19 No. 1 No. 10 No. 3 No. 24 No. 1 No. 22 No. 2 No. 2 No. 2 No. 2 No. 2	Wake Forest Maryland Virginia North Carolina Duke Wake Forest Maryland Virginia North Carolina Opponent Florida Wake Forest Duke Virginia Maryland Maryland Maryland Maryland Maryland Maryland Wake Forest Duke	Tallahassee, FL Winston-Salem, NC Tallahassee, FL Charlottesville, VA Tallahassee, FL Durham, NC Tallahassee, FL College Park, MD Tallahassee, FL Chapel Hill, NC Site Gainesville, FL Winston-Salem, NC Tallahassee, FL Charlottesville, VA College Park, MD Tallahassee, FL Durham, NC Tallahassee, FL Durham, NC Tallahassee, FL Tallahassee, FL Tallahassee, FL Charlotte, NC Site Tallahassee, FL Tallahassee, FL Tollege Park, MD Winston-Salem, NC	L L L L L L L L L L L L L L L L L L L	72-99 53-76 55-76 71-89 70-80 58-100 65-71 74-71 66-69 67-95 Score 47-68 72-93 77-76 74-91 63-84 80-89 49-80 66-59 63-96 59-85 Score 57-58 48-69 62-89 60-71
Jan. 4, 2001 Jan. 9, 2001 Jan. 9, 2001 Jan. 14, 2001 Jan. 16, 2001 Jan. 20, 2001 Feb. 4, 2001 Feb. 14, 2001 Feb. 17, 2001 Feb. 22, 2001 2001-02 Date Nov. 16, 2001 Jan. 6, 2002 Jan. 20, 2002 Jan. 26, 2002 Feb. 2, 2002 Feb. 2, 2002 Feb. 27, 2002 Feb. 27, 2002 Mar. 8, 2002 2002-03 Date Dec. 6, 2002 Dec. 22, 2002 Jan. 11, 2003 Jan. 26, 2003 Feb. 2, 2003 Feb. 2, 2003 Feb. 22, 2003 Feb. 22, 2003 Feb. 22, 2003 Feb. 22, 2003 Feb. 2003 Feb. 22, 2003	No. 3 No. 6 No. 14 No. 13 No. 6 No. 19 No. 17 No. 12 No. 2 Ranking No. 6 No. 19 No. 1 No. 10 No. 3 No. 24 No. 1 No. 22 No. 2 No. 2 No. 2 No. 2 No. 2 No. 2 No. 5 No. 8 No. 8 No. 23 No. 21 No. 17 No. 5	Wake Forest Maryland Virginia North Carolina Duke Wake Forest Maryland Virginia North Carolina Opponent Florida Wake Forest Duke Virginia Maryland Wake Forest Duke Virginia Maryland Virginia Maryland Maryland Maryland	Tallahassee, FL Winston-Salem, NC Tallahassee, FL Charlottesville, VA Tallahassee, FL Durham, NC Tallahassee, FL College Park, MD Tallahassee, FL Chapel Hill, NC Site Gainesville, FL Winston-Salem, NC Tallahassee, FL Charlottesville, VA College Park, MD Tallahassee, FL Durham, NC Tallahassee, FL Durham, NC Tallahassee, FL Charlotte, NC Site Tallahassee, FL Charlotte, NC Site Tallahassee, FL College Park, MD Winston-Salem, NC Tallahassee, FL College Park, MD Winston-Salem, NC Tallahassee, FL	L L L L L L L L L L L L L L L L L L L	72-99 53-76 55-76 71-89 70-80 58-100 65-71 74-71 66-69 67-95 Score 47-68 72-93 77-76 74-91 63-84 80-89 49-80 66-59 63-96 59-85 Score 57-88 48-69 62-89 60-71 75-70
Jan. 4, 2001 Jan. 9, 2001 Jan. 14, 2001 Jan. 16, 2001 Jan. 20, 2001 Feb. 4, 2001 Feb. 10, 2001 Feb. 11, 2001 Feb. 17, 2001 Feb. 22, 2001 2001-02 Date Nov. 16, 2001 Dec. 16, 2001 Jan. 6, 2002 Jan. 20, 2002 Jan. 26, 2002 Feb. 2, 2002 Feb. 2, 2002 Feb. 27, 2002 Feb. 27, 2002 Mar. 8, 2002 2002-03 Date Dec. 6, 2002 Dec. 22, 2002 Jan. 11, 2003 Jan. 26, 2003 Feb. 2, 2003	No. 3 No. 6 No. 14 No. 13 No. 6 No. 2 No. 19 No. 17 No. 12 No. 2 Ranking No. 6 No. 19 No. 1 No. 10 No. 3 No. 24 No. 1 No. 2 No. 8 No. 23 No. 21 No. 17 No. 5 No. 16	Wake Forest Maryland Virginia North Carolina Duke Wake Forest Maryland Virginia North Carolina Opponent Florida Wake Forest Duke Virginia Maryland Wake Forest Duke Virginia Maryland Wake Forest Duke Virginia Maryland Florida Maryland Maryland Maryland Vopponent Florida North Carolina Maryland Wake Forest Duke Maryland Maryland Maryland Maryland Maryland Maryland Maryland Maryland Wake Forest Duke Maryland	Tallahassee, FL Winston-Salem, NC Tallahassee, FL Charlottesville, VA Tallahassee, FL Durham, NC Tallahassee, FL College Park, MD Tallahassee, FL Chapel Hill, NC Site Gainesville, FL Winston-Salem, NC Tallahassee, FL Charlottesville, VA College Park, MD Tallahassee, FL Durham, NC Tallahassee, FL Tallahassee, FL Tallahassee, FL Charlotte, NC Site Tallahassee, FL	L L L L L L L L L L	72-99 53-76 55-76 71-89 70-80 58-100 65-71 74-71 66-69 67-95 Score 47-68 72-93 77-76 74-91 63-84 80-89 49-80 66-59 63-96 59-85 Score 57-58 48-69 62-89 62-89 62-71 75-70 72-74
Jan. 4, 2001 Jan. 9, 2001 Jan. 9, 2001 Jan. 14, 2001 Jan. 16, 2001 Jan. 20, 2001 Feb. 4, 2001 Feb. 14, 2001 Feb. 17, 2001 Feb. 22, 2001 2001-02 Date Nov. 16, 2001 Jan. 6, 2002 Jan. 20, 2002 Jan. 26, 2002 Feb. 2, 2002 Feb. 2, 2002 Feb. 27, 2002 Feb. 27, 2002 Mar. 8, 2002 2002-03 Date Dec. 6, 2002 Dec. 22, 2002 Jan. 11, 2003 Jan. 26, 2003 Feb. 2, 2003 Feb. 2, 2003 Feb. 22, 2003 Feb. 22, 2003 Feb. 22, 2003 Feb. 22, 2003 Feb. 2003 Feb. 22, 2003	No. 3 No. 6 No. 14 No. 13 No. 6 No. 19 No. 17 No. 12 No. 2 Ranking No. 6 No. 19 No. 1 No. 10 No. 3 No. 24 No. 1 No. 22 No. 2 No. 2 No. 2 No. 2 No. 2 No. 2 No. 5 No. 8 No. 8 No. 23 No. 21 No. 17 No. 5	Wake Forest Maryland Virginia North Carolina Duke Wake Forest Maryland Virginia North Carolina Opponent Florida Wake Forest Duke Virginia Maryland Wake Forest Duke Virginia Maryland Virginia Maryland Maryland Maryland	Tallahassee, FL Winston-Salem, NC Tallahassee, FL Charlottesville, VA Tallahassee, FL Durham, NC Tallahassee, FL College Park, MD Tallahassee, FL Chapel Hill, NC Site Gainesville, FL Winston-Salem, NC Tallahassee, FL Charlottesville, VA College Park, MD Tallahassee, FL Durham, NC Tallahassee, FL Durham, NC Tallahassee, FL Charlotte, NC Site Tallahassee, FL Charlotte, NC Site Tallahassee, FL College Park, MD Winston-Salem, NC Tallahassee, FL College Park, MD Winston-Salem, NC Tallahassee, FL	L L L L L L L L L L L L L L L L L L L	72-99 53-76 55-76 71-89 70-80 58-100 65-71 74-71 66-69 67-95 Score 47-68 72-93 77-76 74-91 63-84 80-89 49-80 66-59 63-96 59-85 Score 57-88 48-69 62-89 60-71 75-70

61-69

Mar. 14, 2003

No. 9

Wake Forest

Greensboro, NC

ALL-TIME VS OPPONENTS IN THE AP POLL

2003-04						2010-11					
Date	Ranking	Opponent	Site	W/L	Score	Date	Ranking	Opponent	Site	W/L	Score
Dec. 22, 2003	No. 16	Pittsburgh	Pittsburgh, PA	L	56-63	Nov. 28, 2010	No. 10	Florida	Tallahassee, FL	L	51-55
Dec. 28, 2003	No. 24	Maryland	Tallahassee, FL	W	79-75	Nov. 30, 2010	No. 2	Ohio State	Tallahassee, FL	L	44-58
Jan. 3, 2004	No. 12	Florida	Gainesville, FL	L	73-87	Dec. 25, 2010	No. 15	Baylor	Honolulu, HI	W	68-61
Jan. 22, 2004	No. 7	North Carolina	Tallahassee, FL	W	(OT) 90-81	Jan. 12, 2011	No. 1	Duke	Tallahassee, FL	W	66-61
Jan. 25, 2004	No. 7	Wake Forest	Tallahassee, FL	W	75-70	March 2, 2011	No. 13	North Carolina	Tallahassee, FL	L	70-72
Jan. 29, 2004	No. 1	Duke	Durham, NC	L	49-56	March 18, 2011	No. 24	Texas A&M	Chicago, IL	W	57-50
Feb. 3, 2004	No. 15	Georgia Tech	Tallahassee, FL	W	81-65	March 20, 2011	No. 5	Notre Dame	Chicago, IL	W	71-57
Feb. 10, 2004	No. 10	NC State	Raleigh, NC	L	59-75						
Feb. 21, 2004	No. 16	North Carolina	Chapel, Hill, NC	L	71-78	2011-12					
Feb. 25, 2004	No. 11	Wake Forest	Winston-Salem, NC	L	(OT) 87-90	Date	Ranking	Opponent	Site	W/L	Score
Feb. 29, 2004	No. 4	Duke	Tallahassee, FL	L	65-70	Nov. 26, 2011	No. 4	Connecticut	Nassua, Bahamas	L	(OT) 76-78
Mar. 6, 2004	No. 19	Georgia Tech	Atlanta, GA	L	60-63	Dec. 22, 2011	No. 11	Florida	Gaiinesville, FL	L	64-82
Mar. 12, 2004	No. 17	NC State	Greensboro, NC	L	71-78	Jan. 14, 2012	No. 3	North Carolina	Tallahassee, FL	W	90-57
						Jan. 21, 2012	No. 4	Duke	Durham, NC	W	76-73
2004-05						Feb. 4, 2012	No. 16	Virginia	Tallahassee, FL	W	58-55
Date	Ranking	Opponent	Site	W/L	Score	Feb. 23, 2012	No. 6	Duke	Tallahassee, FL	L	66-74
Dec. 19, 2004	No.23	Maryland	College Park, MD	L	(OT) 88-90	March 1, 2012	No. 24	Virginia	Charlottesville, VA	W	63-60
Jan. 18, 2005	No.3	Wake Forest	Tallahassee, FL	W	(OT) 91-83	March 10, 2012	No. 6	Duke	Atlanta, GA.	W	62-59
Jan. 22, 2005	No.4	Duke	Tallahassee, FL	L	56-88	March 11, 2012	No. 4	North Carolina	Atlanta, GA	W	85-82
Feb. 2, 2005	No.25	Georgia Tech	Atlanta, GA	L	61-64						
Feb. 6, 2005	No.2	North Carolina	Tallahassee, FL	L	60-81	2012-13					
Feb. 12, 2005	No.6	Wake Forest	Winston-Salem, NC	L	48-87	Date	Ranking	Opponent	Site	W/L	Score
Mar. 3, 2005	No.2	North Carolina	Chapel Hill, NC	L	76-91	Nov. 21, 2012	No. 21	Minnesota	Tallahassee, FL	L	68-77
2005-06						Dec. 5, 2012	No. 6	Florida	Tallahassee, FL	L	47-72
	Dankina	0	C:4-	14//	C	Jan. 27, 2013	No. 25	Miami (Fla.)	Coral Gables, FL	L	47-71
Date	Ranking	Opponent	Site Gainesville, FL	W/L	Score	Feb. 2, 2013	No. 5	Duke	Tallahassee, FL	L	60-79
Nov. 25, 2005 Jan. 14, 2006	No. 14	Florida	,	L	66-74 87-90	Feb. 13, 2013	No. 3	Miami (Fla.)	Tallahassee, FL	L	68-74
Jan. 22, 2006	No. 15 No. 24	Boston College North Carolina	Chestnut Hill, MA Tallahassee, FL	L L	80-81	2042.44					
Feb. 4, 2006	No. 2	Duke	Durham, NC	Ĺ	(OT) 96-97	2013-14			•		_
Mar. 1, 2006	No. 1	Duke	Tallahassee, FL	W	79-74	Date	Ranking	Opponent	Site	W/L	Score
Wai. 1, 2000	140. 1	Duko	Tallalla3500, I L	**	13-14	Nov. 21, 2013	No. 10	VCU	Bayamon, Puerto Rico	W	85-67
2006-07						Nov. 22, 2013	No. 13	Michigan	Bayamon, Puerto Rico	L	80-82
Date	Ranking	Opponent	Site	W/L	Score	Nov. 29, 2013	No. 13	Florida	Gainesville, FL	L	66-67
Nov. 24, 2006	No. 3	Pittsburgh	Pittsburgh, PA	L	66-88	Dec. 21, 2013	No. 20	UMass	Sunrise, FL	W L	60-55 56-68
Nov. 28, 2006	No. 12	Wisconsin	Madison, WI	Ĺ	66-81	Jan. 25, 2014	No. 18	Duke	Durham, NC		
Dec. 3, 2006	No. 4	Florida	Tallahassee, FL	W	70-66	March 9, 2014	No. 7	Syracuse	Tallahassee, FL	L L	58-74 51-64
Jan. 3, 2007	No. 23	Clemson	Tallahassee, FL	Ľ	66-68	March 14, 2014	No. 6	Virginia	Greensboro, NC	L	51-04
Jan. 7, 2007	No. 2	North Carolina	Chapel Hill, NC	L	58-84	2014-15					
Jan. 17, 2007	No. 23	Virginia Tech	Tallahassee, FL	W	82-73	Date	Ranking	Opponent	Site	W/L	Score
Feb. 4, 2007	No. 8	Duke	Durham, NC	W	68-67	Dec. 23, 2014	No. 25	Notre Dame	Notre Dame, IN	L	63-83
Mar. 9, 2007	No. 8	North Carolina	Tampa, FL	L	58-73	Jan. 24, 2015	No. 15	North Carolina	Chapel Hill, NC	Ĺ	63-83
			, ,			Feb. 2, 2015	No. 23	Miami (Fla.)	Tallahassee, FL	W	55-54
2007-08						Feb. 9, 2015	No. 4	Duke	Tallahassee, FL	L	70-73
Date	Ranking	Opponent	Site	W/L	Score	Feb. 22, 2015	No. 2	Virginia	Charlottesville, VA	Ĺ	41-51
Nov. 23, 2007	No. 25	Florida	Gainesville, FL	W	65-51	Feb. 28, 2015	No. 17	Louisville	Tallahassee, FL	Ĺ	59-81
Dec. 15, 2007	No. 19	Butler	Indianapolis, IN	L	68-79	March 12, 2015	No. 3	Virginia	Greensboro, N.C.	Ĺ	44-58
Jan. 12, 2008	No. 18	Clemson	Clemson, SC	L	(2OT) 85-97			· · · g · · · ·			
Jan. 16, 2008	No. 7	Duke	Tallahassee, FL	L	57-70	2015-16					
Feb. 3, 2008	No. 4	North Carolina	Tallahassee, FL	L	(OT) 73-84	Date	Ranking	Opponent	Site	W/L	Score
Mar. 4, 2008	No. 1	North Carolina	Chapel Hill, NC	L	77-90	Jan. 4. 2016	No. 6	North Carolina	Tallahassee, Fla.	L	90-106
Mar. 14, 2008	No. 1	North Carolina	Charlotte, NC	L	70-82	Jan. 9, 2016	No. 12	Miami (Fla.)	Coral Gables, Fla.	L	59-72
						Jan. 17, 2016	No. 13	Virginia	Tallahassee, Fla.	W	69-62
2008-09			•		_	Jan. 20, 206	No. 17	Louisville	Louisville, Ky.	L	65-84
Date	Ranking	Opponent	Site	W/L	Score	Jan. 23, 2016	No. 20	Pittsburgh	Tallahassee, Fla.	L	72-74
Dec. 7, 2009	No. 23	Florida	Tallahassee, FL	W	57-55	Feb. 14, 2016	No. 12	Miami (Fla.)	Tallahassee, Fla.	L	65-67
Dec. 21, 2009	No. 3	Pittsburgh	Tallahassee, FL	L	48-56	Feb. 25, 2016	No. 15	Duke	Durham, N.C.	L	65-80
Jan. 10, 2009	No. 2	Duke	Tallahassee, FL	L	58-66	Feb. 27, 2016	No. 23	Notre Dame	Tallahassee, Fla.	W	77-56
Jan. 28, 2009	No. 5	North Carolina	Tallahassee, FL	L	77-80						
Feb. 7, 2009	No. 10	Clemson	Clemson, SC	W	65-61	2016-17					
Feb. 14, 2009	No. 7	Wake Forest	Winston-Salem, NC	L	63-86	Date	Ranking	Opponent	Site	W/L	Score
Feb. 28, 2009	No. 17	Clemson	Tallahassee. FL	W	73-66	Dec. 11, 2016	No. 21	Florida	Н	W	83-78
March 3, 2009	No. 7	Duke	Durham, NC	L	81-84	Dec. 31, 2016	No. 11	Virginia	Α	W	60-58
March 14, 2009	No. 1	North Carolina	Greensboro, NC	W	73-70	Jan. 7, 2017	No. 21	Virginia Tech	Н	W	93-78
March 15, 2009	No. 7	Duke	Greensboro, NC	L	69-79	Jan. 10, 2017	No. 7	Duke	Н	W	88-72
2009-10						Jan. 14, 2017	No. 11	North Carolina	Α	L	83-96
	Dankin	Onnerent	Sito	18//1	C	Jan. 18, 2017	No. 15	Notre Dame	H	W	83-80
Date 2 2000	Ranking	Opponent Objectote	Site Columbus OH	W/L	Score	Jan. 21, 2017	No. 12	Louisville	H	W	73-68
Dec. 2, 2009	N. 15	Ohio State	Columbus OH	L	64-77	Feb. 11, 2017	No. 24	Notre Dame	A	L	72-84
Dec. 20, 2009	No. 11	Georgia Tech	Atlanta, GA	W	(OT) 66-59	Feb. 28, 2017	No. 17	Duke	A	L	70-75
Jan. 24, 2010 March 19, 2010	No. 19 No. 22	Georgia Tech Gonzaga	Tallahassee, FL Buffalo, NY	W L	68-66 60-67	March 4, 2017	No. 25	Miami	H	W	66-57
maiori 10, 2010	110. 22	Jonzaga	Dullalo, N1	L	00-01	March 10, 2017	No. 22	Notre Dame	N	L	73-77

COACHING HISTORY



DON LOUCKS 5-13 (1947-48)

Don Loucks, one of the most respected members of the Florida State athletic

family, was the first coach of men's intercollegiate basketball at FSU. He guided the team to a 5-13 record during the 1947-48 season.

Loucks would go on to become a member of FSU's Hall of Fame after six decades with the University. The tennis courts at FSU are named in honor of Don Loucks.

Year		W	L	Pct.
1947-48	Don Loucks	5	13	.277



J.K. KENNEDY 236-208 (1948-66)

J.K. Kennedy was better known as "Bud" during his 18 years as head

coach of the Florida State program. A warm and compassionate man, Kennedy led the Seminoles from a limited program to major college status. He compiled a record of 234-208 from 1948-49 to 1965-66. His finest single season came in 1954-55 when he coached the Tribe, led by future Hall of Famers Jimmy Oler and Ham Wernke, to a 22-4 record.

Year		W	L	Pct.
1948-49	J. K. "Bud" Kennedy	12	12	.500
1949-50	J. K. "Bud" Kennedy	15	10	.600
1950-51	J. K. "Bud" Kennedy	18	9	.667
1951-52	J. K. "Bud" Kennedy	5	20	.200
1952-53	J. K. "Bud" Kennedy	11	11	.500
1953-54	J. K. "Bud" Kennedy	13	7	.650
1954-55	J. K. "Bud" Kennedy	22	4	.846
1955-56	J. K. "Bud" Kennedy	16	9	.640
1956-57	J. K. "Bud" Kennedy	9	17	.346
1957-58	J. K. "Bud" Kennedy	9	16	.360
1958-59	J. K. "Bud" Kennedy	8	15	.347
1959-60	J. K. "Bud" Kennedy	10	15	.400
1960-61	J. K. "Bud" Kennedy	14	10	.583
1961-62	J. K. "Bud" Kennedy	15	8	.651
1962-63	J. K. "Bud" Kennedy	15	10	.600
1963-64	J. K. "Bud" Kennedy	11	14	.400
1964-65	J. K. "Bud" Kennedy	16	10	.615
1965-66	J. K. "Bud" Kennedy	15	11	.577
Total	18 seasons	234	208	529



HUGH DURHAM229-96
(1966-78)

Hugh Durham's tenure at Florida State included four 20-win seasons and saw the

program play for the national championship in 1972. Durham led the Seminoles to a 229-96 record and his .705 winning percentage was among the nation's best. He took FSU to three NCAA Tournaments.

Durham also made an impact with the Florida State program as a player in the late 1950's. From 1956-59 he scored 1,381 points, an average of 18.9 per game. His name is still prominent in many FSU records lists.

Year		W	L	Pct.
1966-67	Hugh Durham	11	15	.423
1967-68	Hugh Durham	19	8	.704
1968-69	Hugh Durham	18	8	.692
1969-70	Hugh Durham	23	3	.885
1970-71	Hugh Durham	17	9	.654
1971-72	Hugh Durham	27	6	.818
1972-73	Hugh Durham	18	8	.692
1973-74	Hugh Durham	18	8	.692
1974-75	Hugh Durham	18	8	.692
1975-76	Hugh Durham	21	6	.778
1976-77	Hugh Durham	16	11	.593
1977-78	Hugh Durham	23	6	.793
Total	12 seasons	229	96	.705



PAT KENNEDY202-131
(1986-1997)

Pat Kennedy is credited with leading the Florida State program back to national prominence. Kennedy registered a Metro

Conference regular season and tournament championship before the school joined the ACC in 1991-92.

Kennedy led the Seminoles to five NCAA Tournament berths and two NIT appearances in his 11 years. FSU advanced to the Elite Eight of the 1993 NCAA Tournament, marking the second-best season in FSU history.

Florida State went 202-131 under Kennedy, posting a .607 winning percentage in his 11 seasons. Kennedy set a then-record for road wins and total ACC wins by a first-year coach with six and 11 respectively, in 1991-92.

Year		W	L	Pct.
1986-87	Pat Kennedy	19	11	.633
1987-88	Pat Kennedy	19	11	.633
1988-89	Pat Kennedy	22	8	.733
1989-90	Pat Kennedy	16	15	.516
1990-91	Pat Kennedy	21	11	.656
1991-92	Pat Kennedy	22	10	.687
1992-93	Pat Kennedy	25	10	.714
1993-94	Pat Kennedy	13	14	.481
1994-95	Pat Kennedy	12	15	.444
1995-96	Pat Kennedy	13	14	.481
1996-97	Pat Kennedy	20	12	.625
Total	11 seasons	202	131	.607



JOE WILLIAMS 129-105 (1978-86)

Joe Williams took over as head coach of the Seminoles in 1978 after very

successful stops at Jacksonville (1964-70) and Furman (1970-78). He led the FSU program for eight seasons and won 129 games while losing 105. He took Florida State to the NCAA Tournament in 1979-80 (1-1) and to the National Invitation Tournament in 1983-84 (1-1). The Seminoles had two 20-win seasons under his leadership.

Year		W	L	Pct.
1978-79	Joe Williams	19	10	.655
1979-80	Joe Williams	22	9	.710
1980-81	Joe Williams	17	11	.607
1981-82	Joe Williams	11	17	.392
1982-83	Joe Williams	14	14	.500
1983-84	Joe Williams	20	11	.645
1984-85	Joe Williams	14	16	.467
1985-86	Joe Williams	12	17	.414
Total	8 seasons	129	105	.551



STEVE ROBINSON64-86 (1997-2002)

Steve Robinson was named the sixth head coach in Florida State basketball

history on July 1, 1997 and he made an immediate impact on the Seminole program. Robinson's first season at FSU saw the Tribe return to national prominence. Florida State went 18-14, earned an at-large bid to the NCAA Tournament and advanced to the tourney's second round. The Seminoles also reappeared in the Associated Press Top 25 with a peak at No. 13, finished as Preseason National Invitation Tournament runners-up and defeated defending national champion Arizona.

Year		W	L	Pct.
1997-98	Steve Robinson	18	14	.563
1998-99	Steve Robinson	13	17	.433
1999-00	Steve Robinson	12	17	.414
2000-01	Steve Robinson	9	21	.300
2001-02	Steve Robinson	12	17	.414
Total	5 seasons	64	86	.427

COACHING HISTORY



LEONARD HAMILTON 504-409* (.552) (2003-Pr)

The most successful coach in Florida State history, Leonard Hamilton is the Seminoles' all-time winningest coach

and is the eighth winningest coach in ACC history. He became the $\,$ Seminoles' winningest coach as Florida State defeated Pittsburgh on March 7, 2015 and became the eighth all-time winningest coach in ACC history as he guided the Seminoles past Samford on Dec. 19, 2016. Hamilton enters the 2017-18 season as the eighth winningest coach in ACC history (282 overall wins) and is less than 50 wins behind Terry Holland of Virginia for seventh highest win total in the nation's most storied and illustrious conference - the ACC. Under Hamilton and since the start of the 2005-06 season, the Seminoles are the third winningest overall program in the ACC with 282 wins and are one of only three teams that have won at least 60 percent of its games. Florida State is one of only three teams in the ACC that averages at least 21 wins or more per season and is one of only three teams that has won at least 20 games in a season nine times in the last 12 years. Under Hamilton, the Seminoles have won at least 20 games in nine of his 15 years and have advanced to the postseason in 11 of his 15 seasons at Florida State. Hamilton has earned three National Coach of the Year awards, two Atlantic Coach Conference Coach of the Year awards, two Big East Coach of the Year awards, led his teams to eight NCAA Tournament appearances and 19 postseason appearances, to the 2012 ACC Championship (as the head coach at Florida State) and to the 1978 National Championship (as an assistant coach at Kentucky). He is the only person to earn Coach of the Year honors multiple times in both the ACC and the Big East. Hamilton led the Seminoles to the first ACC basketball championship in school history in 2012, is among the leaders in the ACC and the nation in recruiting and coaching NBA talent, has made appearing in the NCAA Tournament an expected part of the Seminoles' schedule each season and made the program one of the tougher teams to prepare for on a nightly basis. In 2012, Hamilton led the Seminoles to a school-record fourth consecutive NCAA Tournament appearance, to a school record-tying 12-4 record in ACC play, to a third consecutive third place finish in the ACC standings, to two wins each over Duke and North Carolina (two of the top four winningest programs in college basketball history), to wins over an ACC-leading six nationally ranked teams.

Year		W	L	Pct.
2002-03	Leonard Hamilton	14	15	.483
2003-04	Leonard Hamilton	19	14	.576
2004-05	Leonard Hamilton	12	19	.387
2005-06	Leonard Hamilton	20	10	.667
2006-07	Leonard Hamilton	22	13	.629
2007-08	Leonard Hamilton	19	15	.559
2008-09	Leonard Hamilton	25	10	.714
2009-10	Leonard Hamilton	22	10	.688
2010-11	Leonard Hamilton	23	11	.678
2011-12	Leonard Hamilton	25	10	.714
2012-13	Leonard Hamilton	18	16	.529
2013-14	Leonard Hamilton	22	14	.611
2014-15	Leonard Hamilton	17	16	.515
2015-16	Leonard Hamilton	20	14	.588
2016-17	Leonard Hamilton	26	9	.743
Total	15 Seasons	304	196	.608
Total	15 Seasons		196	.608

*Due to sanctions imposed on Florida State by the NCAA in 2008-09, the NCAA recognizes Coach Hamilton with 282 wins at Florida State and 482 wins overall.



Leonard Hamilton 2003-Present

OVERALL FLORIDA STATE COACHING RECORD

Years	W	L	Pct.
70	1145	835	.578

FSU ALL-TIME MEN'S BASKETBALL ASSISTANT COACHES

1996-97
1953-57
1970-74
1967-69
1986-97
2006-07
1988-92
1966-70
1985-86
1997-02
1963-64
1978-80
1959-66
2006-11
1974-78
2011-Pr.
2000-02
1978-82
1994-95
1986-88
1982-84

Jaskulski, Mike	2002-06
Joler, Jim	1956-59
Jones, John	1978-80
Jones, Stan	2002-Pr.
Juhlin, Tim	1998-00
Kelly, Lake	1963-64
Kennedy, Wally	1986-87
Lawson, Al	1971-74
Long, Mike	1953-59
Marsh, Donnie	1995-97
McHone, Morris	1970-78
Miles, Bobby	1984-85
Morgan, Rex	1980-86
Petriccione, Rich	1986-89
Platt, Jim	1997-00
Pons, Jackie	1982-86
Powers, Fred	1960-63
Powless, John	1959-60
Sheals, Tony	2002-06
Sodec, John	1976-78
Welsh, Tim	1986-88
Whitmer, Bob	1952-53
Wilkes, Rob	2000-02
Williams, Corey	2007-13
Williams, Steve	1980-86
Williamson, Kenny	1989-94
Wingate, Matt	1997-98
Charlton "CY" Young	2013-Pr.
Zimroth, David	1986-96

2002 06

Lookuloki Miko



Don Loucks 1947-48



J.K. "Bud" Kennedy 1948-66



Hugh Durham 1966-78



Joe William:



Pat Kennedy



Steve Robinson 1997-2002


TERMAN CLUB

A	
Abraham, Ansley	1974
Adams, Arthur	1949
Alabi, Solomon	2008,09, 10
Aldridge, Archie	1974
Allen, Brandon	2014, 15, 17
Allen, Herbert	1976
Allen, Jerel	2006, 07
Allen, Randy	. 1984, 85, 86, 87
Amick, John	1972
Anderson, Damous	
Anderson, David	2000, 01, 02
Anderson, Kris	. 1977, 78, 79, 81
Angola-Rodas, Braian	2017



Granville Arnold 1983, 84

Archer, Bill	1959
Arnold, Granville	1983, 84
Arnold, Rodney	1980, 81
Arrington, Delvon	1999, 00, 01, 02
Artmeier, Richard	1953, 54, 55, 56
Ashworth, Rufus	1960, 61, 62



Terrell Baker 1998, 99

В	
Bacon, Dwayne	2016. 17
Baker, Terrell	
Barber, Pee Wee	
Barnes, Joey	1988, 89, 90
Barrow, Tim	
Bates, Don	1959
Bell, Benji	2016
Benjamin, Lee	1949, 50
Benson, Rick	1952, 53, 54, 55
Berwick, Robbie	2015
Biggs, Donald	1966
Bloodworth, John	
Bojanovsky, Boris	2013, 14, 15, 16
Bolton, Jordan	
Boltz, Daniel	1958, 59
Bookert, Devon	
Boyd, Aubry	1988, 89, 90, 91
Bozeman, James	
Bracy, J. D	
Brandon, Montay	
Breeden, Casaan	
Brennan, John	
Brodie, Mark	
Brower, Geoff	1996,97

Brown, Murray	1977, 78, 79, 80
Brownyard, Dave	1973, 74
Bryant, Nick	1994
Bulser, Larry	1964
Burke, Dennis	1973, 74
Burst, Thomas	1953, 54, 55
Burt, John	1969, 70, 71
Bush, Ken	1969
Byrd, Carlton	1974, 75, 76, 77


C	
Cable, Randy	1968, 69, 70
Calkin, Jim	1972
Callier, Benson	2003, 04
Campbell, Rick	1967
Carroll, Derrick	
Carter, Tony	1985, 86, 87
Cassell, Sam	1992, 93
Casteel, Robert	. 1957, 58, 59, 60
Chassee, Richard	
Chatman, Ed	1979
Chaudron, Ralph	1948
Chlebek, Matt	1998, 99, 00
Choice, Raleigh	
Clyde, Benny	1973



Benny Clyde 1973

Cofer, Phil	2015, 16, 17
Cole, Otis	
Collins, James	1994, 95, 96, 97
Collinsworth, Greg	1979, 80, 81
Coogle, Faurest	1961, 62, 63
Copeland, Chad	1990
Cotton, Bill	1960, 61
Cowens, Dave	
Cox, Jerry	1978, 79, 80
Crawford, Adrian	1999, 00, 01
Cummings, Monte	2001, 02
Cundy, Tom	1952, 53, 54, 55
Curry, Avery	1995, 96


D	
Dale, Wally	1962, 63
Danford, Richard	1966, 67, 68
Davis, Harry	
Davis, Jack	1960, 61, 62
Davis, LaRae	1986, 87
Dawson, Tony	1988, 89
Deas. Devonaire	1997. 98



Tony Dawson 1988, 89

Deckle, Burt	
Dellehan, Tom	1954
DeMercy, Jordan	2008,09
DePathy, Bob	1968
Dickson, Larry	1948, 49, 50, 51
Dillard, Mickey	1977, 78, 80, 81
Dillard, Steve	1981
Dixon, Antwuan	1999, 00, 01, 02
Dixon, Nigel	2000, 01, 02
Dobard, Rodney	1990, 91, 92, 93
Donald, Ray	1992
Douglas, Toney	2007,08,09
Doyle, Kenneth	1966, 67, 68
Durham, Hugh	1957, 58, 59
Dulkys, Deividas	2009, 10, 11, 12

• •	
E	
Echefu, Uche	2006, 07, 08,09
Edminston, George	1950
Edney, Tim	1960, 61, 62
Edwards, Douglas	1991, 92, 93
Ek, Bob	1962, 63, 64
Ellzy, Vernell	1970, 71
Engstrom, Ben	2005



Vernell Ellzy 1970, 71

F	
Fairchild, Charles	1965, 66
Farrar, Joe	
Fedor, Dave	1960, 61, 62
Fedor, Jon	1988
Fells, Orenn	2003



Dave Fedor 1960, 61, 62

Fischer, Louis	1950, 51, 52
Fitchett, Jerome	1985, 86, 87, 88
Forrest, Trent	2017
Freudenstein, Roger	1960
Fryer, Artie	1972
•	


6	
Galloway, Todd	2003, 04, 05, 06
Garcia, Thomas	1956, 57, 58
Garrett, Rowland	1970, 71, 72
Gay, Larry	1971, 72, 73
Gibson, Xavier	2009, 10, 11, 12
Gies, Jan	1968, 69, 70
Gilbert, Mark	1975
Gilchrist, Robert	2013, 14
Gilmore, Oren	1981, 82



Rowland Garrett 1970, 71, 72


Gipson, Alton Lee	
Giswold, Bill	1963
Glenn, Bill	1966, 67
Glover, Roy	1970
Gonzalez, Pete	1963, 64, 65
Gordon, Duane	1952, 53, 54
Gordon, Emanuel	2004
Grabuloff, David	1994
Grady, Greg	
Graham, Chuck	1990, 91, 92, 94
Greer, LaMarr	1995, 96, 97, 98
Gregory, Stu	1956, 57, 58
Griffin, Antonio	2005
Gruhl, Stephen	1992
Guckenberger, Buzz	

н	
Hale, Ron	1997, 98, 99, 00
Hands, Lorenzo	1989, 90, 91, 93
Harris, Eugene	
Harris, Ron	1970, 71, 72
Harrisson, John	1974, 75
Hartman, Bob	
Harvey, Trevor	2002, 03
Haynes, Marvin	1980
Haywood, Marcell	2001, 02, 03
Hewitt, Ted	1950
Hilaman, Sheldon	1948
Hoff, Brian	2006, 07, 08,09
Hogan, Jeff	
Hopkins, Joell	2014
Huge, Cal	1963
Hunter, Tat	1986, 87, 88, 89



Jeff Hogan 1967, 68, 69

I Isaac, Jonathan	2017
J	
Jackson, Randell	1996, 97, 98
Jackson, Tony	
Jacoby, Leroy	1956, 57, 58
James, Bernard	2011, 12
Johnson, Alexander	
Johnson, Brad	
Johnson, Michael	1982, 83, 84
Johnson, Nate	2003, 04
Johnson, Otis	1973



Nate Johnson 2003, 04

Joiner, Michael	2001, 02, 03, 04
Jordan, Pierre	2009, 10, 11

K

Karasek, Tony	1986, 87
Kendall, Dick	1949, 50
Kerner, Jonathon	1993, 94
Kimrey, Lannie	1969
King, Ron	1971, 72, 73
Kitchen, Derwin	2009, 10
Klay, Dale	1968, 69, 70
Koumadje, Christ	2016, 17
Kratzert, Bill	
Kreft, Jon	2011, 12
Krieg, Adam	2002
Kuhl, Donnie	. 1977, 78, 79, 81
Kundid, Michael	1976

L


Lanigan, Robert	1947
Leakey, Ken	1964, 65, 66
Leitch, Colin	1966



Luke Loucks 2009, 10, 11, 12

Long, Charile	1901, 02, 03
Loucks, Donald	1948
Loucks, Luke	2009, 10, 11, 12
Louis, Corey	1995, 96, 97, 98
Lovell, Bobby	
Lowery, Ryan	2001, 02
Luchman, Kirk	
Lyttle, Jim	
•	
M	
Mabry, Thomas	1985, 86
Macklin, Kenneth	
Macomber, Dave	
Mahoney, Darryl	
Malmen, Ronald	
Mann, Hank	
Mann, Terance	
Marsee, Bud	1950. 51
Martello, Vince	1983, 84
Martin, Terry	1985
Matchett, Scott	
Mateer, Craig	
Mathews, Mike	
Mathis, Emanuel	1999. 00
Maxwell, Hosea	

Mayes, Tharon	1988, 89, 90
McCloud, George	. 1986, 87, 88, 89
McComber, Darryl	
McCrary, Benjamin	1948
McCray, Lawrence	1972, 73, 74
McLaughlin, Tom	. 1949, 50, 51, 52
Menacof, Nick	1959
Miles, Blake	1989, 90
Miles, Bobby	1982, 83, 84
Miller, Ian	. 2011, 12, 13, 14
Miller, Ron	1990, 91, 92
Mims, Ralph	. 2005, 06, 07, 08
Mitchell, Derrick	1988, 89
Moran, Nate	2001, 02, 03
Moreau, Joey	. 2010, 11, 12, 13
Morison, Bruce	1965, 66
Morrison, lan	1967
Mott, Justin	1999, 00
Mulligan, Kyle	. 1995, 96, 97, 98
Murphy, Brian	1965, 66, 67
Murray, Pete	2001
Myers, Derrick	1991
Myrick, Maurice	. 1982, 83, 84, 85




Derrick Myers 1991

Nemergut, Ron Nettles, Ronald

0	
O'Donnell, Ben	2008
Ojo, Michael	2013, 14, 2015, 17
Oler, Jim	1953, 54, 55, 56
Osteen, Billy	1948
_	

......1948, 49, 50, 51

P	
Parker, William	1948
Parks, Bobby	1978, 79, 80, 81
Patton, Wayne	1955, 56
Pavy, James	1948
Peacock, William	1961, 64, 65, 66
Pence, Robert	1949, 50, 52, 53
Penny Romone	2004




Tim Pickett 2003, 04

Perkins, Zach	1973, 74, 75, 76
Peterson, Jeff	2012
Petty, Otto	
Philips, William	

Phillip, Raphael	1982, 83
Pickett, Tim	2003, 04
Pierre, Gibson	1999
Polite, Michael	1988, 90, 91
Portuondo, Rafael	2011, 12, 13

Q			
Quinn,	Irv	1951, 52	-


Rathan-Mayes, Xavier	2015, 16, 17
Reeves, Dale	1963
Reid, Andre	1991, 92, 94, 95



Jason Rich 2005, 06, 07, 08

Reid, Ryan	2007, 08, 09
Reynolds, Carl	1968, 69
Rich, Jason	
Richardson, Anthony	. 2002, 03, 04, 05
Richardson, Jimtom	1953
Richter, John	1959, 60
Ricketts, Dale	1961, 62, 63
Robinson, Maurice	1993, 94
Rogers, Peter	1963, 64
Rolle, Elvis	1980, 81
Romero, Diego	2005, 06
Ross, David	
Royals, Reggie	1971, 72, 73
Rutledge, Andrew	

S	
Salters, Jessie	1991
Samuel, Greg	1971, 72
Savage, Jim	
Savoy, PJ	2017
Saxton, Michael	2015, 16
Schull, Gary	1964, 65, 66
Scott, Bud	1951
Shabazz, Karim	1998
Shaffer, David	1986
Shaffer, Dean	1984, 85
Shannon, Terrance	2010, 11, 12, 13
Shepherd, Scott	1993, 94, 95, 96
Shirley, Jerry	1963, 64, 65
Simmons, James	1974, 75
Simmons, Oliver	
Singleton, Chris	2009, 10, 11
Smalls, Wayne	1974, 75, 76, 77



David Shaffer 1986

Smith, James	1976, 77, 78
Smith, Jarquez	
Smith, Jerry	
Snaer, Michael	
Soto, Josue	2007
Space, Antwan	2012
Sparks, Gentry	
Speights, David	
Stewart, Darrel	
Stitt, Cyril	
Strom, Larry	
Summers, Steve	
Sura, Bob	
Swain, Ray	
Swann, Isaiah	



Irving Thomas 1989, 90


I	
Thomas, Aaron	2013, 14
Thomas, Irving	1989, 90
Thompson, David	1976, 77, 78
Thompson, Kerry	1997, 98
Thompson, Ronald	1998, 99
Thornton, Al	
Tinsley, Charlie	1959
Tookes, Pernell	
Towey, Jim	1974, 75, 76, 77
Trammell, Jeffrey	1976
Trobaugh, Dick	1950, 5
Tucker, Rodney	2000
Turpin, Kiel	
Twomey, Fred	1955, 56, 5

Vetica, Dave

Vaughn, Julian	2008
W	
Mofor Von	2004 05

.. 1977

Wafer, Von	2004, 05
Waits, Robert	1957
Walker, CJ	2017
Waleskowski. Adam	2002. 03. 04. 05



Charlie Ward 1991, 92, 93, 94


Wallace, Jim	1964
Ward, Bob	1956, 57
Ward, Charlie	1991, 92, 93, 94
Warren, Larry	1974, 75, 76
Watkins, Dayshawn	2015
Watson, Ronald	1982, 83, 84

LETTERMAN CLUB / AWARD WINNERS

Year indicates finish of season; i.e., 1996-97 is listed as 1997.)

BASKETBALL LETTERMAN CLUB

1949, 50
1989, 90, 92, 93
1952, 53, 54, 55
1952, 53, 54
1958



Skip Young 1969, 70, 71


Mhianash Tass.	2042 42
Whisnant, Terry	
White, David	
White, Marquez	2014
White, Okaro	2011, 12, 13, 14
Whitehead, Bud	1960
Whitmer, Bob	1951, 52
Wiggins, Mitchell	
Wightman, Will	
Wilkes, Scott	
William, Tony	1982, 83, 84
Williams, Bob	1956, 57
Williams, Ernie	1948
Williams, Joseph	1957, 58, 59
Williams, Willie	1969, 70
Wilson, Andrew	2001, 04, 05, 06
Winter, Ross	1963, 64
Wold, Gary	1953, 54, 55, 56
Woodard, Wayne	1975
Wooden, Tim	1995, 96
Woodward, Fred	1959, 60
Wright, William	1972
Wursbach, Ed	
Wyman, Jr., Orlando	

Y	
Yawn, AJ	2010, 11
Young, Ed	1980, 81
Young, Skip	1969, 70, 71
•	



Mitchell Wiggins 1982, 83

Z			
Zitani, Matt	. 2006,	07,	08



Ed Young 1980, 81

FLORIDA STATE AWARD WINNERS

All-ACC	Selections
1991-92	Sam Cassell (2nd Team)
	Douglas Edwards (2nd)
1992-93	Sam Cassell (2nd Team)
	Douglas Edwards (2nd)
	Bob Sura (2nd Team)
1993-94	Bob Sura (1st Team)
1994-95	James Collins (3rd Team)
	Bob Sura (2nd Team)
1995-96	James Collins (3rd Team)
1996-97	James Collins (2nd Team)
1998-99	Ron Hale (3rd Team)
1999-00	Damous Anderson (3rd)
	Ron Hale (3rd Team)
2001-02	Delvon Arrington (HM)
	Monte Cummings (HM)
2002-03	Tim Pickett (2nd Team)
2003-04	Tim Pickett (1st Team)
2005-06	Al Thornton (2nd Team)
	Alexander Johnson (HM)
2006-07	Al Thornton (1st Team)
2007-08	Toney Douglas (3rd Team)
2008-09	Toney Douglas (1st Team)
2009-10	Solomon Alabi (3rd Team)
	Chris Singleton (3rd Team)
2010-11	Chris Singleton (3rd Team)
2011-12	Michael Snaer (2nd Team)
	Bernard James (HM)
2012-13	Michael Snaer (3rd Team)
2013-14	lan Miller (HM)*
	Aaron Thomas (HM)**
2014-15	Xavier Rathan-Mayes (HM) */**
2015-16	Malik Beasley (HM) *
2016-17	Dwayne Bacon (2nd Team) */**

ACC	Defensive	Player	of	the	Year

2008-09	Toney Douglas
2009-10	Chris Singleton
2010-11	Chris Singleton (Coaches)

All-ACC Defensive Team

2003-04	Tim Pickett
2007-08	Toney Douglas
2008-09	Toney Douglas
	Solomon Alabi
2009-10	Solomon Alabi
	Chris Singleton

2010-11 2011-12	Chris Singleton Michael Snaer
	Bernard James
2012-13	Michael Snaer
2013-14	Okaro White *
2016-17	Xavier Rathan-Mayes
	-

ACC All-Rookie Team

ACC All-Rookie Team		
1994-95	Corey Louis	
2000-01	Michael Joiner	
2001-02	Anthony Richardson (HM)	
2003-04	Alexander Johnson	
2008-09	Solomon Alabi	
2009-10	Michael Snaer	
2014-15	Xavier Rathan-Mayes	
2015-16	Dwayne Bacon */**	
	Malik Beasley */**	
2016-17	Jonathan Isaac */**	

ACC Tournament MVP

2011-12	Michael	Snaei

All-ACC Tournament

All-ACC	Tournament
1991-92	Charlie Ward (2nd Team)
2008-09	Toney Douglas (1st Team)
	Solomon Alabi (2nd Team)
2011-12	Michael Snaer (1st Team)
	Luke Loucks (1st Team)
	Bernard James (2nd Team)

ACC Player of the Week				
1991-92	Sam Cassell			
1992-93	Sam Cassell			
	Bob Sura			
1993-94	Bob Sura			
1994-95	Bob Sura			
1996-97	James Collins (2)			
1997-98	LaMarr Greer			
1999-00	Damous Anderson			
2001-02	Monte Cummings			
2002-03	Tim Pickett			
2003-04	Tim Pickett (2)			
2005-06	Al Thornton (2)			
2006-07	Al Thornton			
2007-08	Toney Douglas			
2008-09	Toney Douglas (2)			

Chris Singleton (2)

2010-11

2011-12	Bernard James
	Deividas Dulkys
2011-12	Michael Snaer
2012-13	Michael Snaer
2013-14	Aaron Thomas
2016 17	Dwayne Bacon

ACC Rookie of the Week

1991-92	Bob Sura (Three Times)
1992-93	Derrick Carroll
	Maurice Robinson
1993-94	James Collins
1994-95	Corey Louis
2000-01	Michael Joiner (3)
2001-02	Anthony Richardson
2002-03	Todd Galloway
2003-04	Von Wafer (2)
2008-09	Solomon Alabi (2)
	Chris Singleton
2009-10	Michael Snaer
2012-13	Aaron Thomas
2014-15	Xavier Rathan-Mayes (2)
2015-16	Dwayne Bacon (5)
	Malik Beasley (3)
2016-17	Jonathan Isaac (2)

ACC Coach of the Year

2008-09	Leonard Hamilton
2011-12	Leonard Hamilton

Anthony J. McKelvin Award - ACC Athlete of the Year

1993	Charlie Ward
1994	Charlie Ward

Metro Conference Player of the Year

1988-89 George McCloud

Metro Conference Newcomer of the Year

1983-84	Alton L	.ee Gipson

Metro Conference Coach of the Year

1977-78 Hugh Durham

All-Metro Conference

Selection	ns			
1976-77	David Thompson (2nd)			
1977-78	Harry Davis (1st Team)			
1977-78	Mickey Dillard (2nd Team)			
1978-79	Murray Brown (1st Team)			
	Tony Jackson (2nd Team)			
1979-80	Murray Brown (1st Team)			
	Mickey Dillard (1st Team)			
1980-81	Mickey Dillard (2nd Team)			
	Elvis Rolle (2nd Team)			
1981-82	Mitchell Wiggins (1st Team)			
1982-83	Mitchell Wiggins (1st Team)			
1983-84	Alton Lee Gipson (1st)			
1984-85	Randy Allen (2nd Team)			
	Alton Lee Gipson (2nd)			
1985-86	Randy Allen (2nd Team)			
1986-87	Pee Wee Barber (1st Team)			
1987-88	George McCloud (1st Team)			
1988-89	George McCloud (1st Team)			

All-Metro Conference Freshman Team

1981-82	David Speights			
1983-84	Randy Allen			
1987-88	Michael Polite			
All-Metro Conference				

Metro Conference All-Tournament Team

1977-78	Eugene Harris
1978-79	Murray Brown
1979-80	Elvis Rolle
1983-84	Alton Lee Gipson
1984-85	Alton Lee Gipson
	Dean Shaffer
1985-86	Pee Wee Barber
1987-88	George McCloud
1988-89	George McCloud

Metro Conference Tournament Outstanding Player

1984-85 Dean Shaffer

* Denotes ACC Coaches Selection ** Denotes ACSMA Selection (Coaches All-ACC Team began in 2014)

FSU ALL-AMERICANS



DAVE COWENS

- · ALL-AMERICA 1970
- 6-9, CENTER
- HOMETOWN: NEWPORT, KY.
- PLAYED: 1968-70

All-America Second-Team by Converse in 1970 ... considered to be the greatest player in school history ... averaged a career double-double of 18.9 points and 17.2 rebounds during his 78-game career as a member of the Florida State varsity team from 1968-70 ...led Florida State to its first-ever NCAA Tournament appearance during the 1968 season ... the Seminoles had a 19-8 record in 1968 ... owns most Seminole rebounding records including rebounds in a season (456 in 1968) and rebounds in a career (1,340) ... 31 rebounds against Louisiana State on Dec. 16, 1967 is the secondhighest single-game total in school history 20 or more rebounds a school-record six times during his career ... is one of only two players in school history to have recorded more than 1,000 career rebounds ... eighth in school history with 582 career field goals made ... 10th in school history with 315 career free throws made ... was the fourth overall selection in the first round of the 1970 NBA Draft by Red Auerbach and the Boston Celtics ... averaged 17 points and 15 rebounds as a rookie and earned NBA Rookie of the Year honors ... in 1973, he was named the All-Star and league Most Valuable Player ... played in seven NBA all-star games during his career ... helped lead the Celtics to the NBA world championship in both 1974 and 1976 ... inducted into the NBA Hall of Fame in 1991 and soon after was named as one of the NBA's greatest 50 players ... as the head coach of the Charlotte Hornets in 1997 and 1998, he led them into the playoffs and won 60 percent of his games during those two seasons.



RON KING

- ALL-AMERICA 1972
- 6-4 FORWARD
- · HOMETOWN: LOUISVILLE, KY.
- PLAYED: 1971-73

All-America Third-Team by The Sporting News in 1972 ... ranks 19th in school history in scoring with 1,252 points ... named Most Valuable Player of the Mideast Regional as he led Florida State to the 1972 National Championship game ... holds two of the school's top 12 single-season scoring marks ... 589 points in 1971 is the ninth highest single season total while 573 points in 1972 is the 13th highest ... scored 46 points against Georgia Southern on Feb. 11, 1971 ... made a single-game school-record 21 field goals in setting the school record for points in a single game ... is tied for fourth in school history with a 19.6 career points per game average ... is No. 5 on the Florida State career scoring average list with a 22.7 mark during the 1971 season ... led the Seminoles with a 22.7 points per game scoring average during the 1970-71 season ... led the team in scoring with a 17.9 points per game scoring average during the 1971-72 season ... also led the team from the free-throw line during his junior season with a 74.1 percent mark ... helped lead the Seminoles to the in-season tournament championships of the Civitan Classic, the Far West Classic and the Senior Bowl tournament during the 1971-72 season ... Florida State won a school-record 27 games in 1972 as they advanced to the NCAA Championship game and King earned All-America honors ... Florida State fell, 81-76, to John Wooden and UCLA at Pauley Pavilion in the 1972 NCAA Championship game ... was a fourth-round selection of the Golden State Warriors in 1973 and played for the Kentucky Colonels during the 1973-74 season.



AL THORNTON

- ALL-AMERICA 2007
- 6-8. FORWARD
- HOMETOWN: PERRY, GA.
- PLAYED: 2003-07

All-America Third-Team by the Associated Press ... an All-ACC First-Team selection and voted as the ACC Player of the Year runner-up ... enjoyed one of the top senior years in school and ACC history in 2006-07 ... first player in school history to earn mention on first, second or third team All-America teams by the Associated Press and first Seminole since the 1988-89 season to earn All-America honors of third-team or better ... unanimous selection to the All-ACC First-Team, only the third Seminole (Bob Sura in 1993-94, Tim Pickett in 2003-04) to be named to the All-ACC First-Team ... named to the All-ACC Tournament Second-Team and 2006 Colonial Classic All-Tournament team ... Most Valuable Player of the 2006 Colonial Classic ... finalist for the Wooden, Naismith and Rupp Awards as the nation's best collegiate player ... earned All-America honors from Sports Illustrated (Second-Team), Rivals.com (Second-Team) and CollegeHoops.net (Third-Team) ... set multiple career school records: ranked seventh with 1,521 points, third with a .438 career 3-point field goal percentage, sixth with 366 career free throws made, 12th with 546 career field goals made, 13th with 74 blocked shots, 17th with 641 rebounds, tied for 17th with 16 double/ doubles, 20th with a .528 career field goal shooting percentage, 23rd with 103 career steals, 25th with 63 career 3-point field goals made and second with 124 games played ... only ACC player during the 2006-07 season to rank in the top 10 in scoring (first, 19.7 ppg), field goal percentage (fifth, .530), free throw percentage (seventh, .790), rebounding (eighth, 7.2 rpg), blocked shots (eighth, 1.1 bpg) and steals (10th, 1.5 spg).




TONEY DOUGLAS

- ALL-AMERICA 2009
- 6-2. GUARD
- ·HOMETOWN: JONESBORO, GA.
- PLAYED: 2007-09

All-America Third Team by the Associated Press and All-America Third Team by the Sporting News as he enjoyed one of the top seasons by any individual player at Florida State in the history of the program during the 2008-09 season...All-America Third Team by CollegeHoops.net...an All-ACC First Team selection, the ACC Defensive Player of the Year, the ACC Player of the Year runner-up. named to the All-ACC Tournament First Team and a two-time ACC Player of the Week as a senior as he led Florida State to the NCAA Tournament for the first time since 1998 and into the ACC Championship game for the first time in school history...also an All-America First-Team selection by Rivals.com, named to the All-America Defensive Team by Fox Sports and an All-District First Team selection by the National Association of Basketball Coaches...finalist for the Bob Cousy Award as the nation's top point guard...the undisputed leader of Florida State's 2008-09 team....Florida State finished his senior season with a 25-10 record (tied for the second most over wins in school history) and a 10-6 record in ACC play (the third most wins in ACC play in school history)...under Douglas's leadership Florida State ranked No. 16 in the final Associated Press poll and No. 22 in the final ESPN/USA Today poll for the 2008-09 season... marked the Seminoles' first appearance in the final AP and ESPN/USA Today polls since the end of the 1992-93 season...with Douglas at the helm of Florida State's ship, the Seminoles were ranked as high as No. 16 in both polls during the regular season and were included in each of the final three polls of the regular season and in four polls during the season...led the ACC in scoring with a careerhigh 21.5 points per game average and the top scorer in the league with a single-season school record 751 points in 2009 also led the ACC in conference games only scoring with a 23.1 points per game scoring average and 369 total points.

1953	Ham Wernke	Helms Foundation (NAIA)	1972	Ron King	Helms Foundation	2004	Alexander Johnson	Rivals.com
1954	Ham Wernke	Helms Foundation (NAIA)			(First Team),			(Freshman-HM)
1955	Ham Wernke	Helms Foundation (NAIA)			The Sporting News		Tim Pickett	Associated Press (HM)
	Jim Oler	Converse(HM)			(Third Team)	2007	Al Thornton	Associated Press
1959	Hugh Durham	Helms Foundation (HM),	1982	Mitchell Wiggins	Associated Press (HM)			(Third Team)
		UPI (HM)	1983	Mitchell Wiggins	Associated Press (HM)	2009	Toney Douglas	Associated Press
1960	Dave Fedor	Helms Foundation (HM)	1984	Alton Lee Gipson	Associated Press (HM)			(Third Team)
1961	Dave Fedor	Helms Foundation (HM),	1989	George McCloud	Associated Press		Solomon Alabi	Hoopscoop.net
		Associated Press (HM),			(Third Team),		Chris Singleton	Freshman-HM
		UPI (HM)			NABC (Third Team)	2016	Dwayne Bacon	Fresmnan
1962	Dave Fedor	UPI (HM)	1994	Bob Sura	Associated Press (HM),		Malik Beasley	Freshman
1970	Dave Cowens	Converse (Second Team),			The Sporting News (HM)	2017	Jonathan Isaac	Freshman
		The Sporting News	1995	Bob Sura	Associated Press (HM)			
		(Second Team)	1997	James Collins	Basketball Times (HM)			
1971	Ron King	Associated Press (HM)	2001	Michael Joiner	College Hoops Insider			
					(Freshman-HM)			

ALL-TIME UNIFORM NUMBERS



Okaro White was the most recent in a long line of Florida State greats to wear the number 10.

	Jeff DavisTim Wooden
	Pierre Jordan Phil Cofer
2009-12 2013-16	
2003	Scoot Shepherd Marcell Haywood Emanuel Gordon Antonio Griffin Jordan DeMercy AJ Yawn Terrance Shannon

2014 2017-Pr	
3	
1948	Orlando Wyman
1949	Ted Hewitt
1966-67	Don Biggs
1968	lan Morrison
1969-70	Randy Cable
1971-72	Greg Samuel
1973-74	David Brownyard
1976	Herbie Allen
1981	Steve Dillard
1984-85	Joe Farrar
1985	Craig Mateer
1992-95	Bob Sura
1998-99	Karim Shabazz
2001-02	J.D. Bracy
2003	Emanuel Gordon
2004-08	Isaiah Swann
2009-12	Luke Loucks
2016	Benji Bell
2017-Pr	Trent Forrest

4	
1949	Ronald Nettles
1964-66	
1967	
1985-86	Thomas Mabry
1991-94	Chuck Graham
1999-02	
2003-06	
2009-12	
2015	Dayshawn Watkins
2016-17	
_	
5	
1949	Orlando Wyman
1964-66	
1967	
1990-91	Malcolm Nicholas
1993	Ray Donald
1994-96	Scott Shenherd
1999-01	
2002	
2007	Josue Soto
2008	
2011-12	
2013	Montay Brandon
2014-15	Jarquez Smith
2016	
2017-Pr	
2017-Pr	PJ Savoy
6	
1948	Jim Pavy
1949	Bob Pence
7	
1949	Lee Benjamin
1949	Lee Benjamin
	Lee Benjamin
9	
9 1949	
9 1949	Bill Falzone
9 1949 10 1949	Bill Falzone
9 1949	Bill Falzone
9 1949 10 1949 1952-55	Bill FalzoneTom McLaughlinHam Wernke
9 1949	Bill FalzoneTom McLaughlinHam Wernke
9 1949 10 1949 1952-55 1966 1967-69	Bill FalzoneTom McLaughlinHam WernkeJim LyttleJeff Hogan
9 1949	Bill FalzoneTom McLaughlinHam WernkeJim Lyttle Jeff HoganRon Harris
9 1949 10 1949 1952-55 1966 1967-69	Bill FalzoneTom McLaughlinHam WernkeJim Lyttle Jeff HoganRon Harris
9 1949	Bill FalzoneTom McLaughlinHam WernkeJim LyttleJeff HoganRon HarrisDennis Burke
9 1949	Bill FalzoneTom McLaughlinHam WernkeJim LyttleBeff HoganRon HarrisDennis BurkeMark Gilbert
9 1949	
9 1949	Bill FalzoneTom McLaughlinHam WernkeJim LyttleJeff HoganRon HarrisDennis BurkeMark GilbertDavid ThompsonRodney Arnold
9 1949	Bill FalzoneTom McLaughlinHam WernkeJim LyttleJeff HoganRon HarrisDennis BurkeMark GilbertDavid ThompsonRodney ArnoldChad Copeland
9 1949	Bill FalzoneTom McLaughlinHam WernkeJim LyttleJeff HoganRon HarrisDennis BurkeMark GilbertDavid ThompsonRodney ArnoldChad Copeland
9 1949 1949 1952-55 1966 1967-69 1970-72 1973-74 1975 1976-78 1979-81 1990-91	
9 1949 1949 1952-55 1966 1967-69 1970-72 1973-74 1975 1976-78 1979-81 1990-91 1992-93 1999-02	
9 1949 10 1949 1952-55 1966 1967-69 1970-72 1973-74 1975-8 1979-81 1999-91 1992-93 1999-02 2003-04	
9 1949 10 1949 1952-55 1966 1967-69 1970-72 1973-74 1975 1976-78 1979-81 1990-91 1992-93 1999-02 2003-04 2004-08	
9 1949 10 1949 1952-55 1966 1967-69 1970-72 1973-74 1975-8 1979-81 1999-91 1992-93 1999-02 2003-04	
9 1949 10 1949 1952-55 1966 1967-69 1970-72 1973-74 1975 1976-78 1979-81 1999-91 1999-92 2003-04 2004-08 2011-14	
9 1949 10 1949 1952-55 1966 1967-69 1970-72 1973-74 1975 1976-78 1979-81 1999-91 1999-92 2003-04 2004-08 2011-14	
9 1949 10 1949 1952-55 1966 1967-69 1970-72 1973-74 1975 1976-78 1979-81 1999-91 1999-92 2003-04 2004-08 2011-14	
9 1949 10 1949 1952-55 1966 1967-69 1970-72 1973-74 1975 1976-78 1979-81 1990-91 1992-93 1999-02 2003-04 2004-08 2011-14	
9 1949 10 1949 1952-55 1966 1967-69 1970-72 1973-74 1975 1976-78 1979-81 1990-91 1992-93 1999-02 2003-04 2004-08 2011-14 11 1948	
9 1949 10 1949 1952-55 1966 1967-69 1970-72 1973-74 1975 1976-78 1979-81 1990-91 1992-93 1999-02 2003-04 2004-08 2011-14 11 1948 1949 1949	
9 1949 10 1949 1952-55 1966 1967-69 1970-72 1973-74 1975 1976-78 1979-81 1999-91 1999-92 2003-04 2004-08 2011-14 11 1948 1949 1951 1953	
9 1949 10 1949 1952-55 1966 1967-69 1970-72 1973-74 1975 1976-78 1979-81 1990-91 1992-93 1999-02 2003-04 2004-08 2011-14 11 1948 1949 1949	
9 1949 10 1949 1952-55 1966 1967-69 1970-72 1973-74 1976-78 1979-81 1990-91 1992-93 1999-02 2003-04 2004-08 2011-14 11 1948 1949 1951 1955 1955 1954, 56	
9 1949 10 1949 1952-55 1966 1967-69 1970-72 1973-74 1975 1976-78 1979-81 1990-91 1992-93 1999-02 2003-04 2004-08 2011-14 11 1948 1949 1951 1953 1954, 56 1960-62	
9 1949 10 1949 1952-55 1966 1967-69 1970-72 1973-74 1975 1976-78 1979-81 1990-91 1992-93 1999-02 2003-04 2004-08 2011-14 11 1948 1949 1951 1954, 56 1960-62 1963-65	
9 1949 10 1949 1952-55 1966 1967-69 1970-72 1973-74 1975 1976-78 1979-81 1999-91 1999-92 2003-04 2004-08 2011-14 11 1948 1949 1951 1953 1954, 56 1960-62 1963-65 1971-73	
9 1949 10 1949 1952-55 1966 1967-69 1970-72 1973-74 1975 1976-78 1979-81 1990-91 1992-93 1999-02 2003-04 2004-08 2011-14 11 1948 1949 1951 1954, 56 1960-62 1963-65	

**	
1948	Sheldon Hillaman
1949	Calvin Collins
1951	Irv Quinn
1953	H.B. Marcum
1954, 56	Dick Artmeier
1960-62	Jack Davis
1963-65	Pete Gonzalez
1971-73	Otto Petty
1974-77	Carlton Byrd
1978-81	Bobby Parks
1982-84	Ronnie Watson
1988	Derrick Mitchell
1989	Lorenzo Hands
1989	Derrick Mitchell
1990-93	Lorenzo Hands
1994	Andre Cooper
1995-96	Avery Curry
2000-01	Rodney Tucker
2005-07	Jerel Allen
2013, 2015	Kiel Turpin
	Braian Angola-Rodas
	Jen Henri

20 1968..

..Bob DePathy


12	
1950Bill Weigle	
1953Rick Benson	
1954Tom Burst 1964-66Jim Wallace	
1967-68	
1969-70 Ken Macklin	
1971Charlie Green	
1972 Jim Calkin	
1973-75Cyril Stitt	
1977Mike Kundid	
1978Jerry Cox	
1980-81 Ed Young	
1981 Ed Young 1987-90Joey Barnes	
1991-94 Charlie Ward	
1997-98 Kerry Thompson	
1999-00Matt Chlebek	
2001-02Ryan Lowery	
2004-07 Al Thornton	
2012Jeff Peterson	
13	
1949 Jim Pavy	
1951Bob Whitmer	
1953Gary Wold	
1955Bobby Waites	
1957-58 Larry Storm	
1961-63Charlie Long	
1968-70Dave Cowens	
1973-76 Greg Grady	
14	
1949George Folliard	
1953 George Kallish	
1955Darryll Mahoney	
1964-66 Bill Peacock	
1967Lenny Hall	
1968Tom Porter	
1969-71Skip Young	
1974Ken Austin 1976-79Hank Mann	
1982-83 Booney Crawford	
1985-87 LaRae Davis	
1988-89Brad Johnson	
1996-98Randell Jackson	
2013-14Robert Gilchrist	
2016-PrTerance Mann	
15	
1949 Art Adams	
1950	
1955Rick Benson	
1962-64 Dale Reeves	
1968-69 Dale Kay	
1971Mike Rhaney	
1972John Amick	
1973Artie Fryer	
1974Ansley Abraham 1975Mark Brodie	
1976Alvin Holder	
1982Cedrick Andrews	
1988-90Blake Miles	
1994Nick Bryant	
1995-98Kyle Mulligan	
1999-00 Damous Anderson	
2001Pete Murray	
2002-03 Trevor Harvey	
2006-07 Casaan Breeden	
2010-12Terrance Shannon 2013-16Boris Bojanovsky	
2010-10 BOIIS BOJATIOVSKY	
16	
1949Bob McKay	
17	
1949Dick Kendall	

ALL-TIME UNIFORM NUMBERS

1970-71	
101011	Roy Glover
1075	Bob Chassee
	Dave Vetica
1979-82	James Bozeman
1986-87	Pee Wee Barber
	Aubry Boyd
1300-31	Aubiy boyu
1995-98	LaMarr Greer
1999-00	Chris Hull
2001-06	Andrew Wilson
	Rafael Portuondo
2011 10	
21	
	- · · · · · · · · · · · · · · · · · · ·
	Bob Williams
	Jim Liteky
1960-61	Bill Cotton
1962-64	Bobby Ek
	Dick Danford
	Carl Reynolds
	Larry Gay
	Ansley Abraham
	Mark Kabboord
1981-84	Scott Wilkes
1986-89	George McCloud
	Jesse Salters
	Derrick Carroll
	Ron Hale
	Nate Moran
	Benson Callier
2004-06	Jason Rich
2008	Julian Vaughn
	Brian Hoff
	Michael Snaer
	Christ Koumadje
2010-11	Oillist Roullauje
22	
	Jim Oler
	Dick Artmeier
	Darrel Stewart
	John Burt
	Otis Cole
	Bruce Boyd
1977-81	Mickey Dillard
1982-83	Miothall Miggina
	Micthell Wiggins
	David Shaffer
1986	
1986 1987-89	David Shaffer
1986 1987-89 1991	David Shaffer
1986 1987-89 1991 1997-98	
1986 1987-89 1991 1997-98 2002-04	David Shaffer Tharon Mayes Derrick Myers Devonaire Deas
1986 1987-89 1991 1997-98 2002-04 2005	
1986 1987-89 1991 1997-98 2002-04 2005 2009-11	
1986 1987-89 1991 1997-98 2002-04 2005 2009-11	
1986 1987-89 1991 1997-98 2002-04 2005 2009-11	
1986 1987-89 1991 1997-98 2002-04 2005 2009-11 2015-17	
1986 1987-89 1991 1997-98 2002-04 2005 2009-11 2015-17	
1986 1987-89 1991 1997-98 2002-04 2005 2009-11 2015-17 23 1956 1960-62	David Shaffer Tharon Mayes Derrick Myers Devonaire Deas Tim Pickett Von Wafer Derwin Kitchen Xavier Rathan-Mayes Jim Oler Rufus Ashworth
1986 1987-89 1991 1997-98 2002-04 2005 2009-11 2015-17 23 1956 1960-62 1963-64	
1986 1987-89 1991 1997-98 2002-04 2005 2009-11 2015-17 23 1956 1960-62 1963-64	
1986 1987-89 1991 1997-98 2002-04 2005 2009-11 2015-17 23 1956 1960-62 1963-64 1965-66 1968	
1986 1987-89 1991 1997-98 2002-04 2005 2009-11 2015-17 23 1956 1960-62 1963-64 1965-66 1968 1970-72	
1986 1987-89 1991 1997-98 2002-04 2005 2009-11 2015-17 23 1956 1960-62 1963-64 1965-66 1968 1970-72	
1986 1987-89 1991 1997-98 2002-04 2005 2009-11 2015-17 23 1956 1960-62 1963-64 1965-66 1970-72	
1986 1987-89 1991 1997-98 2002-04 2005 2009-11 2015-17 23 1960-62 1963-64 1965-66 1968 1970-72 1973-76	
1986 1987-88 1991 1997-98 2002-04 2005 2009-11 2015-17 1956 1960-62 1963-66 1968 1970-72 1973-76 1982-84	
1986 1987-89 1991 1997-98 2002-04 2005 2009-11 2015-17 1960-62 1963-64 1965-66 1970-72 1973-76 1977-80 1982-84 1985-88	
1986 1987-89 1991 1997-98 2002-04 2005 2009-11 2015-17 23 1956 1960-62 1963-64 1967-72 1973-76 1977-80 1982-84 1985-88 1989-92	David Shaffer Tharon Mayes Derrick Myers Devonaire Deas Tim Pickett Von Wafer Derwin Kitchen Xavier Rathan-Mayes Jim Oler Rufus Ashworth Pete Rogers Ron Malmen Tim Barrow Rowland Garrett Zach Perkins Tony Jackson Tony William Jerome Fitchett Ron Miller
1986 1987-88 1991 1997-98 2002-04 2005 2009-11 2015-17 1960-62 1963-64 1965-66 1968 1970-72 1973-76 1977-80 1982-84 1985-88 1989-92	
1986 1987-88 1991 1997-98 2002-04 2005 2009-11 2015-17 23 1956 1960-62 1963-66 1968 1970-72 1973-78 1982-84 1985-88 1989-92 1994-97 2001-02	
1986 1987-88 1991 1997-98 2002-04 2005 2009-11 2015-17 23 1956 1960-62 1963-66 1968 1970-72 1973-76 1982-84 1985-88 1989-92 1994-97 2001-02 2004-05	
1986 1987-89 1991 1997-98 2002-04 2005 2009-11 2015-17 1956 1960-62 1963-64 1965-68 1970-72 1973-76 1977-80 1982-84 1985-88 1989-92 1994-97 2001-02 2004-05 2007-09	
1986 1987-89 1991 1997-98 2002-04 2005 2009-11 2015-17 1956 1960-62 1963-64 1965-68 1970-72 1973-76 1977-80 1982-84 1985-88 1989-92 1994-97 2001-02 2004-05 2007-09	
1986 1987-88 1991 1997-98 2002-04 2005 2009-11 2015-17 23 1956 1960-62 1963-66 1968 1970-72 1973-78 1982-84 1985-88 1989-92 1994-97 2001-02 2004-05 2007-09 2016-17	
1986 1987-88 1991 1997-98 2002-04 2005 2009-11 2015-17 23 1956 1960-62 1963-64 1977-86 1982-84 1985-88 1989-92 1994-97 2001-02 2004-05 2007-09 2016-17	
1986 1987-88 1991 1997-98 2002-04 2005 2009-11 2015-17 23 1956 1960-62 1963-64 1970-72 1977-80 1977-80 1982-88 1989-92 1994-97 2001-02 2004-05 2007-09 2016-17	
1986 1987-88 1991 1997-98 2002-04 2005 2009-11 2015-17 23 1956 1960-62 1963-64 1970-72 1977-80 1977-80 1982-88 1989-92 1994-97 2001-02 2004-05 2007-09 2016-17	
1986 1987-89 1991 1997-98 2002-04 2005 2009-11 2015-17 23 1956 1960-62 1963-64 1965-66 1968 1970-72 1973-76 1977-80 1982-84 1985-88 1989-92 1994-97 2001-02 2004-05 2007-09 2016-17	
1986 1987-88 1991 1997-98 2002-04 2005 2009-11 2015-17 23 1956 1960-62 1963-64 1965-66 1968 1970-72 1973-76 1977-80 1982-84 1989-97 2001-02 2004-05 2007-09 2016-17	
1986 1987-88 1991 1997-98 2002-04 2005 2009-11 2015-17 23 1956 1960-62 1963-66 1968 1970-72 1973-78 1982-84 1985-88 1989-92 2004-05 2007-09 2016-17 24 1976-78 1976-78 1979-81 1982-85 1986	
1986 1987-88 1991 1997-98 2002-04 2005 2009-11 2015-17 23 1956 1960-62 1963-66 1968 1970-72 1973-76 1982-84 1985-88 1989-92 2004-05 2007-09 2016-17 24 1976-78 1979-81 1982-85	
1986 1987-89 1991 1997-98 2002-04 2005 2009-11 2015-17 23 1956 1960-66 1968 1970-72 1973-76 1977-80 1982-84 1985-88 1989-92 2004-05 2007-09 2016-17 24 1976-78 1979-81 1982-85 1986 1988-88	
1986 1987-88 1991 1997-98 2002-04 2005 2009-11 2015-17 23 1956 1960-62 1963-64 1965-66 1968 1970-72 1977-80 1982-84 1985-88 1989-92 2004-05 2007-09 2016-17 24 1976-78 1978-81 1982-85 1986 1988-89	
1986 1987-88 1991 1997-98 2002-04 2005 2009-11 2015-17 23 1956 1960-62 1963-64 1965-66 1968 1977-78 1982-84 1985-88 1989-92 2004-05 2007-09 2016-17 24 1976-78 1979-81 1982-84 1989-92 1984-97 1998-99 2003	
1986 1987-88 1991 1997-98 2002-04 2005 2009-11 2015-17 23 1956 1960-62 1963-66 1968 1970-72 1973-76 1982-84 1985-88 1989-92 2004-05 2007-09 2016-17 24 1976-78 1978-81 1988-89 1998-97 1988-89 2003 2004	

L-TIME UNII
2008Jordan Bolton
2010-11Andrew Rutledge 2012Antwan Space
2015Robbie Berwick
25
1951Bob Hartman
1953Tom Dellahan
1955
1960-62Tim Edney
1963-64 Ross Winter
1965-67Brian Murphy 1970Jim Gosnik
1971-73Reggie Royals
1975Jim Smith
1983-85Granville Arnold 2004-06Diego Romero
2007-08
2013-15 Aaron Thomas
30
1965-66 John Bloodworth 1967 lan Morrison
1968Lary Moore
1970-71Dave Macomber
1972 Artie Fryer 1974-75John Harrison
1979-80Ed Chatman
1983-84 Vince Martello
1985Terry Martin 1988-90Irv Thomas
1994-96
1998-99Gibson Pierre
2001-02
2004 Orenn Fells
2010-11A.J. Yawn 2011-14lan Miller
31 1961-63 Dale Ricketts 1974-75 James Simmons 1985-87 Tony Carter 1988-91 David White 1992 Ray Donald
1994Stephen Gruhl 1997-99Ronald Thompson
2005-08 Brian Hoff
2009-11Chris Singleton 2012-13Terry Whisnant
2015-16 Michael Saxton
32
1955-56 Bob Ward
1965-66 Charles Fairchild 1967
1968Dick Danford
1969-70Willie Williams
1971Larry Gay 1972Bill Wright
1973Benny Clyde
1974-78 Eugene Harris 1981 Scott Matchett
1981-84Michael Johnson
1990-93 Doug Edwards
1994-97Kirk Luchman 1999-00Emanuel Mathis
2003 Orenn Fells
2004-06 Alexander Johnson
2008-10Solomon Alabi 2014-16Montay Brandon
33
1950Ted Hewitt
1951Bud Marsee
1953Dick Artmeier 1955Ed Wursbach
1960-62Ray Swain
1963-64 Cal Huge 1968-69Jan Gies

1971-73	Ron Kind
1975-76	Mike Kundid
1977-81	Donnie Kuh
1981-84	Bobby Miles
	Byron Wells
1996	Kelvin McClendor
2001-04	Mike Mathews
	Matt Zitan
	Joey Moreau
2010 10	
34	
1950-51	Tom McLaughlir
	Jimtom Richardsor
	Tom Garcia
	Darrel Stewar
	Randy Cable
	Wayne Smalls
	Murray Brown
	Tat Hunte
	Rodney Dobard
1007	Tommy Polley
	Nigel Dixor
2000-02	INIGEI DIXOI
35	
	Dick Kendal
	Bud Scot
	Tom Burs
	Don Alford
	Jerry Smith
	Bobby Lovel
	Jan Gies
	Wayne Woodward
	Jerry Cox
	Oren Gilmore
2013-14	Joell Hopkins
40	
	Larry Warrer
	Randy Aller
2014-15, 17-Pr	Brandon Aller
41	
	Clyde Eads
	Wally Dale
1903-07	Bill Glenr



Tat Hunter was one of the top rebounders in FSU history during his four-year Seminole career.

47		
2006-09		Uche Echefu
42		
1977-78		Harry Davis
1979_81		Flvis Rolle
1903	R	eggie ivieadows
1999-00		Justin Mott
2007-10		Ryan Reid
		•
43		
1955		Fred Twomev
1000-02		Dave i caoi
1903-03		Jerry Stillley
1987-88		Jon Fedor
1992-93		Stephen Gruhl
44		
1950-51		. Ronald Nettles
1972-74	La	wrence McCray
2002		Adam Krieg
/15		
45		
1950-51		Larry Dickson
1953		Jerry Westhafer
1961-63		Faurest Coogle
1067		Dick Comphall
1007		
1988-91		Michael Polite
1988-91		Michael Polite
1988-91 1993-94		Michael Polite
1988-91 1993-94	Ma	Michael Polite aurice Robinson
1988-91 1993-94 50 1965-68	Ma	Michael Polite aurice Robinson
1988-91 1993-94 50 1965-68	Ma	Michael Polite aurice Robinson
1988-91 1993-94 50 1965-68 1968-69 1974		Michael Polite aurice Robinson Ken Doyle Dave Macomber .Archie Aldridge
1988-91 1993-94 50 1965-68 1968-69 1974		Michael Polite aurice Robinson Ken Doyle Dave Macomber .Archie Aldridge
1988-91 1993-94 50 1965-68 1968-69 1974	Mi	Michael Polite aurice Robinson Ken Doyle Dave Macomber .Archie Aldridge Harry Davis
1988-91 1993-94 50 1965-68 1968-69 1974 1975	Mi	Michael Polite aurice Robinson Ken Doyle Dave Macomber .Archie Aldridge Harry Davis .David Speights
1988-91 1993-94 50 1965-68 1968-69 1974 1975 1982-85 1994	Mi	Michael Polite aurice Robinson Ken Doyle Dave Macomber .Archie Aldridge Harry Davis David Speights David Grabuloff
1988-91 1993-94 50 1965-68 1968-69 1974 1982-85 1994 2000-02	Mi	Michael Polite aurice Robinson Ken Doyle Dave Macomber .Archie Aldridge Harry Davis David Speights David Grabuloff David Anderson
1988-91 1993-94 50 1965-68 1968-69 1974 1982-85 1994 2000-02 2005-06	Mi	Michael Polite aurice Robinson Ken Doyle Dave Macomber .Archie Aldridge Harry Davis .David Speights David Grabuloff David Anderson Matt Zitani
1988-91 1993-94 50 1965-68 1968-69 1974 1982-85 1994 2000-02 2005-06 2011-12	M	Michael Polite aurice Robinson Ken Doyle Dave Macomber .Archie Aldridge Harry Davis .David Speights David Grabuloff David Anderson Matt Zitani
1988-91 1993-94 50 1965-68 1968-69 1974 1982-85 1994 2000-02 2005-06 2011-12	Mi	Michael Polite aurice Robinson Ken Doyle Dave Macomber .Archie Aldridge Harry Davis .David Speights David Grabuloff David Anderson Matt Zitani
1988-91 1993-94 50 1965-68 1968-69 1975 1982-85 1994 2000-02 2005-06 2011-12 2013-15	M	Michael Polite aurice Robinson Ken Doyle Dave Macomber .Archie Aldridge Harry Davis .David Speights David Grabuloff David Anderson Matt Zitani
1988-91 1993-94 50 1965-68 1968-69 1974 1982-85 1994 2000-02 2005-06 2011-12 2013-15	, 17	Michael Polite aurice Robinson Ken Doyle Dave Macomber .Archie Aldridge Harry Davis David Speights David Anderson Matt Zitani Jon Kreft Michael Ojo
1988-91 1993-94 50 1965-68 1968-69 1974 1982-85 1994 2000-02 2005-06 2011-12 2013-15	M	Michael Polite aurice Robinson Ken Doyle Dave Macomber .Archie Aldridge Harry Davis David Speights David Anderson Matt Zitani Jon Kreft Michael Ojo
1988-91 1993-94 50 1965-68 1968-69 1974 1982-85 1994 2000-02 2005-06 2011-12 2013-15 51 1963	, 17	Michael Polite aurice Robinson Ken Doyle Dave Macomber .Archie Aldridge Harry Davis David Speights David Grabuloff David Anderson Matt Zitani Jon Kreft Michael Ojo
1988-91 1993-94 50 1965-68 1968-69 1974 1982-85 1994 2000-02 2005-06 2011-12 2013-15 51 1963 1997-00	, 17.	Michael Polite aurice Robinson Ken Doyle Dave Macomber .Archie Aldridge Harry Davis .David Speights David Anderson Matt Zitani Jon Kreft Michael Ojo Bob Rose Oliver Simmons
1988-91 1993-94 50 1965-68 1968-69 1974 1982-85 1994 2000-02 2005-06 2011-12 2013-15 51 1963 1997-00	, 17.	Michael Polite aurice Robinson Ken Doyle Dave Macomber .Archie Aldridge Harry Davis .David Speights David Anderson Matt Zitani Jon Kreft Michael Ojo Bob Rose Oliver Simmons
1988-91 1993-94 50 1965-68 1968-69 1974 1982-85 1994 2000-02 2005-06 2011-12 2013-15 51 1963 1997-00 2002-05	, 17.	Michael Polite aurice Robinson Ken Doyle Dave Macomber .Archie Aldridge Harry Davis .David Speights David Anderson Matt Zitani Jon Kreft Michael Ojo Bob Rose Oliver Simmons
1988-91 1993-94 50 1965-68 1968-69 1974 1982-85 1994 2000-02 2005-06 2011-12 2013-15 51 1963 1997-00 2002-05	, 17	Michael Polite aurice Robinson Ken Doyle Dave Macomber .Archie Aldridge Harry Davis David Speights David Anderson Matt ZitaniJon Kreft Michael Ojo Bob Rose Oliver Simmons am Waleskowski
1988-91 1993-94 50 1965-68 1968-69 1974 1982-85 1994 2000-02 2005-06 2011-12 2013-15 51 1963 1997-00 2002-05	, 17.	Michael Polite aurice Robinson Ken Doyle Dave Macomber .Archie Aldridge Harry Davis David Speights David Anderson Matt ZitaniJon Kreft Michael Ojo Bob Rose Oliver Simmons am Waleskowski
1988-91 1993-94 50 1965-68 1968-69 1974 1995-98 2000-02 2005-06 2011-12 2013-15 51 1997-00 2002-05	, 17	Michael Polite aurice Robinson Ken Doyle Dave Macomber .Archie Aldridge Harry Davis David Speights David Anderson Matt ZitaniJon Kreft Michael Ojo Bob Rose Oliver Simmons am Waleskowski
1988-91 1993-94 50 1965-68 1968-69 1974 1995-20 2005-06 2011-12 2013-15 51 1995-98 52 1995-98	, 17	Michael Polite aurice Robinson Ken Doyle Dave Macomber .Archie Aldridge Harry Davis David Speights David Anderson Matt Zitani Jon Kreft Michael Ojo Bob Rose Oliver Simmons tm Waleskowski Corey Louis
1988-91 1993-94 50 1965-68 1968-69 1974 1995-20 2005-06 2011-12 2013-15 51 1995-98 52 1995-98	, 17	Michael Polite aurice Robinson Ken Doyle Dave Macomber .Archie Aldridge Harry Davis David Speights David Anderson Matt Zitani Jon Kreft Michael Ojo Bob Rose Oliver Simmons tm Waleskowski Corey Louis
1988-91 1993-94 50 1965-68 1968-69 1974 1982-85 1994 2000-02 2005-06 2011-12 2013-15 51 1963 1997-00 2002-05 52 1995-98	, 17	Michael Polite aurice Robinson Ken Doyle Dave Macomber .Archie Aldridge Harry Davis David Speights David Anderson Matt Zitani Jon Kreft Michael Ojo Bob Rose Oliver Simmons tm Waleskowski Corey Louis
1988-91 1993-94 50 1965-68 1968-69 1974 1982-85 1994 2000-02 2005-06 2011-12 2013-15 51 1997-00 2002-05 52 1995-98 53 1963-64	, 17	Michael Polite aurice Robinson Ken Doyle Dave Macomber .Archie Aldridge Harry Davis .David Speights David Grabuloff David Anderson Matt Zitani Jon Kreft Michael Ojo Bob Rose Oliver Simmons Waleskowski Corey Louis Bob Gemming
1988-91 1993-94 50 1965-68 1968-69 1974 1995-98 2000-02 2005-06 2011-12 2013-15 51 1995-98 52 1995-98 53 1963-64 54 1973	, 17	Michael Polite aurice Robinson Ken Doyle Dave Macomber .Archie Aldridge Harry Davis David Speights David Grabuloff David Anderson Matt Zitani Jon Kreft Bob Rose Oliver Simmons am Waleskowski Corey Louis Bob Gemming Otis Johnson
1988-91 1993-94 50 1965-68 1968-69 1974 1995-20 2005-06 2011-12 2013-15 51 1997-00 2002-05 52 1995-98 53 1963-64 54 1973 1974	, 17	Michael Polite aurice Robinson Ken Doyle Dave Macomber .Archie Aldridge Harry Davis David Speights David Anderson Jon Kreft Jon Kreft Bob Rose Oliver Simmons Waleskowski Corey Louis Bob Gemming Otis Johnson Bob Chassee
1988-91 1993-94 50 1965-68 1968-69 1974 1982-85 1994 2005-06 2011-12 2013-15 51 1963 1997-00 2002-05 52 1995-98 53 1963-64 1973 1974	, 17	Michael Polite aurice Robinson Ken Doyle Dave Macomber .Archie AldridgeHarry Davis .David Speights David Grabuloff David AndersonMatt ZitaniJon KreftMichael OjoBob Rose Oliver SimmonsWates SimmonsCorey LouisCorey LouisBob GemmingCotis JohnsonBob ChasseeMurray Brown
1988-91 1993-94 50 1965-68 1968-69 1974 1982-85 1994 2000-02 2005-06 2011-12 2013-15 51 1963 1997-00 2002-05 52 1995-98 1963-64 1973 1977 1977-81	, 17	Michael Polite aurice Robinson Ken Doyle Dave Macomber .Archie Aldridge Harry Davis .David Speights David Grabuloff David Anderson Matt Zitani Jon Kreft Michael Ojo Bob Rose Oliver Simmons Watel Simmons Corey Louis Bob Gemming Otis Johnson Bob Chassee Murray Brown . Pernell Tookes
1988-91 1993-94 50 1965-68 1968-69 1974 1982-85 1994 2000-02 2005-06 2011-12 2013-15 51 1963 1997-00 2002-05 52 1995-98 1963-64 1973 1977 1977-81	, 17	Michael Polite aurice Robinson Ken Doyle Dave Macomber .Archie Aldridge Harry Davis .David Speights David Grabuloff David Anderson Matt Zitani Jon Kreft Michael Ojo Bob Rose Oliver Simmons Watel Simmons Corey Louis Bob Gemming Otis Johnson Bob Chassee Murray Brown . Pernell Tookes
1988-91 1993-94 50 1965-68 1968-69 1974 1982-85 1994 2000-02 2005-06 2011-12 2013-15 51 1963 1997-00 2002-05 52 1995-98 1963-64 1973 19774 1977 1977 1977	, 17	Michael Polite aurice Robinson Ken Doyle Dave Macomber .Archie AldridgeHarry Davis .David Speights David Grabuloff David AndersonMatt ZitaniJon KreftMichael OjoBob Rose Oliver SimmonsWatel SimmonsCorey LouisBob GemmingCorey LouisBob ChasseeBot ChasseeMurray BrownPernell Tookes Iton Lee Gipson
1988-91 1993-94 50 1965-68 1968-69 1974 1975 2000-02 2005-06 2011-12 2013-15 51 1963 1997-00 2002-05 52 1995-98 53 1963-64 54 1973 1977 1977-8 1984-85 1985	, 17Ada	Michael Polite aurice Robinson Ken Doyle Dave Macomber .Archie Aldridge Harry Davis Bob Grabuloff David Anderson Jon Kreft Jon Kreft Bob Rose Oliver Simmons Waleskowski Corey Louis Bob Gemming Otis Johnson Bob ChasseeMurray Brown Pernell Tookes Iton Lee Gipson Tony Karasek
1988-91 1993-94 50 1965-68 1968-69 1974 1982-85 1994 2000-02 2005-06 2011-12 2013-15 51 1963 1997-00 2002-05 52 1995-98 53 1963-64 1973 1974 1979-81 1984-85 1985-88	, 17	Michael Polite aurice Robinson Ken Doyle Dave Macomber .Archie AldridgeHarry Davis .David Speights David Grabuloff David AndersonMatt ZitaniJon KreftMichael OjoBob Rose Oliver SimmonsCorey LouisCorey LouisBob GemmingCorey LouisBob ChasseeMurray BrownPernell Tookes Iton Lee GipsonTony KarasekDavid McPhee
1988-91 1993-94 50 1965-68 1968-69 1974 1982-85 1994 2000-02 2005-06 2011-12 2013-15 51 1963 1997-00 2002-05 52 1995-98 53 1963-64 54 1973 1977 1979-81 1984-85 1987-88 1987-88	, 17	Michael Polite aurice Robinson Ken Doyle Dave Macomber .Archie AldridgeHarry Davis .David Speights David Grabuloff David AndersonMatt ZitaniJon KreftMichael Ojo Bob Rose Oliver SimmonsCorey LouisCorey LouisBob GemmingOtis JohnsonBob ChasseeMurray Brown .Pernell Tookes Iton Lee GipsonTony Karasek .David McPhee hnathan Kerner
1988-91 1993-94 50 1965-68 1968-69 1974 1982-85 1994 2000-02 2005-06 2011-12 2013-15 51 1963 1997-00 2002-05 52 1995-98 53 1963-64 54 1973 1977 1979-81 1984-85 1987-88 1987-88	, 17	Michael Polite aurice Robinson Ken Doyle Dave Macomber .Archie AldridgeHarry Davis .David Speights David Grabuloff David AndersonMatt ZitaniJon KreftMichael Ojo Bob Rose Oliver SimmonsCorey LouisCorey LouisBob GemmingOtis JohnsonBob ChasseeMurray Brown .Pernell Tookes Iton Lee GipsonTony Karasek .David McPhee hnathan Kerner
1988-91 1993-94 50 1965-68 1968-69 1974 1975 1994 2000-02 2005-06 2011-12 2013-15 51 1963 1997-00 2002-05 52 1995-98 53 1963-64 54 1973 1977-8 1977-8 1987-88 1993-94 2002-05	, 17	Michael Polite aurice Robinson Ken Doyle Dave Macomber .Archie AldridgeHarry Davis .David Speights David Grabuloff David AndersonMatt ZitaniJon KreftMichael Ojo Bob Rose Oliver SimmonsCorey LouisCorey LouisBob GemmingOtis JohnsonBob ChasseeMurray Brown .Pernell Tookes Iton Lee GipsonTony Karasek .David McPhee hnathan Kerner
1988-91 1993-94 50 1965-68 1968-69 1974 1982-85 1994 2000-02 2005-06 2011-12 2013-15 51 1963 1997-00 2002-05 52 1995-98 53 1963-64 1973 1977 1979-81 1984-85 1995-98 1993-94 2002-05	,17	Michael Polite aurice Robinson Ken Doyle Dave MacomberArchie AldridgeHarry Davis .David Speights David Grabuloff David AndersonMatt ZitaniJon KreftMichael OjoBob Rose Oliver SimmonsCorey LouisCorey LouisBob GemmingCorey LouisBob ChasseeMurray BrownPernell Tookes Iton Lee GipsonTony KarasekDavid McPheehanthan Kerner ony Richardson
1988-91 1993-94 50 1965-68 1968-69 1974 1982-85 1994 2000-02 2005-06 2011-12 2013-15 51 1963 1997-00 2002-05 52 1995-98 53 1963-64 54 1977 1979-81 1984-85 1985 1987-88 1993-94 2002-05	, 17	Michael Polite aurice Robinson Ken Doyle Dave MacomberArchie AldridgeHarry Davis .David Speights David Grabuloff David AndersonMatt ZitaniJon KreftMichael Ojo Bob Rose Oliver SimmonsCorey LouisCorey LouisBob GemmingOtis JohnsonBob ChasseeMurray BrownPernell Tookes Iton Lee GipsonTony KarasekDavid McPheehanthan Kerner ony Richardson Orlando Wyman
1988-91 1993-94 50 1965-68 1968-69 1974 1982-85 1994 2000-02 2005-06 2011-12 2013-15 51 1997-00 2002-05 52 1995-98 1963-64 1973 1977-81 1984-85 1985 1997-81 1984-85 1985 1997-81	, 17	Michael Polite aurice Robinson Ken Doyle Dave Macomber .Archie AldridgeHarry Davis .David Speights David Grabuloff David AndersonMatt ZitaniMichael OjoBob Rose Oliver SimmonsWatel SimmonsCorey LouisBob GemmingCorey LouisBob GemmingOtis JohnsonMurray BrownPernell Tookes Iton Lee GipsonTony Karasek .David McPhee .hnathan Kerner ony RichardsonTony KarasekTony Karasek
1988-91 1993-94 50 1965-68 1968-69 1974 1982-85 1994 2000-02 2005-06 2011-12 2013-15 51 1963 1997-00 2002-05 52 1995-98 1963-64 1973 1977 1977 1978-81 1984-85 1985 1987-88 1993-94 2002-05 55	, 17	Michael Polite aurice Robinson Ken Doyle Dave Macomber .Archie AldridgeHarry Davis .David Speights David Grabuloff David AndersonMatt ZitaniJon KreftMichael OjoBob Rose Oliver SimmonsWates SimmonsCorey LouisBob GemmingOtis JohnsonBob ChasseeMurray BrownPernell Tookes Iton Lee GipsonTony KarasekDavid McPhee hinathan Kerner ony Richardson Orlando WymanBill GiswoldRaphael Philip
1988-91 1993-94 50 1965-68 1968-69 1974 1982-85 1994 2000-02 2005-06 2011-12 2013-15 51 1963 1997-00 2002-05 52 1995-98 1963-64 1973 1977 1977 1978-81 1984-85 1985 1987-88 1993-94 2002-05 55	, 17	Michael Polite aurice Robinson Ken Doyle Dave Macomber .Archie AldridgeHarry Davis .David Speights David Grabuloff David AndersonMatt ZitaniJon KreftMichael OjoBob Rose Oliver SimmonsWates SimmonsCorey LouisBob GemmingOtis JohnsonBob ChasseeMurray BrownPernell Tookes Iton Lee GipsonTony KarasekDavid McPhee hinathan Kerner ony Richardson Orlando WymanBill GiswoldRaphael Philip

SEMINOLES IN THE PROS

					The second secon
ALL-TIN	/IE DRAFT SELECTIONS			SEMINOLES AS PRO C	DACHEC
1962	Dave Fedor	1990	Irv Thomas	SEIVITNULES AS PRO CI	JACRES
	(3rd [25], Philadelphia)		(Free Agent, Los Angeles)	Dave Cowens	The second second
966	Gary Schull	1991	Tharon Mayes	NBA Co-Rookie	of the Year, 1970
	(7th [66], Cincinnati)		(Free Agent, Philadelphia)	NBA Most Valuat	
970	Dave Cowens	1993	Doug Edwards	NBA Basketball I	TO THE RESERVE TO THE
	(1st [4], Boston)		(1st [15], Atlanta)	NBA All-Time Tea	
	(3rd, Utah) ABA		Sam Cassell Solomon Al	abi	AIII
	Willie Williams		(1st [24], Houston)		cord Postseason
	(3rd [38], Boston)	1994	Charlie Ward		7-41 None
	Ken Macklin		(1st [26], New York)		4-28 East First Round
	(15th, New York) ABA	1995	Bob Sura		1-31 East Semifinals
971	Skip Young		(1st [17], Cleveland)	\ 6.41/	*
	(7th [111], Boston)	1997	James Collins		I-11 None
	(14th, New York) ABA		(2nd [37], Philadelphia)	2000-01 Golden State 1	7-65 None
	Vernell Ellzy	1998	Randell Jackson		
	(8th [132], Phoenix)		(Free Agent, Washington)	Boston Totals 2	7-41 .397
972	Rowland Garrett	2004	Tim Pickett	Charlotte Totals 10	9-70 .609
	(5th [77], Chicago)		(2nd [44], New Orleans)	Golden State Totals 1	
	(7th, Memphis) ABA	2005	Von Wafer	NBA Totals 15	
973	Ron King		(2nd [39], Los Angeles Lakers)	NDA Iotais 13	7110 .400
	(4th [62], Golden State)	2006	Alexander Johnson	Fo	NO SOCIETA
	(2nd [19], Kentucky) ABA		(2nd [43], Indianapolis)	Toney	
	Reggie Royals	2007	Al Thornton	Douglas 📗	
	(5th [69], Philadelphia)	2001	(1st, [14], Los Angeles Clippers)	Malik Basalay	
	(5th [43], New York) ABA	2009	Toney Douglas	Malik Beasley	
974	Benny Claude	2003	(1st, [29], Los Angeles Lakers)		
)1 4	(5th [89], Boston)	2010	Solomon Alabi		
	Lawrence McCray	2010	(2nd [50], Dallas Mavericks		Von.
	(6th [100], New Orleans)		Ryan Reid	A LEV	IUH
978	Harry Davis		(2nd [57], Indiana Pacers)		
310	•	2011	Chris Singleton (1st, [17]		
	(2nd [33], Cleveland)	2011			
	David Thompson	2012	Washington Wizards)		
000	(5th [90], Buffalo)	2012	Bernard James		
980	Murray Brown	0040	(2nd, [33] Cleveland Cavaliers)		
	(4th [77], Cleveland)	2016	Malik Beasley	P A	
	Tony Jackson	0047	(1st, [19] Denver Nuggets)	95 V	
004	(4th [87], Los Angeles)	2017	Jonathan Isaac	3	
981	Elvis Rolle		(1st [6] Orlando Magic)		
	(2nd [42], Los Angeles)	1 maria	Dwayne Bacon		annes de la companya
	Mickey Dillard	Town 8	(2nd [40] New Orleans Pelicans)	Nugget	ARTE BY
	(3rd [55], Cleveland)				Tim
	Kris Anderson		Von Wafer		Pickett
	(4th [90], Milwaukee)				I lonou
983	Mitchell Wiggins				Chi
	(1st [23], Indiana)				Sin
984	Vince Martello	200	north Section 1		
	(7th [150], Atlanta) Al Th	ornton	pper		
	Tony William		15		
	(7th [159], Milwaukee)				
985	Dean Shaffer		JOCK LE		
	(5th [104], Washington)				
	Alton Lee Gipson				
	(7th [145], Sacramento)		Land A	OCKETS	
986	David Shaffer		Jonathan Jonathan	June 18	
	(4th [83], Portland)		Isaac (with		
987	Pee Wee Barber		(with Adam		
	(4th [86], Portland)	S	Silver)		
988	Randy Allen	Magang	Oliver)		
	(Free Agent, Sacramento)	U BUD			
989	George McCloud	217			Ahingtor,
	(1st [7], Indiana)				
	Tony Dawson	1000	Manuel		
990					
990	(Free Agent, Sacramento)			Charle Ward	
990	(Free Agent, Sacramento)			Charlie Ward	
990				Charlie Ward	
990	George McCloud			Charile ward	SIL

FLORIDA STATE

2017-18 BASKETBALL



PHIL COFER
FORWARD
6-8 · 218 · SENIOR
FAYETTEVILLE, GA.
WHITEWATER



RAIQUAN GRAY FORWARD 6-8 • 250 • FRESHMAN FT. LAUDERDALE, FLA. DILLARD



CJ WALKER GUARD 6-1 · 195 · SOPHOMORE INDIANAPOLIS, IND. ARSENAL TECH



TRENT FORREST GUARD 6-5 · 215 · SOPHOMORE CHIPLEY, FLA. CHIPLEY



PJ SAVOY GUARD 6-4 · 200 · JUNIOR LAS VEGAS, NEV. SHERIDAN COLLEGE



GUARD 6-6 · 195 · SENIOR VILLANUEVA, CASANARE, COLOMBIA NORTH IDAHO COLLEGE



IKE OBIAGU
CENTER
7-0 - 240 - FRESHMAN
ABUJA, NIGERIA
GREENFOREST CHRISTIAN

ACADEMY (GA.)



ANTHONY POLITE
GUARD

6-6 · 210 · FRESHMAN

LUGANO, SWITZERLAND

ST. ANDREW'S CHRISTIAN SCHOOL

(FLA.)



TERANCE MANN
GUARD
6-6 - 215 - JUNIOR

LOWELL, MASS.

TILTON SCHOOL (N.H.)



JUSTIN LINDNER
GUARD
6-1-175-SOPHOMORE

MEMPHIS, TENN.

CHRISTIAN BROTHERS



TRAVIS LIGHT
GUARD
6-5 · 175 · R. FRESHMAN
VIENNA, VA.
IMG ACADEMY



CENTER
7-4 • 233 • JUNIOR
N'DJAMENA, CHAD
MONTVERDE (FLA.) ACADEMY

CHRIST KOUMADJE



M.J. WALKER
GUARD

6-5 • 205 • FRESHMAN JONESBORO, GA. JONESBORO



MFIONDU KABENGELE FORWARD

6-8 • 245 • R.FRESHMAN BURLINGTON, ONTARIO, CANADA DON BOSCO PREP (IN.)



WYATT WILKES FORWARD

6-8 • 210 • FRESHMAN ORLANDO, FLA. WINTER PARK



WILL MILES FORWARD

6-6 • 220 • R. FRESHMAN ORLANDO, FLA. TRINITY PREP



HARRISON PRIETO FORWARD

6-8 • 215 • SOPHOMORE MANDEVILLE, LA. ST. PAUL'S SCHOOL



BRANDON ALLEN FORWARD

6-6 • 209 • SENIOR MILTON, FLA. MILTON



LEONARD HAMILTON HEAD COACH




STAN JONES
ASSOCIATE HEAD COACH



DENNIS GATES
ASSISTANT COACH



CHARLTON YOUNG ASSISTANT COACH



		-SCH	I
Thu	Oct. 26	Central Missouri (EX)	7 PM
Tue	Nov. 7	Thomas University (EX) 7 PM
Tue	Nov. 14	George Washington	7 PM
Jamaic	a Classic (M	Iontego Bay, Jamaica)	
Fri	Nov. 17	vs. Fordham	6 PM
Sun	Nov. 19	vs. Colorado State	5 PM
Wed	Nov. 22	Kennesaw State	2 PM
Fri	Nov. 24	The Citadel	8 PM
ACC/Bi	g Ten Chal	lenge (Piscataway, N.J.)	
Tue	Nov. 28	at Rutgers	7 PM
Mon	Dec. 4	at Florida	9 PM
Wed	Dec. 6	Loyola (MD)	7 PM
Heritag	e Insurance	e Classic (Amalie Arena, Ta	mpa, Fla.)
Sun	Dec. 10	vs. Tulane 1	2 Noon
Orange	Bowl Class	sic (BB&T Center, Sunrise, Fl	a.)
Sat	Dec. 16	vs. Oklahoma State	2 PM

_			
Mon	Dec. 18	Charleston Southern	7 PM
Thu	Dec. 21	Southern Miss	2 PM
Sat	Dec. 30	at Duke*	2 PM
Wed	Jan. 3	North Carolina*	7 PM
Sun	Jan. 7	at Miami*	6 PM
Wed	Jan. 10	Louisville*	9 PM
Sat	Jan. 13	Syracuse*	2 PM
Mon	Jan. 15	at Boston College*	7 PM
Sat	Jan. 20	at Virginia Tech*	12 Noon
Wed	Jan. 24	Georgia Tech*	7 PM
Sat	Jan. 27	Miami*	4 PM
Wed	Jan. 31	at Wake Forest*	8 PM
Sat	Feb. 3	at Louisville*	4 PM
Wed	Feb. 7	Virginia*	7 PM
Sat	Feb. 10	at Notre Dame*	4 PM
Wed	Feb. 14	Clemson*	7 PM
Sun	Feb. 18	Pitt*	6 PM
Sun	Feb. 25	at NC State*	6 PM
Wed	Feb. 28	at Clemson*	7 PM
Sat	March 3	Boston College*	2 PM

Tue-Sat March 6-10 TBA ACC Tournament

Home Away *ACC game
All times Eastern and subject to change.