

Table of Contents



Credits

The 2018 Florida State Cross Country record book is a publication of FSU Sports Information. Written and edited by Bob Thomas. Cover designs and layout by Bob Thomas. Photography by: Ryals Lee, Larry Novey, Ross Obley, Bill Pearce, Bob Thomas, Cheryl Treworgy, FSU Sports Information.

University and Administration

| Location | Tallahassee, Fla. |
|-----------------------------------|-----------------------------------|
| Founded: | |
| Enrollment | 41,867 |
| President | John Thrasher (Florida State '65) |
| Vice President/Athletics Director | Stan Wilcox (Notre Dame '81) |
| Associate AD/Administrator | Bernie Waxman (Florida State '71) |
| Colors | Garnet and Gold |
| Conference | Atlantic Coast |
| Home Course | Apalachee Regional Park |

2018 Coaches and Staff

| Lote codelics and ctair | |
|----------------------------------|------------------------------|
| Head Men's Coach | Bob Braman (Florida, '80) |
| | 19th season |
| Head Women's Coach | Kelly Phillips (Auburn, '91) |
| | 4th season |
| Director of Operations | David Beauchem |
| Operations Assistant (Men) | Jake Hurysz |
| Student Manager (Men) | David Barney |
| Operations Assistants (Women) | Alex Midgett, Michael Castel |
| Undergrad Assistant (Women) | Emily Edwards |
| Athletic Trainer | Gwendolyn Davis |
| Assistant Director of Facilities | Taylor Wheaton |
| Equipment Coordinator | Izzy Pinno |
| | |

2017 Results

| ACC Championships (ivien/women) | 5tn/9tn |
|---|---------|
| NCAA South Region Championships (Men/Women) | 4th/4th |

Program History

| First year of Cross Country (Men/Women) | 1962/1974 |
|---|---------------------------------------|
| Conference Championships (Men, 4) | ACC ('10); Metro ('78, '79, '82) |
| Conference Championships (Women, 7) | ACC (2007-13) |
| NCAA Championships Team Appearances (Men) | 13 |
| | |
| NCAA Championships Team Appearances (Women) | 11 |
| | '07, '08, '09, '10, '11,'12, '13, '14 |
| Best NCAA Championships Finish (Men) | |
| Best NCAA Championships Finish (Women) | 2nd (2x)/2009, 2010 |

Social Media

| Twitter | @FSUXC |
|-----------|--------|
| Facebook | |
| Instagram | fsu xc |

Index

| Table of Contents/Quick Facts | 2 |
|--------------------------------------|-------|
| Head Coaches | 3 |
| Rosters/Support Staff | 4-5 |
| Team Photos Rosters | 6-7 |
| Apalachee Regional Park | |
| ACC Men's History | |
| ACC Women's History | 12-13 |
| Metro Conference History | |
| Men's South Region History | 15 |
| Women's South Region History | 16 |
| NCAA Championships History | 17 |
| Men's All-Americans | 18 |
| Women's All-Americans | 19 |
| Academic Honors | |
| University & Athletic Administration | 21 |
| Women's 50th Anniversay Celebration | |
| 2018 Schedule | 26 |

Covering the Noles

Florida State associate sports information director Bob Thomas will assist you with any questions or requests you may have regarding the 2018 Seminole men's and women's cross country teams, its program, results, records, coaches and student-athletes.

Interview Information for Athletes and Coaches

All players and coaches interviews should be arranged through the sports information office at least 24 hours in advance. Media may not contact any student-athlete through email or social media. Interviews are most frequently conducted at Mike Long Track, Monday-Wednesday each week. Special accomodations will be made at the convenience of the student-athletes.

Where to find what you're looking for

Members of the media can gain access to updated statistics and rankings online at www.seminoles.com, or by calling the sports information office. Weekly releases are produced for all major events and will be posted online as well as emailed. Race results and a summary recap of each event will be distributed via email and online at the conclusion of each reach. Credential requests must be made through the sports information office.

Photos on request

10/2/107/

Should you have a need for photographs of any Florida State student-athletes or coaches, please submit your requests to Bob Thomas at bthomas2@fsu.edu. High resolution action and headshots are available for most everyone on the team. As a reminder, use of those is for media outlets only. We request that bthomas2@fsu.edu all photos used should carry the appropriate credits.



Bob Thomas Associate SID 850-644-0615 (O) 850-694-1768 (C)

Coaching Staff

Bob Braman

Men's Head Coach - 19th season

The Florida State men's cross country program has reached unprecedented heights under Bob Braman, who enters his 19th season in 2018 hunting a 13th NCAA Championships appearance in 16 years. That run includes a runner-up finish in 2010 and a fifth-place showing in 2012.



Prior to Braman's arrival the Noles had made one NCAA Championship appearance and produced two All-Americans. Under Braman, FSU ran off 10 consecutive NCAA appearances through 2012 and has added seven All-American honors.

That success extends to the Atlantic Coast Conference, where the Noles bracketed their 2010 crown with five runner-up finishes. Prior to Braman's arrival the men had not finished higher than seventh in nine ACC Championships. Since then they have 15 top-five finishes in the 15-team league.

The Noles have stacked up individual honors, including back-to-back ACC Championships by Andrew Lemoncello in 2004 and 2005. He is among 41 All-ACC honorees since 2001. Over its first nine years of conference membership FSU had been shut out individually.

Braman's teams have won five NCAA South Region titles, including the 2012 crown on FSU's home course - Apalachee Regional Park - which he was instrumental in developing and will host the South Region again this season. The course, a joint venture with Leon County and Gulf Winds Track Club will host the 2021 NCAA Championships.

In addition to the men, Braman laid the foundation for the women's program, directing it from 2000-2006 before turning it over to Karen Harvey. FSU made its first three NCAA Championship appearances (2002, 2003 and 2006) on his watch, and his final team finished fourth at the ACC Championships. That was a program-best until Harvey's squads reeled off seven consecutive.

Braman succeeded Terry Long as the men's and women's track & field coach prior to the 2004 seasons and helped to transform the Noles into a national power, claiming NCAA Championships in 2006 and 2008. As a result he was recognized as the USTFCCCA's National Coach of the Year following the 2006, 2007 and 2008 outdoor seasons.

The FSU men have collected 10 indoor and 11 outdoor ACC titles - including last season's sweep. The women own two ACC Triple Crowns - cross country, indoor and outdoor titles - to go along with the 2016 outdoor and 2018 indoor crowns.

Florida State has brought home more than 200 All-American honors between the track & field and cross country programs, produced 38 national champions on the track, including 2011 Bowerman Award-winner Ngoni Makusha..

Not surprisingly, Braman has been recognized 39 times with national, regional and ACC Coach of the Year honors since arriving at FSU following a successful 17-year run at USF.

Internationally, Seminoles have accounted for 41 Olympic Games appearances between the 2008, 2012 and 2016 Games.

A Tampa native and 1980 graduate from the University of Florida, Braman was a three-year cross country captain, a three-time All-SEC honoree and the indoor three-mile school record-holder. He is married to the former Debbie Turner.

They have two sons, Steven and Tyler, who are Florida State graduates.



Kelly Phillips

Women's Head Coach - 4th season

The opportunity to compete for NCAA championships in cross country and track & field drew Kelly Phillips back to the Sunshine State, taking over as Florida State women's cross country and distance coach in 2015.



Entering her fourth year, Phillips is back where she launched her career as an assistant coach under Bob Braman at USF in 1997. A veteran of 17 collegiate seasons, the New Jersey native has jumped feet-first into retooling the Seminoles, who had become a national player in both cross country and on the track. After three seasons she has virtually turned over the entire roster and is just now beginning to see the results.

Through three cross country seasons Phillips has turned out an NCAA Championships individual qualifier, six All-South Region and three All-ACC performers while restocking the lineup through recruiting. The Seminoles '18 signing class is highlighted by Elizabeth Funderburk, who is arguably the finest distance runner out of the Georgia high school ranks since former Seminole All-American Amanda Winslow. She joins 2017 newcomers Jodie Judd and Maudie Skyring to make a strong core group behined senior Militsa Mircheva, the 2016 Olympian from Bulgaria who had a breakout campaign for the Noles last season.

Phillips' impact has also been felt on the track, as the Noles followed up their 2016 ACC Outdoor title and 2017 runner-up finish by claiming the 2018 ACC Indoor crown. Mircheva, Skyring and Judd provided individual scoring contributions to go along with the distance medley relay. Mircheva went on to qualify for the NCAA Outdoor Championships in the 10,000 meters.

Phillips arrived at FSU from Miami of Ohio, where she spent the seasons as the women's cross country and track & field head coach, leading the Redhawks women to a pair of Mid-American cross country titles. The two-time MAC Women's Cross Country Coach of the Year (2009, 2013) also mentored record-setter Rachel Patterson, an NCAA Championship qualifier in both cross country and outdoors, capping her career with three MAC titles and Most Outstanding Performer honors outdoors at the conference championships.

Throughout her career, Phillips cross country teams have excelled academically, earning nine consecutive USTFCCCA All-Academic team honors. Her 2017 FSU team posted the highest GPA (3.42) in program history.

Prior to Miami, Phillips was an assistant at Purdue (2005-09), which followed a three-year coaching hiatus while running the Claremont Trails Running Camp in New Hampshire.

Phillips cut her coaching teeth at USF, succeeding Braman as the head men's and women's cross country and track & field coach in 2000. Leading the Bulls to three conference cross country titles - twice with the women and once with the men - Phillips was a three-time Conference USA Cross Country Coach of the Year and two-time South Region Coach of the Year. She added CUSA Women's Outdoor Track & Field Coach of the Year honors in her final season. In all, Phillips guided 33 Bulls to the NCAA Championships.

A Toms River, N.J. native, Phillips (nee, McDonnell), set 14 school records and was a twotime All-American at Auburn (1500, 3000) as a senior in 1991 and twice qualified for the Olympic Trials in the 1500.

Post-collegiately she trained in Washington, D.C. with the Reebok Enclave under the guidance of Frank Gagliano and Ron Helmer, who were also instrumental in shaping her coaching philosophy.

Phillips' two sons - Michael, a freshman at Syracuse, and Connor, a senior in high school - are outstanding distance runners.



2018 Men's Roster/Support Staff

Men's Roster

Athlete
Clayton Carlson
Chris Corcoran
Steven Cross
Tyler Dau
Bert Freire
Toby Hardwick
Jacob Holmes
Micah Hilliard
Tyson Murray
Matthew Newland
Caleb Pottorff
Paul Stafford

Istvan Szogi

Year
Freshman
Sophomore
Junior
Redshirt Freshman
Redshirt Sophomore
Redshirt Senior
Freshman
Freshman
Redshirt Sophomore
Freshman
Redshirt Fophomore
Freshman
Redshirt Freshman

Freshman

Redshirt Senior

Hometown/Last School
Tallahassee, Fla./Lincoln
Oakland, N.J./Connecticut
Merritt Island, Fla./Merritt Island
Geneva, Ill./Geneva Community School
Miami, Fla./Christopher Columbus
Newark, Ohio/Iowa State
Auckland, New Zealand/Sacred Heart
Live Oak, Fla./Suwannee
Tallahassee, Fla./Chiles
Tallahassee, Fla./Chiles
Fort Pierce, Fla./Lincoln Park Academy
Lake Wales, Fla./Lake Wales
Tata, Hungary/Southern Utah

Coaching & Support Staff



David BeauchemDirector of Operations



Bernie Waxman Associate AD/Oversight



Gwendolyn Davis Athletic Trainer, ATC



Erik MyyraStrength & Conditioning



Charlie Hogan
Academic Advisor/Women



Jake Hurysz Operations Asst./Men



David Barney Student Manager/Men



Trevor HookerGrad Asst., ATC



Christina BernalStrength & Conditioning/Men



John Lata Academic Advisor/Men



Alex MidgettOperations Asst./Women



Emily Edwards Undergrad Asst./Women



Sarah Peterika Intern, ATC



Natosha Gottlieb Strength & Conditioning/Women



Kacy King Academic Support



Michael Castel
Operations Asst./Women



Alexa Mealy Marketing



Keely KaklamanosClinical & Sports Psychology



Taylor Wheaton Facilities & Events



Cathy Badger Academic Support

2018 Women's Roster

Men's Roster

AthleteYearClayton CarlsonFreshmanChris CorcoranSophomoreSteven CrossJunior

Tyler Dau Redshirt Freshman
Bert Freire Redshirt Sophomore
Toby Hardwick Redshirt Senior
Jacob Holmes Freshman
Micah Hilliard Freshman

Tyson Murray Redshirt Sophomore

Matthew Newland Freshman

Caleb Pottorff Redshirt Freshman

Paul Stafford Freshman Istvan Szogi Redshirt Senior

Women's Roster

Kelly Aponte Junior Mackenzie Baysinger Senior Kate Bernicke Sophomore Julia Blankenbaker Sophomore Sarah Candiano Senior Elizabeth Cobb Redshirt Junior Addi Coagins Sophomore Margaret Copello Freshman Alivia Davis Freshman

Ginelle DeMone **Junior** Kayla Easterly Redshirt Freshman Elizabeth Funderburk Freshman Mollie Golicher Senior Madison Harris Graduate Hailey Hendry Junior Althea Hewitt Senior Claire Hooker Junior Fatema Jaffer Senior Elizabeth Jenkins Sophomore Jodie Judd Sophomore Eliana Karr Redshirt Junior Macy Kissel Freshman Katie Kuhn Junior Anna Lewis Freshman Jen Lima Sophomore Jessica Lonas Senior Nicole McConnell Freshman

Sarah Myers Redshirt Sophomore

Senior

Junior

Senior

Militsa Mircheva

Megan Mooney

Melissa Zyla

Sidney Oakes-Lottridge Sophomore Sarah Parrish Freshman Erin Phelps Freshman Alondra Reyna-Lopez Freshman Maudie Skyring Sophomore Kaia Stevenson Freshman Ella Swigler Freshman Micaela Torres Sophomore Ellie Wallace Sophomore Freshman Emma Jane Warren Juliana Zagra Junior Mariah Zupan Sophomore

Tallahassee, Fla./Lincoln Oakland, N.J./Connecticut Merritt Island, Fla./Merritt Island

Geneva, III./Geneva Community School Miami, Fla./Christopher Columbus Newark, Ohio/Iowa State

Auckland, New Zealand/Sacred Heart

Live Oak, Fla./Suwannee Tallahassee, Fla./Chiles Tallahassee, Fla./Chiles

Hometown/Last School

Fort Pierce, Fla./Lincoln Park Academy Lake Wales, Fla./Lake Wales Tata, Hungary/Southern Utah

St. Augustine, Fla./St. Augustine Rockledge, Fla./Rockledge

Avon, Ind./Avon

Wesley Chapel, Fla./Nova Southeastern Fort Myers, Fla./Evangelical Christian Winter Springs, Fla./Winter Springs

Franklin, Tenn./Independence

Pembroke Pines, Fla./Pembroke Pines Charter

Lake Mary, Fla./Lake Mary

LeDuc, Alberta, Canada/Leduc Composite North Fort Myers, Fla./North Fort Myers Moultrie. Ga./Colquitt County

Tampa, Fla./Wofford

Ocholocknee Bay, Fla./Wakulla Brentwood, Tenn./Brentwood Cocoa Beach, Fla./Cocoa Beach Fort Collins, Colo./Fort Collins

Longwood, Fla./Lake Mary Maitland, Fla./Winter Park

Canvey Island, England/King John XI Winter Springs, Fla./Winter Springs Oakland, N.J./Indian Hills

Winter Park, Fla./Winter Park Tallahassee, Fla./Maclay Palm Harbor, Fla./East Lake

Sarasota, Fla./Riverview Coral Springs, Fla./Coral Springs Dobrich, Bulgaria/International Business School

> Thornton, Colo./Horizon Ormond Beach, Fla./Seabreeze

Fort Myers, Fla./Fort Myers Charlotte, N.C./Providence Tallahassee, Fla./Chiles

LaBelle, Fla./LaBelle

Wollongong, Australia/Univ. of Wollongong Panama City Beach, Fla./Home Life Academy

> Lynn Haven, Fla./Mosley Tampa, Fla./King

Bristol, England/San Francisco Jacksonville, Fla./Bishop Kenny Orlando, Fla./Olympia

Clearwater, Fla./Clearwater Fairfield, N.J./West Essex Regional

2018 Men's Photo Roster



Clayton Carlson Freshman Tallahassee, Fla.



Chris CorcoranSophomore
Oakland, N.J.



Steven CrossJunior
Merritt Island, Fla.



Tyler Dau Redshirt Freshman Geneva, III.



Bert FreireRedshirt Sophomore
Miami, Fla.



Toby HardiwckSenior
Newark, Ohio



Micha HilliardFreshman
Live Oak, Fla.



Jacob HolmesFreshman
Auckland, New Zealand



Tyson Murray Redshirt Junior Tallahassee, Fla.



Matthew NewlandFreshman
Tallahassee, Fla.



Caleb PottorffRedshirt Freshman
Ft. Pierce, Fla.



Paul StaffordFreshman
Lake Wales, Fla.



Istvan Szogi Senior Tata, Hungary



Visit Seminoles.com for complete rosters & bios

2018 Women's Photo Roster



Sarah Candiano Senior Fort Myers, Fla.



Addi Coggins Sophomore Franklin, Tenn



Kayla Easterly Redshirt Freshman North Fort Myers, Fla.



Elizabeth FunderburkFreshman
Moultrie, Ga.



Hailey Hendry
Junior
Brentwood, Tenn.



Althea Hewitt
Senior
Cocoa Beach, Fla.



Fatema JafferSenior
Longwood, Fla.



Jodie Judd Sophomore Canvey Island, Great Britain



Jen Lima Sophomore Palm Harbor, Fla.



Militsa Mircheva Senior Dobrich, Bulgaria



Megan MooneySenior
Thornton, Colo.



Maudie SkyringSophomore
Wollongong, Australia



Ellie Wallace Redshirt Freshman Bristol, Great Britain



Visit Seminoles.com for complete rosters & bios

Apalachee Regional Park



It began with Leon County's green light for space utilization, a topographical map, and a couple of machete-wielding men with a passion for running and even bigger dreams back in 2008.

Fast forward to April 18, 2017; roughly nine years after the first machete was swung and eight years since the first race had been run on the Apalachee Regional Park Cross Country Course. On that date, the NCAA made dreams come true when the park was selected to host the 2021 NCAA Cross Country Championships.

"The NCAA Cross Country Championship is a true spectacle," said Bob Braman, the Florida State track & field and men's cross country coach. "There's not a better course in the country than Apalachee Regional Park to come out and experience the beauty and athleticism of our sport."

Braman is biased, but no one has a greater appreciation for the effort required to not only bring the course online, but also deliver Tallahassee just its second NCAA Championship event in any sport. After all, he and Brian Corbin, from the Gulf Winds Track Club, were wielding those machetes after Leon County gave them approval – and financial support – to build one of the nation's elite cross country courses from a county-owned, 140-acre parcel that was once best-known as the Solid Waste Management facility just east of downtown

Since 2009, Apalachee Regional Park – simply 'The ARP' to those in the running community – has been the Seminoles' home course and a staple in their training schedule. But it has been much more.

More than 20,000 college and high school athletes have raced on the beautifully manicured course, between the FSU Invitational, five Florida High School state championship meets, three NCAA South Region Championships and the 2015 ACC Championships. That doesn't take into account the 2016 AAU Cross Country National Championship and USA Track & Field Club Cross Country National Championships, or any of the other lower-key events drawn to the dedicated facility.

According to Leon County Tourism and its Visit Tallahassee arm charged with bringing events to the facility, cross country tourism had netted \$20 million in direct spending over the first seven years of the facility. That's a healthy return on investment of the dollars pumped into the facility, which is maintained – and continues to evolve – by Leon County Parks and Recreation.

"Florida State Athletics and Leon County have worked together to build this world class course and their hard work, on and off the course, culminated in winning this bid," Braman said. "Getting these championships to Tallahassee has been a personal goal since we first laid it out...! knew we had something special and it's great that Leon County, Gulf Winds Track Club and FSU all shared that vision.

"Now I've gotta build a team that can be a contender on our home course."

While Braman and Corbin were the men who plotted and carved the course from undeveloped land, their dreams would not have been possible were it not for the collaborative efforts of Leon County, Florida State University and the Gulf Winds Track Club, all of whom have provided physical and financial support.

"We would not have been able to do this without that partnership," said Leon County Administrator Vincent Long. "It also opened minds perfectly in everything we're trying to do in our community in the area of tourism. This is just a great fit and we're happy to be a part of it.

"One of the things that makes me most proud about this is I don't think this could have happened if there had been a year-long plan, or a consultant's study or 35-point plan. This happened because people could talk to each other and staff at the university and staff at the county were really able to look at what would work. We would have not had the level of expertise if we had gone out and created this facility ourselves."

From the moment it opened, Braman and others took to calling The ARP, "Florida's Cross Country Playground," and for good reason. The layout can accommodate any traditional racing distance from 3,000 to 10,000 meters. It features a blend of terrains, from spacious and tightly-mowed grass fields at the start to the crushed and packed shell trails – all of which meet or exceed NCAA Championship specifications - which wind through dense woods on the north side of the course, which borders Lower Lake Lafayette.

In all, the cross country course portion of the park covers approximately 125 dedicated acres, which makes it the showcase destination. The most recent additions to the facility include more split-rail fencing, the opening up of additional spectator areas. Plans are in motion to build permanent structures to accommodate all aspects of meet support and management in advance of the 2021 NCAA Championships.

From the huge, grassy meadow starting area, runners set off for a gap between huge Live Oak trees as the trail rolls along its downward start, before a gentle incline leads to a left bend. At this point, approximately a half-mile into the race, runners hook up with a 15-meter wide grass-sodded path, which winds through another meadow, a pine stand and through a heavily shaded hammock before it descends just before the mile mark.

Over approximately the next 800 meters the crushed shell trail parallels the lake's edge – bounded on the south side by fencing from where fans line up to cheer on the runners - until it bends to the left. In a span of 70 meters runners make a 40-foot climb – the equivalent of a four-story building - up what is commonly called "The Wall" before emerging at the meadow behind the starting line area.

The first or primary loop of the course, which measures nearly 3,000 meters, can be repeated to achieve the desired race distance.

Apalachee Regional Park

It can also be altered by accessing several additional smaller loops that branch off the main course and are identical in terms of running surface. It's that kind of flexibility which allows Florida State and Visit Tallahassee to lure state, regional and national-level events, including the USATF Junior Olympic Cross Country Nationals and USATF National and Junior National Cross Country Championships.

Those were exactly the kind of events Braman and Corbin had in mind between swings of the machete, and also the reason Leon County has been firmly behind the endeavor.

"We're over the moon excited," said Leigh Davis, Leon County's Director of Parks & Recreation, when asked about landing the NCAA Championships. "What a tribute to what we've been trying to build and what our staff has been doing out there; the vision, the heart and blood, sweat and tears...From my staffs' perspective it becomes a feather in their caps. They've all been part of the vision and made the investment. Seeing its growth from a four-foot wide trail to a national championship meet quality, just takes your breath away. They've taken personal pride in seeing it develop.

"And we wouldn't have done any of this without the board of county commissioners behind it and funding us."

Former Director of Sports for Leon Country Tourism & Development, Brian Hickey, and his successor, Amanda Heidecker - a former FSU runner - have been in lock-step with Florida State through the presentation and bidding process. They have also work side-by-side with FSU's facilities and event and cross country staffs to put on the

events hosted at Apalachee Regional Park.

"This is a team effort if there ever was one," said Hickey, whose office has been trumpeting the benefits of EcoTourism for years. "I think this is going to be one of the greatest events we've hosted to date. We're excited with the collaboration between Florida State, Leon County Tourism and Leon County Parks & Rec. It's a testament to that partnership on the success of the events and the caliber of athletes we've been able to bring here."

While The ARP is the crown jewel, it's one of dozens of trails featured on the county's Trailahassee.com website, touting trails for running, hiking, biking and canoeing locally. Those trails play no small role in Florida State's ability to attract top distance talent, as the Noles have no shortage of places to train daily.

Yet there is something special about The ARP.

"Every local runner who has spent time on the Apalachee Regional Park course has a lot of pride in it - a sense of ownership - a feeling of, 'This is our course," said former Seminole All-American distance runner Herb Wills. "That includes the people who run on it as well as the ones who were out there with rakes and shovels the first year when it was being carved out of the jungle. We're so proud of it that we want to show it off. The NCAA Cross Country Championship is the one event that would best display our treasure to the world. That's why just about every time I was at a competition at the ARPXC, someone would ask me, 'Do you think the NCAA Championships will ever be here?' I'd have to say that I didn't know. Now I can say yes."



Apalachee Regional Park Cross Country Course Records

| ΝЛ | ادا | ما |
|----|-----|----|

| HS 5000m | Sukhi Khosla, Leon | 14:59.45 | 2013 FSU Invitational |
|-------------|---------------------------|----------|-------------------------------|
| College 8k | Thomas Curtin, Va Tech | 23:23.0 | 2015 ACC Championships |
| College 10k | Ty McCormack, Auburn | 30:08.3 | 2014 NCAA South Region |
| Open 10k | Samuel Chelanga, Nike/ADP | 28:55 | 2016 USATF Club Championships |

| Female | | | |
|------------|------------------------------|----------|-------------------------------|
| HS 5000m | Bailey Hertenstein, Newsome | 17:26.61 | 2017 FHSAA 4A State |
| College 5k | Colleen Quigley, FSU | 16:55.53 | 2013 FSU Invitational |
| College 6k | Molly Seidel, Notre Dame | 19:36.2 | 2015 ACC Championships |
| Open 6k | Colleen Quigley, Bowerman TC | 19:31 | 2016 USATF Club Championships |
| Open 10k | Emily Infield, Bowerman TC | 33:19 | 2018 USATF Championships |



"I have a lot of great memories on the FSU home course at the ARP, from a lot of tough workouts that we crushed as well as from races when the old squad wore flats at regionals and still dominated the field! But even beyond my own bias, I came back... as a Pro and was a proud alumni as my new teammates admired the beautiful course. The course is a perfect championship course in my eyes, wide enough to accommodate a large group of runners, and repetitive enough that fans can see those competing multiple times during the race. It is by no means an "easy" course, as I've heard people complaining about the hill in the back section so many times. But the ground is well kept and smooth enough that you don't worry about turning an ankle by stepping in a hole when you are running in a large crowd and can't see your footing. I've also experienced the nightmarish weather of the midwest during the month of November too many times to wish that upon other athletes. November in Tallahassee will provide for some gorgeous cross country running, which is much more enjoyable for the competitors as well as the fans. The course has grown and developed beautifully even just in the past few years and is primed and ready to take on bigger championship races. I know Tallahassee will welcome cross country runners from all over the country to compete at NCAAs hosted at the ARP."

- Colleen Quigley, Bowerman Track Club 3-time FSU Cross Country All-American, ARP course record-holder and 2016 Olympian

Men's ACC History & Honors

| 1991 - @Chapel Hill, N.C. | 9. Florida State 232 | 8. Georgia Tech 227 | 2010 - @Chestnut Hill, Mass. | 2015 - @Tallahassee, Fla. |
|--|--|--|--|-------------------------------|
| 1. NC State 52 | 1998 - @Charlottesville, Va. | 9. Virginia Tech 249 | 1. Florida State 43 | 1. Syracuse 46 |
| Wake Forest 61 | 1. NC State 26 | 10. North Carolina 295 | 2. NC State 81 | 2. NC State 95 |
| North Carolina 63 | 2. Duke 75 | 11. Miami 313 | 3. North Carolina 84 | 3. Virginia 115 |
| 4. Clemson 68 | 3. Clemson 94 | 2005 - @Tallahassee, Fla. | 4. Virginia 92 | 4. Virginia Tech 120 |
| 5. Virginia 147 | 4. Virginia 101 | 1. Virginia 30 | 5. Duke 93 | 5. Louisville 130 |
| 6. Georgia Tech 152 | 5. North Carolina 121 | 2. Florida State 38 | 6. Wake Forest 209 | 6. Notre Dame 147 |
| 7. Florida State 200 | 6. Wake Forest 169 | 3. NC State 103 | 7. Virginia Tech 242 | 7. Florida State 172 |
| 8. Maryland 210 | 7. Georgia Tech 201 | 4. Wake Forest 136 | 8. Maryland 244 | 8. Duke 187 |
| 9. Duke 235 | 8. Florida State 210 | 5. Duke 142 | 9. Boston College 254 | 9. North Carolina 189 |
| 1002 @D-I-: N.O | 9. Maryland 248 | 6. Virginia Tech 174 | 10. Clemson 267 | 10. Georgia Tech 209 |
| 1992 - @Raleigh, N.C. | , | 7. Clemson 175 | 11. Georgia Tech 271 | 11. Clemson 318 |
| 1. NC State 46 | 1999 - @Chapel Hill, N.C. | 8. North Carolina 198 | 12. Miami 357 | 12. Boston College 360 |
| 2. Wake Forest 48 | 1. NC State 16 | 9. Boston College 201 | | 13. Pitt 368 |
| 3. Clemson 91 | 2. Duke 70 | 10. Maryland 304 | 2011 - @Clemson, S.C. | 14. Wake Forest 410 |
| 4. North Carolina 105 | 3. Wake Forest 99 | 11. Miami 342 | 1. NC State 51 | 15. Miami 488 |
| 5. Georgia Tech 106 | 4. Virginia 106 | | 2. Florida State 55 | 2016 - @Cary, N.C. |
| 6. Virginia 122 | 5. Clemson 126 | | 3. North Carolina 84 | |
| 7. Maryland 211 | 6. Georgia Tech 162 | 2006 - @Charlottesville, Va. | 4. Virginia Tech 116 | , |
| 8. Florida State 230 | 7. North Carolina 179 | 1. NC State 31 | 5. Duke 116 | 9 |
| 9. Duke 233 | 8. Florida State 218 | 2. Florida State ~ 79 | 6. Virginia 169 | |
| 1993 - @Clemson, S.C. | 9. Maryland 249 | 3. Virginia 87 | 7. Wake Forest 212 | 4. Virginia Tech 128 |
| 1. Wake Forest 36 | 2000 - @Raleigh, N.C. | 4. Duke 124 | 8. Maryland 232 | 5. Florida State 134 |
| 2. NC State 59 | 1. Duke 39 | 5. Clemson 132 | 9. Georgia Tech 239 | 6. North Carolina 182 |
| 3. Clemson 69 | 2. NC State 49 | 6. Virginia Tech 145 | 10. Clemson 268 | 7. Louisville 203 |
| 4. Georgia Tech 92 | 3. Virginia 54 | 7. Boston College 196 | 11. Boston College 281 | 8. Georgia Tech 224 |
| 5. Virginia 118 | 4. Wake Forest 84 | 8. North Carolina 213 | 12. Miami 372 | 9. Pitt 246 |
| 6. Duke 183 | 5. North Carolina 163 | 9. Wake Forest 217 | 2012 - @Blacksburg, Va. | 10. Notre Dame 257 |
| 7. North Carolina 211 | 6. Clemson 180 | 10. Maryland 261 | 1. Virginia Tech 55 | 11. Duke 311 |
| 8. Florida State 220 | 7. Florida State 188 | 11. Georgia Tech 315 | 2. Virginia 61 | 12. Boston College 337 |
| 9. Maryland 237 | 8. Georgia Tech 218 | 12. Miami 348 | 3. Florida State 62 | 13. Wake Forest 345 |
| , , , , , , , , , , , , , , , , , , , | 9. Maryland 262 | 2007 - @Charlottesville, Va. | 4. NC State 74 | 14. Clemson 346 |
| 1994 - @Atlanta, Ga. | 2001 - @Clemson, S.C. | 1. Virginia 32 | 5. Duke 112 | 15. Miami 440 |
| Wake Forest 46 | _ | 2. NC State 39 | 6. North Carolina 149 | 2017 - @Louisville, Ky. |
| 2. NC State 53 | 1. NC State 26 | 3. Florida State ~ 130 | 7. Wake Forest 209 | 1. Syracuse 27 |
| 3. Georgia Tech 108 | 2. Wake Forest 45 | 4. Clemson 137 | 8. Boston College 246 | 2. Virginia Tech 73 |
| 4. North Carolina 110 | 3. Duke 94 | 5. Virginia Tech 139 | 9. Georgia Tech 272 | 3. NC State 98 |
| 5. Clemson 114 | 4. Virginia 114 | 6. Duke 156 | 10. Clemson 280 | 4. Virginia 100 |
| 6. Virginia 127 | 5. Florida State 134 | 7. Wake Forest 193 | 11. Miami 242 | 5. Florida State 152 |
| 7. Duke 176 | 6. Georgia Tech 153 | 8. Boston College 195 | 2013 - @Kernersville, N.C. | 6. Wake Forest 182 |
| 8. Maryland 200 | 7. Clemson 187 | 9. Maryland 206 | _ | 7. Notre Dame 206 |
| 8. Florida State 273 | 8. North Carolina 221 | 10. North Carolina 246 | Syracuse 64 North Carolina 84 | 8. Georgia Tech 238 |
| 1995 - @Winston-Salem, N.C. | 9. Maryland 274 | 11. Georgia Tech 271 | | 9. Duke 261 |
| 1. NC State 18 | 2002 - @Atlanta, Ga. | 12. Miami 381 | | 10. Pitt 285 |
| 2. Wake Forest 67 | 1. NC State 17 | | 4. Virginia Tooh 130 | 11. North Carolina 315 |
| | 2. Duke 69 | 2008 - @Chapel Hill, N.C. | 5. Virginia Tech 120 | 12. Clemson 345 |
| 3. North Carolina 121 4. Virginia 133 | 3. Virginia 95 | 1. Virginia 40 | 6. Duke 137 | 13. Miami 370 |
| 5. Duke 148 | 4. Clemson 103 | 2. NC State 56 | 7. Florida State 145 | 14. Boston College 378 |
| | 5. Florida State 123 | 3. Virginia Tech 75 | 8. NC State 154 | 15. Louisville 384 |
| | 6. Wake Forest 148 | 4. Florida State 80 | 9. Georgia Tech 256 | |
| 7. Georgia Tech 161 | 7. North Carolina 187 | 5. Duke 127 | 10. Wake Forest 274 | ~ - participation vacated per |
| 8. Maryland 161 | 8. Maryland 219 | 6. Maryland 199 | 11. Clemson 341 | NCAA Committee on Infractions |
| 9. Florida State 230 | 9 Georgia Tech 243 | 7. Boston College 199 | 12. Pitt 366 | |
| 1996 - @College Park, Md. | 2003 - @Winston-Salem, N.C. | 8. North Carolina 209 | 13. Miami 409 | |
| 1. NC State 30 | 1. NC State 27 | 9. Clemson 212 | 2014 - @Charlottesville, Va. | |
| | | 10. Georgia Tech 239 | 1. Syracuse 32 | |
| Wake Forest 40 | | Tu. Georgia recit 239 | 1. Sylucuse 32 | |
| 2. Wake Forest 40 3. North Carolina 82 | 2. Florida State 66 | 11. Wake Forest 342 | | |
| | 2. Florida State3. Virginia83 | | 2. NC State 90 | |
| 3. North Carolina 82 | 2. Florida State 66 3. Virginia 83 4. Clemson 130 | 11. Wake Forest 342 12. Miami 372 | 2. NC State3. North Carolina95 | |
| 3. North Carolina 824. Duke 114 | 2. Florida State 66 3. Virginia 83 4. Clemson 130 5. Wake Forest 139 | 11. Wake Forest 342 12. Miami 372 2009 - @Cary, N.C. | NC State North Carolina Virginia 121 | |
| North Carolina Duke Clemson 127 | 2. Florida State 66 3. Virginia 83 4. Clemson 130 5. Wake Forest 139 6. Georgia Tech 156 | 11. Wake Forest 342 12. Miami 372 2009 - @Cary, N.C. 1. NC State 56 | NC State 90 North Carolina 95 Virginia 121 Florida State 158 | |
| North Carolina Duke Clemson Virginia 82 114 127 143 | 2. Florida State 66 3. Virginia 83 4. Clemson 130 5. Wake Forest 139 6. Georgia Tech 156 7. Maryland 161 | 11. Wake Forest 342 12. Miami 372 2009 - @Cary, N.C. 1. NC State 56 2. Virginia 71 | NC State 90 North Carolina 95 Virginia 121 Florida State 158 Virginia Tech 163 | |
| North Carolina Duke Clemson Virginia Florida State 82 114 127 43 217 | 2. Florida State 66 3. Virginia 83 4. Clemson 130 5. Wake Forest 139 6. Georgia Tech 156 7. Maryland 161 8. North Carolina 183 | 11. Wake Forest 342 12. Miami 372 2009 - @Cary, N.C. 1. NC State 56 2. Virginia 71 3. Florida State 72 | NC State 90 North Carolina 95 Virginia 121 Florida State 158 Virginia Tech 163 Notre Dame 189 | |
| 3. North Carolina 82 4. Duke 114 5. Clemson 127 6. Virginia 143 7. Florida State 217 8. Georgia Tech 222 9. Maryland 231 | 2. Florida State 66 3. Virginia 83 4. Clemson 130 5. Wake Forest 139 6. Georgia Tech 156 7. Maryland 161 8. North Carolina 183 9. Duke 206 | 11. Wake Forest 342 12. Miami 372 2009 - @Cary, N.C. 1. NC State 56 2. Virginia 71 3. Florida State 72 4. Duke 74 | NC State 90 North Carolina 95 Virginia 121 Florida State 158 Virginia Tech 163 Notre Dame 189 Louisville 191 | |
| North Carolina Duke Duke Clemson Virginia Florida State Georgia Tech Maryland Tallahassee, Fla. | 2. Florida State 66 3. Virginia 83 4. Clemson 130 5. Wake Forest 139 6. Georgia Tech 156 7. Maryland 161 8. North Carolina 183 9. Duke 206 | 11. Wake Forest 342 12. Miami 372 2009 - @Cary, N.C. 1. NC State 56 2. Virginia 71 3. Florida State 72 4. Duke 74 5. Virginia Tech 122 | 2. NC State 90 3. North Carolina 95 4. Virginia 121 5. Florida State 158 6. Virginia Tech 163 7. Notre Dame 189 8. Louisville 191 9. Clemson 245 | |
| North Carolina Duke Duke Clemson Virginia Florida State Georgia Tech Maryland NC State NC State | 2. Florida State 66 3. Virginia 83 4. Clemson 130 5. Wake Forest 139 6. Georgia Tech 156 7. Maryland 161 8. North Carolina 183 9. Duke 206 | 11. Wake Forest 342 12. Miami 372 2009 - @Cary, N.C. 1. NC State 56 2. Virginia 71 3. Florida State 72 4. Duke 74 5. Virginia Tech 122 6. North Carolina 138 | 2. NC State 90 3. North Carolina 95 4. Virginia 121 5. Florida State 158 6. Virginia Tech 163 7. Notre Dame 189 8. Louisville 191 9. Clemson 245 10. Georgia Tech 277 | |
| North Carolina Duke Duke Clemson Virginia Florida State Georgia Tech Maryland NC State NC State Wake Forest | 2. Florida State 66 3. Virginia 83 4. Clemson 130 5. Wake Forest 139 6. Georgia Tech 156 7. Maryland 161 8. North Carolina 183 9. Duke 206 2004 - @College Park, Md. | 11. Wake Forest 342 12. Miami 372 2009 - @Cary, N.C. 1. NC State 56 2. Virginia 71 3. Florida State 72 4. Duke 74 5. Virginia Tech 122 6. North Carolina 138 7. Maryland 219 | 2. NC State 90 3. North Carolina 95 4. Virginia 121 5. Florida State 158 6. Virginia Tech 163 7. Notre Dame 189 8. Louisville 191 9. Clemson 245 10. Georgia Tech 277 11. Wake Forest 291 | |
| North Carolina 82 Duke 114 Clemson 127 Virginia 143 Florida State 217 Georgia Tech 222 Maryland 231 1997 - @Tallahassee, Fla. NC State 24 Wake Forest 73 Clemson 75 | Florida State 66 Virginia 83 Clemson 130 Wake Forest 139 Georgia Tech 156 Maryland 161 North Carolina 183 Duke 206 2004 - @College Park, Md. NC State 47 Florida State 48 | 11. Wake Forest 342 12. Miami 372 2009 - @Cary, N.C. 1. NC State 56 2. Virginia 71 3. Florida State 72 4. Duke 74 5. Virginia Tech 122 6. North Carolina 138 7. Maryland 219 8. Georgia Tech 239 | 2. NC State 90 3. North Carolina 95 4. Virginia 121 5. Florida State 158 6. Virginia Tech 163 7. Notre Dame 189 8. Louisville 191 9. Clemson 245 10. Georgia Tech 277 11. Wake Forest 291 12. Duke 296 | |
| North Carolina 82 Duke 114 Clemson 127 Virginia 143 Florida State 217 Georgia Tech 222 Maryland 231 1997 - @Tallahassee, Fla. NC State 24 Wake Forest 73 Clemson 75 North Carolina 86 | 2. Florida State 66 3. Virginia 83 4. Clemson 130 5. Wake Forest 139 6. Georgia Tech 156 7. Maryland 161 8. North Carolina 183 9. Duke 206 2004 - @College Park, Md. 1. NC State 47 2. Florida State 48 | 11. Wake Forest 342 12. Miami 372 2009 - @Cary, N.C. 1. NC State 56 2. Virginia 71 3. Florida State 72 4. Duke 74 5. Virginia Tech 122 6. North Carolina 138 7. Maryland 219 8. Georgia Tech 239 9. Wake Forest 281 | 2. NC State 90 3. North Carolina 95 4. Virginia 121 5. Florida State 158 6. Virginia Tech 163 7. Notre Dame 189 8. Louisville 191 9. Clemson 245 10. Georgia Tech 277 11. Wake Forest 291 12. Duke 296 13. Pitt 353 | |
| 3. North Carolina 82 4. Duke 114 5. Clemson 127 6. Virginia 143 7. Florida State 217 8. Georgia Tech 222 9. Maryland 231 1997 - @Tallahassee, Fla. 1. NC State 24 2. Wake Forest 73 3. Clemson 75 4. North Carolina 86 5. Duke 117 | 2. Florida State 66 3. Virginia 83 4. Clemson 130 5. Wake Forest 139 6. Georgia Tech 156 7. Maryland 161 8. North Carolina 183 9. Duke 206 2004 - @College Park, Md. 1. NC State 47 2. Florida State 48 3. Virginia 85 | 11. Wake Forest 342 12. Miami 372 2009 - @Cary, N.C. 1. NC State 56 2. Virginia 71 3. Florida State 72 4. Duke 74 5. Virginia Tech 122 6. North Carolina 138 7. Maryland 219 8. Georgia Tech 239 9. Wake Forest 281 10. Boston College 287 | 2. NC State 90 3. North Carolina 95 4. Virginia 121 5. Florida State 158 6. Virginia Tech 163 7. Notre Dame 189 8. Louisville 191 9. Clemson 245 10. Georgia Tech 277 11. Wake Forest 291 12. Duke 296 13. Pitt 353 14. Boston College 435 | |
| North Carolina 82 Duke 114 Clemson 127 Virginia 143 Florida State 217 Georgia Tech 222 Maryland 231 1997 - @Tallahassee, Fla. NC State 24 Wake Forest 73 Clemson 75 North Carolina 86 | 2. Florida State 66 3. Virginia 83 4. Clemson 130 5. Wake Forest 139 6. Georgia Tech 156 7. Maryland 161 8. North Carolina 183 9. Duke 206 2004 - @College Park, Md. 1. NC State 47 2. Florida State 48 3. Virginia 85 4. Clemson 87 | 11. Wake Forest 342 12. Miami 372 2009 - @Cary, N.C. 1. NC State 56 2. Virginia 71 3. Florida State 72 4. Duke 74 5. Virginia Tech 122 6. North Carolina 138 7. Maryland 219 8. Georgia Tech 239 9. Wake Forest 281 | 2. NC State 90 3. North Carolina 95 4. Virginia 121 5. Florida State 158 6. Virginia Tech 163 7. Notre Dame 189 8. Louisville 191 9. Clemson 245 10. Georgia Tech 277 11. Wake Forest 291 12. Duke 296 13. Pitt 353 | |

8. Maryland

220

7. Maryland

Men's ACC History & Honors

AII-ACC

Joep Tigchelaar 2002 Joep Tigchelaar 2003 Joep Tigchelaar Ian Hornabrook 2004 Andrew Lemoncello* Ian Hornabrook

> Tom Lancashire Eddie Rodriguez

2005 Andrew Lemoncello*

Tom Lancashire Sean Burris Phil Nicholls

2006 Tom Lancashire Andrew Lemoncello

2008 Steeve Gabart Matt Leeder 2009 Matt Leeder

Ciaran O'Lionaird **Daniel Roberts**

2010 David Forrester Matt Leeder

Ciaran O'Lionaird Wes Rickman Jakub Zivec

2011 Michael Fout David Forrester

Breandan O Neill Seth Proctor

2012 Breandan O Neill David Forrester Jakub Zivec

2013 Matt Mizereck

2014

Bryant Blahnik Josh Gracia

Tyler Udland Jack Goodwin

> Zak Seddon Harry Mulenga

2015 Stanley Linton

2016 Harry Mulenga David Barney 2017

ACC Coach of the Year

Bob Braman 2003 2010 Bob Braman

ACC Freshman of the Year

Joep Tigchelaar 2001 2009 Wes Rickman Jakub Zivec 2010 2011 AJ del Valle



Tigchelaar



Rickman









2010 ACC Champions











Andrew Lemoncello (above) won back-to-back ACC Championship individual titles, including the 2005 crown at FSU's home Miccosukee Greenway course. He is the program's only ACC champion in cross country, but one of five Noles to earn All-ACC honors three times. From top to bottom, the other four are: Joep Tigchelaar, Tom Lancashire, Matthew Leeder and David Forrester.

^{* -} ACC Individual Champion

Women's ACC History & Honors

| 1991 - @Chapel Hill, | N.C. 19 | 998 - @Charlottes | sville. Va. | 50 | 04 - @College | Park. Md. | 20 | 109 - @Cary, N | LC. | 201 | .4 - @Charlotte | esville. Va. |
|--|---------------|-------------------|-------------|-----|-----------------------|---------------|-----|----------------|-------------|-------|--------------------------|--------------|
| 1. NC State 25 | | NC State | 32 | | Duke | 29 | l . | Florida State | 37 | | lorth Carolina | 57 |
| 2. Clemson 59 | | North Carolina | 65 | 1 | North Carolina | 56 | 2. | Duke | 71 | | Florida State | 99 |
| 3. Virginia 70 | | Wake Forest | 75 | | NC State | 71 | 3. | Virginia | 84 | | /irginia | 109 |
| 4. North Carolina 90 | | Clemson | 99 | | Wake Forest | 94 | 4. | NC State | 109 | | NC State | 119 |
| | | | | | | 163 | | | | | | |
| 5. Florida State 154 | | Virginia | 114 | | Virginia | | 5. | North Carolina | 137 | | Notre Dame | 132 |
| 6. Duke 179 | | Duke | 155 | | Florida State | 168 | 6. | Boston College | 144 | | /irginia Tech | 161 |
| 7. Wake Forest 18 | | Georgia Tech | 161 | | Virginia Tech | 197 | 7. | Maryland | 192 | | Boston College | 162 |
| 8. Maryland 205 | | Florida State | 220 | 1 | Maryland | 205 | 8. | Wake Forest | 204 | | Syracuse | 162 |
| 9. Georgia Tech 23° | 1 9. | Maryland | 223 | 9. | Clemson | 270 | 9. | Clemson | 221 | 9. V | Wake Forest | 233 |
| 1992 - @Raleigh, N.0 | r. 19 | 999 - @Chapel H | III. N.C. | 10. | Georgia Tech | 272 | | Virginia Tech | 284 | 10. E | Duke | 276 |
| 1. NC State 38 | | North Carolina | 44 | 11. | Miami | 305 | 11. | Georgia Tech | 312 | 11. (| Georgia Tech | 289 |
| | - - | NC State | 56 | 20 | 05 - @Tallaha | esee Fla | 12. | Miami | 380 | 12. L | ouisville | 290 |
| Wake Forest Winsinia | · | | 77 | 1 | Duke | 20 | 20 | 10 - @Chestnut | | 13. (| Clemson | 369 |
| 3. Virginia 5 | | Virginia | 96 | | | 91 | | _ | | 14. F | Pitt | 388 |
| 4. North Carolina 57 | _ | Wake Forest | | | NC State | | 1. | Florida State | 52 | 15. N | /liami | 505 |
| 5. Florida State 164 | | Duke | 104 | | Wake Forest | 104 | | Virginia | 75 | | | |
| 6. Clemson 165 | | Clemson | 163 | 1 | Boston College | 106 | 3. | Duke | 99 | | .5 - @Tallahas: | |
| 7. Georgia Tech 176 | | Georgia Tech | 167 | | North Carolina | 128 | 4. | Boston College | 100 | | 'irginia | 71 |
| 8. Duke 200 | | Florida State | 214 | 1 | Virginia | 177 | 5. | North Carolina | 123 | | NC State | 75 |
| 9. Maryland 245 | 5 9. | Maryland | 259 | 7. | Florida State | 196 | 6. | NC State | 137 | | Notre Dame | 96 |
| 1993 - @Clemson, 9 | s c 20 | 000 - @Raleigh, | N.C. | 8. | Maryland | 214 | 7. | Wake Forest | 206 | 4. 5 | Syracuse | 141 |
| | 1 | NC State | 43 | 9. | Virginia Tech | 235 | 8. | Virginia Tech | 207 | 5. N | North Carolina | 150 |
| 1. NC State 46 | ٠ ^ | | 52 | 10. | Georgia Tech | 281 | 9. | Clemson | 208 | 6. E | Boston College | 159 |
| 2. Virginia 64 | T | | 92 | 1 | Miami | 323 | 10. | Maryland | 311 | 7. F | Florida State | 172 |
| 3. Clemson 72 | | Wake Forest | | 12 | Clemson | 327 | | Georgia Tech | 315 | 8. \ | /irginia Tech | 213 |
| 4. North Carolina 73 | | Duke | 106 | | | | | Miami | 353 | 9. F | Pitt | 241 |
| Wake Forest 118 | | Virginia | 107 | | 06 - @Charlot | | | | | 10. (| Clemson | 244 |
| Georgia Tech 178 | | Florida State | 128 | | NC State | 59 | l . | 11 - @Clemso | | 11. [| | 275 |
| 7. Florida State 195 | 5 7. | Georgia Tech | 143 | 2. | Duke | 88 | | Florida State | 20 | | Vake Forest | 290 |
| 8. Duke 199 | | Clemson | 253 | | Virginia | 104 | 2. | Boston College | 79 | | ouisville | 312 |
| 9. Maryland 224 | 4 9. | Maryland | 263 | 4. | Florida State | 118 | 3. | Virginia | 113 | | | 407 |
| | . 20 | 001 - @Clemsor | 1. S.C. | 5. | Virginia Tech | 123 | 4. | NC State | 113 | | Georgia Tech | |
| 1994 - @Atlanta, Ga | i. 1 | NC State | 39 | 6. | North Carolina | 138 | 5. | North Carolina | 118 | | /liami | 450 |
| 1. North Carolina 40 | 0 2 | North Carolina | 55 | 7. | Boston College | 150 | 6. | Clemson | 159 | 201 | . 6 - @C ary, N.1 | C. |
| Wake Forest 48 | 8 3. | | 80 | | Wake Forest | 166 | 7. | Duke | 161 | 1. N | IC State | 53 |
| Georgia Tech 68 | ŏ I | Virginia | | 1 | Georgia Tech | 194 | 8. | Virginia Tech | 180 | 2. N | Notre Dame | 74 |
| 4. Virginia 87 | 7 4. | Georgia Tech | 107 | 1 | Maryland | 217 | 9. | Maryland | 258 | 3. \ | /irginia Tech | 153 |
| 5. Clemson 97 | 7 5. | Duke | 136 | 1 | Clemson | 343 | | Wake Forest | 264 | | ouisville | 157 |
| 6. Duke 17 | 1 6. | Wake Forest | 149 | | | | | | | | Syracuse | 184 |
| 7. Maryland 194 | 4 7. | Florida State | 156 | | Miami | 384 | | Georgia Tech | 328 | | Clemson | 207 |
| 8. Florida State 23! | l Q | Maryland | 263 | 50 | 07 - @Charlott | tesville, Va. | | Miami | 369 | | Pitt | 207 |
| | 9. | Clemson | 273 | 1. | Florida State ~ | 64 | 50 | 112 - @Blacksl | burg, Va. | | Wake Forest | 207 |
| 1995 - @Winston-Salen | n, N.C. ລເ | 002 - @Atlanta, | Ga | 2. | NC State | 102 | 1. | Florida State | 35 | | | |
| 1. NC State 40 | () | NC State | 61 | 3. | Boston College | 106 | 2. | Duke | 67 | | Florida State | 213 |
| Wake Forest 70 | () | Wake Forest | 61 | | North Carolina | 118 | 3. | Boston College | 82 | | /irginia | 220 |
| North Carolina 108 | X I | | | 1 | Virginia Tech | 121 | 4. | NC State | 86 | 11. [| | 245 |
| 4. Virginia 116 | 6 . | Virginia | 78 | | Duke | 123 | | North Carolina | 152 | | Boston College | 247 |
| 5. Georgia Tech 128 | ρ 4. | Duke | 81 | | Wake Forest | 127 | l . | Virginia | 170 | 13. N | North Carolina | 299 |
| 6. Clemson 135 | ר ו | North Carolina | 88 | | | | 7. | Clemson | 191 | 14. (| Georgia Tech | 347 |
| 7. Duke 153 | | Florida State | 134 | | Virginia | 160 | 8. | Wake Forest | 222 | 15. N | ∕liami | 446 |
| 8. Maryland 212 | / | Maryland | 203 | 1 | Maryland | 236 | l . | | | 201 | .7 - @Louisvill | e Kv |
| 9. Florida State 220 | 1 X | Georgia Tech | 214 | | Clemson | 257 | | J | 258 | | IC State | 43 |
| | 9. | Clemson | 284 | | Georgia Tech | 277 | | Virginia Tech | 260 | | ouisville | 109 |
| 1996 - @College Park | i, Md. ∣ 21 | 003 - @Winston-Sa | alem. N.C. | 12. | Miami | 390 | | Maryland | 296 | | | 129 |
| 1. NC State 38 | X | North Carolina | 40 | 50 | 08 - @Chape | I Hill. N.C. | 12. | Miami | 350 | | /irginia Tech | |
| North Carolina 49 | 9 2 | NC State | 44 | | Florida State | 27 | 20 | 13 - @Kerners | ville, N.C. | | Syracuse | 134 |
| 3. Virginia 98 | X I | | 62 | | Boston College | 106 | l . | Florida State | 52 | | Vake Forest | 166 |
| 4. Clemson 10° | 1 3. | Wake Forest | | | Wake Forest | 112 | | | 65 | | Notre Dame | 175 |
| 5. Wake Forest 103 | 3 4. | Duke | 120 | 1 | Duke | 124 | 3. | Syracuse | 108 | | Duke | 180 |
| 6. Georgia Tech 133 | 3 5. | Florida State | 135 | | | | 4. | Notre Dame | 124 | 8. \ | /irginia | 182 |
| 7. Duke 199 | 0. | Virginia | 142 | 1 | Virginia | 124 | | | 130 | 9. F | Florida State | 210 |
| 8. Maryland 218 | | Maryland | 209 | | North Carolina | 137 | 5. | Duke | | 10. F | Pitt | 210 |
| 9. Florida State 247 | I X | Georgia Tech | 229 | | Virginia Tech | 150 | 6. | Boston College | 151 | 11. N | North Carolina | 244 |
| | 9. | Clemson | 282 | 1 | Clemson | 170 | 7. | NC State | 183 | 12. (| Georgia Tech | 258 |
| 1997 - @Tallahassee | | | | 1 | Maryland | 236 | 8. | Virginia Tech | 188 | | Boston College | 348 |
| 1. NC State 28 | 8 | | | 1 | NC State | 262 | 9. | North Carolina | 204 | | Clemson | 378 |
| Wake Forest | 8 | | | 11. | Georgia Tech | 289 | 10. | Wake Forest | 246 | | Miami | 461 |
| North Carolina | | | | 1 | Miami | 392 | 11. | Clemson | 336 | 10.1 | viidilii | TUI |
| 4. Virginia 110 | | | | | | | 12 | Georgia Tech | 389 | | | |
| 5. Duke 11 | | | | | | | | Pitt | 399 | | le vacated per NC | CAA Com- |
| 6. Clemson 157 | | | | | | | | Maryland | 404 | mitte | e on Infractions | |
| | | | | | | | l . | Miami | 404 | | | |
| 7. Georgia Tech 16 | | | | | | | 10. | IVIIAIIII | 447 | | | |
| 8. Maryland 22 | | | | | | | | | | | | |
| 9. Florida State 247 | 1 | | | | | | | | | | | |

Women's ACC History & Honors

AII-ACC

1995 Kirsten Birmelin 2000 Amy Pleckaitis 2001 Vicky Gill 2002 Vicky Gill 2003 Vicky Gill

2006 Susan Kuijken2007 Susan Kuijken*

Barbara Parker
2008 Susan Kuijken*
Pilar McShine
Linzi Snow
Lesley Van Miert
Lydia Willemse

2009 Susan Kuijken*
Pasca Cheruiyot
Jennifer Dunn
Pilar McShine
Jessica Parry

2010 Pasca Cheruiyot Pilar McShine

Astrid Leutert

2011 Amanda Winslow
Hannah Brooks
Jessica Parry
Violah Lagat
Colleen Quigley
Kayleigh Tyerman

2012 Violah Lagat*
Colleen Quigley
Kayleigh Tyerman
Amanda Winslow
Georgia Peel

2013 Colleen Quigley*
Hannah Walker
Linden Hall
Pippa Woolven
Carly Thomas

2014 *Colleen Quigley**Linden Hall
Pippa Woolven


2015 Carmela Cardama Baez2016 Carmela Cardama Baez

2017 Militsa Mircheva


* - ACC Individual Champion



2008 ACC Champions




2009 ACC Champions



2010 ACC Champions



2011 ACC Champions



2012 ACC Champions



2013 ACC Champions

ACC Awards

From left to right: Violah Lagat won the first ACC Women's Performer of the Year honor in 2012, and Colleen Quigley - the 2011 ACC Freshman of the Year - won Performer of the Year honors in 2013. Karen Harvey guided the Noles from 2007-2014 and won seven consecutive ACC Women's Coach of the Year honors (2007-13).







Metro Conference History & Honors

Men's All-Metro

| HO | nors |
|--------------|----------------------------|
| 1976 | Donnie Cook |
| | Ron Montgomery |
| 1977 | Donnie Cook |
| 1978 | Herb Wills* |
| | Tom Herron |
| | John Hodge |
| | Doug Overfelt |
| 1979 | Doug Overfelt |
| | Marc Trigg |
| | John Hodge |
| | Herb Wills |
| | Tom Herron |
| 1980 | Larry Greene* |
| | Herb Wills |
| | Brett Hoffman |
| 1981 | Herb Wills* |
| | Larry Greene |
| | Marc Trigg |
| | Doug Overfelt |
| | Ron Treadway |
| | Phillip Rolle |
| 1000 | Scott Taylor |
| 1982 | Phillip Rolle* |
| | Ron Treadway |
| | Paul Waldron |
| | Richard Lewis |
| 1002 | Robert Shackleford |
| 1983 | Gregg Doss Paul Waldron |
| 1004 | |
| 1984 1985 | Greg Doss Matt Farnen |
| 1986 | David Hosely |
| 1987 | David Greene |
| 1988 | David Keen |
| 1989 | David Keen |
| 1707 | Allen Williams |
| | Jason Frank |
| 1990 | Jason Frank |
| | Matthew Dobson |

Men's Metro Championship Results

| - | | | ш |
|----------------|---|--------------------------|---|
| 19 | 976 - @St. Lou | is, Mo. | |
| 1. | Memphis State | 43 | |
| 2. | Georgia Tech | 65 | |
| 3. | Cincinnati | 73 | |
| | Florida State | 78 | |
| 5. 6 | Georgia Tech Louisville | 79 173 | |
| | | | |
| | 977 - @Cincinr | | |
| 1. 2. | Saint Louis Cincinnati | 38 59 | |
| 2. | Mamnhic Stata | 71 | |
| 4. | Memphis State Florida State | 78 | |
| 5. | Georgia Tech | 99 | |
| 6. | Louisville | 142 | |
| 10 | 978 - @Tallaha | ecoo Fla | |
| 1 | Florida State | 43 | |
| 2. | Florida State Saint Louis | 55 | |
| 3. | Virginia Tech | 58 | |
| 4. | Cincinnati Memphis State | 90 | |
| 5. | Memphis State | 92 | |
| | Louisville | 157 | |
| | Tulane | 218 | |
| 19 | 379 - @Memp | his, Tenn. | |
| 1. | Florida State | 39 51 | |
| 2. | Virginia Tech | 51 54 | |
| J. <u> </u> | Memphis State Cincinnati | 98 | |
| | Saint Louis | 140 | |
| | Louisville | 152 | |
| 7. | Tulane | 196 | |
| 19 | 380 - @St. Lou | ıis, Mo. | |
| 1. | Virginia Tech | 30 | |
| 2. | Florida State | 38 | |
| 3. | Memphis State Cincinnati | 86 | |
| 4. | Cincinnati | 101 | |
| 5. 4 | Louisville Tulane | 154 185 | |
| 0. 7 | Saint Louis | NTS | |
| | | | |
| | 3 81 - @New O i Virginia Tech | 1 eans, La. 24 | |
| 2 | Florida State | 31 | |
| 3. | Cincinnati | 97 | |
| ٠. | | .11 | |

| 19 | 182 - @Blacks | sburg, Va. |
|----|--|------------|
| 1. | Florida State | 37 |
| 2. | Virginia Tech | 41 |
| 3. | Cincinnati Memphis State Louisville | 75 |
| 4. | Memphis State | 91 |
| 5. | Louisville | 124 |
| 6. | Tulane | 155 |
| 7. | Southern Miss | 170 |
| 19 | 183 - @Cincin | nati, Ohio |
| 1. | Virginia Tech | 42 |
| 2. | South Carolina | 93 |
| ۲. | Cincinnati | 97 |
| 4. | Florida State | 105 |
| 5. | Memphis State | 111 |
| 6. | Southern Miss | 135 |
| 7. | Memphis State Southern Miss Louisville | 153 |
| 8. | Tulane | 164 |
| 19 | 984 - @Tallah | assee, Fla |
| 1. | Virginia Tech | 25 |
| 2. | Florida State | 94 |
| 3. | Florida State Louisville Memphis State | 112 |
| 4. | Memphis State | 116 |
| 5. | South Carolina | 118 |
| 6. | Tulane Cincinnati | 130 |
| 7. | Cincinnati | 140 |
| 8. | Southern IVIISS | 156 |
| 19 | 985 - @Louisv | rille, Ky. |
| 1. | Virginia Tech | 38 |
| 2. | Cincinnati Memphis State | 71 |
| 3. | Memphis State | 98 |
| 4. | South Carolina | 99 |
| 5. | Louisville | 101 |
| h. | Florida State | 110 |
| | Southern Miss | 165 |
| 19 | 186 - @Memp | his, Tenn. |
| 1. | Virginia Tech | 39 |
| 2. | South Carolina | 55 |
| 3. | Cincinnati Florida State | 72 |
| 4. | Florida State | 102 |
| 5. | Louisville | 115 |
| | Memphis State | 120 |
| 7. | Southern Miss | 127 |

| | 1987 - @Columbia, S.C. | | | |
|---|------------------------|---|---------------|--|
| | 1. | Virginia Tech | 31 | |
| | 2. | Louisville | 74 | |
| | | Cincinnati | 87 | |
| | 4. | Florida State | 92 | |
| | 5 | South Carolina | 93 | |
| | | Southern Miss | 155 | |
| | | Memphis State | 170 | |
| | | | | |
| | 15 | 188 - <u>@</u> Hatti | espurg, IVIS. | |
| | 1. | Virginia Tech | 33 | |
| | 2. | South Carolina | 83 | |
| | 3. | Florida State | 85 | |
| | 4. | Cincinnati | 115 | |
| | | Southern Miss | 117 | |
| | | Louisville | 123 | |
| | 7. | Memphis | 139 | |
| | 19 | 89 - @Black | shura. Va. | |
| | | Virginia Tech | 22 | |
| | 2. | Florida State | 55 | |
| | 3 | South Carolina | 98 | |
| | 1 | South Carolina Cincinnati Memphis | 101 | |
| | ٦. 5 | Memnhis | 128 | |
| | 6. | Tulane | 133 | |
| | 7 | Louisville | 162 | |
| | 0 | Southern Miss | 226 | |
| | | | | |
| | | 3 90 - @Cinci ı | | |
| | | Virginia Tech | 24 | |
| | | Florida State | 64 | |
| | 3. | South Carolina | 79 | |
| | 4. | Louisville | 123 | |
| | 5. | Cincinnati | 139 | |
| | 6. | Cincinnati Memphis | 145 | |
| | 7. | Tulane | 182 | |
| | 8. | | 205 | |
| | | | | |
| | | | | |
| | | | | |
| ı | | | | |

1007 - @Columbia C.C



* - Metro Individual Champion







Women's Metro Chan

119

124

169

| 3. | Cincinnati | 81 |
|----|---------------|-------------|
| 4. | Louisville | 108 |
| 5. | Southern Miss | 119 |
| 6. | Memphis State | 172 |
| 19 | 186 - @Mem | phis, Tenn. |
| | Virginia Tech | 23 |
| 2. | Florida State | 39 |
| 3. | Cincinnati | 73 |
| 4. | Louisville | 85 |
| 5. | Memphis State | 105 |
| 19 | 187 - @Colun | nbia, S.C. |
| | Virginia Tech | 25 |
| | Florida State | 72 |
| 2 | Cincinnati | 75 |

1985 - @Louisville, Ky.

3. Cincinnati Memphis State

Louisville

1. Virginia Tech

2. Florida State

Tulane

| J. | Ciricinitati | 7.5 |
|----|----------------|-----------|
| 4. | Louisville | 85 |
| 5. | Memphis State | 105 |
| 19 | 187 - @Colum | ıbia, S.C |
| 1. | Virginia Tech | 25 |
| 2. | Florida State | 72 |
| 3. | Cincinnati | 75 |
| 4. | South Carolina | 84 |
| 5. | Louisville | 112 |
| 5. | Memphis State | 126 |
| 7. | Southern Miss | 178 |
| | | |
| | | |

| mĮ | pionship | Results | |
|--|---|---|--|
| 1. 2. 3. 4. 5. | South Carolina Florida State Virginia Tech Cincinnati Memphis State Louisville Southern Miss | esburg, Miss. 41 46 72 112 112 118 184 | |
| 1. 2. 3. 4. 5. 6. 7. | South Carolina Florida State Virginia Tech Louisville Cincinnati Tulane Memphis State Southern Miss | sburg, Va. 39 54 62 81 136 158 199 225 | |
| 1. 2. 3. 4. 5. 6. 7. | 990 - @Cincin South Carolina Louisville Virginia Tech Florida State Cincinnati Tulane Memphis State Southern Miss | 100 100 100 100 100 100 100 100 100 100 | |

| D - @Cincinnati, Ohio | | | |
|-----------------------|-----|--|--|
| outh Carolina | 26 | | |
| ouisville | 52 | | |
| irginia Tech | 75 | | |
| lorida State | 83 | | |
| incinnati | 145 | | |
| ulane | 184 | | |
| emphis State | 188 | | |
| outhern Miss | 226 | | |
| | | | |

Women's All-Metro

Brenda Moore* Barbara Matthews Colleen O'Reilly Sue Pockell Carrie Boyd Barbara Matthews Adrienne Politiowitz Sharon Farrall Colleen O'Reilly Carrie Boyd Michelle Farrall Carrie Boyd Michelle Farrall Colleen O'Reilly Angela Harris Carrie Boyd* Michelle Farrall Angela Harris Tracy Howze - Metro Individual Champion





Men's Region History & Honors

NCAA South Region

1. Alabama (47)...9. Florida State (253) 1. Alabama (55)... 3. Florida State (85) 2001 2002 1. Tennessee (51)... 4. Florida State (104) 2003 1. Georgia (37)... 2. Florida State (64)

1. Florida State (59)... 2. Florida (71) 2004 2005

1. Alabama (40)... 2. Florida State (47) 2006 1. Florida State (67)... 2. Alabama (88)

1. Alabama (28)... 2. Florida State (52) 2007

2008 1. Alabama (49)... 3. Florida State (66)

1. Alabama (45)... 2. Florida State (80) 2009

1. Alabama (30)... 2. Florida State (55) 2010

2011 1. Florida State (40)... 2. Florida (68)

2012 1. Florida State (27)... 2. Georgia (48)

2013 1. Georgia (72)... 3. Florida State (101) 2014

1. Mississippi (52)...2. Florida State (94) 2015 1. Florida State (58)...2. Mississippi (62)

2016 1. Mississippi (46)...3. Florida State (127)

1. Middle Tennessee (71)...4. Florida State (128)



All-South Region

2017

2000 Dave Guerra 2001 Kim Beradahl 2011 Dave Guera Joep Tigchelaar 2002 Nathan Adams Joep Tigchelaar Maarten van de Heuvel 2012 2003 Luke Beevor Kevin Cook Ian Hornabrook Eddie Rodriguez Joep Tigchelaar 2004 Andrew Lemoncello* Ian Hornabrook 2013 Tom Lancashire Eddie Rodriguez 2005 Andrew Lemoncello* Sean Burris 2014 Kevin Cook Tom Lancashire Phil Nicholls 2015 2006 Mark Buckingham Zak Seddon Luke Gunn Jack Goodwin Tom Lancashire Stanley Linton Andrew Lemoncello Grant Nykaza 2007 Mark Buckingham 2016 Harry Mulenga Luke Gunn Steeve Gabart 2017 Michael Hall **David Barney** Matt Leeder Stanley Linton **Daniel Roberts** 2008 Steeve Gabart Jason Lakritz Matt Leeder **Daniel Roberts**

Nick Sunseri

Matt Leeder Ciaran O'Lionaird Wes Rickman **Daniel Roberts**

2009

2010 Ciaran O'Lionaird* Michael Fout Matt Leeder Seth Proctor Wes Rickman Alex Smyth David Forrester* Michael Fout Breandan O Neill Seth Proctor Jakub Zivec Jakub Zivec* Breandan O Neill Wes Rickman Seth Proctor David Forrester Zak Seddon Paul Lagno Bryant Blahnik Josh Gracia Zak Seddon Kevin Johnson Tyler Udland Jack Goodwin Zak Seddon Harry Mulenga

* - NCAA South Region champion





Photos from top to bottom: Breandan O Neill (left) and Jakub Zivec (right) finished side-by-side at the 2012 NCAA South Region Championships, the first contested at FSU's Apalachee Regional Park course. Zivec was credited with the victory. In the middle photo, from left to right, Mike Fout, Breandan O Neill and David Forrester led the Noles to the 2011 South Region team title with Forrester and Fout finishing 1-2 and O Neill placing fourth in Tuscaloosa, Ala. Ciaran O'Lionaird won the 2010 NCAA South Region title in Hoover, Ala. and a week later led the Seminoles to the best NCAA Championships finish in program history as FSU was second in Terre Haute, Ind.

Women's Region History & Honors

NCAA South Region

1. South Florida (71)...5. Florida State (134) 2000 2001 1. Georgia Tech (54)... 3. Florida State (113) 2002 1. Tennessee (72)... 2. Florida State (74)

2003 1. Tennessee (71)... 2. Florida State (93)

2004 1. Tennessee (78)... 4. Florida State (176) 1. Tennessee (76)... 3. Florida State (118) 2005

1. Georgia (35)... 4. Florida State (84) 2006

1. Florida State (40)... 2. Georgia (75)* 2007 1. Florida State (41)... 2. Florida (64) 2008

2009 1. Florida (33)... 2. Florida State (54)

2010 1. Florida State (24)... 2. Florida (67)

1. Florida State (34)... 2. Vanderbilt (54) 2011 2012 1. Florida State (27)... 2. Vanderbilt (54)

1. Florida State (35)... 2. Vanderbilt (116) 2013

1. Vanderbilt (52)...2. Florida State (53) 2014

2015 1. Vanderbilt (65)...4. Florida State (139)

2016 1. Mississippi State (66)...7. Florida State (208)

1. Mississippi (59)...4. Florida State (129)

All-South

2017

Region 2011 2000 Brooke Bastien Katie Jeffrey 2001 Vicky Gill Natalie Hughes Katie Jeffrey 2002 Vicky Gill* Natalie Hughes 2012 Misty Harper Allison Lind 2003 Vicky Gill Natalie Hughes Anne Clinton Helen Hofstede 2013 2004 Laura Bowerman Natalie Hughes 2005 Laura Bowerman Abi Wilshire Susan Kuijken* 2006 2014 Jessica Crate Amy Huss Abi Wilshire 2007 Susan Kuijken* Hannah England 2015 Kirsten Hagen Audrey Hand Pilar McShine 2016 Barbara Parker 2017 Lydia Willemse 2008 Kacey Gibson Susan Kuijken Pilar McShine

Linzi Snow

2009

2010

Lydia Willemse

Pasca Cheruivot

Pasca Cheruiyot Pilar McShine Jessica Parry Jennifer Dunn

Jennifer Dunn Pilar McShine Jessica Parry Amanda Winslow

Christina Woytalewicz

* - South Region champion


Hannah Brooks Amanda Winslow Astrid Leutert Amanda Winslow* Hannah Brooks Violah Lagat Collen Quigley Kayleigh Tyerman Aubree Worden Jessica Parry Violah Lagat* Colleen Quigley Amanda Winslow Kayleigh Tyerman Georgia Peel Jessica Parry Jennifer Dunn Colleen Quigley* Hannah Walker Linden Hall Pippa Woolven Carly Thomas Colleen Quigley* Pippa Woolven Linden Hall Bridget Blake Chelsi Woodruff Carmela Cardama Baez Bridget Blake Christine Griggs Carmela Cardama Baez

Jodie Judd

Emily Edwards









Top left, Violah Lagat, Colleen Quigley and Amanda Winslow, seen here running on FSU Apalachee Regional Park course at the 2012 South Region Championship, combined for four South Region individual titles and 10 All-Region honors over the course of their careers. Their region wins came during a stretch of four consecutive team titles for the Noles (2010-2013). Top right, Vicky Gill delivered the Florida State women their first NCAA South Region individual title in 2002 and went on to earn two All-American honors. Gill was inducted in the ESU Athletic. Hall of Fame in 2015. Above, the 2013 team celebrates the Noles' last team title, which was won in Tuscaloosa, Ala. At left, Susan Kuijken - the most decorated cross country runner in program history - won back-to-back South Region titles (2006-07) and was a three-time All-Region selection

NCAA Championships History



2010 NCAA Championships Men's & Women's Runner-Ups

Men's NCAA Championships

1981 1. UTEP (17)... 8. Florida State (257)

2003 1. Stanford (24)... 29. Florida State (733)

2004 1. Colorado (90)... 17. Florida State (438)

2005 1. Wisconsin (37)... 18. Florida State (471)

2006 1. Colorado (94)... 30. Florida State (602)

2007 1. Oregon (85)... 20. Florida State (454)

2008 1. Oregon (93)... 26. Florida State (576)

2009 1. Oklahoma St. (127)... 30. Florida State (612)

2010 1. Oklahoma St. (73)... 2. Florida State (193)

2011 1. Wisconsin (97)... 12. Florida State (348)

2012 1. Oklahoma St. (72)... 5. Florida State (238)

2014 1. Colorado (65)...31. Florida State (822)

2015 1. Syracuse (82)...29. Florida State (598)

Individual Qualifiers

1968 Ken Misner (55th)

1969 Ken Misner (13th); Del Ramers (142nd)

1970 Ken Misner (42nd); Del Ramers (192nd)

1971 Del Ramers (128th); Robert Brooks (256th)

1980 Larry Greene (151st)

2001 Joep Tigchelaar (71st); Kim Bergdahl (208th)

2002 Joep Tigchelaar (107th)

2013 Bryant Blahnik (220th)

2016 Harry Mulenga (82nd)

2017 Michael Hall (132nd)

Women's NCAA Championships

2002 1. BYU (85)...28. Florida State (657)

2003 1. Stanford (120)...18. Florida State (455)

2006 1. Stanford (195)...21. Florida State (436)

2007 1. Stanford (145)...3. Florida State (236)*

2008 1. Washington (79)...3. Florida State (163)

2009 1. Villanova (86)...2. Florida State (133)

2010 1. Villanova (120)...2. Florida State (154)

2011 1. Georgetown (162)...4. Florida State (189)

2012 1. Oregon (114)...4. Florida State (202)

2013 1. Providence (141)...8. Florida State (278)

2014 1. Michigan State (83)...12. Florida State (393)

Individual Qualifiers

2001 Vicky Gill (122nd)

2005 Laura Bowerman (127th)

2016 Carmela Cardama Baez (73rd)

AIAW Championships

The Association for Intercollegiate Athleteics for Women (AIAW) was founded in 1971 and governed women's athletics through the 1981-82 academic year:

1977 1. Iowa State... 15. Florida State

1978 1. Iowa State... 15. Florida State


1979 1. NC State... 22. Florida State^

1980 1. NC State... 21. Florida State

1981 1. Iowa State... 11. Florida State

^ - meet hosted by FSU at the Seminole Golf Course

Men's All-Time All-Americans



Ken Misner 1969



Herb Wills 1981



Andrew Lemoncello 2005

Ken Misner

Year Athlete

1969



Ciaran O'Lionaird 2010

FSU All-American Performances

Place/Time

13th/29:57.9

28th/29:52.7



Mike Fout 2010, 2011



David Forrester 2011



Jakub Zivec 2012



16th/29:44.9 1981 Herb Wills 2005 Andrew Lemoncello 21st/30:07.5 2010 Ciaran O'Lionaird 18th/30:14.0 28th/30:20.9 Michael Fout 2011 **David Forrester** 16th/29:40.6 Michael Fout 32nd/29:59.2 2012 Jakub Zivec 21st/29:47.7

Breandan O Neill

Location Van Cortland Park, Bronx, N.Y. Echo Hills Golf Course, Wichita, Kan. LaVern Gibson Course, Terre Haute, Ind. E.P "Tom" Sawyer Park, Louisville, Ky. E.P. "Tom" Sawyer Park, Louisville, Ky.



Breandan O Neill 2012





Above, Mike Fout pushes his way to finish line at the 2010 NCAA Championships, where the Seminoles posted a program-best runner-up finish. A one-time Foot Locker national champion, Fout finished 28th that season to earn All-American honors. A year later he placed 32nd for the Noles, becoming the first two-time All-American in program history. At the left, then FSU coach John Brogle coaxes a congratulatory smile from Herb Wills, who became the second cross country All-American for the Seminoles in 1981 with 16th-place finish. A member of the first FSU team to advance to the championships, Wills and his teammates placed eighth, which is the third-best finish all-time for the Noles.

Women's All-Time All-Americans



Darien Andreu 1981



Vicky Gill 2002, 2003



Natalie Hughes 2003



Susan Kuijken 2006-2009



Barbara Parker 2007



Pilar McShine 2008, 2010



Lesley Van Meirt 2008



Pasca Cheruiyot 2009, 2010

- AIAW All-American



Amanda Winslow 2009, 2011, 2012



Jessica Parry 2010



Hannah Brooks 2011



Violah Lagat 2012

FSU All-American Performances

| | | Biioaii i |
|------|------------------|----------------|
| Year | Athlete | Place/Time |
| 1981 | Darien Andreu | 20th / 18:28 |
| 2002 | Vicky Gill | 15th / 20:07.4 |
| 2003 | Vicky Gill | 11th / 20:08.5 |
| 2003 | Natalie Hughes | 43rd / 20:50.1 |
| 2006 | Susan Kuijken | 27th / 21:17.1 |
| 2007 | Susan Kuijken | 3rd / 19:57.2 |
| 2007 | Barbara Parker | 7th / 20:17.0 |
| 2008 | Susan Kuijken | 2nd / 19:34.9 |
| 2008 | Pilar McShine | 29th / 20:34.5 |
| 2008 | Lesley Van Meirt | 38th / 20:41.7 |
| 2009 | Susan Kuijken | 3rd / 19:57.7 |
| 2009 | Pasca Cheruiyot | 16th / 20:22.2 |
| 2009 | Amanda Winslow | 39th / 20:43.7 |
| 2010 | Pilar McShine | 29th / 20:24.4 |
| 2010 | Pasca Cheruiyot | 17th / 20:30.7 |
| 2010 | Jessica Parry | 22nd / 20:38.3 |
| 2011 | Hannah Brooks | 28th / 20:18.1 |
| 2011 | Amanda Winslow | 34th / 20:24.3 |
| 2012 | Violah Lagat | 11th / 19:52.7 |
| 2012 | Colleen Quigley | 12th / 19:53.2 |
| 2012 | Amanda Winslow | 17th / 20:02.4 |
| 2013 | Colleen Quigley | 6th / 20:11.3 |
| 2014 | Colleen Quigley | 23rd / 20:29.9 |

Location Highland Golf Course, Pocatello, Idaho# LaVern Gibson Course, Terre Haute, Ind. Irv Warren Golf Course, Waterloo, Iowa Irv Warren Golf Course, Waterloo, Iowa LaVern Gibson Course, Terre Haute, Ind. E.P. "Tom" Sawyer Park, Louisville, Ky. E.P. "Tom" Sawyer Park, Louisville, Ky. E.P. "Tom" Sawyer Park, Louisville, Ky. LaVern Gibson Course, Terre Haute, Ind. LaVern Gibson Course, Terre Haute, Ind.



Colleen Quigley 2012, 2013, 2014

Academic Honors

CoSIDA Academic All-Americans

| 2004-05 | Tom Lancashire (2nd team) |
|---------|------------------------------|
| 2005-06 | Tom Lancashire (1st team) |
| 2006-07 | Tom Lancashire (2nd team) |
| 2008-09 | Susan Kuijken (1st team) |
| 2010-11 | Ciaran O'Lionaird (3rd team) |
| 2011-12 | Hannah Brooks (1st team) |
| 2012-13 | Amanda Winslow (3rd team) |
| 2013-14 | Colleen Quigley (2nd team) |
| 2014-15 | Colleen Quigley (2nd team) |



Tom Lancashire is FSU cross country's lone three-time CoSIDA Academic All-American.

CoSIDA Academic All-District

| | All-Distric |
|---------|-------------------|
| 2004-05 | Tom Lancashire |
| 2005-06 | Tom Lancashire |
| 2006-07 | Tom Lancashire |
| | Andrew Lemoncello |
| 2007-08 | Lydia Willemse |
| 2008-09 | Susan Kuijken |
| 2010-11 | Ciaran O'Lionaird |
| | Jessica Parry |
| | Amanda Winslow |
| 2011-12 | Michael Fout |
| | Hannah Brooks |
| | Amanda Winslow |
| 2012-13 | Michael Fout |
| | Amanda Winslow |
| | Colleen Quigley |
| 2013-14 | Jakub Zivec |
| | Colleen Quigley |
| | Linden Hall |
| | Hannah Walker |
| 2014-15 | Colleen Quigley |
| | Linden Hall |
| 2015-16 | Chelsea Jarvis |
| 2016-17 | Shagunia Dorsett |



2013 ACC Scholar-Athlete of the Year: Collen Quigley

ACC Cross Country Scholar-Athletes Of The Year

2009

2011

2012

| WOMEN | | | |
|-------|-----------------|--|--|
| 2009 | Susan Kuijken | | |
| 2010 | Jennifer Dunn | | |
| 2011 | Hannah Brooks | | |
| 2013 | Colleen Quigley | | |

Kuijken



Dunn



MEN

Matt Leeder

Michael Fout

Jakub Zivec





USTFCCCA All-Academic Teams

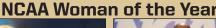
| | | WOMEN | | MEN |
|---|--|--|-----|--|
| | 1996 1999 2000 2002 2006 2007 2010 2011 2012 2013 2014 2015 2016 2017 | Florida State (3.29) Florida State (3.25) Florida State (3.27) Florida State (3.13) Florida State (3.13) Florida State (1.29) Florida State (1.28) | | Florida State (3.09) Florida State (3.11) Florida State (3.13) Florida State (3.21) Florida State (3.21) Florida State (3.00) Florida State (3.00) Florida State (3.17) team grade-point tees in parentheses. |
| | | | | |
| l | oma | an of the Ye | ar | |
| | 74 | | AVA | |

ΔII-ΔCC Academic

| All-ACC Academic | | | | | | |
|------------------|------------------|------|----------------------|--|--|--|
| | WOMEN | 2015 | Carmela Cardama Baez | | | |
| 2005 | Laura Bowerman | | Christine Griggs | | | |
| | Abi Wilshire | | Georgia Peel | | | |
| 2006 | Amy Huss | 2016 | Carmela Cardama Baez | | | |
| | Abi Wilshire | | Catherine Blaney | | | |
| 2007 | Hannah England | 2017 | Emily Edwards | | | |
| | Kirsten Hagen | | Jodie Judd | | | |
| | Susan Kuijken | | Militsa Mircheva | | | |
| | Lydia Willemse | | MEN | | | |
| 2008 | Lydia Willemse | 2005 | Tom Lancashire | | | |
| | Lesley Van Miert | | Andrew Lemoncello | | | |
| 2009 | Susan Kuijken | | Phil Nicholls | | | |
| | Pasca Cheruiyot | 2006 | Tom Lancashire | | | |
| | Jennifer Dunn | | Andrew Lemoncello | | | |
| | Jessica Parry | 2007 | Mark Buckingham | | | |
| | Amanda Winslow | | Matt Leeder | | | |
| 2010 | Jennifer Dunn | | Daniel Roberts | | | |
| | Pasca Cheruiyot | 2008 | Matt Leeder | | | |
| | Pilar McShine | | Jason Lakritz | | | |
| | Jessica Parry | 2009 | Matt Leeder | | | |
| | Hannah Brooks | | Michael Fout | | | |
| | Amanda Winslow | 2010 | Michael Fout | | | |
| 2011 | Hannah Brooks | | David Forrester | | | |
| | Amanda Winslow | | Jakub Zivec | | | |
| | Jessica Parry | 2011 | Michael Fout | | | |
| | Colleen Quigley | | Seth Proctor | | | |
| | Kayleigh Tyerman | 2012 | Seth Proctor | | | |
| | Aubree Worden | | Paul Lagno | | | |
| 2012 | Jennifer Dunn | | Jakub Zivec | | | |
| | Jessica Parry | 2013 | Kevin Johnson | | | |
| | Colleen Quigley | | Jakub Zivec | | | |
| | Kayleigh Tyerman | 2014 | Antony Taylor | | | |
| | Amanda Winslow | | Otniel Teixeira | | | |
| 2013 | Colleen Quigley | | Tyler Udland | | | |
| | Linden Hall | 2015 | Bryce Kelley | | | |
| | Hannah Walker | | Stanley Linton | | | |
| 2014 | Pippa Woolven | 2016 | Bryce Kelley | | | |
| 2014 | Colleen Quigley | 2017 | Steven Cross | | | |
| | Linden Hall | 2017 | David Barney | | | |
| | Pippa Woolven | | Stanley Linton | | | |
| | Georgia Peel | | Istvan Szogi | | | |

| USTFCCCA All-Academic | | | | | |
|-----------------------|------------------|------|----------------------|--|--|
| | WOMEN | | Hannah Walker | | |
| 2000 | Brooke Bastien | | Pippa Woolven | | |
| 2005 | Abi Wilshire | 2014 | Colleen Quigley | | |
| 2006 | Debbie Huss | | Linden Hall | | |
| | Abi Wilshire | | Pippa Woolven | | |
| 2007 | Audrey Hand | 2015 | Carmela Cardama Baez | | |
| | Kirsten Hagen | | Bridget Blake | | |
| | Lydia Willemse | | Christine Griggs | | |
| 2008 | Lydia Willemse | 2016 | Carmela Cardama Baez | | |
| 2009 | Jennifer Dunn | 2017 | Emily Edwards | | |
| | Jessica Parry | | Jodie Judd | | |
| | Amanda Winslow | | MEN | | |
| 2010 | Hannah Brooks | 2005 | Tom Lancashire | | |
| | Jennifer Dunn | | Andrew Lemoncello | | |
| | Jessica Parry | | Phil Nicholls | | |
| | Amanda Winslow | 2006 | Tom Lancashire | | |
| 2011 | Hannah Brooks | | Andrew Lemoncello | | |
| | Amanda Winslow | 2009 | Matt Leeder | | |
| | Jessica Parry | 2010 | Ciaran O'Lionaird | | |
| | Collen Quigley | | Michael Fout | | |
| | Kayleigh Tyerman | 2011 | Michael Fout | | |
| | Aubree Worden | | Seth Proctor | | |
| 2012 | Jennifer Dunn | 2012 | Jakub Zivec | | |
| | Jessica Parry | | Seth Proctor | | |
| | Colleen Quigley | 2014 | Tyler Udland | | |
| | Kayleigh Tyerman | 2015 | Stanley Linton | | |
| | Amanda Winslow | 2017 | David Barney | | |
| 2013 | Colleen Quigley | | Stanley Linton | | |

Linden Hall









Colleen Quigley 2015 Finalist

University & Athletic Administration



JOHN THRASHERUniversity President



DAVID COBURN Interim Director of Athletics



CINDY HARTMANN
Deputy Athletics Director
for Administration



KARL HICKSDeputy Athletics Director for External Operations



MICHELLE OSBORNE
Senior Associate Athletics
Director/Governance
& Compliance



JIM CURRY Senior Associate Athletics Director



VANESSA FUCHS Senior Associate Athletics Director/SWA



DR. GREG BEAUMONT Senior Associate Athletics Director for Student-Athlete Academic Services



DR. PAMELA L. PERREWE'Faculty Athletics
Representative

2018-19 Florida State Board of Trustees



Edward E. "Ed" Burr Chair



Todd Adams



Maximo Alvarez



Kathryn Ballard



William "Billy" Buzzett



Emily Fleming "June" Duda



Jorge Gonzalez



Jim W. Henderson



Mark Hillis



Craig Mateer



Stacey Pierre



Bob Sasser



Brent W. Sembler

50 YEARS

OF WOMEN'S INTERCOLLEGIATE ATHLETICS
AT FSU



While women's athletics had held a rich tradition in Tallahassee since the early 1900's when Florida State was the Florida State College for Women, the 2018-19 season marks the 50th Anniversary of a continuous women's intercollegiate program at FSU.

Since volleyball took the floor in 1968 as the first-ever women's intercollegiate sport for the Seminoles, FSU has been a national leader in promoting and supporting women's athletics.

Florida State has won seven national championships over the last 50 years. Softball earned back-to-back AIAW (Association for Intercollegiate Athletics for Women the precursor to the NCAA) national titles in 1984-85 and captured the 2018 NCAA Title just months ago. Golf won the AIAW national title in 1981, and track & field the NCAA National Championship at the 1984 outdoor meet and 1985 indoors. Soccer won the 2014 NCAA National Championship.

A year-long celebration will launch with the "Garnet And Golden Celebration" on September 2. All event dates and details will be posted at **Seminoles.com/50th** and on social media utilizing the hashtag #GarnetAndGolden.



FSU Hall of Famer's Gabrielle Reece and Billie Jones unveiled the logo used during the 30-year celebration of Seminole women's athletics during the 1997-98 season.

1968-73



- In 1968, the volleyball team was the first women's intercollegiate team.
- FSU added women's track and field as an intercollegiate sport in 1969.
- Basketball's first season at Florida State was 1970

1974-78

 The Lady Seminole logo was the symbol for FSU women's athletics from 1974-75 through 2001.





 By the 1975-76 season, Florida State University sponsored seven women's intercollegiate teams.

1979-83





 Sharon Spuler and Lenor Gribble combined to record 21 All-America performances in swimming.



The 1981 season marked the first of two straight AIAW National Championships for the softball program in slowpitch format.



 Women 's golf delivered FSU's second national title winning the 1981 AIAW National Championship with a team that produced three future LPGA stars

■ Softball's
Darby Cottle,
a two-time
All-American, was
named slowpitch
National Player of
the Year in 1982.



50 YEARS OF MILESTONES

1968

First Intercollegiate team - Volleyball

ᄖᄱ

First Softball tear

1970

First Swimming team

1971

First Tennis team

1976

Laura Barber is first swimming All-American

1981

Softball wins AIAW slow-pitch National Title

19RI

Barb Bunkowsky is first two-time All-America golfer

1982

Mary Montgomery is two-time swimming All-American

Softball repeats as AIAW slow-pitch National Champs

1982

Basketball records first 20-win season

1969

First season for Track & Field

1970

First Basketball team

1971

Volleyball plays in first national

1979

Florida State hosts the AIAW National XC Championship

1981

Darby Cottle and Jan Sikes are first softball All-Americans

1981

4x220 relay team wins first indoor national title

1982

200 Free Relay Team wins NCAA Championship

1982

Darby Cottle (SB) becomes FSU's first female national player of the year

1983

Volleyball makes first NCAA Tournament





1984-88

Sue Galkantas
sets career
scoring mark
with 2,323
points - the
most scored by
a male of female
basketball
player in FSU history.






- FSU's track & field team brought home the NCAA Outdoor National Title in 1984 and the NCAA Indoor Title in 1985.
- Marita Payne becomes the first FSU alum to win an Olympic medal
- In 1987, Softball advances to the WCWS for the first time
- Jane Geddes becomes first FSU golfer inducted into the FSU Hall of Fame



1989-93

■ Volleyball's Gabrielle
Reese led FSU
to three Metro
Championships and
went on to captain
Team Nike in the
pros. She is one of
the top personalities
in women's sports,
and her jersey will be
retired this season.



- In 1989, Randy Givens became track & field's first FSU Hall of Fame inductee
- Kathy Grant won the 1990
 Metro Conference golf championship.
- The basketball team won the 1991 Metro Championship and earned the program's first NCAA tournament win.
- Softball earned its first
 of 16 ACC Tournament
 Championships on its way
 to recording a program-best 63-9 season.
- In 1993, Laura Randmaa and Audra Brannon became first tennis All-Americans

1994-98

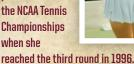
- A new era of Florida State athletics began in 1995 with the addition of women's soccer.
- The first female
 "jersey" retired in FSU
 track & field history
 is that of nine-time
 All-American Kim
 Batten who set the
 world record in the
 400-meters and won
 a silver medal in the
 1996 Olympics.



FSU'S WOMEN'S NATIONAL CHAMPIONSHIPS APPEARANCES

| Beach Volleyball | 2014 | AVCA Championship Match |
|------------------|------|--------------------------------|
| • | 2016 | NCAA Championship Match |
| | 2018 | NCAA Championship Match |
| Golf | 1981 | AIAW Champions |
| Softball | 1981 | AIAW Champions |
| | 1982 | AIAW Champions |
| | 2018 | NCAA Champions |
| Soccer | 2007 | NCAA Championship Match |
| | 2013 | NCAA Championship Match |
| | 2014 | NCAA Champions |
| Track | 1984 | NCAA Outdoor Champions |
| Track | 1985 | NCAA Indoor Champions |
| | | |

All-American
and FSU Hall of
Fame member
Lori Sowell gave
FSU its best-ever
individual
performance at
the NCAA Tennis
Championships
when she



 Shamalene Wilson's hall of fame career included her selection as ACC Softball Player of the Year and first-team All-America honors.





 Florida State broke ground on a new soccer/ softball complex in the spring of 1998.

50 YEARS OF MILESTONES

1983

Tennis sends first players to NCAA Tournament 1984

Track wins NCAA Outdoor Championship 19R5

Track wins NCAA Indoor Championship 1987

Softball advances to WCWS for the first time 1989

Sue Galkantas is first HOF inductee from basketball 1992

Pattie Henderson is tennis' first in FSU Hall of Fame 1992

Michelle Finn (track) is first FSU alum to win an Olympic gold medal

Scott Speicher Tennis Center dedicated 1995

FSU fields firs soccer team 1997

Hall of Fame softball coach Anne Graf records 900th victory

1983

Basketball earns first NCAA bid 1985

Brenda Moore wins first Metro Conf. XC Title 1986

Softball earns first NCAA Tournament bid (fastpitch) 1988

Margie Wessel first from volleyball elected to FSU HOF 1991

Basketball wins first NCAA Tournament game 1992

Michelle Finn (track) is first FSU alum to win an Olympic gold medal 1993

Laura Randmaa & Audra Brannon ecome first tennis All-Americans 1994

Hall of Fame volleyball coach Cecile Reynaud wins 500th game 1996

16 👭 1998

FSU hosts NCAA Tennis Championship Groundbreaking held for soccersofthall complex

FSU HALL OF FAME INDUCTEES

| Cindy Schofi | eld | 2013 | Soccer |
|----------------|--|--------------|------------------------|
| India Trotte | r | 2017 | Soccer |
| Susan Paint | er | 2000 | Softball |
| Shamalene \ | Nilson-Broner | 5005 | Softball |
| Lisa Davidso | n | 2005 | Softball |
| Julie Larsen | -Baker | 1995 | Softball |
| Darby Cottle | Veazey | 1988 | Softball |
| Brandi Stuai | rt | 2015 | Softball |
| Jessica van | der Linden | 2014 | Softball |
| Jan Sikes | | 2008 | Softball |
| JoAnne Graf | | 2013 | Softball |
| Danielle Cox | | 2009 | Softball |
| Ernie Stock | | 2016 | Swimming and Diving |
| Wanda Burn | S | 2006 | Basketball |
| Tia Paschal | | 1999 | Basketball |
| Brooke Wycl | coff . | 2011 | Basketball |
| Sue Galkant | | 1989 | Basketball |
| Bev Burnett | u0 | 2012 | Basketball |
| Lisa Young-V | Valters | 1990 | Golf |
| Jane Geddes | | 1988 | Golf |
| Colleen Wall | | 1991 | Golf |
| Barbara Bun | | 1994 | Golf |
| Karen Stupp | | 2013 | Golf |
| Nadia Ste-M | | 2008 | Golf |
| Michele Guil | | 1998 | Golf |
| Sara Linke | nduit | 2014 | Swimming and Diving |
| Lori Sowell | | 2003 | W. Tennis |
| | | 1997 | W. Tennis W. Tennis |
| Buffy Baker | | | |
| Patti Hender | | 1992 2007 | W. Tennis W. Tennis |
| Audra Brann | | | |
| Tonya Carte | | 2010 | Track and Field |
| Randy Given | | 1989 | Track and Field |
| Michelle Fin | | 1990 | Track and Field |
| Marita Payn | е | 1991 | Track and Field |
| Kim Batten | | 1997 | Track and Field |
| Angela Wrig | ht | 2001 | Track and Field |
| Holly Kelly | | 2004 | Track and Field |
| Lacy Janson | | 2016 | Track and Field |
| Vicky Gill | | 2015 | Track and Field |
| Esmeralda G | | 2015 | Track and Field |
| Brenda Cliet | | 2007 | Track and Field |
| Tonja Brown | | 2011 | Track and Field |
| Margie Wes | sel Scott | 1988 | VolleyBall |
| Maggie Phil | | 1998 | Volleyball |
| Gabrielle Re | ece | 1997 | Volleyball |
| Sally Summe | er | 2016 | Volleyball |
| Cecile Reyna | nud | 2009 | Volleyball |
| Karyn Palgu | <u>t </u> | 2010 | Volleyball |
| Dr. Billie Jon | es | 1998 | Volleyball/Softball |
| | | | - |

1999-05

Sentinolle

Jessica van der Linden capped a remarkable

softball career by being named USA Softball

National Player of the Year

Latavia Coleman became the first **FSU** female drafted into a professional sport by the WNBA in 2000

Amanda Santos is named All-America in 2004 becoming FSU's first in volleyball



Mami Yamaguchi wins the 2007 MAC **Hermann Trophy** and her soccer jersey is the first retired in the sport in 2016.

Swimming & Diving wins its first ACC

Championship in 2006

2006-08





- Basketball reaches first NCAA Sweet 16 in 2007
- The Morcom Aquatics Center opens in 2008 providing a state-ofthe-art facility for FSU's swimming and diving programs.





JoAnne Graf retires in 2008 as the winningest coach in college softball history (1,437-478-6)

Jennifer Hyde, who is now FSU's all-time winningest women's tennis coach, is hired in

2005

Mark Krikorian is named 2005 Soccer America

50 YEARS OF MILESTONES

National Coach of the Year

2000

Tully Gym floor dedicated to Lucy McDaniel (Nov. 2)

2000

Golf begins streak of 18 straight seasons with an All-ACC player.

2003

Soccer's first trip to NCAA College Cup

Softball stadium ımed "JoAnne Graf Field" (April 2)

Basketball's Wanda Burns and Tia Pashal's jerseys retired

XC team wins first of five straight ACC titles

FSU becomes 2nd ACC program to win track triple crown

Becky Edwards is first pro soccer draft pick

Tennis reaches first-ever NCAA Sweet 16

2011

FSU becomes one of the first to build beach volleyball courts

2000

Latavia Coleman becomes first womn drafted into a pro sport by WNBA.

2002

XC team qualifies for NCAA's for the first time

2003

Leah Gallegos is soccer's first All-American

2006

Raskethall iersev of Brooke Wychoff retired

2007

Women's Basketball reache first NCAA Sweet 16

2008

Hannah England breaks NCAA 1500-meter record (o)

2009

Basketball wins first ACC Regular Season title

2010

Basketball reaches first NCAA Elite Eight

2011

First NCAA Final Four appearance for volleyball

2012

Bev Burnett becomes basketball's fifth in HOF

50 YEARS

OF WOMEN'S INTERCOLLEGIATE ATHLETICS AT FSU

2010-14



- The 2010 NCAA Elite Eight run marked basketball's deepst run in the NCAA Tournament to date.
- Beach (then called sand) volleyball reached the 2012 AVCA National Championship match.





- Soccer wins the 2014 NCAA National Championship
- Sara Linke becomes first swimmer inducted into FSU Hall of Fame
- Lacey Waldrop named 2014
 USA Softball National Player of the Year





 Beach volleyball reaches the NCAA National Championship match in 2018 (also in 2016) and finish runner-up to UCLA

2015-PRESENT

 Basketball head coach Sue Semrau is named the Associated Press National Coach of the Year



- The 2018 FSU tennis team advances to the NCAA Elite Eight for the first time in school history.
- Morgan Metraux's fifth place finish at the 2018
 NCAA Golf Championships is best individual finish in FSU history





- Colleen Quigley and Kala Funderburk win NCAA Outdoor titles in the steeplechase and 400, respectively
- Legendary volleyball coach Cecile Reynaud inducted into AVCA Hall of Fame in 2017



 Shakayla Thomas becomes FSU's ACC Player of the Year in basketball 2017.







50 YEARS OF MILESTONES

2014

Beach Volleyball is AVCA National Runner-Up

2014

Dagny Brynjarsdottir is *Soccer America* Player of the Year

2015

Basketball records best-ever season at 32-5

2016

NCAA adds beach volleyball; Brooke Niles is Coach of the Year

2017

Cecile Reynaud inducted into AVCA Hall of Fame

2017

record six tournaments

2018

Track & Field wins third ACC Indoor title

2018

Golf competes in 13th straight NCAA

2010

Softball wins NCA Championship

2018

Meghan King posts lowest ERA in WCWS history

